

Race 5: Book for Amateur Cup Sat 24th May RATINGS BAND 0 - 58 Handicap - 1050m

01 April 2025 - 14:57



Track Rating: Soft 7, Weather: Overcast, Rail Position: +2m 1100m-0m, +0m Remainder

Section Field						Overall 1:01.69 (0:05.04)	1000m 0:56.65 (0:10.97)	800m 0:45.68 (0:10.76)	600m 0:34.92 (0:11.30)	400m 0:23.62 (0:11.52)	200m 0:12.10 (0:12.10)		Last 600m 0:34.92	
Rank	TAB	Horse/Jockey	Barrier	Top Speed [km/h]	Fastest Section							Margin		Distance Travelled [m]
1	6	ANSWERING	7	69.0	0:05.10	1:01.69 [1]	0:56.59 [3]	0:45.60 [2]	0:34.85 [2]	0:23.50 [2]	0:12.10 [1]	1:01.69	0:34.85	
		Raul Silvera Olivera		1000m	Overall	(0:05.10)	(0:10.99)	(0:10.75)	(0:11.35)	(0:11.40)	(0:12.10)			
2	8	LOVE MY LOUIS	8	68.4	0:05.11	1:01.94 [2]	0:56.83 [4]	0:45.65 [4]	0:34.87 [3]	0:23.57 [3]	0:12.17 [3]	1.45L	0:34.87	+1
		Chris McIver		800m	Overall	(0:05.11)	(0:11.18)	(0:10.78)	(0:11.30)	(0:11.40)	(0:12.17)			
3	1	PARA PARK CHANCE	2	68.8	0:05.09	1:02.00 [3]	0:56.91 [2]	0:45.99 [1]	0:35.23 [1]	0:23.93 [1]	0:12.40 [2]	1.81L	0:35.23	-5
		Justin Stanley		1000m	Overall	(0:05.09)	(0:10.92)	(0:10.76)	(0:11.30)	(0:11.53)	(0:12.40)			
4	9	TSUNAMI FORCE	4	66.7	0:05.15	1:02.14 [4]	0:56.99 [5]	0:45.61 [5]	0:34.73 [6]	0:23.51 [6]	0:12.13 [5]	2.64L	0:34.73	-2
		Adam Sewell		800m	Overall	(0:05.15)	(0:11.38)	(0:10.88)	(0:11.22)	(0:11.38)	(0:12.13)			
5	4	FLYING MAPLE	6	67.8	0:05.20	1:02.17 [5]	0:56.97 [6]	0:45.59 [6]	0:34.85 [5]	0:23.73 [4]	0:12.24 [4]	2.78L	0:34.85	+1
		Ryan Wiggins		800m	Overall	(0:05.20)	(0:11.38)	(0:10.74)	(0:11.12)	(0:11.49)	(0:12.24)			
6	2	SENSATIONABULL	1	67.0	0:05.04	1:02.58 [6]	0:57.54 [1]	0:46.33 [3]	0:35.43 [4]	0:24.04 [5]	0:12.48 [6]	5.2L	0:35.43	-3
		Chelsea Jokic		800m	Overall	(0:05.04)	(0:11.21)	(0:10.90)	(0:11.39)	(0:11.56)	(0:12.48)			
7	7	SPRING VALLEY	3	67.9	0:05.53	1:02.73 [7]	0:57.20 [8]	0:45.71 [8]	0:34.90 [8]	0:23.70 [8]	0:12.29 [8]	6.1L	0:34.90	+3
		Leah Martyn		1000m	Overall	(0:05.53)	(0:11.49)	(0:10.81)	(0:11.20)	(0:11.41)	(0:12.29)			
8	5	HEARSAY	9	68.4	0:05.26	1:02.81 [8]	0:57.55 [7]	0:45.98 [7]	0:35.13 [7]	0:23.93 [7]	0:12.54 [7]	6.54L	0:35.13	+3
		Erin Molloy		800m	Overall	(0:05.26)	(0:11.57)	(0:10.85)	(0:11.20)	(0:11.39)	(0:12.54)			
9	3	LAMENTUM	5	71.0	0:07.04	1:03.31 [9]	0:56.27 [9]	0:45.01 [9]	0:34.65 [9]	0:23.82 [9]	0:12.46 [9]	9.49L	0:34.65	-1
		Liv O'Donnell		800m	Overall	(0:07.04)	(0:11.26)	(0:10.36)	(0:10.83)	(0:11.36)	(0:12.46)			

Report Created: Tue 1 April 2025 15:26 GMT+10

[] Ranking at each section and finish .:-..- No data available at this section

NA No data available

SCN Saddle cloth number
DNF Did not finish

DNT Did not track

(Note: Timing is based on position data)





Horse/Jockey Name	Answering
Final Rank	1
Fastest Section Time (Section)	0:05.10 (Overall)
Top Speed [km/h] (Section)	69.0 (1000m)
Race State	Finished



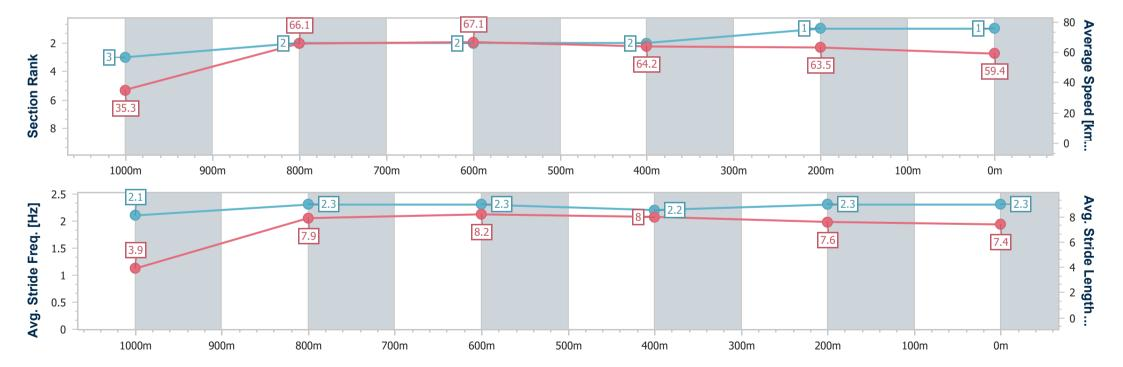
Race 5: Book for Amateur Cup Sat 24th May RATINGS BAND 0
- 58 Handicap - 1050m



01 April 2025 - 14:57

Track Rating: Soft 7, Weather: Overcast, Rail Position: +2m 1100m-0m, +0m Remainder

Section	Overall	1000m	800m	600m	400m	200m
Section Times	1:01.69 [1] (0:05.10)	0:56.59 [3] (0:10.99)	0:45.60 [2] (0:10.75)	0:34.85 [2] (0:11.35)	0:23.50 [2] (0:11.40)	0:12.10 [1] (0:12.10)
Average Speed [km/h]	35.3	66.1	67.1	64.2	63.5	59.4
Top Speed [km/h]	57.0	69.0	68.5	66.0	64.8	64.6
Avg. Dist. to Rail [m]	3.1	3.0	1.0	1.9	3.3	2.9
Avg. Stride Freq. [Hz]	2.1	2.3	2.3	2.2	2.3	2.3
Avg. Stride Length [m]	3.9	7.9	8.2	8.0	7.6	7.4



Report Created: Tue 1 April 2025 15:26 GMT+10

[] Ranking at each section and finish

-:--- No data available at this section

NA No data available



Page 2/10



Horse/Jockey Name	Love My Louis
Final Rank	2
Fastest Section Time (Section)	0:05.11 (Overall)
Top Speed [km/h] (Section)	68.4 (800m)
Race State	Finished



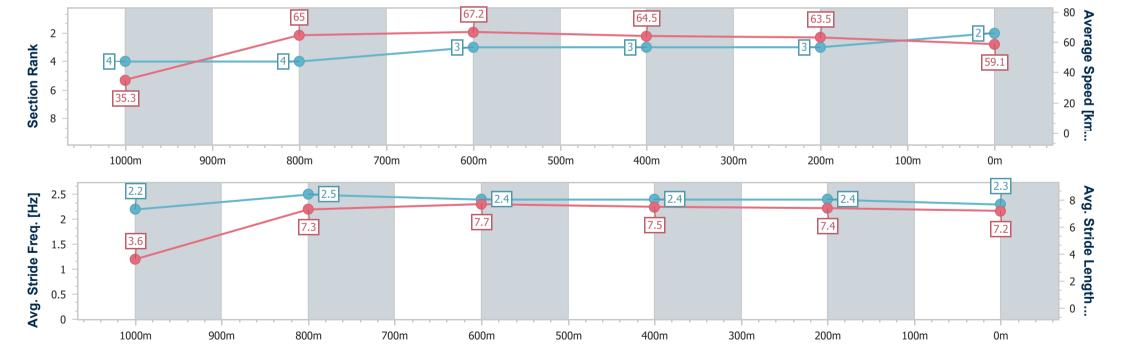
Race 5: Book for Amateur Cup Sat 24th May RATINGS BAND 0 - 58 Handicap - 1050m



01 April 2025 - 14:57

Track Rating: Soft 7, Weather: Overcast, Rail Position: +2m 1100m-0m, +0m Remainder

Section	Overall	1000m	800m	600m	400m	200m				
Section Times	1:01.94 [2] (0:05.11)	0:56.83 [4] (0:11.18)	0:45.65 [4] (0:10.78)	0:34.87 [3] (0:11.30)	0:23.57 [3] (0:11.40)	0:12.17 [3] (0:12.17)				
Average Speed [km/h]	35.3	65.0	67.2	64.5	63.5	59.1				
Top Speed [km/h]	54.7	68.3	68.4	66.3	65.1	62.7				
Avg. Dist. to Rail [m]	4.9	3.9	1.5	1.5	4.3	4.8				
Avg. Stride Freq. [Hz]	2.2	2.5	2.4	2.4	2.4	2.3				
Avg. Stride Length [m]	3.6	7.3	7.7	7.5	7.4	7.2				



Report Created: Tue 1 April 2025 15:26 GMT+10

[] Ranking at each section and finish

-:--- No data available at this section

NA No data available



Page 3/10



Horse/Jockey Name	Para Park Chance
Final Rank	3
Fastest Section Time (Section)	0:05.09 (Overall)
Top Speed [km/h] (Section)	68.8 (1000m)
Race State	Finished



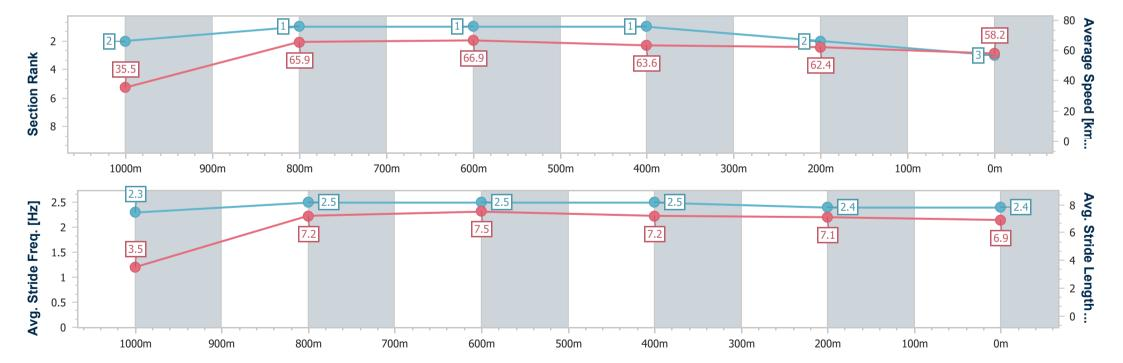
Race 5: Book for Amateur Cup Sat 24th May RATINGS BAND 0 - 58 Handicap - 1050m



01 April 2025 - 14:57

Track Rating: Soft 7, Weather: Overcast, Rail Position: +2m 1100m-0m, +0m Remainder

Secti	ion	Overall	1000m	800m	600m	400m	200m
Section	Times	1:02.00 [3] (0:05.09)	0:56.91 [2] (0:10.92)	0:45.99 [1] (0:10.76)	0:35.23 [1] (0:11.30)	0:23.93 [1] (0:11.53)	0:12.40 [2] (0:12.40)
Average Spe	eed [km/h]	35.5	65.9	66.9	63.6	62.4	58.2
Top Speed	d [km/h]	59.2	68.8	68.1	65.5	64.8	62.1
Avg. Dist. to	o Rail [m]	1.9	0.5	0.7	0.4	1.6	1.8
Avg. Stride	Freq. [Hz]	2.3	2.5	2.5	2.5	2.4	2.4
Avg. Stride I	Length [m]	3.5	7.2	7.5	7.2	7.1	6.9



Report Created: Tue 1 April 2025 15:26 GMT+10

[] Ranking at each section and finish

-:--- No data available at this section

NA No data available



Page 4/10



Horse/Jockey Name	Tsunami Force
Final Rank	4
Fastest Section Time (Section)	0:05.15 (Overall)
Top Speed [km/h] (Section)	66.7 (800m)
Race State	Finished



Race 5: Book for Amateur Cup Sat 24th May RATINGS BAND 0 - 58 Handicap - 1050m



01 April 2025 - 14:57

Track Rating: Soft 7, Weather: Overcast, Rail Position: +2m 1100m-0m, +0m Remainder

									om, rom Keman	iuei		
Section	Overall	1000m	800m	600m	400m	200m						
Section Times	1:02.14 [4] (0:05.15)	0:56.99 [5] (0:11.38)	0:45.61 [5] (0:10.88)	0:34.73 [6] (0:11.22)	0:23.51 [6] (0:11.38)	0:12.13 [5] (0:12.13)						
Average Speed [km/h]	35.3	63.5	65.9	64.5	63.6	59.3						
Top Speed [km/h]	54.3	66.4	66.7	65.1	64.5	63.0						
Avg. Dist. to Rail [m]	1.1	1.1	0.4	0.7	3.2	3.2						
vg. Stride Freq. [Hz]	2.1	2.4	2.4	2.4	2.5	2.4			·			
vg. Stride Length [m]	3.8	7.4	7.6	7.4	7.2	6.9						
2 - 4 - 5 - 35.3 8 - 1000m	900m	5 800r	7	00m	600m	500m	400m	300m	200m	100m	0m	Average Speed [km
2.5 2 1.5 1 0.5 0	300111		2.4	Com	7.6	330/11	7.4	500111	7.2	100111	6.9	Avg. Stride Length

500m

400m

300m

200m

Report Created: Tue 1 April 2025 15:26 GMT+10

900m

800m

700m

600m

Ranking at each section and finish []

No data available at this section -:----

1000m

No data available NA



0m

100m



Horse/Jockey Name	Flying Maple
Final Rank	5
Fastest Section Time (Section)	0:05.20 (Overall)
Top Speed [km/h] (Section)	67.8 (800m)
Race State	Finished



Race 5: Book for Amateur Cup Sat 24th May RATINGS BAND 0
- 58 Handicap - 1050m



01 April 2025 - 14:57

Track Rating: Soft 7, Weather: Overcast, Rail Position: +2m 1100m-0m. +0m Remainder

									0m, +0m Remaind	ler		
Section	Overall	1000m	800m	600m	400m	200m						
Section Times	1:02.17 [5] (0:05.20)	0:56.97 [6] (0:11.38)	0:45.59 [6] (0:10.74)	0:34.85 [5] (0:11.12)	0:23.73 [4] (0:11.49)	0:12.24 [4] (0:12.24)						
Average Speed [km/h]	34.5	63.9	67.6	65.4	62.8	59.0						
Top Speed [km/h]	54.8	67.7	67.8	66.7	64.4	62.3						
Avg. Dist. to Rail [m]	2.9	3.7	2.1	1.5	4.5	5.6						
Avg. Stride Freq. [Hz]	2.2	2.6	2.5	2.5	2.5	2.4						
Avg. Stride Length [m]	3.6	6.8	7.0	7.1	6.9	6.8						
4 - 34.5		6			5		4		62.8		59	60 60 20 [km
1000m	900m	800r	m 7	'00m	600m	500m	400m	300m	200m	100m	0m	
2.2		6.8	2.6		7 2.5		7.1		6.9		6.8	8 8 6 4 4

500m

400m

300m

200m



900m

800m

700m

600m

[] Ranking at each section and finish

-:--- No data available at this section

1000m

NA No data available



0m

100m



Horse/Jockey Name	Sensationabull
Final Rank	6
Fastest Section Time (Section)	0:05.04 (Overall)
Top Speed [km/h] (Section)	67.0 (800m)
Race State	Finished



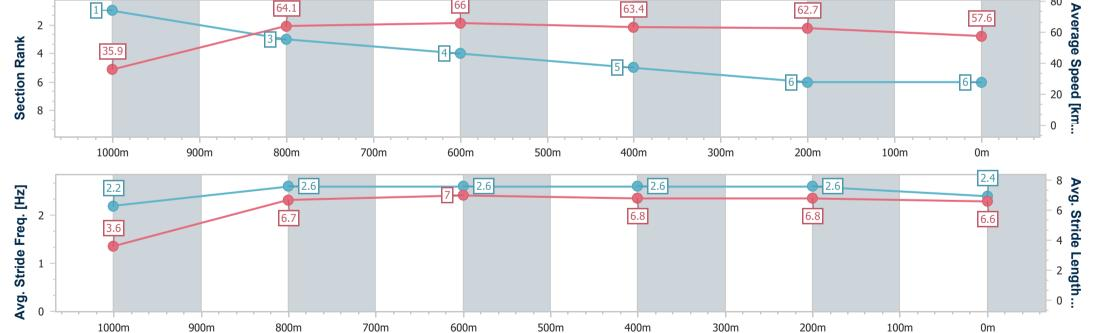
Race 5: Book for Amateur Cup Sat 24th May RATINGS BAND 0
- 58 Handicap - 1050m



01 April 2025 - 14:57

Track Rating: Soft 7, Weather: Overcast, Rail Position: +2m 1100m-0m, +0m Remainder

Section	Overall	1000m	800m	600m	400m	200m
Section Times	1:02.58 [6] (0:05.04)	0:57.54 [1] (0:11.21)	0:46.33 [3] (0:10.90)	0:35.43 [4] (0:11.39)	0:24.04 [5] (0:11.56)	0:12.48 [6] (0:12.48)
Average Speed [km/h]	35.9	64.1	66.0	63.4	62.7	57.6
Top Speed [km/h]	55.6	66.6	67.0	64.4	63.2	62.2
Avg. Dist. to Rail [m]	2.4	0.8	0.8	1.0	2.7	3.2
Avg. Stride Freq. [Hz]	2.2	2.6	2.6	2.6	2.6	2.4
Avg. Stride Length [m]	3.6	6.7	7.0	6.8	6.8	6.6



Report Created: Tue 1 April 2025 15:26 GMT+10

[] Ranking at each section and finish

-:--- No data available at this section

NA No data available



Page 7/10



Horse/Jockey Name	Spring Valley
Final Rank	7
Fastest Section Time (Section)	0:05.53 (Overall)
Top Speed [km/h] (Section)	67.9 (1000m)
Race State	Finished



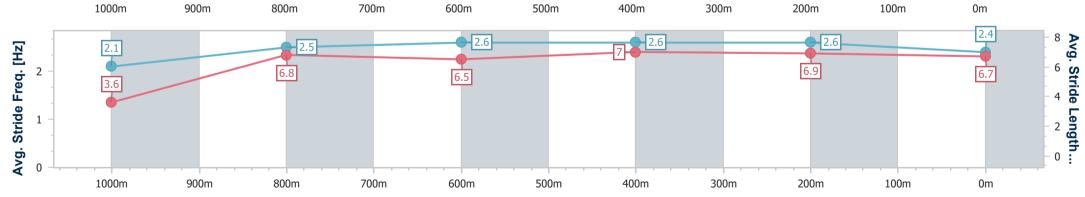
Race 5: Book for Amateur Cup Sat 24th May RATINGS BAND 0
- 58 Handicap - 1050m



01 April 2025 - 14:57

Track Rating: Soft 7, Weather: Overcast, Rail Position: +2m 1100m-0m +0m Remainder

								υm,	+0m Remaind	er		
Section	Overall	1000m	800m	600m	400m	200m						
Section Times	1:02.73 [7] (0:05.53)	0:57.20 [8] (0:11.49)	0:45.71 [8] (0:10.81)	0:34.90 [8] (0:11.20)	0:23.70 [8] (0:11.41)	0:12.29 [8] (0:12.29)						
Average Speed [km/h]	32.7	63.1	67.0	65.8	63.4	58.6						
Top Speed [km/h]	50.9	67.9	67.7	65.8	64.7	62.7						
Avg. Dist. to Rail [m]	0.6	2.2	2.8	2.5	3.3	5.5						
Avg. Stride Freq. [Hz]	2.1	2.5	2.6	2.6	2.6	2.4						
Avg. Stride Length [m]	3.6	6.8	6.5	7.0	6.9	6.7						
Section Rank 2 - 32.7 8 - 8 - 8 - 8 - 8 - 8 - 8 - 8 - 8 - 8		63.1			67		65.8	8	63.4		7	80 Average Speed [km



Report Created: Tue 1 April 2025 15:26 GMT+10

[] Ranking at each section and finish

-:--- No data available at this section

NA No data available



Page 8/10



Horse/Jockey Name	Hearsay
Final Rank	8
Fastest Section Time (Section)	0:05.26 (Overall)
Top Speed [km/h] (Section)	68.4 (800m)
Pace State	Finished



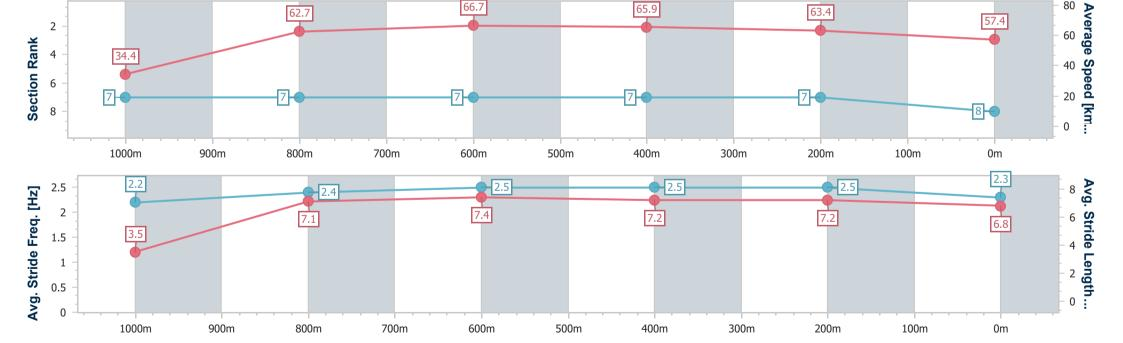
Race 5: Book for Amateur Cup Sat 24th May RATINGS BAND 0
- 58 Handicap - 1050m



01 April 2025 - 14:57

Track Rating: Soft 7, Weather: Overcast, Rail Position: +2m 1100m-0m, +0m Remainder

Section	Overall	1000m	800m	600m	400m	200m
Section Times	1:02.81 [8] (0:05.26)	0:57.55 [7] (0:11.57)	0:45.98 [7] (0:10.85)	0:35.13 [7] (0:11.20)	0:23.93 [7] (0:11.39)	0:12.54 [7] (0:12.54)
rage Speed [km/h]	34.4	62.7	66.7	65.9	63.4	57.4
Top Speed [km/h]	53.5	66.8	68.4	66.8	64.6	61.7
Avg. Dist. to Rail [m]	5.5	3.5	1.7	3.2	3.1	5.2
Avg. Stride Freq. [Hz]	2.2	2.4	2.5	2.5	2.5	2.3
Avg. Stride Length [m]	3.5	7.1	7.4	7.2	7.2	6.8



Report Created: Tue 1 April 2025 15:26 GMT+10

[] Ranking at each section and finish

-:--- No data available at this section

NA No data available



Page 9/10



Horse/Jockey Name	Lamentum
Final Rank	9
Fastest Section Time (Section)	0:07.04 (Overall)
Top Speed [km/h] (Section)	71.0 (800m)
Race State	Finished



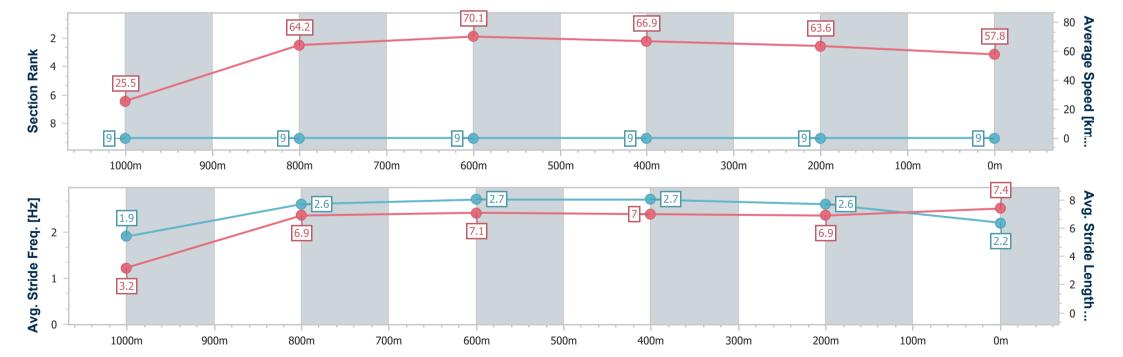
Race 5: Book for Amateur Cup Sat 24th May RATINGS BAND 0 - 58 Handicap - 1050m



01 April 2025 - 14:57

Track Rating: Soft 7, Weather: Overcast, Rail Position: +2m 1100m-0m, +0m Remainder

Section	Overall	1000m	800m	600m	400m	200m
Section Times	1:03.31 [9] (0:07.04)	0:56.27 [9] (0:11.26)	0:45.01 [9] (0:10.36)	0:34.65 [9] (0:10.83)	0:23.82 [9] (0:11.36)	0:12.46 [9] (0:12.46)
Average Speed [km/h]	25.5	64.2	70.1	66.9	63.6	57.8
Top Speed [km/h]	53.8	70.4	71.0	68.6	65.1	62.4
Avg. Dist. to Rail [m]	0.7	2.3	1.8	0.7	2.1	1.7
Avg. Stride Freq. [Hz]	1.9	2.6	2.7	2.7	2.6	2.2
Avg. Stride Length [m]	3.2	6.9	7.1	7.0	6.9	7.4



Report Created: Tue 1 April 2025 15:26 GMT+10

Page 10/10

Ranking at each section and finishNo data available at this section

NA No data available

