

Ipswich QLD Professional

Race 3: SCHWEPPES Maiden Handicap - 1350m

05 February 2025 - 15:23



Track Rating: Soft 6, Weather: Overcast, Rail Position: +3.5m Entire

Section Field		3				Overall 1:20.92 (0:10.94)	1200m 1:09.98 (0:11.04)	1000m 0:58.94 (0:11.53)	800m 0:47.41 (0:11.99)	600m 0:35.42 (0:12.03)	400m 0:23.39 (0:11.75)	Last 600m 0:35.42	
Rank	TAB	B Horse/Jockey	Barrier	Top Speed [km/h]	Fastest Section								Distance Travelled [m]
1	8	PELE PRINCESS	7	66.0	0:11.19	1:20.92 [1]	1:09.06 [10]	0:57.59 [10]	0:46.11 [9]	0:34.24 [9]	0:22.64 [7]	0:34.24	
		Vlad Duric		200m	400m	(0:11.86)	(0:11.47)	(0:11.48)	(0:11.87)	(0:11.60)	(0:11.19)		
2	3	NINJITZOU	10	65.9	0:10.94	1:21.27 [2]	1:10.33 [1]	0:59.29 [1]	0:47.76 [1]	0:35.77 [1]	0:23.74 [1]	0:35.77	-5
		Ryan Maloney		1200m	Overall	(0:10.94)	(0:11.04)	(0:11.53)	(0:11.99)	(0:12.03)	(0:11.75)		
3	7	MAN OF THE TOWN	4	64.9	0:11.19	1:21.36 [3]	1:10.08 [4]	0:58.89 [4]	0:47.35 [4]	0:35.53 [4]	0:23.70 [3]	0:35.53	+0
		Georgina Cartwright		1200m	1200m	(0:11.28)	(0:11.19)	(0:11.54)	(0:11.82)	(0:11.83)	(0:11.81)		
4	10	LIPAROTA	3	64.2	0:11.36	1:21.82 [4]	1:10.46 [6]	0:59.04 [6]	0:47.55 [5]	0:35.69 [5]	0:23.84 [5]	0:35.69	+0
		Cejay Graham		1000m	Overall	(0:11.36)	(0:11.42)	(0:11.49)	(0:11.86)	(0:11.85)	(0:11.84)		
5	2	HE'S A SAINT	8	63.6	0:11.49	1:22.31 [5]	1:10.74 [8]	0:59.25 [8]	0:47.76 [8]	0:35.90 [7]	0:24.10 [6]	0:35.90	-3
		Andrew Mallyon		1000m	1200m	(0:11.57)	(0:11.49)	(0:11.49)	(0:11.86)	(0:11.80)	(0:11.88)		
6	5	TAJALAT	5	65.2	0:11.11	1:22.52 [6]	1:11.41 [2]	1:00.27 [3]	0:48.77 [3]	0:36.79 [3]	0:24.74 [4]	0:36.79	-5
		James Orman		Overall	Overall	(0:11.11)	(0:11.14)	(0:11.50)	(0:11.98)	(0:12.05)	(0:11.97)		
7	4	SEXY TIME	6	66.3	0:10.99	1:22.57 [7]	1:11.42 [3]	1:00.43 [2]	0:48.94 [2]	0:36.98 [2]	0:24.91 [2]	0:36.98	-1
		Emily Lang		1200m	1200m	(0:11.15)	(0:10.99)	(0:11.49)	(0:11.96)	(0:12.07)	(0:12.18)		
8	12	FREYA'S MAGIC	9	63.1	0:11.58	1:23.20 [8]	1:11.62 [9]	0:59.93 [9]	0:48.33 [10]	0:36.29 [10]	0:24.20 [10]	0:36.29	-1
		Nozi Tomizawa		1200m	Overall	(0:11.58)	(0:11.69)	(0:11.60)	(0:12.04)	(0:12.09)	(0:12.14)		
9	6	DAUNTING INSTINCT	2	64.3	0:11.30	1:23.85 [9]	1:12.55 [5]	1:01.21 [5]	0:49.55 [6]	0:37.48 [6]	0:25.26 [9]	0:37.48	-5
		Paul Hamblin		1200m	Overall	(0:11.30)	(0:11.34)	(0:11.66)	(0:12.07)	(0:12.22)	(0:12.39)		
10	1	BOULEVARD BOY	1	63.4	0:11.39	1:23.92 [10]	1:12.53 [7]	1:01.11 [7]	0:49.45 [7]	0:37.37 [8]	0:25.36 [8]	0:37.37	-4
		Luke Dempsey		1200m	Overall	(0:11.39)	(0:11.42)	(0:11.66)	(0:12.08)	(0:12.01)	(0:12.35)		

Scratched: Dare I Say (#11), Avior (#9)

Report Created: Wed 5 February 2025 16:55 GMT+ (Note: Timing is based on position data)

[] Ranking at each section and finish No data available at this section

No data available NA

SCN Saddle cloth number DNF Did not finish Did not track

DNT



Ipswich QLD Professional

Race 3: SCHWEPPES Maiden Handicap - 1350m

05 February 2025 - 15:23



Track Rating: Soft 6, Weather: Overcast, Rail Position: +3.5m Entire

Section	200m	Last 600m
Field Times	0:11.64	0:35.42
	(0:11.64)	

Viad Duric 200m 400m (0:11.45)							(0.11.04)				
Viad Duric 200m 400m (0:11.45) 2.08L 0:35.7 2.08L 0:35.7 2.08L 0:35.7 2.08L 0:35.8 2.08L 0:35.8 2.08L 0:35.8 2.08L 0:35.8 2.08L 0:35.8 2.08L 0:35.8 2.08L 0:35.8 2.08L 0:35.8 2.08L 0:35.8 2.08L 0:35.8 2.08L 0:35.8 2.08L 0:35.8 2.08L 2.08L 0:35.8	Rank	TAB	Horse/Jockey	Barrier				Margin			Distance Travelled [m]
2 3 NINJITZOU 10 65.9 0:10.94 0:11.99 [1] 2.08L 0:35.7 Ryan Maloney 1200m Overall (0:11.99) 3 7 MAN OF THE TOWN 4 64.9 0:11.19 0:11.89 [3] 2.58L 0:35.6 Georgina Cartwright 1200m 1200m (0:11.89) 4 10 LIPAROTA 3 64.2 0:11.36 0:12.00 [5] 5.31L 0:35.6 Cejay Graham 1000m Overall (0:12.00) 5 2 HE'S A SAINT 8 63.6 0:11.49 0:12.22 [7] 8.16L 0:35.6 Andrew Mallyon 1000m 1200m (0:12.22) 6 5 TAJALAT 5 65.2 0:11.11 0:12.77 [4] 9.44L 0:36.7 James Orman Overall Overall (0:12.73) 7 4 SEXY TIME 6 66.3 0:10.99 0:12.73 [6] 9.74L 0:36.8 Emily Lang 1200m 0:12.73 [6] 9.74L 0:36.8 Emily Lang 1200m 0:12.78 (0:12.06) 8 12 FREYA'S MAGIC 9 63.1 0:11.58 0:12.06 [10] 13.39L 0:36.2 Nozi Tomizawa 1200m Overall (0:12.06) 9 6 DAUNTING INSTINCT 2 64.3 0:11.30 0:12.87 [9] 17.21L 0:37.3	1	8	PELE PRINCESS	7	66.0	0:11.19	0:11.45 [2]	1:20.92		0:34.24	
Ryan Maloney 1200m Overall (0:11.99)			Vlad Duric		200m	400m	(0:11.45)				
3 7 MAN OF THE TOWN Georgina Cartwright 4 64.9 0:11.19 0:11.89 [3] 2.58L 0:35.6 4 10 LIPAROTA 3 64.2 0:11.36 0:12.00 [5] 5.31L 0:35.6 Cejay Graham 1000m Overall (0:12.00) 0.10.20 [5] 8.16L 0:35.6 Andrew Mallyon 1000m 1200m (0:12.22) 0.11.11 0.12.27 [4] 9.44L 0:36.7 Andrew Mallyon 5 65.2 0:11.11 0:12.77 [4] 9.44L 0:36.7 James Orman Overall Overall (0:12.77) 0.12.77 [4] 9.44L 0:36.7 Emily Lang 1200m 1200m (0:12.73) 0.12.73 [6] 9.74L 0:36.8 Emily Lang 1200m 1200m (0:12.73) 0.13.39L 0:36.2 Nozi Tomizawa 1200m Overall (0:12.06) 1.00.2 1.00.2 1.00.2 9 6 DAUNTING INSTINCT 2 64.3 0:11.30 0:12.87 [9] 17.21L 0:37.3 10 1 BOULEVARD BOY 1	2	3	NINJITZOU	10	65.9	0:10.94	0:11.99 [1]	2.08L		0:35.77	-5
Georgina Cartwright 1200m 1200m (0:11.89)			Ryan Maloney		1200m	Overall	(0:11.99)				
4 10 LIPAROTA Cejay Graham 3 64.2 0:11.36 0:12.00 [5] 5.31L 0:35.6 5 2 HE'S A SAINT 8 63.6 0:11.49 0:12.22 [7] 8.16L 0:35.9 Andrew Mallyon 1000m 1200m (0:12.22) 0:11.11 0:12.77 [4] 9.44L 0:36.7 6 5 TAJALAT 5 65.2 0:11.11 0:12.77 [4] 9.44L 0:36.7 7 4 SEXY TIME 6 66.3 0:10.99 0:12.73 [6] 9.74L 0:36.9 8 12 FREYA'S MAGIC 9 63.1 0:11.58 0:12.06 [10] 13.39L 0:36.2 Nozi Tomizawa 1200m Overall (0:12.06) 0:20.6 0:20.6 0:20.6 0:37.4 9 6 DAUNTING INSTINCT 2 64.3 0:11.30 0:12.87 [9] 17.21L 0:37.3 10 1 BOULEVARD BOY 1 63.4 0:11.39 0:30.10 [8] 17.67L 0:37.3	3	7	MAN OF THE TOWN	4	64.9	0:11.19	0:11.89 [3]	2.58L		0:35.53	+0
Cejay Graham 1000m Overall (0:12.00) 5 2 HE'S A SAINT 8 63.6 0:11.49 0:12.22 [7] 8.16L 0:35.9 Andrew Mallyon 1000m 1200m (0:12.22) 0 0 0 6 5 TAJALAT 5 65.2 0:11.11 0:12.77 [4] 9.44L 0:36.7 7 4 SEXY TIME 6 66.3 0:10.99 0:12.73 [6] 9.74L 0:36.9 Emily Lang 1200m 1200m (0:12.73) 0:12.73 0:39.4 0:36.2 Nozi Tomizawa 1200m Overall (0:12.06) 0:3.91 0:3.91 0:37.4 Paul Hamblin 1200m Overall (0:12.87) 0:37.4 0:37.4 10 1 BOULEVARD BOY 1 63.4 0:11.39 0:13.01 [8] 17.67L 0:37.3			Georgina Cartwright		1200m	1200m	(0:11.89)				
5 2 HE'S A SAINT 8 63.6 0:11.49 0:12.22 [7] 8.16L 0:35.9 Andrew Mallyon 1000m 1200m (0:12.22) 0.36.7 6 5 TAJALAT 5 65.2 0:11.11 0:12.77 [4] 9.44L 0:36.7 7 4 SEXY TIME 6 66.3 0:10.99 0:12.73 [6] 9.74L 0:36.9 8 12 FREYA'S MAGIC 9 63.1 0:11.58 0:12.06 [10] 13.39L 0:36.2 Nozi Tomizawa 1200m Overall (0:12.06) 0:22.87 [9] 17.21L 0:37.4 9 6 DAUNTING INSTINCT 2 64.3 0:11.30 0:12.87 [9] 17.21L 0:37.4 10 1 BOULEVARD BOY 1 63.4 0:11.39 0:13.01 [8] 17.67L 0:37.3	4	10	LIPAROTA	3	64.2	0:11.36	0:12.00 [5]	5.31L		0:35.69	+0
Andrew Mallyon 1000m 1200m (0:12.22) 6 5 TAJALAT 5 65.2 0:11.11 0:12.77 [4] 9.44L 0:36.7 James Orman Overall Overall (0:12.77) 7 4 SEXY TIME 6 6 66.3 0:10.99 0:12.73 [6] 9.74L 0:36.9 Emily Lang 1200m 1200m (0:12.73) 8 12 FREYA'S MAGIC 9 63.1 0:11.58 0:12.06 [10] 13.39L 0:36.2 Nozi Tomizawa 1200m Overall (0:12.06) 9 6 DAUNTING INSTINCT 2 64.3 0:11.30 0:12.87 [9] 17.21L 0:37.4 Paul Hamblin 1200m Overall (0:12.87) 10 1 BOULEVARD BOY 1 63.4 0:11.39 0:13.01 [8] 17.67L			Cejay Graham		1000m	Overall	(0:12.00)				
6 5 TAJALAT 5 65.2 0:11.11 0:12.77 [4] 9.44L 0:36.7 James Orman Overall (0:12.77) 7 4 SEXY TIME 6 66.3 0:10.99 0:12.73 [6] 9.74L 0:36.9 Emily Lang 1200m 1200m (0:12.73) 8 12 FREYA'S MAGIC 9 63.1 0:11.58 0:12.06 [10] 13.39L 0:36.2 Nozi Tomizawa 1200m Overall (0:12.06) 9 6 DAUNTING INSTINCT 2 64.3 0:11.30 0:12.87 [9] 17.21L 0:37.4 Paul Hamblin 1200m Overall (0:12.87) 10 1 BOULEVARD BOY 1 63.4 0:11.39 0:13.01 [8] 17.67L	5	2	HE'S A SAINT	8	63.6	0:11.49	0:12.22 [7]	8.16L		0:35.90	-3
James Orman Overall Overall (0:12.77) 7 4 SEXY TIME 6 66.3 0:10.99 0:12.73 [6] 9.74L 0:36.9 8 12 FREYA'S MAGIC 9 63.1 0:11.58 0:12.06 [10] 13.39L 0:36.2 Nozi Tomizawa 1200m Overall (0:12.06) 9 6 DAUNTING INSTINCT 2 64.3 0:11.30 0:12.87 [9] 17.21L 0:37.4 Paul Hamblin 1200m Overall (0:12.87) 0:37.3 0:37.3 10 1 BOULEVARD BOY 1 63.4 0:11.39 0:13.01 [8] 17.67L 0:37.3			Andrew Mallyon		1000m	1200m	(0:12.22)				
7 4 SEXY TIME 6 66.3 0:10.99 0:12.73 [6] 9.74L 0:36.9 Emily Lang 1200m 1200m (0:12.73) 8 12 FREYA'S MAGIC 9 63.1 0:11.58 0:12.06 [10] 13.39L 0:36.2 Nozi Tomizawa 1200m Overall (0:12.06) 9 6 DAUNTING INSTINCT 2 64.3 0:11.30 0:12.87 [9] 17.21L 0:37.4 Paul Hamblin 1200m Overall (0:12.87) 10 1 BOULEVARD BOY 1 63.4 0:11.39 0:13.01 [8] 17.67L	6	5	TAJALAT	5	65.2	0:11.11	0:12.77 [4]	9.44L		0:36.79	-5
Emily Lang 1200m 1200m (0:12.73) 8 12 FREYA'S MAGIC 9 63.1 0:11.58 0:12.06 [10] 13.39L 0:36.2 Nozi Tomizawa 1200m Overall (0:12.06) 9 6 DAUNTING INSTINCT 2 64.3 0:11.30 0:12.87 [9] 17.21L Paul Hamblin 1200m Overall (0:12.87) 10 1 BOULEVARD BOY 1 63.4 0:11.39 0:13.01 [8] 17.67L			James Orman		Overall	Overall	(0:12.77)				
8 12 FREYA'S MAGIC Nozi Tomizawa 9 63.1 0:11.58 0:12.06 [10] 13.39L 0:36.2 (10) 0:36.2 (10) 0.36.2 (10) 0.36.2 (10) 0.36.2 (10) 0.36.2 (10) 0.36.2 (10) 0.36.2 (10) 0.36.2 (10) 0.36.2 (10) 0.36.2 (10) 0.36.2 (10) 0.36.2 (10) 0.37.4 (10) 0.37.4 (10) 0.37.4 (10) 0.37.4 (10) 0.37.4 (10) 0.37.3 (10)	7	4	SEXY TIME	6	66.3	0:10.99	0:12.73 [6]	9.74L		0:36.98	-1
Nozi Tomizawa 1200m Overall (0:12.06) 9 6 DAUNTING INSTINCT 2 64.3 0:11.30 0:12.87 [9] 17.21L Paul Hamblin 1200m Overall (0:12.87) 10 1 BOULEVARD BOY 1 63.4 0:11.39 0:13.01 [8] 17.67L			Emily Lang		1200m	1200m	(0:12.73)				
9 6 DAUNTING INSTINCT 2 64.3 0:11.30 0:12.87 [9] 17.21L Paul Hamblin 1200m Overall (0:12.87) 10 1 BOULEVARD BOY 1 63.4 0:11.39 0:13.01 [8] 17.67L 0:37.4	8	12	FREYA'S MAGIC	9	63.1	0:11.58	0:12.06 [10]	13.39L		0:36.29	-1
Paul Hamblin 1200m Overall (0:12.87) 10 1 BOULEVARD BOY 1 63.4 0:11.39 0:13.01 [8] 17.67L 0:37.3			Nozi Tomizawa		1200m	Overall	(0:12.06)				
10 1 BOULEVARD BOY 1 63.4 0:11.39 0:13.01 [8] 17.67L 0:37.3	9	6	DAUNTING INSTINCT	2	64.3	0:11.30	0:12.87 [9]	17.21L		0:37.48	-5
			Paul Hamblin		1200m	Overall	(0:12.87)				
Luke Dempsey 1200m Overall (0:13.01)	10	1	BOULEVARD BOY	1	63.4	0:11.39	0:13.01 [8]	17.67L		0:37.37	-4
			Luke Dempsey		1200m	Overall	(0:13.01)				

Scratched: Dare I Say (#11), Avior (#9)

Report Created: Wed 5 February 2025 16:55 GMT+ (Note: Timing is based on position data)

[] Ranking at each section and finish .:-..- No data available at this section

No data available

NA

SCN DNF DNT

CN Saddle cloth number
NF Did not finish
NT Did not track





Horse/Jockey Name Pele Princess Final Rank 1 Fastest Section Time (Section) 0:11.19 (400m) Top Speed [km/h] (Section) 66.0 (200m) Race State Finished



Ipswich QLD Professional

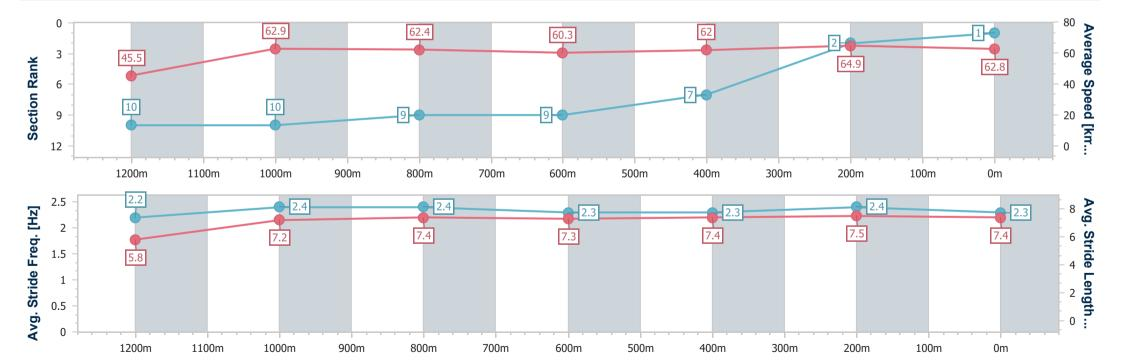
Race 3: SCHWEPPES Maiden Handicap - 1350m



05 February 2025 - 15:23

Track Rating: Soft 6, Weather: Overcast, Rail Position: +3.5m Entire

Section	Overall	1200m	1000m	800m	600m	400m	200m
Section Times	1:20.92 [1] (0:11.86)	1:09.06 [10] (0:11.47)	0:57.59 [10] (0:11.48)	0:46.11 [9] (0:11.87)	0:34.24 [9] (0:11.60)	0:22.64 [7] (0:11.19)	0:11.45 [2] (0:11.45)
Average Speed [km/h]	45.5	62.9	62.4	60.3	62.0	64.9	62.8
Top Speed [km/h]	61.4	63.9	63.4	61.9	65.9	65.9	66.0
Avg. Dist. to Rail [m]	4.8	1.4	1.1	1.8	0.6	4.1	7.1
Avg. Stride Freq. [Hz]	2.2	2.4	2.4	2.3	2.3	2.4	2.3
Avg. Stride Length [m]	5.8	7.2	7.4	7.3	7.4	7.5	7.4



Report Created: Wed 5 February 2025 16:55 GMT+10

[] Ranking at each section and finish

-:--- No data available at this section





Horse/Jockey Name Final Rank 2 Fastest Section Time (Section) Top Speed [km/h] (Section) Race State Ninjitzou 0:10.94 (Overall) 65.9 (1200m) Finished



Ipswich QLD Professional

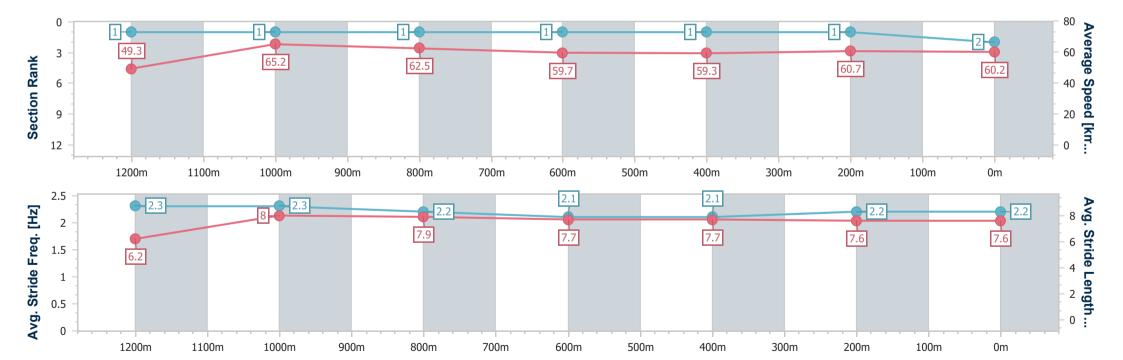
Race 3: SCHWEPPES Maiden Handicap - 1350m



05 February 2025 - 15:23

Track Rating: Soft 6, Weather: Overcast, Rail Position: +3.5m Entire

Section	Overall	1200m	1000m	800m	600m	400m	200m
Section Times	1:21.27 [2] (0:10.94)	1:10.33 [1] (0:11.04)	0:59.29 [1] (0:11.53)	0:47.76 [1] (0:11.99)	0:35.77 [1] (0:12.03)	0:23.74 [1] (0:11.75)	0:11.99 [1] (0:11.99)
Average Speed [km/h]	49.3	65.2	62.5	59.7	59.3	60.7	60.2
Top Speed [km/h]	64.8	65.9	64.6	60.2	60.1	61.8	61.5
Avg. Dist. to Rail [m]	7.0	0.9	0.3	1.5	2.1	1.4	3.0
Avg. Stride Freq. [Hz]	2.3	2.3	2.2	2.1	2.1	2.2	2.2
Avg. Stride Length [m]	6.2	8.0	7.9	7.7	7.7	7.6	7.6



Report Created: Wed 5 February 2025 16:55 GMT+10

[] Ranking at each section and finish

-:--- No data available at this section





Horse/Jockey Name Man Of The Town Final Rank 3 Fastest Section Time (Section) 0:11.19 (1200m) Top Speed [km/h] (Section) 64.9 (1200m) Race State Finished



Ipswich QLD Professional

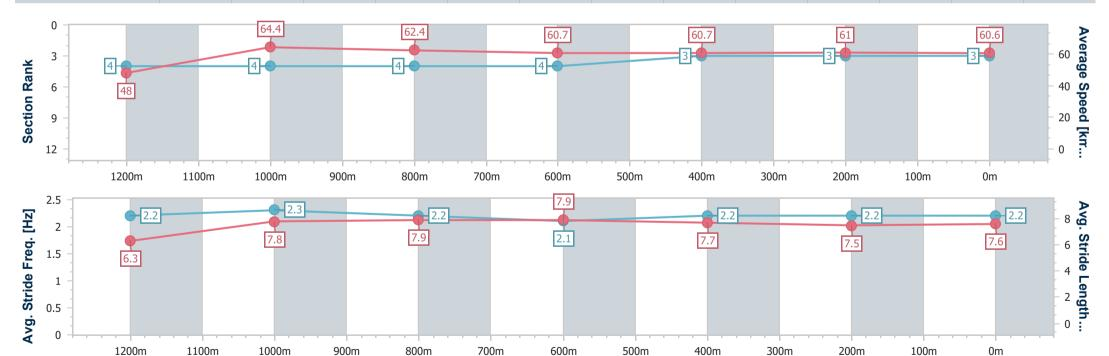
Race 3: SCHWEPPES Maiden Handicap - 1350m



05 February 2025 - 15:23

Track Rating: Soft 6, Weather: Overcast, Rail Position: +3.5m Entire

Section	Overall	1200m	1000m	800m	600m	400m	200m
Section Times	1:21.36 [3] (0:11.28)	1:10.08 [4] (0:11.19)	0:58.89 [4] (0:11.54)	0:47.35 [4] (0:11.82)	0:35.53 [4] (0:11.83)	0:23.70 [3] (0:11.81)	0:11.89 [3] (0:11.89)
Average Speed [km/h]	48.0	64.4	62.4	60.7	60.7	61.0	60.6
Top Speed [km/h]	63.3	64.9	64.3	61.1	61.6	62.3	61.1
Avg. Dist. to Rail [m]	2.7	1.1	0.3	0.8	0.6	1.3	4.3
Avg. Stride Freq. [Hz]	2.2	2.3	2.2	2.1	2.2	2.2	2.2
Avg. Stride Length [m]	6.3	7.8	7.9	7.9	7.7	7.5	7.6



Report Created: Wed 5 February 2025 16:55 GMT+10

[] Ranking at each section and finish

-:--- No data available at this section





Horse/Jockey Name Liparota Final Rank 4 Fastest Section Time (Section) Top Speed [km/h] (Section) Race State Liparota 64.2 (1000m) Finished



Ipswich QLD Professional

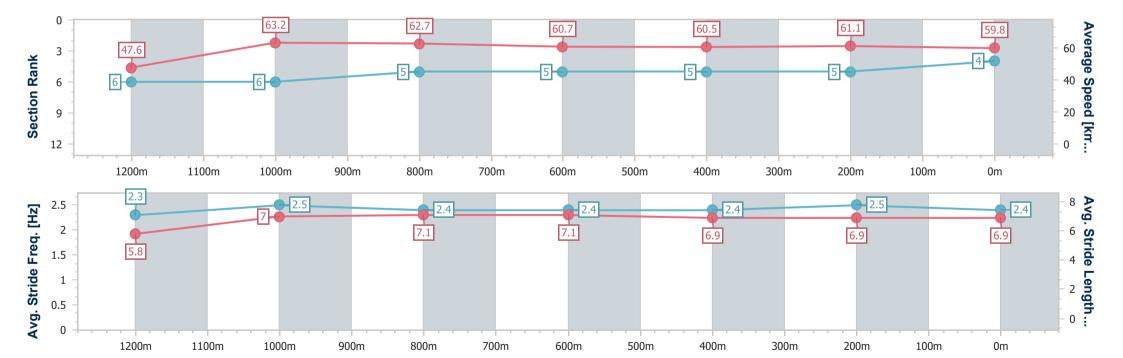
Race 3: SCHWEPPES Maiden Handicap - 1350m



05 February 2025 - 15:23

Track Rating: Soft 6, Weather: Overcast, Rail Position: +3.5m Entire

Section	Overall	1200m	1000m	800m	600m	400m	200m
Section Times	1:21.82 [4] (0:11.36)	1:10.46 [6] (0:11.42)	0:59.04 [6] (0:11.49)	0:47.55 [5] (0:11.86)	0:35.69 [5] (0:11.85)	0:23.84 [5] (0:11.84)	0:12.00 [5] (0:12.00)
Average Speed [km/h]	47.6	63.2	62.7	60.7	60.5	61.1	59.8
Top Speed [km/h]	61.5	64.1	64.2	60.9	61.2	61.5	61.1
Avg. Dist. to Rail [m]	2.1	1.2	0.4	0.4	0.5	1.5	2.9
Avg. Stride Freq. [Hz]	2.3	2.5	2.4	2.4	2.4	2.5	2.4
Avg. Stride Length [m]	5.8	7.0	7.1	7.1	6.9	6.9	6.9



Report Created: Wed 5 February 2025 16:55 GMT+10

[] Ranking at each section and finish

-:--- No data available at this section





Horse/Jockey Name Final Rank Fastest Section Time (Section) Top Speed [km/h] (Section) Race State He's A Saint 5 0:11.49 (1200m) Finished



Ipswich QLD Professional

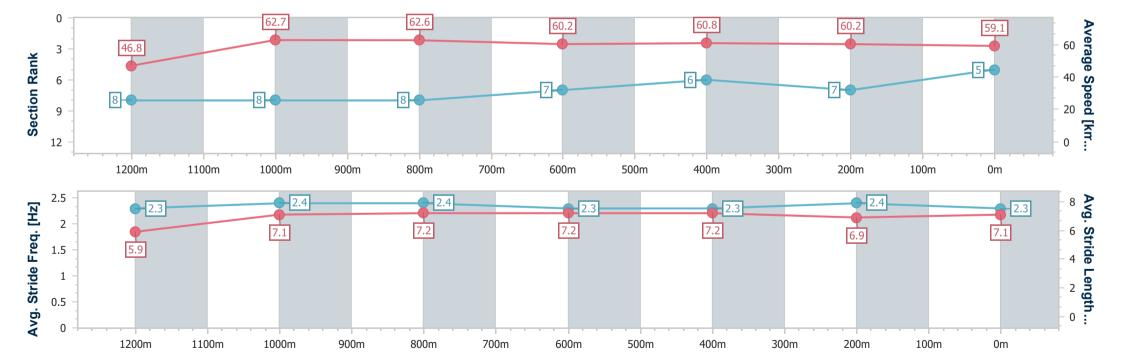
Race 3: SCHWEPPES Maiden Handicap - 1350m



05 February 2025 - 15:23

Track Rating: Soft 6, Weather: Overcast, Rail Position: +3.5m Entire

Section	Overall	1200m	1000m	800m	600m	400m	200m
Section Times	1:22.31 [5] (0:11.57)	1:10.74 [8] (0:11.49)	0:59.25 [8] (0:11.49)	0:47.76 [8] (0:11.86)	0:35.90 [7] (0:11.80)	0:24.10 [6] (0:11.88)	0:12.22 [7] (0:12.22)
Average Speed [km/h]	46.8	62.7	62.6	60.2	60.8	60.2	59.1
Top Speed [km/h]	61.7	63.6	63.6	60.9	61.2	62.0	59.5
Avg. Dist. to Rail [m]	5.2	1.4	0.3	1.2	1.3	0.7	1.4
Avg. Stride Freq. [Hz]	2.3	2.4	2.4	2.3	2.3	2.4	2.3
Avg. Stride Length [m]	5.9	7.1	7.2	7.2	7.2	6.9	7.1



Report Created: Wed 5 February 2025 16:55 GMT+10

[] Ranking at each section and finish

-:--- No data available at this section





Horse/Jockey Name Final Rank Fastest Section Time (Section) Top Speed [km/h] (Section) Race State Tajalat 6 0:11.11 (Overall) Finished



Ipswich QLD Professional

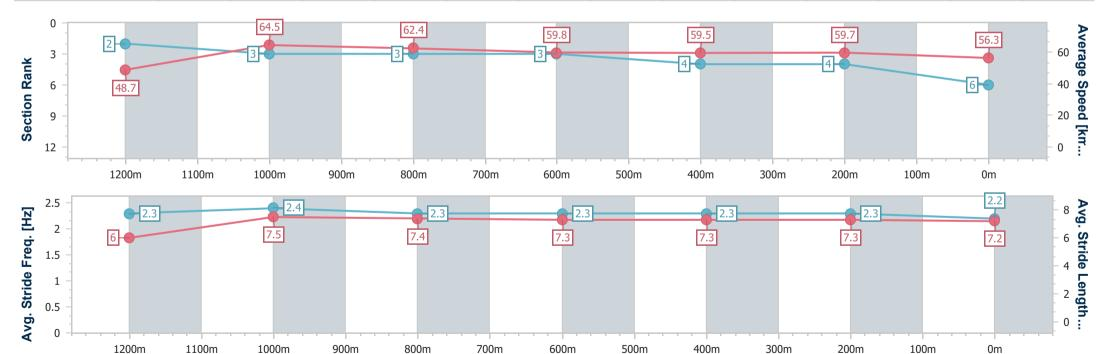
Race 3: SCHWEPPES Maiden Handicap - 1350m



05 February 2025 - 15:23

Track Rating: Soft 6, Weather: Overcast, Rail Position: +3.5m Entire

Section	Overall	1200m	1000m	800m	600m	400m	200m
Section Times	1:22.52 [6] (0:11.11)	1:11.41 [2] (0:11.14)	1:00.27 [3] (0:11.50)	0:48.77 [3] (0:11.98)	0:36.79 [3] (0:12.05)	0:24.74 [4] (0:11.97)	0:12.77 [4] (0:12.77)
Average Speed [km/h]	48.7	64.5	62.4	59.8	59.5	59.7	56.3
Top Speed [km/h]	65.2	65.0	64.0	60.5	60.2	60.8	58.7
Avg. Dist. to Rail [m]	3.6	1.4	0.5	1.4	1.9	1.1	0.7
Avg. Stride Freq. [Hz]	2.3	2.4	2.3	2.3	2.3	2.3	2.2
Avg. Stride Length [m]	6.0	7.5	7.4	7.3	7.3	7.3	7.2



Report Created: Wed 5 February 2025 16:55 GMT+10

[] Ranking at each section and finish

-:--- No data available at this section





Horse/Jockey Name Final Rank 7 Fastest Section Time (Section) Top Speed [km/h] (Section) Race State Sexy Time 7 66.3 (1200m) Finished



Ipswich QLD Professional

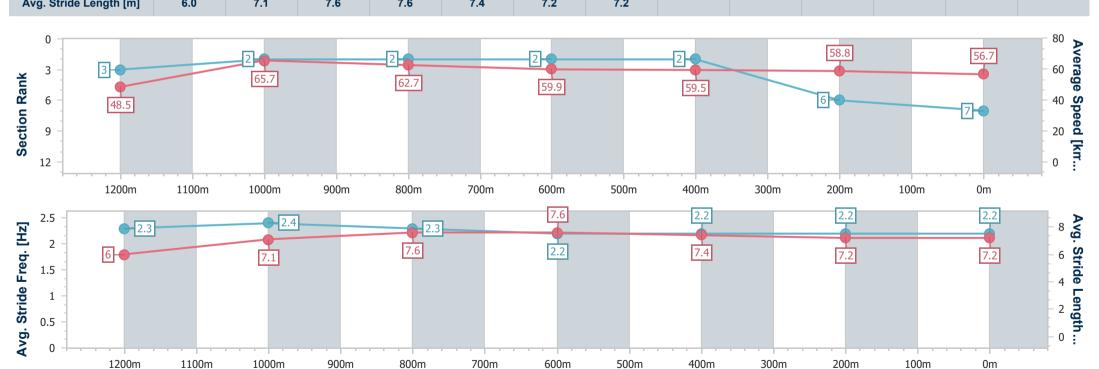
Race 3: SCHWEPPES Maiden Handicap - 1350m



05 February 2025 - 15:23

Track Rating: Soft 6, Weather: Overcast, Rail Position: +3.5m Entire

Section	Overall	1200m	1000m	800m	600m	400m	200m
Section Times	1:22.57 [7] (0:11.15)	1:11.42 [3] (0:10.99)	1:00.43 [2] (0:11.49)	0:48.94 [2] (0:11.96)	0:36.98 [2] (0:12.07)	0:24.91 [2] (0:12.18)	0:12.73 [6] (0:12.73)
Average Speed [km/h]	48.5	65.7	62.7	59.9	59.5	58.8	56.7
Top Speed [km/h]	64.8	66.3	64.5	60.7	59.8	59.5	58.0
Avg. Dist. to Rail [m]	4.8	2.6	0.4	0.9	1.2	0.8	2.5
Avg. Stride Freq. [Hz]	2.3	2.4	2.3	2.2	2.2	2.2	2.2
Avg. Stride Length [m]	6.0	7.1	7.6	7.6	7.4	7.2	7.2



Report Created: Wed 5 February 2025 16:55 GMT+10

[] Ranking at each section and finish

-:--- No data available at this section





Horse/Jockey Name Freya's Magic Final Rank 8 Fastest Section Time (Section) 0:11.58 (Overall) Top Speed [km/h] (Section) 63.1 (1200m) Race State Finished



Ipswich QLD Professional

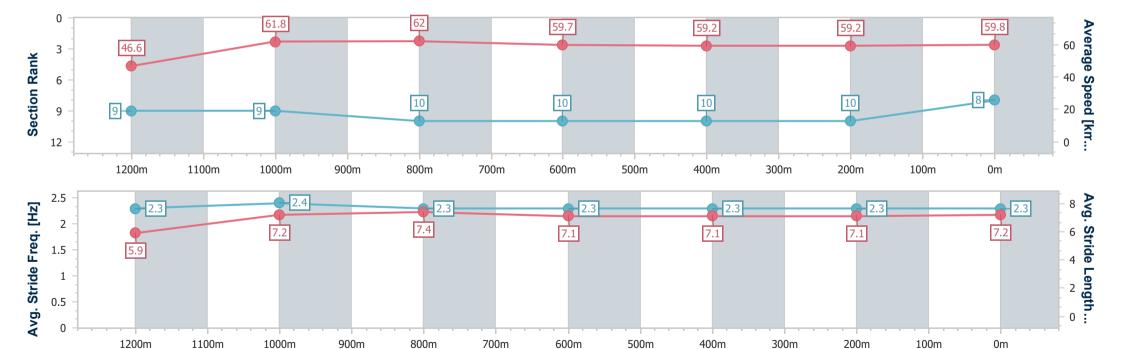
Race 3: SCHWEPPES Maiden Handicap - 1350m



05 February 2025 - 15:23

Track Rating: Soft 6, Weather: Overcast, Rail Position: +3.5m Entire

Section	Overall	1200m	1000m	800m	600m	400m	200m
Section Times	1:23.20 [8]	1:11.62 [9]	0:59.93 [9]	0:48.33 [10]	0:36.29 [10]	0:24.20 [10]	0:12.06 [10]
	(0:11.58)	(0:11.69)	(0:11.60)	(0:12.04)	(0:12.09)	(0:12.14)	(0:12.06)
Average Speed [km/h]	46.6	61.8	62.0	59.7	59.2	59.2	59.8
Top Speed [km/h]	62.1	63.1	62.8	62.1	60.2	60.5	60.6
Avg. Dist. to Rail [m]	7.4	3.1	0.4	0.7	1.1	1.7	4.6
Avg. Stride Freq. [Hz]	2.3	2.4	2.3	2.3	2.3	2.3	2.3
Avg. Stride Length [m]	5.9	7.2	7.4	7.1	7.1	7.1	7.2



Report Created: Wed 5 February 2025 16:55 GMT+10

[] Ranking at each section and finish

-:--- No data available at this section





Horse/Jockey Name Daunting Instinct Final Rank Fastest Section Time (Section) Top Speed [km/h] (Section) Race State Daunting Instinct 9 64.3 (Overall) Finished



Ipswich QLD Professional

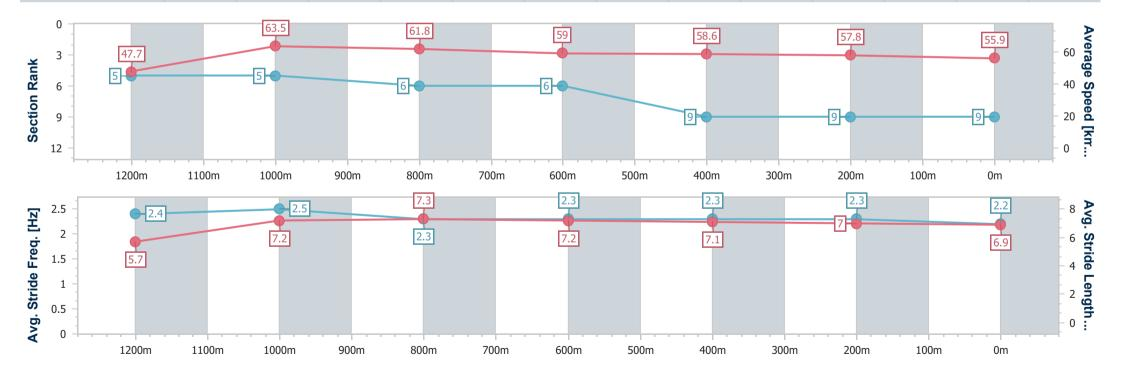
Race 3: SCHWEPPES Maiden Handicap - 1350m



05 February 2025 - 15:23

Track Rating: Soft 6, Weather: Overcast, Rail Position: +3.5m Entire

Section	Overall	1200m	1000m	800m	600m	400m	200m
Section Times	1:23.85 [9] (0:11.30)	1:12.55 [5] (0:11.34)	1:01.21 [5] (0:11.66)	0:49.55 [6] (0:12.07)	0:37.48 [6] (0:12.22)	0:25.26 [9] (0:12.39)	0:12.87 [9] (0:12.87)
Average Speed [km/h]	47.7	63.5	61.8	59.0	58.6	57.8	55.9
Top Speed [km/h]	62.8	64.3	62.5	60.5	60.1	58.6	58.8
Avg. Dist. to Rail [m]	1.5	0.5	0.6	2.0	2.0	1.2	0.4
Avg. Stride Freq. [Hz]	2.4	2.5	2.3	2.3	2.3	2.3	2.2
Avg. Stride Length [m]	5.7	7.2	7.3	7.2	7.1	7.0	6.9



Report Created: Wed 5 February 2025 16:55 GMT+10

[] Ranking at each section and finish

-:--- No data available at this section





Horse/Jockey Name Final Rank 10 Fastest Section Time (Section) Top Speed [km/h] (Section) Race State Boulevard Boy 0:11.39 (Overall) 63.4 (1200m) Finished



Ipswich QLD Professional

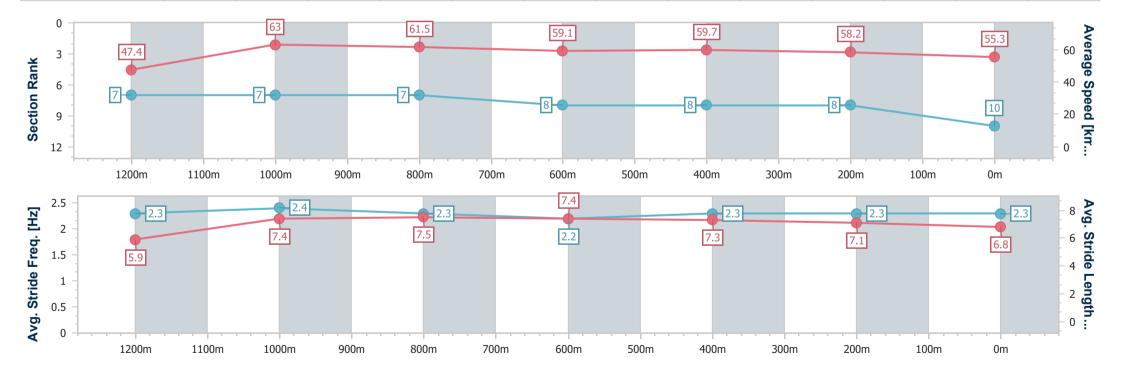
Race 3: SCHWEPPES Maiden Handicap - 1350m



05 February 2025 - 15:23

Track Rating: Soft 6, Weather: Overcast, Rail Position: +3.5m Entire

Section	Overall	1200m	1000m	800m	600m	400m	200m
Section Times	1:23.92 [10] (0:11.39)	1:12.53 [7] (0:11.42)	1:01.11 [7] (0:11.66)	0:49.45 [7] (0:12.08)	0:37.37 [8] (0:12.01)	0:25.36 [8] (0:12.35)	0:13.01 [8] (0:13.01)
Average Speed [km/h]	47.4	63.0	61.5	59.1	59.7	58.2	55.3
Top Speed [km/h]	62.4	63.4	63.0	60.4	60.1	59.5	58.0
Avg. Dist. to Rail [m]	1.0	0.5	1.1	2.0	1.4	0.6	1.8
Avg. Stride Freq. [Hz]	2.3	2.4	2.3	2.2	2.3	2.3	2.3
Avg. Stride Length [m]	5.9	7.4	7.5	7.4	7.3	7.1	6.8



Report Created: Wed 5 February 2025 16:55 GMT+10

[] Ranking at each section and finish

-:--- No data available at this section

