



Track Rating: Synthetic, Weather: Fine, Rail Position: +0m Entire

Secti Field		5				Overall 1:35.41 (0:10.27)	1400m 1:25.14 (0:11.24)	1200m 1:13.90 (0:11.25)	1000m 1:02.65 (0:11.84)	800m 0:50.81 (0:12.05)	600m 0:38.76 (0:12.22)	400m 0:26.54 (0:13.20)	Last 600m 0:38.76	
Rank	TAE	B Horse/Jockey	Barrier	Top Speed [km/h]	Fastest Section									Distance Travelled [m]
1	5	GREGARIOUS	7	66.1	0:10.28	1:35.41 [1]	1:25.13 [2]	1:13.81 [2]	1:02.65 [1]	0:50.78 [2]	0:38.76 [1]	0:26.54 [1]	0:38.76	
		Jace McMurray		1400m	Overall	(0:10.28)	(0:11.32)	(0:11.16)	(0:11.87)	(0:12.02)	(0:12.22)	(0:13.20)		
2	14	BENEDICT ARNOLD	3	64.7	0:10.27	1:35.49 [2]	1:25.22 [1]	1:13.98 [1]	1:02.55 [3]	0:50.63 [3]	0:38.50 [4]	0:26.16 [4]	0:38.50	-9
		Rikki Jamieson		1400m	Overall	(0:10.27)	(0:11.24)	(0:11.43)	(0:11.92)	(0:12.13)	(0:12.34)	(0:13.04)		
3	3	KOZANI	6	65.5	0:10.68	1:35.60 [3]	1:24.92 [9]	1:13.56 [7]	1:02.34 [6]	0:50.39 [7]	0:38.09 [9]	0:25.77 [9]	0:38.09	+1
		Corey Sutherland		1200m	Overall	(0:10.68)	(0:11.36)	(0:11.22)	(0:11.95)	(0:12.30)	(0:12.32)	(0:12.73)		
4	8	OUTWITTED	11	65.9	0:10.38	1:35.82 [4]	1:25.44 [5]	1:13.96 [5]	1:02.73 [5]	0:50.96 [4]	0:38.90 [3]	0:26.61 [3]	0:38.90	+3
		Luke Rolls		1200m	Overall	(0:10.38)	(0:11.48)	(0:11.23)	(0:11.77)	(0:12.06)	(0:12.29)	(0:13.02)		
5	6	THE WELLIAN	1	64.9	0:10.57	1:35.83 [5]	1:25.26 [7]	1:13.89 [6]	1:02.53 [7]	0:50.65 [6]	0:38.52 [7]	0:26.22 [7]	0:38.52	-6
		Adin Thompson		1400m	Overall	(0:10.57)	(0:11.37)	(0:11.36)	(0:11.88)	(0:12.13)	(0:12.30)	(0:13.02)		
6	11	JULIETA	2	64.3	0:10.89	1:35.85 [6]	1:24.96 [11]	1:13.52 [10]	1:02.23 [10]	0:50.49 [9]	0:38.35 [8]	0:26.07 [8]	0:38.35	-5
		Elione Chaves		1200m	Overall	(0:10.89)	(0:11.44)	(0:11.29)	(0:11.74)	(0:12.14)	(0:12.28)	(0:12.94)		
7	1	MINIMAL	4	65.0	0:10.31	1:35.88 [7]	1:25.57 [4]	1:14.13 [4]	1:02.80 [4]	0:50.79 [5]	0:38.71 [5]	0:26.44 [5]	0:38.71	-3
		Erin Molloy		1400m	Overall	(0:10.31)	(0:11.44)	(0:11.33)	(0:12.01)	(0:12.08)	(0:12.27)	(0:13.06)		
8	9	AIMA SUN	5	65.6	0:10.28	1:36.02 [8]	1:25.74 [3]	1:14.39 [3]	1:03.21 [2]	0:51.42 [1]	0:39.37 [2]	0:27.10 [2]	0:39.37	-10
		Courtney Bellamy		1400m	Overall	(0:10.28)	(0:11.35)	(0:11.18)	(0:11.79)	(0:12.05)	(0:12.27)	(0:13.38)		
9	15	PARCHEMIN	8	65.6	0:10.47	1:36.42 [9]	1:25.95 [6]	1:14.34 [8]	1:03.00 [8]	0:51.21 [8]	0:39.14 [6]	0:26.89 [6]	0:39.14	-3
		Dylan Turner		1200m	Overall	(0:10.47)	(0:11.61)	(0:11.34)	(0:11.79)	(0:12.07)	(0:12.25)	(0:13.07)		
10	7	DAMIANI	10	64.0	0:10.76	1:37.84 [10]	1:27.08 [10]	1:15.28 [11]	1:03.94 [11]	0:52.20 [11]	0:39.85 [11]	0:27.44 [10]	0:39.85	+2
		Michael Cahill		1200m	Overall	(0:10.76)	(0:11.80)	(0:11.34)	(0:11.74)	(0:12.35)	(0:12.41)	(0:13.36)		

Scratched: Pauli (#18), Step On Fire (#13), Quick Shot (#16), Cash Artist (#17), Ucelle (#12), Exposition (#4), Kareem (#2)

Report Created: Sat 1 February 2025 17:08 GMT+1 (Note: Timing is based on position data)

- [] Ranking at each section and finish
- -:--- No data available at this section
- NA No data available

- SCN Saddle cloth number
- **DNF** Did not finish
- **DNT** Did not track



Page 1/15





Track Rating: Synthetic, Weather: Fine, Rail Position: +0m Entire

Sectio Field		i				Overall 1:35.41 (0:10.27)	1400m 1:25.14 (0:11.24)	1200m 1:13.90 (0:11.25)	1000m 1:02.65 (0:11.84)	800m 0:50.81 (0:12.05)	600m 0:38.76 (0:12.22)	400m 0:26.54 (0:13.20)	Last 600m 0:38.76	
Rank	ТАВ	Horse/Jockey	Barrier	Top Speed [km/h]	Fastest Section									Distance Travelled [m]
11	10	ZASCEED	12	65.1	0:10.61	1:39.32 [11]	1:28.71 [8]	1:17.13 [9]	1:05.83 [9]	0:53.92 [10]	0:41.49 [10]	0:28.82 [11]	0:41.49	+1
		Rob Thorburn		1400m	Overall	(0:10.61)	(0:11.58)	(0:11.30)	(0:11.91)	(0:12.43)	(0:12.67)	(0:13.81)		

Scratched: Pauli (#18), Step On Fire (#13), Quick Shot (#16), Cash Artist (#17), Ucelle (#12), Exposition (#4), Kareem (#2)

Report Created: Sat 1 February 2025 17:08 GMT+1 (Note: Timing is based on position data)

- [] Ranking at each section and finish
- -:--- No data available at this section

NA No data available

SCNSaddle cloth numberDNFDid not finish

DNT Did not track



Page 2/15





Track Rating: Synthetic, Weather: Fine, Rail Position: +0m Entire

Sectio Field		5				200m 0:13.34 (0:13.34)			Last 600m 0:38.76	
Rank	TAE	B Horse/Jockey	Barrier	Top Speed [km/h]	Fastest Section		Margin			Distance Travelled [m]
1	5	GREGARIOUS	7	66.1	0:10.28	0:13.34 [1]	1:35.41		0:38.76	
		Jace McMurray		1400m	Overall	(0:13.34)				
2	14	BENEDICT ARNOLD	3	64.7	0:10.27	0:13.12 [4]	0.4L		0:38.50	-9
		Rikki Jamieson		1400m	Overall	(0:13.12)				
3	3	KOZANI	6	65.5	0:10.68	0:13.04 [6]	0.9L		0:38.09	+1
		Corey Sutherland		1200m	Overall	(0:13.04)				
4	8	OUTWITTED	11	65.9	0:10.38	0:13.59 [2]	2.2L		0:38.90	+3
		Luke Rolls		1200m	Overall	(0:13.59)				
5	6	THE WELLIAN	1	64.9	0:10.57	0:13.20 [8]	2.3L		0:38.52	-6
		Adin Thompson		1400m	Overall	(0:13.20)				
6	11	JULIETA	2	64.3	0:10.89	0:13.13 [9]	2.4L		0:38.35	-5
		Elione Chaves		1200m	Overall	(0:13.13)				
7	1	MINIMAL	4	65.0	0:10.31	0:13.38 [5]	2.5L		0:38.71	-3
		Erin Molloy		1400m	Overall	(0:13.38)				
8	9	AIMA SUN	5	65.6	0:10.28	0:13.72 [3]	3.3L		0:39.37	-10
		Courtney Bellamy		1400m	Overall	(0:13.72)				
9	15	PARCHEMIN	8	65.6	0:10.47	0:13.82 [7]	5.6L		0:39.14	-3
		Dylan Turner		1200m	Overall	(0:13.82)				
10	7	DAMIANI	10	64.0	0:10.76	0:14.08 [10]	13.9L		0:39.85	+2
		Michael Cahill		1200m	Overall	(0:14.08)				

Scratched: Pauli (#18), Step On Fire (#13), Quick Shot (#16), Cash Artist (#17), Ucelle (#12), Exposition (#4), Kareem (#2)

Report Created: Sat 1 February 2025 17:08 GMT+1 (Note: Timing is based on position data)

- [] Ranking at each section and finish
- -:--.-- No data available at this section
- NA No data available

- SCN Saddle cloth number DNF Did not finish
- **DNT** Did not track







Track Rating: Synthetic, Weather: Fine, Rail Position: +0m Entire

Sectio Field 1						200m 0:13.34 (0:13.34)		Last 600m 0:38.76	
Rank	ТАВ	Horse/Jockey	Barrier	Top Speed [km/h]	Fastest Section		Margin		Distance Travelled [m]
11	10	ZASCEED	12	65.1	0:10.61	0:15.01 [11]	22.4L	0:41.49	+1
		Rob Thorburn		1400m	Overall	(0:15.01)			

Scratched: Pauli (#18), Step On Fire (#13), Quick Shot (#16), Cash Artist (#17), Ucelle (#12), Exposition (#4), Kareem (#2)

Report Created: Sat 1 February 2025 17:08 GMT+1 (Note: Timing is based on position data)

- [] Ranking at each section and finish
- -:--- No data available at this section

NA No data available

SCN Saddle cloth number DNF Did not finish

DNT Did not track



Page 4/15

Horse/Jockey Name	Gregarious
Final Rank	1
Fastest Section Time (Section)	0:10.28 (Overall)
Top Speed [km/h] (Section)	66.1 (1400m)
Race State	Finished

Race 6: QUEENSLAND JEWEL RACEDAY 8TH MARCH BENCHMARK 58 Handicap - 1540m

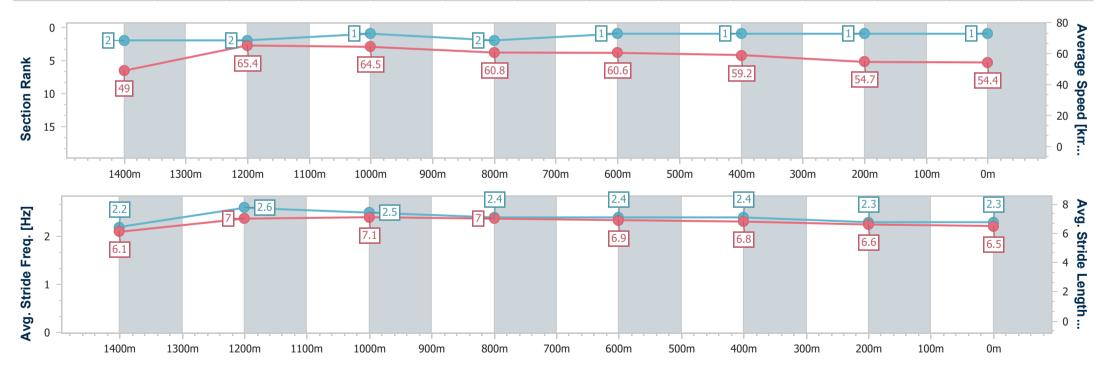


Page 5/15

data processed by

01 February 2025 - 16:46 Track Rating: Synthetic, Weather: Fine, Rail Position: +0m Entire

Section	Overall	1400m	1200m	1000m	800m	600m	400m	200m			
Section Times	1:35.41 [1] (0:10.28)	1:25.13 [2] (0:11.32)	1:13.81 [2] (0:11.16)	1:02.65 [1] (0:11.87)	0:50.78 [2] (0:12.02)	0:38.76 [1] (0:12.22)	0:26.54 [1] (0:13.20)	0:13.34 [1] (0:13.34)			
Average Speed [km/h]	49.0	65.4	64.5	60.8	60.6	59.2	54.7	54.4			
Top Speed [km/h]	64.7	66.1	65.8	62.4	61.5	61.7	56.5	54.5			
Avg. Dist. to Rail [m]	6.3	3.5	3.6	1.4	1.8	1.5	1.7	2.7			
Avg. Stride Freq. [Hz]	2.2	2.6	2.5	2.4	2.4	2.4	2.3	2.3			
Avg. Stride Length [m]	6.1	7.0	7.1	7.0	6.9	6.8	6.6	6.5			



Report Created: Sat 1 February 2025 17:08 GMT+10

[] Ranking at each section and finish

-:--- No data available at this section

Horse/Jockey Name	Benedict Arnold
Final Rank	2
Fastest Section Time (Section)	0:10.27 (Overall)
Top Speed [km/h] (Section)	64.7 (1400m)
Race State	Finished

Race 6: QUEENSLAND JEWEL RACEDAY 8TH MARCH BENCHMARK 58 Handicap - 1540m

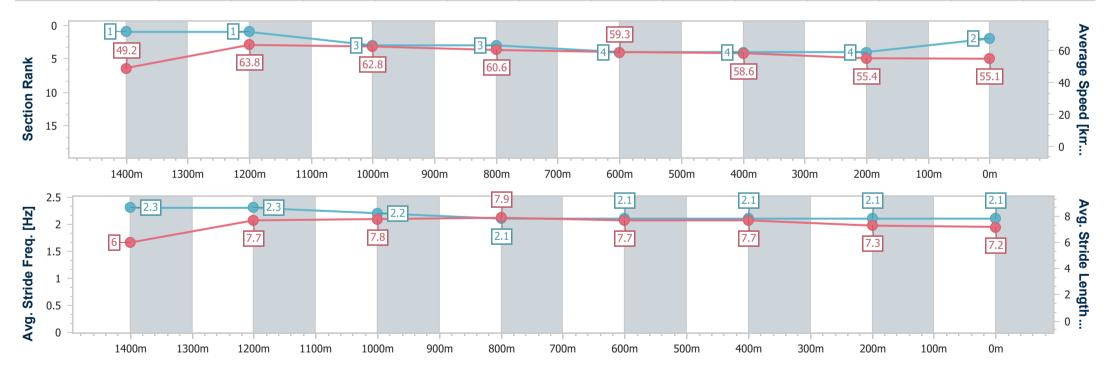


Page 6/15

data processed by

01 February 2025 - 16:46 Track Rating: Synthetic, Weather: Fine, Rail Position: +0m Entire

Section	Overall	1400m	1200m	1000m	800m	600m	400m	200m			
Section Times	1:35.49 [2] (0:10.27)	1:25.22 [1] (0:11.24)	1:13.98 [1] (0:11.43)	1:02.55 [3] (0:11.92)	0:50.63 [3] (0:12.13)	0:38.50 [4] (0:12.34)	0:26.16 [4] (0:13.04)	0:13.12 [4] (0:13.12)			
Average Speed [km/h]	49.2	63.8	62.8	60.6	59.3	58.6	55.4	55.1			
Top Speed [km/h]	64.7	64.7	64.0	61.5	60.8	60.9	56.7	55.3			
Avg. Dist. to Rail [m]	2.5	0.6	0.3	0.2	0.4	0.5	1.8	3.6			
Avg. Stride Freq. [Hz]	2.3	2.3	2.2	2.1	2.1	2.1	2.1	2.1			
Avg. Stride Length [m]	6.0	7.7	7.8	7.9	7.7	7.7	7.3	7.2			



Report Created: Sat 1 February 2025 17:08 GMT+10

[] Ranking at each section and finish

-:--- No data available at this section

|--|

Horse/Jockey Name	Kozani
Final Rank	3
Fastest Section Time (Section)	0:10.68 (Overall)
Top Speed [km/h] (Section)	65.5 (1200m)
Race State	Finished

Aquis Park Gold Coast Poly QLD Professional

Race 6: QUEENSLAND JEWEL RACEDAY 8TH MARCH BENCHMARK 58 Handicap - 1540m

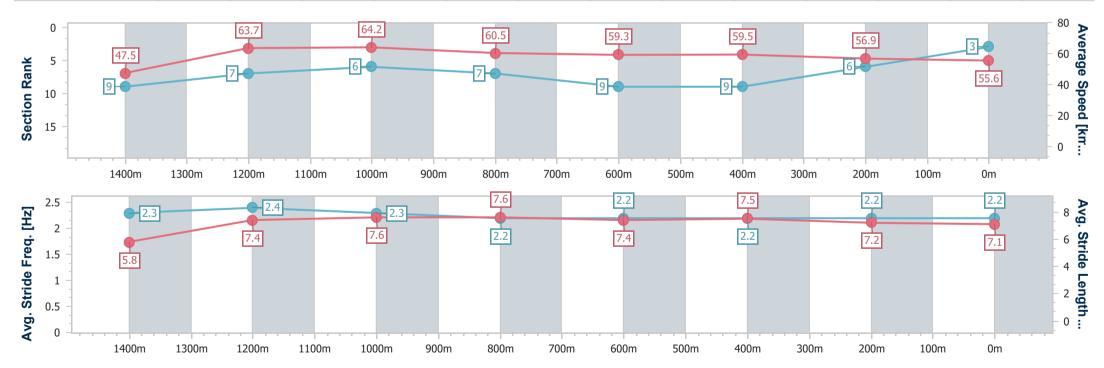


Page 7/15

data processed by

01 February 2025 - 16:46 Track Rating: Synthetic, Weather: Fine, Rail Position: +0m Entire

Section	Overall	1400m	1200m	1000m	800m	600m	400m	200m			
Section Times	1:35.60 [3] (0:10.68)	1:24.92 [9] (0:11.36)	1:13.56 [7] (0:11.22)	1:02.34 [6] (0:11.95)	0:50.39 [7] (0:12.30)	0:38.09 [9] (0:12.32)	0:25.77 [9] (0:12.73)	0:13.04 [6] (0:13.04)			
Average Speed [km/h]	47.5	63.7	64.2	60.5	59.3	59.5	56.9	55.6			
Top Speed [km/h]	65.4	65.5	65.5	62.8	60.6	61.1	58.4	56.5			
Avg. Dist. to Rail [m]	5.9	1.0	1.1	1.7	2.1	3.3	5.4	5.5			
Avg. Stride Freq. [Hz]	2.3	2.4	2.3	2.2	2.2	2.2	2.2	2.2			
Avg. Stride Length [m]	5.8	7.4	7.6	7.6	7.4	7.5	7.2	7.1			



Report Created: Sat 1 February 2025 17:08 GMT+10

[] Ranking at each section and finish

No data available at this section $\{a_i^*\}_{i=1,\dots,n-1}$

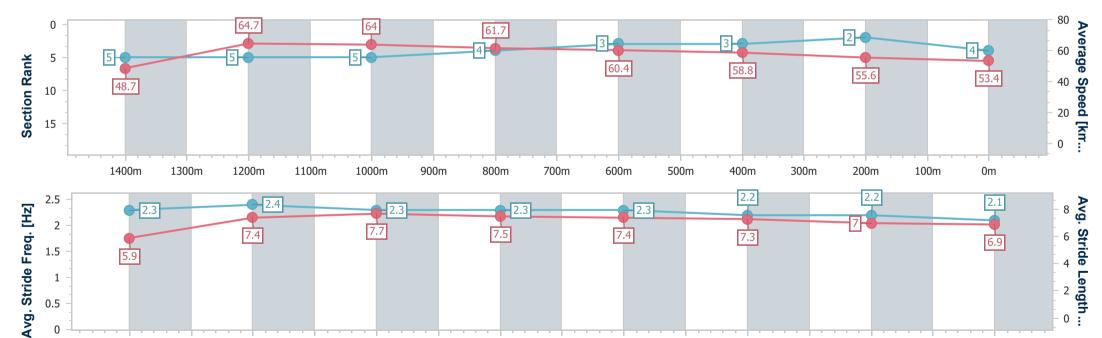
Horse/Jockey Name	Outwitted
Final Rank	4
Fastest Section Time (Section)	0:10.38 (Overall)
Top Speed [km/h] (Section)	65.9 (1200m)
Race State	Finished

Race 6: QUEENSLAND JEWEL RACEDAY 8TH MARCH BENCHMARK 58 Handicap - 1540m



01 February 2025 - 16:46 Track Rating: Synthetic, Weather: Fine, Rail Position: +0m Entire

Section	Overall	1400m	1200m	1000m	800m	600m	400m	200m			
Section Times	1:35.82 [4] (0:10.38)	1:25.44 [5] (0:11.48)	1:13.96 [5] (0:11.23)	1:02.73 [5] (0:11.77)	0:50.96 [4] (0:12.06)	0:38.90 [3] (0:12.29)	0:26.61 [3] (0:13.02)	0:13.59 [2] (0:13.59)			
Average Speed [km/h]	48.7	64.7	64.0	61.7	60.4	58.8	55.6	53.4			
Top Speed [km/h]	64.2	65.1	65.9	64.1	61.2	61.1	56.9	54.4			
Avg. Dist. to Rail [m]	9.7	3.7	3.3	2.0	2.1	2.0	2.9	4.4			
Avg. Stride Freq. [Hz]	2.3	2.4	2.3	2.3	2.3	2.2	2.2	2.1			
Avg. Stride Length [m]	5.9	7.4	7.7	7.5	7.4	7.3	7.0	6.9			



700m

600m

500m

400m

Report Created: Sat 1 February 2025 17:08 GMT+10

1300m

1200m

1100m

1000m

900m

800m

[] Ranking at each section and finish

-:--- No data available at this section

1400m

NA No data available



0m

Page 8/15

100m

200m

300m

|--|

Horse/Jockey Name	The Wellian
Final Rank	5
Fastest Section Time (Section)	0:10.57 (Overall)
Top Speed [km/h] (Section)	64.9 (1400m)
Race State	Finished

Race 6: QUEENSLAND JEWEL RACEDAY 8TH MARCH BENCHMARK 58 Handicap - 1540m



01 February 2025 - 16:46 Track Rating: Synthetic, Weather: Fine, Rail Position: +0m Entire

200m

100m

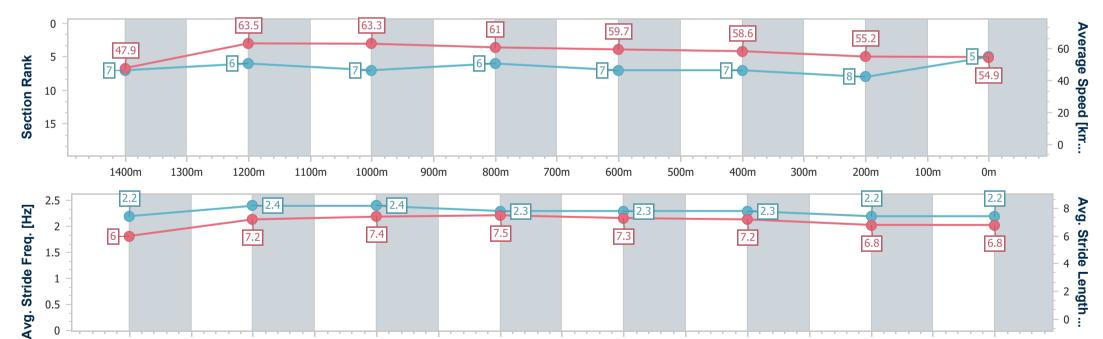
data processed by

0m

Page 9/15

300m

Section	Overall	1400m	1200m	1000m	800m	600m	400m	200m			
Section Times	1:35.83 [5] (0:10.57)	1:25.26 [7] (0:11.37)	1:13.89 [6] (0:11.36)	1:02.53 [7] (0:11.88)	0:50.65 [6] (0:12.13)	0:38.52 [7] (0:12.30)	0:26.22 [7] (0:13.02)	0:13.20 [8] (0:13.20)			
Average Speed [km/h]	47.9	63.5	63.3	61.0	59.7	58.6	55.2	54.9			
Top Speed [km/h]	63.9	64.9	64.8	62.5	60.9	61.1	56.4	56.9			
Avg. Dist. to Rail [m]	1.3	0.7	2.0	1.7	1.0	0.5	0.3	1.7			
Avg. Stride Freq. [Hz]	2.2	2.4	2.4	2.3	2.3	2.3	2.2	2.2			
Avg. Stride Length [m]	6.0	7.2	7.4	7.5	7.3	7.2	6.8	6.8			



700m

600m

500m

400m

Report Created: Sat 1 February 2025 17:08 GMT+10

1300m

1200m

1100m

1000m

900m

800m

[] Ranking at each section and finish

1400m

No data available at this section $\{a_i^*\}_{i=1,\dots,n-1}$

NA No data available

0

Horse/Jockey Name	Julieta
Final Rank	6
Fastest Section Time (Section)	0:10.89 (Overall)
Top Speed [km/h] (Section)	64.3 (1200m)
Race State	Finished

Aquis Park Gold Coast Poly QLD Professional

Race 6: QUEENSLAND JEWEL RACEDAY 8TH MARCH BENCHMARK 58 Handicap - 1540m

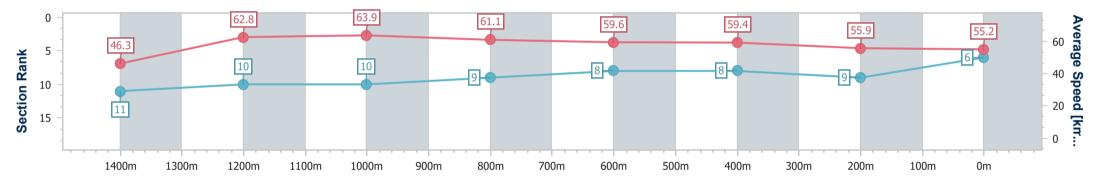


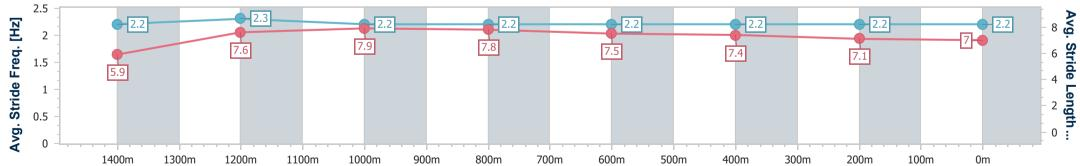
Page 10/15

data processed by

01 February 2025 - 16:46 Track Rating: Synthetic, Weather: Fine, Rail Position: +0m Entire

Section	Overall	1400m	1200m	1000m	800m	600m	400m	200m	
Section Times	1:35.85 [6] (0:10.89)	1:24.96 [11] (0:11.44)	1:13.52 [10] (0:11.29)	1:02.23 [10] (0:11.74)	0:50.49 [9] (0:12.14)	0:38.35 [8] (0:12.28)	0:26.07 [8] (0:12.94)	0:13.13 [9] (0:13.13)	
Average Speed [km/h]	46.3	62.8	63.9	61.1	59.6	59.4	55.9	55.2	
Top Speed [km/h]	62.5	63.6	64.3	63.9	61.3	61.4	58.0	55.4	
Avg. Dist. to Rail [m]	3.0	0.5	0.3	0.5	0.8	2.0	4.5	8.2	
Avg. Stride Freq. [Hz]	2.2	2.3	2.2	2.2	2.2	2.2	2.2	2.2	
Avg. Stride Length [m]	5.9	7.6	7.9	7.8	7.5	7.4	7.1	7.0	





Report Created: Sat 1 February 2025 17:08 GMT+10

[] Ranking at each section and finish

No data available at this section $\{a_i^*\}_{i=1,\dots,n-1}$

|--|

Horse/Jockey Name	Minimal
Final Rank	7
Fastest Section Time (Section)	0:10.31 (Overall)
Top Speed [km/h] (Section)	65.0 (1400m)
Race State	Finished

Race 6: QUEENSLAND JEWEL RACEDAY 8TH MARCH BENCHMARK 58 Handicap - 1540m

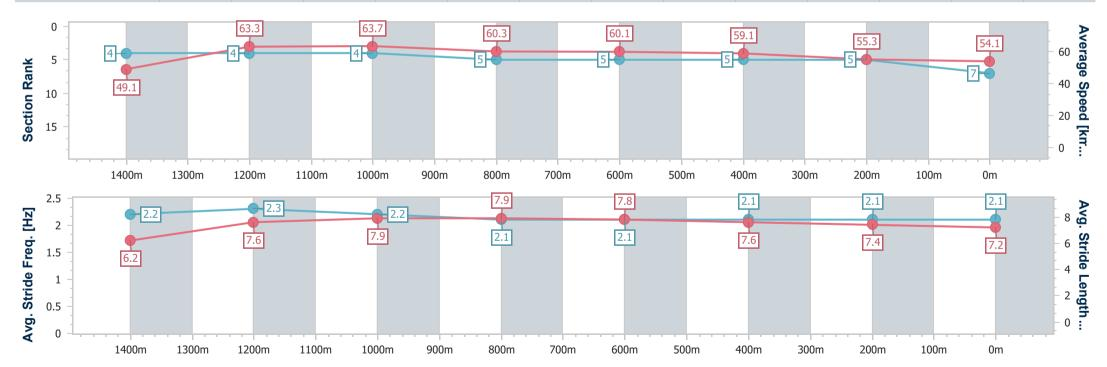


Page 11/15

data processed by

01 February 2025 - 16:46 Track Rating: Synthetic, Weather: Fine, Rail Position: +0m Entire

Section	Overall	1400m	1200m	1000m	800m	600m	400m	200m			
Section Times	1:35.88 [7] (0:10.31)	1:25.57 [4] (0:11.44)	1:14.13 [4] (0:11.33)	1:02.80 [4] (0:12.01)	0:50.79 [5] (0:12.08)	0:38.71 [5] (0:12.27)	0:26.44 [5] (0:13.06)	0:13.38 [5] (0:13.38)			
Average Speed [km/h]	49.1	63.3	63.7	60.3	60.1	59.1	55.3	54.1			
Top Speed [km/h]	64.9	65.0	64.9	62.3	61.0	61.7	56.9	55.3			
Avg. Dist. to Rail [m]	4.1	1.3	2.6	2.2	1.4	1.9	3.0	5.2			
Avg. Stride Freq. [Hz]	2.2	2.3	2.2	2.1	2.1	2.1	2.1	2.1			
Avg. Stride Length [m]	6.2	7.6	7.9	7.9	7.8	7.6	7.4	7.2			



Report Created: Sat 1 February 2025 17:08 GMT+10

[] Ranking at each section and finish

-:--- No data available at this section

Horse/Jockey Name	Aima Sun
Final Rank	8
Fastest Section Time (Section)	0:10.28 (Overall)
Top Speed [km/h] (Section)	65.6 (1400m)
Race State	Finished

Race 6: QUEENSLAND JEWEL RACEDAY 8TH MARCH BENCHMARK 58 Handicap - 1540m

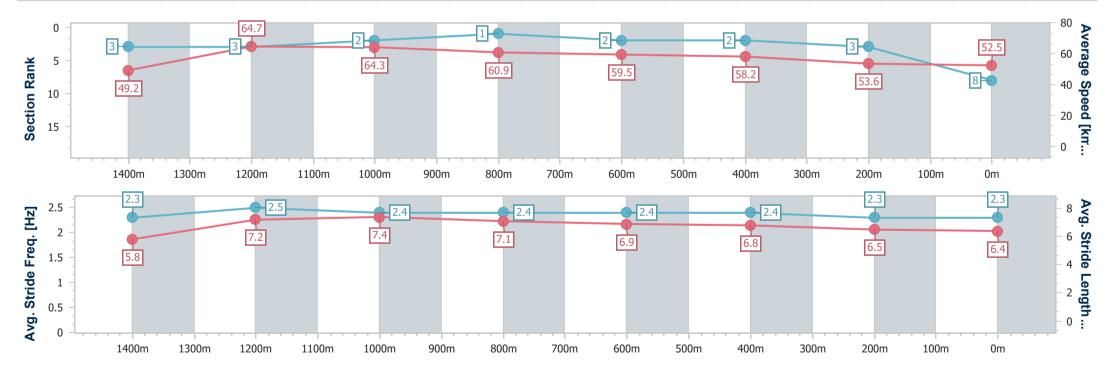


Page 12/15

data processed by

01 February 2025 - 16:46 Track Rating: Synthetic, Weather: Fine, Rail Position: +0m Entire

Section	Overall	1400m	1200m	1000m	800m	600m	400m	200m			
Section Times	1:36.02 [8] (0:10.28)	1:25.74 [3] (0:11.35)	1:14.39 [3] (0:11.18)	1:03.21 [2] (0:11.79)	0:51.42 [1] (0:12.05)	0:39.37 [2] (0:12.27)	0:27.10 [2] (0:13.38)	0:13.72 [3] (0:13.72)			
Average Speed [km/h]	49.2	64.7	64.3	60.9	59.5	58.2	53.6	52.5			
Top Speed [km/h]	65.3	65.6	65.5	62.7	61.1	60.9	55.2	53.5			
Avg. Dist. to Rail [m]	5.3	2.4	2.2	0.7	1.0	1.5	1.8	1.3			
Avg. Stride Freq. [Hz]	2.3	2.5	2.4	2.4	2.4	2.4	2.3	2.3			
Avg. Stride Length [m]	5.8	7.2	7.4	7.1	6.9	6.8	6.5	6.4			



Report Created: Sat 1 February 2025 17:08 GMT+10

[] Ranking at each section and finish

-:--- No data available at this section

|--|

Horse/Jockey Name	Parchemin
Final Rank	9
Fastest Section Time (Section)	0:10.47 (Overall)
Top Speed [km/h] (Section)	65.6 (1200m)
Race State	Finished

Race 6: QUEENSLAND JEWEL RACEDAY 8TH MARCH BENCHMARK 58 Handicap - 1540m

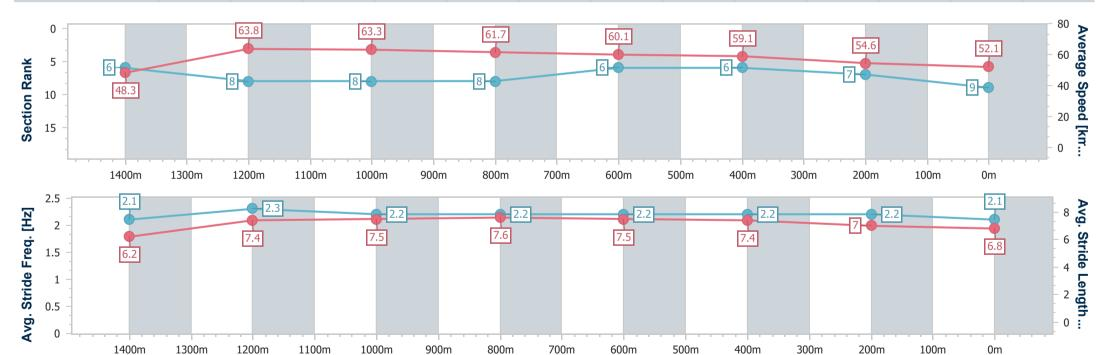


Page 13/15

data processed by

01 February 2025 - 16:46 Track Rating: Synthetic, Weather: Fine, Rail Position: +0m Entire

Section	Overall	1400m	1200m	1000m	800m	600m	400m	200m			
Section Times	1:36.42 [9] (0:10.47)	1:25.95 [6] (0:11.61)	1:14.34 [8] (0:11.34)	1:03.00 [8] (0:11.79)	0:51.21 [8] (0:12.07)	0:39.14 [6] (0:12.25)	0:26.89 [6] (0:13.07)	0:13.82 [7] (0:13.82)			
Average Speed [km/h]	48.3	63.8	63.3	61.7	60.1	59.1	54.6	52.1			
Top Speed [km/h]	62.9	64.4	65.6	63.4	60.9	60.7	62.6	55.2			
Avg. Dist. to Rail [m]	7.6	3.1	2.9	3.1	1.7	1.2	2.1	6.1			
Avg. Stride Freq. [Hz]	2.1	2.3	2.2	2.2	2.2	2.2	2.2	2.1			
Avg. Stride Length [m]	6.2	7.4	7.5	7.6	7.5	7.4	7.0	6.8			



Report Created: Sat 1 February 2025 17:08 GMT+10

[] Ranking at each section and finish

-:--- No data available at this section

Y	

Horse/Jockey Name	Damiani
Final Rank	10
Fastest Section Time (Section)	0:10.76 (Overall)
Top Speed [km/h] (Section)	64.0 (1200m)
Race State	Finished

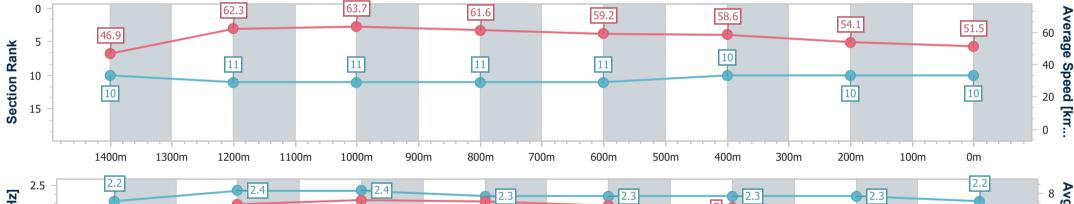
Aquis Park Gold Coast Poly QLD Professional

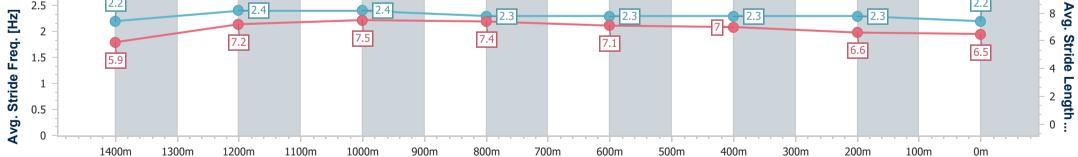
Race 6: QUEENSLAND JEWEL RACEDAY 8TH MARCH BENCHMARK 58 Handicap - 1540m



01 February 2025 - 16:46 Track Rating: Synthetic, Weather: Fine, Rail Position: +0m Entire

Section	Overall	1400m	1200m	1000m	800m	600m	400m	200m	
Section Times	1:37.84 [10] (0:10.76)	1:27.08 [10] (0:11.80)	1:15.28 [11] (0:11.34)	1:03.94 [11] (0:11.74)	0:52.20 [11] (0:12.35)	0:39.85 [11] (0:12.41)	0:27.44 [10] (0:13.36)	0:14.08 [10] (0:14.08)	
Average Speed [km/h]	46.9	62.3	63.7	61.6	59.2	58.6	54.1	51.5	
Top Speed [km/h]	61.3	62.9	64.0	63.0	61.1	61.3	56.4	53.3	
Avg. Dist. to Rail [m]	8.3	2.7	3.4	2.4	2.9	2.5	2.6	4.6	
Avg. Stride Freq. [Hz]	2.2	2.4	2.4	2.3	2.3	2.3	2.3	2.2	
Avg. Stride Length [m]	5.9	7.2	7.5	7.4	7.1	7.0	6.6	6.5	





Report Created: Sat 1 February 2025 17:08 GMT+10

[] Ranking at each section and finish

No data available at this section $\{a_i^*\}_{i=1,\dots,n-1}$

NA No data available



Page 14/15

|--|

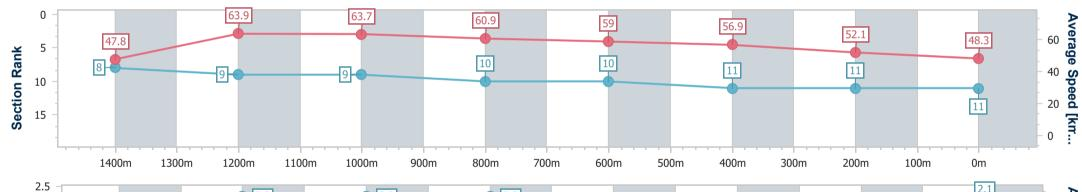
Horse/Jockey Name	Zasceed
Final Rank	11
Fastest Section Time (Section)	0:10.61 (Overall)
Top Speed [km/h] (Section)	65.1 (1400m)
Race State	Finished

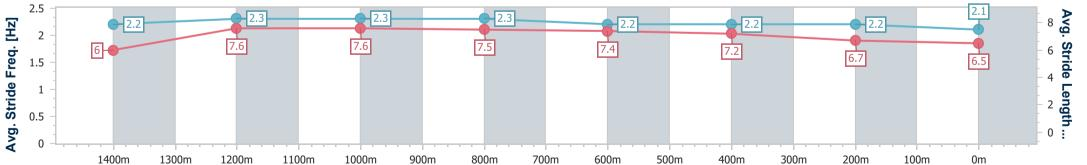
Race 6: QUEENSLAND JEWEL RACEDAY 8TH MARCH BENCHMARK 58 Handicap - 1540m



01 February 2025 - 16:46 Track Rating: Synthetic, Weather: Fine, Rail Position: +0m Entire

Section	Overall	1400m	1200m	1000m	800m	600m	400m	200m	
Section Times	1:39.32 [11] (0:10.61)	1:28.71 [8] (0:11.58)	1:17.13 [9] (0:11.30)	1:05.83 [9] (0:11.91)	0:53.92 [10] (0:12.43)	0:41.49 [10] (0:12.67)	0:28.82 [11] (0:13.81)	0:15.01 [11] (0:15.01)	
Average Speed [km/h]	47.8	63.9	63.7	60.9	59.0	56.9	52.1	48.3	
Top Speed [km/h]	62.9	65.1	65.1	62.5	59.5	59.0	54.5	49.8	
Avg. Dist. to Rail [m]	10.1	3.1	3.2	3.2	3.0	1.0	0.6	0.6	
Avg. Stride Freq. [Hz]	2.2	2.3	2.3	2.3	2.2	2.2	2.2	2.1	
Avg. Stride Length [m]	6.0	7.6	7.6	7.5	7.4	7.2	6.7	6.5	





Report Created: Sat 1 February 2025 17:08 GMT+10

[] Ranking at each section and finish

-:--- No data available at this section

NA No data available



Page 15/15