

Race 2: AMALGAMATED GROUP QTIS Three-Year-Old Maiden Plate -1050m



01 February 2025 - 14:14

Track Rating: Synthetic, Weather: Fine, Rail Position: +0m Entire

Section Field		s				Overall 1:01.75 (0:04.95)	1000m 0:56.80 (0:11.09)	800m 0:45.71 (0:10.71)	600m 0:35.00 (0:11.09)	400m 0:23.91 (0:11.56)	200m 0:12.35 (0:12.35)		Last 600m 0:35.00	
Rank	TAE	3 Horse/Jockey	Barrier	Top Speed [km/h]	Fastest Section							Margin		Distance Travelled [m]
1	4	DIAMOND EPIC	4	67.8	0:04.98	1:01.75 [1]	0:56.77 [2]	0:45.71 [1]	0:35.00 [1]	0:23.91 [1]	0:12.35 [1]	1:01.75	0:35.00	
		Anthony Allen		800m	Overall	(0:04.98)	(0:11.06)	(0:10.71)	(0:11.09)	(0:11.56)	(0:12.35)			
2	3	WHISKY A GO GO	9	66.7	0:04.95	1:02.40 [2]	0:57.45 [1]	0:46.26 [3]	0:35.22 [4]	0:23.70 [5]	0:12.02 [2]	3.8L	0:35.22	+5
		Jace McMurray		1000m	Overall	(0:04.95)	(0:11.19)	(0:11.04)	(0:11.52)	(0:11.68)	(0:12.02)			
3	6	HEAVY REIGN	7	68.0	0:05.21	1:02.60 [3]	0:57.39 [8]	0:46.14 [6]	0:35.22 [5]	0:24.06 [4]	0:12.19 [3]	4.8L	0:35.22	+11
		Dale Smith		1000m	Overall	(0:05.21)	(0:11.25)	(0:10.92)	(0:11.16)	(0:11.87)	(0:12.19)			
4	10	SUSPICIOUS LOVE	3	67.2	0:05.04	1:02.84 [4]	0:57.80 [4]	0:46.35 [7]	0:35.42 [6]	0:24.01 [7]	0:12.15 [7]	6.1L	0:35.42	-1
		Chelsea Baker		800m	Overall	(0:05.04)	(0:11.45)	(0:10.93)	(0:11.41)	(0:11.86)	(0:12.15)			
5	7	LEUCAENA	8	67.5	0:05.13	1:02.85 [5]	0:57.72 [5]	0:46.57 [4]	0:35.68 [3]	0:24.33 [3]	0:12.42 [4]	6.2L	0:35.68	+10
		Jason Taylor		800m	Overall	(0:05.13)	(0:11.15)	(0:10.89)	(0:11.35)	(0:11.91)	(0:12.42)			
6	2	DRAPER	1	66.6	0:05.22	1:02.95 [6]	0:57.73 [9]	0:46.42 [8]	0:35.37 [8]	0:24.10 [8]	0:12.37 [6]	6.7L	0:35.37	+6
		Elione Chaves		800m	Overall	(0:05.22)	(0:11.31)	(0:11.05)	(0:11.27)	(0:11.73)	(0:12.37)			
7	9	SPOT BOLT	6	66.4	0:05.16	1:03.16 [7]	0:58.00 [6]	0:46.74 [5]	0:35.68 [7]	0:24.35 [6]	0:12.43 [8]	8L	0:35.68	+4
		Adin Thompson		800m	Overall	(0:05.16)	(0:11.26)	(0:11.06)	(0:11.33)	(0:11.92)	(0:12.43)			
8	1	CALL SIGN	2	67.2	0:05.17	1:03.29 [8]	0:58.12 [7]	0:46.60 [9]	0:35.56 [9]	0:24.24 [9]	0:12.38 [9]	8.5L	0:35.56	+13
		Rikki Jamieson		600m	Overall	(0:05.17)	(0:11.52)	(0:11.04)	(0:11.32)	(0:11.86)	(0:12.38)			
9	8	RANCOUR	5	66.7	0:05.33	1:03.50 [9]	0:58.17 [10]	0:46.45 [10]	0:35.56 [10]	0:24.24 [10]	0:12.46 [10]	9.5L	0:35.56	+4
		Fiona Sandkuhl		800m	Overall	(0:05.33)	(0:11.72)	(0:10.89)	(0:11.32)	(0:11.78)	(0:12.46)			
10	5	DUBAWI'S GIRL	10	68.5	0:05.00	1:03.73 [10]	0:58.73 [3]	0:47.68 [2]	0:36.79 [2]	0:25.47 [2]	0:13.20 [5]	10.8L	0:36.79	+7
		Luke Rolls		1000m	Overall	(0:05.00)	(0:11.05)	(0:10.89)	(0:11.32)	(0:12.27)	(0:13.20)			

Report Created: Sat 1 February 2025 15:13 GMT+1 (Note: Timing is based on position data)

[] Ranking at each section and finish No data available at this section

No data available

NA

SCN Saddle cloth number Did not finish

DNF DNT Did not track



Page 1/11



Horse/Jockey Name	Diamond Epic
Final Rank	1
Fastest Section Time (Section)	0:04.98 (Overall)
Top Speed [km/h] (Section)	67.8 (800m)
Race State	Finished

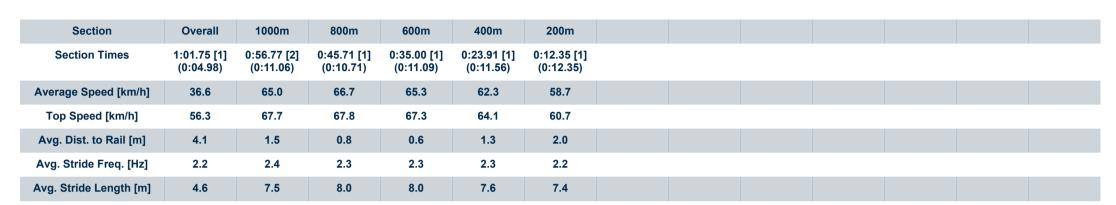


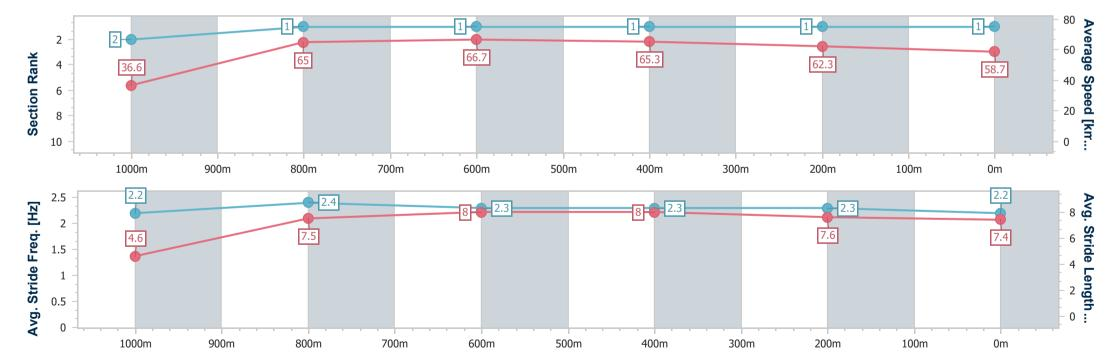
Race 2: AMALGAMATED GROUP QTIS Three-Year-Old Maiden AQUIS PARK Plate - 1050m



01 February 2025 - 14:14

Track Rating: Synthetic, Weather: Fine, Rail Position: +0m Entire





Report Created: Sat 1 February 2025 15:13 GMT+10

[] Ranking at each section and finish

No data available at this section

NA No data available



Page 2/11



Horse/Jockey Name	Whisky A Go Go
Final Rank	2
Fastest Section Time (Section)	0:04.95 (Overall)
Top Speed [km/h] (Section)	66.7 (1000m)
Race State	Finished

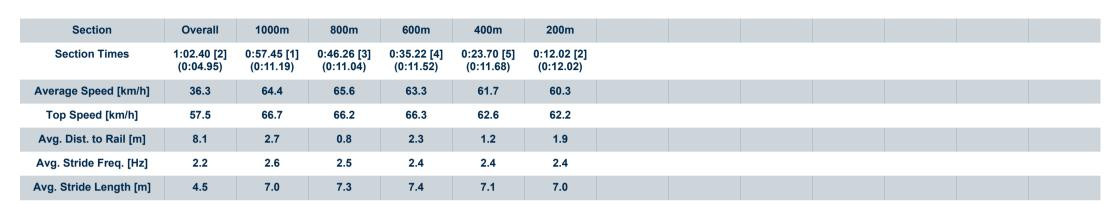


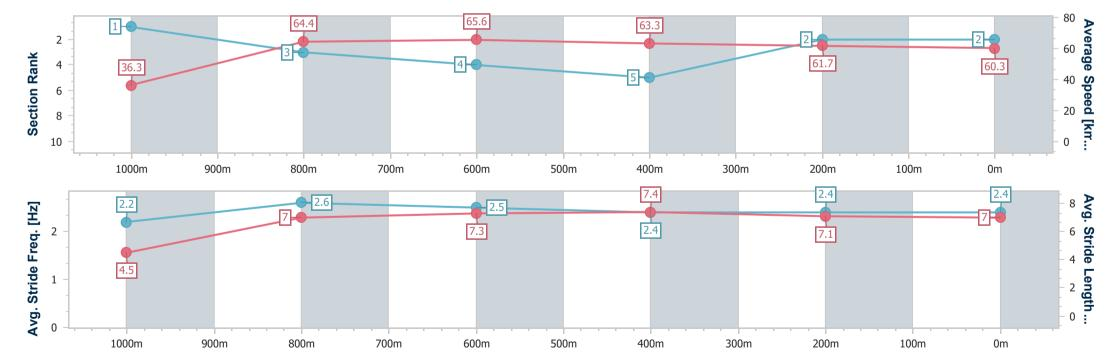
Race 2: AMALGAMATED GROUP QTIS Three-Year-Old Maiden AQUIS PARK Plate - 1050m



01 February 2025 - 14:14

Track Rating: Synthetic, Weather: Fine, Rail Position: +0m Entire





Report Created: Sat 1 February 2025 15:13 GMT+10

[] Ranking at each section and finish

No data available at this section

NA No data available



Page 3/11



Horse/Jockey Name	Heavy Reign
Final Rank	3
Fastest Section Time (Section)	0:05.21 (Overall)
Top Speed [km/h] (Section)	68.0 (1000m)
Race State	Finished

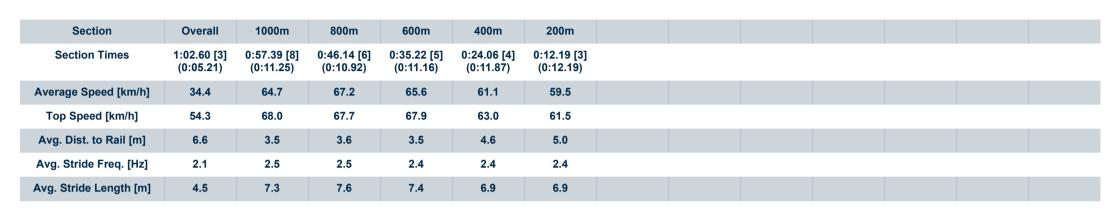


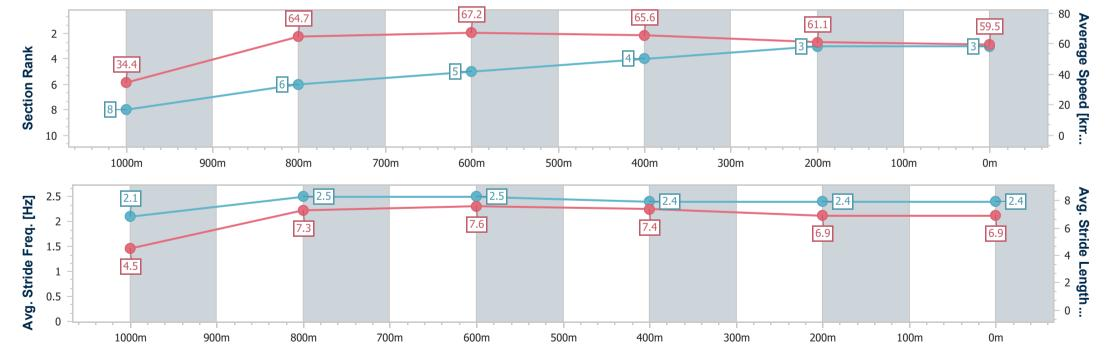
Race 2: AMALGAMATED GROUP QTIS Three-Year-Old Maiden AQUIS PARK Plate - 1050m



01 February 2025 - 14:14

Track Rating: Synthetic, Weather: Fine, Rail Position: +0m Entire





Report Created: Sat 1 February 2025 15:13 GMT+10

[] Ranking at each section and finish

No data available at this section

NA No data available



Page 4/11



Horse/Jockey Name	Suspicious Love
Final Rank	4
Fastest Section Time (Section)	0:05.04 (Overall)
Top Speed [km/h] (Section)	67.2 (800m)
Raco Stato	Finished

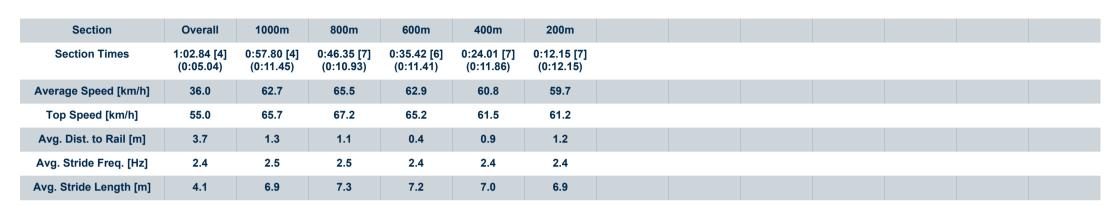


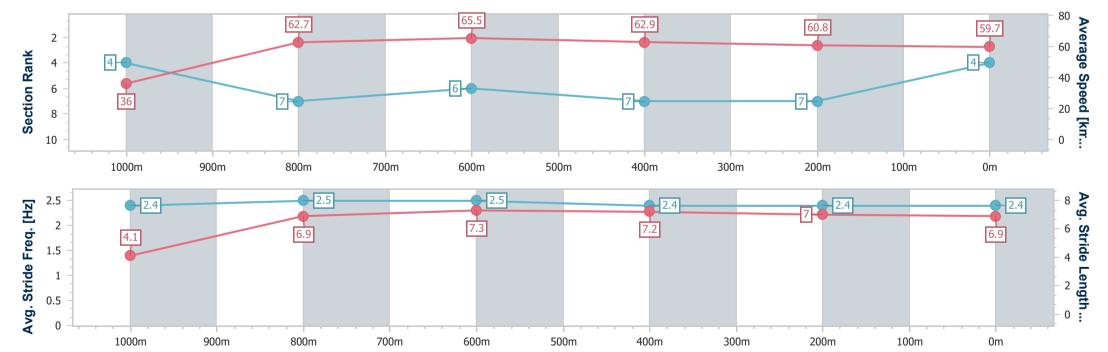
Race 2: AMALGAMATED GROUP QTIS Three-Year-Old Maiden AQUIS PARK Plate - 1050m



01 February 2025 - 14:14

Track Rating: Synthetic, Weather: Fine, Rail Position: +0m Entire





Report Created: Sat 1 February 2025 15:13 GMT+10

[] Ranking at each section and finish

No data available at this section

NA No data available



Page 5/11



Horse/Jockey Name	Leucaena
Final Rank	5
Fastest Section Time (Section)	0:05.13 (Overall)
Top Speed [km/h] (Section)	67.5 (800m)
Race State	Finished

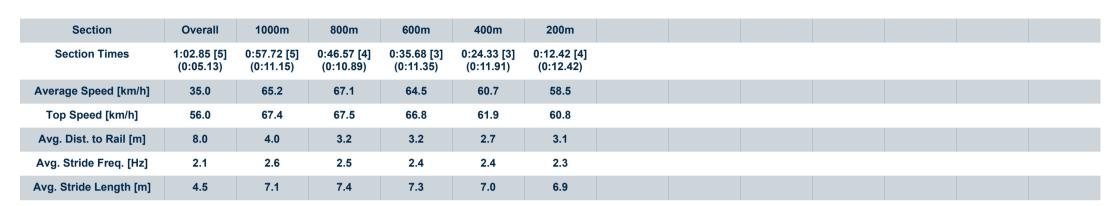


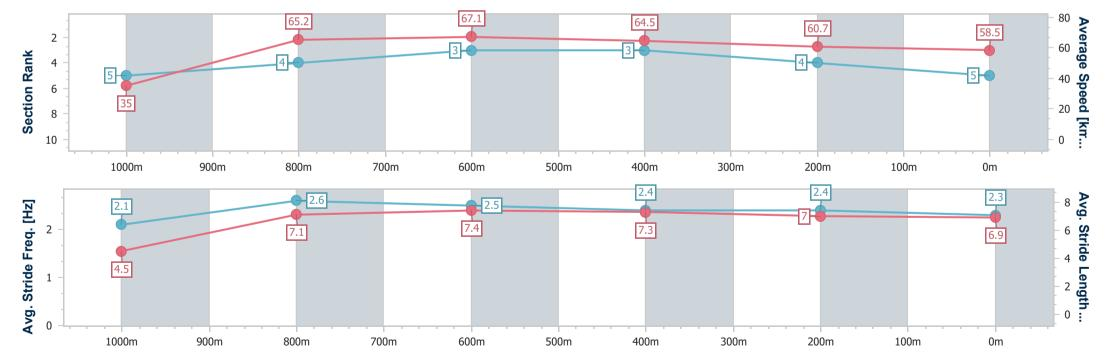
Race 2: AMALGAMATED GROUP QTIS Three-Year-Old Maiden AQUIS PARK Plate - 1050m



01 February 2025 - 14:14

Track Rating: Synthetic, Weather: Fine, Rail Position: +0m Entire





Report Created: Sat 1 February 2025 15:13 GMT+10

[] Ranking at each section and finish

No data available at this section

NA No data available



Page 6/11



Horse/Jockey Name	Draper
Final Rank	6
Fastest Section Time (Section)	0:05.22 (Overall)
Top Speed [km/h] (Section)	66.6 (800m)
Race State	Finished

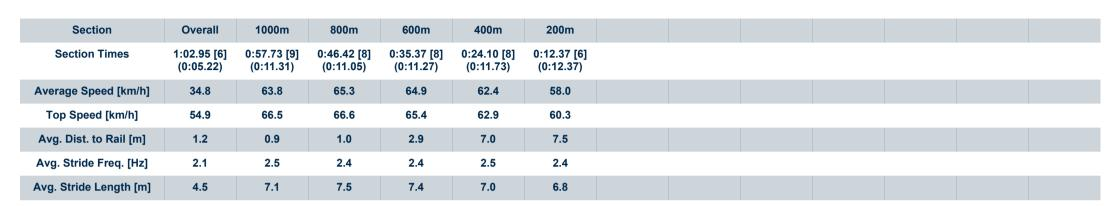


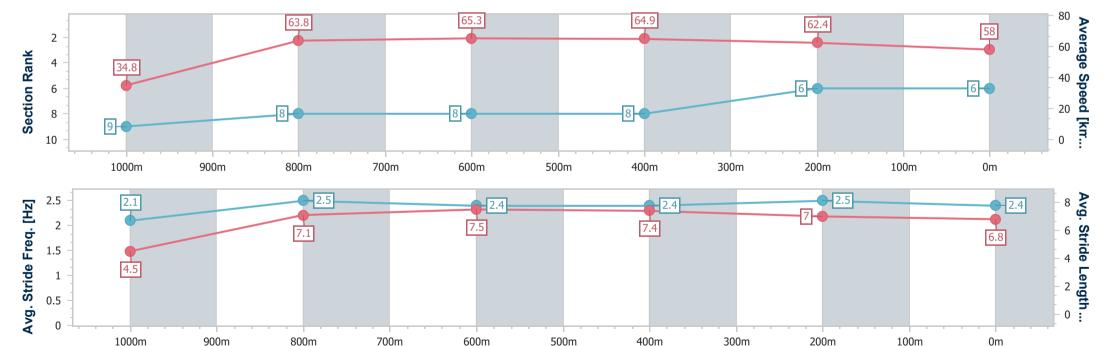
Race 2: AMALGAMATED GROUP QTIS Three-Year-Old Maiden AQUIS PARK Plate - 1050m



01 February 2025 - 14:14

Track Rating: Synthetic, Weather: Fine, Rail Position: +0m Entire





Report Created: Sat 1 February 2025 15:13 GMT+10

[] Ranking at each section and finish

No data available at this section

NA No data available



Page 7/11



Horse/Jockey Name	Spot Bolt
Final Rank	7
Fastest Section Time (Section)	0:05.16 (Overall)
Top Speed [km/h] (Section)	66.4 (800m)
Race State	Finished

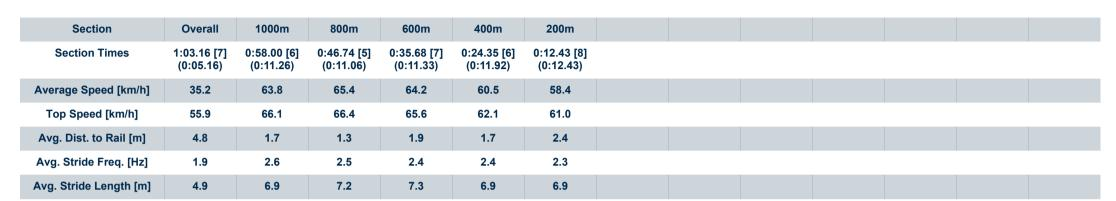


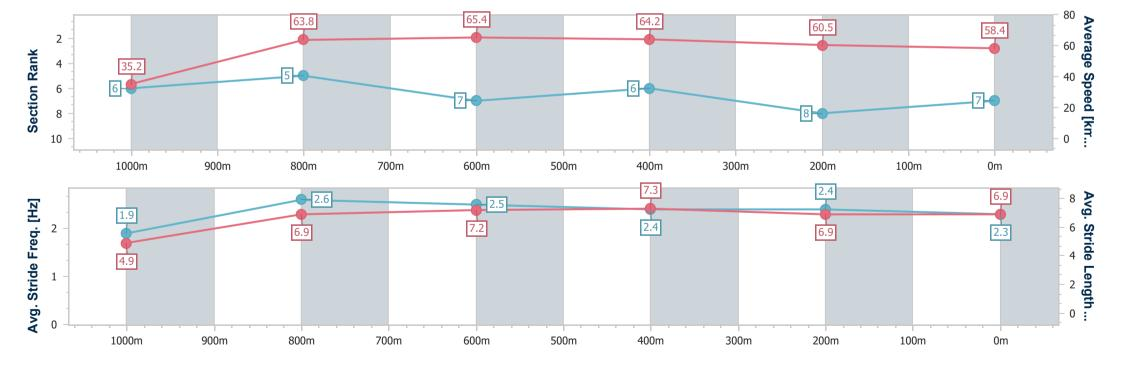
Race 2: AMALGAMATED GROUP QTIS Three-Year-Old Maiden AQUIS PARK Plate - 1050m



01 February 2025 - 14:14

Track Rating: Synthetic, Weather: Fine, Rail Position: +0m Entire





Report Created: Sat 1 February 2025 15:13 GMT+10

[] Ranking at each section and finish

No data available at this section -:----

NA No data available



Page 8/11



Horse/Jockey Name	Call Sign
Final Rank	8
Fastest Section Time (Section)	0:05.17 (Overall)
Top Speed [km/h] (Section)	67.2 (600m)
Race State	Finished

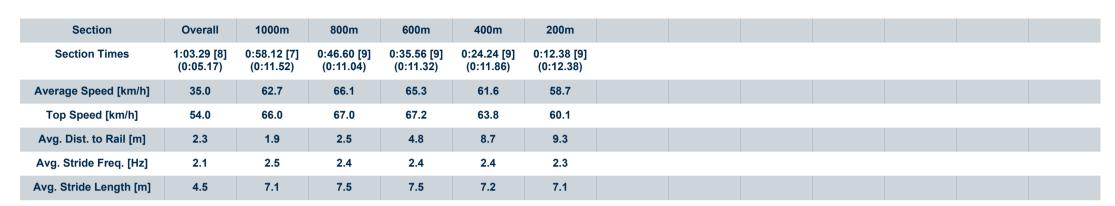


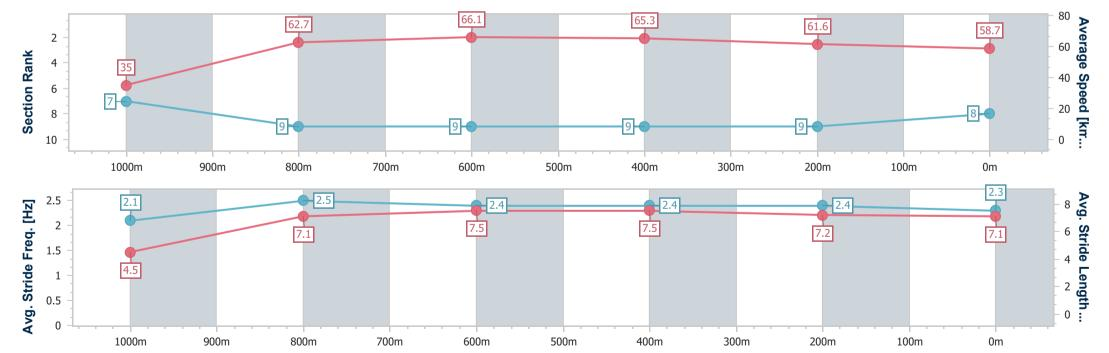
Race 2: AMALGAMATED GROUP QTIS Three-Year-Old Maiden AQUIS PARK Plate - 1050m



01 February 2025 - 14:14

Track Rating: Synthetic, Weather: Fine, Rail Position: +0m Entire





Report Created: Sat 1 February 2025 15:13 GMT+10

[] Ranking at each section and finish

No data available at this section

NA No data available



Page 9/11



Horse/Jockey Name	Rancour
Final Rank	9
Fastest Section Time (Section)	0:05.33 (Overall)
Top Speed [km/h] (Section)	66.7 (800m)
Pace State	Finished

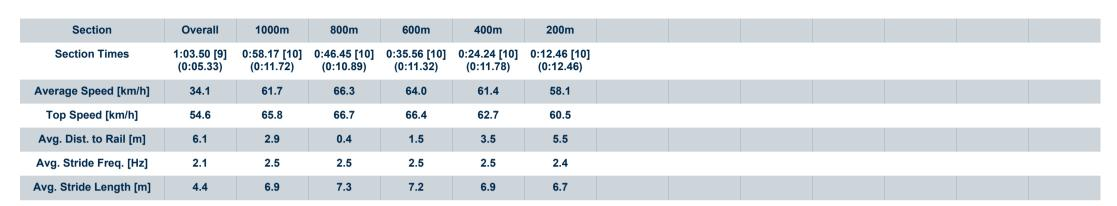


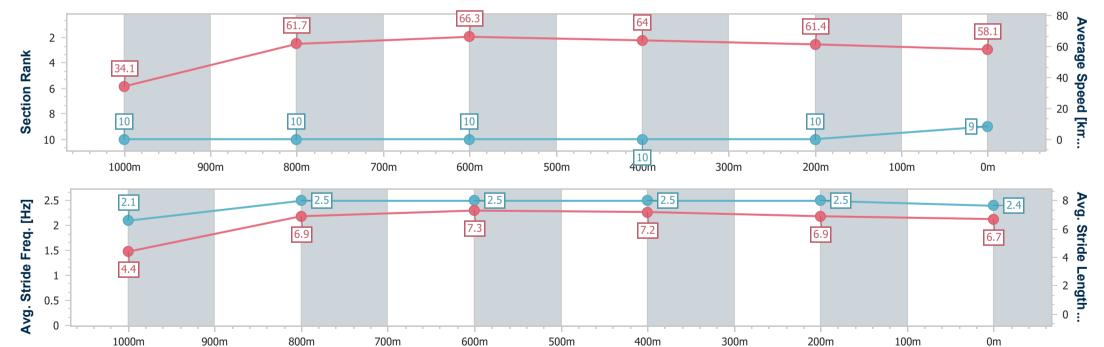
Race 2: AMALGAMATED GROUP QTIS Three-Year-Old Maiden AQUIS PARK Plate - 1050m



01 February 2025 - 14:14

Track Rating: Synthetic, Weather: Fine, Rail Position: +0m Entire





Report Created: Sat 1 February 2025 15:13 GMT+10

[] Ranking at each section and finish

No data available at this section -:----

NA No data available





Horse/Jockey Name	Dubawi's Girl
Final Rank	10
Fastest Section Time (Section)	0:05.00 (Overall)
Top Speed [km/h] (Section)	68.5 (1000m)
Race State	Finished



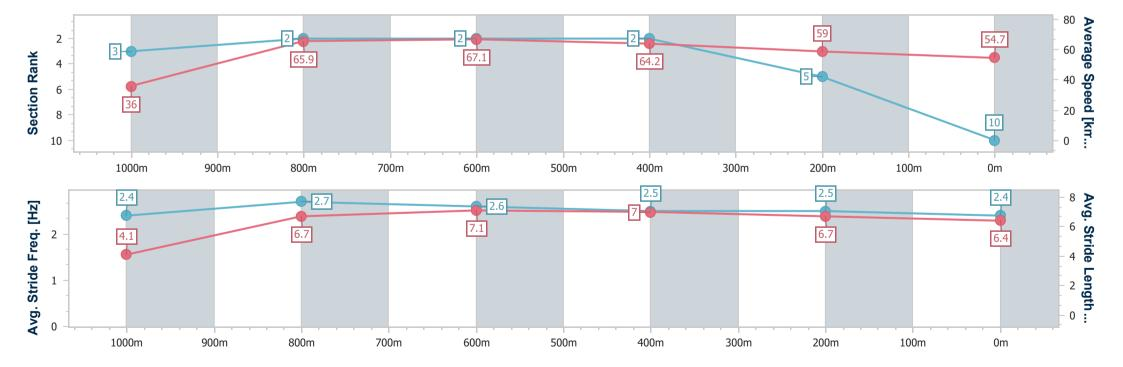
Race 2: AMALGAMATED GROUP QTIS Three-Year-Old Maiden AQUIS PARK Plate - 1050m



01 February 2025 - 14:14

Track Rating: Synthetic, Weather: Fine, Rail Position: +0m Entire

Section	Overall	1000m	800m	600m	400m	200m
Section Times	1:03.73 [10] (0:05.00)	0:58.73 [3] (0:11.05)	0:47.68 [2] (0:10.89)	0:36.79 [2] (0:11.32)	0:25.47 [2] (0:12.27)	0:13.20 [5] (0:13.20)
Average Speed [km/h]	36.0	65.9	67.1	64.2	59.0	54.7
Top Speed [km/h]	56.5	68.5	68.2	67.0	61.1	57.2
Avg. Dist. to Rail [m]	9.5	5.1	2.8	2.0	1.6	3.7
Avg. Stride Freq. [Hz]	2.4	2.7	2.6	2.5	2.5	2.4
Avg. Stride Length [m]	4.1	6.7	7.1	7.0	6.7	6.4



Report Created: Sat 1 February 2025 15:13 GMT+10

Ranking at each section and finish []

No data available at this section -0----

NA No data available



Page 11/11