

Doomben QLD Professional

Race 6: SKY RACING Class 4 Handicap - 1350m

27 January 2025 - 16:43



Track Rating: Good 4, Weather: Overcast, Rail Position: +7m Entire

Section Field		:				Overall 1:19.65 (0:10.89)	1200m 1:08.76 (0:10.92)	1000m 0:57.84 (0:11.81)	800m 0:46.03 (0:11.99)	600m 0:34.04 (0:11.52)	400m 0:22.52 (0:10.97)	Last 600m 0:34.04	
Rank	TAB	Horse/Jockey	Barrier	Top Speed [km/h]	Fastest Section								Distance Travelled [m]
1	1	I SEE YOU COMING	1	67.0	0:10.92	1:19.65 [1]	1:08.40 [4]	0:57.30 [4]	0:45.74 [4]	0:33.77 [4]	0:22.27 [4]	0:33.77	
		Michael Rodd		400m	400m	(0:11.25)	(0:11.10)	(0:11.56)	(0:11.97)	(0:11.50)	(0:10.92)		
2	8	OCEAN ZAR	7	67.6	0:10.81	1:19.67 [2]	1:08.78 [1]	0:57.63 [3]	0:45.87 [3]	0:33.85 [3]	0:22.34 [3]	0:33.85	+8
		Ron Stewart		400m	400m	(0:10.89)	(0:11.15)	(0:11.76)	(0:12.02)	(0:11.51)	(0:10.81)		
3	9	CHARLIE'S CASE	10	66.9	0:10.89	1:19.69 [3]	1:08.80 [1]	0:57.81 [2]	0:46.04 [2]	0:34.07 [2]	0:22.53 [2]	0:34.07	+5
		Tahlia Fenlon		1200m	Overall	(0:10.89)	(0:10.99)	(0:11.77)	(0:11.97)	(0:11.54)	(0:10.94)		
4	4	BANDASHA	5	67.5	0:10.91	1:19.74 [4]	1:08.48 [5]	0:57.31 [5]	0:45.59 [5]	0:33.58 [5]	0:22.07 [8]	0:33.58	+5
		Martin Harley		400m	400m	(0:11.26)	(0:11.17)	(0:11.72)	(0:12.01)	(0:11.51)	(0:10.91)		
5	10	EXECUTIVE STRESS	4	67.4	0:10.89	1:19.76 [5]	1:08.87 [3]	0:57.95 [1]	0:46.14 [1]	0:34.15 [1]	0:22.63 [1]	0:34.15	+1
		Nikita Beriman		1200m	Overall	(0:10.89)	(0:10.92)	(0:11.81)	(0:11.99)	(0:11.52)	(0:10.98)		
6	6	TANNENBURG	2	67.9	0:10.84	1:19.79 [6]	1:08.22 [7]	0:57.13 [7]	0:45.56 [6]	0:33.61 [6]	0:22.19 [5]	0:33.61	+2
		Andrew Mallyon		400m	400m	(0:11.57)	(0:11.09)	(0:11.57)	(0:11.95)	(0:11.42)	(0:10.84)		
7	12	FAIRWAY CHOICE	8	67.7	0:10.75	1:19.94 [7]	1:07.94 [9]	0:56.86 [9]	0:45.57 [8]	0:33.66 [8]	0:22.28 [7]	0:33.66	-3
		Kyle Wilson-Taylor		400m	400m	(0:12.00)	(0:11.08)	(0:11.29)	(0:11.91)	(0:11.38)	(0:10.75)		
8	5	SUPER CHILLED	6	68.0	0:10.77	1:20.06 [8]	1:08.34 [8]	0:57.15 [8]	0:45.48 [9]	0:33.52 [9]	0:22.00 [9]	0:33.52	+4
		James Orman		400m	400m	(0:11.72)	(0:11.19)	(0:11.67)	(0:11.96)	(0:11.52)	(0:10.77)		
9	16	EXTESSIVE	3	66.5	0:11.02	1:20.17 [9]	1:08.68 [6]	0:57.57 [6]	0:45.86 [7]	0:33.90 [7]	0:22.52 [6]	0:33.90	-1
		Angela Jones		400m	400m	(0:11.49)	(0:11.11)	(0:11.71)	(0:11.96)	(0:11.38)	(0:11.02)		
10	13	CARDSHARP	9	66.7	0:10.89	1:20.90 [10]	1:08.69 [10]	0:57.63 [10]	0:46.13 [10]	0:34.01 [10]	0:22.58 [10]	0:34.01	-1
		Emily Lang		1200m	400m	(0:12.21)	(0:11.06)	(0:11.50)	(0:12.12)	(0:11.43)	(0:10.89)		

Scratched: Field Of Myrtle (#14), Casrock (#15), The Replicant (#11), Badgers Nuts (#3), North Channel (#7), Runwiththetide (#2)

Report Created: Mon 27 January 2025 17:27 GMT+ (Note: Timing is based on position data)

[] Ranking at each section and finish .:-..- No data available at this section

NA No data available

SCN Saddle cloth number
DNF Did not finish
DNT Did not track





Doomben QLD Professional

Race 6: SKY RACING Class 4 Handicap - 1350m

27 January 2025 - 16:43



Track Rating: Good 4, Weather: Overcast, Rail Position: +7m Entire

 Section
 200m
 Last 600m

 Field Times
 0:11.55 (0:11.55)
 0:34.04

						(5111155)			
Rank	TAB	B Horse/Jockey	Barrier	Top Speed [km/h]	Fastest Section		Margin		Distance Travelled [m]
1	1	I SEE YOU COMING	1	67.0	0:10.92	0:11.35 [4]	1:19.65	0:33.77	
		Michael Rodd		400m	400m	(0:11.35)			
2	8	OCEAN ZAR	7	67.6	0:10.81	0:11.53 [3]	0.07L	0:33.85	+8
		Ron Stewart		400m	400m	(0:11.53)			
3	9	CHARLIE'S CASE	10	66.9	0:10.89	0:11.59 [1]	0.23L	0:34.07	+5
		Tahlia Fenlon		1200m	Overall	(0:11.59)			
4	4	BANDASHA	5	67.5	0:10.91	0:11.16 [7]	0.52L	0:33.58	+5
		Martin Harley		400m	400m	(0:11.16)			
5	10	EXECUTIVE STRESS	4	67.4	0:10.89	0:11.65 [2]	0.64L	0:34.15	+1
		Nikita Beriman		1200m	Overall	(0:11.65)			
6	6	TANNENBURG	2	67.9	0:10.84	0:11.35 [6]	0.82L	0:33.61	+2
		Andrew Mallyon		400m	400m	(0:11.35)			
7	12	FAIRWAY CHOICE	8	67.7	0:10.75	0:11.53 [5]	1.7L	0:33.66	-3
		Kyle Wilson-Taylor		400m	400m	(0:11.53)			
8	5	SUPER CHILLED	6	68.0	0:10.77	0:11.23 [9]	2.41L	0:33.52	+4
		James Orman		400m	400m	(0:11.23)			
9	16	EXTESSIVE	3	66.5	0:11.02	0:11.50 [8]	3.01L	0:33.90	-1
		Angela Jones		400m	400m	(0:11.50)			
10	13	CARDSHARP	9	66.7	0:10.89	0:11.69 [10]	7.35L	0:34.01	-1
		Emily Lang		1200m	400m	(0:11.69)			

Scratched: Field Of Myrtle (#14), Casrock (#15), The Replicant (#11), Badgers Nuts (#3), North Channel (#7), Runwiththetide (#2)

Report Created: Mon 27 January 2025 17:27 GMT+ (Note: Timing is based on position data)

[] Ranking at each section and finish .:-..- No data available at this section

NA No data available

SCN Saddle cloth number
DNF Did not finish
DNT Did not track





Horse/Jockey Name I See You Coming Final Rank 1 Fastest Section Time (Section) Top Speed [km/h] (Section) Race State I See You Coming 67.0 (400m) Finished

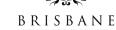


Doomben QLD Professional

m

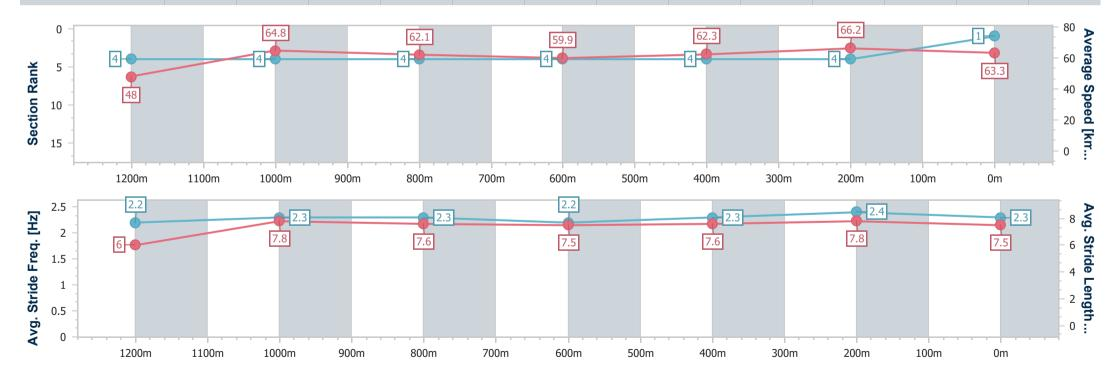
Race 6: SKY RACING Class 4 Handicap - 1350m

27 January 2025 - 16:43



Track Rating: Good 4, Weather: Overcast, Rail Position: +7m Entire $\frac{R \ A \ C \ I \ N \ G}{R \ C \ L \ U \ B}$

Section	Overall	1200m	1000m	800m	600m	400m	200m			
Section Times	1:19.65 [1] (0:11.25)	1:08.40 [4] (0:11.10)	0:57.30 [4] (0:11.56)	0:45.74 [4] (0:11.97)	0:33.77 [4] (0:11.50)	0:22.27 [4] (0:10.92)	0:11.35 [4] (0:11.35)			
Average Speed [km/h]	48.0	64.8	62.1	59.9	62.3	66.2	63.3			
Top Speed [km/h]	64.4	65.6	65.1	60.9	64.6	67.0	66.2			
Avg. Dist. to Rail [m]	0.6	0.3	0.4	0.5	0.6	0.7	0.3			
Avg. Stride Freq. [Hz]	2.2	2.3	2.3	2.2	2.3	2.4	2.3			
Avg. Stride Length [m]	6.0	7.8	7.6	7.5	7.6	7.8	7.5			



Report Created: Mon 27 January 2025 17:27 GMT+10

[] Ranking at each section and finish

-:--- No data available at this section

NA No data available



Page 3/12



Horse/Jockey Name Ocean Zar **Final Rank** 2 **Fastest Section Time (Section)** 0:10.81 (400m) Top Speed [km/h] (Section) 67.6 (400m) Race State Finished



Doomben QLD Professional

BRISBANE

Race 6: SKY RACING Class 4 Handicap - 1350m

27 January 2025 - 16:43

Track Rating: Good 4, Weather: Overcast, Rail Position: +7m Entire $\frac{R \ A \ C \ I \ N \ G}{R \ C \ L \ U \ B}$

Section	Overall	1200m	1000m	800m	600m	400m	200m			
Section Times	1:19.67 [2] (0:10.89)	1:08.78 [1] (0:11.15)	0:57.63 [3] (0:11.76)	0:45.87 [3] (0:12.02)	0:33.85 [3] (0:11.51)	0:22.34 [3] (0:10.81)	0:11.53 [3] (0:11.53)			
Average Speed [km/h]	49.4	64.6	61.6	60.6	63.3	66.7	62.5			
Top Speed [km/h]	64.4	64.8	63.4	61.9	65.7	67.6	66.0			
Avg. Dist. to Rail [m]	5.6	1.6	2.1	2.4	1.8	2.6	4.1			
Avg. Stride Freq. [Hz]	2.2	2.3	2.2	2.2	2.3	2.3	2.2			
Avg. Stride Length [m]	6.1	7.5	7.6	7.7	7.5	7.4	7.4			



Report Created: Mon 27 January 2025 17:27 GMT+10

[] Ranking at each section and finish

No data available at this section -0----

NA No data available



Page 4/12



Horse/Jockey Name Charlie's Case 3 **Final Rank** 0:10.89 (Overall) **Fastest Section Time (Section)** Top Speed [km/h] (Section) 66.9 (1200m) **Race State** Finished



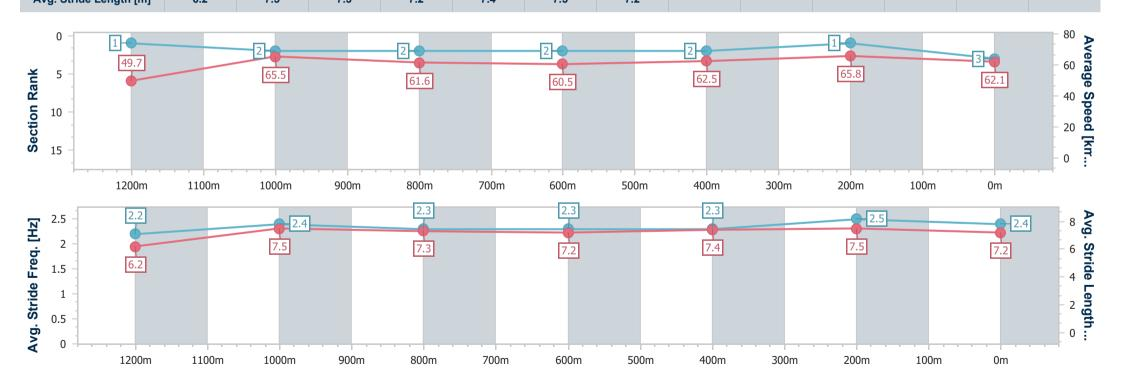
Doomben QLD Professional

Race 6: SKY RACING Class 4 Handicap - 1350m

27 January 2025 - 16:43

BRISBANE Track Rating: Good 4, Weather: Overcast, Rail Position: +7m Entire $\overline{\mbox{R A C I N G }\mbox{C L U B}}$

Overall 1200m 1000m 800m 600m 400m 200m **Section Section Times** 1:19.69 [3] 1:08.80 [1] 0:57.81 [2] 0:46.04 [2] 0:34.07 [2] 0:22.53 [2] 0:11.59 [1] (0:10.89)(0:10.99)(0:11.97)(0:10.94)(0:11.59)(0:11.77)(0:11.54)Average Speed [km/h] 49.7 61.6 62.5 65.8 62.1 65.5 60.5 Top Speed [km/h] 65.2 66.9 63.7 65.9 66.9 65.8 61.8 Avg. Dist. to Rail [m] 8.7 3.0 2.0 0.9 0.3 1.3 2.4 2.3 Avg. Stride Freq. [Hz] 2.2 2.4 2.3 2.3 2.5 2.4 Avg. Stride Length [m] 7.2 6.2 7.5 7.3 7.2 7.4 7.5



Report Created: Mon 27 January 2025 17:27 GMT+10

[] Ranking at each section and finish

No data available at this section -:----

No data available NA



Page 5/12



Horse/Jockey Name Final Rank Fastest Section Time (Section) Top Speed [km/h] (Section) Race State Bandasha 4 67.5 (400m) Finished



Doomben QLD Professional

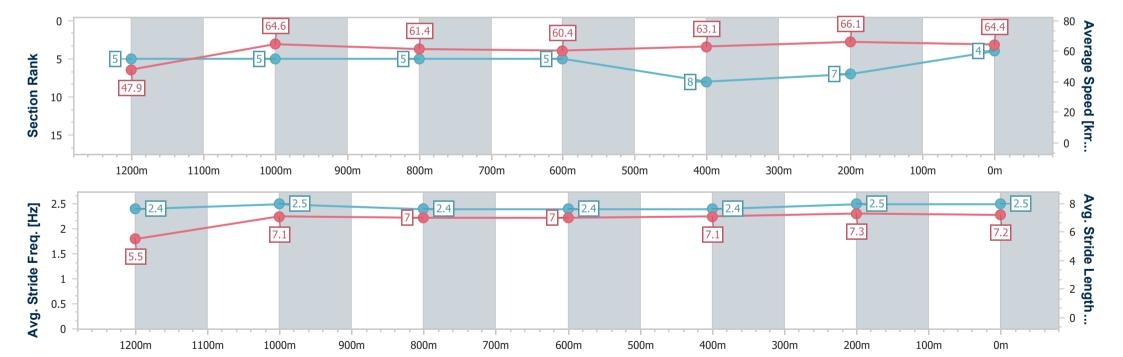
Race 6: SKY RACING Class 4 Handicap - 1350m

BRISBANE

27 January 2025 - 16:43

Track Rating: Good 4, Weather: Overcast, Rail Position: +7m Entire $\frac{R \ A \ C \ I \ N \ G}{R \ C \ L \ U \ B}$

Section	Overall	1200m	1000m	800m	600m	400m	200m
Section Times	1:19.74 [4] (0:11.26)	1:08.48 [5] (0:11.17)	0:57.31 [5] (0:11.72)	0:45.59 [5] (0:12.01)	0:33.58 [5] (0:11.51)	0:22.07 [8] (0:10.91)	0:11.16 [7] (0:11.16)
Average Speed [km/h]	47.9	64.6	61.4	60.4	63.1	66.1	64.4
Top Speed [km/h]	63.8	65.0	64.1	61.5	65.1	67.5	66.7
Avg. Dist. to Rail [m]	4.1	0.7	0.8	1.7	1.2	2.6	3.5
Avg. Stride Freq. [Hz]	2.4	2.5	2.4	2.4	2.4	2.5	2.5
Avg. Stride Length [m]	5.5	7.1	7.0	7.0	7.1	7.3	7.2



Report Created: Mon 27 January 2025 17:27 GMT+10

[] Ranking at each section and finish

-:--- No data available at this section

NA No data available



Page 6/12



Horse/Jockey Name Executive Stress Final Rank 5 Fastest Section Time (Section) 0:10.89 (Overall) Top Speed [km/h] (Section) 67.4 (1200m) Race State Finished



Doomben QLD Professional

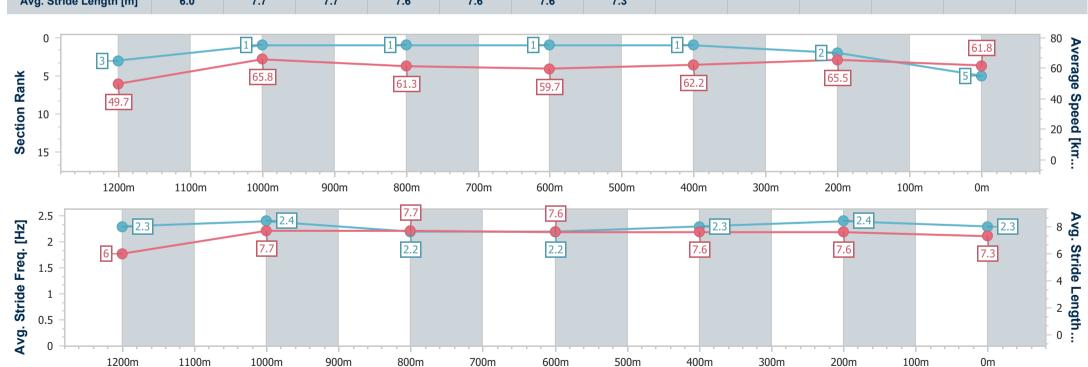
Race 6: SKY RACING Class 4 Handicap - 1350m



27 January 2025 - 16:43

Track Rating: Good 4, Weather: Overcast, Rail Position: +7m Entire $\frac{R \ A \ C \ I \ N \ G}{R \ C \ L \ U \ B}$

Section	Overall	1200m	1000m	800m	600m	400m	200m
Section Times	1:19.76 [5] (0:10.89)	1:08.87 [3] (0:10.92)	0:57.95 [1] (0:11.81)	0:46.14 [1] (0:11.99)	0:34.15 [1] (0:11.52)	0:22.63 [1] (0:10.98)	0:11.65 [2] (0:11.65)
Average Speed [km/h]	49.7	65.8	61.3	59.7	62.2	65.5	61.8
Top Speed [km/h]	66.1	67.4	64.1	60.5	64.3	66.3	64.2
Avg. Dist. to Rail [m]	3.5	1.0	1.0	0.3	1.3	0.7	0.3
Avg. Stride Freq. [Hz]	2.3	2.4	2.2	2.2	2.3	2.4	2.3
Avg. Stride Length [m]	6.0	7.7	7.7	7.6	7.6	7.6	7.3



Report Created: Mon 27 January 2025 17:27 GMT+10

[] Ranking at each section and finish

-:--- No data available at this section

NA No data available



Page 7/12



Horse/Jockey Name Tannenburg **Final Rank** 6 **Fastest Section Time (Section)** 0:10.84 (400m) Top Speed [km/h] (Section) 67.9 (400m) Race State Finished



Doomben QLD Professional

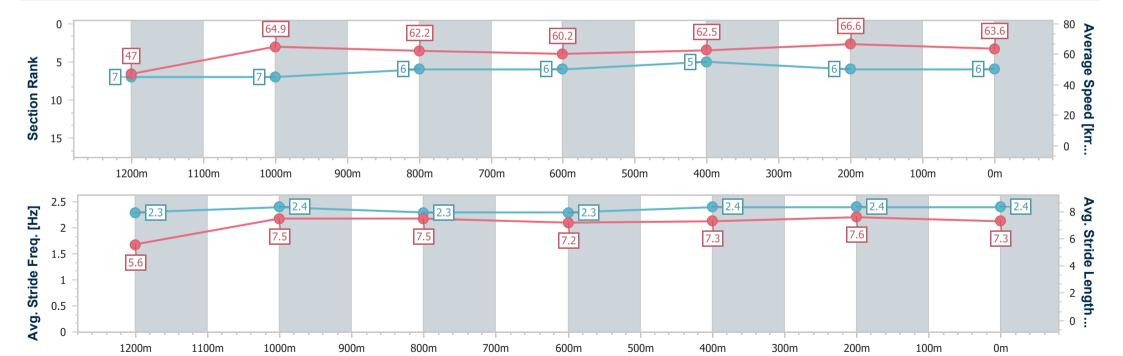
Race 6: SKY RACING Class 4 Handicap - 1350m

BRISBANE

27 January 2025 - 16:43

Track Rating: Good 4, Weather: Overcast, Rail Position: +7m Entire $\frac{R \ A \ C \ I \ N \ G}{R \ C \ L \ U \ B}$

Section	Overall	1200m	1000m	800m	600m	400m	200m
Section Times	1:19.79 [6] (0:11.57)	1:08.22 [7] (0:11.09)	0:57.13 [7] (0:11.57)	0:45.56 [6] (0:11.95)	0:33.61 [6] (0:11.42)	0:22.19 [5] (0:10.84)	0:11.35 [6] (0:11.35)
Average Speed [km/h]	47.0	64.9	62.2	60.2	62.5	66.6	63.6
Top Speed [km/h]	64.1	65.7	64.5	61.5	65.0	67.9	66.7
Avg. Dist. to Rail [m]	1.7	1.0	1.5	1.1	1.1	2.0	5.6
Avg. Stride Freq. [Hz]	2.3	2.4	2.3	2.3	2.4	2.4	2.4
Avg. Stride Length [m]	5.6	7.5	7.5	7.2	7.3	7.6	7.3



Report Created: Mon 27 January 2025 17:27 GMT+10

[] Ranking at each section and finish

No data available at this section -0----

NA No data available



Page 8/12



Horse/Jockey Name Fairway Choice Final Rank 7 Fastest Section Time (Section) 0:10.75 (400m) Top Speed [km/h] (Section) 67.7 (400m) Race State Finished



Doomben QLD Professional

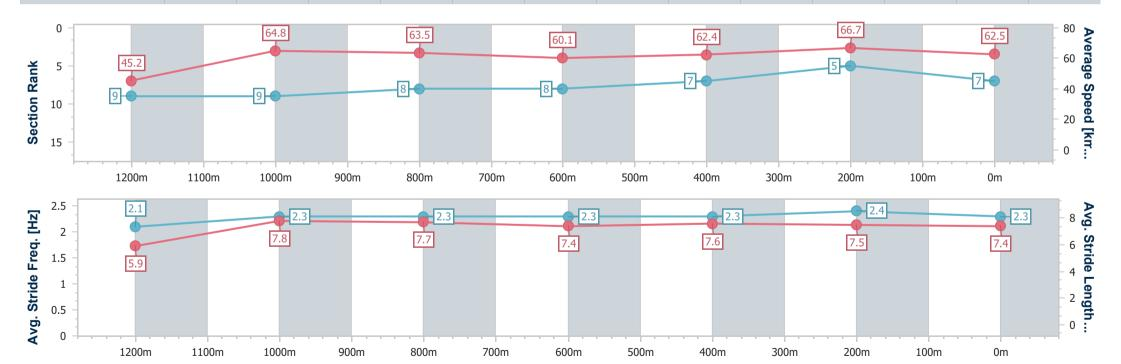
Race 6: SKY RACING Class 4 Handicap - 1350m



27 January 2025 - 16:43

Track Rating: Good 4, Weather: Overcast, Rail Position: +7m Entire $\frac{R \ A \ C \ I \ N \ G}{R \ C \ L \ U \ B}$

Section	Overall	1200m	1000m	800m	600m	400m	200m			
Section Times	1:19.94 [7] (0:12.00)	1:07.94 [9] (0:11.08)	0:56.86 [9] (0:11.29)	0:45.57 [8] (0:11.91)	0:33.66 [8] (0:11.38)	0:22.28 [7] (0:10.75)	0:11.53 [5] (0:11.53)			
Average Speed [km/h]	45.2	64.8	63.5	60.1	62.4	66.7	62.5			
Top Speed [km/h]	61.6	66.4	65.5	62.0	65.3	67.7	66.1			
Avg. Dist. to Rail [m]	5.0	0.7	1.5	1.3	2.2	1.2	1.8			
Avg. Stride Freq. [Hz]	2.1	2.3	2.3	2.3	2.3	2.4	2.3			
Avg. Stride Length [m]	5.9	7.8	7.7	7.4	7.6	7.5	7.4			



Report Created: Mon 27 January 2025 17:27 GMT+10

[] Ranking at each section and finish

-:--- No data available at this section

NA No data available



Page 9/12



Horse/Jockey Name **Super Chilled Final Rank** 0:10.77 (400m) **Fastest Section Time (Section)** Top Speed [km/h] (Section) 68.0 (400m) **Race State** Finished



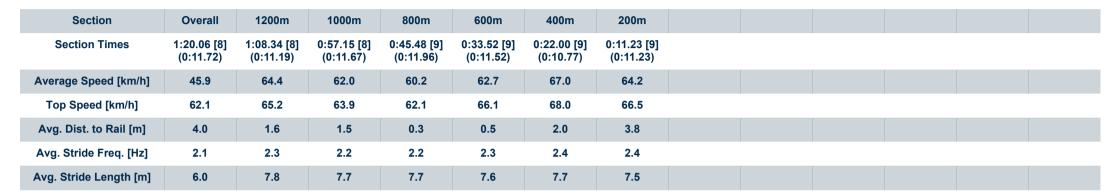
Doomben QLD Professional

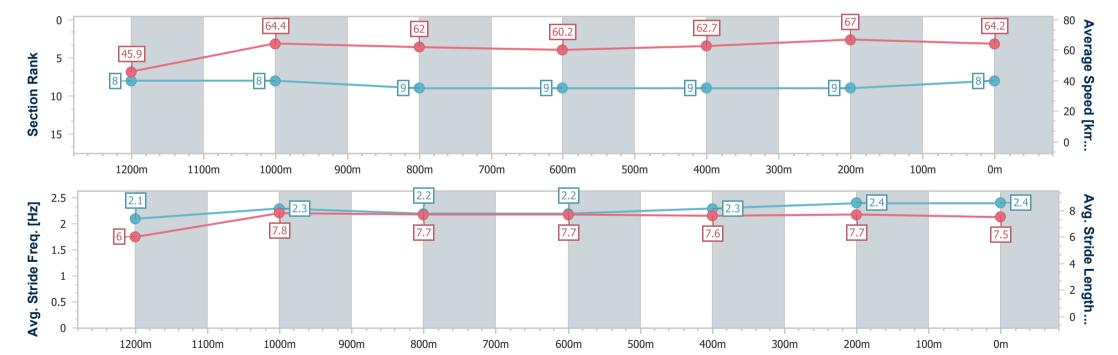
Race 6: SKY RACING Class 4 Handicap - 1350m

BRISBANE

27 January 2025 - 16:43

Track Rating: Good 4, Weather: Overcast, Rail Position: +7m Entire $\overline{\mbox{R A C I N G }\mbox{C L U B}}$





Report Created: Mon 27 January 2025 17:27 GMT+10

[] Ranking at each section and finish

No data available at this section -:----

No data available NA



Page 10/12



Horse/Jockey Name Extessive Final Rank 9 Fastest Section Time (Section) 0:11.02 (400m) Top Speed [km/h] (Section) 66.5 (400m) Race State Finished



Doomben QLD Professional

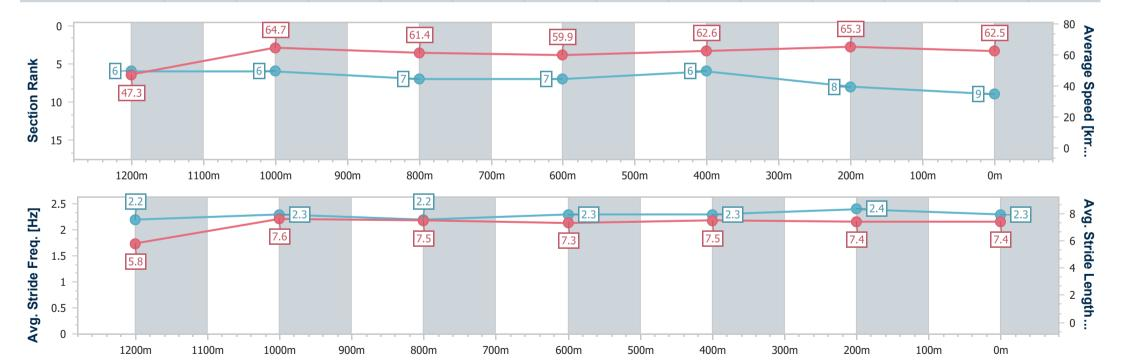
Race 6: SKY RACING Class 4 Handicap - 1350m



27 January 2025 - 16:43

Track Rating: Good 4, Weather: Overcast, Rail Position: +7m Entire $\frac{R \ A \ C \ I \ N \ G}{R \ C \ L \ U \ B}$

Section	Overall	1200m	1000m	800m	600m	400m	200m	
Section Times	1:20.17 [9] (0:11.49)	1:08.68 [6] (0:11.11)	0:57.57 [6] (0:11.71)	0:45.86 [7] (0:11.96)	0:33.90 [7] (0:11.38)	0:22.52 [6] (0:11.02)	0:11.50 [8] (0:11.50)	
Average Speed [km/h]	47.3	64.7	61.4	59.9	62.6	65.3	62.5	
Top Speed [km/h]	62.8	66.0	64.5	62.7	63.9	66.5	65.9	
Avg. Dist. to Rail [m]	1.5	0.9	0.5	1.3	1.9	2.2	4.5	
Avg. Stride Freq. [Hz]	2.2	2.3	2.2	2.3	2.3	2.4	2.3	
Avg. Stride Length [m]	5.8	7.6	7.5	7.3	7.5	7.4	7.4	



Report Created: Mon 27 January 2025 17:27 GMT+10

[] Ranking at each section and finish

-:--- No data available at this section

NA No data available



Page 11/12



Horse/Jockey Name Cardsharp Final Rank 10 Fastest Section Time (Section) 0:10.89 (400m) Top Speed [km/h] (Section) 66.7 (1200m) Race State Finished



Doomben QLD Professional

ım 🧏

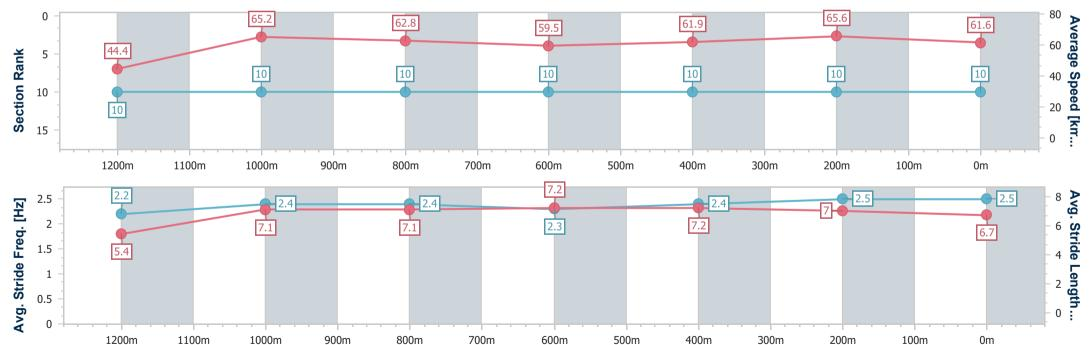
Race 6: SKY RACING Class 4 Handicap - 1350m

27 January 2025 - 16:43

BRISBANE

Track Rating: Good 4, Weather: Overcast, Rail Position: +7m Entire $\frac{R \ A \ C \ I \ N \ G}{R \ C \ L \ U \ B}$

Section	Overall	1200m	1000m	800m	600m	400m	200m	
Section Times	1:20.90 [10] (0:12.21)	1:08.69 [10] (0:11.06)	0:57.63 [10] (0:11.50)	0:46.13 [10] (0:12.12)	0:34.01 [10] (0:11.43)	0:22.58 [10] (0:10.89)	0:11.69 [10] (0:11.69)	
Average Speed [km/h]	44.4	65.2	62.8	59.5	61.9	65.6	61.6	
Top Speed [km/h]	60.1	66.7	66.2	61.3	63.6	66.4	65.5	
Avg. Dist. to Rail [m]	5.1	1.1	1.2	0.5	3.2	2.3	3.2	
Avg. Stride Freq. [Hz]	2.2	2.4	2.4	2.3	2.4	2.5	2.5	
Avg. Stride Length [m]	5.4	7.1	7.1	7.2	7.2	7.0	6.7	



Report Created: Mon 27 January 2025 17:27 GMT+10

[] Ranking at each section and finish

-:--- No data available at this section

NA No data available



Page 12/12