

Race 6: TAB GOLDMARKET (Weights Raised 0.5kg) - 1100m



24 January 2025 - 21:00

Track Rating: Soft 6, Weather: Overcast, Rail Position: +3m 900m-W/Post; True Remainder

| Section Field | | 5 | | | | Overall 1:03.26 (0:08.09) | 1000m 0:55.17 (0:10.70) | 800m 0:44.47 (0:10.56) | 600m 0:33.91 (0:10.95) | 400m 0:22.96 (0:11.21) | 200m 0:11.75 (0:11.75) | | Last 600m 0:33.91 | |
|---------------|-----|------------------|---------|---------------------|--------------------|---------------------------------|-------------------------------|------------------------------|------------------------------|------------------------------|------------------------------|---------|----------------------|---------------------------|
| Rank | TAE | B Horse/Jockey | Barrier | Top Speed [km/h] | Fastest Section | | | | | | | Margin | | Distance Travelled [m] |
| 1 | 1 | GOLDEN BOOM | 12 | 69.3 | 0:08.09 | 1:03.26 [1] | 0:55.17 [1] | 0:44.47 [1] | 0:33.91 [1] | 0:22.96 [1] | 0:11.75 [1] | 1:03.26 | 0:33.91 | |
| | | Ryan Maloney | | 800m | Overall | (0:08.09) | (0:10.70) | (0:10.56) | (0:10.95) | (0:11.21) | (0:11.75) | | | |
| 2 | 8 | TIGER SHARK | 10 | 68.5 | 0:08.35 | 1:03.30 [2] | 0:54.95 [5] | 0:44.16 [4] | 0:33.54 [2] | 0:22.72 [2] | 0:11.62 [2] | 0.2L | 0:33.54 | -4 |
| | | Bailey Wheeler | | 800m | Overall | (0:08.35) | (0:10.79) | (0:10.62) | (0:10.82) | (0:11.10) | (0:11.62) | | | |
| 3 | 3 | ALL THAT PIZZAZZ | 3 | 69.1 | 0:08.31 | 1:03.80 [3] | 0:55.49 [3] | 0:44.52 [6] | 0:33.85 [6] | 0:22.88 [5] | 0:11.73 [4] | 3L | 0:33.85 | -2 |
| | | James Orman | | 800m | Overall | (0:08.31) | (0:10.97) | (0:10.67) | (0:10.97) | (0:11.15) | (0:11.73) | | | |
| 4 | 9 | APPIN GIRL | 5 | 67.9 | 0:08.64 | 1:04.00 [4] | 0:55.36 [8] | 0:44.42 [8] | 0:33.68 [8] | 0:22.75 [7] | 0:11.72 [5] | 4L | 0:33.68 | +0 |
| | | Ron Stewart | | 800m | Overall | (0:08.64) | (0:10.94) | (0:10.74) | (0:10.93) | (0:11.03) | (0:11.72) | | | |
| 5 | 5 | KING KAPA | 1 | 68.5 | 0:08.32 | 1:04.06 [5] | 0:55.74 [4] | 0:44.86 [5] | 0:34.29 [3] | 0:23.33 [3] | 0:12.02 [3] | 4.2L | 0:34.29 | -5 |
| | | Cejay Graham | | 800m | Overall | (0:08.32) | (0:10.88) | (0:10.57) | (0:10.96) | (0:11.31) | (0:12.02) | | | |
| 6 | 13 | SALTAIRE | 7 | 68.1 | 0:08.44 | 1:04.09 [6] | 0:55.65 [7] | 0:44.68 [7] | 0:33.96 [7] | 0:22.77 [8] | 0:11.73 [6] | 4.4L | 0:33.96 | +5 |
| | | Emily Lang | | 800m | Overall | (0:08.44) | (0:10.97) | (0:10.72) | (0:11.19) | (0:11.04) | (0:11.73) | | | |
| 7 | 10 | HARDWARE LANE | 8 | 68.9 | 0:08.76 | 1:04.26 [7] | 0:55.50 [9] | 0:44.56 [9] | 0:33.82 [9] | 0:22.75 [9] | 0:11.63 [8] | 5.4L | 0:33.82 | +2 |
| | | Mark Du Plessis | | 800m | Overall | (0:08.76) | (0:10.94) | (0:10.74) | (0:11.07) | (0:11.12) | (0:11.63) | | | |
| 8 | 6 | THE BOPPER | 4 | 67.7 | 0:08.89 | 1:04.40 [8] | 0:55.51 [12] | 0:44.40 [12] | 0:33.58 [12] | 0:22.65 [12] | 0:11.60 [10] | 6.2L | 0:33.58 | +1 |
| | | Andrew Mallyon | | 800m | Overall | (0:08.89) | (0:11.11) | (0:10.82) | (0:10.93) | (0:11.05) | (0:11.60) | | | |
| 9 | 14 | ZOUPERB | 9 | 69.4 | 0:09.04 | 1:04.48 [9] | 0:55.44 [13] | 0:44.29 [13] | 0:33.65 [13] | 0:22.61 [13] | 0:11.67 [11] | 6.6L | 0:33.65 | +3 |
| | | Nikita Beriman | | 800m | Overall | (0:09.04) | (0:11.15) | (0:10.64) | (0:11.04) | (0:10.94) | (0:11.67) | | | |
| 10 | 4 | DERRY GROVE | 13 | 69.5 | 0:08.37 | 1:04.66 [10] | 0:56.29 [6] | 0:45.56 [3] | 0:34.81 [5] | 0:23.75 [4] | 0:12.29 [7] | 7.6L | 0:34.81 | +7 |
| | | Martin Harley | | 800m | Overall | (0:08.37) | (0:10.73) | (0:10.75) | (0:11.06) | (0:11.46) | (0:12.29) | | | |

Scratched: The Big Goodbye (#2), Shalaa's Moment (#7), Party For Two (#11)

Report Created: Fri 24 January 2025 21:49 GMT+1 (Note: Timing is based on position data)

[] Ranking at each section and finish .:-..- No data available at this section

NA No data available

SCN Saddle cloth number
DNF Did not finish

DNT Did not track



Page 1/15



Race 6: TAB GOLDMARKET (Weights Raised 0.5kg) - 1100m



24 January 2025 - 21:00

Track Rating: Soft 6, Weather: Overcast, Rail Position: +3m 900m-W/Post; True Remainder

| Section Field | | | | | | Overall 1:03.26 (0:08.09) | 1000m 0:55.17 (0:10.70) | 800m 0:44.47 (0:10.56) | 600m 0:33.91 (0:10.95) | 400m 0:22.96 (0:11.21) | 200m 0:11.75 (0:11.75) | | Last 600m 0:33.91 | |
|---------------|-----|-----------------|---------|---------------------|--------------------|---------------------------------|-------------------------------|------------------------------|------------------------------|------------------------------|------------------------------|--------|----------------------|---------------------------|
| Rank | TAB | Horse/Jockey | Barrier | Top Speed [km/h] | Fastest Section | | | | | | | Margin | | Distance Travelled [m] |
| 11 | 16 | FLYING BIRDS | 11 | 67.9 | 0:08.78 | 1:04.71 [11] | 0:55.93 [10] | 0:44.81 [10] | 0:34.01 [10] | 0:22.99 [11] | 0:11.81 [12] | 7.8L | 0:34.01 | +4 |
| | | Sean Cormack | | 800m | Overall | (0:08.78) | (0:11.12) | (0:10.80) | (0:11.02) | (0:11.18) | (0:11.81) | | | |
| 12 | 15 | LIGHT OF BOOM | 2 | 68.3 | 0:08.87 | 1:04.99 [12] | 0:56.12 [11] | 0:45.01 [11] | 0:34.26 [11] | 0:23.33 [10] | 0:12.07 [13] | 9.3L | 0:34.26 | -2 |
| | | Elione Chaves | | 800m | Overall | (0:08.87) | (0:11.11) | (0:10.75) | (0:10.93) | (0:11.26) | (0:12.07) | | | |
| 13 | 12 | BLACK ON BEAUTY | 6 | 68.2 | 0:08.18 | 1:05.28 [13] | 0:57.10 [2] | 0:46.20 [2] | 0:35.46 [4] | 0:24.23 [6] | 0:12.52 [9] | 10.8L | 0:35.46 | +0 |
| | | Angela Jones | | 800m | Overall | (0:08.18) | (0:10.90) | (0:10.74) | (0:11.23) | (0:11.71) | (0:12.52) | | | |

Scratched: The Big Goodbye (#2), Shalaa's Moment (#7), Party For Two (#11)

Report Created: Fri 24 January 2025 21:49 GMT+1 (Note: Timing is based on position data)

[] Ranking at each section and finish:---- No data available at this sectionNo data available

SCN Saddle cloth number
DNF Did not finish
DNT Did not track





| Horse/Jockey Name | Golden Boom |
|--------------------------------|-------------------|
| Final Rank | 1 |
| Fastest Section Time (Section) | 0:08.09 (Overall) |
| Top Speed [km/h] (Section) | 69.3 (800m) |
| Race State | Finished |



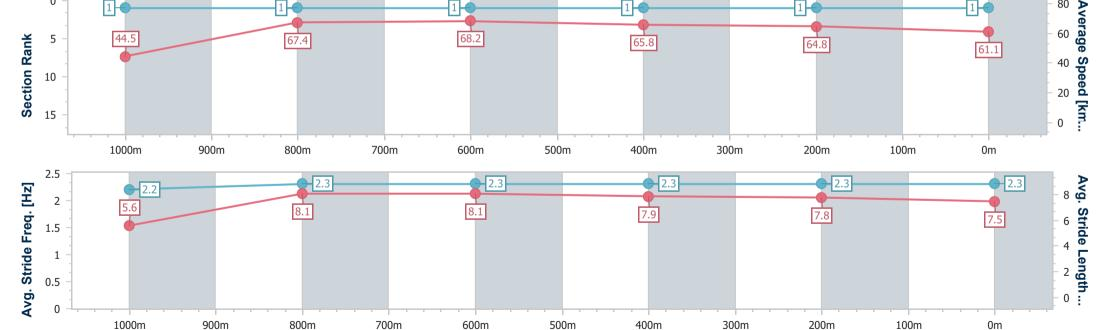
Race 6: TAB GOLDMARKET (Weights Raised 0.5kg) - 1100m



24 January 2025 - 21:00

Track Rating: Soft 6, Weather: Overcast, Rail Position: +3m 900m-W/Post; True Remainder

| Section | Overall | 1000m | 800m | 600m | 400m | 200m | | | |
|------------------------|--------------------------|--------------------------|--------------------------|--------------------------|--------------------------|--------------------------|--|--|------|
| Section Times | 1:03.26 [1] (0:08.09) | 0:55.17 [1] (0:10.70) | 0:44.47 [1] (0:10.56) | 0:33.91 [1] (0:10.95) | 0:22.96 [1] (0:11.21) | 0:11.75 [1] (0:11.75) | | | |
| Average Speed [km/h] | 44.5 | 67.4 | 68.2 | 65.8 | 64.8 | 61.1 | | | |
| Top Speed [km/h] | 65.4 | 68.5 | 69.3 | 67.0 | 65.2 | 64.1 | | | |
| Avg. Dist. to Rail [m] | 10.2 | 1.4 | 0.4 | 1.1 | 4.1 | 6.7 | | | |
| Avg. Stride Freq. [Hz] | 2.2 | 2.3 | 2.3 | 2.3 | 2.3 | 2.3 | | | |
| Avg. Stride Length [m] | 5.6 | 8.1 | 8.1 | 7.9 | 7.8 | 7.5 | | | |
| | | | | | | | | | |
| 0 - | | | | | | | | | - 20 |



Report Created: Fri 24 January 2025 21:49 GMT+10

[] Ranking at each section and finish

-:--- No data available at this section

NA No data available



Page 3/15



| Horse/Jockey Name | Tiger Shark |
|--------------------------------|-------------------|
| Final Rank | 2 |
| Fastest Section Time (Section) | 0:08.35 (Overall) |
| Top Speed [km/h] (Section) | 68.5 (800m) |
| Race State | Finished |



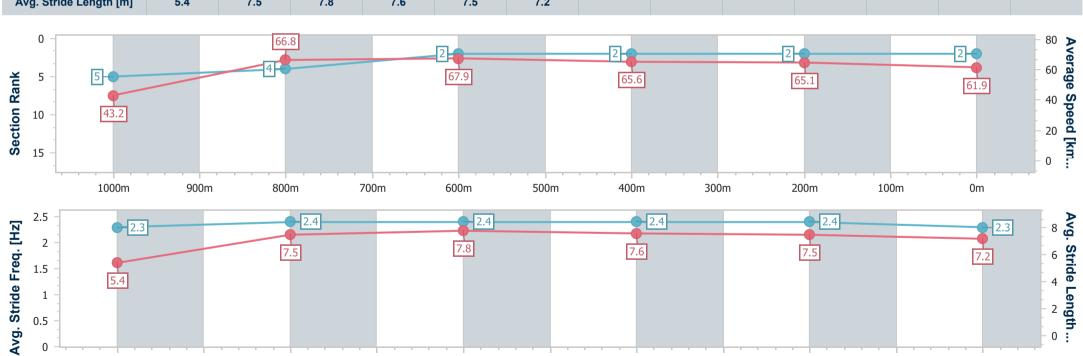
Race 6: TAB GOLDMARKET (Weights Raised 0.5kg) - 1100m



24 January 2025 - 21:00

Track Rating: Soft 6, Weather: Overcast, Rail Position: +3m 900m-W/Post; True Remainder

| Section | Overall | 1000m | 800m | 600m | 400m | 200m |
|------------------------|--------------------------|--------------------------|--------------------------|--------------------------|--------------------------|--------------------------|
| Section Times | 1:03.30 [2] (0:08.35) | 0:54.95 [5] (0:10.79) | 0:44.16 [4] (0:10.62) | 0:33.54 [2] (0:10.82) | 0:22.72 [2] (0:11.10) | 0:11.62 [2] (0:11.62) |
| Average Speed [km/h] | 43.2 | 66.8 | 67.9 | 65.6 | 65.1 | 61.9 |
| Top Speed [km/h] | 64.4 | 67.9 | 68.5 | 66.9 | 66.3 | 64.8 |
| Avg. Dist. to Rail [m] | 9.0 | 1.4 | 0.6 | 2.1 | 1.7 | 6.4 |
| Avg. Stride Freq. [Hz] | 2.3 | 2.4 | 2.4 | 2.4 | 2.4 | 2.3 |
| Avg. Stride Length [m] | 5.4 | 7.5 | 7.8 | 7.6 | 7.5 | 7.2 |



500m

400m

300m

200m

Report Created: Fri 24 January 2025 21:49 GMT+10

900m

800m

700m

600m

[] Ranking at each section and finish

-:--- No data available at this section

1000m

NA No data available



0m



| Horse/Jockey Name | All That Pizzazz |
|--------------------------------|-------------------|
| Final Rank | 3 |
| Fastest Section Time (Section) | 0:08.31 (Overall) |
| Top Speed [km/h] (Section) | 69.1 (800m) |
| Race State | Finished |



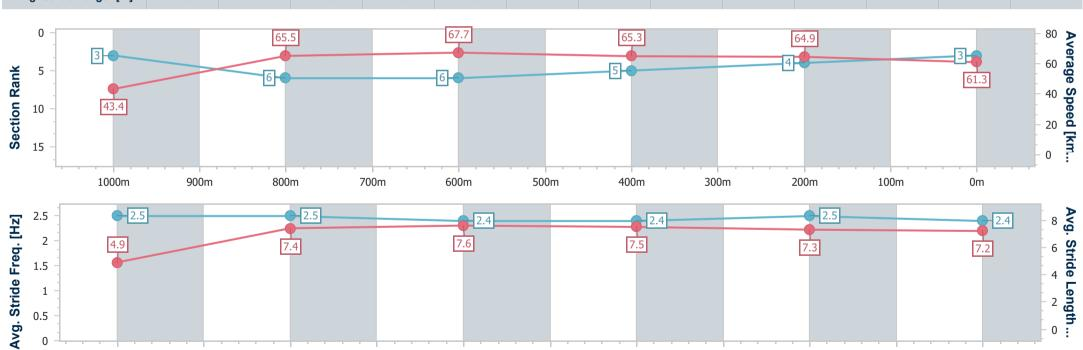
Race 6: TAB GOLDMARKET (Weights Raised 0.5kg) - 1100m



24 January 2025 - 21:00

Track Rating: Soft 6, Weather: Overcast, Rail Position: +3m 900m-W/Post; True Remainder

| Section | Overall | 1000m | 800m | 600m | 400m | 200m |
|------------------------|--------------------------|--------------------------|--------------------------|--------------------------|--------------------------|--------------------------|
| Section Times | 1:03.80 [3] (0:08.31) | 0:55.49 [3] (0:10.97) | 0:44.52 [6] (0:10.67) | 0:33.85 [6] (0:10.97) | 0:22.88 [5] (0:11.15) | 0:11.73 [4] (0:11.73) |
| Average Speed [km/h] | 43.4 | 65.5 | 67.7 | 65.3 | 64.9 | 61.3 |
| Top Speed [km/h] | 63.5 | 66.9 | 69.1 | 66.6 | 66.7 | 64.3 |
| Avg. Dist. to Rail [m] | 3.6 | 1.0 | 0.5 | 0.6 | 4.2 | 7.1 |
| Avg. Stride Freq. [Hz] | 2.5 | 2.5 | 2.4 | 2.4 | 2.5 | 2.4 |
| Avg. Stride Length [m] | 4.9 | 7.4 | 7.6 | 7.5 | 7.3 | 7.2 |



500m

400m

300m

200m

Report Created: Fri 24 January 2025 21:49 GMT+10

900m

800m

700m

600m

Ranking at each section and finish []

No data available at this section -0----

1000m

No data available NA

0



0m

100m

Page 5/15



| Horse/Jockey Name | Appin Girl |
|--------------------------------|-------------------|
| Final Rank | 4 |
| Fastest Section Time (Section) | 0:08.64 (Overall) |
| Top Speed [km/h] (Section) | 67.9 (800m) |
| Paca State | Finished |



Race 6: TAB GOLDMARKET (Weights Raised 0.5kg) - 1100m



24 January 2025 - 21:00

Track Rating: Soft 6, Weather: Overcast, Rail Position: +3m 900m-W/Post; True Remainder



500m

400m

300m

200m

Report Created: Fri 24 January 2025 21:49 GMT+10

900m

800m

700m

600m

[] Ranking at each section and finish

-:--- No data available at this section

1000m

NA No data available



0m



| Horse/Jockey Name | King Kapa |
|--------------------------------|-------------------|
| Final Rank | 5 |
| Fastest Section Time (Section) | 0:08.32 (Overall) |
| Top Speed [km/h] (Section) | 68.5 (800m) |
| Race State | Finished |



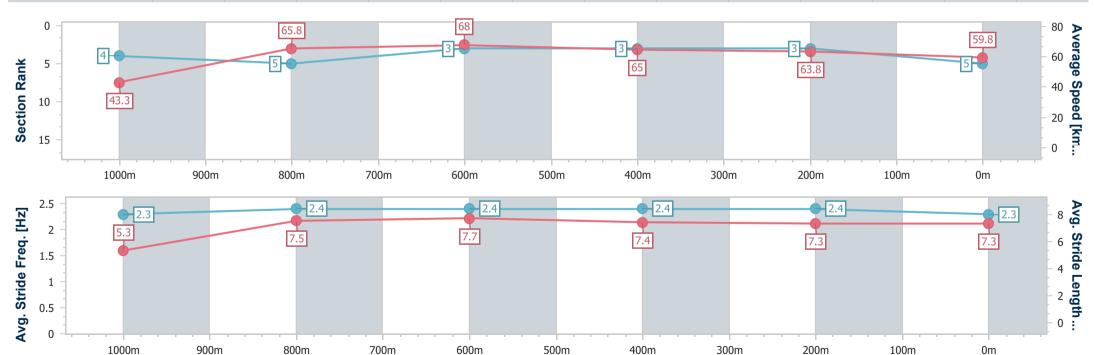
Race 6: TAB GOLDMARKET (Weights Raised 0.5kg) - 1100m



24 January 2025 - 21:00

Track Rating: Soft 6, Weather: Overcast, Rail Position: +3m 900m-W/Post; True Remainder

| Section | Overall | 1000m | 800m | 600m | 400m | 200m |
|------------------------|--------------------------|--------------------------|--------------------------|--------------------------|--------------------------|--------------------------|
| Section Times | 1:04.06 [5] (0:08.32) | 0:55.74 [4] (0:10.88) | 0:44.86 [5] (0:10.57) | 0:34.29 [3] (0:10.96) | 0:23.33 [3] (0:11.31) | 0:12.02 [3] (0:12.02) |
| Average Speed [km/h] | 43.3 | 65.8 | 68.0 | 65.0 | 63.8 | 59.8 |
| Top Speed [km/h] | 63.5 | 67.3 | 68.5 | 66.4 | 65.1 | 62.4 |
| Avg. Dist. to Rail [m] | 2.1 | 1.0 | 1.2 | 1.5 | 3.2 | 7.4 |
| Avg. Stride Freq. [Hz] | 2.3 | 2.4 | 2.4 | 2.4 | 2.4 | 2.3 |
| Avg. Stride Length [m] | 5.3 | 7.5 | 7.7 | 7.4 | 7.3 | 7.3 |



Report Created: Fri 24 January 2025 21:49 GMT+10

[] Ranking at each section and finish

-:--- No data available at this section

NA No data available





| Horse/Jockey Name | Saltaire |
|--------------------------------|-------------------|
| Final Rank | 6 |
| Fastest Section Time (Section) | 0:08.44 (Overall) |
| Top Speed [km/h] (Section) | 68.1 (800m) |
| Pace State | Finished |

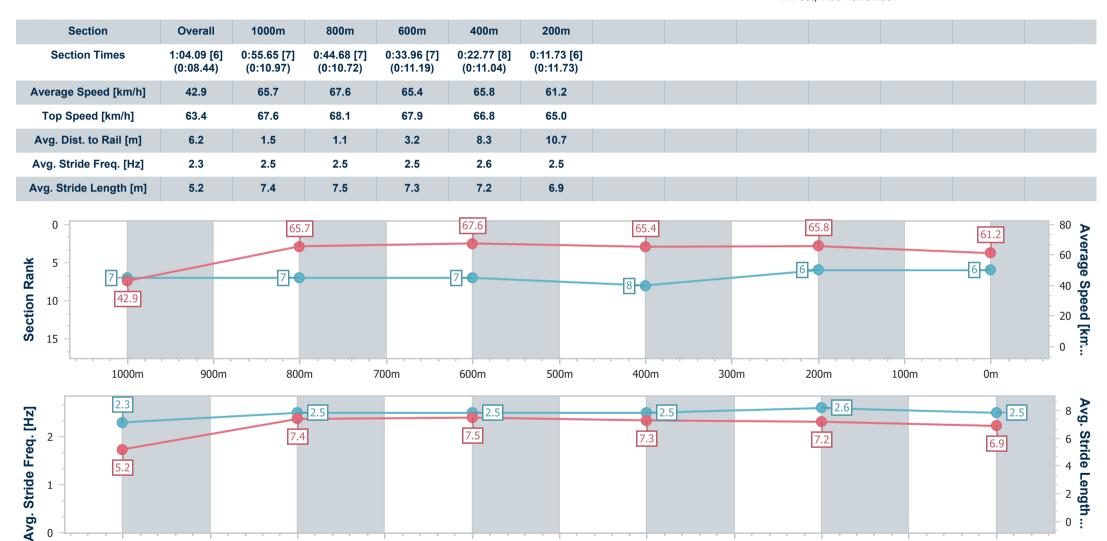


Race 6: TAB GOLDMARKET (Weights Raised 0.5kg) - 1100m



24 January 2025 - 21:00

Track Rating: Soft 6, Weather: Overcast, Rail Position: +3m 900m-W/Post; True Remainder



500m

400m

300m

200m

Report Created: Fri 24 January 2025 21:49 GMT+10

900m

800m

700m

600m

[] Ranking at each section and finish

-:--- No data available at this section

1000m

NA No data available



0m



| Horse/Jockey Name | Hardware Lane |
|--------------------------------|-------------------|
| Final Rank | 7 |
| Fastest Section Time (Section) | 0:08.76 (Overall) |
| Top Speed [km/h] (Section) | 68.9 (800m) |
| Race State | Finished |

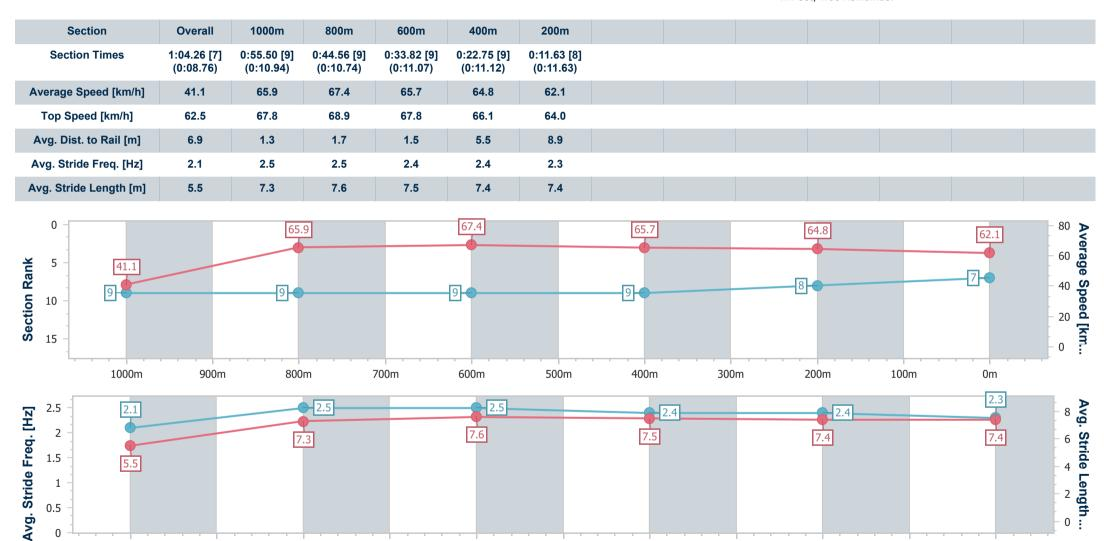


Race 6: TAB GOLDMARKET (Weights Raised 0.5kg) - 1100m



24 January 2025 - 21:00

Track Rating: Soft 6, Weather: Overcast, Rail Position: +3m 900m-W/Post; True Remainder



500m

400m

300m

200m

Report Created: Fri 24 January 2025 21:49 GMT+10

900m

800m

700m

600m

[] Ranking at each section and finish

-:--.- No data available at this section

1000m

NA No data available



0m



| Horse/Jockey Name | The Bopper |
|--------------------------------|-------------------|
| Final Rank | 8 |
| Fastest Section Time (Section) | 0:08.89 (Overall) |
| Top Speed [km/h] (Section) | 67.7 (800m) |
| Race State | Finished |



Race 6: TAB GOLDMARKET (Weights Raised 0.5kg) - 1100m



24 January 2025 - 21:00

Track Rating: Soft 6, Weather: Overcast, Rail Position: +3m 900m-W/Post; True Remainder

| Section | Overall | 1000m | 800m | 600m | 400m | 200m | | | | | | |
|---|--------------------------|---------------------------|---------------------------|---------------------------|---------------------------|---------------------------|------|------|------|------|-----|-------------------------------------|
| Section Times | 1:04.40 [8] (0:08.89) | 0:55.51 [12] (0:11.11) | 0:44.40 [12] (0:10.82) | 0:33.58 [12] (0:10.93) | 0:22.65 [12] (0:11.05) | 0:11.60 [10] (0:11.60) | | · | | | | |
| verage Speed [km/h] | 40.7 | 65.0 | 66.7 | 66.2 | 65.4 | 62.1 | | | | | | |
| Top Speed [km/h] | 60.3 | 67.5 | 67.7 | 67.1 | 66.6 | 64.0 | | | | | | |
| Avg. Dist. to Rail [m] | 3.6 | 1.4 | 1.1 | 0.7 | 3.0 | 4.6 | | | | | | |
| Avg. Stride Freq. [Hz] | 2.1 | 2.4 | 2.4 | 2.4 | 2.4 | 2.3 | | | | | | |
| vg. Stride Length [m] | 5.6 | 7.6 | 7.8 | 7.8 | 7.6 | 7.3 | | | | | | |
| 5 - 40.7 | | 12 | | | 12 | | 12 | | 10 | | 8 | - 80 - 60 - 40 - 20 - 0 |
| 1000m | 900m | 800 | lm : | 700m | 600m | 500m | 400m | 300m | 200m | 100m | 0m | |
| 2.5 - 2.1 2 - 1.5 - 5.6 1 - 0.5 - 0 | | 7 | .6 | | 7.8 | | 7.8 | | 7.6 | | 7.3 | - 8 - 6 - 4 - 2 - 0 |

500m

400m

300m

200m

Report Created: Fri 24 January 2025 21:49 GMT+10

900m

800m

700m

600m

[] Ranking at each section and finish

-:--- No data available at this section

1000m

NA No data available



0m

Page 10/15



| Horse/Jockey Name | Zouperb |
|--------------------------------|-------------------|
| Final Rank | 9 |
| Fastest Section Time (Section) | 0:09.04 (Overall) |
| Top Speed [km/h] (Section) | 69.4 (800m) |
| Race State | Finished |

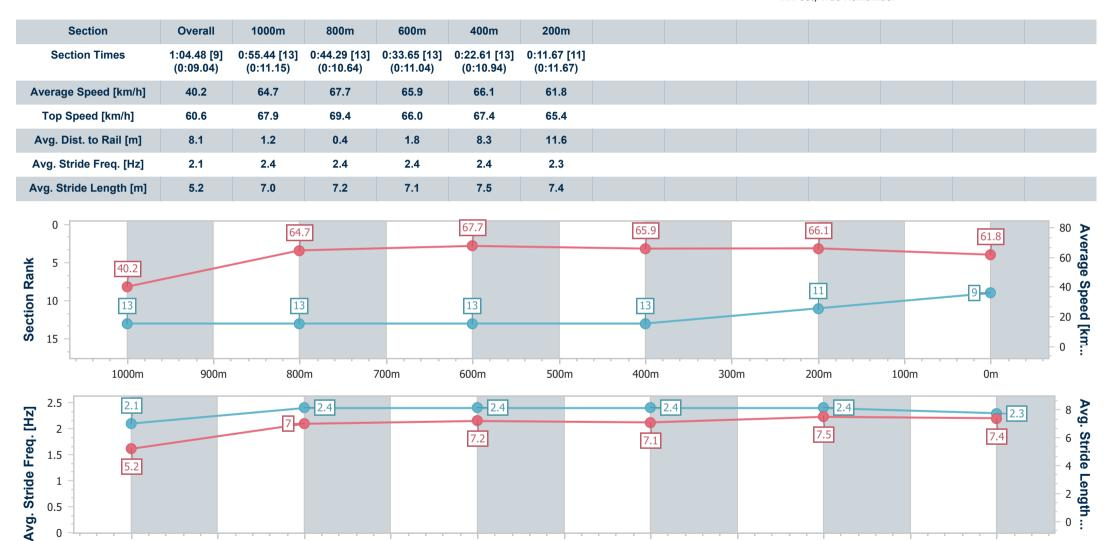


Race 6: TAB GOLDMARKET (Weights Raised 0.5kg) - 1100m



24 January 2025 - 21:00

Track Rating: Soft 6, Weather: Overcast, Rail Position: +3m 900m-W/Post; True Remainder



500m

400m

300m

200m

Report Created: Fri 24 January 2025 21:49 GMT+10

900m

800m

700m

600m

[] Ranking at each section and finish

-:--.- No data available at this section

1000m

NA No data available



0m



| Horse/Jockey Name | Derry Grove |
|--------------------------------|-------------------|
| Final Rank | 10 |
| Fastest Section Time (Section) | 0:08.37 (Overall) |
| Top Speed [km/h] (Section) | 69.5 (800m) |
| Race State | Finished |



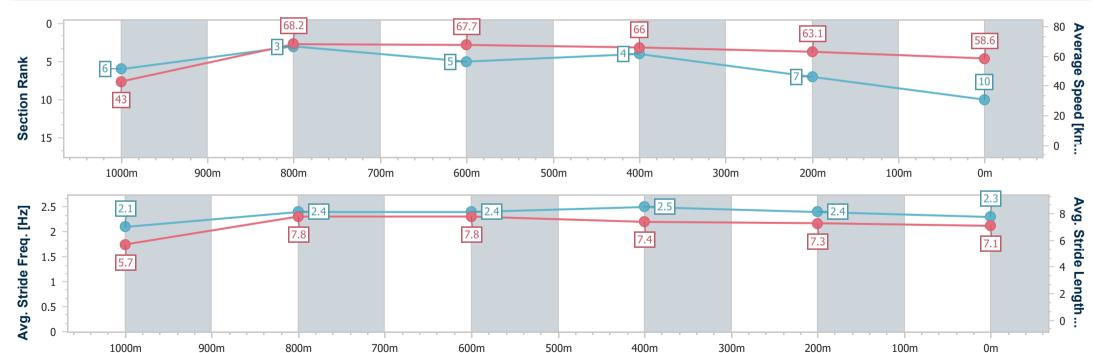
Race 6: TAB GOLDMARKET (Weights Raised 0.5kg) - 1100m



24 January 2025 - 21:00

Track Rating: Soft 6, Weather: Overcast, Rail Position: +3m 900m-W/Post; True Remainder

| Section | Overall | 1000m | 800m | 600m | 400m | 200m |
|------------------------|---------------------------|--------------------------|--------------------------|--------------------------|--------------------------|--------------------------|
| Section Times | 1:04.66 [10] (0:08.37) | 0:56.29 [6] (0:10.73) | 0:45.56 [3] (0:10.75) | 0:34.81 [5] (0:11.06) | 0:23.75 [4] (0:11.46) | 0:12.29 [7] (0:12.29) |
| Average Speed [km/h] | 43.0 | 68.2 | 67.7 | 66.0 | 63.1 | 58.6 |
| Top Speed [km/h] | 63.9 | 69.4 | 69.5 | 67.7 | 64.4 | 61.5 |
| Avg. Dist. to Rail [m] | 12.3 | 3.1 | 3.3 | 2.3 | 5.3 | 7.2 |
| Avg. Stride Freq. [Hz] | 2.1 | 2.4 | 2.4 | 2.5 | 2.4 | 2.3 |
| Avg. Stride Length [m] | 5.7 | 7.8 | 7.8 | 7.4 | 7.3 | 7.1 |



Report Created: Fri 24 January 2025 21:49 GMT+10

[] Ranking at each section and finish

-:--- No data available at this section

NA No data available



Page 12/15



| Horse/Jockey Name | Flying Birds |
|--------------------------------|-------------------|
| Final Rank | 11 |
| Fastest Section Time (Section) | 0:08.78 (Overall) |
| Top Speed [km/h] (Section) | 67.9 (800m) |
| Pace State | Finished |

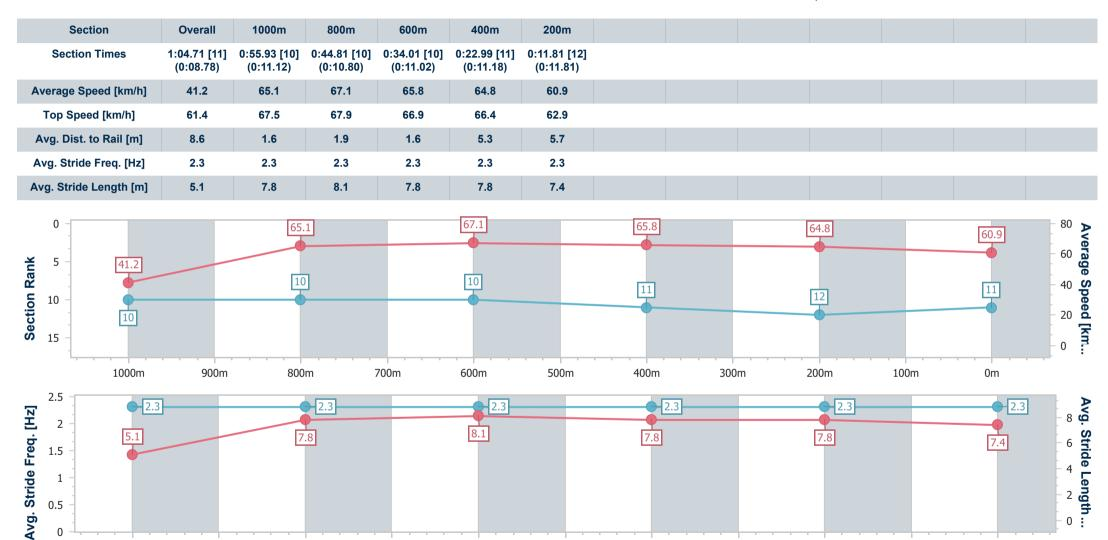


Race 6: TAB GOLDMARKET (Weights Raised 0.5kg) - 1100m



24 January 2025 - 21:00

Track Rating: Soft 6, Weather: Overcast, Rail Position: +3m 900m-W/Post; True Remainder



500m

400m

300m

200m

Report Created: Fri 24 January 2025 21:49 GMT+10

900m

800m

700m

600m

[] Ranking at each section and finish

-:--- No data available at this section

1000m

NA No data available



0m



| Horse/Jockey Name | Light Of Boom |
|--------------------------------|-------------------|
| Final Rank | 12 |
| Fastest Section Time (Section) | 0:08.87 (Overall) |
| Top Speed [km/h] (Section) | 68.3 (800m) |
| Race State | Finished |



Race 6: TAB GOLDMARKET (Weights Raised 0.5kg) - 1100m



24 January 2025 - 21:00

Track Rating: Soft 6, Weather: Overcast, Rail Position: +3m 900m-W/Post; True Remainder

| Secti | tion | Overall | 1000m | 800m | 600m | 400m | 200m | | | | | | |
|--|-------------|---------------------------|---------------------------|---------------------------|---------------------------|---------------------------|---------------------------|------|------|------|------|------|-----------------------|
| Section | Times | 1:04.99 [12] (0:08.87) | 0:56.12 [11] (0:11.11) | 0:45.01 [11] (0:10.75) | 0:34.26 [11] (0:10.93) | 0:23.33 [10] (0:11.26) | 0:12.07 [13] (0:12.07) | | | | | | |
| Average Spe | eed [km/h] | 40.5 | 64.8 | 67.1 | 65.8 | 64.1 | 59.5 | | | | | | |
| Top Speed | ed [km/h] | 59.5 | 67.5 | 68.3 | 67.3 | 65.6 | 62.7 | | | | | | |
| Avg. Dist. to | to Rail [m] | 2.8 | 1.0 | 0.6 | 0.5 | 2.7 | 4.6 | | | | | | |
| Avg. Stride | Freq. [Hz] | 2.1 | 2.3 | 2.4 | 2.4 | 2.4 | 2.3 | | | | | | |
| Avg. Stride I | Length [m] | 5.5 | 7.7 | 7.9 | 7.8 | 7.5 | 7.2 | | | | | | |
| 0 - Section Rank 10 - 10 - 15 - 15 - 15 - 15 - 15 - 15 - | 40.5 | | 11 | .8 | | 11 | | 65.8 | | 13 | | 59.5 | - 80 Average Speed Km |
| | 1000m | 900m | 800 |)m | 700m | 600m | 500m | 400m | 300m | 200m | 100m | 0m | |
| 2.5 - | 2.1 | | 7 | 2.3 | | 7.9 | | 7.8 | | 7.5 | | 7.2 | 8 9 6 4 Length. |

500m

400m

300m

200m

Report Created: Fri 24 January 2025 21:49 GMT+10

900m

800m

700m

600m

[] Ranking at each section and finish

-:--- No data available at this section

1000m

NA No data available



0m

100m

Page 14/15



| Horse/Jockey Name | Black On Beauty |
|--------------------------------|-------------------|
| Final Rank | 13 |
| Fastest Section Time (Section) | 0:08.18 (Overall) |
| Top Speed [km/h] (Section) | 68.2 (800m) |
| Race State | Finished |



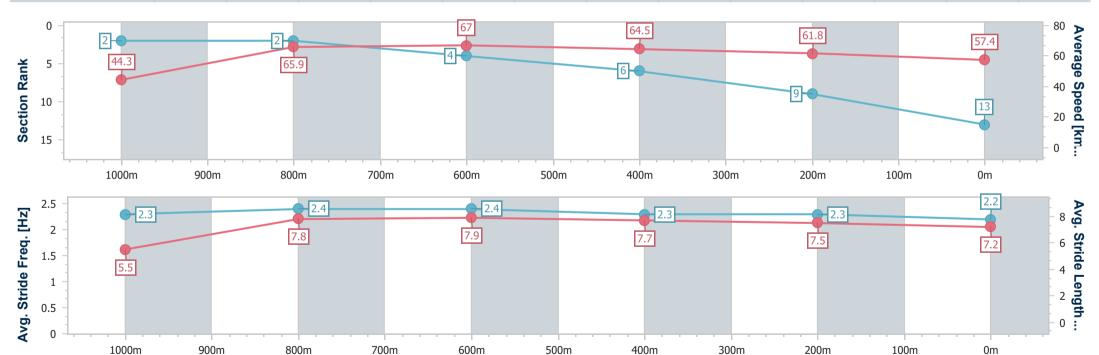
Race 6: TAB GOLDMARKET (Weights Raised 0.5kg) - 1100m



24 January 2025 - 21:00

Track Rating: Soft 6, Weather: Overcast, Rail Position: +3m 900m-W/Post; True Remainder

| Section | Overall | 1000m | 800m | 600m | 400m | 200m |
|------------------------|---------------------------|--------------------------|--------------------------|--------------------------|--------------------------|--------------------------|
| Section Times | 1:05.28 [13] (0:08.18) | 0:57.10 [2] (0:10.90) | 0:46.20 [2] (0:10.74) | 0:35.46 [4] (0:11.23) | 0:24.23 [6] (0:11.71) | 0:12.52 [9] (0:12.52) |
| Average Speed [km/h] | 44.3 | 65.9 | 67.0 | 64.5 | 61.8 | 57.4 |
| Top Speed [km/h] | 65.1 | 67.4 | 68.2 | 65.4 | 63.6 | 61.0 |
| Avg. Dist. to Rail [m] | 5.0 | 1.1 | 0.8 | 1.1 | 5.5 | 7.9 |
| Avg. Stride Freq. [Hz] | 2.3 | 2.4 | 2.4 | 2.3 | 2.3 | 2.2 |
| Avg. Stride Length [m] | 5.5 | 7.8 | 7.9 | 7.7 | 7.5 | 7.2 |



Report Created: Fri 24 January 2025 21:49 GMT+10

[] Ranking at each section and finish

-:--- No data available at this section

NA No data available



Page 15/15