

Race 2: HAPPY BIRTHDAY BROOKE LANGBECKER Maiden Handicap -

1200m

24 January 2025 - 19:01



Track Rating: Soft 5, Weather: Overcast, Rail Position: +3m 900m-W/Post; True Remainder

Sectio Field		3				Overall 1:11.07 (0:13.95)	1000m 0:57.12 (0:10.90)	800m 0:46.22 (0:11.25)	600m 0:34.97 (0:11.44)	400m 0:23.53 (0:11.44)	200m 0:12.09 (0:12.09)		Last 600m 0:34.97	
Rank	TAE	Horse/Jockey	Barrier	Top Speed [km/h]	Fastest Section							Margin		Distance Travelled [m]
1	9	ANSON BAY	5	66.8	0:10.94	1:11.07 [1]	0:57.07 [3]	0:46.13 [2]	0:34.97 [1]	0:23.53 [1]	0:12.09 [1]	1:11.07	0:34.97	
		Kyle Wilson-Taylor		1000m	1000m	(0:14.00)	(0:10.94)	(0:11.16)	(0:11.44)	(0:11.44)	(0:12.09)			
2	1	WINCHMAN	6	66.5	0:11.01	1:11.07 [2]	0:57.12 [1]	0:46.11 [3]	0:34.78 [3]	0:23.40 [3]	0:11.99 [2]	0.1L	0:34.78	+5
		Michael Rodd		1000m	1000m	(0:13.95)	(0:11.01)	(0:11.33)	(0:11.38)	(0:11.41)	(0:11.99)			
3	12	SOME STYLE	3	66.9	0:11.00	1:11.41 [3]	0:57.29 [4]	0:46.29 [5]	0:35.06 [5]	0:23.58 [5]	0:11.93 [3]	2.1L	0:35.06	+1
		Angela Jones		1000m	1000m	(0:14.12)	(0:11.00)	(0:11.23)	(0:11.48)	(0:11.65)	(0:11.93)			
4	11	SHOW ME THE STARS	4	66.4	0:11.03	1:11.68 [4]	0:57.23 [6]	0:46.20 [7]	0:35.08 [6]	0:23.64 [6]	0:11.92 [7]	3.6L	0:35.08	+1
		Dale Smith		1000m	1000m	(0:14.45)	(0:11.03)	(0:11.12)	(0:11.44)	(0:11.72)	(0:11.92)			
5	6	SKIEDA	9	67.8	0:10.86	1:11.82 [5]	0:56.93 [9]	0:46.07 [9]	0:35.05 [9]	0:23.77 [7]	0:12.20 [5]	4.4L	0:35.05	+4
		Emily Lang		1000m	1000m	(0:14.89)	(0:10.86)	(0:11.02)	(0:11.28)	(0:11.57)	(0:12.20)			
6	2	OUT OF LUCK	1	66.7	0:10.92	1:11.88 [6]	0:57.71 [5]	0:46.79 [4]	0:35.58 [4]	0:24.07 [4]	0:12.24 [6]	4.6L	0:35.58	-2
		Samantha Collett		1000m	1000m	(0:14.17)	(0:10.92)	(0:11.21)	(0:11.51)	(0:11.83)	(0:12.24)			
7	4	PROMISCUOUS GIRL	7	66.5	0:10.97	1:11.92 [7]	0:57.47 [7]	0:46.50 [6]	0:35.28 [7]	0:23.81 [8]	0:12.05 [8]	4.8L	0:35.28	+0
		Boris Thornton		1000m	1000m	(0:14.45)	(0:10.97)	(0:11.22)	(0:11.47)	(0:11.76)	(0:12.05)			
8	7	PRINCESS MONEYBAGS	8	66.6	0:10.94	1:12.14 [8]	0:57.48 [8]	0:46.54 [8]	0:35.38 [8]	0:23.80 [9]	0:12.14 [9]	6.1L	0:35.38	+0
		Mark Du Plessis		1000m	1000m	(0:14.66)	(0:10.94)	(0:11.16)	(0:11.58)	(0:11.66)	(0:12.14)			
9	5	BEST COFFEE	2	66.3	0:10.88	1:12.17 [9]	0:58.20 [2]	0:47.32 [1]	0:36.01 [2]	0:24.54 [2]	0:12.67 [4]	6.2L	0:36.01	-4
		Ryan Curatolo		1000m	1000m	(0:13.97)	(0:10.88)	(0:11.31)	(0:11.47)	(0:11.87)	(0:12.67)			

Scratched: Final Voyage (#3), Sand 'N' Power (#8), Glenray's Mate (#10)

Report Created: Fri 24 January 2025 20:07 GMT+1 (Note: Timing is based on position data)

- [] Ranking at each section and finish
- -:--- No data available at this section

NA No data available

SCN Saddle cloth number **DNF** Did not finish

DNT Did not track



Page 1/10

Horse/Jockey Name	Anson Bay
Final Rank	1
Fastest Section Time (Section)	0:10.94 (1000m)
Top Speed [km/h] (Section)	66.8 (1000m)
Race State	Finished

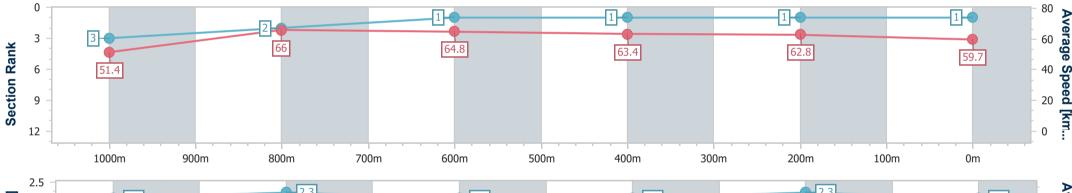
Race 2: HAPPY BIRTHDAY BROOKE LANGBECKER Maiden

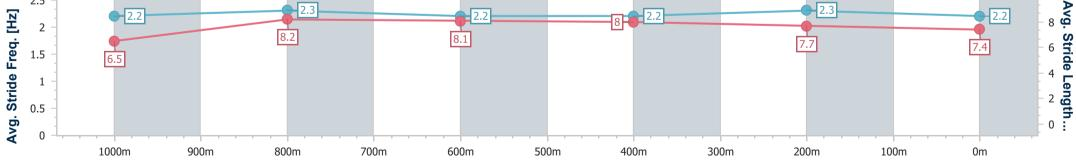
Handicap - 1200m 24 January 2025 - 19:01



Track Rating: Soft 5, Weather: Overcast, Rail Position: +3m 900m-W/Post; True Remainder

Section	Overall	1000m	800m	600m	400m	200m			
Section Times	1:11.07 [1] (0:14.00)	0:57.07 [3] (0:10.94)	0:46.13 [2] (0:11.16)	0:34.97 [1] (0:11.44)	0:23.53 [1] (0:11.44)	0:12.09 [1] (0:12.09)			
Average Speed [km/h]	51.4	66.0	64.8	63.4	62.8	59.7			
Top Speed [km/h]	66.2	66.8	65.3	64.1	63.9	61.7			
Avg. Dist. to Rail [m]	3.5	1.1	1.9	1.0	2.1	6.0			
Avg. Stride Freq. [Hz]	2.2	2.3	2.2	2.2	2.3	2.2			
Avg. Stride Length [m]	6.5	8.2	8.1	8.0	7.7	7.4			





Report Created: Fri 24 January 2025 20:07 GMT+10

[] Ranking at each section and finish

-:--- No data available at this section

NA No data available



Page 2/10

Horse/Jockey Name	Winchman
Final Rank	2
Fastest Section Time (Section)	0:11.01 (1000m)
Top Speed [km/h] (Section)	66.5 (1000m)
Race State	Finished

Race 2: HAPPY BIRTHDAY BROOKE LANGBECKER Maiden

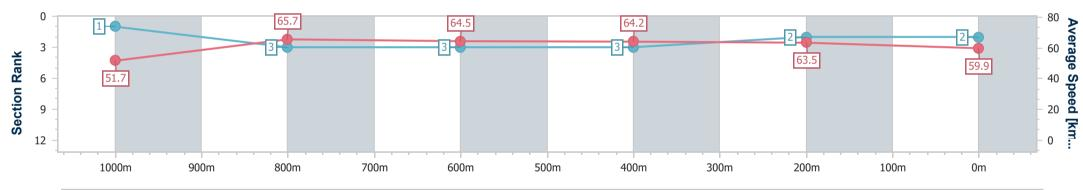
Handicap - 1200m

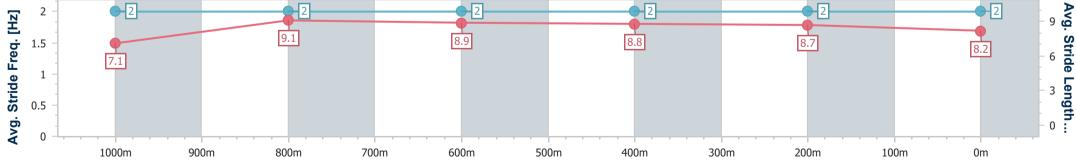


24 January 2025 - 19:01 Track Rating: Soft 5, Weather: Overcast, Rail Position: +3m 900m-W/Post; True Remainder

Section	Overall	1000m	800m	600m	400m	200m				
Section Times	1:11.07 [2] (0:13.95)	0:57.12 [1] (0:11.01)	0:46.11 [3] (0:11.33)	0:34.78 [3] (0:11.38)	0:23.40 [3] (0:11.41)	0:11.99 [2] (0:11.99)				
Average Speed [km/h]	51.7	65.7	64.5	64.2	63.5	59.9				
Top Speed [km/h]	66.4	66.5	65.8	65.1	65.1	61.8				
Avg. Dist. to Rail [m]	4.4	1.7	3.6	2.9	4.9	8.4				
Avg. Stride Freq. [Hz]	2.0	2.0	2.0	2.0	2.0	2.0				
Avg. Stride Length [m]	7.1	9.1	8.9	8.8	8.7	8.2				

RACING





Report Created: Fri 24 January 2025 20:07 GMT+10

Ranking at each section and finish []

No data available at this section $\{a_i^*\}_{i=1,\dots,n-1}$

No data available NA



Page 3/10

Horse/Jockey Name	Some Style
Final Rank	3
Fastest Section Time (Section)	0:11.00 (1000m)
Top Speed [km/h] (Section)	66.9 (1000m)
Race State	Finished

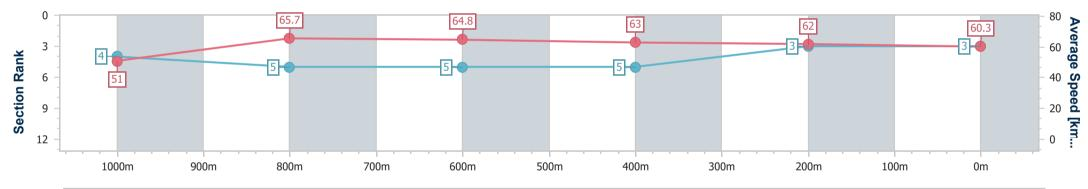
Race 2: HAPPY BIRTHDAY BROOKE LANGBECKER Maiden

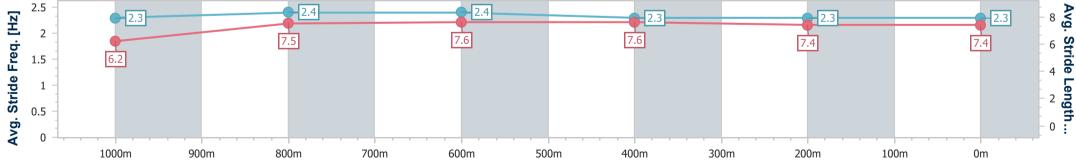
Handicap - 1200m 24 January 2025 - 19:01



Track Rating: Soft 5, Weather: Overcast, Rail Position: +3m 900m-W/Post; True Remainder

Section	Overall	1000m	800m	600m	400m	200m				
Section Times	1:11.41 [3] (0:14.12)	0:57.29 [4] (0:11.00)	0:46.29 [5] (0:11.23)	0:35.06 [5] (0:11.48)	0:23.58 [5] (0:11.65)	0:11.93 [3] (0:11.93)				
Average Speed [km/h]	51.0	65.7	64.8	63.0	62.0	60.3				
Top Speed [km/h]	66.4	66.9	65.5	64.8	63.0	62.5				
Avg. Dist. to Rail [m]	1.8	1.3	2.5	1.3	3.4	7.6				
Avg. Stride Freq. [Hz]	2.3	2.4	2.4	2.3	2.3	2.3				
Avg. Stride Length [m]	6.2	7.5	7.6	7.6	7.4	7.4				





Report Created: Fri 24 January 2025 20:07 GMT+10

[] Ranking at each section and finish

-:--- No data available at this section

NA No data available



Page 4/10

Horse/Jockey Name	Show Me The Stars
Final Rank	4
Fastest Section Time (Section)	0:11.03 (1000m)
Top Speed [km/h] (Section)	66.4 (1000m)
Race State	Finished



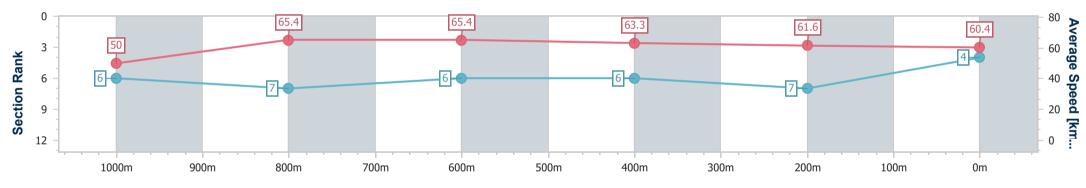
Race 2: HAPPY BIRTHDAY BROOKE LANGBECKER Maiden

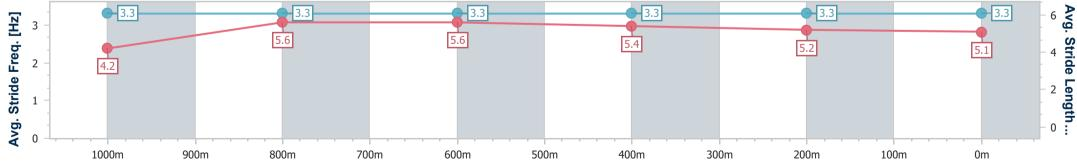
Handicap - 1200m 24 January 2025 - 19:01



Track Rating: Soft 5, Weather: Overcast, Rail Position: +3m 900m-W/Post; True Remainder

Section	Overall	1000m	800m	600m	400m	200m				
Section Times	1:11.68 [4] (0:14.45)	0:57.23 [6] (0:11.03)	0:46.20 [7] (0:11.12)	0:35.08 [6] (0:11.44)	0:23.64 [6] (0:11.72)	0:11.92 [7] (0:11.92)				
Average Speed [km/h]	50.0	65.4	65.4	63.3	61.6	60.4				
Top Speed [km/h]	64.3	66.4	66.4	64.6	63.3	62.8				
Avg. Dist. to Rail [m]	3.3	1.5	2.2	0.8	5.0	10.2				
Avg. Stride Freq. [Hz]	3.3	3.3	3.3	3.3	3.3	3.3				
Avg. Stride Length [m]	4.2	5.6	5.6	5.4	5.2	5.1				





Report Created: Fri 24 January 2025 20:07 GMT+10

[] Ranking at each section and finish

-:--- No data available at this section

NA No data available



Page 5/10



Horse/Jockey Name	Skieda
Final Rank	5
Fastest Section Time (Section)	0:10.86 (1000m)
Top Speed [km/h] (Section)	67.8 (1000m)
Race State	Finished

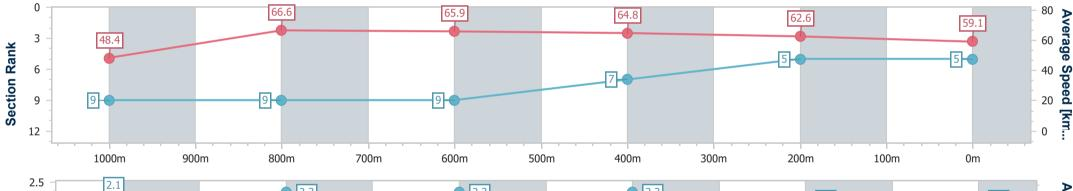
Race 2: HAPPY BIRTHDAY BROOKE LANGBECKER Maiden

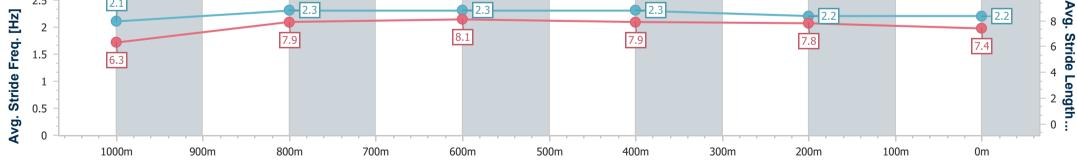
Handicap - 1200m



24 January 2025 - 19:01 Track Rating: Soft 5, Weather: Overcast, Rail Position: +3m 900m-W/Post; True Remainder

Section	Overall	1000m	800m	600m	400m	200m			
Section Times	1:11.82 [5] (0:14.89)	0:56.93 [9] (0:10.86)	0:46.07 [9] (0:11.02)	0:35.05 [9] (0:11.28)	0:23.77 [7] (0:11.57)	0:12.20 [5] (0:12.20)			
Average Speed [km/h]	48.4	66.6	65.9	64.8	62.6	59.1			
Top Speed [km/h]	64.6	67.8	66.9	65.5	63.7	60.9			
Avg. Dist. to Rail [m]	5.9	1.6	2.8	2.6	5.7	9.5			
Avg. Stride Freq. [Hz]	2.1	2.3	2.3	2.3	2.2	2.2			
Avg. Stride Length [m]	6.3	7.9	8.1	7.9	7.8	7.4			





Report Created: Fri 24 January 2025 20:07 GMT+10

Ranking at each section and finish []

No data available at this section $\{a_i^*\}_{i=1,\dots,n-1}$

No data available NA



Page 6/10

Horse/Jockey Name	Out Of Luck
Final Rank	6
Fastest Section Time (Section)	0:10.92 (1000m)
Top Speed [km/h] (Section)	66.7 (1000m)
Race State	Finished

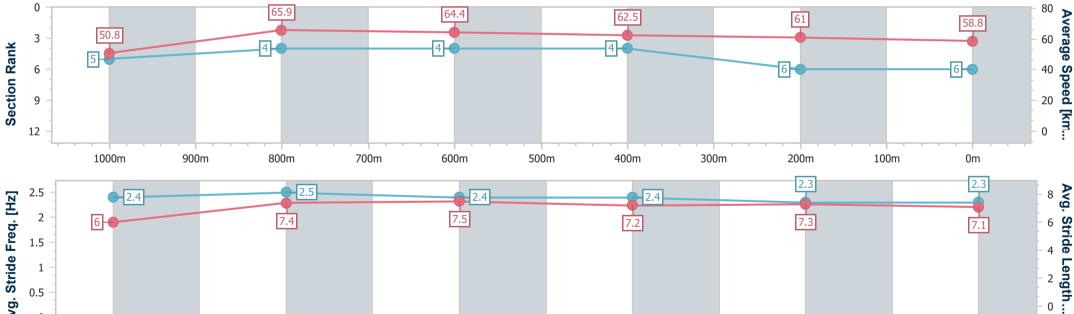
Race 2: HAPPY BIRTHDAY BROOKE LANGBECKER Maiden

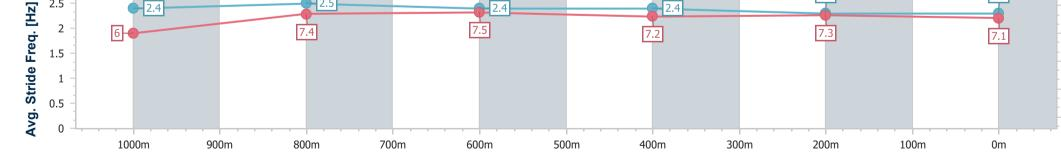




24 January 2025 - 19:01 Track Rating: Soft 5, Weather: Overcast, Rail Position: +3m 900m-W/Post; True Remainder

Section	Overall	1000m	800m	600m	400m	200m
Section Times	1:11.88 [6] (0:14.17)	0:57.71 [5] (0:10.92)	0:46.79 [4] (0:11.21)	0:35.58 [4] (0:11.51)	0:24.07 [4] (0:11.83)	0:12.24 [6] (0:12.24)
Average Speed [km/h]	50.8	65.9	64.4	62.5	61.0	58.8
Top Speed [km/h]	66.5	66.7	65.6	64.7	61.6	60.1
Avg. Dist. to Rail [m]	0.7	1.4	1.0	0.3	1.7	5.6
Avg. Stride Freq. [Hz]	2.4	2.5	2.4	2.4	2.3	2.3
Avg. Stride Length [m]	6.0	7.4	7.5	7.2	7.3	7.1





Report Created: Fri 24 January 2025 20:07 GMT+10

Ranking at each section and finish []

No data available at this section $\{a_i^*\}_{i=1,\dots,n-1}$

No data available NA



Page 7/10

Horse/Jockey Name	Promiscuous Girl
Final Rank	7
Fastest Section Time (Section)	0:10.97 (1000m)
Top Speed [km/h] (Section)	66.5 (1000m)
Race State	Finished

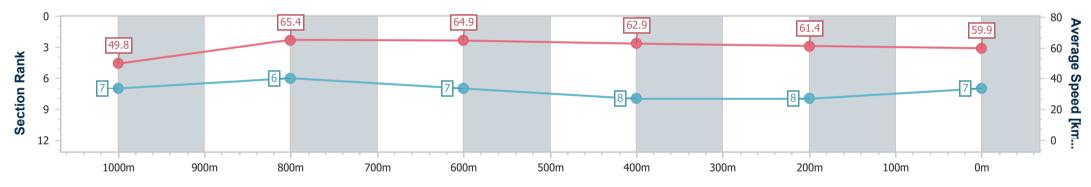
Race 2: HAPPY BIRTHDAY BROOKE LANGBECKER Maiden

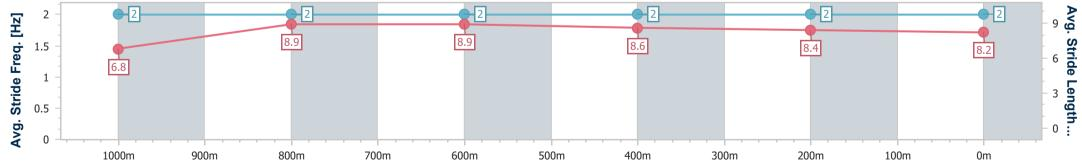
Handicap - 1200m 24 January 2025 - 19:01



Track Rating: Soft 5, Weather: Overcast, Rail Position: +3m 900m-W/Post; True Remainder

Section	Overall	1000m	800m	600m	400m	200m			
Section Times	1:11.92 [7] (0:14.45)	0:57.47 [7] (0:10.97)	0:46.50 [6] (0:11.22)	0:35.28 [7] (0:11.47)	0:23.81 [8] (0:11.76)	0:12.05 [8] (0:12.05)			
Average Speed [km/h]	49.8	65.4	64.9	62.9	61.4	59.9			
Top Speed [km/h]	63.4	66.5	65.8	63.8	63.1	61.8			
Avg. Dist. to Rail [m]	3.9	1.2	2.2	0.8	5.0	10.6			
Avg. Stride Freq. [Hz]	2.0	2.0	2.0	2.0	2.0	2.0			
Avg. Stride Length [m]	6.8	8.9	8.9	8.6	8.4	8.2			





Report Created: Fri 24 January 2025 20:07 GMT+10

[] Ranking at each section and finish

-:--- No data available at this section

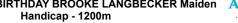
NA No data available



Page 8/10

Horse/Jockey Name	Princess Moneybags
Final Rank	8
Fastest Section Time (Section)	0:10.94 (1000m)
Top Speed [km/h] (Section)	66.6 (1000m)
Race State	Finished

Race 2: HAPPY BIRTHDAY BROOKE LANGBECKER Maiden

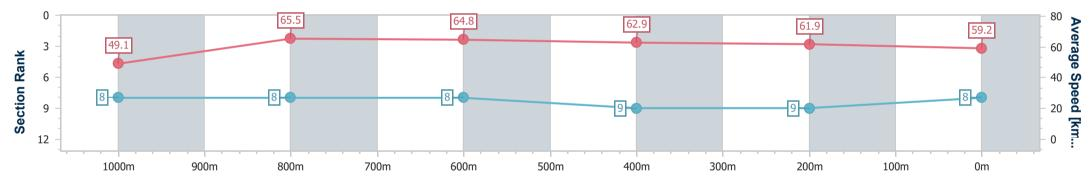


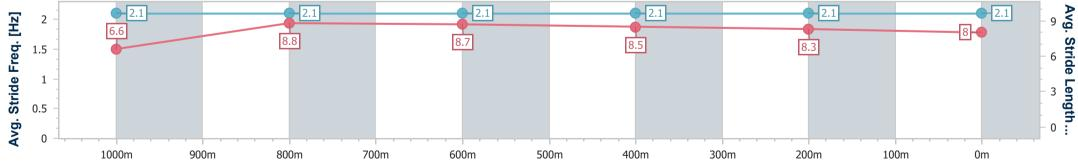


24 January 2025 - 19:01 Track Rating: Soft 5, Weather: Overcast, Rail Position: +3m 900m-W/Post; True Remainder

Section	Overall	1000m	800m	600m	400m	200m				
Section Times	1:12.14 [8] (0:14.66)	0:57.48 [8] (0:10.94)	0:46.54 [8] (0:11.16)	0:35.38 [8] (0:11.58)	0:23.80 [9] (0:11.66)	0:12.14 [9] (0:12.14)				
Average Speed [km/h]	49.1	65.5	64.8	62.9	61.9	59.2				
Top Speed [km/h]	63.2	66.6	66.4	64.2	62.9	61.8				
Avg. Dist. to Rail [m]	3.9	1.4	1.3	2.1	2.5	2.5				
Avg. Stride Freq. [Hz]	2.1	2.1	2.1	2.1	2.1	2.1				
Avg. Stride Length [m]	6.6	8.8	8.7	8.5	8.3	8.0				

RACING





Report Created: Fri 24 January 2025 20:07 GMT+10

Ranking at each section and finish []

No data available at this section $\{a_i^*\}_{i=1,\dots,n-1}$

No data available NA



Page 9/10

Best Coffee
9
0:10.88 (1000m)
66.3 (1000m)
Finished

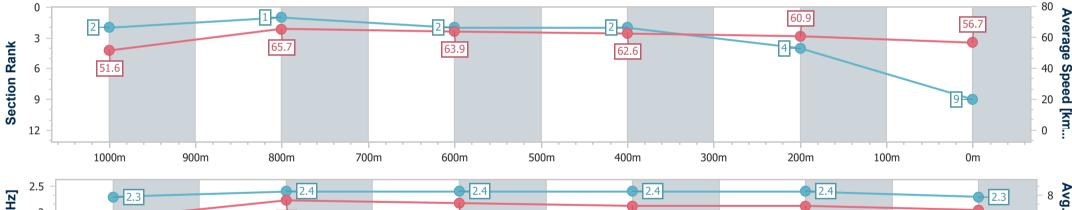
Race 2: HAPPY BIRTHDAY BROOKE LANGBECKER Maiden

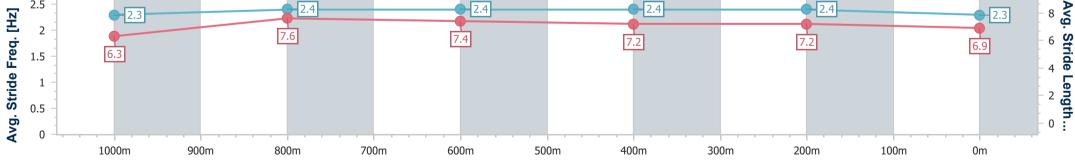
Handicap - 1200m 24 January 2025 - 19:01



Track Rating: Soft 5, Weather: Overcast, Rail Position: +3m 900m-W/Post; True Remainder

Section	Overall	1000m	800m	600m	400m	200m			
Section Times	1:12.17 [9] (0:13.97)	0:58.20 [2] (0:10.88)	0:47.32 [1] (0:11.31)	0:36.01 [2] (0:11.47)	0:24.54 [2] (0:11.87)	0:12.67 [4] (0:12.67)			
Average Speed [km/h]	51.6	65.7	63.9	62.6	60.9	56.7			
Top Speed [km/h]	65.6	66.3	65.8	64.4	61.5	59.2			
Avg. Dist. to Rail [m]	0.8	1.8	1.2	0.4	0.9	3.6			
Avg. Stride Freq. [Hz]	2.3	2.4	2.4	2.4	2.4	2.3			
Avg. Stride Length [m]	6.3	7.6	7.4	7.2	7.2	6.9			





Report Created: Fri 24 January 2025 20:07 GMT+10

[] Ranking at each section and finish

-:--- No data available at this section

NA No data available



Page 10/10