

### Race 1: HAPPY BIRTHDAY COREY BELL Maiden Handicap - 1800m



24 January 2025 - 17:30

Track Rating: Soft 5, Weather: Fine, Rail Position: +3m 900m-W/Post; True Remainder

Section Field		5				Overall 1:50.54 (0:13.87)	1600m 1:36.67 (0:12.14)	1400m 1:24.53 (0:11.80)	1200m 1:12.73 (0:11.53)	1000m 1:01.20 (0:12.33)	800m 0:48.87 (0:12.29)	600m 0:36.58 (0:12.26)	Last 600m 0:36.58	
Rank	TAB	B Horse/Jockey	Barrier	Top Speed [km/h]	Fastest Section									Distance Travelled [m]
1	16	ROTHSPHENE	2	69.5	0:11.80	1:50.54 [1]	1:36.59 [4]	1:24.53 [1]	1:12.61 [2]	1:00.81 [3]	0:48.77 [2]	0:36.47 [3]	0:36.47	
		Emily Lang		800m	1200m	(0:13.95)	(0:12.06)	(0:11.92)	(0:11.80)	(0:12.04)	(0:12.30)	(0:12.18)		
2	15	NAVILLUS HELLFIRE	13	63.7	0:11.56	1:50.54 [2]	1:35.46 [13]	1:23.17 [12]	1:10.99 [12]	0:59.43 [11]	0:47.72 [10]	0:35.70 [10]	0:35.70	-45
		Luke Tarrant		1200m	1200m	(0:15.08)	(0:12.29)	(0:12.18)	(0:11.56)	(0:11.71)	(0:12.02)	(0:12.13)		
3	3	KALKANLI	5	62.8	0:11.84	1:50.61 [3]	1:36.70 [3]	1:24.56 [2]	1:12.60 [4]	1:00.76 [4]	0:48.64 [4]	0:36.38 [4]	0:36.38	-38
		Justin Huxtable		Overall	1200m	(0:13.91)	(0:12.14)	(0:11.96)	(0:11.84)	(0:12.12)	(0:12.26)	(0:12.28)		
4	4	VIKING BLOOD	3	62.8	0:11.80	1:50.78 [4]	1:36.22 [8]	1:24.10 [8]	1:11.96 [8]	1:00.13 [8]	0:48.25 [7]	0:36.01 [7]	0:36.01	-48
		Boris Thornton		600m	400m	(0:14.56)	(0:12.12)	(0:12.14)	(0:11.83)	(0:11.88)	(0:12.24)	(0:11.90)		
5	11	DESERT ANGEL	11	62.3	0:11.70	1:51.12 [5]	1:36.38 [10]	1:23.99 [10]	1:11.80 [10]	1:00.10 [10]	0:48.27 [11]	0:36.20 [11]	0:36.20	-41
		Andrew Mallyon		1200m	1200m	(0:14.74)	(0:12.39)	(0:12.19)	(0:11.70)	(0:11.83)	(0:12.07)	(0:11.92)		
6	7	PAPERINO	12	64.0	0:11.65	1:51.13 [6]	1:36.14 [12]	1:23.66 [13]	1:11.52 [13]	0:59.87 [13]	0:47.95 [13]	0:36.02 [12]	0:36.02	-33
		Brandon Lerena		600m	1200m	(0:14.99)	(0:12.48)	(0:12.14)	(0:11.65)	(0:11.92)	(0:11.93)	(0:11.82)		
7	5	IONACELTIC	9	62.4	0:11.78	1:51.19 [7]	1:36.61 [9]	1:24.29 [9]	1:12.11 [9]	1:00.33 [9]	0:48.45 [9]	0:36.38 [9]	0:36.38	-38
		James Orman		1600m	1200m	(0:14.58)	(0:12.32)	(0:12.18)	(0:11.78)	(0:11.88)	(0:12.07)	(0:11.88)		
8	8	DEEP DRIVE	8	63.9	0:11.71	1:51.29 [8]	1:37.42 [1]	1:25.11 [3]	1:13.34 [3]	1:01.63 [2]	0:49.48 [3]	0:37.23 [2]	0:37.23	-41
		Angela Jones		Overall	1200m	(0:13.87)	(0:12.31)	(0:11.77)	(0:11.71)	(0:12.15)	(0:12.25)	(0:12.16)		
9	10	BOLERO	6	62.9	0:11.81	1:51.76 [9]	1:37.51 [7]	1:25.13 [7]	1:13.01 [7]	1:01.20 [7]	0:49.18 [8]	0:36.96 [8]	0:36.96	-39
		Girish Goomany		Overall	1200m	(0:14.25)	(0:12.38)	(0:12.12)	(0:11.81)	(0:12.02)	(0:12.22)	(0:12.16)		
10	1	SILVIO DANTE	4	63.0	0:11.82	1:51.83 [10]	1:37.94 [2]	1:25.48 [6]	1:13.39 [6]	1:01.57 [5]	0:49.41 [6]	0:37.17 [6]	0:37.17	-37
		Michael Rodd		600m	1200m	(0:13.89)	(0:12.46)	(0:12.09)	(0:11.82)	(0:12.16)	(0:12.24)	(0:11.87)		

Scratched: Stpeterscathedral (#18), Alecia (#12), Hurricane Rosie (#13), Classic Shiraz (#14), Benfica Lass (#17)

Report Created: Fri 24 January 2025 18:09 GMT+1 (Note: Timing is based on position data)

[] Ranking at each section and finish .:-..- No data available at this section

NA No data available

SCN Saddle cloth number
DNF Did not finish
DNT Did not track

data processed by TRIPLESDATA

Page 1/17



### Race 1: HAPPY BIRTHDAY COREY BELL Maiden Handicap - 1800m



24 January 2025 - 17:30

Track Rating: Soft 5, Weather: Fine, Rail Position: +3m 900m-W/Post; True Remainder

Section Field		5				Overall 1:50.54 (0:13.87)	1600m 1:36.67 (0:12.14)	1400m 1:24.53 (0:11.80)	1200m 1:12.73 (0:11.53)	1000m 1:01.20 (0:12.33)	800m 0:48.87 (0:12.29)	600m 0:36.58 (0:12.26)	Last 600m 0:36.58	
Rank	TAB	B Horse/Jockey	Barrier	Top Speed [km/h]	Fastest Section									Distance Travelled [m]
11	6	STILL UNWANTED	7	64.5	0:11.53	1:53.27 [11]	1:39.07 [6]	1:27.02 [4]	1:15.46 [1]	1:03.93 [1]	0:51.60 [1]	0:39.31 [1]	0:39.31	-41
		Sean Cormack		1200m	1200m	(0:14.20)	(0:12.05)	(0:11.56)	(0:11.53)	(0:12.33)	(0:12.29)	(0:12.28)		
12	2	GENTLEMAN JUNIOR	1	62.3	0:11.87	1:53.90 [12]	1:39.76 [5]	1:27.57 [5]	1:15.51 [5]	1:03.64 [6]	0:51.56 [5]	0:39.30 [5]	0:39.30	-48
		Jake Bayliss		Overall	1200m	(0:14.14)	(0:12.19)	(0:12.06)	(0:11.87)	(0:12.08)	(0:12.26)	(0:12.20)		
13	9	WOD	10	62.7	0:11.71	1:56.92 [13]	1:42.06 [11]	1:29.68 [11]	1:17.50 [11]	1:05.79 [12]	0:53.97 [12]	0:41.68 [13]	0:41.68	-58
		Jason Taylor		1200m	1200m	(0:14.86)	(0:12.38)	(0:12.18)	(0:11.71)	(0:11.82)	(0:12.29)	(0:12.37)		

Scratched: Stpeterscathedral (#18), Alecia (#12), Hurricane Rosie (#13), Classic Shiraz (#14), Benfica Lass (#17)



No data available



### Race 1: HAPPY BIRTHDAY COREY BELL Maiden Handicap - 1800m



24 January 2025 - 17:30

Track Rating: Soft 5, Weather: Fine, Rail Position: +3m 900m-W/Post; True Remainder

Sectio Field 1		5				400m 0:24.32 (0:12.04)	200m 0:12.28 (0:12.28)		Last 600m 0:36.58	
Rank	TAB	B Horse/Jockey	Barrier	Top Speed [km/h]	Fastest Section			Margin		Distance Travelled [m]
1	16	ROTHSPHENE	2	69.5	0:11.80	0:24.29 [3]	0:12.28 [1]	1:50.54	0:36.47	
		Emily Lang		800m	1200m	(0:12.01)	(0:12.28)			
2	15	NAVILLUS HELLFIRE	13	63.7	0:11.56	0:23.57 [12]	0:11.82 [7]	0.1L	0:35.70	-45
		Luke Tarrant		1200m	1200m	(0:11.75)	(0:11.82)			
3	3	KALKANLI	5	62.8	0:11.84	0:24.10 [4]	0:12.13 [3]	0.4L	0:36.38	-38
		Justin Huxtable		Overall	1200m	(0:11.97)	(0:12.13)			
4	4	VIKING BLOOD	3	62.8	0:11.80	0:24.11 [6]	0:12.31 [2]	1.4L	0:36.01	-48
		Boris Thornton		600m	400m	(0:11.80)	(0:12.31)			
5	11	DESERT ANGEL	11	62.3	0:11.70	0:24.28 [9]	0:12.31 [9]	3.2L	0:36.20	-41
		Andrew Mallyon		1200m	1200m	(0:11.97)	(0:12.31)			
6	7	PAPERINO	12	64.0	0:11.65	0:24.20 [10]	0:12.41 [8]	3.3L	0:36.02	-33
		Brandon Lerena		600m	1200m	(0:11.79)	(0:12.41)			
7	5	IONACELTIC	9	62.4	0:11.78	0:24.50 [7]	0:12.57 [6]	3.5L	0:36.38	-38
		James Orman		1600m	1200m	(0:11.93)	(0:12.57)			
8	8	DEEP DRIVE	8	63.9	0:11.71	0:25.07 [1]	0:12.76 [4]	4L	0:37.23	-41
		Angela Jones		Overall	1200m	(0:12.31)	(0:12.76)			
9	10	BOLERO	6	62.9	0:11.81	0:24.80 [11]	0:12.49 [11]	6.8L	0:36.96	-39
		Girish Goomany		Overall	1200m	(0:12.31)	(0:12.49)			
10	1	SILVIO DANTE	4	63.0	0:11.82	0:25.30 [5]	0:13.25 [5]	7.1L	0:37.17	-37
		Michael Rodd		600m	1200m	(0:12.05)	(0:13.25)			

Scratched: Stpeterscathedral (#18), Alecia (#12), Hurricane Rosie (#13), Classic Shiraz (#14), Benfica Lass (#17)

Report Created: Fri 24 January 2025 18:09 GMT+1 (Note: Timing is based on position data)

[] Ranking at each section and finish .:-..- No data available at this section

NA No data available





### Race 1: HAPPY BIRTHDAY COREY BELL Maiden Handicap - 1800m



24 January 2025 - 17:30

Track Rating: Soft 5, Weather: Fine, Rail Position: +3m 900m-W/Post; True Remainder

Section Field		5				400m 0:24.32 (0:12.04)	200m 0:12.28 (0:12.28)		Last 600m 0:36.58	
Rank	TAB	Horse/Jockey	Barrier	Top Speed [km/h]	Fastest Section			Margin		Distance Travelled [m]
11	6	STILL UNWANTED	7	64.5	0:11.53	0:27.03 [2]	0:14.08 [10]	15.4L	0:39.31	-41
		Sean Cormack		1200m	1200m	(0:12.95)	(0:14.08)			
12	2	GENTLEMAN JUNIOR	1	62.3	0:11.87	0:27.10 [8]	0:14.26 [12]	18.9L	0:39.30	-48
		Jake Bayliss		Overall	1200m	(0:12.84)	(0:14.26)			
13	9	WOD	10	62.7	0:11.71	0:29.31 [13]	0:15.56 [13]	36.7L	0:41.68	-58
		Jason Taylor		1200m	1200m	(0:13.75)	(0:15.56)			

Scratched: Stpeterscathedral (#18), Alecia (#12), Hurricane Rosie (#13), Classic Shiraz (#14), Benfica Lass (#17)







# Horse/Jockey Name Final Rank 1 Fastest Section Time (Section) Top Speed [km/h] (Section) Race State Rothsphene 0:11.80 (1200m) Finished



### Aguis Park Gold Coast QLD Professional

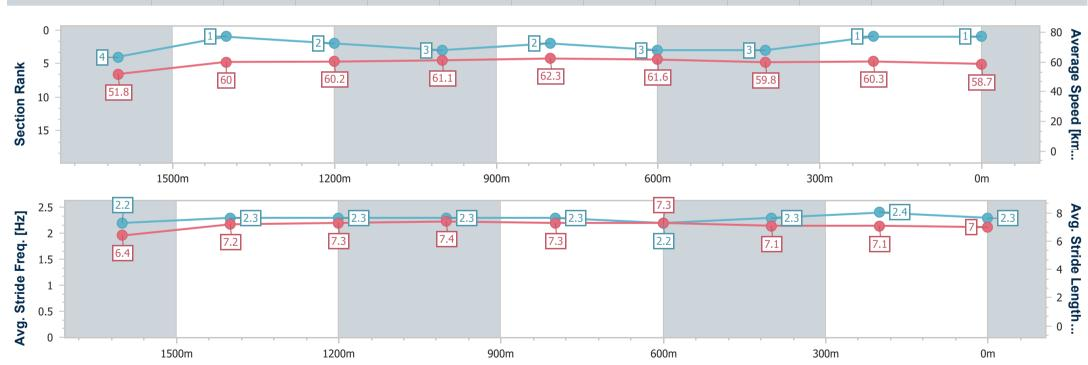
Race 1: HAPPY BIRTHDAY COREY BELL Maiden Handicap - 1800m



24 January 2025 - 17:30

Track Rating: Soft 5, Weather: Fine, Rail Position: +3m 900m-W/Post: True Remainder

Section	Overall	1600m	1400m	1200m	1000m	800m	600m	400m	200m		
Section Times	1:50.54 [1] (0:13.95)	1:36.59 [4] (0:12.06)	1:24.53 [1] (0:11.92)	1:12.61 [2] (0:11.80)	1:00.81 [3] (0:12.04)	0:48.77 [2] (0:12.30)	0:36.47 [3] (0:12.18)	0:24.29 [3] (0:12.01)	0:12.28 [1] (0:12.28)		
Average Speed [km/h]	51.8	60.0	60.2	61.1	62.3	61.6	59.8	60.3	58.7		
Top Speed [km/h]	62.4	61.2	62.0	62.2	64.8	69.5	61.1	62.1	59.8		
Avg. Dist. to Rail [m]	3.1	1.2	0.2	0.3	1.9	0.7	2.0	4.8	3.8		
Avg. Stride Freq. [Hz]	2.2	2.3	2.3	2.3	2.3	2.2	2.3	2.4	2.3		
Avg. Stride Length [m]	6.4	7.2	7.3	7.4	7.3	7.3	7.1	7.1	7.0		



Report Created: Fri 24 January 2025 18:09 GMT+10

[] Ranking at each section and finish

-:--- No data available at this section

NA No data available



Page 5/17



# Horse/Jockey Name Final Rank Fastest Section Time (Section) Top Speed [km/h] (Section) Race State Navillus Hellfire 0:11.56 (1200m) 63.7 (1200m) Finished



### Aguis Park Gold Coast QLD Professional

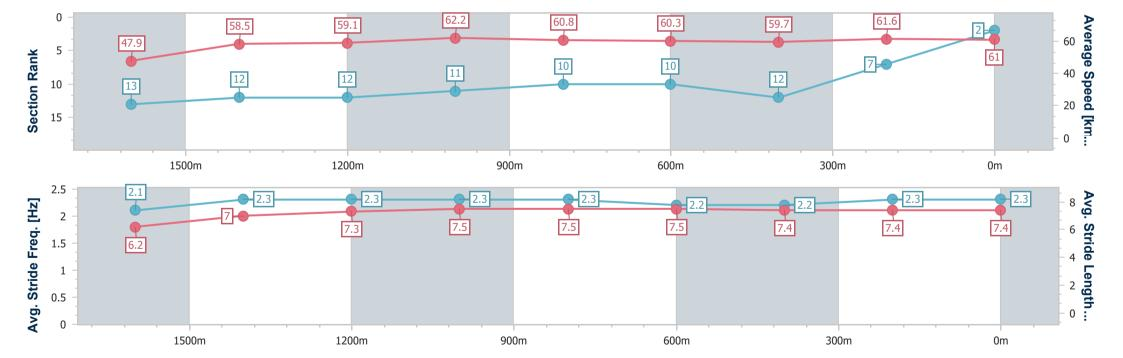
Race 1: HAPPY BIRTHDAY COREY BELL Maiden Handicap - 1800m



24 January 2025 - 17:30

Track Rating: Soft 5, Weather: Fine, Rail Position: +3m 900m-W/Post; True Remainder

Section	Overall	1600m	1400m	1200m	1000m	800m	600m	400m	200m		
Section Times	1:50.54 [2] (0:15.08)	1:35.46 [13] (0:12.29)	1:23.17 [12] (0:12.18)	1:10.99 [12] (0:11.56)	0:59.43 [11] (0:11.71)	0:47.72 [10] (0:12.02)	0:35.70 [10] (0:12.13)	0:23.57 [12] (0:11.75)	0:11.82 [7] (0:11.82)		
Average Speed [km/h]	47.9	58.5	59.1	62.2	60.8	60.3	59.7	61.6	61.0		
Top Speed [km/h]	60.8	59.8	62.4	63.7	62.9	61.9	60.4	62.9	62.1		
Avg. Dist. to Rail [m]	8.9	0.7	0.9	0.5	2.1	1.2	1.7	4.7	6.5		
Avg. Stride Freq. [Hz]	2.1	2.3	2.3	2.3	2.3	2.2	2.2	2.3	2.3		
Avg. Stride Length [m]	6.2	7.0	7.3	7.5	7.5	7.5	7.4	7.4	7.4		



Report Created: Fri 24 January 2025 18:09 GMT+10

[] Ranking at each section and finish

-:--- No data available at this section

NA No data available



Page 6/17



Horse/Jockey Name	Kalkanli
Final Rank	3
Fastest Section Time (Section)	0:11.84 (1200m)
Top Speed [km/h] (Section)	62.8 (Overall)
Race State	Finished



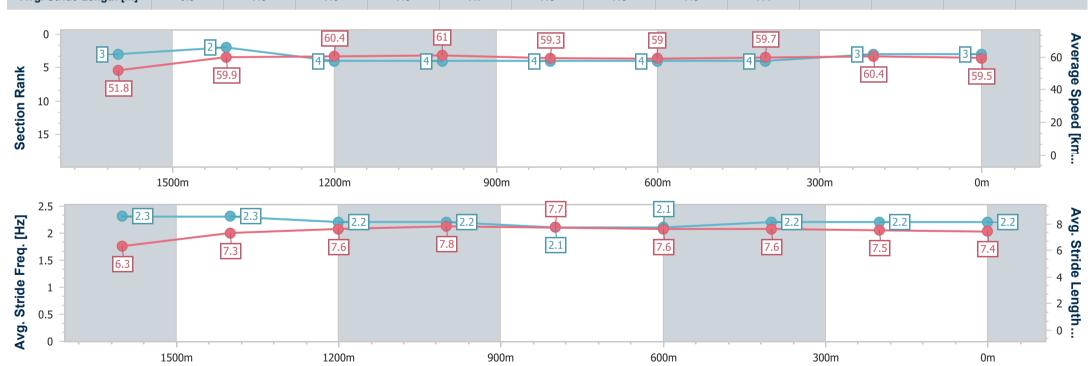
Race 1: HAPPY BIRTHDAY COREY BELL Maiden Handicap - 1800m



24 January 2025 - 17:30

Track Rating: Soft 5, Weather: Fine, Rail Position: +3m 900m-W/Post; True Remainder

Section	Overall	1600m	1400m	1200m	1000m	800m	600m	400m	200m		
Section Times	1:50.61 [3] (0:13.91)	1:36.70 [3] (0:12.14)	1:24.56 [2] (0:11.96)	1:12.60 [4] (0:11.84)	1:00.76 [4] (0:12.12)	0:48.64 [4] (0:12.26)	0:36.38 [4] (0:12.28)	0:24.10 [4] (0:11.97)	0:12.13 [3] (0:12.13)		
Average Speed [km/h]	51.8	59.9	60.4	61.0	59.3	59.0	59.7	60.4	59.5		
Top Speed [km/h]	62.8	62.2	62.2	61.9	60.9	59.9	60.2	62.1	61.2		
Avg. Dist. to Rail [m]	5.2	2.5	1.7	1.5	1.0	1.7	3.0	5.2	6.0		
Avg. Stride Freq. [Hz]	2.3	2.3	2.2	2.2	2.1	2.1	2.2	2.2	2.2		
Avg. Stride Length [m]	6.3	7.3	7.6	7.8	7.7	7.6	7.6	7.5	7.4		



Report Created: Fri 24 January 2025 18:09 GMT+10

[] Ranking at each section and finish

-:--- No data available at this section

NA No data available



Page 7/17



Horse/Jockey Name	Viking Blood
Final Rank	4
Fastest Section Time (Section)	0:11.80 (400m)
Top Speed [km/h] (Section)	62.8 (600m)
Race State	Finished



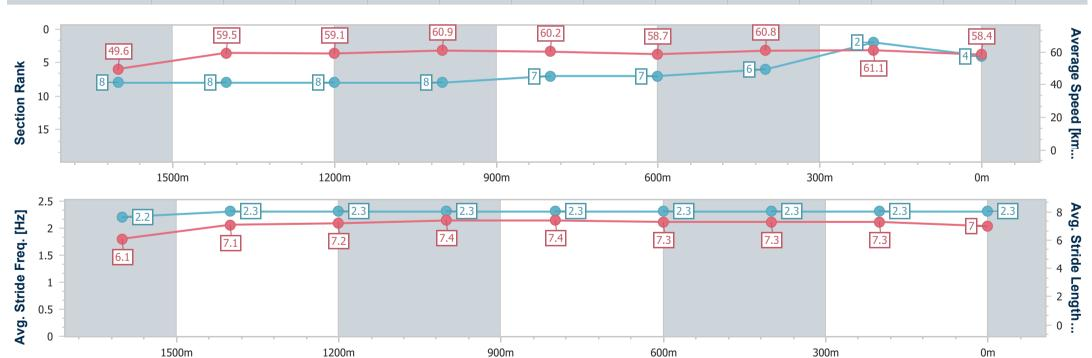
Race 1: HAPPY BIRTHDAY COREY BELL Maiden Handicap - 1800m



24 January 2025 - 17:30

Track Rating: Soft 5, Weather: Fine, Rail Position: +3m 900m-W/Post; True Remainder

Section	Overall	1600m	1400m	1200m	1000m	800m	600m	400m	200m		
Section Times	1:50.78 [4] (0:14.56)	1:36.22 [8] (0:12.12)	1:24.10 [8] (0:12.14)	1:11.96 [8] (0:11.83)	1:00.13 [8] (0:11.88)	0:48.25 [7] (0:12.24)	0:36.01 [7] (0:11.90)	0:24.11 [6] (0:11.80)	0:12.31 [2] (0:12.31)		
Average Speed [km/h]	49.6	59.5	59.1	60.9	60.2	58.7	60.8	61.1	58.4		
Top Speed [km/h]	61.8	61.5	61.0	62.2	61.6	59.5	62.8	61.7	61.0		
Avg. Dist. to Rail [m]	3.6	0.8	0.4	0.4	2.1	0.5	1.0	2.1	3.0		
Avg. Stride Freq. [Hz]	2.2	2.3	2.3	2.3	2.3	2.3	2.3	2.3	2.3		
Avg. Stride Length [m]	6.1	7.1	7.2	7.4	7.4	7.3	7.3	7.3	7.0		



Report Created: Fri 24 January 2025 18:09 GMT+10

[] Ranking at each section and finish

-:--- No data available at this section

NA No data available



Page 8/17



# Horse/Jockey Name Final Rank Fastest Section Time (Section) Top Speed [km/h] (Section) Race State Desert Angel 5 0:11.70 (1200m) 62.3 (1200m) Finished



### **Aguis Park Gold Coast QLD Professional**

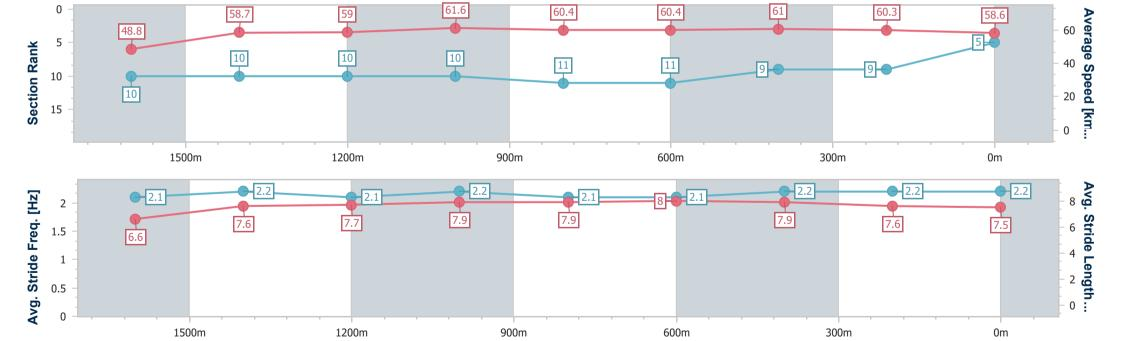
Race 1: HAPPY BIRTHDAY COREY BELL Maiden Handicap - 1800m



24 January 2025 - 17:30

Track Rating: Soft 5, Weather: Fine, Rail Position: +3m 900m-W/Post: True Remainder

Section	Overall	1600m	1400m	1200m	1000m	800m	600m	400m	200m		
Section Times	1:51.12 [5] (0:14.74)	1:36.38 [10] (0:12.39)	1:23.99 [10] (0:12.19)	1:11.80 [10] (0:11.70)	1:00.10 [10] (0:11.83)	0:48.27 [11] (0:12.07)	0:36.20 [11] (0:11.92)	0:24.28 [9] (0:11.97)	0:12.31 [9] (0:12.31)		
Average Speed [km/h]	48.8	58.7	59.0	61.6	60.4	60.4	61.0	60.3	58.6		
Top Speed [km/h]	59.8	60.5	61.7	62.3	61.7	60.8	62.1	61.2	59.2		
Avg. Dist. to Rail [m]	9.5	1.8	1.0	1.3	1.4	2.0	1.8	3.3	3.0		
Avg. Stride Freq. [Hz]	2.1	2.2	2.1	2.2	2.1	2.1	2.2	2.2	2.2		
Avg. Stride Length [m]	6.6	7.6	7.7	7.9	7.9	8.0	7.9	7.6	7.5		



Report Created: Fri 24 January 2025 18:09 GMT+10

[] Ranking at each section and finish

-:--- No data available at this section

NA No data available



Page 9/17



Horse/Jockey Name	Paperino
Final Rank	6
Fastest Section Time (Section)	0:11.65 (1200m)
Top Speed [km/h] (Section)	64.0 (600m)
Race State	Finished



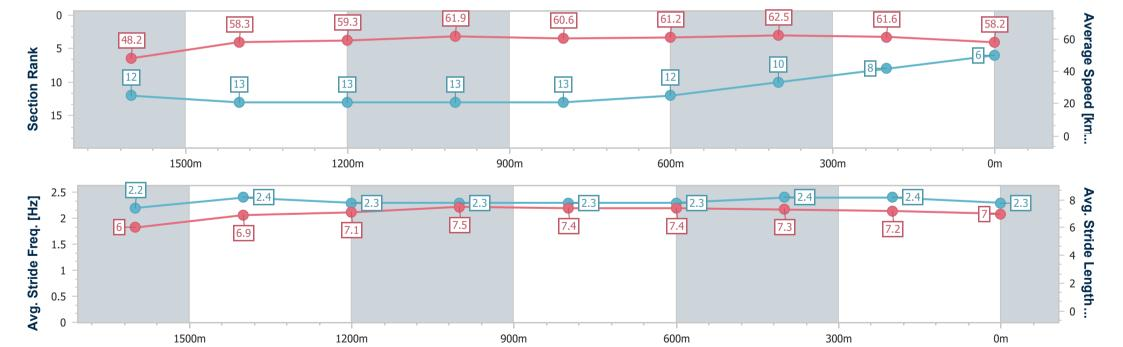
Race 1: HAPPY BIRTHDAY COREY BELL Maiden Handicap - 1800m



24 January 2025 - 17:30

Track Rating: Soft 5, Weather: Fine, Rail Position: +3m 900m-W/Post; True Remainder

Section	Overall	1600m	1400m	1200m	1000m	800m	600m	400m	200m		
Section Times	1:51.13 [6] (0:14.99)	1:36.14 [12] (0:12.48)	1:23.66 [13] (0:12.14)	1:11.52 [13] (0:11.65)	0:59.87 [13] (0:11.92)	0:47.95 [13] (0:11.93)	0:36.02 [12] (0:11.82)	0:24.20 [10] (0:11.79)	0:12.41 [8] (0:12.41)		
Average Speed [km/h]	48.2	58.3	59.3	61.9	60.6	61.2	62.5	61.6	58.2		
Top Speed [km/h]	59.8	60.2	61.7	62.8	62.4	62.9	64.0	63.0	60.4		
Avg. Dist. to Rail [m]	9.5	1.7	2.1	2.5	1.4	3.8	4.3	7.4	8.9		
Avg. Stride Freq. [Hz]	2.2	2.4	2.3	2.3	2.3	2.3	2.4	2.4	2.3		
Avg. Stride Length [m]	6.0	6.9	7.1	7.5	7.4	7.4	7.3	7.2	7.0		



Report Created: Fri 24 January 2025 18:09 GMT+10

[] Ranking at each section and finish

-:--- No data available at this section

NA No data available



Page 10/17



# Horse/Jockey Name Ionaceltic Final Rank 7 Fastest Section Time (Section) 0:11.78 (1200m) Top Speed [km/h] (Section) 62.4 (1600m) Race State Finished



### Aguis Park Gold Coast QLD Professional

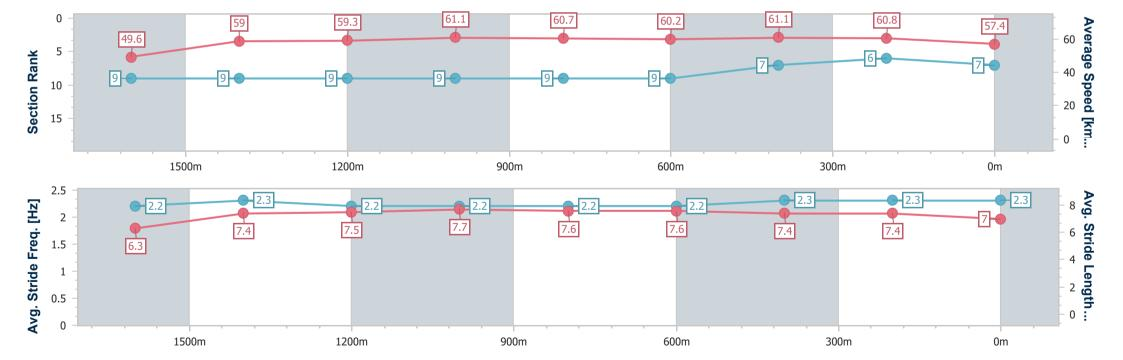
Race 1: HAPPY BIRTHDAY COREY BELL Maiden Handicap - 1800m



24 January 2025 - 17:30

Track Rating: Soft 5, Weather: Fine, Rail Position: +3m 900m-W/Post; True Remainder

Section	Overall	1600m	1400m	1200m	1000m	800m	600m	400m	200m		
Section Times	1:51.19 [7] (0:14.58)	1:36.61 [9] (0:12.32)	1:24.29 [9] (0:12.18)	1:12.11 [9] (0:11.78)	1:00.33 [9] (0:11.88)	0:48.45 [9] (0:12.07)	0:36.38 [9] (0:11.88)	0:24.50 [7] (0:11.93)	0:12.57 [6] (0:12.57)		
Average Speed [km/h]	49.6	59.0	59.3	61.1	60.7	60.2	61.1	60.8	57.4		
Top Speed [km/h]	62.3	62.4	61.9	62.1	61.4	61.5	61.8	61.4	59.5		
Avg. Dist. to Rail [m]	7.9	2.3	1.4	1.4	1.2	2.4	2.1	4.8	5.7		
Avg. Stride Freq. [Hz]	2.2	2.3	2.2	2.2	2.2	2.2	2.3	2.3	2.3		
Avg. Stride Length [m]	6.3	7.4	7.5	7.7	7.6	7.6	7.4	7.4	7.0		



Report Created: Fri 24 January 2025 18:09 GMT+10

[] Ranking at each section and finish

-:--- No data available at this section

NA No data available



Page 11/17



# Horse/Jockey Name Final Rank Fastest Section Time (Section) Top Speed [km/h] (Section) Race State Deep Drive 8 0:11.71 (1200m) 63.9 (Overall) Finished



### Aguis Park Gold Coast QLD Professional

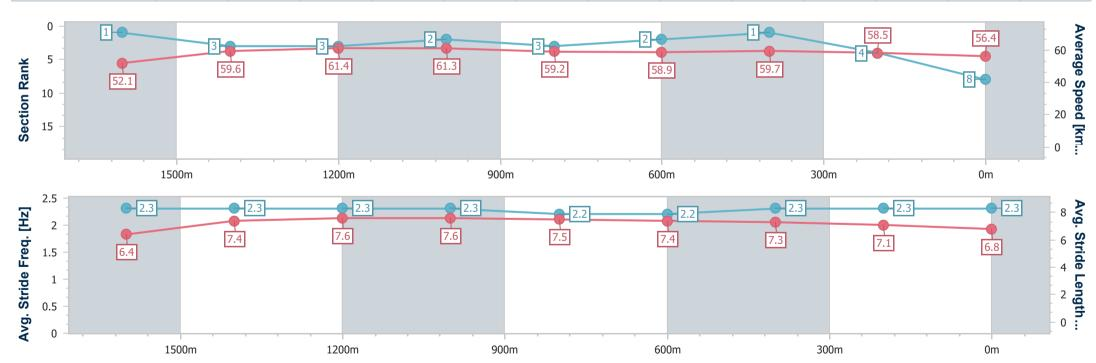
Race 1: HAPPY BIRTHDAY COREY BELL Maiden Handicap - 1800m



24 January 2025 - 17:30

Track Rating: Soft 5, Weather: Fine, Rail Position: +3m 900m-W/Post; True Remainder

Section	Overall	1600m	1400m	1200m	1000m	800m	600m	400m	200m		
Section Times	1:51.29 [8] (0:13.87)	1:37.42 [1] (0:12.31)	1:25.11 [3] (0:11.77)	1:13.34 [3] (0:11.71)	1:01.63 [2] (0:12.15)	0:49.48 [3] (0:12.25)	0:37.23 [2] (0:12.16)	0:25.07 [1] (0:12.31)	0:12.76 [4] (0:12.76)		
Average Speed [km/h]	52.1	59.6	61.4	61.3	59.2	58.9	59.7	58.5	56.4		
Top Speed [km/h]	63.9	61.8	63.4	63.0	60.6	60.4	60.4	59.3	59.1		
Avg. Dist. to Rail [m]	7.3	3.6	2.2	1.5	1.2	1.3	0.9	1.5	1.2		
Avg. Stride Freq. [Hz]	2.3	2.3	2.3	2.3	2.2	2.2	2.3	2.3	2.3		
Avg. Stride Length [m]	6.4	7.4	7.6	7.6	7.5	7.4	7.3	7.1	6.8		



Report Created: Fri 24 January 2025 18:09 GMT+10

[] Ranking at each section and finish

-:--- No data available at this section

NA No data available



Page 12/17



# Horse/Jockey Name Final Rank Fastest Section Time (Section) Top Speed [km/h] (Section) Race State Bolero 0:11.81 (1200m) 62.9 (Overall) Finished



### **Aguis Park Gold Coast QLD Professional**

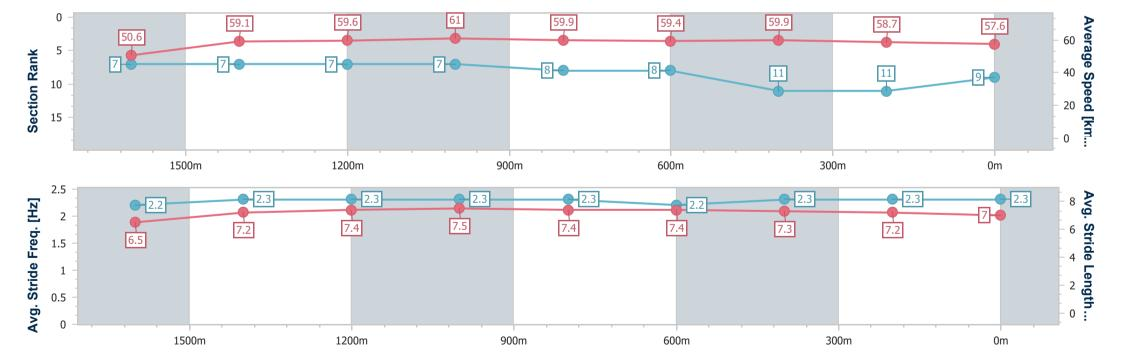
Race 1: HAPPY BIRTHDAY COREY BELL Maiden Handicap - 1800m



24 January 2025 - 17:30

Track Rating: Soft 5, Weather: Fine, Rail Position: +3m 900m-W/Post; True Remainder

Section	Overall	1600m	1400m	1200m	1000m	800m	600m	400m	200m		
Section Times	1:51.76 [9] (0:14.25)	1:37.51 [7] (0:12.38)	1:25.13 [7] (0:12.12)	1:13.01 [7] (0:11.81)	1:01.20 [7] (0:12.02)	0:49.18 [8] (0:12.22)	0:36.96 [8] (0:12.16)	0:24.80 [11] (0:12.31)	0:12.49 [11] (0:12.49)		
Average Speed [km/h]	50.6	59.1	59.6	61.0	59.9	59.4	59.9	58.7	57.6		
Top Speed [km/h]	62.9	62.6	61.7	61.8	61.2	60.9	61.1	60.5	58.1		
Avg. Dist. to Rail [m]	5.3	2.3	1.7	1.6	1.3	2.1	2.1	3.2	3.8		
Avg. Stride Freq. [Hz]	2.2	2.3	2.3	2.3	2.3	2.2	2.3	2.3	2.3		
Avg. Stride Length [m]	6.5	7.2	7.4	7.5	7.4	7.4	7.3	7.2	7.0		



Report Created: Fri 24 January 2025 18:09 GMT+10

[] Ranking at each section and finish

-:--- No data available at this section

NA No data available



Page 13/17



Horse/Jockey Name

Final Rank

fastest Section Time (Section)

Top Speed [km/h] (Section)

Race State

Silvio Dante

10

0:11.82 (1200m)

63.0 (600m)

Finished



### Aguis Park Gold Coast QLD Professional

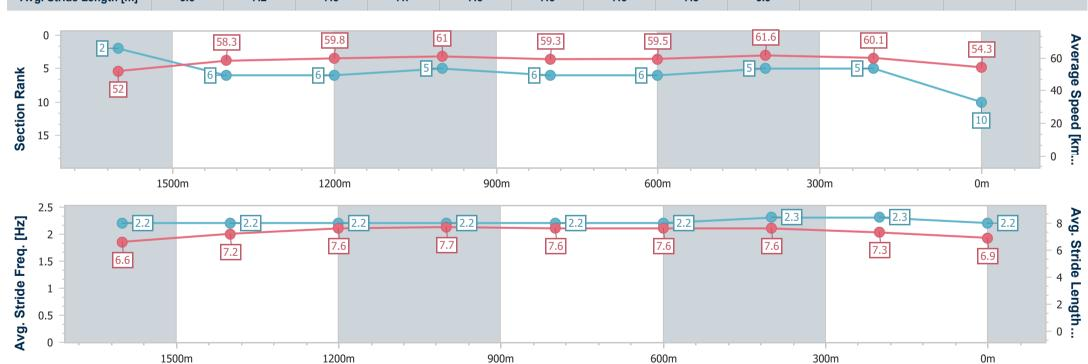
Race 1: HAPPY BIRTHDAY COREY BELL Maiden Handicap - 1800m



24 January 2025 - 17:30

Track Rating: Soft 5, Weather: Fine, Rail Position: +3m 900m-W/Post; True Remainder

Section	Overall	1600m	1400m	1200m	1000m	800m	600m	400m	200m		
Section Times	1:51.83 [10] (0:13.89)	1:37.94 [2] (0:12.46)	1:25.48 [6] (0:12.09)	1:13.39 [6] (0:11.82)	1:01.57 [5] (0:12.16)	0:49.41 [6] (0:12.24)	0:37.17 [6] (0:11.87)	0:25.30 [5] (0:12.05)	0:13.25 [5] (0:13.25)		
Average Speed [km/h]	52.0	58.3	59.8	61.0	59.3	59.5	61.6	60.1	54.3		
Top Speed [km/h]	62.3	61.4	61.9	62.2	60.5	60.7	63.0	61.0	58.2		
Avg. Dist. to Rail [m]	4.3	2.0	2.2	2.1	1.4	3.2	2.6	4.9	5.6		
Avg. Stride Freq. [Hz]	2.2	2.2	2.2	2.2	2.2	2.2	2.3	2.3	2.2		
Avg. Stride Length [m]	6.6	7.2	7.6	7.7	7.6	7.6	7.6	7.3	6.9		



Report Created: Fri 24 January 2025 18:09 GMT+10

[] Ranking at each section and finish

-:--- No data available at this section

NA No data available



Page 14/17



# Horse/Jockey Name Final Rank 11 Fastest Section Time (Section) Top Speed [km/h] (Section) Race State Still Unwanted 0:11.53 (1200m) 64.5 (1200m) Finished



### Aguis Park Gold Coast QLD Professional

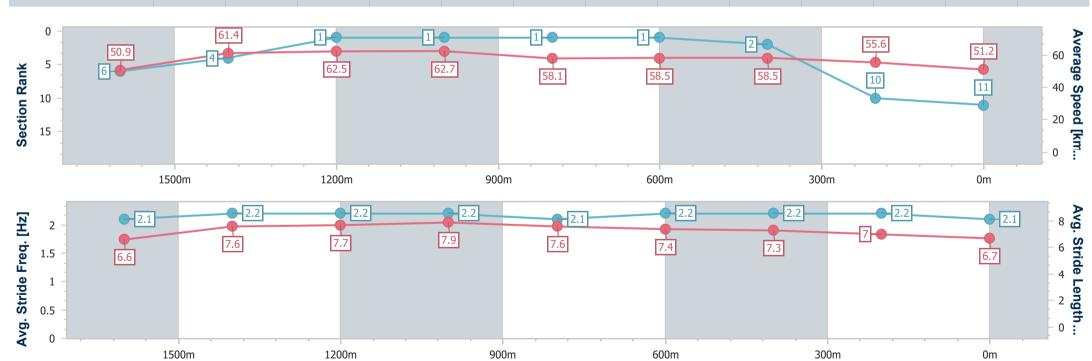
Race 1: HAPPY BIRTHDAY COREY BELL Maiden Handicap - 1800m



24 January 2025 - 17:30

Track Rating: Soft 5, Weather: Fine, Rail Position: +3m 900m-W/Post; True Remainder

Section	Overall	1600m	1400m	1200m	1000m	800m	600m	400m	200m		
Section Times	1:53.27 [11] (0:14.20)	1:39.07 [6] (0:12.05)	1:27.02 [4] (0:11.56)	1:15.46 [1] (0:11.53)	1:03.93 [1] (0:12.33)	0:51.60 [1] (0:12.29)	0:39.31 [1] (0:12.28)	0:27.03 [2] (0:12.95)	0:14.08 [10] (0:14.08)		
Average Speed [km/h]	50.9	61.4	62.5	62.7	58.1	58.5	58.5	55.6	51.2		
Top Speed [km/h]	63.9	63.5	64.5	64.5	59.8	59.5	59.4	57.3	53.7		
Avg. Dist. to Rail [m]	6.7	4.2	4.9	3.0	1.3	0.7	0.4	0.5	1.9		
Avg. Stride Freq. [Hz]	2.1	2.2	2.2	2.2	2.1	2.2	2.2	2.2	2.1		
Avg. Stride Length [m]	6.6	7.6	7.7	7.9	7.6	7.4	7.3	7.0	6.7		



Report Created: Fri 24 January 2025 18:09 GMT+10

[] Ranking at each section and finish

-:--- No data available at this section

NA No data available



Page 15/17



Horse/Jockey Name	Gentleman Junior
Final Rank	12
Fastest Section Time (Section)	0:11.87 (1200m)
Top Speed [km/h] (Section)	62.3 (Overall)
Race State	Finished



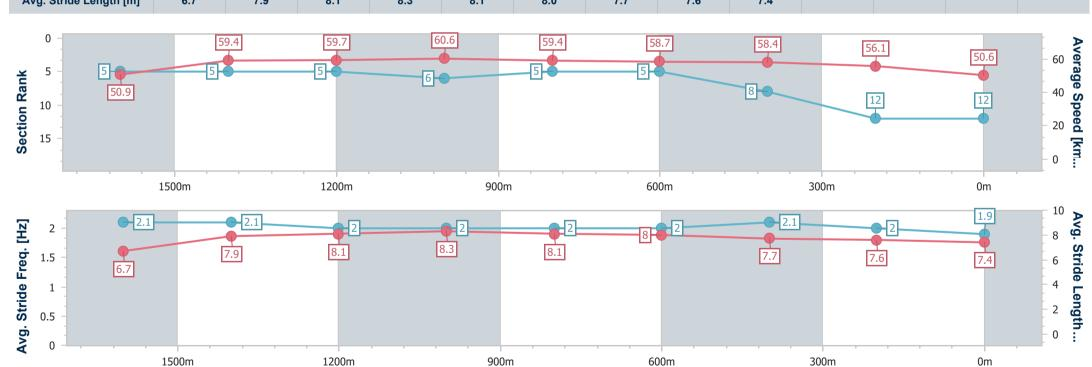
Race 1: HAPPY BIRTHDAY COREY BELL Maiden Handicap - 1800m



24 January 2025 - 17:30

Track Rating: Soft 5, Weather: Fine, Rail Position: +3m 900m-W/Post; True Remainder

Section	Overall	1600m	1400m	1200m	1000m	800m	600m	400m	200m		
Section Times	1:53.90 [12] (0:14.14)	1:39.76 [5] (0:12.19)	1:27.57 [5] (0:12.06)	1:15.51 [5] (0:11.87)	1:03.64 [6] (0:12.08)	0:51.56 [5] (0:12.26)	0:39.30 [5] (0:12.20)	0:27.10 [8] (0:12.84)	0:14.26 [12] (0:14.26)		
Average Speed [km/h]	50.9	59.4	59.7	60.6	59.4	58.7	58.4	56.1	50.6		
Top Speed [km/h]	62.3	61.2	61.7	61.8	60.4	59.1	59.9	56.9	54.0		
Avg. Dist. to Rail [m]	1.7	1.1	0.6	1.2	1.0	0.5	1.2	0.5	3.0		
Avg. Stride Freq. [Hz]	2.1	2.1	2.0	2.0	2.0	2.0	2.1	2.0	1.9		
Avg. Stride Length [m]	6.7	7.9	8.1	8.3	8.1	8.0	7.7	7.6	7.4		



Report Created: Fri 24 January 2025 18:09 GMT+10

[] Ranking at each section and finish

-:--- No data available at this section

NA No data available



Page 16/17



Horse/Jockey Name	Wod
Final Rank	13
Fastest Section Time (Section)	0:11.71 (1200m)
Top Speed [km/h] (Section)	62.7 (1200m)
Race State	Finished



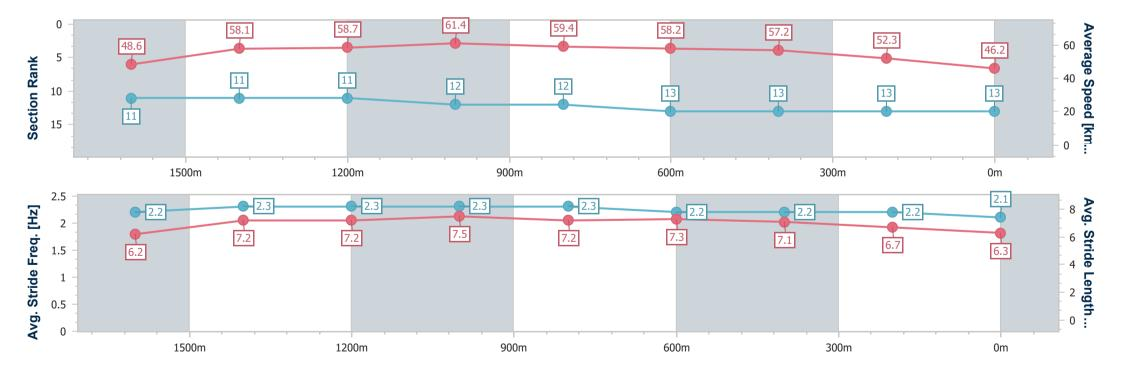
Race 1: HAPPY BIRTHDAY COREY BELL Maiden Handicap - 1800m



24 January 2025 - 17:30

Track Rating: Soft 5, Weather: Fine, Rail Position: +3m 900m-W/Post; True Remainder

Section	Overall	1600m	1400m	1200m	1000m	800m	600m	400m	200m		
Section Times	1:56.92 [13] (0:14.86)	1:42.06 [11] (0:12.38)	1:29.68 [11] (0:12.18)	1:17.50 [11] (0:11.71)	1:05.79 [12] (0:11.82)	0:53.97 [12] (0:12.29)	0:41.68 [13] (0:12.37)	0:29.31 [13] (0:13.75)	0:15.56 [13] (0:15.56)		
Average Speed [km/h]	48.6	58.1	58.7	61.4	59.4	58.2	57.2	52.3	46.2		
Top Speed [km/h]	60.6	60.5	61.4	62.7	60.4	59.3	58.6	55.2	49.9		
Avg. Dist. to Rail [m]	7.5	1.1	3.0	2.8	4.5	2.0	2.9	1.1	0.5		
Avg. Stride Freq. [Hz]	2.2	2.3	2.3	2.3	2.3	2.2	2.2	2.2	2.1		
Avg. Stride Length [m]	6.2	7.2	7.2	7.5	7.2	7.3	7.1	6.7	6.3		



Report Created: Fri 24 January 2025 18:09 GMT+10

[] Ranking at each section and finish

-:--- No data available at this section **NA** No data available





### Aquis Park Gold Coast QLD Professional Race 2: HAPPY BIRTHDAY BROOKE LANGBECKER Maiden Handicap - 1200m



24 January 2025 - 19:01

Track Rating: Soft 5, Weather: Overcast, Rail Position: +3m 900m-W/Post; True Remainder

Section Field						Overall 1:11.07 (0:13.95)	1000m 0:57.12 (0:10.90)	800m 0:46.22 (0:11.25)	600m 0:34.97 (0:11.44)	400m 0:23.53 (0:11.44)	200m 0:12.09 (0:12.09)		Last 600m 0:34.97	
Rank	TAB	Horse/Jockey	Barrier	Top Speed [km/h]	Fastest Section							Margin		Distance Travelled [m]
1	9	ANSON BAY	5	66.8	0:10.94	1:11.07 [1]	0:57.07 [3]	0:46.13 [2]	0:34.97 [1]	0:23.53 [1]	0:12.09 [1]	1:11.07	0:34.97	
		Kyle Wilson-Taylor		1000m	1000m	(0:14.00)	(0:10.94)	(0:11.16)	(0:11.44)	(0:11.44)	(0:12.09)			
2	1	WINCHMAN	6	66.5	0:11.01	1:11.07 [2]	0:57.12 [1]	0:46.11 [3]	0:34.78 [3]	0:23.40 [3]	0:11.99 [2]	0.1L	0:34.78	+5
		Michael Rodd		1000m	1000m	(0:13.95)	(0:11.01)	(0:11.33)	(0:11.38)	(0:11.41)	(0:11.99)			
3	12	SOME STYLE	3	66.9	0:11.00	1:11.41 [3]	0:57.29 [4]	0:46.29 [5]	0:35.06 [5]	0:23.58 [5]	0:11.93 [3]	2.1L	0:35.06	+1
		Angela Jones		1000m	1000m	(0:14.12)	(0:11.00)	(0:11.23)	(0:11.48)	(0:11.65)	(0:11.93)			
4	11	SHOW ME THE STARS	4	66.4	0:11.03	1:11.68 [4]	0:57.23 [6]	0:46.20 [7]	0:35.08 [6]	0:23.64 [6]	0:11.92 [7]	3.6L	0:35.08	+1
		Dale Smith		1000m	1000m	(0:14.45)	(0:11.03)	(0:11.12)	(0:11.44)	(0:11.72)	(0:11.92)			
5	6	SKIEDA	9	67.8	0:10.86	1:11.82 [5]	0:56.93 [9]	0:46.07 [9]	0:35.05 [9]	0:23.77 [7]	0:12.20 [5]	4.4L	0:35.05	+4
		Emily Lang		1000m	1000m	(0:14.89)	(0:10.86)	(0:11.02)	(0:11.28)	(0:11.57)	(0:12.20)			
6	2	OUT OF LUCK	1	66.7	0:10.92	1:11.88 [6]	0:57.71 [5]	0:46.79 [4]	0:35.58 [4]	0:24.07 [4]	0:12.24 [6]	4.6L	0:35.58	-2
		Samantha Collett		1000m	1000m	(0:14.17)	(0:10.92)	(0:11.21)	(0:11.51)	(0:11.83)	(0:12.24)			
7	4	PROMISCUOUS GIRL	7	66.5	0:10.97	1:11.92 [7]	0:57.47 [7]	0:46.50 [6]	0:35.28 [7]	0:23.81 [8]	0:12.05 [8]	4.8L	0:35.28	+0
		Boris Thornton		1000m	1000m	(0:14.45)	(0:10.97)	(0:11.22)	(0:11.47)	(0:11.76)	(0:12.05)			
8	7	PRINCESS MONEYBAGS	8	66.6	0:10.94	1:12.14 [8]	0:57.48 [8]	0:46.54 [8]	0:35.38 [8]	0:23.80 [9]	0:12.14 [9]	6.1L	0:35.38	+0
		Mark Du Plessis		1000m	1000m	(0:14.66)	(0:10.94)	(0:11.16)	(0:11.58)	(0:11.66)	(0:12.14)			
9	5	BEST COFFEE	2	66.3	0:10.88	1:12.17 [9]	0:58.20 [2]	0:47.32 [1]	0:36.01 [2]	0:24.54 [2]	0:12.67 [4]	6.2L	0:36.01	-4
		Ryan Curatolo		1000m	1000m	(0:13.97)	(0:10.88)	(0:11.31)	(0:11.47)	(0:11.87)	(0:12.67)			

Scratched: Final Voyage (#3), Sand 'N' Power (#8), Glenray's Mate (#10)

Report Created: Fri 24 January 2025 20:07 GMT+1 (Note: Timing is based on position data)

[] Ranking at each section and finish .:-..- No data available at this section

NA No data available





# Horse/Jockey Name Anson Bay Final Rank 1 Fastest Section Time (Section) Top Speed [km/h] (Section) Race State Anson Bay 66.8 (1000m) Finished



### **Aquis Park Gold Coast QLD Professional**

Race 2: HAPPY BIRTHDAY BROOKE LANGBECKER Maiden Handicap - 1200m



24 January 2025 - 19:01

Track Rating: Soft 5, Weather: Overcast, Rail Position: +3m 900m-W/Post; True Remainder

									viii oot, maa kome			
Section	Overall	1000m	800m	600m	400m	200m						
Section Times	1:11.07 [1] (0:14.00)	0:57.07 [3] (0:10.94)	0:46.13 [2] (0:11.16)	0:34.97 [1] (0:11.44)	0:23.53 [1] (0:11.44)	0:12.09 [1] (0:12.09)						
verage Speed [km/h]	51.4	66.0	64.8	63.4	62.8	59.7						
Top Speed [km/h]	66.2	66.8	65.3	64.1	63.9	61.7		·	·			
Avg. Dist. to Rail [m]	3.5	1.1	1.9	1.0	2.1	6.0						
vg. Stride Freq. [Hz]	2.2	2.3	2.2	2.2	2.3	2.2			'			
vg. Stride Length [m]	6.5	8.2	8.1	8.0	7.7	7.4						
3 - 3 - 51.4 9 - 12 - 12 - 12 - 12 - 13 - 14 - 15 - 14 - 15 - 15 - 15 - 15 - 15		2 66			64.8		63.4		62.8		59.7	80 Average Speed [km
1000m  2.5 2 - 1.5 - 6.5 1 - 0.5 -	900m	800	2.3	700m	2.2 8.1	500m	400m	300m	200m	100m	0m	Avg. Stride Length

500m

400m

300m

200m

Report Created: Fri 24 January 2025 20:07 GMT+10

900m

800m

700m

600m

[] Ranking at each section and finish

-:--- No data available at this section

1000m

NA No data available

Avg.



0m



Horse/Jockey Name	Winchman
Final Rank	2
Fastest Section Time (Section)	0:11.01 (1000m)
Top Speed [km/h] (Section)	66.5 (1000m)
Race State	Finished



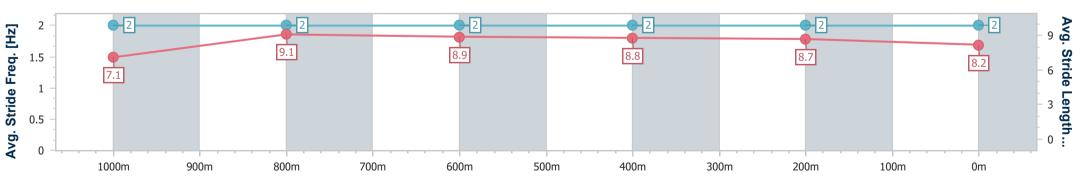
Race 2: HAPPY BIRTHDAY BROOKE LANGBECKER Maiden Handicap - 1200m



24 January 2025 - 19:01

Track Rating: Soft 5, Weather: Overcast, Rail Position: +3m 900m-W/Post: True Remainder

								_	W/Post	t; True Remain	nder		
Section	Overall	1000m	800m	600m	400m	200m							
Section Times	1:11.07 [2] (0:13.95)	0:57.12 [1] (0:11.01)	0:46.11 [3] (0:11.33)	0:34.78 [3] (0:11.38)	0:23.40 [3] (0:11.41)	0:11.99 [2] (0:11.99)							
Average Speed [km/h]	51.7	65.7	64.5	64.2	63.5	59.9							
Top Speed [km/h]	66.4	66.5	65.8	65.1	65.1	61.8							
Avg. Dist. to Rail [m]	4.4	1.7	3.6	2.9	4.9	8.4							
Avg. Stride Freq. [Hz]	2.0	2.0	2.0	2.0	2.0	2.0							
Avg. Stride Length [m]	7.1	9.1	8.9	8.8	8.7	8.2							
0 1 1 51.7 9 - 12 -		3	7		3		3		2	i3.5		59.9	
1000m	900m	800	m	700m	600m	500m	400m	300m	n 2	00m	100m	0m	



Report Created: Fri 24 January 2025 20:07 GMT+10

[] Ranking at each section and finish

-:--- No data available at this section

NA No data available





Horse/Jockey Name	Some Style
Final Rank	3
Fastest Section Time (Section)	0:11.00 (1000m)
Top Speed [km/h] (Section)	66.9 (1000m)
Race State	Finished



Race 2: HAPPY BIRTHDAY BROOKE LANGBECKER Maiden Handicap - 1200m



24 January 2025 - 19:01

Track Rating: Soft 5, Weather: Overcast, Rail Position: +3m 900m-W/Post; True Remainder

									w/Post; True Rem	ainder		
Section	Overall	1000m	800m	600m	400m	200m						
Section Times	1:11.41 [3] (0:14.12)	0:57.29 [4] (0:11.00)	0:46.29 [5] (0:11.23)	0:35.06 [5] (0:11.48)	0:23.58 [5] (0:11.65)	0:11.93 [3] (0:11.93)						
Average Speed [km/h]	51.0	65.7	64.8	63.0	62.0	60.3						
Top Speed [km/h]	66.4	66.9	65.5	64.8	63.0	62.5						
Avg. Dist. to Rail [m]	1.8	1.3	2.5	1.3	3.4	7.6						
Avg. Stride Freq. [Hz]	2.3	2.4	2.4	2.3	2.3	2.3						
Avg. Stride Length [m]	6.2	7.5	7.6	7.6	7.4	7.4						
3 - 4 - 51 - 9 - 12 -		5			5		5		3		60.3	- 60 - 40 - 20
1000m	900m	800	)m	700m	600m	500m	400m	300m	200m	100m	0m	
2.5 - 2.3 1.5 - 6.2	_		2.4		2.4		2.3		2.3		2.3	- 8

500m

400m

300m

200m

Report Created: Fri 24 January 2025 20:07 GMT+10

900m

800m

700m

600m

[] Ranking at each section and finish

-:--- No data available at this section

1000m

NA No data available



0m



Horse/Jockey Name	Show Me The Stars
Final Rank	4
Fastest Section Time (Section)	0:11.03 (1000m)
Top Speed [km/h] (Section)	66.4 (1000m)
Race State	Finished



Race 2: HAPPY BIRTHDAY BROOKE LANGBECKER Maiden Handicap - 1200m



24 January 2025 - 19:01

Track Rating: Soft 5, Weather: Overcast, Rail Position: +3m 900m-W/Post; True Remainder

									,			
Section	Overall	1000m	800m	600m	400m	200m						
Section Times	1:11.68 [4] (0:14.45)	0:57.23 [6] (0:11.03)	0:46.20 [7] (0:11.12)	0:35.08 [6] (0:11.44)	0:23.64 [6] (0:11.72)	0:11.92 [7] (0:11.92)			'			
Average Speed [km/h]	50.0	65.4	65.4	63.3	61.6	60.4						
Top Speed [km/h]	64.3	66.4	66.4	64.6	63.3	62.8						
Avg. Dist. to Rail [m]	3.3	1.5	2.2	0.8	5.0	10.2						
Avg. Stride Freq. [Hz]	3.3	3.3	3.3	3.3	3.3	3.3						
Avg. Stride Length [m]	4.2	5.6	5.6	5.4	5.2	5.1						
3 - 50 6 - 6 9 - 12		7			65.4		63.3		7		4	- 40 October - 20 Example - 0
1000m	900m	800	)m	700m	600m	500m	400m	300m	200m	100m	0m	
3 - 3.3		5.6	3.3		5.6		5.4		5.2		5.1	- 4 co

500m

400m

300m

200m

Report Created: Fri 24 January 2025 20:07 GMT+10

900m

800m

700m

600m

[] Ranking at each section and finish

-:--- No data available at this section

1000m

NA No data available



0m

Page 5/10



Horse/Jockey Name	Skieda
Final Rank	5
Fastest Section Time (Section)	0:10.86 (1000m)
Top Speed [km/h] (Section)	67.8 (1000m)
Race State	Finished



400m

300m

200m

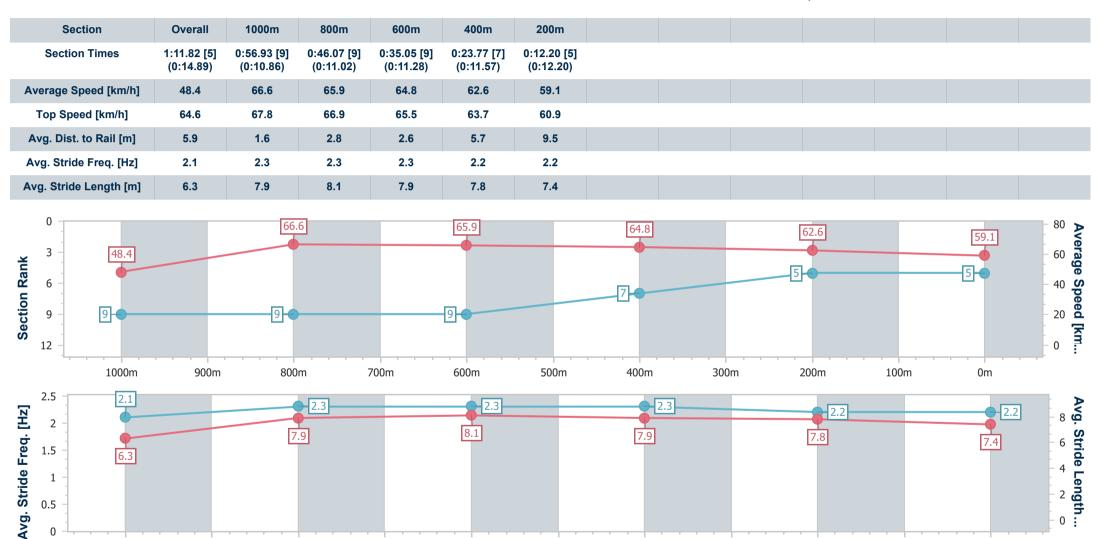
#### **Aquis Park Gold Coast QLD Professional**

Race 2: HAPPY BIRTHDAY BROOKE LANGBECKER Maiden Handicap - 1200m



24 January 2025 - 19:01

Track Rating: Soft 5, Weather: Overcast, Rail Position: +3m 900m-W/Post; True Remainder



500m

Report Created: Fri 24 January 2025 20:07 GMT+10

900m

800m

700m

600m

[] Ranking at each section and finish

-:--- No data available at this section

1000m

NA No data available



0m

Page 6/10



Horse/Jockey Name	Out Of Luck
Final Rank	6
Fastest Section Time (Section)	0:10.92 (1000m)
Top Speed [km/h] (Section)	66.7 (1000m)
Race State	Finished



400m

300m

200m

### Aquis Park Gold Coast QLD Professional

Race 2: HAPPY BIRTHDAY BROOKE LANGBECKER Maiden AQUIS PARK Handicap - 1200m



24 January 2025 - 19:01

Track Rating: Soft 5, Weather: Overcast, Rail Position: +3m 900m-W/Post; True Remainder

									Wir oot, mac item	amacı		
Section	Overall	1000m	800m	600m	400m	200m						
Section Times	1:11.88 [6] (0:14.17)	0:57.71 [5] (0:10.92)	0:46.79 [4] (0:11.21)	0:35.58 [4] (0:11.51)	0:24.07 [4] (0:11.83)	0:12.24 [6] (0:12.24)						
verage Speed [km/h]	50.8	65.9	64.4	62.5	61.0	58.8						
Top Speed [km/h]	66.5	66.7	65.6	64.7	61.6	60.1						
vg. Dist. to Rail [m]	0.7	1.4	1.0	0.3	1.7	5.6						
vg. Stride Freq. [Hz]	2.4	2.5	2.4	2.4	2.3	2.3						
g. Stride Length [m]	6.0	7.4	7.5	7.2	7.3	7.1						
3 - 50.8 6 - 9 - 12		4			4		4		6		58.8	- 80 - 60 - 40 - 20 - 0
1000m	900m	800	lm :	700m	600m	500m	400m	300m	200m	100m	0m	
2.5 - 2.4 2 - 1.5 - 1 - 0.5 - 1		7	.4		7.5		7.2		7.3		7.1	8 6 6 4 2 6

500m

Report Created: Fri 24 January 2025 20:07 GMT+10

900m

800m

700m

600m

Ranking at each section and finish []

No data available at this section -:----

1000m

NA No data available



0m



Horse/Jockey Name	Promiscuous Girl
Final Rank	7
Fastest Section Time (Section)	0:10.97 (1000m)
Top Speed [km/h] (Section)	66.5 (1000m)
Race State	Finished



Race 2: HAPPY BIRTHDAY BROOKE LANGBECKER Maiden Handicap - 1200m



24 January 2025 - 19:01

Track Rating: Soft 5, Weather: Overcast, Rail Position: +3m 900m-W/Post; True Remainder

									w/Post; True Rema	anidei		
Section	Overall	1000m	800m	600m	400m	200m						
Section Times	1:11.92 [7] (0:14.45)	0:57.47 [7] (0:10.97)	0:46.50 [6] (0:11.22)	0:35.28 [7] (0:11.47)	0:23.81 [8] (0:11.76)	0:12.05 [8] (0:12.05)						
Average Speed [km/h]	49.8	65.4	64.9	62.9	61.4	59.9						
Top Speed [km/h]	63.4	66.5	65.8	63.8	63.1	61.8						
Avg. Dist. to Rail [m]	3.9	1.2	2.2	0.8	5.0	10.6						
Avg. Stride Freq. [Hz]	2.0	2.0	2.0	2.0	2.0	2.0						
vg. Stride Length [m]	6.8	8.9	8.9	8.6	8.4	8.2						
3 - 49.8 6 - 7 9 - 12		6			7		8		8		7	- 60 - 40 - 20
1000m	000	000	lm .	700m	600m	500m	400m	300m	200m	100m	0m	
1000111	900m	800	,,,,,,,,,,,,,,,,,,,,,,,,,,,,,,,,,,,,,,,	700111	000111	300111	400111	300111	200111	100111	OIII	

500m

400m

300m

200m

Report Created: Fri 24 January 2025 20:07 GMT+10

900m

800m

700m

600m

[] Ranking at each section and finish

-:--- No data available at this section

1000m

NA No data available



0m



Horse/Jockey Name	Princess Moneybags
Final Rank	8
Fastest Section Time (Section)	0:10.94 (1000m)
Top Speed [km/h] (Section)	66.6 (1000m)
Race State	Finished



Race 2: HAPPY BIRTHDAY BROOKE LANGBECKER Maiden Handicap - 1200m



24 January 2025 - 19:01

Track Rating: Soft 5, Weather: Overcast, Rail Position: +3m 900m-W/Post; True Remainder

									, , , , , , ,			
Section	Overall	1000m	800m	600m	400m	200m						
Section Times	1:12.14 [8] (0:14.66)	0:57.48 [8] (0:10.94)	0:46.54 [8] (0:11.16)	0:35.38 [8] (0:11.58)	0:23.80 [9] (0:11.66)	0:12.14 [9] (0:12.14)						
verage Speed [km/h]	49.1	65.5	64.8	62.9	61.9	59.2						
Top Speed [km/h]	63.2	66.6	66.4	64.2	62.9	61.8						
Avg. Dist. to Rail [m]	3.9	1.4	1.3	2.1	2.5	2.5						
vg. Stride Freq. [Hz]	2.1	2.1	2.1	2.1	2.1	2.1						
vg. Stride Length [m]	6.6	8.8	8.7	8.5	8.3	8.0						
3 - 49.1 6 - 8 9 - 12 -		8			8		9		9		8	- 60 - 40 - 20 - 0
1000m  2 - 2.1  6.6  1.5 - 1 - 0.5 -	900m	800	2.1	700m	2.1 8.7	500m	400m	300m	200m	100m	0m	- 9 - 6 - 3

500m

400m

300m

200m

Report Created: Fri 24 January 2025 20:07 GMT+10

900m

800m

700m

600m

[] Ranking at each section and finish

-:--- No data available at this section

1000m

NA No data available



0m



Horse/Jockey Name	Best Coffee
Final Rank	9
Fastest Section Time (Section)	0:10.88 (1000m)
Top Speed [km/h] (Section)	66.3 (1000m)
Race State	Finished



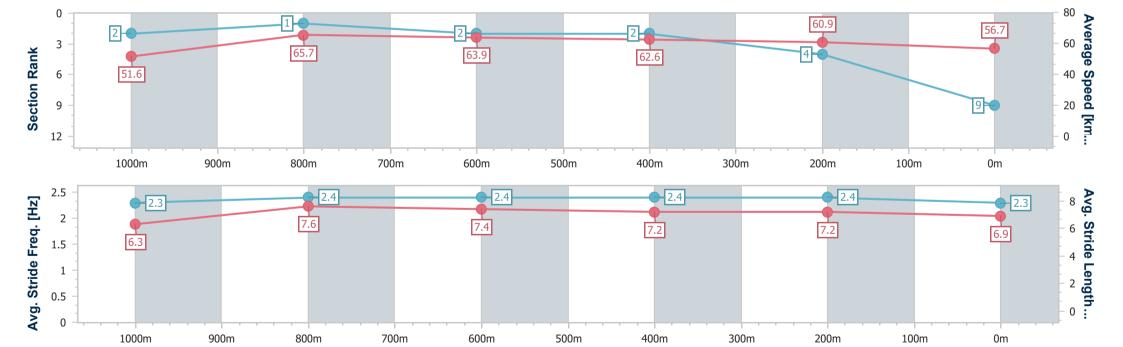
Race 2: HAPPY BIRTHDAY BROOKE LANGBECKER Maiden Handicap - 1200m



24 January 2025 - 19:01

Track Rating: Soft 5, Weather: Overcast, Rail Position: +3m 900m-W/Post; True Remainder

	Section	Overall	1000m	800m	600m	400m	200m		
Sec	ction Times	1:12.17 [9] (0:13.97)	0:58.20 [2] (0:10.88)	0:47.32 [1] (0:11.31)	0:36.01 [2] (0:11.47)	0:24.54 [2] (0:11.87)	0:12.67 [4] (0:12.67)		
Averag	je Speed [km/h]	51.6	65.7	63.9	62.6	60.9	56.7		
Тор	Speed [km/h]	65.6	66.3	65.8	64.4	61.5	59.2		
Avg. D	Dist. to Rail [m]	0.8	1.8	1.2	0.4	0.9	3.6		
Avg. S	tride Freq. [Hz]	2.3	2.4	2.4	2.4	2.4	2.3		
Avg. St	tride Length [m]	6.3	7.6	7.4	7.2	7.2	6.9		



Report Created: Fri 24 January 2025 20:07 GMT+10

[] Ranking at each section and finish

-:--- No data available at this section

NA No data available



Page 10/10





24 January 2025 - 19:30

Track Rating: Soft 6, Weather: Overcast, Rail Position: +3m 900m-W/Post; True Remainder

Section Field		5				Overall 1:23.90 (0:13.65)	1200m 1:10.25 (0:10.76)	1000m 0:59.49 (0:10.91)	800m 0:48.58 (0:11.61)	600m 0:36.97 (0:12.10)	400m 0:24.87 (0:12.34)	Last 600m 0:36.97	
Rank	TAB	Horse/Jockey	Barrier	Top Speed [km/h]	Fastest Section								Distance Travelled [m]
1	5	OCEAN ALPS	3	67.2	0:11.01	1:23.90 [1]	1:10.02 [3]	0:59.01 [3]	0:47.78 [3]	0:36.18 [3]	0:24.49 [3]	0:36.18	
		Bailey Wheeler		1200m	1200m	(0:13.88)	(0:11.01)	(0:11.23)	(0:11.60)	(0:11.69)	(0:11.96)		
2	14	HAMILTON BROWN	14	66.4	0:11.36	1:23.96 [2]	1:09.44 [13]	0:58.08 [13]	0:46.67 [13]	0:35.17 [13]	0:23.54 [11]	0:35.17	+1
		Luke Dempsey		Overall	1200m	(0:14.52)	(0:11.36)	(0:11.41)	(0:11.50)	(0:11.63)	(0:11.63)		
3	6	SUJEED	8	67.0	0:10.98	1:24.19 [3]	1:10.07 [7]	0:59.09 [7]	0:47.69 [6]	0:36.15 [6]	0:24.54 [5]	0:36.15	+2
		Cody Collis		1200m	1200m	(0:14.12)	(0:10.98)	(0:11.40)	(0:11.54)	(0:11.61)	(0:12.06)		
4	2	GRAND CRUSADER	15	68.3	0:10.85	1:24.63 [4]	1:10.88 [2]	1:00.03 [2]	0:48.81 [2]	0:37.26 [2]	0:25.52 [2]	0:37.26	-2
		Jasper Franklin		1200m	1200m	(0:13.75)	(0:10.85)	(0:11.22)	(0:11.55)	(0:11.74)	(0:12.32)		
5	7	EXPLICABLE	7	67.6	0:10.92	1:24.73 [5]	1:10.75 [5]	0:59.83 [4]	0:48.37 [5]	0:36.82 [5]	0:25.03 [6]	0:36.82	+2
		James Orman		1200m	1200m	(0:13.98)	(0:10.92)	(0:11.46)	(0:11.55)	(0:11.79)	(0:12.23)		
6	24	SUPERZOOM	10	66.6	0:10.98	1:24.88 [6]	1:10.80 [6]	0:59.82 [6]	0:48.27 [7]	0:36.71 [7]	0:25.05 [7]	0:36.71	+6
		Justin Huxtable		1200m	1200m	(0:14.08)	(0:10.98)	(0:11.55)	(0:11.56)	(0:11.66)	(0:12.17)		
7	20	TOOLATEMATE	5	66.8	0:11.05	1:24.89 [7]	1:10.93 [4]	0:59.88 [5]	0:48.60 [4]	0:37.08 [4]	0:25.25 [4]	0:37.08	+1
		Georgina Cartwright		1200m	1200m	(0:13.96)	(0:11.05)	(0:11.28)	(0:11.52)	(0:11.83)	(0:12.32)		
8	10	GUARDED OPTIMIST	11	65.8	0:11.17	1:24.93 [8]	1:10.47 [12]	0:59.30 [12]	0:47.97 [11]	0:36.38 [11]	0:24.35 [14]	0:36.38	-2
		Michael Rodd		Overall	1200m	(0:14.46)	(0:11.17)	(0:11.33)	(0:11.59)	(0:12.03)	(0:11.94)		
9	9	GREGARIOUS	4	68.0	0:10.76	1:25.04 [9]	1:11.39 [1]	1:00.63 [1]	0:49.72 [1]	0:38.11 [1]	0:26.01 [1]	0:38.11	-6
		Emily Lang		1200m	1200m	(0:13.65)	(0:10.76)	(0:10.91)	(0:11.61)	(0:12.10)	(0:12.69)		
10	1	HULKAMANIA	6	65.0	0:11.22	1:25.11 [10]	1:10.75 [10]	0:59.53 [11]	0:48.13 [12]	0:36.50 [12]	0:24.64 [12]	0:36.50	+1
		Courtney Bellamy		1200m	1200m	(0:14.36)	(0:11.22)	(0:11.40)	(0:11.63)	(0:11.86)	(0:12.02)		

Scratched: Peaceful Prince (#12), Earl Of Devon (#21), Three Gongs (#13), Chemiosmosis (#16), Cool Panels (#22), Bucks Fizz (#15), Passionate Rebel (#17), The Wellian (#18), Nagamie (#4)

Report Created: Fri 24 January 2025 21:47 GMT+1 (Note: Timing is based on position data)

[] Ranking at each section and finish .:-..- No data available at this section

NA No data available

SCN Saddle cloth number
DNF Did not finish

DNT Did not track







24 January 2025 - 19:30

Track Rating: Soft 6, Weather: Overcast, Rail Position: +3m 900m-W/Post; True Remainder

Sectio Field 1		5				Overall 1:23.90 (0:13.65)	1200m 1:10.25 (0:10.76)	1000m 0:59.49 (0:10.91)	800m 0:48.58 (0:11.61)	600m 0:36.97 (0:12.10)	400m 0:24.87 (0:12.34)	Last 600m 0:36.97	
Rank	TAB	B Horse/Jockey	Barrier	Top Speed [km/h]	Fastest Section								Distance Travelled [m]
11	3	MY MATE COBBER	2	64.9	0:11.20	1:25.26 [11]	1:11.04 [8]	0:59.84 [8]	0:48.52 [8]	0:36.83 [9]	0:24.97 [8]	0:36.83	-1
		Andrew Mallyon		Overall	1200m	(0:14.22)	(0:11.20)	(0:11.32)	(0:11.69)	(0:11.86)	(0:11.92)		
12	23	HAYAKU	9	65.2	0:11.34	1:25.48 [12]	1:10.68 [14]	0:59.34 [15]	0:47.96 [14]	0:36.58 [14]	0:24.92 [13]	0:36.58	+3
		Sean Cormack		1200m	1200m	(0:14.80)	(0:11.34)	(0:11.38)	(0:11.38)	(0:11.66)	(0:12.05)		
13	8	GOT THE VIBE	12	67.1	0:10.98	1:27.28 [13]	1:12.84 [11]	1:01.86 [9]	0:50.40 [10]	0:38.77 [10]	0:26.87 [10]	0:38.77	+3
		Vlad Duric		1200m	1200m	(0:14.44)	(0:10.98)	(0:11.46)	(0:11.63)	(0:11.90)	(0:12.60)		
14	19	STAR SEEKER	1	65.3	0:11.22	1:27.96 [14]	1:13.73 [9]	1:02.51 [10]	0:51.19 [9]	0:39.60 [8]	0:27.63 [9]	0:39.60	-6
		Jason Taylor		Overall	1200m	(0:14.23)	(0:11.22)	(0:11.32)	(0:11.59)	(0:11.97)	(0:12.89)		
15	11	KOOLATAH	13	65.3	0:11.20	1:28.12 [15]	1:13.26 [15]	1:02.06 [14]	0:50.34 [15]	0:38.66 [15]	0:26.80 [15]	0:38.66	+1
		Boris Thornton		1200m	1200m	(0:14.86)	(0:11.20)	(0:11.72)	(0:11.68)	(0:11.86)	(0:12.66)		

Scratched: Peaceful Prince (#12), Earl Of Devon (#21), Three Gongs (#13), Chemiosmosis (#16), Cool Panels (#22), Bucks Fizz (#15), Passionate Rebel (#17), The Wellian (#18), Nagamie (#4)

Report Created: Fri 24 January 2025 21:47 GMT+1 (Note: Timing is based on position data)

[] Ranking at each section and finish:---- No data available at this sectionNo data available







24 January 2025 - 19:30

Track Rating: Soft 6, Weather: Overcast, Rail Position: +3m 900m-W/Post; True Remainder

					•					
Section Field 1		S				200m 0:12.53 (0:12.53)			Last 600m 0:36.97	
Rank	TAE	3 Horse/Jockey	Barrier	Top Speed [km/h]	Fastest Section		Margin			Distance Travelled [m]
1	5	OCEAN ALPS	3	67.2	0:11.01	0:12.53 [1]	1:23.90		0:36.18	
		Bailey Wheeler		1200m	1200m	(0:12.53)				
2	14	HAMILTON BROWN	14	66.4	0:11.36	0:11.91 [8]	0.2L		0:35.17	+1
		Luke Dempsey		Overall	1200m	(0:11.91)				
3	6	SUJEED	8	67.0	0:10.98	0:12.48 [3]	1.5L		0:36.15	+2
		Cody Collis		1200m	1200m	(0:12.48)				
4	2	GRAND CRUSADER	15	68.3	0:10.85	0:13.20 [2]	4L		0:37.26	-2
		Jasper Franklin		1200m	1200m	(0:13.20)				
5	7	EXPLICABLE	7	67.6	0:10.92	0:12.80 [5]	4.5L		0:36.82	+2
		James Orman		1200m	1200m	(0:12.80)				
6	24	SUPERZOOM	10	66.6	0:10.98	0:12.88 [7]	5.3L		0:36.71	+6
		Justin Huxtable		1200m	1200m	(0:12.88)				
7	20	TOOLATEMATE	5	66.8	0:11.05	0:12.93 [6]	5.4L		0:37.08	+1
		Georgina Cartwright		1200m	1200m	(0:12.93)				
8	10	GUARDED OPTIMIST	11	65.8	0:11.17	0:12.41 [11]	5.6L		0:36.38	-2
		Michael Rodd		Overall	1200m	(0:12.41)				
9	9	GREGARIOUS	4	68.0	0:10.76	0:13.32 [4]	6.1L		0:38.11	-6
		Emily Lang		1200m	1200m	(0:13.32)				
10	1	HULKAMANIA	6	65.0	0:11.22	0:12.62 [10]	6.3L		0:36.50	+1
		Courtney Bellamy		1200m	1200m	(0:12.62)				

Scratched: Peaceful Prince (#12), Earl Of Devon (#21), Three Gongs (#13), Chemiosmosis (#16), Cool Panels (#22), Bucks Fizz (#15), Passionate Rebel (#17), The Wellian (#18), Nagamie (#4)

Report Created: Fri 24 January 2025 21:47 GMT+1 (Note: Timing is based on position data)

Ranking at each section and finish
No data available at this section

NA No data available







24 January 2025 - 19:30

Track Rating: Soft 6, Weather: Overcast, Rail Position: +3m 900m-W/Post; True Remainder

Section Field		S				200m 0:12.53 (0:12.53)		Last 600m 0:36.97	I
Rank	TAE	3 Horse/Jockey	Barrier	Top Speed [km/h]	Fastest Section		Margin		Distance Travelled [m]
11	3	MY MATE COBBER	2	64.9	0:11.20	0:13.05 [9]	7.1L	0:36.83	-1
		Andrew Mallyon		Overall	1200m	(0:13.05)			
12	23	HAYAKU	9	65.2	0:11.34	0:12.87 [12]	8.4L	0:36.58	+3
		Sean Cormack		1200m	1200m	(0:12.87)			
13	8	GOT THE VIBE	12	67.1	0:10.98	0:14.27 [13]	18.9L	0:38.77	+3
		Vlad Duric		1200m	1200m	(0:14.27)			
14	19	STAR SEEKER	1	65.3	0:11.22	0:14.74 [14]	22.9L	0:39.60	-6
		Jason Taylor		Overall	1200m	(0:14.74)			
15	11	KOOLATAH	13	65.3	0:11.20	0:14.14 [15]	23.7L	0:38.66	+1
		Boris Thornton		1200m	1200m	(0:14.14)			

Scratched: Peaceful Prince (#12), Earl Of Devon (#21), Three Gongs (#13), Chemiosmosis (#16), Cool Panels (#22), Bucks Fizz (#15), Passionate Rebel (#17), The Wellian (#18), Nagamie (#4)

Report Created: Fri 24 January 2025 21:47 GMT+1 (Note: Timing is based on position data)

[] Ranking at each section and finish:---- No data available at this sectionNo data available





# Horse/Jockey Name Ocean Alps Final Rank 1 Fastest Section Time (Section) Top Speed [km/h] (Section) Race State Government Finished



#### Aquis Park Gold Coast QLD Professional

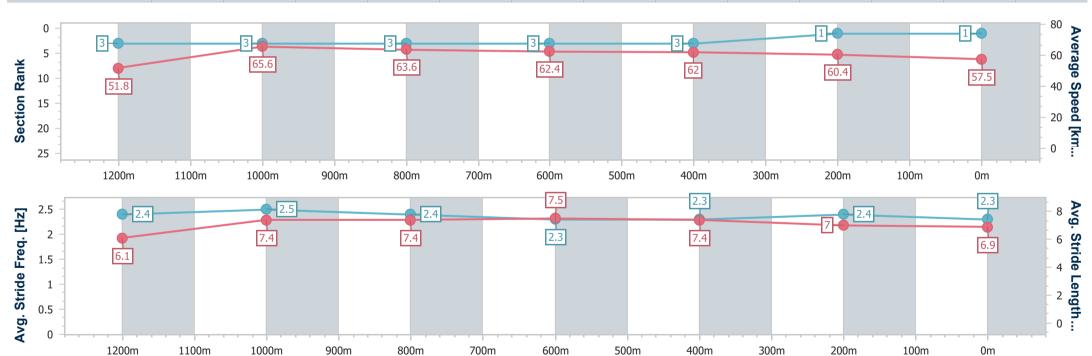
#### Race 3: EMBROOK HORSE TRANSPORT BENCHMARK 58 Handicap - 1400m



24 January 2025 - 19:30

Track Rating: Soft 6, Weather: Overcast, Rail Position: +3m 900m-W/Post; True Remainder

Section	Overall	1200m	1000m	800m	600m	400m	200m
Section Times	1:23.90 [1] (0:13.88)	1:10.02 [3] (0:11.01)	0:59.01 [3] (0:11.23)	0:47.78 [3] (0:11.60)	0:36.18 [3] (0:11.69)	0:24.49 [3] (0:11.96)	0:12.53 [1] (0:12.53)
Average Speed [km/h]	51.8	65.6	63.6	62.4	62.0	60.4	57.5
Top Speed [km/h]	66.8	67.2	64.4	63.1	62.8	61.2	59.5
Avg. Dist. to Rail [m]	4.8	1.9	1.1	1.5	1.1	4.6	3.7
Avg. Stride Freq. [Hz]	2.4	2.5	2.4	2.3	2.3	2.4	2.3
Avg. Stride Length [m]	6.1	7.4	7.4	7.5	7.4	7.0	6.9



Report Created: Fri 24 January 2025 21:47 GMT+10

[] Ranking at each section and finish

-:--- No data available at this section

NA No data available



Page 5/19



#### Horse/Jockey Name **Hamilton Brown** 2 **Final Rank** 0:11.36 (1200m) **Fastest Section Time (Section)** Top Speed [km/h] (Section) 66.4 (Overall) Finished **Race State**



#### Aguis Park Gold Coast QLD Professional

Race 3: EMBROOK HORSE TRANSPORT BENCHMARK 58 Handicap - 1400m



24 January 2025 - 19:30

Track Rating: Soft 6, Weather: Overcast, Rail Position: +3m 900m-W/Post; True Remainder

									VV/PO	st, True Kemamu	ei		
Section	Overall	1200m	1000m	800m	600m	400m	200m						
Section Times	1:23.96 [2] (0:14.52)	1:09.44 [13] (0:11.36)	0:58.08 [13] (0:11.41)	0:46.67 [13] (0:11.50)	0:35.17 [13] (0:11.63)	0:23.54 [11] (0:11.63)	0:11.91 [8] (0:11.91)						
Average Speed [km/h]	49.8	63.3	62.9	62.7	62.3	62.4	60.4						
Top Speed [km/h]	66.4	66.2	63.9	63.8	63.4	63.6	62.2						
Avg. Dist. to Rail [m]	11.0	1.9	1.3	0.9	1.3	6.4	6.1						
vg. Stride Freq. [Hz]	2.3	2.3	2.3	2.3	2.4	2.4	2.4						
vg. Stride Length [m]	6.2	7.7	7.6	7.5	7.3	7.2	7.0						
5 - 49.8 10 - 15 - 13 20 - 25 - 1200m	1100m	1000m	900m	800m	700m	600m	500m	62.3 111 400m	300m	200m	100m	60.4 0m	- 40 - 20 - 0
2.5 - 2.3 2 - 1.5 - 6.2 1 - 0.5 -		7.7		7.6		7.5		7.3		7.2		7	- 8 - 6 - 4 - 2
0 1200m	1100m	1000m	900m	800m	700m	600m	500m	400m	300m	200m	100m	0m	

Report Created: Fri 24 January 2025 21:47 GMT+10

[] Ranking at each section and finish

No data available at this section -:----

NA No data available



Page 6/19



# Horse/Jockey Name Sujeed Final Rank 3 Fastest Section Time (Section) Top Speed [km/h] (Section) 67.0 (1200m) Race State Finished



### **Aquis Park Gold Coast QLD Professional**

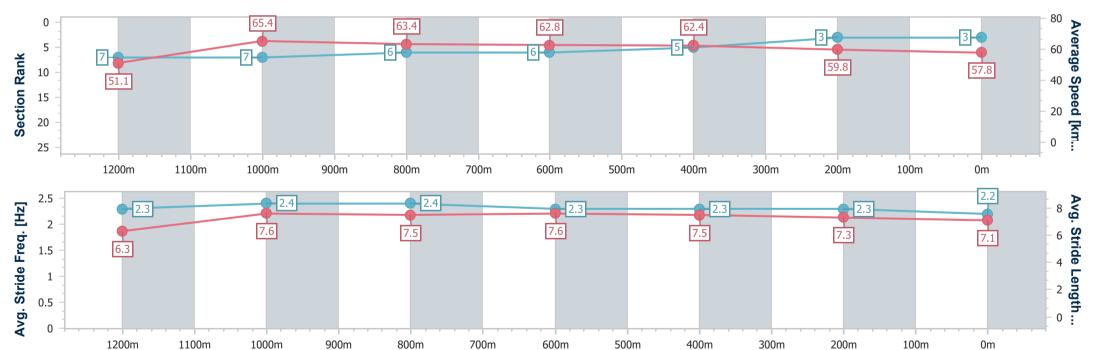
Race 3: EMBROOK HORSE TRANSPORT BENCHMARK 58 Handicap - 1400m



24 January 2025 - 19:30

Track Rating: Soft 6, Weather: Overcast, Rail Position: +3m 900m-W/Post; True Remainder

Section	Overall	1200m	1000m	800m	600m	400m	200m
Section Times	1:24.19 [3] (0:14.12)	1:10.07 [7] (0:10.98)	0:59.09 [7] (0:11.40)	0:47.69 [6] (0:11.54)	0:36.15 [6] (0:11.61)	0:24.54 [5] (0:12.06)	0:12.48 [3] (0:12.48)
Average Speed [km/h]	51.1	65.4	63.4	62.8	62.4	59.8	57.8
Top Speed [km/h]	65.2	67.0	64.3	64.3	62.8	61.1	58.7
Avg. Dist. to Rail [m]	10.1	4.4	1.2	1.6	0.7	3.1	3.6
Avg. Stride Freq. [Hz]	2.3	2.4	2.4	2.3	2.3	2.3	2.2
Avg. Stride Length [m]	6.3	7.6	7.5	7.6	7.5	7.3	7.1



Report Created: Fri 24 January 2025 21:47 GMT+10

[] Ranking at each section and finish

-:--- No data available at this section

NA No data available



Page 7/19



## Horse/Jockey Name Final Rank Fastest Section Time (Section) Top Speed [km/h] (Section) Race State Grand Crusader 4 0:10.85 (1200m) Finished



#### Aquis Park Gold Coast QLD Professional

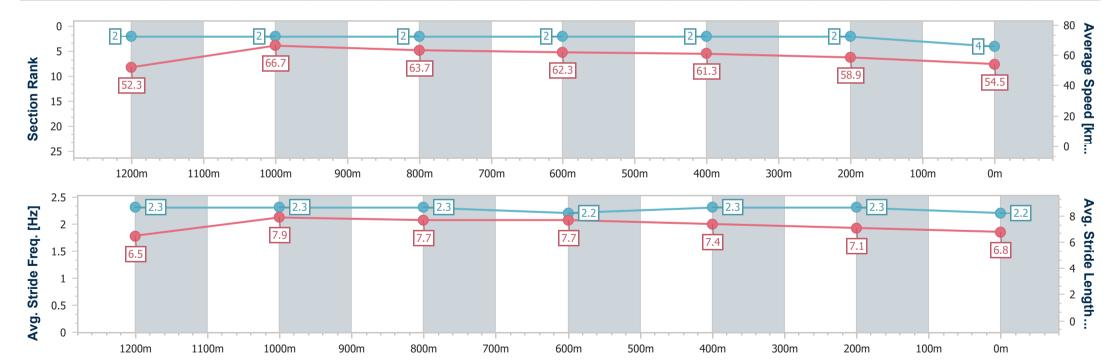
Race 3: EMBROOK HORSE TRANSPORT BENCHMARK 58 Handicap - 1400m



24 January 2025 - 19:30

Track Rating: Soft 6, Weather: Overcast, Rail Position: +3m 900m-W/Post; True Remainder

Section	Overall	1200m	1000m	800m	600m	400m	200m
Section Times	1:24.63 [4] (0:13.75)	1:10.88 [2] (0:10.85)	1:00.03 [2] (0:11.22)	0:48.81 [2] (0:11.55)	0:37.26 [2] (0:11.74)	0:25.52 [2] (0:12.32)	0:13.20 [2] (0:13.20)
Average Speed [km/h]	52.3	66.7	63.7	62.3	61.3	58.9	54.5
Top Speed [km/h]	67.9	68.3	65.5	63.1	62.2	60.4	57.1
Avg. Dist. to Rail [m]	13.8	2.4	0.9	0.4	0.9	3.7	5.2
Avg. Stride Freq. [Hz]	2.3	2.3	2.3	2.2	2.3	2.3	2.2
Avg. Stride Length [m]	6.5	7.9	7.7	7.7	7.4	7.1	6.8



Report Created: Fri 24 January 2025 21:47 GMT+10

[] Ranking at each section and finish

-:--- No data available at this section

NA No data available



Page 8/19



# Horse/Jockey Name Explicable Final Rank 5 Fastest Section Time (Section) 0:10.92 (1200m) Top Speed [km/h] (Section) 67.6 (1200m) Race State Finished



#### Aguis Park Gold Coast QLD Professional

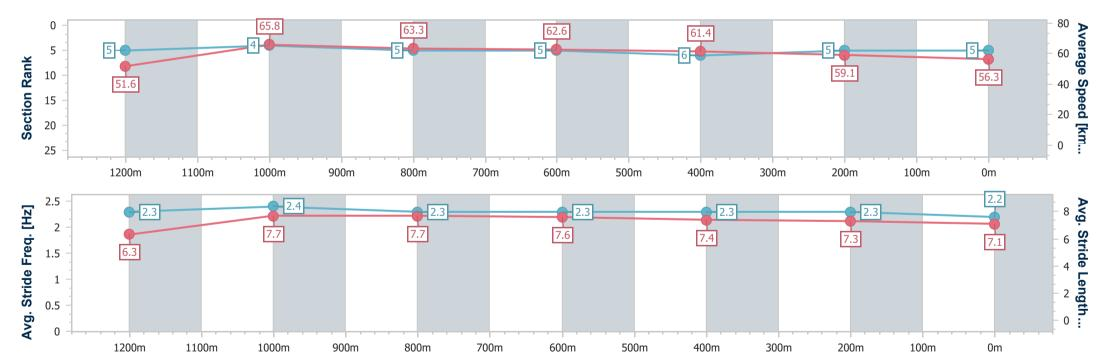
Race 3: EMBROOK HORSE TRANSPORT BENCHMARK 58 Handicap - 1400m



24 January 2025 - 19:30

Track Rating: Soft 6, Weather: Overcast, Rail Position: +3m 900m-W/Post; True Remainder

Section	Overall	1200m	1000m	800m	600m	400m	200m
Section Times	1:24.73 [5] (0:13.98)	1:10.75 [5] (0:10.92)	0:59.83 [4] (0:11.46)	0:48.37 [5] (0:11.55)	0:36.82 [5] (0:11.79)	0:25.03 [6] (0:12.23)	0:12.80 [5] (0:12.80)
Average Speed [km/h]	51.6	65.8	63.3	62.6	61.4	59.1	56.3
Top Speed [km/h]	66.7	67.6	64.0	63.3	62.6	60.3	57.6
Avg. Dist. to Rail [m]	8.8	4.2	1.1	1.3	1.4	5.8	6.0
Avg. Stride Freq. [Hz]	2.3	2.4	2.3	2.3	2.3	2.3	2.2
Avg. Stride Length [m]	6.3	7.7	7.7	7.6	7.4	7.3	7.1



Report Created: Fri 24 January 2025 21:47 GMT+10

[] Ranking at each section and finish

-:--- No data available at this section

NA No data available



Page 9/19



Horse/Jockey Name	Superzoom
Final Rank	6
Fastest Section Time (Section)	0:10.98 (1200m)
Top Speed [km/h] (Section)	66.6 (1200m)
Race State	Finished



7.4

### Aguis Park Gold Coast QLD Professional

Race 3: EMBROOK HORSE TRANSPORT BENCHMARK 58 Handicap - 1400m

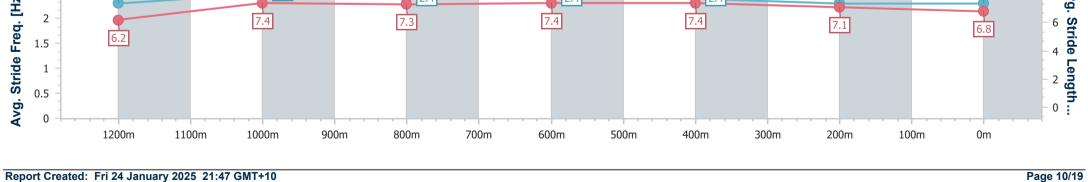


24 January 2025 - 19:30

Track Rating: Soft 6, Weather: Overcast, Rail Position: +3m 900m-

7.1

								Track Hatting		st; True Remain			
Section	Overall	1200m	1000m	800m	600m	400m	200m						
Section Times	1:24.88 [6] (0:14.08)	1:10.80 [6] (0:10.98)	0:59.82 [6] (0:11.55)	0:48.27 [7] (0:11.56)	0:36.71 [7] (0:11.66)	0:25.05 [7] (0:12.17)	0:12.88 [7] (0:12.88)						
Average Speed [km/h]	51.3	65.6	62.4	62.9	62.9	59.6	55.9						
Top Speed [km/h]	66.3	66.6	63.4	64.4	63.5	62.4	58.2						
Avg. Dist. to Rail [m]	11.2	4.3	1.2	2.9	3.2	7.9	8.1						
Avg. Stride Freq. [Hz]	2.3	2.5	2.4	2.4	2.4	2.3	2.3						
vg. Stride Length [m]	6.2	7.4	7.3	7.4	7.4	7.1	6.8						
0 - 5 - 6 - 51.3 - 15 - 20 - 25 - 25 -		65.6		7		7		7		7		55.9	- 81 - 61 - 41 - 21
1200m	1100m	1000m	900m	800m	700m	600m	500m	400m	300m	200m	100m	0m	
2.5		2.5		2.4		2.4	1	2.4		2.3		2.3	- 8



7.4

7.3

Report Created: Fri 24 January 2025 21:47 GMT+10

7.4

Ranking at each section and finish []

No data available at this section -:----

No data available NA

2





Horse/Jockey Name	Toolatemate
Final Rank	7
Fastest Section Time (Section)	0:11.05 (1200m)
Top Speed [km/h] (Section)	66.8 (1200m)
Race State	Finished



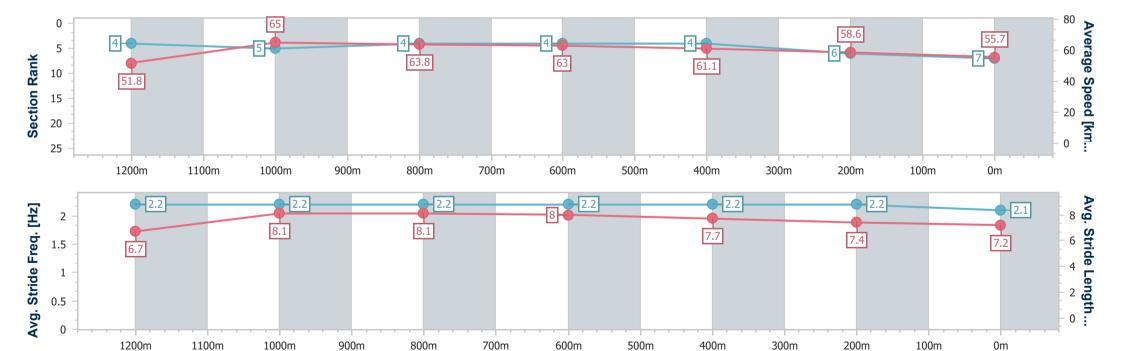
Race 3: EMBROOK HORSE TRANSPORT BENCHMARK 58 Handicap - 1400m



24 January 2025 - 19:30

Track Rating: Soft 6, Weather: Overcast, Rail Position: +3m 900m-W/Post; True Remainder

Section	Overall	1200m	1000m	800m	600m	400m	200m
Section Times	1:24.89 [7] (0:13.96)	1:10.93 [4] (0:11.05)	0:59.88 [5] (0:11.28)	0:48.60 [4] (0:11.52)	0:37.08 [4] (0:11.83)	0:25.25 [4] (0:12.32)	0:12.93 [6] (0:12.93)
Average Speed [km/h]	51.8	65.0	63.8	63.0	61.1	58.6	55.7
Top Speed [km/h]	66.7	66.8	64.8	63.4	62.3	59.7	57.4
Avg. Dist. to Rail [m]	6.4	2.3	1.4	1.5	1.0	3.1	4.7
Avg. Stride Freq. [Hz]	2.2	2.2	2.2	2.2	2.2	2.2	2.1
Avg. Stride Length [m]	6.7	8.1	8.1	8.0	7.7	7.4	7.2



Report Created: Fri 24 January 2025 21:47 GMT+10

[] Ranking at each section and finish

-:--- No data available at this section

NA No data available



Page 11/19



# Horse/Jockey Name Guarded Optimist Final Rank 8 Fastest Section Time (Section) Top Speed [km/h] (Section) Race State Guarded Optimist 8 65.8 (Overall) Finished



#### **Aquis Park Gold Coast QLD Professional**

Race 3: EMBROOK HORSE TRANSPORT BENCHMARK 58 Handicap - 1400m



24 January 2025 - 19:30

Track Rating: Soft 6, Weather: Overcast, Rail Position: +3m 900m-W/Post; True Remainder

									**/1 0	st, True Kemain	uei		
Section	Overall	1200m	1000m	800m	600m	400m	200m						
Section Times	1:24.93 [8] (0:14.46)	1:10.47 [12] (0:11.17)	0:59.30 [12] (0:11.33)	0:47.97 [11] (0:11.59)	0:36.38 [11] (0:12.03)	0:24.35 [14] (0:11.94)	0:12.41 [11] (0:12.41)						
Average Speed [km/h]	49.9	64.6	63.1	62.2	59.7	60.5	58.1						
Top Speed [km/h]	65.8	65.6	63.9	63.4	60.9	61.9	59.2						
Avg. Dist. to Rail [m]	7.4	1.4	1.1	0.5	0.5	2.4	1.9						
Avg. Stride Freq. [Hz]	2.4	2.4	2.3	2.3	2.3	2.4	2.3						
Avg. Stride Length [m]	5.9	7.5	7.5	7.5	7.3	7.1	7.0						
0 - 49.9 10 - 15 - 12 20 - 25 - 1200m	1100m	1000m	900m	63.1 11 800m	700m	62.2 11 600m	500m	59.7 14 400m	300m	60.5 11 200m	100m	0m	80 Average Speed   Km
2.5 - 2.4 2 - 2 - 2.4 2 - 2 - 2.4 2 - 2 - 2.4 2 - 2 - 2 - 2 - 2 - 2 - 2 - 2 - 2 - 2 -		7.5		7.5		7.5		7.3		7.1		7 2.3	Avg. Stride Length

600m

500m

400m

300m

200m

Report Created: Fri 24 January 2025 21:47 GMT+10

1100m

1000m

900m

800m

700m

[] Ranking at each section and finish

-:--- No data available at this section

1200m

NA No data available



0m



## Horse/Jockey Name Gregarious Final Rank 9 Fastest Section Time (Section) 0:10.76 (1200m) Top Speed [km/h] (Section) 68.0 (1200m) Race State Finished



### **Aquis Park Gold Coast QLD Professional**

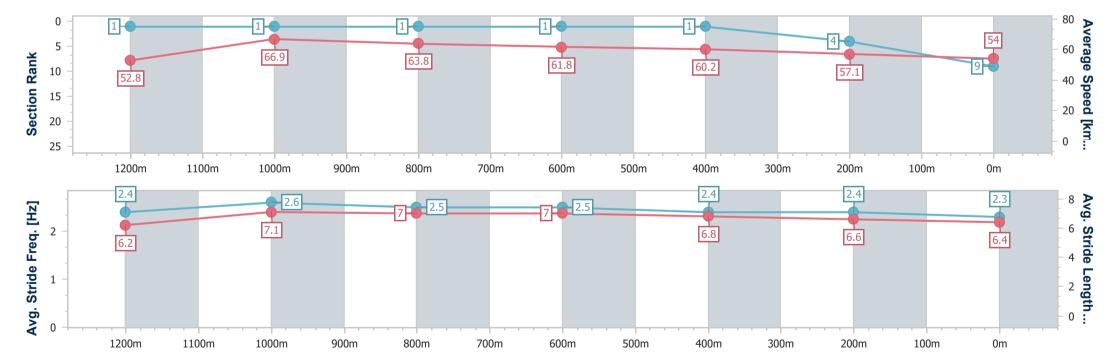
Race 3: EMBROOK HORSE TRANSPORT BENCHMARK 58 Handicap - 1400m



24 January 2025 - 19:30

Track Rating: Soft 6, Weather: Overcast, Rail Position: +3m 900m-W/Post; True Remainder

Section	Overall	1200m	1000m	800m	600m	400m	200m
Section Times	1:25.04 [9] (0:13.65)	1:11.39 [1] (0:10.76)	1:00.63 [1] (0:10.91)	0:49.72 [1] (0:11.61)	0:38.11 [1] (0:12.10)	0:26.01 [1] (0:12.69)	0:13.32 [4] (0:13.32)
Average Speed [km/h]	52.8	66.9	63.8	61.8	60.2	57.1	54.0
Top Speed [km/h]	68.0	68.0	65.2	62.7	61.0	58.3	55.3
Avg. Dist. to Rail [m]	0.6	4.1	5.7	1.5	2.4	4.6	4.4
Avg. Stride Freq. [Hz]	2.4	2.6	2.5	2.5	2.4	2.4	2.3
Avg. Stride Length [m]	6.2	7.1	7.0	7.0	6.8	6.6	6.4



Report Created: Fri 24 January 2025 21:47 GMT+10

[] Ranking at each section and finish

-:--- No data available at this section

NA No data available



Page 13/19



# Horse/Jockey Name Hulkamania Final Rank 10 Fastest Section Time (Section) 0:11.22 (1200m) Top Speed [km/h] (Section) 65.0 (1200m) Race State Finished



#### **Aquis Park Gold Coast QLD Professional**

#### Race 3: EMBROOK HORSE TRANSPORT BENCHMARK 58 Handicap - 1400m



24 January 2025 - 19:30

Track Rating: Soft 6, Weather: Overcast, Rail Position: +3m 900m-W/Post; True Remainder

									W/Pos	st; irue Kemaino	er		
Section	Overall	1200m	1000m	800m	600m	400m	200m						
Section Times	1:25.11 [10] (0:14.36)	1:10.75 [10] (0:11.22)	0:59.53 [11] (0:11.40)	0:48.13 [12] (0:11.63)	0:36.50 [12] (0:11.86)	0:24.64 [12] (0:12.02)	0:12.62 [10] (0:12.62)						
verage Speed [km/h]	50.1	64.3	62.9	62.2	61.3	60.2	56.9						
Top Speed [km/h]	64.4	65.0	63.6	63.3	62.0	60.7	59.6						
Avg. Dist. to Rail [m]	6.3	2.3	1.1	1.3	1.4	4.3	3.7						
vg. Stride Freq. [Hz]	2.1	2.2	2.2	2.1	2.1	2.1	2.1						
vg. Stride Length [m]	6.5	7.5	7.5	7.5	7.4	7.5	7.6						
0 - 5 - 50.1 10 - 15 - 20 - 25 - 1200m	1100m	1000m	900m	62.9 12 800m	700m	62.2 12 600m	500m	61.3 12 400m	300m	60.2 10 200m	100m	56.9 10	- 60 - 40 - 20 - 0
2 - 2.1 1.5 - 6.5 1 - 0.5 -		7.5		7.5		7.5	_	7.4	500111	7.5	100111	7.6	- 8 - 6 - 4 - 2
0 1200m	1100m	1000m	900m	800m	700m	600m	500m	400m	300m	200m	100m	0m	

Report Created: Fri 24 January 2025 21:47 GMT+10

[] Ranking at each section and finish

-:--- No data available at this section





#### Horse/Jockey Name My Mate Cobber **Final Rank** 11 **Fastest Section Time (Section)** 0:11.20 (1200m) Top Speed [km/h] (Section) 64.9 (Overall) Race State Finished



### Aguis Park Gold Coast QLD Professional

Race 3: EMBROOK HORSE TRANSPORT BENCHMARK 58 Handicap - 1400m



24 January 2025 - 19:30

Track Rating: Soft 6, Weather: Overcast, Rail Position: +3m 900m-W/Post; True Remainder

									•	ot, True Remain			
Section	Overall	1200m	1000m	800m	600m	400m	200m						
Section Times	1:25.26 [11] (0:14.22)	1:11.04 [8] (0:11.20)	0:59.84 [8] (0:11.32)	0:48.52 [8] (0:11.69)	0:36.83 [9] (0:11.86)	0:24.97 [8] (0:11.92)	0:13.05 [9] (0:13.05)						
Average Speed [km/	h] 50.5	64.3	63.3	61.9	60.7	60.5	55.3						
Top Speed [km/h]	64.9	64.9	63.5	62.5	61.1	61.1	58.3						
Avg. Dist. to Rail [m	] 3.1	1.6	1.1	0.6	0.6	3.9	4.4						
Avg. Stride Freq. [H	z] 2.3	2.4	2.3	2.2	2.2	2.3	2.2						
vg. Stride Length [ı	m] 6.3	7.0	7.0	6.9	7.1	7.2	7.0						
0 - 5 - 50.5 10 - 15 - 20 - 25 - 1200	m 1100m	1000m	900m	800m	700m	61.9 9	500m	60.7 8	300m	9 9 200m	100m	55.3 11	- 60 - 40 - 20 - 0
2.5 -	2.3	7 2.4		7 2.3		6.9		7.1		7.2		7.0	- 8 - 6 - 4 - 2
0	)m 1100m	1000m	000m	900m	700m	600m	F00m	400m	200m	200m	100m		

600m

500m

400m

300m

200m

Report Created: Fri 24 January 2025 21:47 GMT+10

1100m

1000m

900m

800m

700m

Ranking at each section and finish []

No data available at this section -:----

1200m

NA No data available



0m



# Horse/Jockey Name Hayaku Final Rank 12 Fastest Section Time (Section) 0:11.34 (1200m) Top Speed [km/h] (Section) 65.2 (1200m) Race State Finished



#### **Aquis Park Gold Coast QLD Professional**

Race 3: EMBROOK HORSE TRANSPORT BENCHMARK 58 Handicap - 1400m



24 January 2025 - 19:30

Track Rating: Soft 6, Weather: Overcast, Rail Position: +3m 900m-W/Post; True Remainder

										ot, muc remaine			
Section	Overall	1200m	1000m	800m	600m	400m	200m						
Section Times	1:25.48 [12] (0:14.80)	1:10.68 [14] (0:11.34)	0:59.34 [15] (0:11.38)	0:47.96 [14] (0:11.38)	0:36.58 [14] (0:11.66)	0:24.92 [13] (0:12.05)	0:12.87 [12] (0:12.87)						
Average Speed [km/h]	48.6	63.5	63.1	63.8	62.6	60.3	55.8						
Top Speed [km/h]	65.1	65.2	64.1	64.8	63.9	61.5	58.5						
Avg. Dist. to Rail [m]	8.1	2.8	1.2	2.0	2.9	7.2	7.0						
Avg. Stride Freq. [Hz]	2.2	2.3	2.3	2.3	2.4	2.3	2.2						
vg. Stride Length [m]	6.3	7.7	7.6	7.6	7.4	7.3	7.0						
0 5 10 15 20 25		15		63.1		63.8		13		60.3		55.8	- 60 - 40 - 20
1200m  2.5  2.2  1.5  6.3  1  0.5	1100m	1000m	900m	800m 2.3 7.6	700m	600m  2.3  7.6	500m	400m	300m	200m 2.3	100m	0m 2.2 7	- 8 - 6 - 4 - 2
0	1100m	1000m	900m	800m	700m	600m	500m	400m	300m	200m	100m	0m	

Report Created: Fri 24 January 2025 21:47 GMT+10

[] Ranking at each section and finish

-:--- No data available at this section

NA No data available



Page 16/19



Horse/Jockey Name	Got The Vibe
Final Rank	13
Fastest Section Time (Section)	0:10.98 (1200m)
Top Speed [km/h] (Section)	67.1 (1200m)
Race State	Finished



#### Race 3: EMBROOK HORSE TRANSPORT BENCHMARK 58 Handicap - 1400m



24 January 2025 - 19:30

Track Rating: Soft 6, Weather: Overcast, Rail Position: +3m 900m-W/Post: True Remainder

									W/Pos	st; True Remaind	der		
Section	Overall	1200m	1000m	800m	600m	400m	200m						
Section Times	1:27.28 [13] (0:14.44)	1:12.84 [11] (0:10.98)	1:01.86 [9] (0:11.46)	0:50.40 [10] (0:11.63)	0:38.77 [10] (0:11.90)	0:26.87 [10] (0:12.60)	0:14.27 [13] (0:14.27)						
Average Speed [km/h]	49.9	65.4	63.0	62.4	61.2	57.4	50.5						
Top Speed [km/h]	65.4	67.1	63.8	63.5	62.6	60.0	54.0						
Avg. Dist. to Rail [m]	11.9	4.1	0.9	1.7	2.0	5.6	5.7						
Avg. Stride Freq. [Hz]	2.4	2.5	2.4	2.4	2.4	2.4	2.2						
Avg. Stride Length [m]	5.9	7.4	7.2	7.1	7.0	6.7	6.3						
0 - 49.9 10 - 15 - 11	1100m	9 9 1000m	900m	63 10 800m	700m	62.4 10	500m	61.2 10	300m	57.4 13	100m	50.5 13	- 40 OC
2.5 2 2.4 2 5.9 5.9		7.4		7.2		7.1		7 2.4		2.4		2.2	- 8 <b>2</b> - 4 <b>6 6 7 6 7 6 1 1 1 1 1 1 1 1 1 1</b>

600m

500m

400m

300m

200m

Report Created: Fri 24 January 2025 21:47 GMT+10

1100m

1000m

900m

800m

700m

[] Ranking at each section and finish

-:--- No data available at this section

1200m

NA No data available

0



0m



# Horse/Jockey Name Final Rank 14 Fastest Section Time (Section) Top Speed [km/h] (Section) Race State Star Seeker 0:11.22 (1200m) 65.3 (Overall) Finished



#### **Aquis Park Gold Coast QLD Professional**

Race 3: EMBROOK HORSE TRANSPORT BENCHMARK 58 Handicap - 1400m



24 January 2025 - 19:30

Track Rating: Soft 6, Weather: Overcast, Rail Position: +3m 900m-W/Post; True Remainder

										.,			
Section	Overall	1200m	1000m	800m	600m	400m	200m						
Section Times	1:27.96 [14] (0:14.23)	1:13.73 [9] (0:11.22)	1:02.51 [10] (0:11.32)	0:51.19 [9] (0:11.59)	0:39.60 [8] (0:11.97)	0:27.63 [9] (0:12.89)	0:14.74 [14] (0:14.74)						
Average Speed [km/h]	50.7	64.0	63.1	61.9	59.8	55.9	48.8						
Top Speed [km/h]	65.3	65.3	64.2	63.2	61.2	58.3	52.8						
Avg. Dist. to Rail [m]	1.8	0.9	1.8	0.8	1.3	1.3	2.2						
Avg. Stride Freq. [Hz]	2.3	2.5	2.4	2.4	2.4	2.3	2.1						
Avg. Stride Length [m]	6.1	7.2	7.2	7.2	7.0	6.8	6.3						
0 - 5 - 50.7 10 - 9 - 15 - 20 - 25 - 25 -		10		9		61.9		9		55.9		48.8	Average Speed [km
1200m	1100m	1000m	900m	800m	700m	600m	500m	400m	300m	200m	100m	0m	
2.5 2 1.5 1.5 0.5 0.5 0.5 0.5 0.5 0.5 0.5 0.5 0.5 0		7.2		7.2		7.2	1	7 2.4		2.3		6.3	Avg. Stride Length

600m

500m

400m

300m

200m

Report Created: Fri 24 January 2025 21:47 GMT+10

1100m

1000m

900m

800m

700m

[] Ranking at each section and finish

-:--- No data available at this section

1200m

NA No data available



0m

Page 18/19



# Horse/Jockey Name Koolatah Final Rank 15 Fastest Section Time (Section) Top Speed [km/h] (Section) Race State Koolatah 0:11.20 (1200m) Finished



500m

400m

300m

200m

#### **Aquis Park Gold Coast QLD Professional**

Race 3: EMBROOK HORSE TRANSPORT BENCHMARK 58 Handicap - 1400m



24 January 2025 - 19:30

Track Rating: Soft 6, Weather: Overcast, Rail Position: +3m 900m-W/Post; True Remainder

										,			
Section	Overall	1200m	1000m	800m	600m	400m	200m						
Section Times	1:28.12 [15] (0:14.86)	1:13.26 [15] (0:11.20)	1:02.06 [14] (0:11.72)	0:50.34 [15] (0:11.68)	0:38.66 [15] (0:11.86)	0:26.80 [15] (0:12.66)	0:14.14 [15] (0:14.14)						
verage Speed [km/h]	48.5	64.3	63.2	62.0	59.6	56.9	50.9						
Top Speed [km/h]	65.2	65.3	63.6	63.3	61.3	57.6	54.7						
Avg. Dist. to Rail [m]	12.4	7.7	4.7	2.4	3.2	0.8	3.6						
Avg. Stride Freq. [Hz]	2.1	2.3	2.3	2.2	2.2	2.2	2.0						
vg. Stride Length [m]	6.5	7.8	7.7	7.7	7.5	7.3	7.1						
0 -	1100m	1000m	900m	63.2 15 800m	700m	62 15 600m	500m	59.6 15	300m	56.9 15	100m	50.9 15	- 40 Open
2.5 2 1.5 1 0.5		7.8		7.7		7.7		7.5	503	7.3	20011	7.1	8 9 6 Stride Length

600m

Report Created: Fri 24 January 2025 21:47 GMT+10

1100m

1000m

900m

800m

700m

[] Ranking at each section and finish

-:--- No data available at this section

1200m

NA No data available



0m



### Race 4: HAPPY BIRTHDAY TARA BENCHMARK 62 Handicap - 1710m



24 January 2025 - 20:00

Track Rating: Soft 6, Weather: Overcast, Rail Position: +3m 900m-W/Post; True Remainder

Section Field		5				Overall 1:46.20 (0:08.97)	1600m 1:37.23 (0:12.00)	1400m 1:25.23 (0:12.19)	1200m 1:13.04 (0:12.54)	1000m 1:00.50 (0:12.36)	800m 0:48.14 (0:12.14)	600m 0:36.00 (0:11.94)	Last 600m 0:36.00	
Rank	TAB	B Horse/Jockey	Barrier	Top Speed [km/h]	Fastest Section									Distance Travelled [m]
1	2	TEXAS FIREBALL	2	61.7	0:09.12	1:46.20 [1]	1:37.08 [5]	1:24.83 [4]	1:12.52 [6]	0:59.91 [6]	0:47.56 [6]	0:35.53 [6]	0:35.53	
		Andrew Mallyon		400m	Overall	(0:09.12)	(0:12.25)	(0:12.31)	(0:12.61)	(0:12.35)	(0:12.03)	(0:11.86)		
2	5	SCARLET PRINCE	7	62.7	0:09.34	1:46.21 [2]	1:36.87 [8]	1:24.66 [6]	1:12.55 [5]	0:59.92 [5]	0:47.58 [5]	0:35.74 [4]	0:35.74	+8
		Justin Huxtable		600m	Overall	(0:09.34)	(0:12.21)	(0:12.11)	(0:12.63)	(0:12.34)	(0:11.84)	(0:11.89)		
3	7	CASTEL TROSINO	10	62.1	0:08.97	1:46.40 [3]	1:37.43 [1]	1:25.43 [1]	1:13.24 [1]	1:00.70 [1]	0:48.34 [1]	0:36.20 [1]	0:36.20	+3
		Chris Whiteley		1600m	Overall	(0:08.97)	(0:12.00)	(0:12.19)	(0:12.54)	(0:12.36)	(0:12.14)	(0:11.94)		
4	8	AUTUMN MISS	3	61.6	0:08.99	1:46.49 [4]	1:37.50 [2]	1:25.34 [2]	1:12.97 [4]	1:00.42 [4]	0:48.15 [3]	0:36.12 [3]	0:36.12	-1
		Jag Guthmann-Chester		400m	Overall	(0:08.99)	(0:12.16)	(0:12.37)	(0:12.55)	(0:12.27)	(0:12.03)	(0:11.97)		
5	6	SECURITY ADVISOR	6	61.6	0:09.05	1:46.65 [5]	1:37.60 [3]	1:25.42 [3]	1:13.23 [3]	1:00.60 [3]	0:48.14 [4]	0:36.13 [5]	0:36.13	+7
		Cody Collis		600m	Overall	(0:09.05)	(0:12.18)	(0:12.19)	(0:12.63)	(0:12.46)	(0:12.01)	(0:12.04)		
6	18	DROP THE PILOT	11	63.8	0:09.70	1:46.71 [6]	1:37.01 [12]	1:24.46 [12]	1:12.20 [12]	0:59.70 [12]	0:47.14 [12]	0:35.60 [11]	0:35.60	+9
		Angela Jones		800m	Overall	(0:09.70)	(0:12.55)	(0:12.26)	(0:12.50)	(0:12.56)	(0:11.54)	(0:11.75)		
7	13	IMEZAAKI	8	62.3	0:09.47	1:46.89 [7]	1:37.42 [10]	1:24.98 [9]	1:12.85 [9]	1:00.28 [9]	0:47.94 [9]	0:36.12 [7]	0:36.12	+6
		Brandon Lerena		800m	Overall	(0:09.47)	(0:12.44)	(0:12.13)	(0:12.57)	(0:12.34)	(0:11.82)	(0:12.00)		
8	16	PODCAST	9	63.0	0:09.48	1:47.36 [8]	1:37.88 [11]	1:25.23 [11]	1:12.96 [11]	1:00.57 [10]	0:48.15 [10]	0:36.29 [10]	0:36.29	+7
		Michael Cahill		600m	Overall	(0:09.48)	(0:12.65)	(0:12.27)	(0:12.39)	(0:12.42)	(0:11.86)	(0:11.83)		
9	3	HIGHLAND HILL	4	62.2	0:09.47	1:47.75 [9]	1:38.28 [9]	1:25.74 [10]	1:13.52 [10]	1:00.91 [11]	0:48.48 [11]	0:36.54 [12]	0:36.54	+2
		Jade Hampson		1000m	Overall	(0:09.47)	(0:12.54)	(0:12.22)	(0:12.61)	(0:12.43)	(0:11.94)	(0:12.08)		
10	12	GRACIE BLUE	5	62.3	0:09.17	1:47.78 [10]	1:38.61 [6]	1:26.21 [7]	1:13.91 [7]	1:01.42 [7]	0:49.09 [7]	0:37.00 [8]	0:37.00	+11
		Martin Harley		600m	Overall	(0:09.17)	(0:12.40)	(0:12.30)	(0:12.49)	(0:12.33)	(0:12.09)	(0:11.94)		

Scratched: Toolatemate (#15), One Thing Counts (#1), Appellant (#14), Miley's Memory (#17), The Khan (#20), Pireonti (#9), Tuqiri (#19), Black Opium (#11)

Report Created: Fri 24 January 2025 21:48 GMT+1 (Note: Timing is based on position data)

[] Ranking at each section and finish .:-..- No data available at this section

NA No data available

SCN Saddle cloth number
DNF Did not finish

**DNT** Did not track



Page 1/16



### Race 4: HAPPY BIRTHDAY TARA BENCHMARK 62 Handicap - 1710m



24 January 2025 - 20:00

Track Rating: Soft 6, Weather: Overcast, Rail Position: +3m 900m-W/Post; True Remainder

Secti Field		nes					Overall 1:46.20 (0:08.97)	1600m 1:37.23 (0:12.00)	1400m 1:25.23 (0:12.19)	1200m 1:13.04 (0:12.54)	1000m 1:00.50 (0:12.36)	800m 0:48.14 (0:12.14)	600m 0:36.00 (0:11.94)	Last 600m 0:36.00	
Rank	C T	AB	Horse/Jockey	Barrier	Top Speed [km/h]	Fastest Section									Distance Travelled [m]
11		10	AUTORA	1	61.9	0:09.32	1:47.86 [11]	1:38.54 [7]	1:26.16 [8]	1:13.92 [8]	1:01.33 [8]	0:49.02 [8]	0:36.94 [9]	0:36.94	+1
			James Orman		1000m	Overall	(0:09.32)	(0:12.38)	(0:12.24)	(0:12.59)	(0:12.31)	(0:12.08)	(0:12.11)		
12		4	NEOCLASSICISM	12	61.9	0:09.11	1:48.11 [12]	1:39.00 [4]	1:26.72 [5]	1:14.76 [2]	1:02.19 [2]	0:49.84 [2]	0:37.82 [2]	0:37.82	+6
			Jasper Franklin		1600m	Overall	(0:09.11)	(0:12.28)	(0:11.96)	(0:12.57)	(0:12.35)	(0:12.02)	(0:11.94)		

Scratched: Toolatemate (#15), One Thing Counts (#1), Appellant (#14), Miley's Memory (#17), The Khan (#20), Pireonti (#9), Tuqiri (#19), Black Opium (#11)

Report Created: Fri 24 January 2025 21:48 GMT+1 (Note: Timing is based on position data)

[] Ranking at each section and finish:---- No data available at this sectionNo data available

SCN Saddle cloth number
DNF Did not finish
DNT Did not track





### Race 4: HAPPY BIRTHDAY TARA BENCHMARK 62 Handicap - 1710m



24 January 2025 - 20:00

Track Rating: Soft 6, Weather: Overcast, Rail Position: +3m 900m-W/Post; True Remainder

Section Field		5				400m 0:24.06 (0:12.03)	200m 0:12.03 (0:12.03)		Last 600m 0:36.00	
Rank	TAB	B Horse/Jockey	Barrier	Top Speed [km/h]	Fastest Section			Margin		Distance Travelled [m]
1	2	TEXAS FIREBALL	2	61.7	0:09.12	0:23.67 [5]	0:11.88 [4]	1:46.20	0:35.53	
		Andrew Mallyon		400m	Overall	(0:11.79)	(0:11.88)			
2	5	SCARLET PRINCE	7	62.7	0:09.34	0:23.85 [4]	0:12.00 [2]	0.1L	0:35.74	+8
		Justin Huxtable		600m	Overall	(0:11.85)	(0:12.00)			
3	7	CASTEL TROSINO	10	62.1	0:08.97	0:24.26 [1]	0:12.23 [1]	1.1L	0:36.20	+3
		Chris Whiteley		1600m	Overall	(0:12.03)	(0:12.23)			
4	8	AUTUMN MISS	3	61.6	0:08.99	0:24.15 [3]	0:12.24 [3]	1.6L	0:36.12	-1
		Jag Guthmann-Chester		400m	Overall	(0:11.91)	(0:12.24)			
5	6	SECURITY ADVISOR	6	61.6	0:09.05	0:24.09 [6]	0:12.06 [5]	2.4L	0:36.13	+7
		Cody Collis		600m	Overall	(0:12.03)	(0:12.06)			
6	18	DROP THE PILOT	11	63.8	0:09.70	0:23.85 [9]	0:11.91 [6]	2.7L	0:35.60	+9
		Angela Jones		800m	Overall	(0:11.94)	(0:11.91)			
7	13	IMEZAAKI	8	62.3	0:09.47	0:24.12 [8]	0:12.04 [8]	3.7L	0:36.12	+6
		Brandon Lerena		800m	Overall	(0:12.08)	(0:12.04)			
8	16	PODCAST	9	63.0	0:09.48	0:24.46 [10]	0:12.40 [9]	6.5L	0:36.29	+7
		Michael Cahill		600m	Overall	(0:12.06)	(0:12.40)			
9	3	HIGHLAND HILL	4	62.2	0:09.47	0:24.46 [12]	0:12.32 [12]	8.8L	0:36.54	+2
		Jade Hampson		1000m	Overall	(0:12.14)	(0:12.32)			
10	12	GRACIE BLUE	5	62.3	0:09.17	0:25.06 [7]	0:12.95 [7]	9L	0:37.00	+11
		Martin Harley		600m	Overall	(0:12.11)	(0:12.95)			

Scratched: Toolatemate (#15), One Thing Counts (#1), Appellant (#14), Miley's Memory (#17), The Khan (#20), Pireonti (#9), Tuqiri (#19), Black Opium (#11)

Report Created: Fri 24 January 2025 21:48 GMT+1 (Note: Timing is based on position data)

[] Ranking at each section and finish .:-..- No data available at this section

NA No data available

SCN Saddle cloth number
DNF Did not finish
DNT Did not track



Page 3/16



### Race 4: HAPPY BIRTHDAY TARA BENCHMARK 62 Handicap - 1710m



24 January 2025 - 20:00

Track Rating: Soft 6, Weather: Overcast, Rail Position: +3m 900m-W/Post; True Remainder

Section Field		5				400m 0:24.06 (0:12.03)	200m 0:12.03 (0:12.03)		Last 600m 0:36.00	
Rank	TAB	B Horse/Jockey	Barrier	Top Speed [km/h]	Fastest Section			Margin		Distance Travelled [m]
11	10	AUTORA	1	61.9	0:09.32	0:24.83 [11]	0:12.52 [11]	9.4L	0:36.94	+1
		James Orman		1000m	Overall	(0:12.31)	(0:12.52)			
12	4	NEOCLASSICISM	12	61.9	0:09.11	0:25.88 [2]	0:13.14 [10]	10.7L	0:37.82	+6
		Jasper Franklin		1600m	Overall	(0:12.74)	(0:13.14)			

Scratched: Toolatemate (#15), One Thing Counts (#1), Appellant (#14), Miley's Memory (#17), The Khan (#20), Pireonti (#9), Tuqiri (#19), Black Opium (#11)

Report Created: Fri 24 January 2025 21:48 GMT+1 (Note: Timing is based on position data)

[] Ranking at each section and finish:---- No data available at this sectionNo data available

SCN Saddle cloth number
DNF Did not finish
DNT Did not track





Horse/Jockey Name	Texas Fireball
Final Rank	1
Fastest Section Time (Section)	0:09.12 (Overall)
Top Speed [km/h] (Section)	61.7 (400m)
Race State	Finished



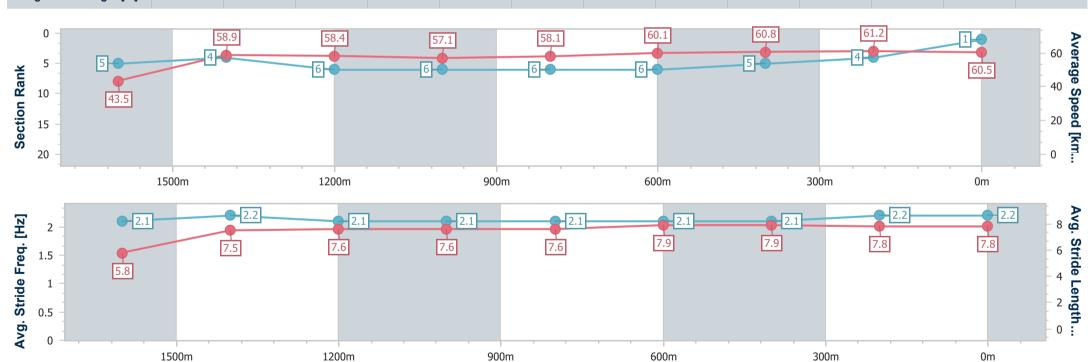
Race 4: HAPPY BIRTHDAY TARA BENCHMARK 62 Handicap - AQUIS PARK 1710m



24 January 2025 - 20:00

Track Rating: Soft 6, Weather: Overcast, Rail Position: +3m 900m-W/Post; True Remainder

Section	Overall	1600m	1400m	1200m	1000m	800m	600m	400m	200m		
Section Times	1:46.20 [1] (0:09.12)	1:37.08 [5] (0:12.25)	1:24.83 [4] (0:12.31)	1:12.52 [6] (0:12.61)	0:59.91 [6] (0:12.35)	0:47.56 [6] (0:12.03)	0:35.53 [6] (0:11.86)	0:23.67 [5] (0:11.79)	0:11.88 [4] (0:11.88)		
Average Speed [km/h]	43.5	58.9	58.4	57.1	58.1	60.1	60.8	61.2	60.5		
Top Speed [km/h]	59.1	60.2	59.9	59.3	59.7	60.6	61.7	61.7	61.4		
Avg. Dist. to Rail [m]	2.2	0.8	1.2	1.1	1.3	1.0	0.6	2.3	3.8		
Avg. Stride Freq. [Hz]	2.1	2.2	2.1	2.1	2.1	2.1	2.1	2.2	2.2		
Avg. Stride Length [m]	5.8	7.5	7.6	7.6	7.6	7.9	7.9	7.8	7.8		



Report Created: Fri 24 January 2025 21:48 GMT+10

Ranking at each section and finish []

No data available at this section -0----

No data available NA



Page 5/16



Horse/Jockey Name	Scarlet Prince
Final Rank	2
Fastest Section Time (Section)	0:09.34 (Overall)
Top Speed [km/h] (Section)	62.7 (600m)
Race State	Finished



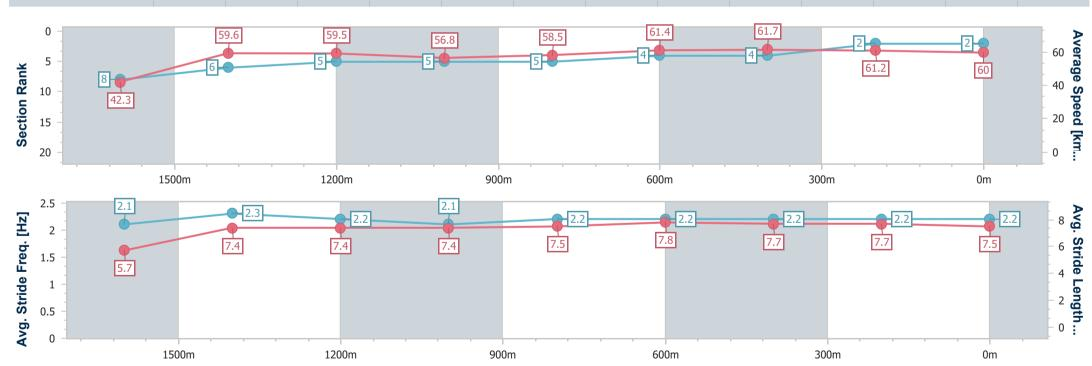
Race 4: HAPPY BIRTHDAY TARA BENCHMARK 62 Handicap - AQUIS PARK 1710m



24 January 2025 - 20:00

Track Rating: Soft 6, Weather: Overcast, Rail Position: +3m 900m-W/Post; True Remainder

Section	Overall	1600m	1400m	1200m	1000m	800m	600m	400m	200m		
Section Times	1:46.21 [2] (0:09.34)	1:36.87 [8] (0:12.21)	1:24.66 [6] (0:12.11)	1:12.55 [5] (0:12.63)	0:59.92 [5] (0:12.34)	0:47.58 [5] (0:11.84)	0:35.74 [4] (0:11.89)	0:23.85 [4] (0:11.85)	0:12.00 [2] (0:12.00)		
Average Speed [km/h]	42.3	59.6	59.5	56.8	58.5	61.4	61.7	61.2	60.0		
Top Speed [km/h]	59.7	60.4	60.9	58.9	61.6	61.6	62.7	62.0	60.4		
Avg. Dist. to Rail [m]	6.7	1.6	1.6	2.1	1.2	2.8	3.2	6.4	8.7		
Avg. Stride Freq. [Hz]	2.1	2.3	2.2	2.1	2.2	2.2	2.2	2.2	2.2		
Avg. Stride Length [m]	5.7	7.4	7.4	7.4	7.5	7.8	7.7	7.7	7.5		



Report Created: Fri 24 January 2025 21:48 GMT+10

Ranking at each section and finish []

No data available at this section -0----

No data available NA



Page 6/16



Horse/Jockey Name	Castel Trosino
Final Rank	3
Fastest Section Time (Section)	0:08.97 (Overall)
Top Speed [km/h] (Section)	62.1 (1600m)
Race State	Finished



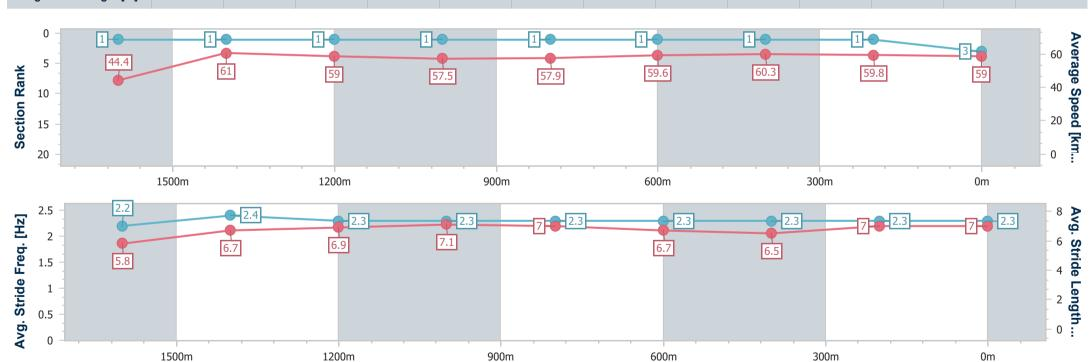
Race 4: HAPPY BIRTHDAY TARA BENCHMARK 62 Handicap - AQUIS PARK 1710m



24 January 2025 - 20:00

Track Rating: Soft 6, Weather: Overcast, Rail Position: +3m 900m-W/Post; True Remainder

Section	Overall	1600m	1400m	1200m	1000m	800m	600m	400m	200m		
Section Times	1:46.40 [3] (0:08.97)	1:37.43 [1] (0:12.00)	1:25.43 [1] (0:12.19)	1:13.24 [1] (0:12.54)	1:00.70 [1] (0:12.36)	0:48.34 [1] (0:12.14)	0:36.20 [1] (0:11.94)	0:24.26 [1] (0:12.03)	0:12.23 [1] (0:12.23)		
Average Speed [km/h]	44.4	61.0	59.0	57.5	57.9	59.6	60.3	59.8	59.0		
Top Speed [km/h]	61.6	62.1	60.2	59.9	58.9	60.1	60.8	60.5	59.5		
Avg. Dist. to Rail [m]	9.4	3.3	1.3	1.0	1.3	0.9	0.3	2.6	5.2		
Avg. Stride Freq. [Hz]	2.2	2.4	2.3	2.3	2.3	2.3	2.3	2.3	2.3		
Avg. Stride Length [m]	5.8	6.7	6.9	7.1	7.0	6.7	6.5	7.0	7.0		



Report Created: Fri 24 January 2025 21:48 GMT+10

Ranking at each section and finish []

No data available at this section -0----

No data available NA





Horse/Jockey Name	Autumn Miss
Final Rank	4
Fastest Section Time (Section)	0:08.99 (Overall)
Top Speed [km/h] (Section)	61.6 (400m)
Race State	Finished



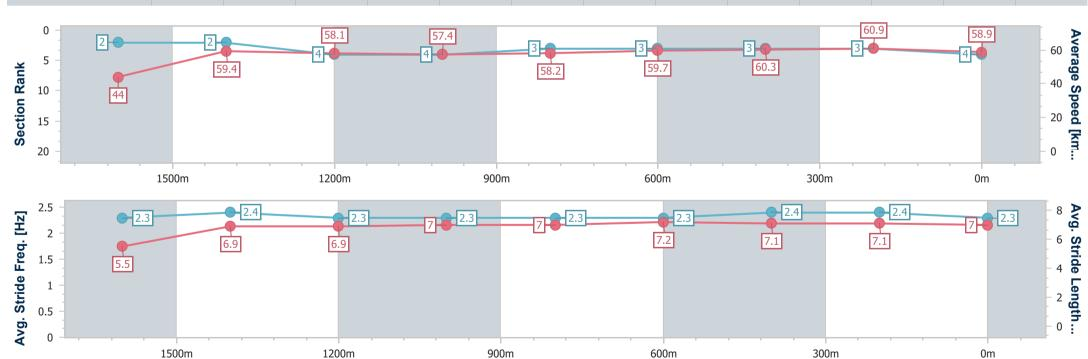
Race 4: HAPPY BIRTHDAY TARA BENCHMARK 62 Handicap - AQUIS PARK 1710m



24 January 2025 - 20:00

Track Rating: Soft 6, Weather: Overcast, Rail Position: +3m 900m-W/Post; True Remainder

Section	Overall	1600m	1400m	1200m	1000m	800m	600m	400m	200m		
Section Times	1:46.49 [4] (0:08.99)	1:37.50 [2] (0:12.16)	1:25.34 [2] (0:12.37)	1:12.97 [4] (0:12.55)	1:00.42 [4] (0:12.27)	0:48.15 [3] (0:12.03)	0:36.12 [3] (0:11.97)	0:24.15 [3] (0:11.91)	0:12.24 [3] (0:12.24)		
Average Speed [km/h]	44.0	59.4	58.1	57.4	58.2	59.7	60.3	60.9	58.9		
Top Speed [km/h]	60.1	61.1	59.2	59.7	59.0	60.8	61.0	61.6	59.5		
Avg. Dist. to Rail [m]	4.5	1.3	0.6	0.4	2.1	0.6	0.8	4.2	6.3		
Avg. Stride Freq. [Hz]	2.3	2.4	2.3	2.3	2.3	2.3	2.4	2.4	2.3		
Avg. Stride Length [m]	5.5	6.9	6.9	7.0	7.0	7.2	7.1	7.1	7.0		



Report Created: Fri 24 January 2025 21:48 GMT+10

Ranking at each section and finish []

No data available at this section -0----

No data available NA



Page 8/16



Horse/Jockey Name	Security Advisor
Final Rank	5
Fastest Section Time (Section)	0:09.05 (Overall)
Top Speed [km/h] (Section)	61.6 (600m)
Race State	Finished



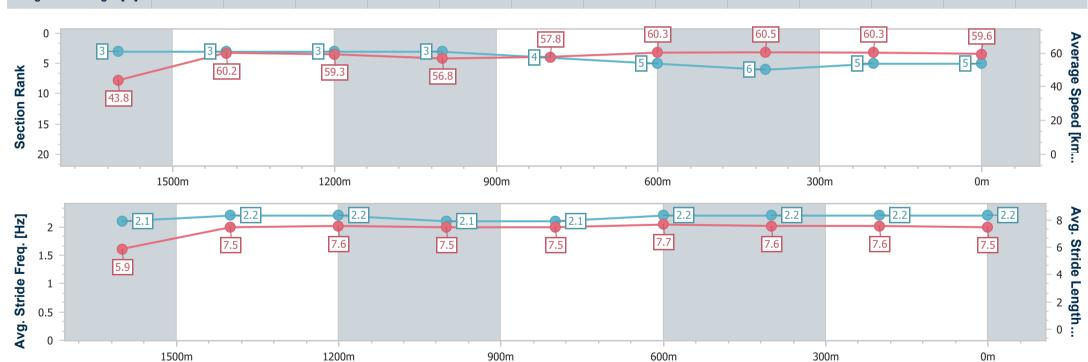
Race 4: HAPPY BIRTHDAY TARA BENCHMARK 62 Handicap - AQUIS PARK 1710m



24 January 2025 - 20:00

Track Rating: Soft 6, Weather: Overcast, Rail Position: +3m 900m-W/Post; True Remainder

Section	Overall	1600m	1400m	1200m	1000m	800m	600m	400m	200m		
Section Times	1:46.65 [5] (0:09.05)	1:37.60 [3] (0:12.18)	1:25.42 [3] (0:12.19)	1:13.23 [3] (0:12.63)	1:00.60 [3] (0:12.46)	0:48.14 [4] (0:12.01)	0:36.13 [5] (0:12.04)	0:24.09 [6] (0:12.03)	0:12.06 [5] (0:12.06)		
Average Speed [km/h]	43.8	60.2	59.3	56.8	57.8	60.3	60.5	60.3	59.6		
Top Speed [km/h]	61.4	61.4	60.5	58.9	59.4	61.1	61.6	61.2	61.0		
Avg. Dist. to Rail [m]	6.3	2.8	2.0	2.1	1.2	2.1	1.7	5.0	8.4		
Avg. Stride Freq. [Hz]	2.1	2.2	2.2	2.1	2.1	2.2	2.2	2.2	2.2		
Avg. Stride Length [m]	5.9	7.5	7.6	7.5	7.5	7.7	7.6	7.6	7.5		



Report Created: Fri 24 January 2025 21:48 GMT+10

Ranking at each section and finish []

No data available at this section -0----

No data available NA



Page 9/16



Horse/Jockey Name	Drop The Pilot
Final Rank	6
Fastest Section Time (Section)	0:09.70 (Overall)
Top Speed [km/h] (Section)	63.8 (800m)
Race State	Finished



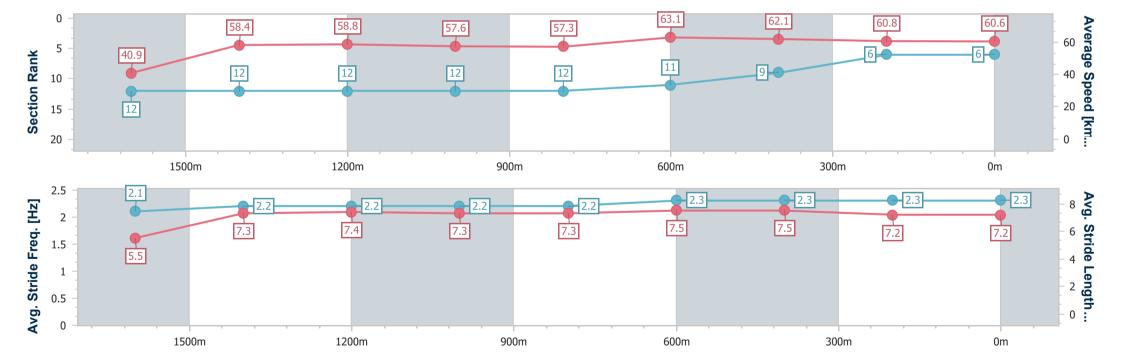
Race 4: HAPPY BIRTHDAY TARA BENCHMARK 62 Handicap - AQUIS PARK 1710m



24 January 2025 - 20:00

Track Rating: Soft 6, Weather: Overcast, Rail Position: +3m 900m-W/Post; True Remainder

Section	Overall	1600m	1400m	1200m	1000m	800m	600m	400m	200m		
Section Times	1:46.71 [6] (0:09.70)	1:37.01 [12] (0:12.55)	1:24.46 [12] (0:12.26)	1:12.20 [12] (0:12.50)	0:59.70 [12] (0:12.56)	0:47.14 [12] (0:11.54)	0:35.60 [11] (0:11.75)	0:23.85 [9] (0:11.94)	0:11.91 [6] (0:11.91)		
Average Speed [km/h]	40.9	58.4	58.8	57.6	57.3	63.1	62.1	60.8	60.6		
Top Speed [km/h]	56.0	59.1	60.1	59.1	62.2	63.8	63.3	61.2	61.1		
Avg. Dist. to Rail [m]	10.5	3.3	1.1	1.2	1.3	2.8	2.4	7.0	9.8		
Avg. Stride Freq. [Hz]	2.1	2.2	2.2	2.2	2.2	2.3	2.3	2.3	2.3		
Avg. Stride Length [m]	5.5	7.3	7.4	7.3	7.3	7.5	7.5	7.2	7.2		



Report Created: Fri 24 January 2025 21:48 GMT+10

Ranking at each section and finish []

No data available at this section -0----

No data available NA



Page 10/16



Horse/Jockey Name	lmezaaki
Final Rank	7
Fastest Section Time (Section)	0:09.47 (Overall)
Top Speed [km/h] (Section)	62.3 (800m)
Race State	Finished



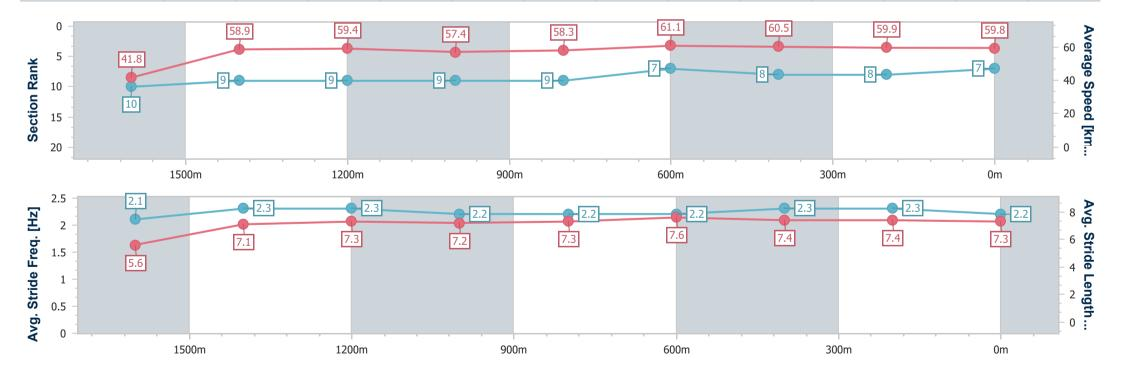
Race 4: HAPPY BIRTHDAY TARA BENCHMARK 62 Handicap - AQUIS PARK 1710m



24 January 2025 - 20:00

Track Rating: Soft 6, Weather: Overcast, Rail Position: +3m 900m-W/Post; True Remainder

Section	Overall	1600m	1400m	1200m	1000m	800m	600m	400m	200m		
Section Times	1:46.89 [7] (0:09.47)	1:37.42 [10] (0:12.44)	1:24.98 [9] (0:12.13)	1:12.85 [9] (0:12.57)	1:00.28 [9] (0:12.34)	0:47.94 [9] (0:11.82)	0:36.12 [7] (0:12.00)	0:24.12 [8] (0:12.08)	0:12.04 [8] (0:12.04)		
Average Speed [km/h]	41.8	58.9	59.4	57.4	58.3	61.1	60.5	59.9	59.8		
Top Speed [km/h]	59.7	61.1	61.1	59.5	61.2	62.3	61.8	61.0	60.9		
Avg. Dist. to Rail [m]	7.9	3.1	1.8	1.7	1.2	1.7	1.4	2.7	4.0		
Avg. Stride Freq. [Hz]	2.1	2.3	2.3	2.2	2.2	2.2	2.3	2.3	2.2		
Avg. Stride Length [m]	5.6	7.1	7.3	7.2	7.3	7.6	7.4	7.4	7.3		



Report Created: Fri 24 January 2025 21:48 GMT+10

Ranking at each section and finish []

No data available at this section -0----

No data available NA



Page 11/16



Horse/Jockey Name	Podcast
Final Rank	8
Fastest Section Time (Section)	0:09.48 (Overall)
Top Speed [km/h] (Section)	63.0 (600m)
Race State	Finished



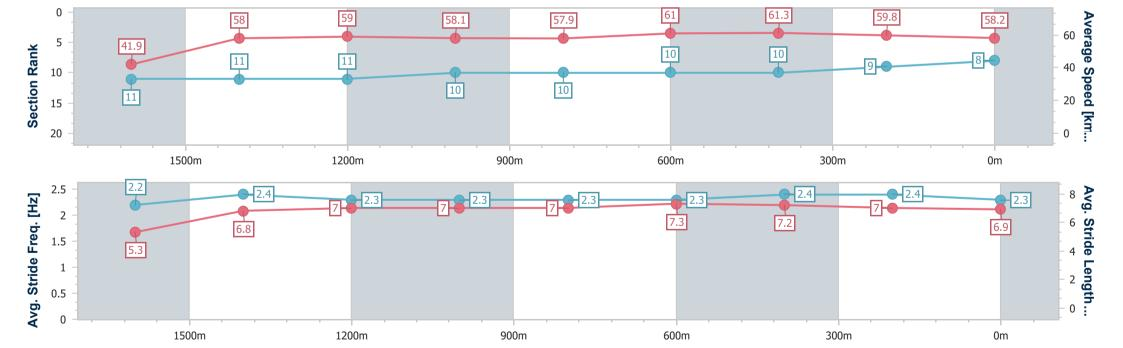
Race 4: HAPPY BIRTHDAY TARA BENCHMARK 62 Handicap - AQUIS PARK 1710m



24 January 2025 - 20:00

Track Rating: Soft 6, Weather: Overcast, Rail Position: +3m 900m-W/Post; True Remainder

Section	Overall	1600m	1400m	1200m	1000m	800m	600m	400m	200m		
Section Times	1:47.36 [8] (0:09.48)	1:37.88 [11] (0:12.65)	1:25.23 [11] (0:12.27)	1:12.96 [11] (0:12.39)	1:00.57 [10] (0:12.42)	0:48.15 [10] (0:11.86)	0:36.29 [10] (0:11.83)	0:24.46 [10] (0:12.06)	0:12.40 [9] (0:12.40)		
Average Speed [km/h]	41.9	58.0	59.0	58.1	57.9	61.0	61.3	59.8	58.2		
Top Speed [km/h]	57.8	59.5	60.5	60.3	61.9	62.6	63.0	60.5	59.3		
Avg. Dist. to Rail [m]	8.9	3.6	2.0	2.5	1.2	1.6	1.0	1.9	3.0		
Avg. Stride Freq. [Hz]	2.2	2.4	2.3	2.3	2.3	2.3	2.4	2.4	2.3		
Avg. Stride Length [m]	5.3	6.8	7.0	7.0	7.0	7.3	7.2	7.0	6.9		



Report Created: Fri 24 January 2025 21:48 GMT+10

Ranking at each section and finish []

No data available at this section -0----

No data available NA



Page 12/16



Horse/Jockey Name	Highland Hill
Final Rank	9
Fastest Section Time (Section)	0:09.47 (Overall)
Top Speed [km/h] (Section)	62.2 (1000m)
Race State	Finished



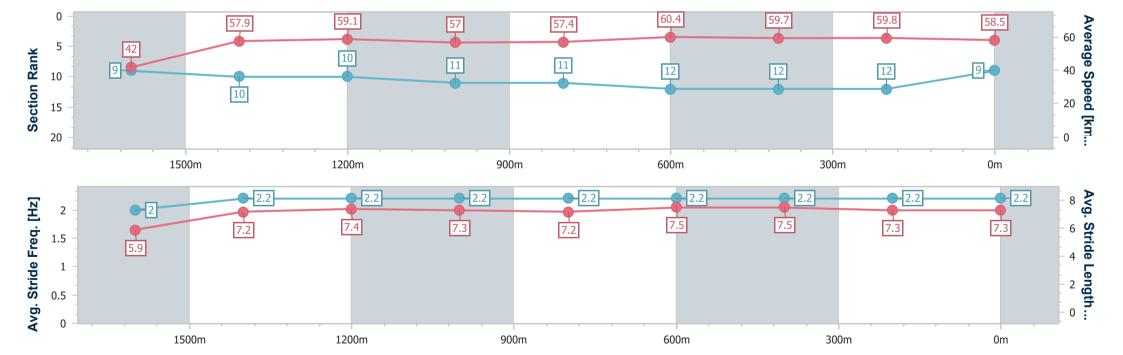
Race 4: HAPPY BIRTHDAY TARA BENCHMARK 62 Handicap - AQUIS PARK 1710m



24 January 2025 - 20:00

Track Rating: Soft 6, Weather: Overcast, Rail Position: +3m 900m-W/Post; True Remainder

Section	Overall	1600m	1400m	1200m	1000m	800m	600m	400m	200m		
Section Times	1:47.75 [9] (0:09.47)	1:38.28 [9] (0:12.54)	1:25.74 [10] (0:12.22)	1:13.52 [10] (0:12.61)	1:00.91 [11] (0:12.43)	0:48.48 [11] (0:11.94)	0:36.54 [12] (0:12.08)	0:24.46 [12] (0:12.14)	0:12.32 [12] (0:12.32)		
Average Speed [km/h]	42.0	57.9	59.1	57.0	57.4	60.4	59.7	59.8	58.5		
Top Speed [km/h]	59.4	59.5	60.0	58.9	62.2	62.2	60.8	61.7	59.4		
Avg. Dist. to Rail [m]	4.6	2.1	0.4	0.5	1.5	0.4	0.7	6.3	7.7		
Avg. Stride Freq. [Hz]	2.0	2.2	2.2	2.2	2.2	2.2	2.2	2.2	2.2		
Avg. Stride Length [m]	5.9	7.2	7.4	7.3	7.2	7.5	7.5	7.3	7.3		



Report Created: Fri 24 January 2025 21:48 GMT+10

Ranking at each section and finish [] No data available at this section

No data available NA

-0----





Horse/Jockey Name	Gracie Blue
Final Rank	10
Fastest Section Time (Section)	0:09.17 (Overall)
Top Speed [km/h] (Section)	62.3 (600m)
Race State	Finished



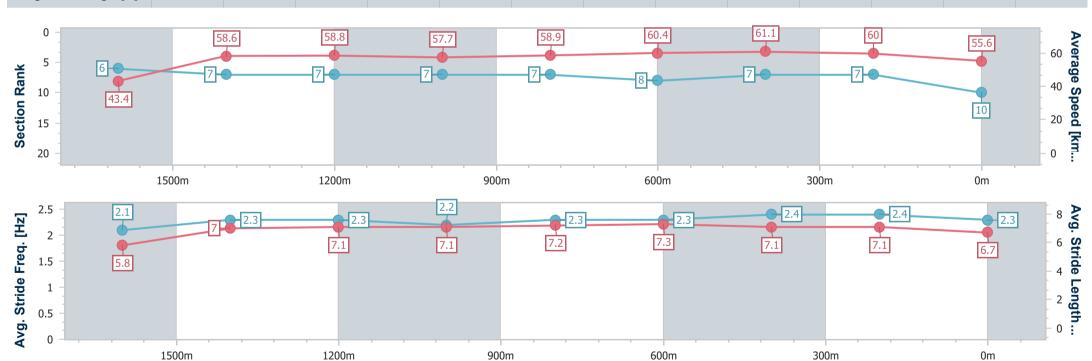
Race 4: HAPPY BIRTHDAY TARA BENCHMARK 62 Handicap - AQUIS PARK 1710m



24 January 2025 - 20:00

Track Rating: Soft 6, Weather: Overcast, Rail Position: +3m 900m-W/Post; True Remainder

Section	Overall	1600m	1400m	1200m	1000m	800m	600m	400m	200m		
Section Times	1:47.78 [10] (0:09.17)	1:38.61 [6] (0:12.40)	1:26.21 [7] (0:12.30)	1:13.91 [7] (0:12.49)	1:01.42 [7] (0:12.33)	0:49.09 [7] (0:12.09)	0:37.00 [8] (0:11.94)	0:25.06 [7] (0:12.11)	0:12.95 [7] (0:12.95)		
Average Speed [km/h]	43.4	58.6	58.8	57.7	58.9	60.4	61.1	60.0	55.6		
Top Speed [km/h]	58.0	59.7	59.9	58.7	61.3	61.2	62.3	61.1	57.7		
Avg. Dist. to Rail [m]	5.0	2.2	2.9	2.9	1.4	3.4	2.9	6.2	6.6		
Avg. Stride Freq. [Hz]	2.1	2.3	2.3	2.2	2.3	2.3	2.4	2.4	2.3		
Avg. Stride Length [m]	5.8	7.0	7.1	7.1	7.2	7.3	7.1	7.1	6.7		



Report Created: Fri 24 January 2025 21:48 GMT+10

Ranking at each section and finish []

No data available at this section -0----

No data available NA



Page 14/16



Horse/Jockey Name	Autora
Final Rank	11
Fastest Section Time (Section)	0:09.32 (Overall)
Top Speed [km/h] (Section)	61.9 (1000m)
Race State	Finished



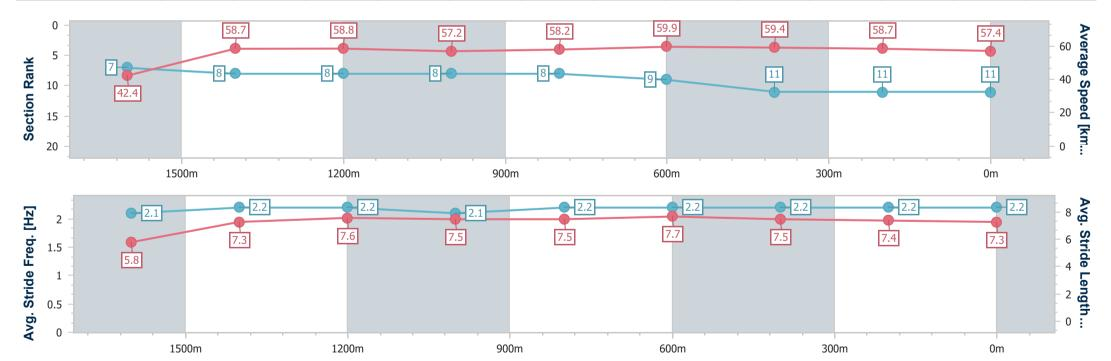
Race 4: HAPPY BIRTHDAY TARA BENCHMARK 62 Handicap - AQUIS PARK 1710m



24 January 2025 - 20:00

Track Rating: Soft 6, Weather: Overcast, Rail Position: +3m 900m-W/Post; True Remainder

Section	Overall	1600m	1400m	1200m	1000m	800m	600m	400m	200m		
Section Times	1:47.86 [11] (0:09.32)	1:38.54 [7] (0:12.38)	1:26.16 [8] (0:12.24)	1:13.92 [8] (0:12.59)	1:01.33 [8] (0:12.31)	0:49.02 [8] (0:12.08)	0:36.94 [9] (0:12.11)	0:24.83 [11] (0:12.31)	0:12.52 [11] (0:12.52)		
Average Speed [km/h]	42.4	58.7	58.8	57.2	58.2	59.9	59.4	58.7	57.4		
Top Speed [km/h]	58.6	60.0	59.6	58.9	61.9	60.5	60.0	59.8	59.7		
Avg. Dist. to Rail [m]	1.4	1.5	0.9	0.9	1.3	1.1	0.5	2.2	4.7		
Avg. Stride Freq. [Hz]	2.1	2.2	2.2	2.1	2.2	2.2	2.2	2.2	2.2		
Avg. Stride Length [m]	5.8	7.3	7.6	7.5	7.5	7.7	7.5	7.4	7.3		



Report Created: Fri 24 January 2025 21:48 GMT+10

Ranking at each section and finish []

No data available at this section -0----

No data available NA



Page 15/16



Horse/Jockey Name	Neoclassicism
Final Rank	12
Fastest Section Time (Section)	0:09.11 (Overall)
Top Speed [km/h] (Section)	61.9 (1600m)
Race State	Finished



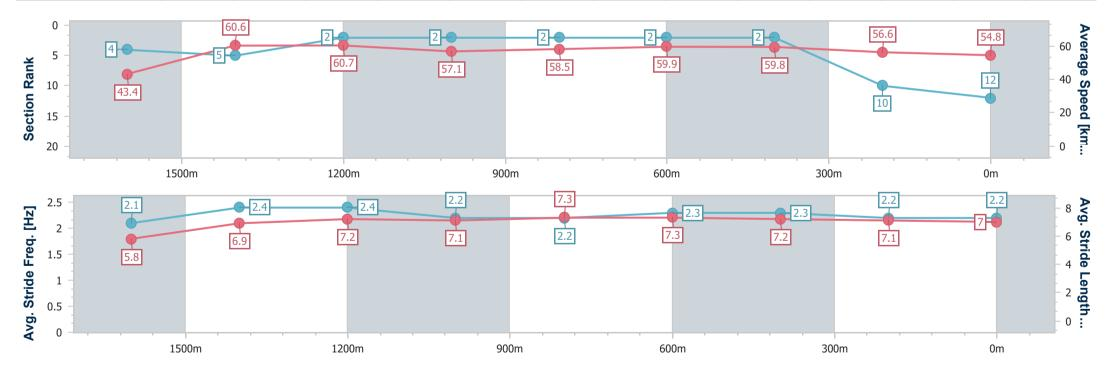
Race 4: HAPPY BIRTHDAY TARA BENCHMARK 62 Handicap - AQUIS PARK 1710m



24 January 2025 - 20:00

Track Rating: Soft 6, Weather: Overcast, Rail Position: +3m 900m-W/Post; True Remainder

Section	Overall	1600m	1400m	1200m	1000m	800m	600m	400m	200m		
Section Times	1:48.11 [12] (0:09.11)	1:39.00 [4] (0:12.28)	1:26.72 [5] (0:11.96)	1:14.76 [2] (0:12.57)	1:02.19 [2] (0:12.35)	0:49.84 [2] (0:12.02)	0:37.82 [2] (0:11.94)	0:25.88 [2] (0:12.74)	0:13.14 [10] (0:13.14)		
Average Speed [km/h]	43.4	60.6	60.7	57.1	58.5	59.9	59.8	56.6	54.8		
Top Speed [km/h]	58.9	61.9	61.7	60.2	59.4	60.3	60.3	58.4	56.5		
Avg. Dist. to Rail [m]	12.6	6.2	3.7	3.7	0.9	0.5	1.4	2.9	6.1		
Avg. Stride Freq. [Hz]	2.1	2.4	2.4	2.2	2.2	2.3	2.3	2.2	2.2		
Avg. Stride Length [m]	5.8	6.9	7.2	7.1	7.3	7.3	7.2	7.1	7.0		



Report Created: Fri 24 January 2025 21:48 GMT+10

Ranking at each section and finish []

No data available at this section -0----

No data available NA



Page 16/16



#### Race 5: GOLD COAST MAYOR'S VASE - 2050m



24 January 2025 - 20:30

Track Rating: Soft 6, Weather: Overcast, Rail Position: +3m 900m-W/Post; True Remainder

Section Field		5				Overall 2:07.11 (0:17.23)	1800m 1:49.88 (0:12.25)	1600m 1:37.63 (0:12.47)	1400m 1:25.16 (0:12.40)	1200m 1:12.76 (0:12.41)	1000m 1:00.35 (0:12.35)	800m 0:48.00 (0:12.07)	Last 600m 0:35.93	
Rank	TAB	B Horse/Jockey	Barrier	Top Speed [km/h]	Fastest Section									Distance Travelled [m]
1	11	QUEEN AIR	1	62.7	0:11.75	2:07.11 [1]	1:49.88 [1]	1:37.50 [2]	1:24.88 [4]	1:12.46 [4]	1:00.01 [3]	0:47.67 [3]	0:35.69	
		Angela Jones		400m	400m	(0:17.23)	(0:12.38)	(0:12.62)	(0:12.42)	(0:12.45)	(0:12.34)	(0:11.98)		
2	9	DIABLO BOLT	10	63.4	0:11.60	2:07.35 [2]	1:49.05 [10]	1:36.53 [10]	1:24.01 [10]	1:11.65 [10]	0:59.29 [10]	0:47.14 [10]	0:35.45	+8
		Ron Stewart		600m	400m	(0:18.30)	(0:12.52)	(0:12.52)	(0:12.36)	(0:12.36)	(0:12.15)	(0:11.69)		
3	10	ROGUE BEAR	4	62.3	0:12.00	2:07.47 [3]	1:50.10 [3]	1:37.99 [1]	1:25.52 [1]	1:13.12 [1]	1:00.71 [1]	0:48.36 [1]	0:36.29	+1
		Samantha Collett		1800m	600m	(0:17.37)	(0:12.11)	(0:12.47)	(0:12.40)	(0:12.41)	(0:12.35)	(0:12.07)		
4	3	DUNE FORTY FIVE	6	61.5	0:11.99	2:07.49 [4]	1:50.06 [4]	1:37.87 [3]	1:25.46 [2]	1:13.12 [2]	1:00.62 [2]	0:48.25 [2]	0:36.25	+10
		Nikita Beriman		800m	400m	(0:17.43)	(0:12.19)	(0:12.41)	(0:12.34)	(0:12.50)	(0:12.37)	(0:12.00)		
5	6	WAPITI	2	62.3	0:11.83	2:07.60 [5]	1:50.09 [5]	1:37.67 [6]	1:25.07 [6]	1:12.54 [6]	1:00.12 [6]	0:47.87 [5]	0:35.90	+1
		Cody Collis		Overall	400m	(0:17.51)	(0:12.42)	(0:12.60)	(0:12.53)	(0:12.42)	(0:12.25)	(0:11.97)		
6	7	LINTHORPE LAD	8	62.4	0:11.66	2:07.71 [6]	1:49.88 [8]	1:37.52 [7]	1:24.96 [7]	1:12.41 [8]	0:59.94 [8]	0:47.71 [8]	0:35.70	-4
		Taylor Marshall		600m	600m	(0:17.83)	(0:12.36)	(0:12.56)	(0:12.55)	(0:12.47)	(0:12.23)	(0:12.01)		
7	4	BROOKHAVEN	9	62.9	0:11.82	2:07.83 [7]	1:49.83 [9]	1:37.28 [9]	1:24.76 [9]	1:12.45 [9]	1:00.00 [9]	0:47.87 [7]	0:36.05	+8
		Cejay Graham		800m	800m	(0:18.00)	(0:12.55)	(0:12.52)	(0:12.31)	(0:12.45)	(0:12.13)	(0:11.82)		
8	1	RED WAVE	7	62.9	0:11.71	2:08.09 [8]	1:50.27 [7]	1:37.84 [8]	1:25.29 [8]	1:12.89 [7]	1:00.45 [7]	0:48.07 [9]	0:35.80	+7
		Ryan Maloney		600m	600m	(0:17.82)	(0:12.43)	(0:12.55)	(0:12.40)	(0:12.44)	(0:12.38)	(0:12.27)		
9	5	STUCK WITH YOU	3	63.3	0:12.04	2:09.71 [9]	1:52.38 [2]	1:40.06 [4]	1:27.55 [3]	1:15.07 [3]	1:02.53 [4]	0:50.14 [4]	0:38.10	+8
		Kyle Wilson-Taylor		Overall	800m	(0:17.33)	(0:12.32)	(0:12.51)	(0:12.48)	(0:12.54)	(0:12.39)	(0:12.04)		
10	13	STPETERSCATHEDRAL	5	61.7	0:12.26	2:13.31 [10]	1:55.71 [6]	1:43.45 [5]	1:30.89 [5]	1:18.46 [5]	1:05.94 [5]	0:53.45 [6]	0:41.10	+7
		Dale Smith		Overall	1800m	(0:17.60)	(0:12.26)	(0:12.56)	(0:12.43)	(0:12.52)	(0:12.49)	(0:12.35)		

Scratched: Applications (#12), Almania (#2), Roller Coaster (#8)

Report Created: Fri 24 January 2025 21:48 GMT+1 (Note: Timing is based on position data)

[] Ranking at each section and finish .:--.- No data available at this section

NA No data available

SCN Saddle cloth number
DNF Did not finish
DNT Did not track



Page 1/12



#### Race 5: GOLD COAST MAYOR'S VASE - 2050m



24 January 2025 - 20:30

Track Rating: Soft 6, Weather: Overcast, Rail Position: +3m 900m-W/Post; True Remainder

Section Field		3				600m 0:35.93 (0:12.00)	400m 0:23.93 (0:11.99)	200m 0:11.94 (0:11.94)		Last 600 0:35.9	
Rank	TAB	B Horse/Jockey	Barrier	Top Speed [km/h]	Fastest Section				Margin		Distance Travelled [m]
1	11	QUEEN AIR	1	62.7	0:11.75	0:35.69 [3]	0:23.66 [3]	0:11.91 [2]	2:07.11	0:35.6	9
		Angela Jones		400m	400m	(0:12.03)	(0:11.75)	(0:11.91)			
2	9	DIABLO BOLT	10	63.4	0:11.60	0:35.45 [7]	0:23.78 [4]	0:12.18 [1]	1.3L	0:35.4	5 +8
		Ron Stewart		600m	400m	(0:11.67)	(0:11.60)	(0:12.18)			
3	10	ROGUE BEAR	4	62.3	0:12.00	0:36.29 [1]	0:24.29 [1]	0:12.26 [3]	1.8L	0:36.2	9 +1
		Samantha Collett		1800m	600m	(0:12.00)	(0:12.03)	(0:12.26)			
4	3	DUNE FORTY FIVE	6	61.5	0:11.99	0:36.25 [2]	0:24.19 [2]	0:12.20 [4]	1.9L	0:36.2	5 +10
		Nikita Beriman		800m	400m	(0:12.06)	(0:11.99)	(0:12.20)			
5	6	WAPITI	2	62.3	0:11.83	0:35.90 [5]	0:24.03 [4]	0:12.20 [5]	2.4L	0:35.9	0 +1
		Cody Collis		Overall	400m	(0:11.87)	(0:11.83)	(0:12.20)			
6	7	LINTHORPE LAD	8	62.4	0:11.66	0:35.70 [8]	0:24.04 [8]	0:12.17 [6]	2.9L	0:35.7	0 -4
		Taylor Marshall		600m	600m	(0:11.66)	(0:11.87)	(0:12.17)			
7	4	BROOKHAVEN	9	62.9	0:11.82	0:36.05 [6]	0:24.19 [6]	0:12.23 [7]	3.4L	0:36.0	5 +8
		Cejay Graham		800m	800m	(0:11.86)	(0:11.96)	(0:12.23)			
8	1	RED WAVE	7	62.9	0:11.71	0:35.80 [10]	0:24.09 [9]	0:12.29 [8]	4.9L	0:35.8	0 +7
		Ryan Maloney		600m	600m	(0:11.71)	(0:11.80)	(0:12.29)			
9	5	STUCK WITH YOU	3	63.3	0:12.04	0:38.10 [4]	0:26.06 [7]	0:13.79 [9]	14.2L	0:38.1	0 +8
		Kyle Wilson-Taylor		Overall	800m	(0:12.04)	(0:12.27)	(0:13.79)			
10	13	STPETERSCATHEDRAL	5	61.7	0:12.26	0:41.10 [9]	0:28.40 [10]	0:14.86 [10]	35.2L	0:41.1	0 +7
		Dale Smith		Overall	1800m	(0:12.70)	(0:13.54)	(0:14.86)			

Scratched: Applications (#12), Almania (#2), Roller Coaster (#8)

Report Created: Fri 24 January 2025 21:48 GMT+1 (Note: Timing is based on position data)

[] Ranking at each section and finish .:-..- No data available at this section

NA

No data available at this se

SCN Saddle cloth number
DNF Did not finish
DNT Did not track





Horse/Jockey Name	Queen Air
Final Rank	1
Fastest Section Time (Section)	0:11.75 (400m)
Top Speed [km/h] (Section)	62.7 (400m)
Race State	Finished



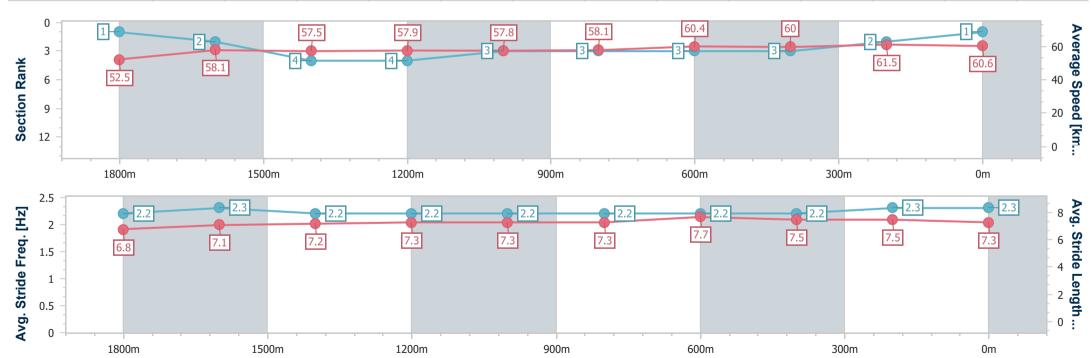
Race 5: GOLD COAST MAYOR'S VASE - 2050m



24 January 2025 - 20:30

Track Rating: Soft 6, Weather: Overcast, Rail Position: +3m 900m-W/Post; True Remainder

Section	Overall	1800m	1600m	1400m	1200m	1000m	800m	600m	400m	200m		
Section Times	2:07.11 [1] (0:17.23)	1:49.88 [1] (0:12.38)	1:37.50 [2] (0:12.62)	1:24.88 [4] (0:12.42)	1:12.46 [4] (0:12.45)	1:00.01 [3] (0:12.34)	0:47.67 [3] (0:11.98)	0:35.69 [3] (0:12.03)	0:23.66 [3] (0:11.75)	0:11.91 [2] (0:11.91)		
Average Speed [km/h]	52.5	58.1	57.5	57.9	57.8	58.1	60.4	60.0	61.5	60.6		
Top Speed [km/h]	61.9	59.3	58.3	59.0	59.0	58.6	61.5	61.1	62.7	62.0		
Avg. Dist. to Rail [m]	2.9	0.4	1.1	0.6	0.6	1.4	1.1	1.0	4.3	8.4		
Avg. Stride Freq. [Hz]	2.2	2.3	2.2	2.2	2.2	2.2	2.2	2.2	2.3	2.3		
Avg. Stride Length [m]	6.8	7.1	7.2	7.3	7.3	7.3	7.7	7.5	7.5	7.3		



Report Created: Fri 24 January 2025 21:48 GMT+10

[] Ranking at each section and finish

-:--- No data available at this section





#### 



#### Aguis Park Gold Coast QLD Professional

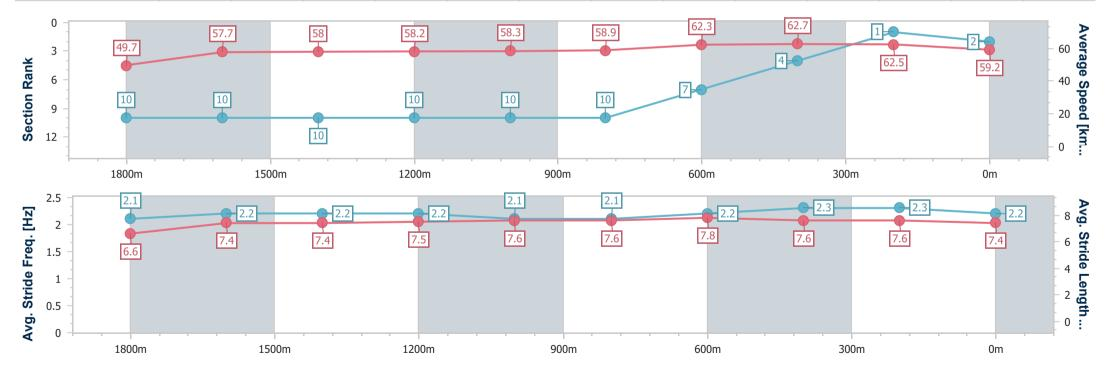
Race 5: GOLD COAST MAYOR'S VASE - 2050m



24 January 2025 - 20:30

Track Rating: Soft 6, Weather: Overcast, Rail Position: +3m 900m-W/Post; True Remainder

Section	Overall	1800m	1600m	1400m	1200m	1000m	800m	600m	400m	200m		
Section Times	2:07.35 [2] (0:18.30)	1:49.05 [10] (0:12.52)	1:36.53 [10] (0:12.52)	1:24.01 [10] (0:12.36)	1:11.65 [10] (0:12.36)	0:59.29 [10] (0:12.15)	0:47.14 [10] (0:11.69)	0:35.45 [7] (0:11.67)	0:23.78 [4] (0:11.60)	0:12.18 [1] (0:12.18)		
Average Speed [km/h]	49.7	57.7	58.0	58.2	58.3	58.9	62.3	62.7	62.5	59.2		
Top Speed [km/h]	59.3	59.2	58.5	59.4	59.6	61.4	63.4	63.4	63.0	61.4		
Avg. Dist. to Rail [m]	9.3	1.2	1.3	1.3	1.3	1.4	2.7	3.3	7.8	10.4		
Avg. Stride Freq. [Hz]	2.1	2.2	2.2	2.2	2.1	2.1	2.2	2.3	2.3	2.2		
Avg. Stride Length [m]	6.6	7.4	7.4	7.5	7.6	7.6	7.8	7.6	7.6	7.4		



Report Created: Fri 24 January 2025 21:48 GMT+10

[] Ranking at each section and finish

-:--- No data available at this section





Horse/Jockey Name	Rogue Bear
Final Rank	3
Fastest Section Time (Section)	0:12.00 (600m)
Top Speed [km/h] (Section)	62.3 (1800m)
Race State	Finished



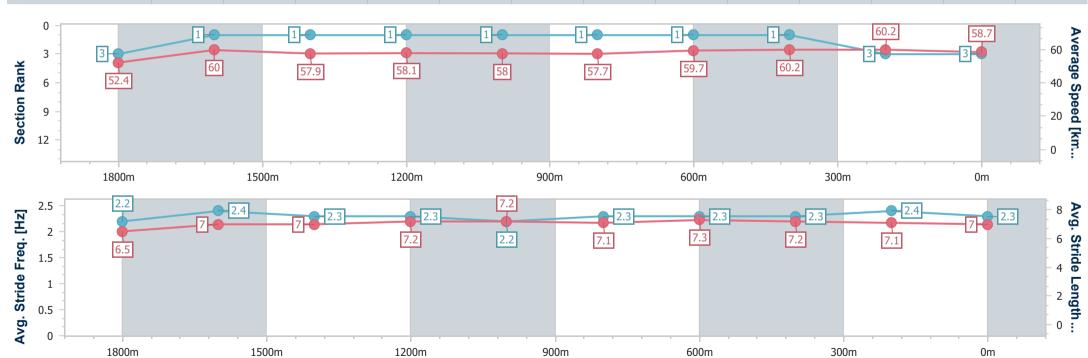
Race 5: GOLD COAST MAYOR'S VASE - 2050m



24 January 2025 - 20:30

Track Rating: Soft 6, Weather: Overcast, Rail Position: +3m 900m-W/Post; True Remainder

Section	Overall	1800m	1600m	1400m	1200m	1000m	800m	600m	400m	200m		
Section Times	2:07.47 [3] (0:17.37)	1:50.10 [3] (0:12.11)	1:37.99 [1] (0:12.47)	1:25.52 [1] (0:12.40)	1:13.12 [1] (0:12.41)	1:00.71 [1] (0:12.35)	0:48.36 [1] (0:12.07)	0:36.29 [1] (0:12.00)	0:24.29 [1] (0:12.03)	0:12.26 [3] (0:12.26)		
Average Speed [km/h]	52.4	60.0	57.9	58.1	58.0	57.7	59.7	60.2	60.2	58.7		
Top Speed [km/h]	61.4	62.3	60.0	59.3	58.7	58.8	60.6	61.1	61.0	59.7		
Avg. Dist. to Rail [m]	5.7	2.7	1.0	0.3	0.3	1.9	0.8	0.7	4.7	7.9		
Avg. Stride Freq. [Hz]	2.2	2.4	2.3	2.3	2.2	2.3	2.3	2.3	2.4	2.3		
Avg. Stride Length [m]	6.5	7.0	7.0	7.2	7.2	7.1	7.3	7.2	7.1	7.0		



Report Created: Fri 24 January 2025 21:48 GMT+10

[] Ranking at each section and finish

-:--- No data available at this section





# Horse/Jockey Name Final Rank Fastest Section Time (Section) Top Speed [km/h] (Section) Race State Dune Forty Five 4 61.5 (800m) Finished



#### Aguis Park Gold Coast QLD Professional

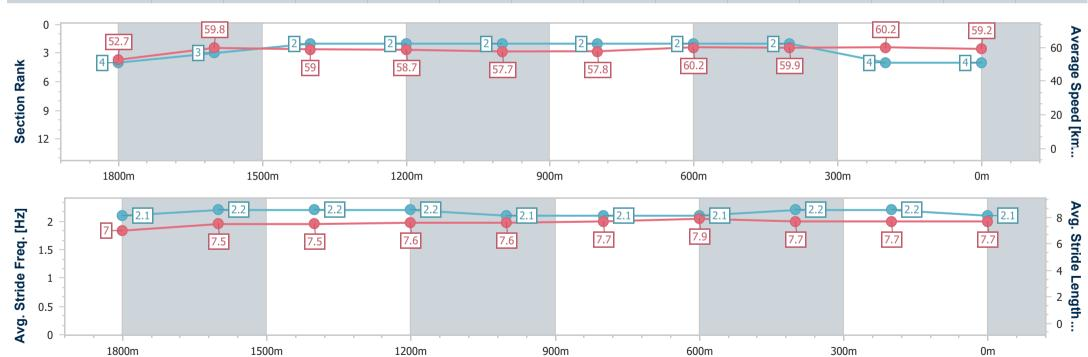
Race 5: GOLD COAST MAYOR'S VASE - 2050m



24 January 2025 - 20:30

Track Rating: Soft 6, Weather: Overcast, Rail Position: +3m 900m-W/Post; True Remainder

Section	Overall	1800m	1600m	1400m	1200m	1000m	800m	600m	400m	200m		
Section Times	2:07.49 [4] (0:17.43)	1:50.06 [4] (0:12.19)	1:37.87 [3] (0:12.41)	1:25.46 [2] (0:12.34)	1:13.12 [2] (0:12.50)	1:00.62 [2] (0:12.37)	0:48.25 [2] (0:12.00)	0:36.25 [2] (0:12.06)	0:24.19 [2] (0:11.99)	0:12.20 [4] (0:12.20)		
Average Speed [km/h]	52.7	59.8	59.0	58.7	57.7	57.8	60.2	59.9	60.2	59.2		
Top Speed [km/h]	60.7	60.7	59.4	59.1	59.1	58.8	61.5	60.6	61.3	59.8		
Avg. Dist. to Rail [m]	7.2	3.7	3.3	2.3	1.4	1.2	0.9	0.9	5.0	8.5		
Avg. Stride Freq. [Hz]	2.1	2.2	2.2	2.2	2.1	2.1	2.1	2.2	2.2	2.1		
Avg. Stride Length [m]	7.0	7.5	7.5	7.6	7.6	7.7	7.9	7.7	7.7	7.7		



Report Created: Fri 24 January 2025 21:48 GMT+10

[] Ranking at each section and finish

-:--- No data available at this section

NA No data available



Page 6/12



Horse/Jockey Name	Wapiti
Final Rank	5
Fastest Section Time (Section)	0:11.83 (400m)
Top Speed [km/h] (Section)	62.3 (Overall)
Race State	Finished



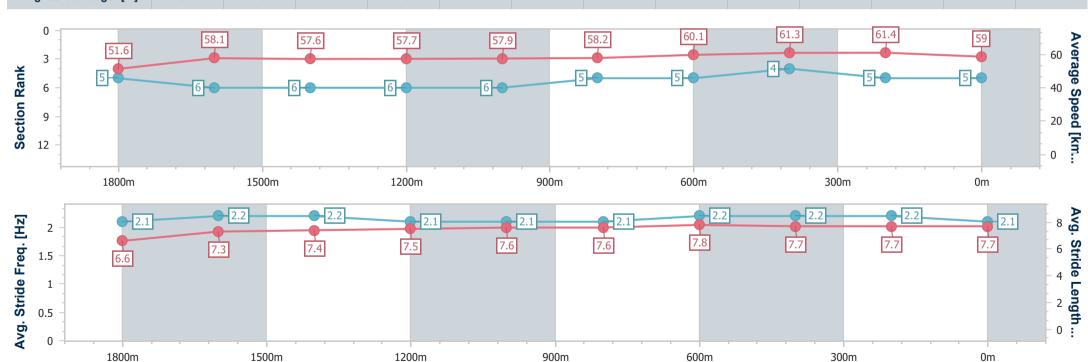
Race 5: GOLD COAST MAYOR'S VASE - 2050m



24 January 2025 - 20:30

Track Rating: Soft 6, Weather: Overcast, Rail Position: +3m 900m-W/Post; True Remainder

Section	Overall	1800m	1600m	1400m	1200m	1000m	800m	600m	400m	200m		
Section Times	2:07.60 [5] (0:17.51)	1:50.09 [5] (0:12.42)	1:37.67 [6] (0:12.60)	1:25.07 [6] (0:12.53)	1:12.54 [6] (0:12.42)	1:00.12 [6] (0:12.25)	0:47.87 [5] (0:11.97)	0:35.90 [5] (0:11.87)	0:24.03 [4] (0:11.83)	0:12.20 [5] (0:12.20)		
Average Speed [km/h]	51.6	58.1	57.6	57.7	57.9	58.2	60.1	61.3	61.4	59.0		
Top Speed [km/h]	62.3	59.1	58.3	58.3	58.9	58.9	61.6	62.1	62.1	60.2		
Avg. Dist. to Rail [m]	3.8	0.8	1.4	0.7	0.5	1.8	0.3	2.2	6.6	9.7		
Avg. Stride Freq. [Hz]	2.1	2.2	2.2	2.1	2.1	2.1	2.2	2.2	2.2	2.1		
Avg. Stride Length [m]	6.6	7.3	7.4	7.5	7.6	7.6	7.8	7.7	7.7	7.7		



Report Created: Fri 24 January 2025 21:48 GMT+10

[] Ranking at each section and finish

-:--- No data available at this section





Horse/Jockey Name	Linthorpe Lad
Final Rank	6
Fastest Section Time (Section)	0:11.66 (600m)
Top Speed [km/h] (Section)	62.4 (600m)
Race State	Finished



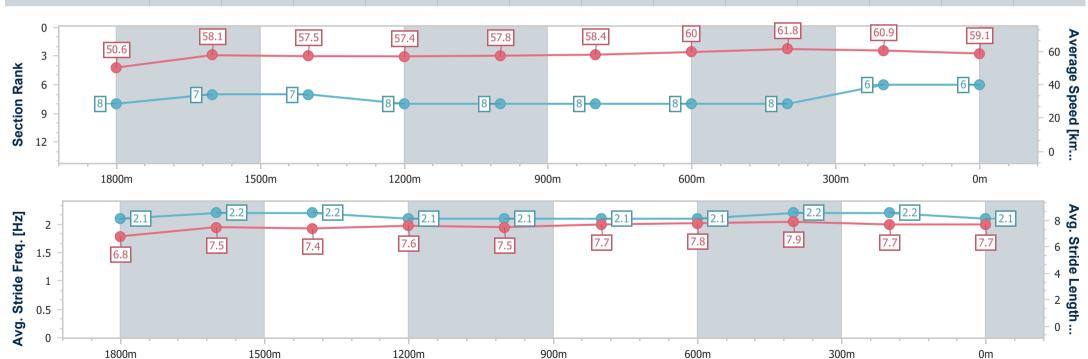
Race 5: GOLD COAST MAYOR'S VASE - 2050m



24 January 2025 - 20:30

Track Rating: Soft 6, Weather: Overcast, Rail Position: +3m 900m-W/Post; True Remainder

Section	Overall	1800m	1600m	1400m	1200m	1000m	800m	600m	400m	200m		
Section Times	2:07.71 [6] (0:17.83)	1:49.88 [8] (0:12.36)	1:37.52 [7] (0:12.56)	1:24.96 [7] (0:12.55)	1:12.41 [8] (0:12.47)	0:59.94 [8] (0:12.23)	0:47.71 [8] (0:12.01)	0:35.70 [8] (0:11.66)	0:24.04 [8] (0:11.87)	0:12.17 [6] (0:12.17)		
Average Speed [km/h]	50.6	58.1	57.5	57.4	57.8	58.4	60.0	61.8	60.9	59.1		
Top Speed [km/h]	60.5	58.9	58.7	58.6	59.1	60.4	61.6	62.4	61.3	59.8		
Avg. Dist. to Rail [m]	6.4	0.5	0.7	0.7	0.8	1.4	0.6	0.3	2.5	5.3		
Avg. Stride Freq. [Hz]	2.1	2.2	2.2	2.1	2.1	2.1	2.1	2.2	2.2	2.1		
Avg. Stride Length [m]	6.8	7.5	7.4	7.6	7.5	7.7	7.8	7.9	7.7	7.7		



Report Created: Fri 24 January 2025 21:48 GMT+10

[] Ranking at each section and finish

-:--- No data available at this section

NA No data available



Page 8/12



Horse/Jockey Name	Brookhaven
Final Rank	7
Fastest Section Time (Section)	0:11.82 (800m)
Top Speed [km/h] (Section)	62.9 (800m)
Race State	Finished



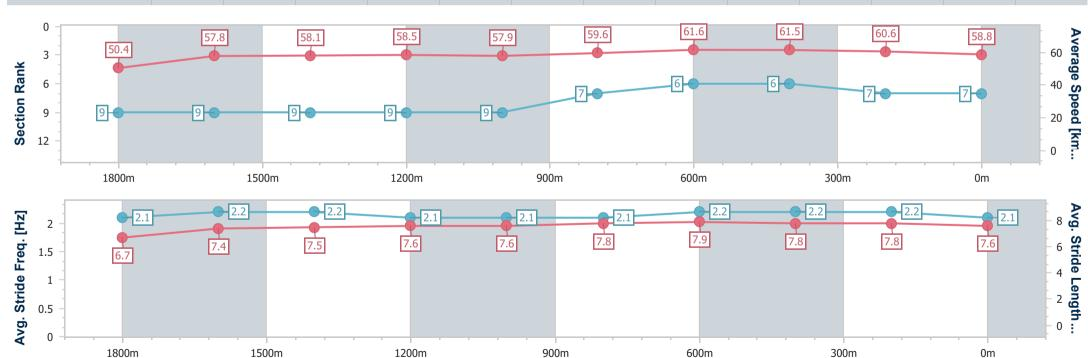
Race 5: GOLD COAST MAYOR'S VASE - 2050m



24 January 2025 - 20:30

Track Rating: Soft 6, Weather: Overcast, Rail Position: +3m 900m-W/Post; True Remainder

Section	Overall	1800m	1600m	1400m	1200m	1000m	800m	600m	400m	200m		
Section Times	2:07.83 [7] (0:18.00)	1:49.83 [9] (0:12.55)	1:37.28 [9] (0:12.52)	1:24.76 [9] (0:12.31)	1:12.45 [9] (0:12.45)	1:00.00 [9] (0:12.13)	0:47.87 [7] (0:11.82)	0:36.05 [6] (0:11.86)	0:24.19 [6] (0:11.96)	0:12.23 [7] (0:12.23)		
Average Speed [km/h]	50.4	57.8	58.1	58.5	57.9	59.6	61.6	61.5	60.6	58.8		
Top Speed [km/h]	60.3	59.1	58.8	59.5	59.2	61.4	62.9	62.2	61.2	60.0		
Avg. Dist. to Rail [m]	8.3	1.7	2.2	2.0	1.8	1.5	2.8	2.4	6.9	10.7		
Avg. Stride Freq. [Hz]	2.1	2.2	2.2	2.1	2.1	2.1	2.2	2.2	2.2	2.1		
Avg. Stride Length [m]	6.7	7.4	7.5	7.6	7.6	7.8	7.9	7.8	7.8	7.6		



Report Created: Fri 24 January 2025 21:48 GMT+10

[] Ranking at each section and finish

-:--- No data available at this section

NA No data available



Page 9/12



Horse/Jockey Name	Red Wave
Final Rank	8
Fastest Section Time (Section)	0:11.71 (600m)
Top Speed [km/h] (Section)	62.9 (600m)
Race State	Finished



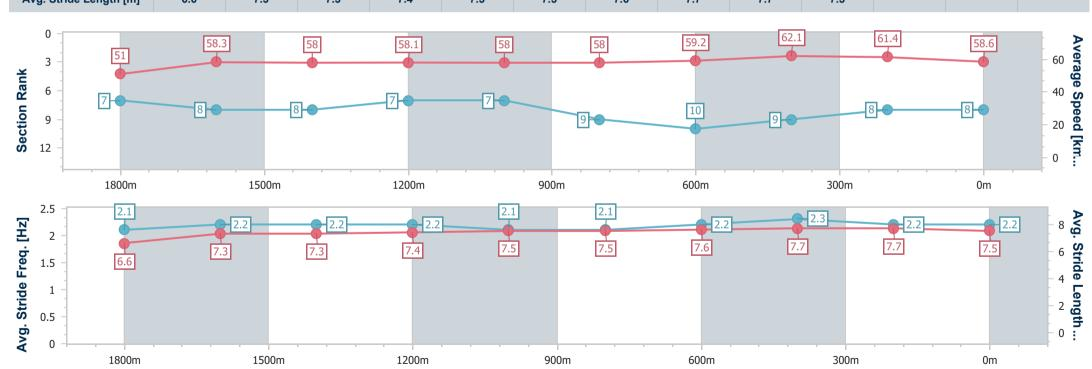
Race 5: GOLD COAST MAYOR'S VASE - 2050m



24 January 2025 - 20:30

Track Rating: Soft 6, Weather: Overcast, Rail Position: +3m 900m-W/Post; True Remainder

Section	Overall	1800m	1600m	1400m	1200m	1000m	800m	600m	400m	200m		
Section Times	2:08.09 [8] (0:17.82)	1:50.27 [7] (0:12.43)	1:37.84 [8] (0:12.55)	1:25.29 [8] (0:12.40)	1:12.89 [7] (0:12.44)	1:00.45 [7] (0:12.38)	0:48.07 [9] (0:12.27)	0:35.80 [10] (0:11.71)	0:24.09 [9] (0:11.80)	0:12.29 [8] (0:12.29)		
Average Speed [km/h]	51.0	58.3	58.0	58.1	58.0	58.0	59.2	62.1	61.4	58.6		
Top Speed [km/h]	59.2	58.9	59.0	59.3	59.2	59.7	61.3	62.9	62.2	60.5		
Avg. Dist. to Rail [m]	7.1	1.7	2.0	1.5	1.6	1.1	2.1	1.8	7.4	9.7		
Avg. Stride Freq. [Hz]	2.1	2.2	2.2	2.2	2.1	2.1	2.2	2.3	2.2	2.2		
Avg. Stride Length [m]	6.6	7.3	7.3	7.4	7.5	7.5	7.6	7.7	7.7	7.5		



Report Created: Fri 24 January 2025 21:48 GMT+10

[] Ranking at each section and finish

-:--- No data available at this section





Horse/Jockey Name	Stuck With You
Final Rank	9
Fastest Section Time (Section)	0:12.04 (800m)
Top Speed [km/h] (Section)	63.3 (Overall)
Race State	Finished



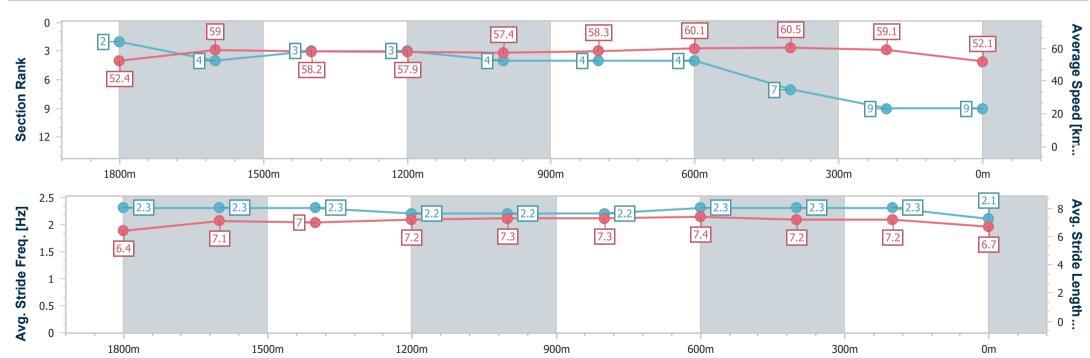
Race 5: GOLD COAST MAYOR'S VASE - 2050m



24 January 2025 - 20:30

Track Rating: Soft 6, Weather: Overcast, Rail Position: +3m 900m-W/Post; True Remainder

Section	Overall	1800m	1600m	1400m	1200m	1000m	800m	600m	400m	200m		
Section Times	2:09.71 [9] (0:17.33)	1:52.38 [2] (0:12.32)	1:40.06 [4] (0:12.51)	1:27.55 [3] (0:12.48)	1:15.07 [3] (0:12.54)	1:02.53 [4] (0:12.39)	0:50.14 [4] (0:12.04)	0:38.10 [4] (0:12.04)	0:26.06 [7] (0:12.27)	0:13.79 [9] (0:13.79)		
Average Speed [km/h]	52.4	59.0	58.2	57.9	57.4	58.3	60.1	60.5	59.1	52.1		
Top Speed [km/h]	63.3	59.8	59.2	58.9	58.2	59.6	61.4	61.8	60.6	56.4		
Avg. Dist. to Rail [m]	4.5	2.2	2.1	1.7	1.5	1.2	1.9	2.2	4.6	6.8		
Avg. Stride Freq. [Hz]	2.3	2.3	2.3	2.2	2.2	2.2	2.3	2.3	2.3	2.1		
Avg. Stride Length [m]	6.4	7.1	7.0	7.2	7.3	7.3	7.4	7.2	7.2	6.7		



Report Created: Fri 24 January 2025 21:48 GMT+10

[] Ranking at each section and finish

-:--- No data available at this section

NA No data available





Horse/Jockey Name	Stpeterscathedral
Final Rank	10
Fastest Section Time (Section)	0:12.26 (1800m)
Top Speed [km/h] (Section)	61.7 (Overall)
Race State	Finished



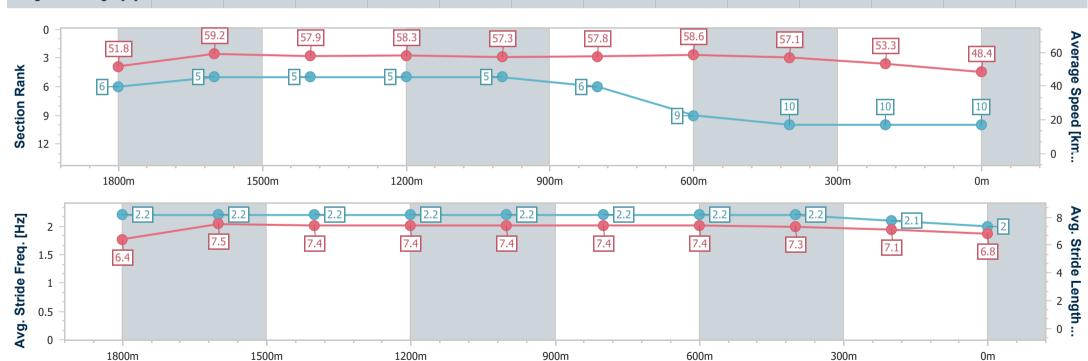
Race 5: GOLD COAST MAYOR'S VASE - 2050m



24 January 2025 - 20:30

Track Rating: Soft 6, Weather: Overcast, Rail Position: +3m 900m-W/Post; True Remainder

Section	Overall	1800m	1600m	1400m	1200m	1000m	800m	600m	400m	200m		
Section Times	2:13.31 [10] (0:17.60)	1:55.71 [6] (0:12.26)	1:43.45 [5] (0:12.56)	1:30.89 [5] (0:12.43)	1:18.46 [5] (0:12.52)	1:05.94 [5] (0:12.49)	0:53.45 [6] (0:12.35)	0:41.10 [9] (0:12.70)	0:28.40 [10] (0:13.54)	0:14.86 [10] (0:14.86)		
Average Speed [km/h]	51.8	59.2	57.9	58.3	57.3	57.8	58.6	57.1	53.3	48.4		
Top Speed [km/h]	61.7	59.6	59.2	58.7	58.6	58.6	59.4	58.1	55.2	51.3		
Avg. Dist. to Rail [m]	5.4	2.1	2.4	2.1	2.1	1.0	1.6	1.2	2.4	2.3		
Avg. Stride Freq. [Hz]	2.2	2.2	2.2	2.2	2.2	2.2	2.2	2.2	2.1	2.0		
Avg. Stride Length [m]	6.4	7.5	7.4	7.4	7.4	7.4	7.4	7.3	7.1	6.8		



Report Created: Fri 24 January 2025 21:48 GMT+10

[] Ranking at each section and finish

-:--- No data available at this section

NA No data available





## Race 6: TAB GOLDMARKET (Weights Raised 0.5kg) - 1100m



24 January 2025 - 21:00

Track Rating: Soft 6, Weather: Overcast, Rail Position: +3m 900m-W/Post; True Remainder

Section Field		5				Overall 1:03.26 (0:08.09)	1000m 0:55.17 (0:10.70)	800m 0:44.47 (0:10.56)	600m 0:33.91 (0:10.95)	400m 0:22.96 (0:11.21)	200m 0:11.75 (0:11.75)		Last 600m 0:33.91	
Rank	TAE	B Horse/Jockey	Barrier	Top Speed [km/h]	Fastest Section							Margin		Distance Travelled [m]
1	1	GOLDEN BOOM	12	69.3	0:08.09	1:03.26 [1]	0:55.17 [1]	0:44.47 [1]	0:33.91 [1]	0:22.96 [1]	0:11.75 [1]	1:03.26	0:33.91	
		Ryan Maloney		800m	Overall	(0:08.09)	(0:10.70)	(0:10.56)	(0:10.95)	(0:11.21)	(0:11.75)			
2	8	TIGER SHARK	10	68.5	0:08.35	1:03.30 [2]	0:54.95 [5]	0:44.16 [4]	0:33.54 [2]	0:22.72 [2]	0:11.62 [2]	0.2L	0:33.54	-4
		Bailey Wheeler		800m	Overall	(0:08.35)	(0:10.79)	(0:10.62)	(0:10.82)	(0:11.10)	(0:11.62)			
3	3	ALL THAT PIZZAZZ	3	69.1	0:08.31	1:03.80 [3]	0:55.49 [3]	0:44.52 [6]	0:33.85 [6]	0:22.88 [5]	0:11.73 [4]	3L	0:33.85	-2
		James Orman		800m	Overall	(0:08.31)	(0:10.97)	(0:10.67)	(0:10.97)	(0:11.15)	(0:11.73)			
4	9	APPIN GIRL	5	67.9	0:08.64	1:04.00 [4]	0:55.36 [8]	0:44.42 [8]	0:33.68 [8]	0:22.75 [7]	0:11.72 [5]	4L	0:33.68	+0
		Ron Stewart		800m	Overall	(0:08.64)	(0:10.94)	(0:10.74)	(0:10.93)	(0:11.03)	(0:11.72)			
5	5	KING KAPA	1	68.5	0:08.32	1:04.06 [5]	0:55.74 [4]	0:44.86 [5]	0:34.29 [3]	0:23.33 [3]	0:12.02 [3]	4.2L	0:34.29	-5
		Cejay Graham		800m	Overall	(0:08.32)	(0:10.88)	(0:10.57)	(0:10.96)	(0:11.31)	(0:12.02)			
6	13	SALTAIRE	7	68.1	0:08.44	1:04.09 [6]	0:55.65 [7]	0:44.68 [7]	0:33.96 [7]	0:22.77 [8]	0:11.73 [6]	4.4L	0:33.96	+5
		Emily Lang		800m	Overall	(0:08.44)	(0:10.97)	(0:10.72)	(0:11.19)	(0:11.04)	(0:11.73)			
7	10	HARDWARE LANE	8	68.9	0:08.76	1:04.26 [7]	0:55.50 [9]	0:44.56 [9]	0:33.82 [9]	0:22.75 [9]	0:11.63 [8]	5.4L	0:33.82	+2
		Mark Du Plessis		800m	Overall	(0:08.76)	(0:10.94)	(0:10.74)	(0:11.07)	(0:11.12)	(0:11.63)			
8	6	THE BOPPER	4	67.7	0:08.89	1:04.40 [8]	0:55.51 [12]	0:44.40 [12]	0:33.58 [12]	0:22.65 [12]	0:11.60 [10]	6.2L	0:33.58	+1
		Andrew Mallyon		800m	Overall	(0:08.89)	(0:11.11)	(0:10.82)	(0:10.93)	(0:11.05)	(0:11.60)			
9	14	ZOUPERB	9	69.4	0:09.04	1:04.48 [9]	0:55.44 [13]	0:44.29 [13]	0:33.65 [13]	0:22.61 [13]	0:11.67 [11]	6.6L	0:33.65	+3
		Nikita Beriman		800m	Overall	(0:09.04)	(0:11.15)	(0:10.64)	(0:11.04)	(0:10.94)	(0:11.67)			
10	4	DERRY GROVE	13	69.5	0:08.37	1:04.66 [10]	0:56.29 [6]	0:45.56 [3]	0:34.81 [5]	0:23.75 [4]	0:12.29 [7]	7.6L	0:34.81	+7
		Martin Harley		800m	Overall	(0:08.37)	(0:10.73)	(0:10.75)	(0:11.06)	(0:11.46)	(0:12.29)			

Scratched: The Big Goodbye (#2), Shalaa's Moment (#7), Party For Two (#11)

Report Created: Fri 24 January 2025 21:49 GMT+1 (Note: Timing is based on position data)

[] Ranking at each section and finish .:-..- No data available at this section

NA No data available

SCN Saddle cloth number
DNF Did not finish

**DNT** Did not track



Page 1/15



## Race 6: TAB GOLDMARKET (Weights Raised 0.5kg) - 1100m



24 January 2025 - 21:00

Track Rating: Soft 6, Weather: Overcast, Rail Position: +3m 900m-W/Post; True Remainder

Section Field		3				Overall 1:03.26 (0:08.09)	1000m 0:55.17 (0:10.70)	800m 0:44.47 (0:10.56)	600m 0:33.91 (0:10.95)	400m 0:22.96 (0:11.21)	200m 0:11.75 (0:11.75)		Last 600m 0:33.91	
Rank	TAB	B Horse/Jockey	Barrier	Top Speed [km/h]	Fastest Section							Margin		Distance Travelled [m]
11	16	FLYING BIRDS	11	67.9	0:08.78	1:04.71 [11]	0:55.93 [10]	0:44.81 [10]	0:34.01 [10]	0:22.99 [11]	0:11.81 [12]	7.8L	0:34.01	+4
		Sean Cormack		800m	Overall	(0:08.78)	(0:11.12)	(0:10.80)	(0:11.02)	(0:11.18)	(0:11.81)			
12	15	LIGHT OF BOOM	2	68.3	0:08.87	1:04.99 [12]	0:56.12 [11]	0:45.01 [11]	0:34.26 [11]	0:23.33 [10]	0:12.07 [13]	9.3L	0:34.26	-2
		Elione Chaves		800m	Overall	(0:08.87)	(0:11.11)	(0:10.75)	(0:10.93)	(0:11.26)	(0:12.07)			
13	12	BLACK ON BEAUTY	6	68.2	0:08.18	1:05.28 [13]	0:57.10 [2]	0:46.20 [2]	0:35.46 [4]	0:24.23 [6]	0:12.52 [9]	10.8L	0:35.46	+0
		Angela Jones		800m	Overall	(0:08.18)	(0:10.90)	(0:10.74)	(0:11.23)	(0:11.71)	(0:12.52)			

Scratched: The Big Goodbye (#2), Shalaa's Moment (#7), Party For Two (#11)

Report Created: Fri 24 January 2025 21:49 GMT+1 (Note: Timing is based on position data)

[] Ranking at each section and finish:---- No data available at this sectionNo data available

SCN Saddle cloth number
DNF Did not finish
DNT Did not track





Horse/Jockey Name	Golden Boom
Final Rank	1
Fastest Section Time (Section)	0:08.09 (Overall)
Top Speed [km/h] (Section)	69.3 (800m)
Race State	Finished



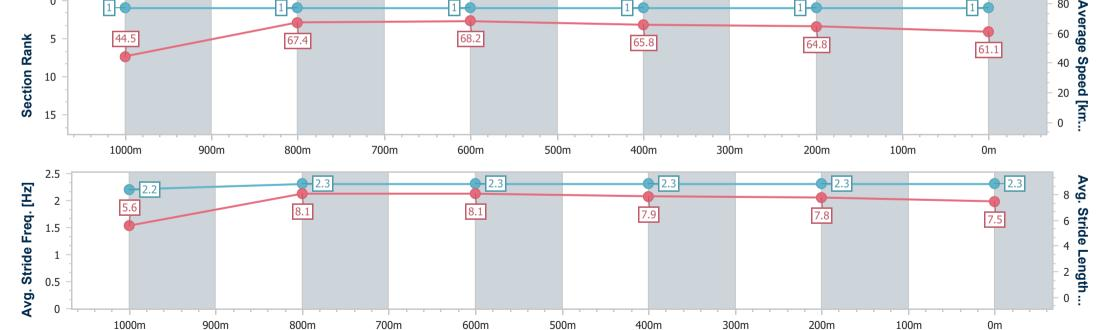
Race 6: TAB GOLDMARKET (Weights Raised 0.5kg) - 1100m



24 January 2025 - 21:00

Track Rating: Soft 6, Weather: Overcast, Rail Position: +3m 900m-W/Post; True Remainder

Section	Overall	1000m	800m	600m	400m	200m			
Section Times	1:03.26 [1] (0:08.09)	0:55.17 [1] (0:10.70)	0:44.47 [1] (0:10.56)	0:33.91 [1] (0:10.95)	0:22.96 [1] (0:11.21)	0:11.75 [1] (0:11.75)			
Average Speed [km/h]	44.5	67.4	68.2	65.8	64.8	61.1			
Top Speed [km/h]	65.4	68.5	69.3	67.0	65.2	64.1			
Avg. Dist. to Rail [m]	10.2	1.4	0.4	1.1	4.1	6.7			
Avg. Stride Freq. [Hz]	2.2	2.3	2.3	2.3	2.3	2.3			
Avg. Stride Length [m]	5.6	8.1	8.1	7.9	7.8	7.5			
0 -									- 20



Report Created: Fri 24 January 2025 21:49 GMT+10

[] Ranking at each section and finish

-:--- No data available at this section

NA No data available



Page 3/15



Horse/Jockey Name	Tiger Shark
Final Rank	2
Fastest Section Time (Section)	0:08.35 (Overall)
Top Speed [km/h] (Section)	68.5 (800m)
Race State	Finished



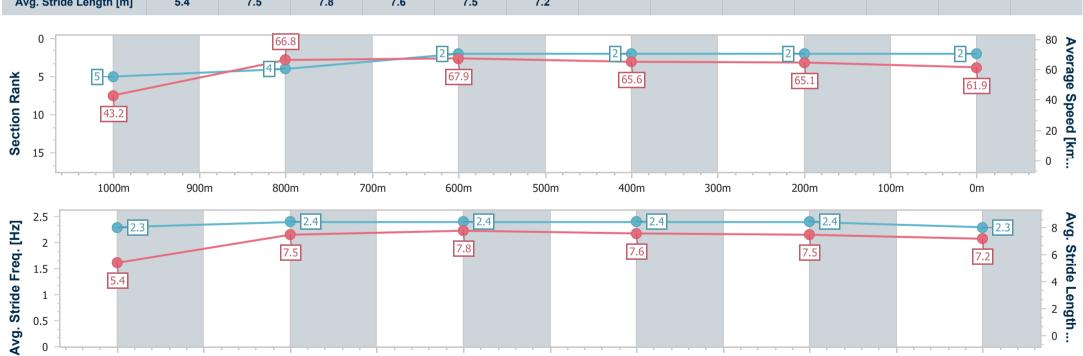
Race 6: TAB GOLDMARKET (Weights Raised 0.5kg) - 1100m



24 January 2025 - 21:00

Track Rating: Soft 6, Weather: Overcast, Rail Position: +3m 900m-W/Post; True Remainder

Section	Overall	1000m	800m	600m	400m	200m
Section Times	1:03.30 [2] (0:08.35)	0:54.95 [5] (0:10.79)	0:44.16 [4] (0:10.62)	0:33.54 [2] (0:10.82)	0:22.72 [2] (0:11.10)	0:11.62 [2] (0:11.62)
Average Speed [km/h]	43.2	66.8	67.9	65.6	65.1	61.9
Top Speed [km/h]	64.4	67.9	68.5	66.9	66.3	64.8
Avg. Dist. to Rail [m]	9.0	1.4	0.6	2.1	1.7	6.4
Avg. Stride Freq. [Hz]	2.3	2.4	2.4	2.4	2.4	2.3
Avg. Stride Length [m]	5.4	7.5	7.8	7.6	7.5	7.2



500m

400m

300m

200m

Report Created: Fri 24 January 2025 21:49 GMT+10

900m

800m

700m

600m

[] Ranking at each section and finish

-:--- No data available at this section

1000m

NA No data available



0m



Horse/Jockey Name	All That Pizzazz
Final Rank	3
Fastest Section Time (Section)	0:08.31 (Overall)
Top Speed [km/h] (Section)	69.1 (800m)
Race State	Finished



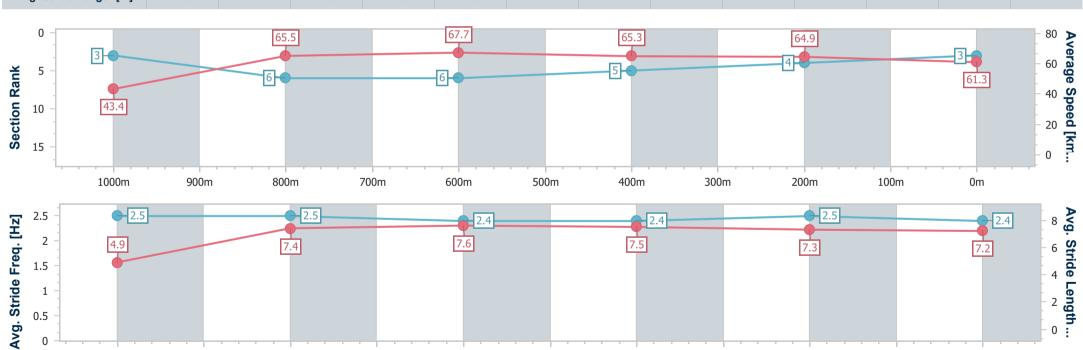
Race 6: TAB GOLDMARKET (Weights Raised 0.5kg) - 1100m



24 January 2025 - 21:00

Track Rating: Soft 6, Weather: Overcast, Rail Position: +3m 900m-W/Post; True Remainder

Section	Overall	1000m	800m	600m	400m	200m
Section Times	1:03.80 [3] (0:08.31)	0:55.49 [3] (0:10.97)	0:44.52 [6] (0:10.67)	0:33.85 [6] (0:10.97)	0:22.88 [5] (0:11.15)	0:11.73 [4] (0:11.73)
Average Speed [km/h]	43.4	65.5	67.7	65.3	64.9	61.3
Top Speed [km/h]	63.5	66.9	69.1	66.6	66.7	64.3
Avg. Dist. to Rail [m]	3.6	1.0	0.5	0.6	4.2	7.1
Avg. Stride Freq. [Hz]	2.5	2.5	2.4	2.4	2.5	2.4
Avg. Stride Length [m]	4.9	7.4	7.6	7.5	7.3	7.2



500m

400m

300m

200m

Report Created: Fri 24 January 2025 21:49 GMT+10

900m

800m

700m

600m

Ranking at each section and finish []

No data available at this section -0----

1000m

No data available NA

0



0m

100m

Page 5/15



Horse/Jockey Name	Appin Girl
Final Rank	4
Fastest Section Time (Section)	0:08.64 (Overall)
Top Speed [km/h] (Section)	67.9 (800m)
Paca State	Finished

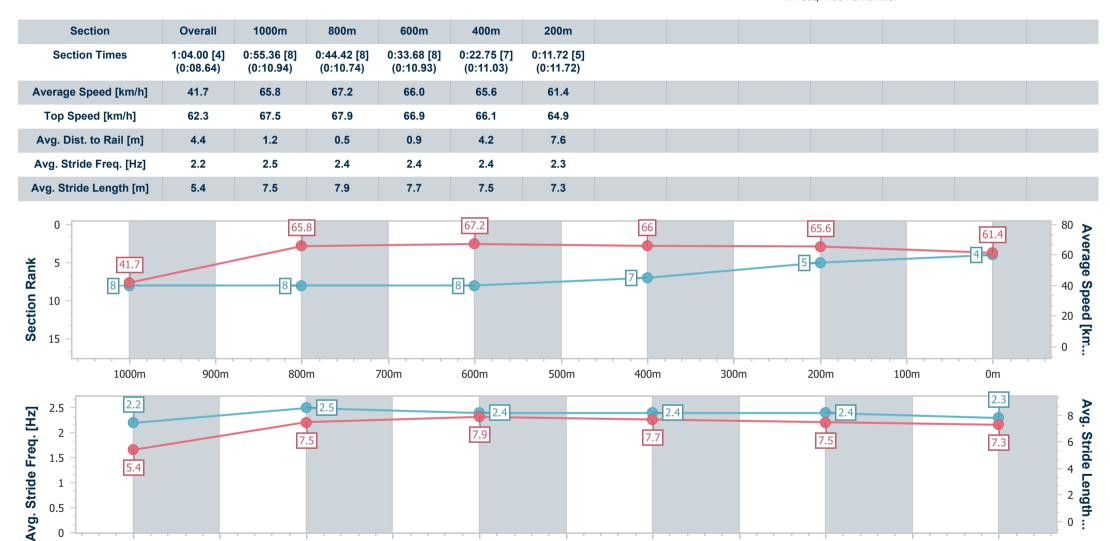


Race 6: TAB GOLDMARKET (Weights Raised 0.5kg) - 1100m



24 January 2025 - 21:00

Track Rating: Soft 6, Weather: Overcast, Rail Position: +3m 900m-W/Post; True Remainder



500m

400m

300m

200m

Report Created: Fri 24 January 2025 21:49 GMT+10

900m

800m

700m

600m

[] Ranking at each section and finish

-:--- No data available at this section

1000m

NA No data available



0m



Horse/Jockey Name	King Kapa
Final Rank	5
Fastest Section Time (Section)	0:08.32 (Overall)
Top Speed [km/h] (Section)	68.5 (800m)
Race State	Finished



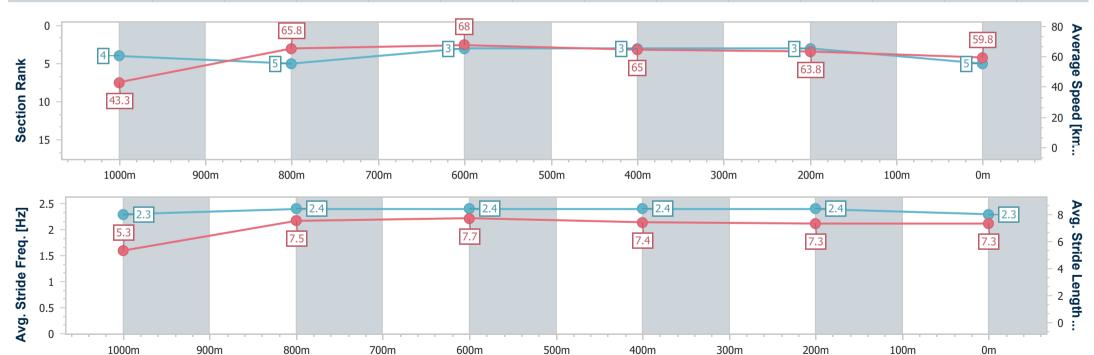
Race 6: TAB GOLDMARKET (Weights Raised 0.5kg) - 1100m



24 January 2025 - 21:00

Track Rating: Soft 6, Weather: Overcast, Rail Position: +3m 900m-W/Post; True Remainder

Section	Overall	1000m	800m	600m	400m	200m
Section Times	1:04.06 [5] (0:08.32)	0:55.74 [4] (0:10.88)	0:44.86 [5] (0:10.57)	0:34.29 [3] (0:10.96)	0:23.33 [3] (0:11.31)	0:12.02 [3] (0:12.02)
Average Speed [km/h]	43.3	65.8	68.0	65.0	63.8	59.8
Top Speed [km/h]	63.5	67.3	68.5	66.4	65.1	62.4
Avg. Dist. to Rail [m]	2.1	1.0	1.2	1.5	3.2	7.4
Avg. Stride Freq. [Hz]	2.3	2.4	2.4	2.4	2.4	2.3
Avg. Stride Length [m]	5.3	7.5	7.7	7.4	7.3	7.3



Report Created: Fri 24 January 2025 21:49 GMT+10

[] Ranking at each section and finish

-:--- No data available at this section

NA No data available





Horse/Jockey Name	Saltaire
Final Rank	6
Fastest Section Time (Section)	0:08.44 (Overall)
Top Speed [km/h] (Section)	68.1 (800m)
Pace State	Finished

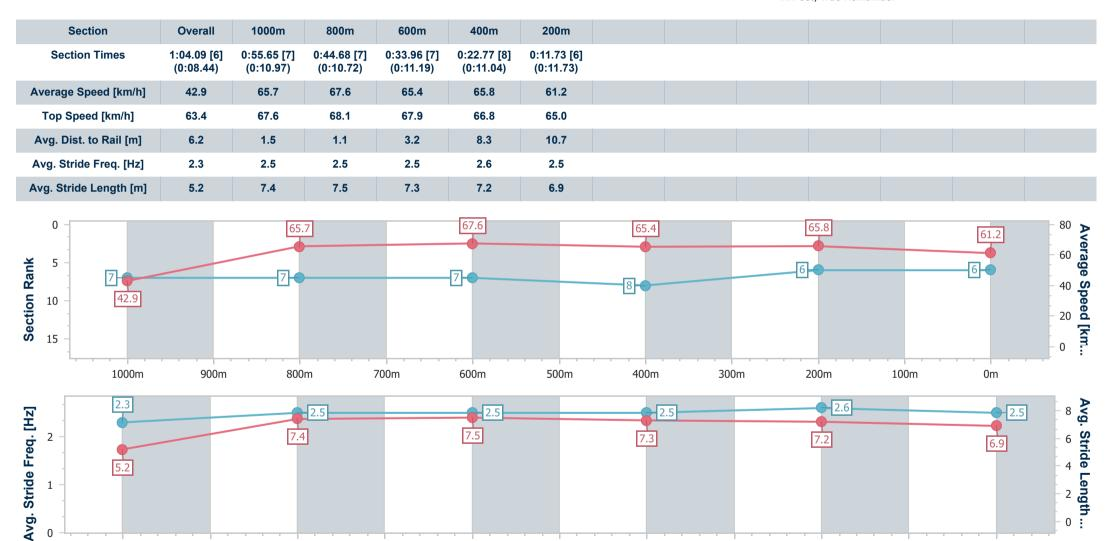


Race 6: TAB GOLDMARKET (Weights Raised 0.5kg) - 1100m



24 January 2025 - 21:00

Track Rating: Soft 6, Weather: Overcast, Rail Position: +3m 900m-W/Post; True Remainder



500m

400m

300m

200m

Report Created: Fri 24 January 2025 21:49 GMT+10

900m

800m

700m

600m

[] Ranking at each section and finish

-:--- No data available at this section

1000m

NA No data available



0m



Horse/Jockey Name	Hardware Lane
Final Rank	7
Fastest Section Time (Section)	0:08.76 (Overall)
Top Speed [km/h] (Section)	68.9 (800m)
Race State	Finished

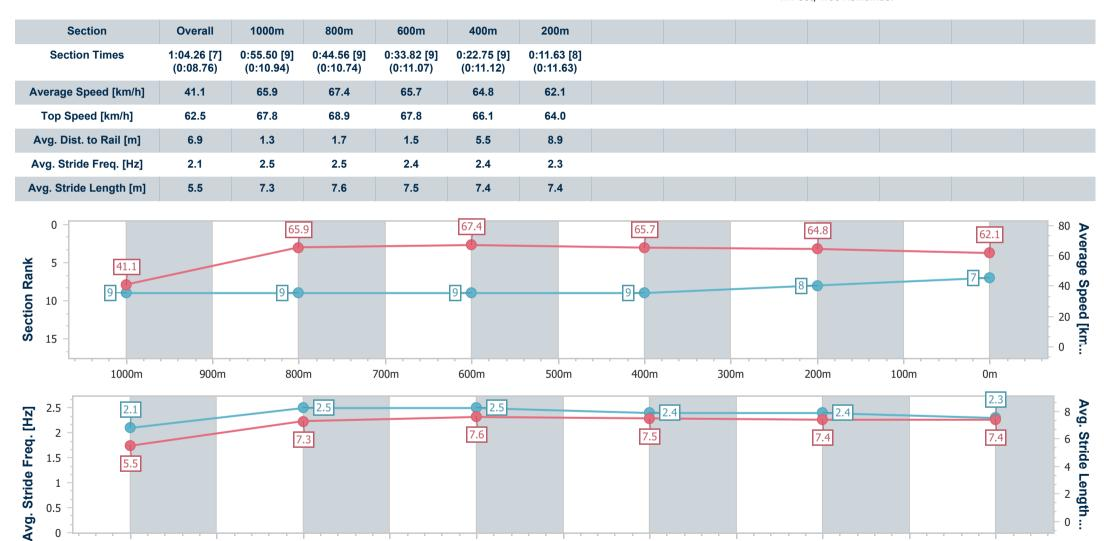


Race 6: TAB GOLDMARKET (Weights Raised 0.5kg) - 1100m



24 January 2025 - 21:00

Track Rating: Soft 6, Weather: Overcast, Rail Position: +3m 900m-W/Post; True Remainder



500m

400m

300m

200m

Report Created: Fri 24 January 2025 21:49 GMT+10

900m

800m

700m

600m

[] Ranking at each section and finish

-:--.- No data available at this section

1000m

NA No data available



0m



Horse/Jockey Name	The Bopper
Final Rank	8
Fastest Section Time (Section)	0:08.89 (Overall)
Top Speed [km/h] (Section)	67.7 (800m)
Race State	Finished



Race 6: TAB GOLDMARKET (Weights Raised 0.5kg) - 1100m



24 January 2025 - 21:00

Track Rating: Soft 6, Weather: Overcast, Rail Position: +3m 900m-W/Post; True Remainder

Section	Overall	1000m	800m	600m	400m	200m						
Section Times	1:04.40 [8] (0:08.89)	0:55.51 [12] (0:11.11)	0:44.40 [12] (0:10.82)	0:33.58 [12] (0:10.93)	0:22.65 [12] (0:11.05)	0:11.60 [10] (0:11.60)						
verage Speed [km/h]	40.7	65.0	66.7	66.2	65.4	62.1						
Top Speed [km/h]	60.3	67.5	67.7	67.1	66.6	64.0						
Avg. Dist. to Rail [m]	3.6	1.4	1.1	0.7	3.0	4.6						
vg. Stride Freq. [Hz]	2.1	2.4	2.4	2.4	2.4	2.3						
vg. Stride Length [m]	5.6	7.6	7.8	7.8	7.6	7.3						
5 - 40.7 10 - 12		12			12		12		10		62.1	- 80 - 60 - 40 - 20 - 0
1000m	900m	800	m :	700m	600m	500m	400m	300m	200m	100m	0m	
2.5 - 2.1 2 - 1.5 - 5.6 1 - 0.5 -		7	.6		7.8		7.8		7.6		7.3	- 8 - 6 - 4 - 2

500m

400m

300m

200m

Report Created: Fri 24 January 2025 21:49 GMT+10

900m

800m

700m

600m

[] Ranking at each section and finish

-:--- No data available at this section

1000m

NA No data available



0m

Page 10/15



Horse/Jockey Name	Zouperb
Final Rank	9
Fastest Section Time (Section)	0:09.04 (Overall)
Top Speed [km/h] (Section)	69.4 (800m)
Race State	Finished

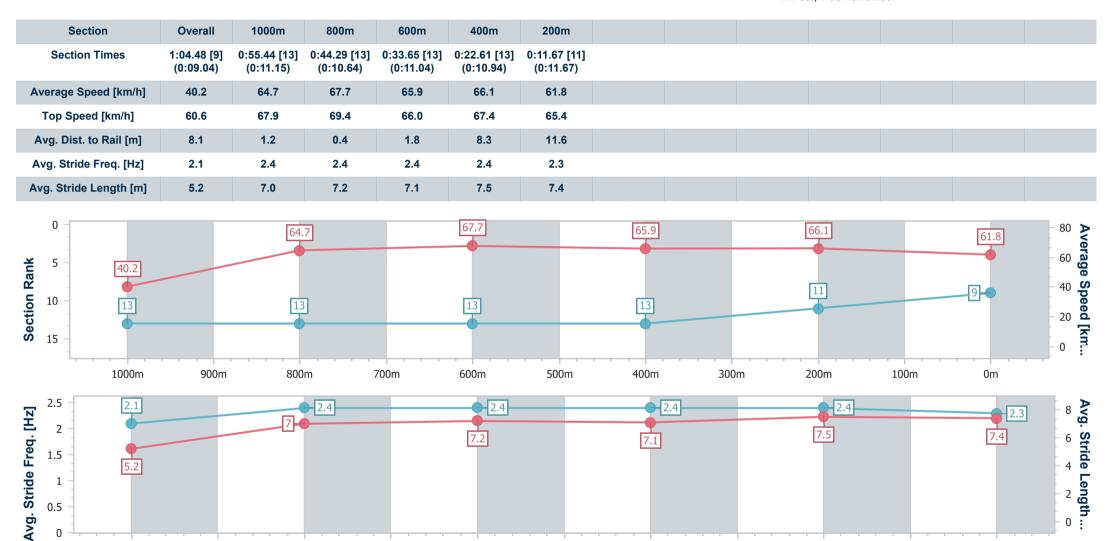


Race 6: TAB GOLDMARKET (Weights Raised 0.5kg) - 1100m



24 January 2025 - 21:00

Track Rating: Soft 6, Weather: Overcast, Rail Position: +3m 900m-W/Post; True Remainder



500m

400m

300m

200m

Report Created: Fri 24 January 2025 21:49 GMT+10

900m

800m

700m

600m

[] Ranking at each section and finish

-:--.- No data available at this section

1000m

NA No data available



0m



Horse/Jockey Name	Derry Grove
Final Rank	10
Fastest Section Time (Section)	0:08.37 (Overall)
Top Speed [km/h] (Section)	69.5 (800m)
Race State	Finished



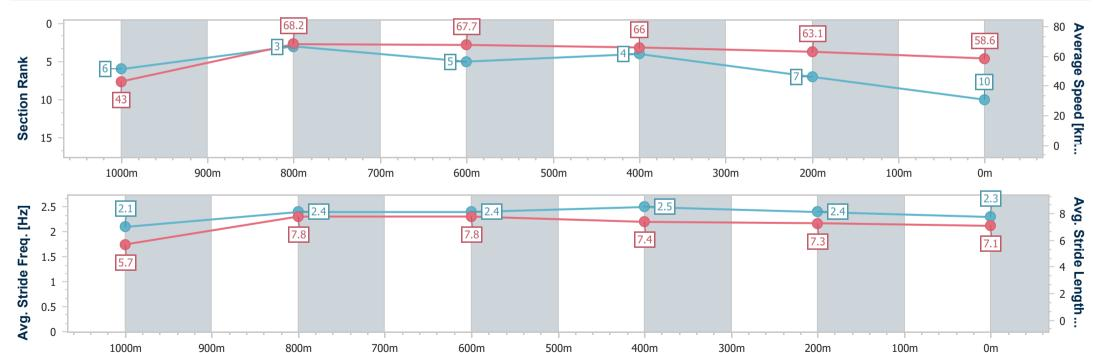
Race 6: TAB GOLDMARKET (Weights Raised 0.5kg) - 1100m



24 January 2025 - 21:00

Track Rating: Soft 6, Weather: Overcast, Rail Position: +3m 900m-W/Post; True Remainder

Section	Overall	1000m	800m	600m	400m	200m
Section Times	1:04.66 [10] (0:08.37)	0:56.29 [6] (0:10.73)	0:45.56 [3] (0:10.75)	0:34.81 [5] (0:11.06)	0:23.75 [4] (0:11.46)	0:12.29 [7] (0:12.29)
Average Speed [km/h]	43.0	68.2	67.7	66.0	63.1	58.6
Top Speed [km/h]	63.9	69.4	69.5	67.7	64.4	61.5
Avg. Dist. to Rail [m]	12.3	3.1	3.3	2.3	5.3	7.2
Avg. Stride Freq. [Hz]	2.1	2.4	2.4	2.5	2.4	2.3
Avg. Stride Length [m]	5.7	7.8	7.8	7.4	7.3	7.1



Report Created: Fri 24 January 2025 21:49 GMT+10

[] Ranking at each section and finish

-:--- No data available at this section

NA No data available



Page 12/15



Horse/Jockey Name	Flying Birds	
Final Rank	11	
Fastest Section Time (Section)	0:08.78 (Overall)	
Top Speed [km/h] (Section)	67.9 (800m)	
Paca State	Finished	

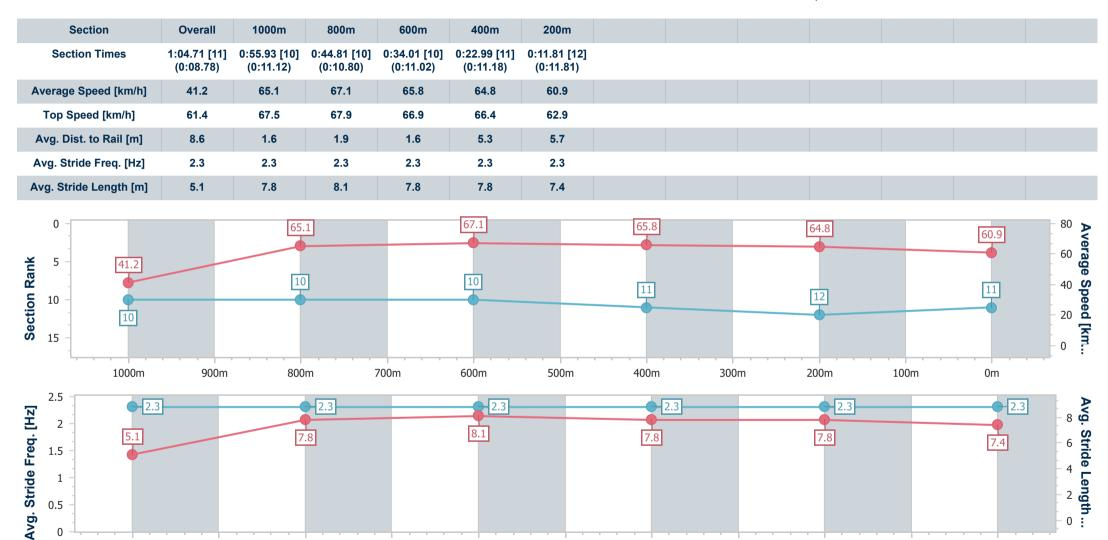


Race 6: TAB GOLDMARKET (Weights Raised 0.5kg) - 1100m



24 January 2025 - 21:00

Track Rating: Soft 6, Weather: Overcast, Rail Position: +3m 900m-W/Post; True Remainder



500m

400m

300m

200m

Report Created: Fri 24 January 2025 21:49 GMT+10

900m

800m

700m

600m

[] Ranking at each section and finish

-:--- No data available at this section

1000m

NA No data available



0m



Horse/Jockey Name	Light Of Boom
Final Rank	12
Fastest Section Time (Section)	0:08.87 (Overall)
Top Speed [km/h] (Section)	68.3 (800m)
Race State	Finished



Race 6: TAB GOLDMARKET (Weights Raised 0.5kg) - 1100m



24 January 2025 - 21:00

Track Rating: Soft 6, Weather: Overcast, Rail Position: +3m 900m-W/Post; True Remainder

Section	on	Overall	1000m	800m	600m	400m	200m						
Section T	Γimes	1:04.99 [12] (0:08.87)	0:56.12 [11] (0:11.11)	0:45.01 [11] (0:10.75)	0:34.26 [11] (0:10.93)	0:23.33 [10] (0:11.26)	0:12.07 [13] (0:12.07)						
Average Spec	ed [km/h]	40.5	64.8	67.1	65.8	64.1	59.5						
Top Speed	[km/h]	59.5	67.5	68.3	67.3	65.6	62.7						
Avg. Dist. to	Rail [m]	2.8	1.0	0.6	0.5	2.7	4.6						
Avg. Stride F	req. [Hz]	2.1	2.3	2.4	2.4	2.4	2.3						
Avg. Stride Lo	ength [m]	5.5	7.7	7.9	7.8	7.5	7.2						
Section Rank 10 - 10 - 15 - 15 - 15 - 15 - 15 - 15 -	40.5		11	8		11		65.8		13		59.5	60 average v peed [km.:
	1000m	900m	800	)m	700m	600m	500m	400m	300m	200m	100m	0m	
2.5 -	2.1		7	2.3		7.9		7.8		7.5		7.2	8 6 4 Length.

500m

400m

300m

200m

Report Created: Fri 24 January 2025 21:49 GMT+10

900m

800m

700m

600m

[] Ranking at each section and finish

-:--- No data available at this section

1000m

NA No data available



0m

100m

Page 14/15



Horse/Jockey Name	Black On Beauty
Final Rank	13
Fastest Section Time (Section)	0:08.18 (Overall)
Top Speed [km/h] (Section)	68.2 (800m)
Race State	Finished



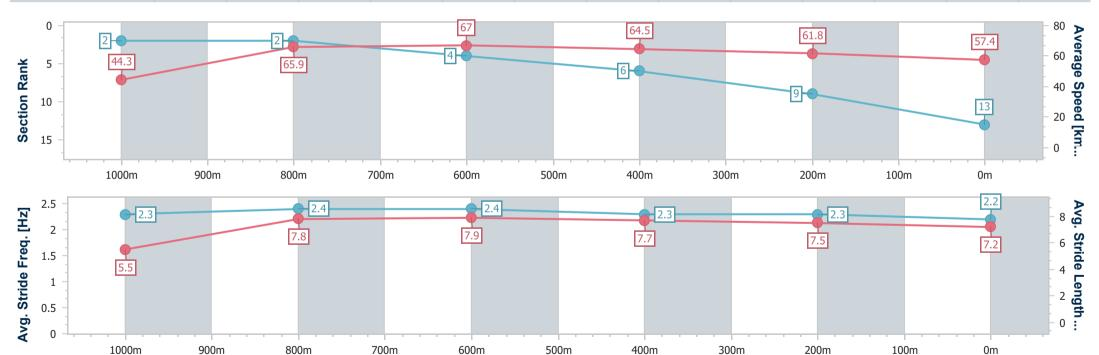
Race 6: TAB GOLDMARKET (Weights Raised 0.5kg) - 1100m



24 January 2025 - 21:00

Track Rating: Soft 6, Weather: Overcast, Rail Position: +3m 900m-W/Post; True Remainder

Section	Overall	1000m	800m	600m	400m	200m
Section Times	1:05.28 [13] (0:08.18)	0:57.10 [2] (0:10.90)	0:46.20 [2] (0:10.74)	0:35.46 [4] (0:11.23)	0:24.23 [6] (0:11.71)	0:12.52 [9] (0:12.52)
Average Speed [km/h]	44.3	65.9	67.0	64.5	61.8	57.4
Top Speed [km/h]	65.1	67.4	68.2	65.4	63.6	61.0
Avg. Dist. to Rail [m]	5.0	1.1	0.8	1.1	5.5	7.9
Avg. Stride Freq. [Hz]	2.3	2.4	2.4	2.3	2.3	2.2
Avg. Stride Length [m]	5.5	7.8	7.9	7.7	7.5	7.2



Report Created: Fri 24 January 2025 21:49 GMT+10

[] Ranking at each section and finish

-:--- No data available at this section

NA No data available



Page 15/15



## Race 7: CHEERS TO 60 YEARS AJ BENCHMARK 68 Handicap - 1000m



24 January 2025 - 21:31

Track Rating: Soft 6, Weather: Fine, Rail Position: +3m 900m-W/Post; True Remainder

Section Field		3				Overall 0:57.81 (0:13.02)	800m 0:44.79 (0:10.51)	600m 0:34.28 (0:11.13)	400m 0:23.15 (0:11.42)	200m 0:11.73 (0:11.73)		Last 600m 0:34.28	
Rank	TAB	B Horse/Jockey	Barrier	Top Speed [km/h]	Fastest Section						Margin		Distance Travelled [m]
1	4	ACTION KING	3	71.1	0:10.29	0:57.81 [1]	0:44.26 [7]	0:33.97 [7]	0:23.03 [2]	0:11.73 [1]	0:57.81	0:33.97	
		James Orman		800m	800m	(0:13.55)	(0:10.29)	(0:10.94)	(0:11.30)	(0:11.73)			
2	9	SCUD	10	71.2	0:10.49	0:58.01 [2]	0:44.29 [9]	0:33.80 [10]	0:22.82 [10]	0:11.79 [2]	1L	0:33.80	+21
		Dylan Turner		800m	800m	(0:13.72)	(0:10.49)	(0:10.98)	(0:11.03)	(0:11.79)			
3	8	DONT CALL ME HONEY	7	72.2	0:10.42	0:58.37 [3]	0:45.15 [5]	0:34.73 [3]	0:23.57 [3]	0:12.03 [5]	3L	0:34.73	+15
		Michael Rodd		800m	800m	(0:13.22)	(0:10.42)	(0:11.16)	(0:11.54)	(0:12.03)			
4	6	PUNGO	4	70.2	0:10.46	0:58.56 [4]	0:45.20 [6]	0:34.74 [6]	0:23.59 [5]	0:12.24 [4]	4L	0:34.74	+10
		Emily Lang		800m	800m	(0:13.36)	(0:10.46)	(0:11.15)	(0:11.35)	(0:12.24)			
5	11	GREYZOUS	9	71.0	0:10.38	0:58.61 [5]	0:44.79 [10]	0:34.41 [9]	0:23.49 [8]	0:12.09 [8]	4.2L	0:34.41	+12
		Sean Cormack		800m	800m	(0:13.82)	(0:10.38)	(0:10.92)	(0:11.40)	(0:12.09)			
6	7	SHE'S A ROGUE	5	70.0	0:10.56	0:58.64 [6]	0:45.48 [4]	0:34.92 [4]	0:23.64 [6]	0:12.22 [7]	4.3L	0:34.92	+10
		Justin Huxtable		800m	800m	(0:13.16)	(0:10.56)	(0:11.28)	(0:11.42)	(0:12.22)			
7	2	MR ENCORE	2	70.7	0:10.48	0:58.70 [7]	0:45.55 [3]	0:35.07 [2]	0:23.89 [4]	0:12.47 [3]	4.6L	0:35.07	+7
		Bailey Wheeler		800m	800m	(0:13.15)	(0:10.48)	(0:11.18)	(0:11.42)	(0:12.47)			
8	13	CHIKARA	8	71.0	0:10.37	0:58.75 [8]	0:45.06 [8]	0:34.69 [8]	0:23.60 [9]	0:12.14 [9]	4.8L	0:34.69	+14
		Andrew Mallyon		800m	800m	(0:13.69)	(0:10.37)	(0:11.09)	(0:11.46)	(0:12.14)			
9	12	COOL STORM	6	71.1	0:10.51	0:59.17 [9]	0:46.15 [1]	0:35.64 [1]	0:24.51 [1]	0:12.80 [6]	7.3L	0:35.64	+10
		Kyle Wilson-Taylor		Overall	800m	(0:13.02)	(0:10.51)	(0:11.13)	(0:11.71)	(0:12.80)			
10	5	KING YOSHI	11	71.6	0:10.59	0:59.60 [10]	0:46.47 [2]	0:35.88 [4]	0:24.59 [7]	0:12.80 [10]	9.6L	0:35.88	+17
		Angela Jones		Overall	800m	(0:13.13)	(0:10.59)	(0:11.29)	(0:11.79)	(0:12.80)			

Scratched: Garrucha (#1), Termagant (#3), Tiz Enuf (#10), Count Nicholas (#15), Russian Pins (#14)

Report Created: Fri 24 January 2025 21:53 GMT+1 (Note: Timing is based on position data)

[] Ranking at each section and finish .:-..- No data available at this section

NA No data available

SCN Saddle cloth number
DNF Did not finish
DNT Did not track





Horse/Jockey Name	Action King
Final Rank	1
Fastest Section Time (Section)	0:10.29 (800m)
Top Speed [km/h] (Section)	71.1 (800m)
Race State	Finished



300m

200m

#### Aquis Park Gold Coast QLD Professional

Race 7: CHEERS TO 60 YEARS AJ BENCHMARK 68 Handicap - AQUIS PARK 1000m



24 January 2025 - 21:31

Track Rating: Soft 6, Weather: Fine, Rail Position: +3m 900m-W/Post; True Remainder

									1171 0	ot, muc itemum	iuui		
Section	Overall	800m	600m	400m	200m								
Section Times	0:57.81 [1] (0:13.55)	0:44.26 [7] (0:10.29)	0:33.97 [7] (0:10.94)	0:23.03 [2] (0:11.30)	0:11.73 [1] (0:11.73)								
Average Speed [km/h]	53.1	69.3	64.5	63.7	61.5								
Top Speed [km/h]	69.5	71.1	66.3	64.3	63.9								
Avg. Dist. to Rail [m]	4.1	2.6	2.8	0.7	2.4								
Avg. Stride Freq. [Hz]	2.3	2.5	2.4	2.5	2.4								
Avg. Stride Length [m]	6.4	7.7	7.5	7.2	7.0								
5 - 7 - 7 - 10 - 15 - 800m	70	00m	7 600m	50	00m	64.5 400m	30.	Om .	63.7 200m	10	00m	61.5 Om	- 40 peed   Killing
2.5 2 2.3 1.5 1 0.5 0			7.7			7.5			7.2			7 2.4	8 Stride Length

400m

Report Created: Fri 24 January 2025 21:53 GMT+10

700m

600m

500m

[] Ranking at each section and finish

No data available at this section -:----

800m

NA No data available



0m



Horse/Jockey Name	Scud
Final Rank	2
Fastest Section Time (Section)	0:10.49 (800m)
Top Speed [km/h] (Section)	71.2 (800m)
Race State	Finished



Race 7: CHEERS TO 60 YEARS AJ BENCHMARK 68 Handicap - AQUIS PARK 1000m



24 January 2025 - 21:31

Track Rating: Soft 6, Weather: Fine, Rail Position: +3m 900m-W/Post; True Remainder

								,			
Section	Overall	800m	600m	400m	200m						
Section Times	0:58.01 [2] (0:13.72)	0:44.29 [9] (0:10.49)	0:33.80 [10] (0:10.98)	0:22.82 [10] (0:11.03)	0:11.79 [2] (0:11.79)						
verage Speed [km/h]	53.3	69.8	67.4	66.1	61.1						
Top Speed [km/h]	68.5	71.2	70.3	67.2	63.6						
vg. Dist. to Rail [m]	8.8	5.0	5.3	8.8	10.8						
vg. Stride Freq. [Hz]	2.4	2.6	2.5	2.4	2.3						
vg. Stride Length [m]	6.2	7.6	7.6	7.5	7.2						
5 - 9 - 9 - 15 - 15 -			10			10		66.1		61.1	- 80 - 60 - 40 - 20 - 0
800m	70	00m	600m	50	00m	400m	300m	200m	100m	0m	
2.4			7.6			7.6		7.5		7.2	- 8 6 - 4 - 2 6 - 0

400m

300m

200m

Report Created: Fri 24 January 2025 21:53 GMT+10

700m

600m

500m

[] Ranking at each section and finish

No data available at this section -:----

800m

NA No data available



0m

Page 3/11



Horse/Jockey Name	Dont Call Me Honey
Final Rank	3
Fastest Section Time (Section)	0:10.42 (800m)
Top Speed [km/h] (Section)	72.2 (800m)
Paca Stata	Finished



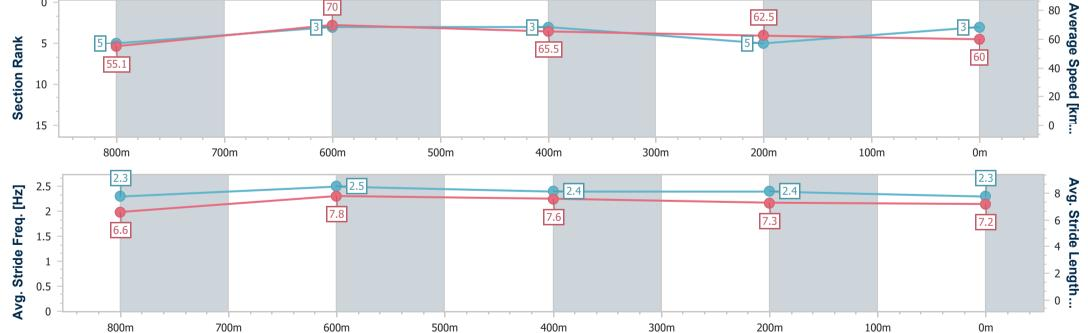
Race 7: CHEERS TO 60 YEARS AJ BENCHMARK 68 Handicap - AQUIS PARK 1000m



24 January 2025 - 21:31

Track Rating: Soft 6, Weather: Fine, Rail Position: +3m 900m-W/Post; True Remainder

Section	Overall	800m	600m	400m	200m			
Section Times	0:58.37 [3] (0:13.22)	0:45.15 [5] (0:10.42)	0:34.73 [3] (0:11.16)	0:23.57 [3] (0:11.54)	0:12.03 [5] (0:12.03)			
Average Speed [km/h]	55.1	70.0	65.5	62.5	60.0			
Top Speed [km/h]	70.8	72.2	68.1	63.7	61.7			
Avg. Dist. to Rail [m]	6.9	4.0	2.7	5.6	7.5			
Avg. Stride Freq. [Hz]	2.3	2.5	2.4	2.4	2.3			
Avg. Stride Length [m]	6.6	7.8	7.6	7.3	7.2			



Report Created: Fri 24 January 2025 21:53 GMT+10

Ranking at each section and finish []

No data available at this section -:----

No data available NA



Page 4/11



Horse/Jockey Name	Pungo
Final Rank	4
Fastest Section Time (Section)	0:10.46 (800m)
Top Speed [km/h] (Section)	70.2 (800m)
Race State	Finished



Race 7: CHEERS TO 60 YEARS AJ BENCHMARK 68 Handicap - AQUIS PARK 1000m



24 January 2025 - 21:31

Track Rating: Soft 6, Weather: Fine, Rail Position: +3m 900m-W/Post; True Remainder

										,			
Section	Overall	800m	600m	400m	200m								
Section Times	0:58.56 [4] (0:13.36)	0:45.20 [6] (0:10.46)	0:34.74 [6] (0:11.15)	0:23.59 [5] (0:11.35)	0:12.24 [4] (0:12.24)								
verage Speed [km/h]	53.9	68.9	65.4	63.8	58.6								
Top Speed [km/h]	69.3	70.2	67.3	65.4	61.6								
Avg. Dist. to Rail [m]	3.7	0.8	2.3	6.0	9.6								
vg. Stride Freq. [Hz]	2.3	2.5	2.4	2.4	2.3								
vg. Stride Length [m]	6.6	7.8	7.5	7.3	7.0								
5 - 6 - 53.9			6			5			4	100		58.6	- 60 GC - 40 CC - 20 C
2.5 2 2.3 6.6 6.6 1.5 0.5 0	/(	00m	600m		00m	400m 2.4 7.5	300	Jm	200m 2.4 7.3	100	m	0m 2.3 7	8 6 4 2 2 0

400m

300m

200m

Report Created: Fri 24 January 2025 21:53 GMT+10

700m

600m

500m

Ranking at each section and finish []

No data available at this section -:----

800m

No data available NA



0m



Horse/Jockey Name	Greyzous
Final Rank	5
Fastest Section Time (Section)	0:10.38 (800m)
Top Speed [km/h] (Section)	71.0 (800m)
Race State	Finished



Race 7: CHEERS TO 60 YEARS AJ BENCHMARK 68 Handicap - AQUIS PARK
1000m

24 January 2025 - 21:31

Track Rating: Soft 6, Weather: Fine, Rail Position: +3m 900m-W/Post; True Remainder

								,			
Section	Overall	800m	600m	400m	200m						
Section Times	0:58.61 [5] (0:13.82)	0:44.79 [10] (0:10.38)	0:34.41 [9] (0:10.92)	0:23.49 [8] (0:11.40)	0:12.09 [8] (0:12.09)						
verage Speed [km/h]	52.6	70.0	66.1	63.5	59.6						
Top Speed [km/h]	68.0	71.0	69.0	64.8	62.8						
Avg. Dist. to Rail [m]	7.9	2.8	0.5	5.8	9.6						
vg. Stride Freq. [Hz]	2.2	2.4	2.3	2.3	2.3						
vg. Stride Length [m]	6.4	7.5	7.6	7.4	7.2						
5 - 52.6			9			8		8		59.6	- 80 - 60 - 40 - 20 - 0
800m	70	00m	600m	50	00m	400m	300m	200m	100m	0m	
2.5 2.2 2 1.5 6.4 1 0.5 0			7.5	]		7.6		7.4		7.2	- 8 - 6 - 4 - 2 - 0

400m

300m

200m

Report Created: Fri 24 January 2025 21:53 GMT+10

700m

600m

500m

[] Ranking at each section and finish

-:--- No data available at this section

800m

NA No data available



0m



Horse/Jockey Name	She's A Rogue
Final Rank	6
Fastest Section Time (Section)	0:10.56 (800m)
Top Speed [km/h] (Section)	70.0 (800m)
Pace State	Finished



Race 7: CHEERS TO 60 YEARS AJ BENCHMARK 68 Handicap - AQUIS PARK 1000m



24 January 2025 - 21:31

Track Rating: Soft 6, Weather: Fine, Rail Position: +3m 900m-W/Post; True Remainder

										,			
Section	Overall	800m	600m	400m	200m								
Section Times	0:58.64 [6] (0:13.16)	0:45.48 [4] (0:10.56)	0:34.92 [4] (0:11.28)	0:23.64 [6] (0:11.42)	0:12.22 [7] (0:12.22)								
Average Speed [km/h]	54.7	68.6	64.4	63.4	58.8								
Top Speed [km/h]	68.6	70.0	65.8	64.2	61.9								
Avg. Dist. to Rail [m]	4.3	1.6	1.7	4.0	5.7								
Avg. Stride Freq. [Hz]	2.4	2.5	2.4	2.4	2.3								
Avg. Stride Length [m]	6.5	7.6	7.4	7.3	7.0								
5 - 54.7			4			6	, , ,		7			58.8	80 Average Speed [km
800m	70	00m	600m	50	00m	400m	30	0m	200m	10	0m	0m	
2.5 2 1.5 1 0.5			7.6			7.4			7.3			7	Avg. Stride Length

400m

300m

200m

Report Created: Fri 24 January 2025 21:53 GMT+10

700m

600m

500m

Ranking at each section and finish []

No data available at this section -:----

800m

No data available NA



0m

Page 7/11



Horse/Jockey Name	Mr Encore
Final Rank	7
Fastest Section Time (Section)	0:10.48 (800m)
Top Speed [km/h] (Section)	70.7 (800m)
Paca Stata	Finished



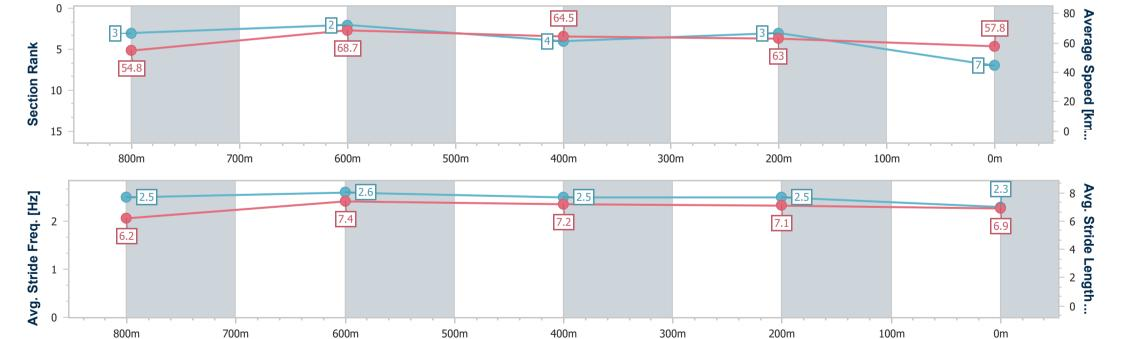
Race 7: CHEERS TO 60 YEARS AJ BENCHMARK 68 Handicap - AQUIS PARK 1000m



24 January 2025 - 21:31

Track Rating: Soft 6, Weather: Fine, Rail Position: +3m 900m-W/Post; True Remainder

Section	Overall	800m	600m	400m	200m
Section Times	0:58.70 [7] (0:13.15)	0:45.55 [3] (0:10.48)	0:35.07 [2] (0:11.18)	0:23.89 [4] (0:11.42)	0:12.47 [3] (0:12.47)
Average Speed [km/h]	54.8	68.7	64.5	63.0	57.8
Top Speed [km/h]	70.1	70.7	66.2	64.4	61.3
Avg. Dist. to Rail [m]	3.4	1.0	0.6	1.7	3.1
Avg. Stride Freq. [Hz]	2.5	2.6	2.5	2.5	2.3
Avg. Stride Length [m]	6.2	7.4	7.2	7.1	6.9



Report Created: Fri 24 January 2025 21:53 GMT+10

Ranking at each section and finish []

No data available at this section -:----

No data available NA



Page 8/11



Horse/Jockey Name	Chikara
Final Rank	8
Fastest Section Time (Section)	0:10.37 (800m)
Top Speed [km/h] (Section)	71.0 (800m)
Paca State	Finished



Race 7: CHEERS TO 60 YEARS AJ BENCHMARK 68 Handicap - AQUIS PARK 1000m



24 January 2025 - 21:31

Track Rating: Soft 6, Weather: Fine, Rail Position: +3m 900m-W/Post; True Remainder

								,			
Section	Overall	800m	600m	400m	200m						
Section Times	0:58.75 [8] (0:13.69)	0:45.06 [8] (0:10.37)	0:34.69 [8] (0:11.09)	0:23.60 [9] (0:11.46)	0:12.14 [9] (0:12.14)		'		'		
verage Speed [km/h]	53.0	70.0	66.0	63.0	59.4						
Top Speed [km/h]	68.3	71.0	69.5	64.2	61.7						
lvg. Dist. to Rail [m]	7.0	2.8	2.4	5.1	7.8						
vg. Stride Freq. [Hz]	2.3	2.5	2.4	2.4	2.3						
/g. Stride Length [m]	6.4	7.7	7.6	7.3	7.0						
5 - 8			8			9		9		8	- 80 - 60 - 40 - 20 - 0
800m	70	00m	600m	50	00m	400m	300m	200m	100m	0m	
2.5 2 1.5 1 0.5			7.7			7.6		7.3		7	- 8 - 6 - 4 - 2

400m

300m

200m

Report Created: Fri 24 January 2025 21:53 GMT+10

700m

600m

500m

Ranking at each section and finish []

No data available at this section -:----

800m

No data available NA



0m

Page 9/11



Horse/Jockey Name	Cool Storm
Final Rank	9
Fastest Section Time (Section)	0:10.51 (800m)
Top Speed [km/h] (Section)	71.1 (Overall)
Paca State	Finished



Race 7: CHEERS TO 60 YEARS AJ BENCHMARK 68 Handicap - AQUIS PARK 1000m



24 January 2025 - 21:31

Track Rating: Soft 6, Weather: Fine, Rail Position: +3m 900m-W/Post; True Remainder

Section	Overall	800m	600m	400m	200m							
Section Times	0:59.17 [9] (0:13.02)	0:46.15 [1] (0:10.51)	0:35.64 [1] (0:11.13)	0:24.51 [1] (0:11.71)	0:12.80 [6] (0:12.80)							
verage Speed [km/h]	55.6	68.8	65.2	61.5	56.2							
Top Speed [km/h]	71.1	70.4	67.4	63.1	59.0						'	
Avg. Dist. to Rail [m]	5.6	2.7	0.7	3.0	4.7							
Avg. Stride Freq. [Hz]	2.3	2.3	2.3	2.2	2.1							
vg. Stride Length [m]	6.9	8.1	8.0	7.7	7.4							
5 - 55.6			68.8			65.2			61.5		9	- 80 - 60 - 40 - 20 - 0
800m 2.5 2.3 2 1.5 6.9 0.5		00m	600m		00m	400m	3(	00m	200m 2.2 7.7	100m	0m 2.1 7.4	8 6 4 2 0

400m

300m

200m

Report Created: Fri 24 January 2025 21:53 GMT+10

700m

600m

500m

Ranking at each section and finish []

No data available at this section -:----

800m

No data available NA



0m

Page 10/11



Horse/Jockey Name	King Yoshi
Final Rank	10
Fastest Section Time (Section)	0:10.59 (800m)
Top Speed [km/h] (Section)	71.6 (Overall)
Paca State	Finished

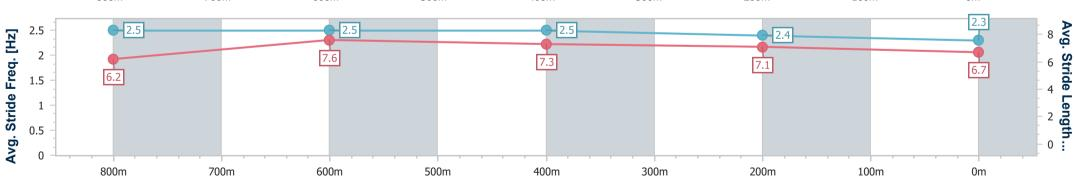


Race 7: CHEERS TO 60 YEARS AJ BENCHMARK 68 Handicap - AQUIS PARK
1000m

24 January 2025 - 21:31

Track Rating: Soft 6, Weather: Fine, Rail Position: +3m 900m-W/Post: True Remainder

									W/Po	st; True Remair	nder		
Section	Overall	800m	600m	400m	200m								
Section Times	0:59.60 [10] (0:13.13)	0:46.47 [2] (0:10.59)	0:35.88 [4] (0:11.29)	0:24.59 [7] (0:11.79)	0:12.80 [10] (0:12.80)								
Average Speed [km/h]	55.6	68.9	65.0	61.5	56.3								
Top Speed [km/h]	71.6	71.1	67.5	63.0	59.6								
Avg. Dist. to Rail [m]	8.6	4.2	3.6	7.0	8.3								
Avg. Stride Freq. [Hz]	2.5	2.5	2.5	2.4	2.3								
vg. Stride Length [m]	6.2	7.6	7.3	7.1	6.7								
5 - 55.6			68.9			7			10			10	- 80 - 60 - 40 - 20
800m	70	00m	600m	5	00m	400m	300	)m	200m	1	00m	0m	
	7			1								2.3	



Report Created: Fri 24 January 2025 21:53 GMT+10

[] Ranking at each section and finish

-:--- No data available at this section

NA No data available





## Race 8: TAB WE'RE ON QTIS Three-Year-Old Maiden Plate - 1400m



24 January 2025 - 22:01

Track Rating: Soft 6, Weather: Fine, Rail Position: +3m 900m-W/Post; True Remainder

Section Field		5				Overall 1:24.77 (0:13.92)	1200m 1:10.85 (0:11.04)	1000m 0:59.81 (0:11.75)	800m 0:48.06 (0:11.97)	600m 0:36.09 (0:12.05)	400m 0:24.04 (0:12.02)	Last 600m 0:00.00	
Rank	TAB	B Horse/Jockey	Barrier	Top Speed [km/h]	Fastest Section								Distance Travelled [m]
1	7	ROCKY REWARD	10	65.8	0:11.23	1:24.77 [1]	1:10.10 [6]	0:58.87 [6]	0:47.29 [6]	0:35.28 [6]	0:23.48 [4]	0:35.28	
		James Orman		1200m	1200m	(0:14.67)	(0:11.23)	(0:11.58)	(0:12.01)	(0:11.80)	(0:11.46)		
2	4	FAIRFAX DIAMOND	4	65.2	0:11.30	1:25.21 [2]	1:10.92 [4]	0:59.62 [4]	0:47.91 [5]	0:35.84 [4]	0:24.16 [3]	0:35.84	-4
		Sean Cormack		1200m	1200m	(0:14.29)	(0:11.30)	(0:11.71)	(0:12.07)	(0:11.68)	(0:11.77)		
3	9	SUGAR ISLAND Ryan Maloney	3	Data was no tracked for		-(,	-:,	-(,	-:	-:	-(,	-0	,-
4	2	BLACK ASSASSIN	1	64.7	0:11.26	1:25.36 [4]	1:10.97 [5]	0:59.71 [5]	0:48.12 [4]	0:35.96 [5]	0:23.99 [6]	0:35.96	-7
		Yvette Lewis		1200m	1200m	(0:14.39)	(0:11.26)	(0:11.59)	(0:12.16)	(0:11.97)	(0:11.78)		
5	13	PRIVATE SHOWTIME	2	66.8	0:11.15	1:25.46 [5]	1:11.47 [2]	1:00.32 [3]	0:48.75 [1]	0:36.78 [1]	0:24.65 [2]	0:36.78	-7
		Jake Bayliss		1200m	1200m	(0:13.99)	(0:11.15)	(0:11.57)	(0:11.97)	(0:12.13)	(0:12.01)		
6	10	ADELAIDE GIRL	9	66.1	0:11.22	1:26.02 [6]	1:11.27 [7]	1:00.05 [7]	0:48.51 [7]	0:36.45 [7]	0:24.47 [7]	0:36.45	-5
		Nikita Beriman		1200m	1200m	(0:14.75)	(0:11.22)	(0:11.54)	(0:12.06)	(0:11.98)	(0:11.96)		
7	5	FLASH ONE HEY	5	66.3	0:11.08	1:26.05 [7]	1:12.03 [3]	1:00.95 [2]	0:49.24 [3]	0:37.24 [2]	0:25.32 [1]	0:37.24	-3
		Jag Guthmann-Chester		1200m	1200m	(0:14.02)	(0:11.08)	(0:11.71)	(0:12.00)	(0:11.92)	(0:12.13)		
8	1	BIGFA LU	7	67.0	0:11.04	1:28.49 [8]	1:14.57 [1]	1:03.53 [1]	0:51.69 [2]	0:39.50 [3]	0:27.15 [5]	0:39.50	+1
		Angela Jones		1200m	1200m	(0:13.92)	(0:11.04)	(0:11.84)	(0:12.19)	(0:12.35)	(0:12.94)		

Scratched: Butwedid (#3), He'sgotthesay (#6), Good Philly (#11), Sand 'N' Power (#8), Lethally Stella (#12)

Report Created: Fri 24 January 2025 22:12 GMT+1 (Note: Timing is based on position data)

[] Ranking at each section and finish .:-..- No data available at this section

No data available

NA

SCN Saddle cloth number
DNF Did not finish
DNT Did not track





## Race 8: TAB WE'RE ON QTIS Three-Year-Old Maiden Plate - 1400m



24 January 2025 - 22:01

Track Rating: Soft 6, Weather: Fine, Rail Position: +3m 900m-W/Post; True Remainder

Section Field						200m 0:12.02 (0:12.02)			Last 600m 0:00.00	
Rank	TAB	Horse/Jockey	Barrier	Top Speed [km/h]	Fastest Section	Margin	Margin			Distance Travelled [m]
1	7	ROCKY REWARD	10	65.8	0:11.23	0:12.02 [1]	1:24.77		0:35.28	
		James Orman		1200m	1200m	(0:12.02)				
2	4	FAIRFAX DIAMOND	4	65.2	0:11.30	0:12.39 [3]	2.5L		0:35.84	-4
		Sean Cormack		1200m	1200m	(0:12.39)				
3	9	SUGAR ISLAND	3	Data was no tracked for		-:	3L		-(,	,-
		Ryan Maloney				0.40.04.553	0.01		0.05.00	_
4	2	BLACK ASSASSIN	1	64.7	0:11.26	0:12.21 [5]	3.2L		0:35.96	-7
		Yvette Lewis		1200m	1200m	(0:12.21)				
5	13	PRIVATE SHOWTIME	2	66.8	0:11.15	0:12.64 [2]	3.7L		0:36.78	-7
		Jake Bayliss		1200m	1200m	(0:12.64)				
6	10	ADELAIDE GIRL	9	66.1	0:11.22	0:12.51 [6]	7L		0:36.45	-5
		Nikita Beriman		1200m	1200m	(0:12.51)				
7	5	FLASH ONE HEY	5	66.3	0:11.08	0:13.19 [4]	7.2L		0:37.24	-3
		Jag Guthmann-Chester		1200m	1200m	(0:13.19)				
8	1	BIGFA LU	7	67.0	0:11.04	0:14.21 [7]	21.5L		0:39.50	+1
		Angela Jones		1200m	1200m	(0:14.21)				

Scratched: Butwedid (#3), He'sgotthesay (#6), Good Philly (#11), Sand 'N' Power (#8), Lethally Stella (#12)

Report Created: Fri 24 January 2025 22:12 GMT+1 (Note: Timing is based on position data)

[] Ranking at each section and finish .:-..- No data available at this section

No data available

NA

SCN Saddle cloth number
DNF Did not finish
DNT Did not track





Horse/Jockey Name **Rocky Reward Final Rank** 1 **Fastest Section Time (Section)** 0:11.23 (1200m) Top Speed [km/h] (Section) 65.8 (1200m) Race State Finished



### Aguis Park Gold Coast QLD Professional

Race 8: TAB WE'RE ON QTIS Three-Year-Old Maiden Plate -1400m



24 January 2025 - 22:01

Track Rating: Soft 6, Weather: Fine, Rail Position: +3m 900m-W/Post; True Remainder

600m

500m

400m

300m

200m

Report Created: Fri 24 January 2025 22:12 GMT+10

1100m

1000m

900m

800m

700m

Ranking at each section and finish []

No data available at this section -:----

1200m

NA No data available



0m



Horse/Jockey Name Fairfax Diamond

Final Rank 2

Fastest Section Time (Section) 0:11.30 (1200m)

Top Speed [km/h] (Section) 65.2 (1200m)

Race State Finished



#### Aguis Park Gold Coast QLD Professional

Race 8: TAB WE'RE ON QTIS Three-Year-Old Maiden Plate - 1400m



24 January 2025 - 22:01

Track Rating: Soft 6, Weather: Fine, Rail Position: +3m 900m-W/Post; True Remainder

Section	Overall	1200m	1000m	800m	600m	400m	200m						
Section Times	1:25.21 [2] (0:14.29)	1:10.92 [4] (0:11.30)	0:59.62 [4] (0:11.71)	0:47.91 [5] (0:12.07)	0:35.84 [4] (0:11.68)	0:24.16 [3] (0:11.77)	0:12.39 [3] (0:12.39)						
Average Speed [km/h]	50.2	63.8	61.6	60.2	61.7	61.1	58.1						
Top Speed [km/h]	64.5	65.2	62.7	61.3	62.4	61.9	59.9						
Avg. Dist. to Rail [m]	3.6	2.0	1.1	1.8	0.4	0.5	2.3						
Avg. Stride Freq. [Hz]	2.1	2.1	2.1	2.0	2.1	2.2	2.1						
vg. Stride Length [m]	6.7	8.3	8.1	7.9	8.0	7.9	7.8						
3 - 50.2 6 - 9 - 12 -				61.6		60.2				61.1		58.1	- 60 - 40 - 20 - 0
1200m  2  1.5  1.5  0.5	1100m	1000m	900m	800m	700m	600m	500m	400m	300m	200m	100m	0m	10 - 8 - 6 - 4 - 2
0.5													- 4 - 2 - 0

600m

500m

400m

Report Created: Fri 24 January 2025 22:12 GMT+10

1100m

1000m

900m

800m

700m

[] Ranking at each section and finish

-:--- No data available at this section

1200m

NA No data available



100m

0m

Page 4/10

200m



Horse/Jockey Name	Black Assassin
Final Rank	4
Fastest Section Time (Section)	0:11.26 (1200m)
Top Speed [km/h] (Section)	64.7 (1200m)
Race State	Finished



Race 8: TAB WE'RE ON QTIS Three-Year-Old Maiden Plate - 1400m



24 January 2025 - 22:01

Track Rating: Soft 6, Weather: Fine, Rail Position: +3m 900m-W/Post; True Remainder

Section	Overall	1200m	1000m	800m	600m	400m	200m						
Section Times	1:25.36 [4] (0:14.39)	1:10.97 [5] (0:11.26)	0:59.71 [5] (0:11.59)	0:48.12 [4] (0:12.16)	0:35.96 [5] (0:11.97)	0:23.99 [6] (0:11.78)	0:12.21 [5] (0:12.21)						
Average Speed [km/h]	50.1	64.0	61.6	59.4	60.3	60.9	59.0						
Top Speed [km/h]	63.4	64.7	62.5	60.6	61.6	61.6	60.7						
Avg. Dist. to Rail [m]	1.1	0.9	1.3	0.8	0.4	0.6	0.5						
Avg. Stride Freq. [Hz]	2.1	2.3	2.3	2.2	2.3	2.3	2.3						
vg. Stride Length [m]	6.5	7.7	7.6	7.5	7.3	7.3	7.0						
3 - 50.1 6 - 9 - 12 - 1200m	1100m	1000m	900m	800m	700m	600m	500m	400m	300m	200m	100m	0m	60 average v.peed [km.:.
2.5 2 1.5 1 0.5		7.7		7.6		7.5		7.3	33011	7.3		7 7	8 Stride Length

600m

500m

400m

300m

200m

Report Created: Fri 24 January 2025 22:12 GMT+10

1100m

1000m

900m

800m

700m

[] Ranking at each section and finish

-:--- No data available at this section

1200m

NA No data available



0m

Page 5/10



# Horse/Jockey Name Private Showtime Final Rank 5 Fastest Section Time (Section) 0:11.15 (1200m) Top Speed [km/h] (Section) 66.8 (1200m) Race State Finished



#### Aguis Park Gold Coast QLD Professional

Race 8: TAB WE'RE ON QTIS Three-Year-Old Maiden Plate - 1400m



24 January 2025 - 22:01

Track Rating: Soft 6, Weather: Fine, Rail Position: +3m 900m-W/Post; True Remainder

Section	Overall	1200m	1000m	800m	600m	400m	200m						
Section Times	1:25.46 [5] (0:13.99)	1:11.47 [2] (0:11.15)	1:00.32 [3] (0:11.57)	0:48.75 [1] (0:11.97)	0:36.78 [1] (0:12.13)	0:24.65 [2] (0:12.01)	0:12.64 [2] (0:12.64)						
Average Speed [km/h]	51.3	64.9	61.3	60.0	59.7	60.0	57.0						
Top Speed [km/h]	64.7	66.8	62.6	61.4	60.3	62.2	58.8						
Avg. Dist. to Rail [m]	1.7	0.9	2.0	0.9	1.2	2.4	4.4						
Avg. Stride Freq. [Hz]	2.4	2.6	2.5	2.4	2.5	2.5	2.4						
Avg. Stride Length [m]	6.0	7.1	6.9	6.9	6.7	6.7	6.6						
0 3 51.3 9 9		64.9		61.3		60		59.7		60		57	80 60 60 20 20 0
1200m	1100m	1000m	900m	800m	700m	600m	500m	400m	300m	200m	100m	0m	
2.4		7.1		6.9		6.9		6.7		6.7		6.6	Avg. Stride Length

600m

500m

400m

300m

200m

700m

Report Created: Fri 24 January 2025 22:12 GMT+10

1100m

1000m

900m

800m

[] Ranking at each section and finish

-:--- No data available at this section

1200m

NA No data available



0m



Horse/Jockey Name Adelaide Girl **Final Rank** 6 **Fastest Section Time (Section)** 0:11.22 (1200m) Top Speed [km/h] (Section) 66.1 (1200m) Race State Finished



### Aguis Park Gold Coast QLD Professional

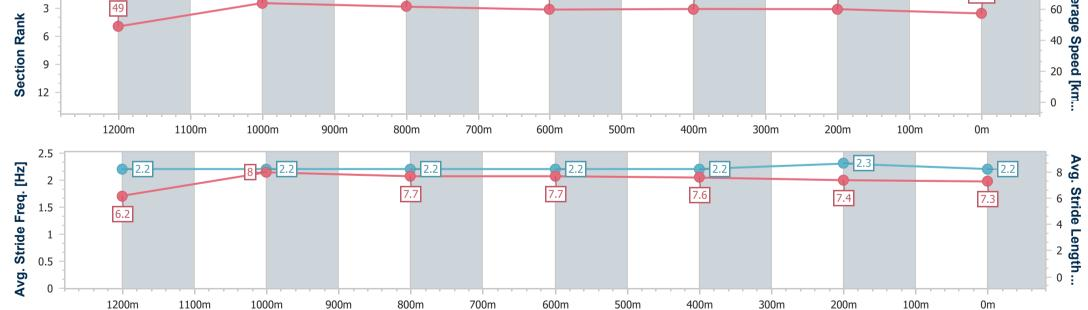
Race 8: TAB WE'RE ON QTIS Three-Year-Old Maiden Plate -1400m



24 January 2025 - 22:01

Track Rating: Soft 6, Weather: Fine, Rail Position: +3m 900m-W/Post; True Remainder

									,		
Section	Overall	1200m	1000m	800m	600m	400m	200m				
Section Times	1:26.02 [6] (0:14.75)	1:11.27 [7] (0:11.22)	1:00.05 [7] (0:11.54)	0:48.51 [7] (0:12.06)	0:36.45 [7] (0:11.98)	0:24.47 [7] (0:11.96)	0:12.51 [6] (0:12.51)				
Average Speed [km/h]	49.0	64.2	61.9	60.0	60.4	60.3	57.5				
Top Speed [km/h]	64.7	66.1	63.4	62.0	61.3	61.1	59.2				
Avg. Dist. to Rail [m]	3.1	0.7	1.4	1.1	0.8	3.4	5.9				
Avg. Stride Freq. [Hz]	2.2	2.2	2.2	2.2	2.2	2.3	2.2				
Avg. Stride Length [m]	6.2	8.0	7.7	7.7	7.6	7.4	7.3				
0 -											80
3 - 49		64.2		61.9		60		60.4	60.3	57.5	Aver



Report Created: Fri 24 January 2025 22:12 GMT+10

[] Ranking at each section and finish

No data available at this section -0----

NA No data available



0m

Page 7/10



# Horse/Jockey Name Flash One Hey Final Rank 7 Fastest Section Time (Section) 0:11.08 (1200m) Top Speed [km/h] (Section) 66.3 (1200m) Race State Finished



### Aquis Park Gold Coast QLD Professional

Race 8: TAB WE'RE ON QTIS Three-Year-Old Maiden Plate - 1400m



24 January 2025 - 22:01

Track Rating: Soft 6, Weather: Fine, Rail Position: +3m 900m-W/Post; True Remainder

									<b>11</b> /1 03	st, True Kemami	101		
Section	Overall	1200m	1000m	800m	600m	400m	200m						
Section Times	1:26.05 [7] (0:14.02)	1:12.03 [3] (0:11.08)	1:00.95 [2] (0:11.71)	0:49.24 [3] (0:12.00)	0:37.24 [2] (0:11.92)	0:25.32 [1] (0:12.13)	0:13.19 [4] (0:13.19)						
Average Speed [km/h]	51.3	64.9	61.4	60.5	60.7	59.4	54.7						
Top Speed [km/h]	66.0	66.3	62.1	60.7	61.1	60.9	57.6						
Avg. Dist. to Rail [m]	4.5	2.5	0.9	1.8	1.2	2.9	5.2						
Avg. Stride Freq. [Hz]	2.2	2.3	2.2	2.2	2.2	2.2	2.2						
Avg. Stride Length [m]	6.5	7.8	7.7	7.6	7.6	7.4	7.1						
0	1100m	1000m	900m	61.4 800m	700m	60.5 600m	500m	60.7 400m	300m	59.4 200m	100m	54.7 Om	80 Average Speed [km
2.5 2.2 2.2 2.2 2.2 2.2 3.5 4.5 6.5 6.5		7.8		7.7		7.6		7.6		7.4		7.1	8 Stride Length

600m

500m

400m

300m

200m

Report Created: Fri 24 January 2025 22:12 GMT+10

1100m

1000m

900m

800m

700m

[] Ranking at each section and finish

-:--- No data available at this section

1200m

NA No data available



0m



Horse/Jockey Name

Final Rank

Fastest Section Time (Section)

Top Speed [km/h] (Section)

Race State

Bigfa Lu

0:11.04 (1200m)

67.0 (1200m)

Finished



### Aquis Park Gold Coast QLD Professional

Race 8: TAB WE'RE ON QTIS Three-Year-Old Maiden Plate - 1400m



24 January 2025 - 22:01

Track Rating: Soft 6, Weather: Fine, Rail Position: +3m 900m-W/Post; True Remainder

Section	Overall	1200m	1000m	800m	600m	400m	200m						
Section Times	1:28.49 [8] (0:13.92)	1:14.57 [1] (0:11.04)	1:03.53 [1] (0:11.84)	0:51.69 [2] (0:12.19)	0:39.50 [3] (0:12.35)	0:27.15 [5] (0:12.94)	0:14.21 [7] (0:14.21)						
Average Speed [km/h]	52.0	65.2	61.0	59.7	59.3	55.7	50.7						
Top Speed [km/h]	65.7	67.0	61.9	60.4	59.3	57.5	53.9						
Avg. Dist. to Rail [m]	5.9	3.4	1.3	3.0	2.5	4.4	2.2						
Avg. Stride Freq. [Hz]	2.1	2.2	2.1	2.1	2.1	2.1	2.0						
Avg. Stride Length [m]	6.8	7.8	7.9	7.8	7.7	7.4	7.2						
0	1100m	1000m	900m	61 800m	700m	59.7 600m	500m	59.3 400m	300m	200m	100m	0m	80 Average Speed [km
by 1.5 - 6.8 1 - 0.5 - 0		7.8		7.9		7.8	-	7.7		7.4		7.2	Avg. Stride Length

600m

500m

400m

300m

200m

Report Created: Fri 24 January 2025 22:12 GMT+10

1100m

1000m

900m

800m

700m

[] Ranking at each section and finish

-:--- No data available at this section

1200m

NA No data available

Avg.



0m

Page 9/10



Horse/Jockey Name	Sugar Island
Final Rank	3
Fastest Section Time (Section)	-(,
Top Speed [km/h] (Section)	man.
Race State	DidNotTrack



Race 8: TAB WE'RE ON QTIS Three-Year-Old Maiden Plate - 1400m



24 January 2025 - 22:01

Track Rating: Soft 6, Weather: Fine, Rail Position: +3m 900m-W/Post; True Remainder

Section	Overall	1200m	1000m	800m	600m	400m	200m			
Section Times	-:,	-:	-:	-:	-:	-:	-:	·		
A 0 15 #3										
Average Speed [km/h]	,-	,-	,-	,-			,-			
Top Speed [km/h]	,-	,-	,-	,-	,-	,-	,-			
Avg. Dist. to Rail [m]	-,-	-,-		-,-			-,-			
Avg. Stride Freq. [Hz]										
Avg. Stride Length [m]										

Report Created: Fri 24 January 2025 22:12 GMT+10

[] Ranking at each section and finish .:-.-- No data available at this section

NA No data available



Page 10/10