



Track Rating: Good 4, Weather: Hot, Rail Position: +7m Entire

Section Field		s				Overall 1:03.54 (0:07.19)	1000m 0:56.35 (0:11.05)	800m 0:45.30 (0:11.48)	600m 0:33.82 (0:10.55)	400m 0:23.27 (0:11.10)	200m 0:12.17 (0:12.17)		Last 600m 0:33.82	
Rank	ΤΑΙ	B Horse/Jockey	Barrier	Top Speed [km/h]	Fastest Section							Margin		Distance Travelled [m]
1	6	AMBERINGER	1	68.4	0:07.57	1:03.54 [1]	0:55.97 [5]	0:44.88 [4]	0:33.64 [3]	0:22.82 [3]	0:11.82 [3]	1:03.54	0:33.64	
		Jackson Murphy		600m	Overall	(0:07.57)	(0:11.09)	(0:11.24)	(0:10.82)	(0:11.00)	(0:11.82)			
2	8	THUNDER KNOB	9	68.8	0:07.21	1:03.55 [2]	0:56.34 [2]	0:45.18 [2]	0:33.78 [2]	0:23.00 [2]	0:11.94 [2]	0.07L	0:33.78	+1
		Warwick Satherley		600m	Overall	(0:07.21)	(0:11.16)	(0:11.40)	(0:10.78)	(0:11.06)	(0:11.94)			
3	7	MORE STYLISH	8	69.3	0:07.19	1:03.77 [3]	0:56.58 [1]	0:45.53 [1]	0:34.05 [1]	0:23.50 [1]	0:12.40 [1]	1.36L	0:34.05	+2
		Olivia Kendal		600m	Overall	(0:07.19)	(0:11.05)	(0:11.48)	(0:10.55)	(0:11.10)	(0:12.40)			
4	9	OUR HEART THROB	5	69.5	0:07.92	1:03.90 [4]	0:55.98 [8]	0:44.60 [8]	0:33.25 [8]	0:22.69 [8]	0:11.94 [4]	2.1L	0:33.25	-3
		Georgina Cartwright		600m	Overall	(0:07.92)	(0:11.38)	(0:11.35)	(0:10.56)	(0:10.75)	(0:11.94)			
5	1	BIG SHOOTER	7	68.9	0:07.70	1:04.19 [5]	0:56.49 [6]	0:45.10 [7]	0:33.84 [7]	0:23.19 [6]	0:12.15 [6]	3.82L	0:33.84	+5
		Liv O'Donnell		600m	Overall	(0:07.70)	(0:11.39)	(0:11.26)	(0:10.65)	(0:11.04)	(0:12.15)			
6	5	GETTIN' LIPPY	3	67.1	0:07.39	1:04.20 [6]	0:56.81 [3]	0:45.62 [3]	0:34.24 [4]	0:23.42 [4]	0:12.18 [5]	3.9L	0:34.24	+2
		Chris Meehan		600m	Overall	(0:07.39)	(0:11.19)	(0:11.38)	(0:10.82)	(0:11.24)	(0:12.18)			
7	10	CANTOR	4	67.9	0:08.10	1:04.42 [7]	0:56.32 [9]	0:45.00 [9]	0:33.72 [9]	0:23.00 [9]	0:12.08 [9]	5.19L	0:33.72	+0
		Sean Cormack		600m	Overall	(0:08.10)	(0:11.32)	(0:11.28)	(0:10.72)	(0:10.92)	(0:12.08)			
8	4	SWEET FANTASY	2	67.8	0:07.74	1:04.50 [8]	0:56.76 [7]	0:45.65 [5]	0:34.21 [6]	0:23.45 [7]	0:12.25 [8]	5.67L	0:34.21	+1
		Tasha Chambers		600m	Overall	(0:07.74)	(0:11.11)	(0:11.44)	(0:10.76)	(0:11.20)	(0:12.25)			
9	2	ANSWERING	6	67.8	0:07.56	1:04.71 [9]	0:57.15 [4]	0:45.86 [6]	0:34.50 [5]	0:23.75 [5]	0:12.49 [7]	6.87L	0:34.50	+4
		Raul Silvera Olivera		600m	Overall	(0:07.56)	(0:11.29)	(0:11.36)	(0:10.75)	(0:11.26)	(0:12.49)			

Scratched: Discovered Gold (#3)

Report Created: Thu 23 January 2025 13:00 GMT+ (Note: Timing is based on position data)

- [] Ranking at each section and finish
- -:--- No data available at this section

NA No data available

SCN Saddle cloth number DNF Did not finish

DNT Did not track



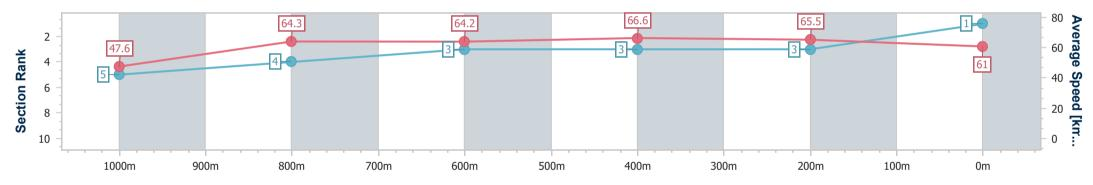
Page 1/10

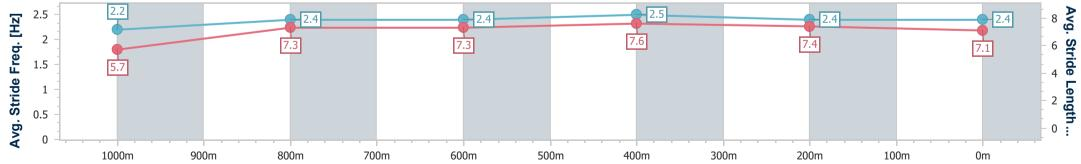
Horse/Jockey Name	Amberinger	
Final Rank	1	
Fastest Section Time (Section)	0:07.57 (Overall)	Ũ
Top Speed [km/h] (Section)	68.4 (600m)	RACING
Race State	Finished	QUEENSLAND



Track Rating: Good 4, Weather: Hot, Rail Position: +7m Entire

Section	Overall	1000m	800m	600m	400m	200m				
Section Times	1:03.54 [1] (0:07.57)	0:55.97 [5] (0:11.09)	0:44.88 [4] (0:11.24)	0:33.64 [3] (0:10.82)	0:22.82 [3] (0:11.00)	0:11.82 [3] (0:11.82)				
Average Speed [km/h]	47.6	64.3	64.2	66.6	65.5	61.0				
Top Speed [km/h]	62.7	65.6	65.6	68.4	67.5	64.7				
Avg. Dist. to Rail [m]	0.6	1.3	0.7	2.0	3.9	4.2				
Avg. Stride Freq. [Hz]	2.2	2.4	2.4	2.5	2.4	2.4				
Avg. Stride Length [m]	5.7	7.3	7.3	7.6	7.4	7.1				





Report Created: Thu 23 January 2025 13:00 GMT+10

[] Ranking at each section and finish

-:--- No data available at this section

NA No data available



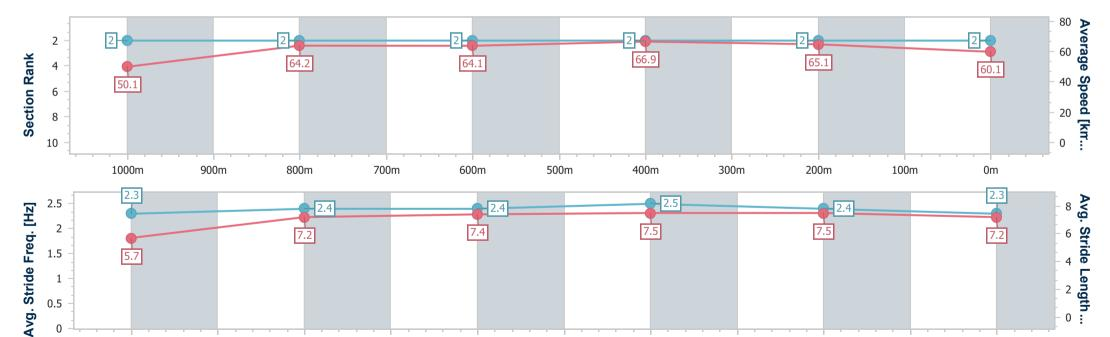
Page 2/10

Horse/Jockey Name	Thunder Knob	
Final Rank	2	
Fastest Section Time (Section)	0:07.21 (Overall)	Ũ
Top Speed [km/h] (Section)	68.8 (600m)	RACING
Race State	Finished	QUEENSLAND



Track Rating: Good 4, Weather: Hot, Rail Position: +7m Entire

Section	Overall	1000m	800m	600m	400m	200m			
Section Times	1:03.55 [2] (0:07.21)	0:56.34 [2] (0:11.16)	0:45.18 [2] (0:11.40)	0:33.78 [2] (0:10.78)	0:23.00 [2] (0:11.06)	0:11.94 [2] (0:11.94)			
Average Speed [km/h]	50.1	64.2	64.1	66.9	65.1	60.1			
Top Speed [km/h]	64.8	65.6	65.5	68.8	66.8	63.6			
Avg. Dist. to Rail [m]	6.9	1.0	2.0	3.1	2.6	3.2			
Avg. Stride Freq. [Hz]	2.3	2.4	2.4	2.5	2.4	2.3			
Avg. Stride Length [m]	5.7	7.2	7.4	7.5	7.5	7.2			



500m

400m

300m

200m

800m

700m

600m

900m

[] Ranking at each section and finish

1000m

No data available at this section $\{a_i^*\}_{i=1,\dots,n-1}$

No data available NA

0.5 0



0m

Page 3/10

100m

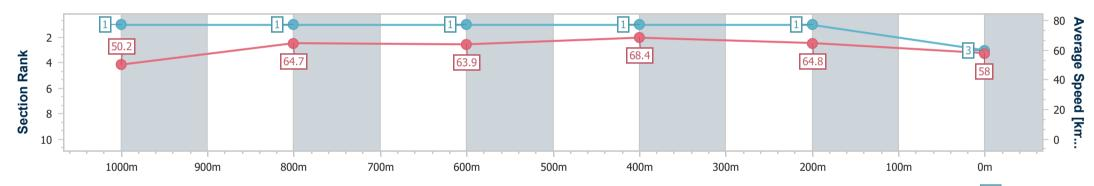
T

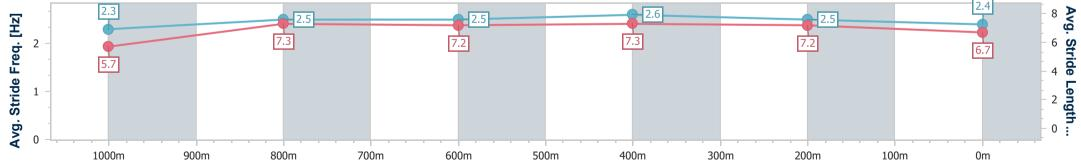
Horse/Jockey Name	More Stylish	
Final Rank	3	
Fastest Section Time (Section)	0:07.19 (Overall)	Ũ
Top Speed [km/h] (Section)	69.3 (600m)	RACING
Race State	Finished	QUEENSLAND



Track Rating: Good 4, Weather: Hot, Rail Position: +7m Entire

Section	Overall	1000m	800m	600m	400m	200m				
Section Times	1:03.77 [3] (0:07.19)	0:56.58 [1] (0:11.05)	0:45.53 [1] (0:11.48)	0:34.05 [1] (0:10.55)	0:23.50 [1] (0:11.10)	0:12.40 [1] (0:12.40)				
Average Speed [km/h]	50.2	64.7	63.9	68.4	64.8	58.0				
Top Speed [km/h]	64.5	65.9	65.6	69.3	67.5	62.8				
Avg. Dist. to Rail [m]	5.5	1.1	2.4	3.2	4.2	4.1				
Avg. Stride Freq. [Hz]	2.3	2.5	2.5	2.6	2.5	2.4				
Avg. Stride Length [m]	5.7	7.3	7.2	7.3	7.2	6.7				





Report Created: Thu 23 January 2025 13:00 GMT+10

[] Ranking at each section and finish

-:--- No data available at this section

NA No data available



Page 4/10

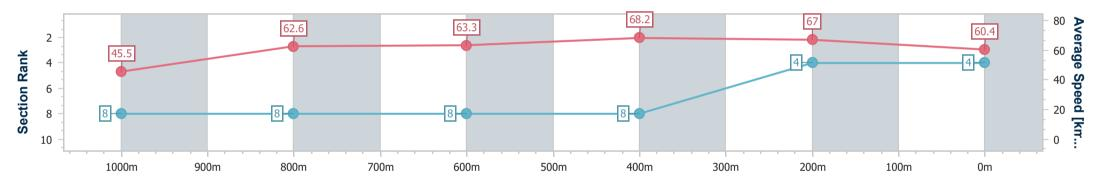
1	

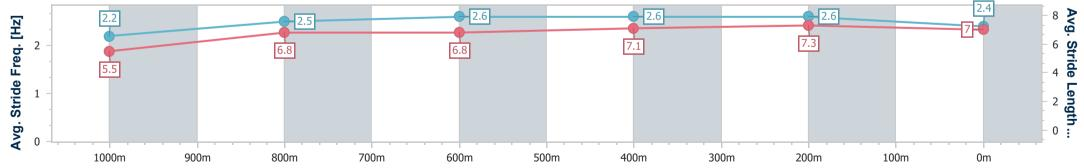
Horse/Jockey Name	Our Heart Throb	
Final Rank	4	
Fastest Section Time (Section)	0:07.92 (Overall)	Ũ
Top Speed [km/h] (Section)	69.5 (600m)	RACING
Race State	Finished	QUEENSLAND



Track Rating: Good 4, Weather: Hot, Rail Position: +7m Entire

Section	Overall	1000m	800m	600m	400m	200m				
Section Times	1:03.90 [4] (0:07.92)	0:55.98 [8] (0:11.38)	0:44.60 [8] (0:11.35)	0:33.25 [8] (0:10.56)	0:22.69 [8] (0:10.75)	0:11.94 [4] (0:11.94)				
Average Speed [km/h]	45.5	62.6	63.3	68.2	67.0	60.4				
Top Speed [km/h]	59.8	64.3	65.2	69.5	69.5	65.3				
Avg. Dist. to Rail [m]	3.4	1.6	0.6	2.0	3.2	4.0				
Avg. Stride Freq. [Hz]	2.2	2.5	2.6	2.6	2.6	2.4				
Avg. Stride Length [m]	5.5	6.8	6.8	7.1	7.3	7.0				





Report Created: Thu 23 January 2025 13:00 GMT+10

[] Ranking at each section and finish

-:--- No data available at this section

NA No data available



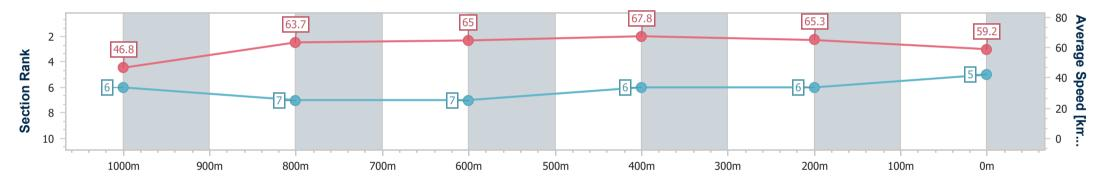
Page 5/10

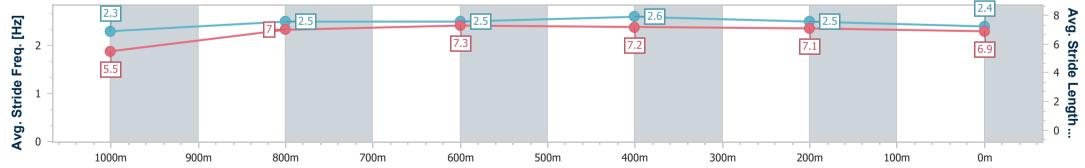
Horse/Jockey Name	Big Shooter	
Final Rank	5	
Fastest Section Time (Section)	0:07.70 (Overall)	Ũ
Top Speed [km/h] (Section)	68.9 (600m)	RACING
Race State	Finished	QUEENSLAND



Track Rating: Good 4, Weather: Hot, Rail Position: +7m Entire

Section	Overall	1000m	800m	600m	400m	200m				
Section Times	1:04.19 [5] (0:07.70)	0:56.49 [6] (0:11.39)	0:45.10 [7] (0:11.26)	0:33.84 [7] (0:10.65)	0:23.19 [6] (0:11.04)	0:12.15 [6] (0:12.15)				
Average Speed [km/h]	46.8	63.7	65.0	67.8	65.3	59.2				
Top Speed [km/h]	63.0	65.7	67.0	68.9	68.0	63.0				
Avg. Dist. to Rail [m]	7.2	2.0	2.1	6.1	8.9	7.9				
Avg. Stride Freq. [Hz]	2.3	2.5	2.5	2.6	2.5	2.4				
Avg. Stride Length [m]	5.5	7.0	7.3	7.2	7.1	6.9				





Report Created: Thu 23 January 2025 13:00 GMT+10

[] Ranking at each section and finish

-:--- No data available at this section

NA No data available



Page 6/10

Horse/Jockey Name	Gettin' Lippy	
Final Rank	6	
Fastest Section Time (Section)	0:07.39 (Overall)	Ũ
Top Speed [km/h] (Section)	67.1 (600m)	RACING
Race State	Finished	QUEENSLAND



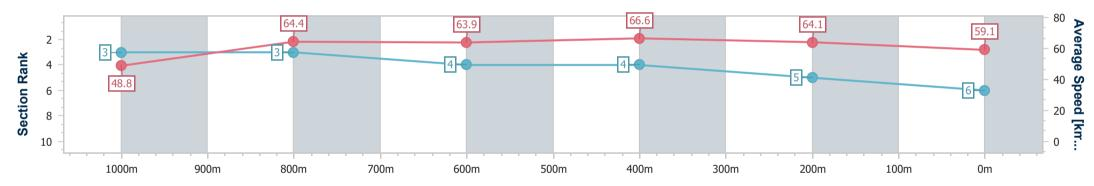
Page 7/10

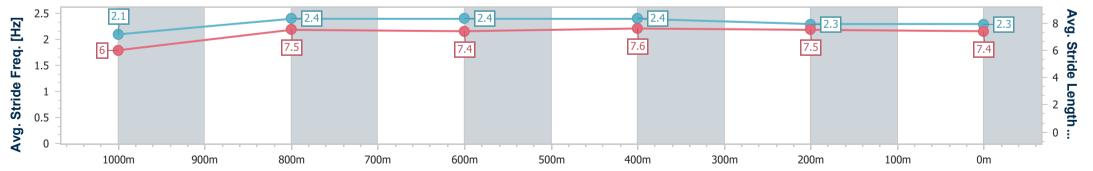
TRIPLESDATA

Track Rating: Good 4, Weather: Hot, Rail Position: +7m Entire

data processed by

Section	Overall	1000m	800m	600m	400m	200m				
Section Times	1:04.20 [6] (0:07.39)	0:56.81 [3] (0:11.19)	0:45.62 [3] (0:11.38)	0:34.24 [4] (0:10.82)	0:23.42 [4] (0:11.24)	0:12.18 [5] (0:12.18)				
Average Speed [km/h]	48.8	64.4	63.9	66.6	64.1	59.1				
Top Speed [km/h]	62.4	65.1	65.0	67.1	66.3	62.2				
Avg. Dist. to Rail [m]	2.8	0.3	1.5	3.3	4.1	3.3				
Avg. Stride Freq. [Hz]	2.1	2.4	2.4	2.4	2.3	2.3				
Avg. Stride Length [m]	6.0	7.5	7.4	7.6	7.5	7.4				





Report Created: Thu 23 January 2025 13:00 GMT+10

[] Ranking at each section and finish

-:--- No data available at this section

NA No data available

Horse/Jockey Name	Cantor	
Final Rank	7	
Fastest Section Time (Section)	0:08.10 (Overall)	Ũ
Top Speed [km/h] (Section)	67.9 (600m)	RACING
Race State	Finished	QUEENSLAND



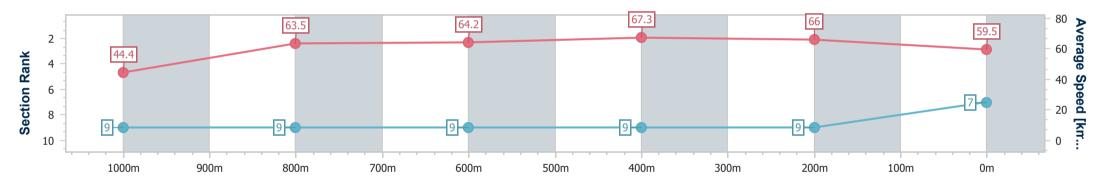
Page 8/10

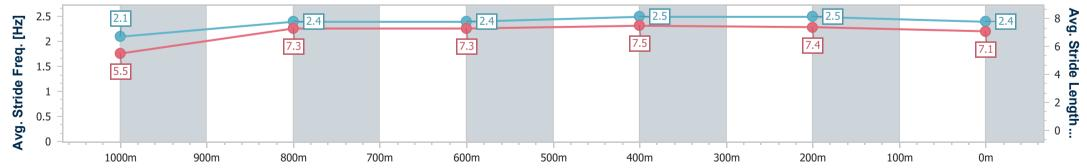
TRIPLESDATA

Track Rating: Good 4, Weather: Hot, Rail Position: +7m Entire

data processed by

Section	Overall	1000m	800m	600m	400m	200m				
Section Times	1:04.42 [7] (0:08.10)	0:56.32 [9] (0:11.32)	0:45.00 [9] (0:11.28)	0:33.72 [9] (0:10.72)	0:23.00 [9] (0:10.92)	0:12.08 [9] (0:12.08)				
Average Speed [km/h]	44.4	63.5	64.2	67.3	66.0	59.5				
Top Speed [km/h]	56.7	65.6	65.5	67.9	67.5	63.2				
Avg. Dist. to Rail [m]	4.0	0.4	1.1	3.2	7.5	9.8				
Avg. Stride Freq. [Hz]	2.1	2.4	2.4	2.5	2.5	2.4				
Avg. Stride Length [m]	5.5	7.3	7.3	7.5	7.4	7.1				





Report Created: Thu 23 January 2025 13:00 GMT+10

[] Ranking at each section and finish

-:--- No data available at this section

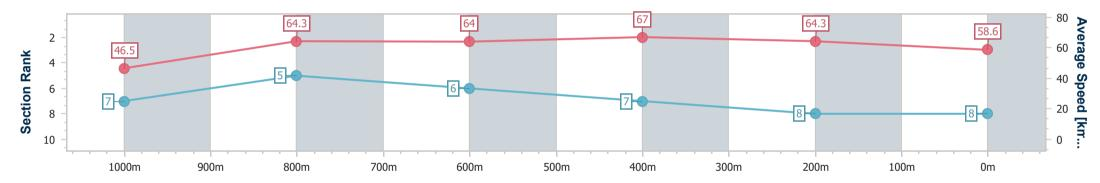
NA No data available

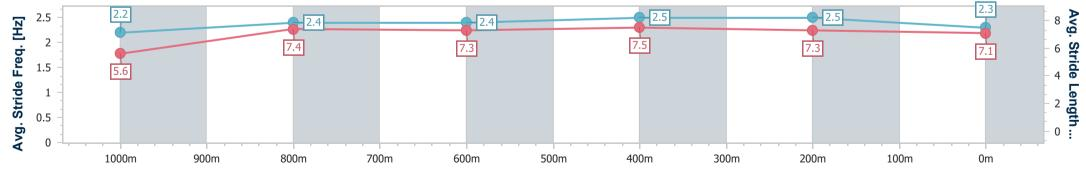
Horse/Jockey Name	Sweet Fantasy	
Final Rank	8	
Fastest Section Time (Section)	0:07.74 (Overall)	Ũ
Top Speed [km/h] (Section)	67.8 (600m)	RACING
Race State	Finished	QUEENSLAND



Track Rating: Good 4, Weather: Hot, Rail Position: +7m Entire

Section	Overall	1000m	800m	600m	400m	200m				
Section Times	1:04.50 [8] (0:07.74)	0:56.76 [7] (0:11.11)	0:45.65 [5] (0:11.44)	0:34.21 [6] (0:10.76)	0:23.45 [7] (0:11.20)	0:12.25 [8] (0:12.25)				
Average Speed [km/h]	46.5	64.3	64.0	67.0	64.3	58.6				
Top Speed [km/h]	63.4	65.0	65.3	67.8	66.0	62.9				
Avg. Dist. to Rail [m]	1.1	1.0	2.0	4.2	6.4	6.3				
Avg. Stride Freq. [Hz]	2.2	2.4	2.4	2.5	2.5	2.3				
Avg. Stride Length [m]	5.6	7.4	7.3	7.5	7.3	7.1				





Report Created: Thu 23 January 2025 13:00 GMT+10

[] Ranking at each section and finish

-:--- No data available at this section

NA No data available



Page 9/10

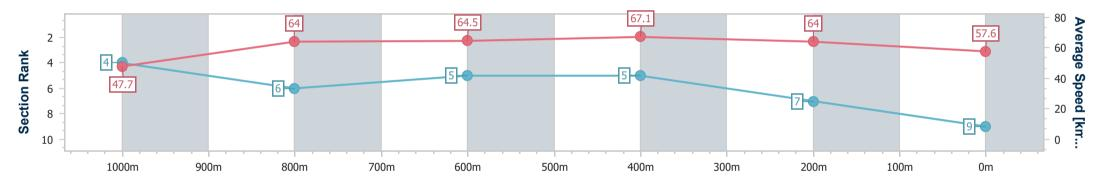
7

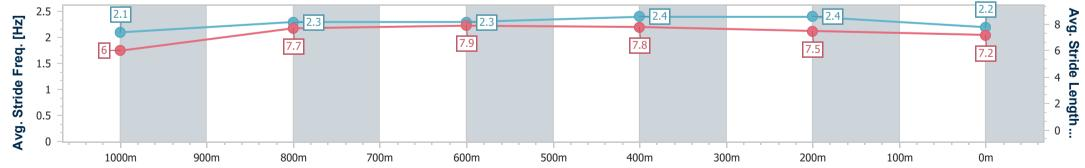
Horse/Jockey Name	Answering	
Final Rank	9	
Fastest Section Time (Section)	0:07.56 (Overall)	Ũ
Top Speed [km/h] (Section)	67.8 (600m)	RACING
Race State	Finished	QUEENSLAND



Track Rating: Good 4, Weather: Hot, Rail Position: +7m Entire

Section	Overall	1000m	800m	600m	400m	200m			
Section Times	1:04.71 [9] (0:07.56)	0:57.15 [4] (0:11.29)	0:45.86 [6] (0:11.36)	0:34.50 [5] (0:10.75)	0:23.75 [5] (0:11.26)	0:12.49 [7] (0:12.49)			
Average Speed [km/h]	47.7	64.0	64.5	67.1	64.0	57.6			
Top Speed [km/h]	62.7	64.5	65.2	67.8	67.1	61.2			
Avg. Dist. to Rail [m]	5.9	1.1	2.3	4.4	7.7	8.5			
Avg. Stride Freq. [Hz]	2.1	2.3	2.3	2.4	2.4	2.2			
Avg. Stride Length [m]	6.0	7.7	7.9	7.8	7.5	7.2			





Report Created: Thu 23 January 2025 13:00 GMT+10

[] Ranking at each section and finish

-:--- No data available at this section

NA No data available



Page 10/10