

Race 7: RACING QUEENSLAND MAGIC MILLIONS QTIS OPEN - 1300m



17 January 2025 - 20:55

Track Rating: Good 4, Weather: Overcast, Rail Position: +0.5m 800m-400m; True Remainder

Section Field		s				Overall 1:15.55 (0:08.13)	1200m 1:07.42 (0:10.69)	1000m 0:56.73 (0:11.17)	800m 0:45.56 (0:11.50)	600m 0:34.06 (0:11.52)	400m 0:22.54 (0:11.21)	Last 600m 0:34.06	
Rank	TAE	3 Horse/Jockey	Barrier	Top Speed [km/h]	Fastest Section								Distance Travelled [m]
1	3	HIDDEN WEALTH	9	68.5	0:08.15	1:15.55 [1]	1:07.40 [2]	0:56.73 [1]	0:45.56 [1]	0:34.06 [1]	0:22.54 [1]	0:34.06	
		Tommy Berry		1200m	Overall	(0:08.15)	(0:10.67)	(0:11.17)	(0:11.50)	(0:11.52)	(0:11.21)		
2	2	CIFRADO	3	65.7	0:08.24	1:15.64 [2]	1:07.40 [5]	0:56.27 [6]	0:45.05 [6]	0:33.65 [6]	0:22.37 [6]	0:33.65	-2
		Boris Thornton		200m	Overall	(0:08.24)	(0:11.13)	(0:11.22)	(0:11.40)	(0:11.28)	(0:11.29)		
3	6	BOOM TORQUE	1	66.7	0:08.35	1:15.80 [3]	1:07.45 [7]	0:56.28 [7]	0:44.91 [8]	0:33.41 [10]	0:22.26 [8]	0:33.41	-4
		Blake Shinn		400m	Overall	(0:08.35)	(0:11.17)	(0:11.37)	(0:11.50)	(0:11.15)	(0:10.93)		
4	13	SAFEWORK	4	66.7	0:08.16	1:16.03 [4]	1:07.87 [4]	0:56.94 [4]	0:45.81 [3]	0:34.32 [4]	0:22.93 [3]	0:34.32	-5
		Robbie Dolan		1200m	Overall	(0:08.16)	(0:10.93)	(0:11.13)	(0:11.49)	(0:11.39)	(0:11.15)		
5	1	YELLOW BRICK	10	67.9	0:08.29	1:16.13 [5]	1:07.84 [6]	0:57.07 [3]	0:45.79 [5]	0:34.18 [5]	0:22.88 [5]	0:34.18	+5
		Jason Collett		1200m	Overall	(0:08.29)	(0:10.77)	(0:11.28)	(0:11.61)	(0:11.30)	(0:11.31)		
6	16	BOHEMIAN LAD	2	67.2	0:08.13	1:16.24 [6]	1:08.11 [1]	0:57.09 [5]	0:45.90 [4]	0:34.54 [3]	0:23.06 [4]	0:34.54	-3
		Ron Stewart		1200m	Overall	(0:08.13)	(0:11.02)	(0:11.19)	(0:11.36)	(0:11.48)	(0:11.36)		
7	8	CORFE CASTLE	5	65.9	0:08.35	1:16.29 [7]	1:07.94 [8]	0:56.74 [8]	0:45.53 [7]	0:34.06 [8]	0:22.78 [7]	0:34.06	-3
		Tyler Schiller		400m	Overall	(0:08.35)	(0:11.20)	(0:11.21)	(0:11.47)	(0:11.28)	(0:11.21)		
8	12	SKIRT THE LAW	8	66.7	0:08.46	1:16.85 [8]	1:08.39 [9]	0:57.25 [9]	0:45.95 [9]	0:34.53 [9]	0:23.12 [10]	0:34.53	+5
		Craig Williams		1200m	Overall	(0:08.46)	(0:11.14)	(0:11.30)	(0:11.42)	(0:11.41)	(0:11.22)		
9	9	MISHANI ALOHA	7	68.2	0:08.16	1:17.19 [9]	1:09.03 [3]	0:58.31 [2]	0:47.18 [2]	0:35.66 [2]	0:24.17 [2]	0:35.66	-4
		Cejay Graham		1200m	Overall	(0:08.16)	(0:10.72)	(0:11.13)	(0:11.52)	(0:11.49)	(0:11.67)		
10	14	VIMINELE	6	66.3	0:08.72	1:17.50 [10]	1:08.78 [10]	0:57.65 [10]	0:46.53 [10]	0:35.33 [7]	0:23.90 [9]	0:35.33	+1
		Bailey Wheeler		1000m	Overall	(0:08.72)	(0:11.13)	(0:11.12)	(0:11.20)	(0:11.43)	(0:11.62)		

Scratched: Territory Ash (#11), Abounding (#4), Chrysaor (#5), Find Your Own (#7), Mixed Signals (#10), Busting (#15)

Report Created: Fri 17 January 2025 21:17 GMT+1 (Note: Timing is based on position data)

[] Ranking at each section and finish .:-..- No data available at this section

NA No data available

SCN Saddle cloth number
DNF Did not finish
DNT Did not track





Race 7: RACING QUEENSLAND MAGIC MILLIONS QTIS OPEN - 1300m



17 January 2025 - 20:55

Track Rating: Good 4, Weather: Overcast, Rail Position: +0.5m 800m-400m; True Remainder

Section Field		S				200m 0:11.33 (0:11.33)			Last 600m 0:34.06	
Rank	TAE	B Horse/Jockey	Barrier	Top Speed [km/h]	Fastest Section		Margin			Distance Travelled [m]
1	3	HIDDEN WEALTH	9	68.5	0:08.15	0:11.33 [1]	1:15.55		0:34.06	
		Tommy Berry		1200m	Overall	(0:11.33)				
2	2	CIFRADO	3	65.7	0:08.24	0:11.08 [5]	0.5L		0:33.65	-2
		Boris Thornton		200m	Overall	(0:11.08)				
3	6	BOOM TORQUE	1	66.7	0:08.35	0:11.33 [3]	1.3L		0:33.41	-4
		Blake Shinn		400m	Overall	(0:11.33)				
4	13	SAFEWORK	4	66.7	0:08.16	0:11.78 [2]	2.6L		0:34.32	-5
		Robbie Dolan		1200m	Overall	(0:11.78)				
5	1	YELLOW BRICK	10	67.9	0:08.29	0:11.57 [6]	3.1L		0:34.18	+5
		Jason Collett		1200m	Overall	(0:11.57)				
6	16	BOHEMIAN LAD	2	67.2	0:08.13	0:11.70 [4]	3.6L		0:34.54	-3
		Ron Stewart		1200m	Overall	(0:11.70)				
7	8	CORFE CASTLE	5	65.9	0:08.35	0:11.57 [8]	3.8L		0:34.06	-3
		Tyler Schiller		400m	Overall	(0:11.57)				
8	12	SKIRT THE LAW	8	66.7	0:08.46	0:11.90 [9]	7.1L		0:34.53	+5
		Craig Williams		1200m	Overall	(0:11.90)				
9	9	MISHANI ALOHA	7	68.2	0:08.16	0:12.50 [7]	8.9L		0:35.66	-4
		Cejay Graham		1200m	Overall	(0:12.50)				
10	14	VIMINELE	6	66.3	0:08.72	0:12.28 [10]	10.7L		0:35.33	+1
		Bailey Wheeler		1000m	Overall	(0:12.28)				

Scratched: Territory Ash (#11), Abounding (#4), Chrysaor (#5), Find Your Own (#7), Mixed Signals (#10), Busting (#15)

Report Created: Fri 17 January 2025 21:17 GMT+1 (Note: Timing is based on position data)

[] Ranking at each section and finish .:-..- No data available at this section

NA No data available

SCN Saddle cloth number
DNF Did not finish
DNT Did not track





Horse/Jockey Name	Hidden Wealth
Final Rank	1
Fastest Section Time (Section)	0:08.15 (Overall)
Top Speed [km/h] (Section)	68.5 (1200m)
Race State	Finished



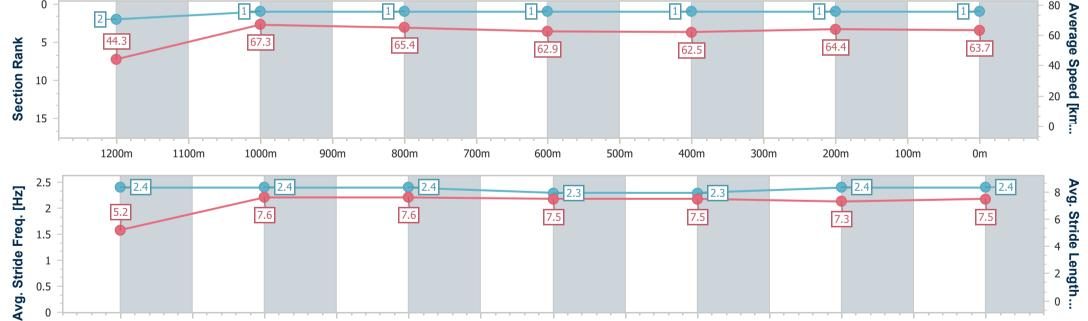
Race 7: RACING QUEENSLAND MAGIC MILLIONS QTIS OPEN - AQUIS PARK 1300m



17 January 2025 - 20:55

Track Rating: Good 4, Weather: Overcast, Rail Position: +0.5m 800m-400m: True Remainder

									000111	ioom, mue kem	amaer		
Section	Overall	1200m	1000m	800m	600m	400m	200m						
Section Times	1:15.55 [1] (0:08.15)	1:07.40 [2] (0:10.67)	0:56.73 [1] (0:11.17)	0:45.56 [1] (0:11.50)	0:34.06 [1] (0:11.52)	0:22.54 [1] (0:11.21)	0:11.33 [1] (0:11.33)						
Average Speed [km/h]	44.3	67.3	65.4	62.9	62.5	64.4	63.7						
Top Speed [km/h]	65.0	68.5	67.2	64.0	63.8	65.6	65.7						
Avg. Dist. to Rail [m]	10.3	5.3	2.5	1.3	0.6	3.5	5.5						
Avg. Stride Freq. [Hz]	2.4	2.4	2.4	2.3	2.3	2.4	2.4						
Avg. Stride Length [m]	5.2	7.6	7.6	7.5	7.5	7.3	7.5						
0													00.
0 -		1		1		1		1		1		1	80 Ave
> 5 44.3		C7.2				-		-				Ψ	- 60 <u>a</u>



600m

500m

400m

300m

200m

Report Created: Fri 17 January 2025 21:17 GMT+10

1100m

1000m

900m

800m

700m

[] Ranking at each section and finish

No data available at this section -0----

1200m

NA No data available



0m



Horse/Jockey Name	Cifrado
Final Rank	2
Fastest Section Time (Section)	0:08.24 (Overall)
Top Speed [km/h] (Section)	65.7 (200m)
Race State	Finished

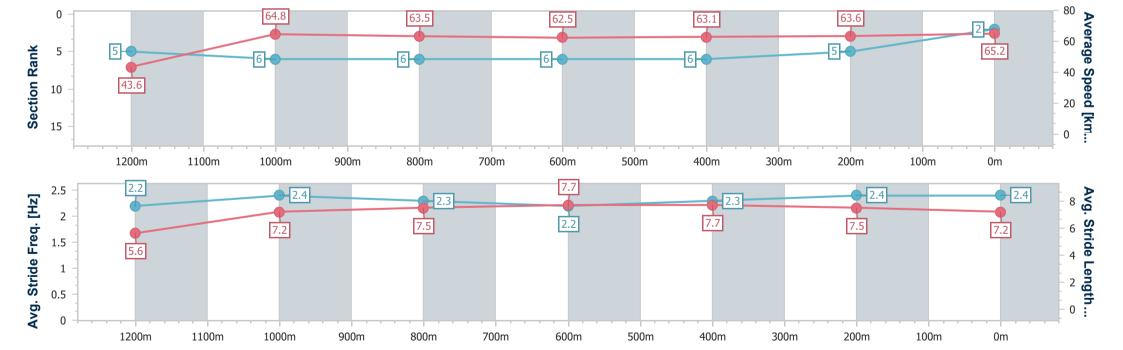


Race 7: RACING QUEENSLAND MAGIC MILLIONS QTIS OPEN - AQUIS PARK
1300m

17 January 2025 - 20:55

Track Rating: Good 4, Weather: Overcast, Rail Position: +0.5m 800m-400m; True Remainder

Section	Overall	1200m	1000m	800m	600m	400m	200m
Section Times	1:15.64 [2] (0:08.24)	1:07.40 [5] (0:11.13)	0:56.27 [6] (0:11.22)	0:45.05 [6] (0:11.40)	0:33.65 [6] (0:11.28)	0:22.37 [6] (0:11.29)	0:11.08 [5] (0:11.08)
Average Speed [km/h]	43.6	64.8	63.5	62.5	63.1	63.6	65.2
Top Speed [km/h]	62.7	65.6	64.7	63.1	64.3	65.3	65.7
Avg. Dist. to Rail [m]	4.0	1.1	1.9	2.8	2.3	2.8	6.8
Avg. Stride Freq. [Hz]	2.2	2.4	2.3	2.2	2.3	2.4	2.4
Avg. Stride Length [m]	5.6	7.2	7.5	7.7	7.7	7.5	7.2



Report Created: Fri 17 January 2025 21:17 GMT+10

[] Ranking at each section and finish

-:--- No data available at this section

NA No data available



Page 4/12



Horse/Jockey Name	Boom Torque
Final Rank	3
Fastest Section Time (Section)	0:08.35 (Overall)
Top Speed [km/h] (Section)	66.7 (400m)
Race State	Finished



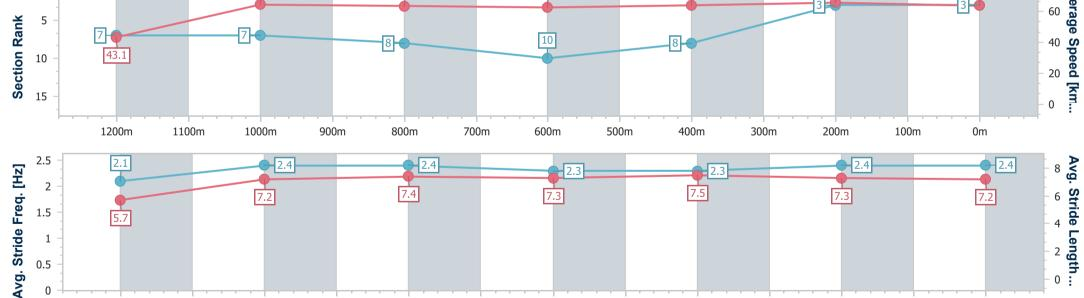
Race 7: RACING QUEENSLAND MAGIC MILLIONS QTIS OPEN - AQUIS PARK 1300m



17 January 2025 - 20:55

Track Rating: Good 4, Weather: Overcast, Rail Position: +0.5m 800m-400m: True Remainder

									000111-2	ioom; irue kemi	aniuei		
Section	Overall	1200m	1000m	800m	600m	400m	200m						
Section Times	1:15.80 [3] (0:08.35)	1:07.45 [7] (0:11.17)	0:56.28 [7] (0:11.37)	0:44.91 [8] (0:11.50)	0:33.41 [10] (0:11.15)	0:22.26 [8] (0:10.93)	0:11.33 [3] (0:11.33)						
Average Speed [km/h]	43.1	64.3	63.5	62.5	63.9	65.6	63.6						
Top Speed [km/h]	60.6	65.5	64.8	63.6	64.7	66.7	65.4						
Avg. Dist. to Rail [m]	2.2	0.7	0.7	0.5	2.6	1.7	1.9						
Avg. Stride Freq. [Hz]	2.1	2.4	2.4	2.3	2.3	2.4	2.4						
Avg. Stride Length [m]	5.7	7.2	7.4	7.3	7.5	7.3	7.2						
0 -		64.3		63.5		62.5		63.9		65.6		63.6	80 Avers



600m

500m

400m

300m

200m

Report Created: Fri 17 January 2025 21:17 GMT+10

1100m

1000m

900m

800m

700m

Ranking at each section and finish []

No data available at this section -0----

1200m

NA No data available



0m

Page 5/12



Horse/Jockey Name	Safework
Final Rank	4
Fastest Section Time (Section)	0:08.16 (Overall)
Top Speed [km/h] (Section)	66.7 (1200m)
Race State	Finished

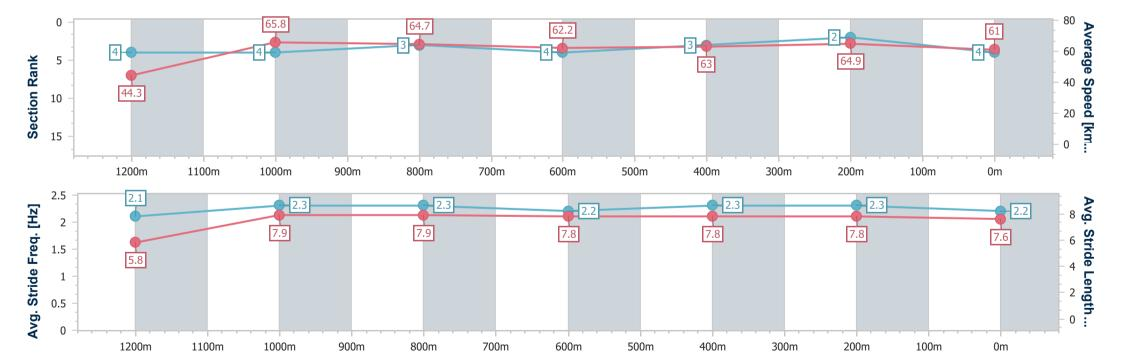


Race 7: RACING QUEENSLAND MAGIC MILLIONS QTIS OPEN - AQUIS PARK
1300m

17 January 2025 - 20:55

Track Rating: Good 4, Weather: Overcast, Rail Position: +0.5m 800m-400m; True Remainder

Section	Overall	1200m	1000m	800m	600m	400m	200m
555.1011	O.Siun	.230111	1030111	000111	230111		230111
Section Times	1:16.03 [4] (0:08.16)	1:07.87 [4] (0:10.93)	0:56.94 [4] (0:11.13)	0:45.81 [3] (0:11.49)	0:34.32 [4] (0:11.39)	0:22.93 [3] (0:11.15)	0:11.78 [2] (0:11.78)
Average Speed [km/h]	44.3	65.8	64.7	62.2	63.0	64.9	61.0
Top Speed [km/h]	63.5	66.7	65.8	63.3	63.8	65.7	64.2
Avg. Dist. to Rail [m]	5.6	2.3	0.6	1.2	1.0	3.7	5.9
Avg. Stride Freq. [Hz]	2.1	2.3	2.3	2.2	2.3	2.3	2.2
Avg. Stride Length [m]	5.8	7.9	7.9	7.8	7.8	7.8	7.6



Report Created: Fri 17 January 2025 21:17 GMT+10

[] Ranking at each section and finish

-:--- No data available at this section

NA No data available



Page 6/12



Horse/Jockey Name	Yellow Brick
Final Rank	5
Fastest Section Time (Section)	0:08.29 (Overall)
Top Speed [km/h] (Section)	67.9 (1200m)
Race State	Finished

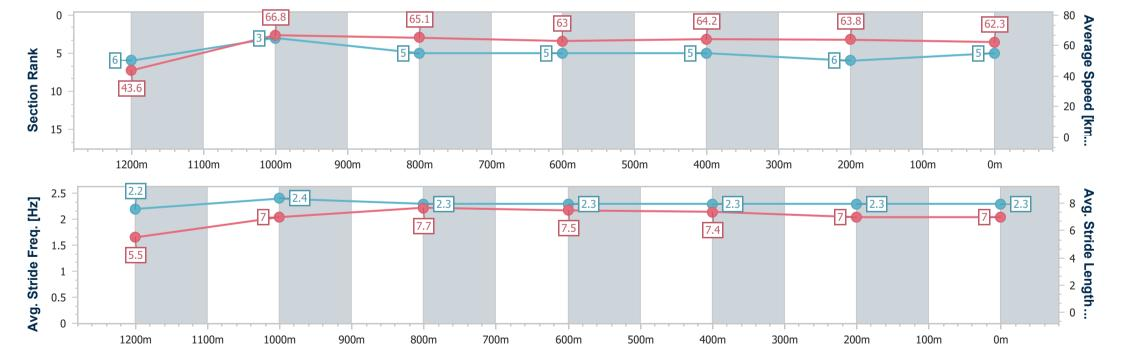


Race 7: RACING QUEENSLAND MAGIC MILLIONS QTIS OPEN - AQUIS PARK
1300m

17 January 2025 - 20:55

Track Rating: Good 4, Weather: Overcast, Rail Position: +0.5m 800m-400m; True Remainder

Section	Overall	1200m	1000m	800m	600m	400m	200m	
Section Times	1:16.13 [5] (0:08.29)	1:07.84 [6] (0:10.77)	0:57.07 [3] (0:11.28)	0:45.79 [5] (0:11.61)	0:34.18 [5] (0:11.30)	0:22.88 [5] (0:11.31)	0:11.57 [6] (0:11.57)	
Average Speed [km/h]	43.6	66.8	65.1	63.0	64.2	63.8	62.3	
Top Speed [km/h]	63.7	67.9	66.9	63.7	65.4	64.7	63.7	
Avg. Dist. to Rail [m]	11.4	4.5	3.4	3.8	1.4	3.9	7.8	
Avg. Stride Freq. [Hz]	2.2	2.4	2.3	2.3	2.3	2.3	2.3	
Avg. Stride Length [m]	5.5	7.0	7.7	7.5	7.4	7.0	7.0	



Report Created: Fri 17 January 2025 21:17 GMT+10

[] Ranking at each section and finish

-:--- No data available at this section

NA No data available



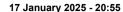
Page 7/12



Horse/Jockey Name	Bohemian Lad
Final Rank	6
Fastest Section Time (Section)	0:08.13 (Overall)
Top Speed [km/h] (Section)	67.2 (1200m)
Race State	Finished

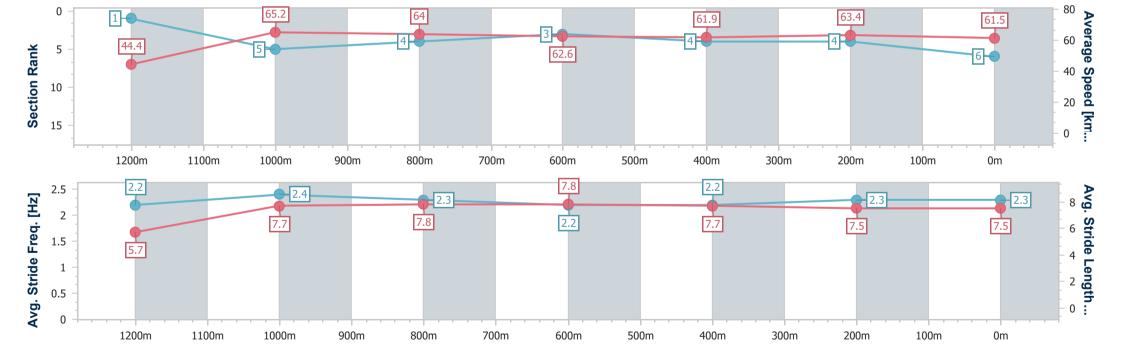


Race 7: RACING QUEENSLAND MAGIC MILLIONS QTIS OPEN - AQUIS PARK
1300m



Track Rating: Good 4, Weather: Overcast, Rail Position: +0.5m 800m-400m; True Remainder

2 11		1000	4000				
Section	Overall	1200m	1000m	800m	600m	400m	200m
Section Times	1:16.24 [6] (0:08.13)	1:08.11 [1] (0:11.02)	0:57.09 [5] (0:11.19)	0:45.90 [4] (0:11.36)	0:34.54 [3] (0:11.48)	0:23.06 [4] (0:11.36)	0:11.70 [4] (0:11.70)
Average Speed [km/h]	44.4	65.2	64.0	62.6	61.9	63.4	61.5
Top Speed [km/h]	64.2	67.2	65.0	64.1	62.9	64.5	64.1
Avg. Dist. to Rail [m]	2.9	1.1	1.3	3.0	2.3	1.4	4.2
Avg. Stride Freq. [Hz]	2.2	2.4	2.3	2.2	2.2	2.3	2.3
Avg. Stride Length [m]	5.7	7.7	7.8	7.8	7.7	7.5	7.5



Report Created: Fri 17 January 2025 21:17 GMT+10

[] Ranking at each section and finish

-:--- No data available at this section

NA No data available





Horse/Jockey Name	Corfe Castle
Final Rank	7
Fastest Section Time (Section)	0:08.35 (Overall)
Top Speed [km/h] (Section)	65.9 (400m)
Race State	Finished

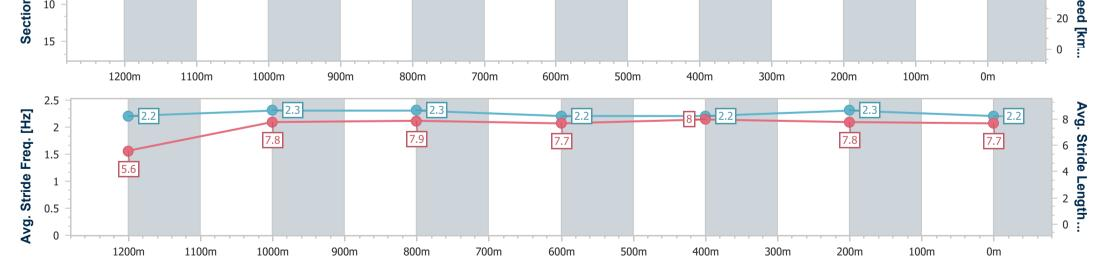


Race 7: RACING QUEENSLAND MAGIC MILLIONS QTIS OPEN - AQUIS PARK
1300m

17 January 2025 - 20:55

Track Rating: Good 4, Weather: Overcast, Rail Position: +0.5m 800m-400m: True Remainder

		800m-400m; True Remainder											
Section	Overall	1200m	1000m	800m	600m	400m	200m						
Section Times	1:16.29 [7] (0:08.35)	1:07.94 [8] (0:11.20)	0:56.74 [8] (0:11.21)	0:45.53 [7] (0:11.47)	0:34.06 [8] (0:11.28)	0:22.78 [7] (0:11.21)	0:11.57 [8] (0:11.57)						
Average Speed [km/h]	43.3	64.3	64.7	62.5	64.0	64.5	62.1						
Top Speed [km/h]	60.5	65.7	65.4	63.7	64.8	65.9	64.1						
Avg. Dist. to Rail [m]	6.2	2.2	1.2	0.3	1.2	5.6	10.1						
Avg. Stride Freq. [Hz]	2.2	2.3	2.3	2.2	2.2	2.3	2.2						
Avg. Stride Length [m]	5.6	7.8	7.9	7.7	8.0	7.8	7.7						
0 - 43.3 X 5 - 43.3		64.3		64.7		62.5		64		64.5		62.1	80 Average Spe



Report Created: Fri 17 January 2025 21:17 GMT+10

[] Ranking at each section and finish

-:--- No data available at this section

NA No data available



Page 9/12



Horse/Jockey Name	Skirt The Law
Final Rank	8
Fastest Section Time (Section)	0:08.46 (Overall)
Top Speed [km/h] (Section)	66.7 (1200m)
Pace State	Finished



Race 7: RACING QUEENSLAND MAGIC MILLIONS QTIS OPEN - AQUIS PARK
1300m

17 January 2025 - 20:55

Track Rating: Good 4, Weather: Overcast, Rail Position: +0.5m 800m-400m; True Remainder

Section	Overall	1200m	1000m	800m	600m	400m	200m						
Section Times	1:16.85 [8] (0:08.46)	1:08.39 [9] (0:11.14)	0:57.25 [9] (0:11.30)	0:45.95 [9] (0:11.42)	0:34.53 [9] (0:11.41)	0:23.12 [10] (0:11.22)	0:11.90 [9] (0:11.90)						
verage Speed [km/h]	42.7	64.7	64.9	63.7	63.8	64.5	60.5						
Top Speed [km/h]	61.0	66.7	66.2	65.9	65.1	65.2	63.5						
Avg. Dist. to Rail [m]	8.5	2.1	3.6	3.2	1.8	4.7	7.0						
Avg. Stride Freq. [Hz]	2.2	2.5	2.4	2.4	2.4	2.4	2.4						
vg. Stride Length [m]	5.4	7.1	7.4	7.4	7.4	7.4	7.1						
0 5 - 42.7 10 - 9		9		9		9		10		9		8	- 80 - 60 - 40 - 20
1200m	1100m	1000m	900m	800m	700m	600m	500m	400m	300m	200m	100m	0m	
2.5 - 2.2 1.5 - 5.4 1 - 0.5 -		7.1		7.4		7.4		7.4		7.4		7.1	- 8 - 6 - 4 - 2

600m

500m

400m

300m

200m

Report Created: Fri 17 January 2025 21:17 GMT+10

1100m

1000m

900m

800m

700m

[] Ranking at each section and finish

-:--- No data available at this section

1200m

NA No data available



0m

Page 10/12



Horse/Jockey Name	Mishani Aloha
Final Rank	9
Fastest Section Time (Section)	0:08.16 (Overall)
Top Speed [km/h] (Section)	68.2 (1200m)
Race State	Finished



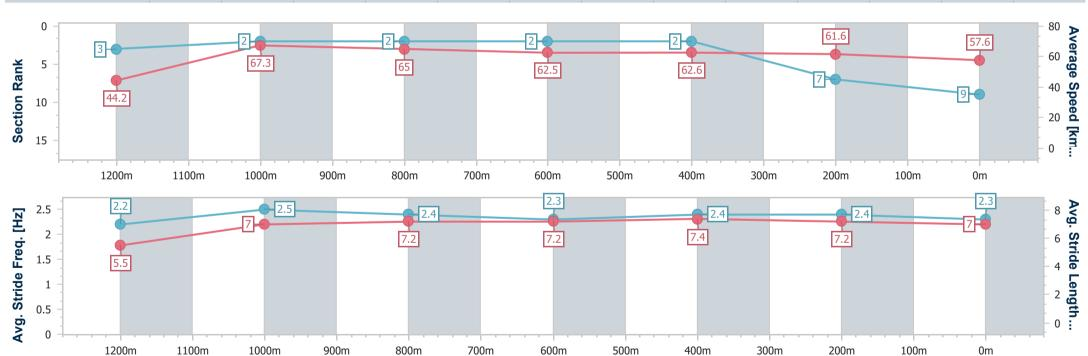
Race 7: RACING QUEENSLAND MAGIC MILLIONS QTIS OPEN - AQUIS PARK 1300m



17 January 2025 - 20:55

Track Rating: Good 4, Weather: Overcast, Rail Position: +0.5m 800m-400m; True Remainder

Section	Overall	1200m	1000m	800m	600m	400m	200m
Section	Overall	1200111	1000111	000111	000111	400111	200111
Section Times	1:17.19 [9] (0:08.16)	1:09.03 [3] (0:10.72)	0:58.31 [2] (0:11.13)	0:47.18 [2] (0:11.52)	0:35.66 [2] (0:11.49)	0:24.17 [2] (0:11.67)	0:12.50 [7] (0:12.50)
Average Speed [km/h]	44.2	67.3	65.0	62.5	62.6	61.6	57.6
Top Speed [km/h]	65.6	68.2	66.6	64.0	63.0	62.8	60.5
Avg. Dist. to Rail [m]	8.9	4.2	1.1	8.0	8.0	0.3	2.8
Avg. Stride Freq. [Hz]	2.2	2.5	2.4	2.3	2.4	2.4	2.3
Avg. Stride Length [m]	5.5	7.0	7.2	7.2	7.4	7.2	7.0



Report Created: Fri 17 January 2025 21:17 GMT+10

[] Ranking at each section and finish

No data available at this section -0----

NA No data available



Page 11/12



Horse/Jockey Name	Viminele
Final Rank	10
Fastest Section Time (Section)	0:08.72 (Overall)
Top Speed [km/h] (Section)	66.3 (1000m)
Race State	Finished



Race 7: RACING QUEENSLAND MAGIC MILLIONS QTIS OPEN - AQUIS PARK 1300m



17 January 2025 - 20:55

Track Rating: Good 4, Weather: Overcast, Rail Position: +0.5m 800m-400m; True Remainder

									000111 40	Join, Trao Roma			
Section	Overall	1200m	1000m	800m	600m	400m	200m						
Section Times	1:17.50 [10] (0:08.72)	1:08.78 [10] (0:11.13)	0:57.65 [10] (0:11.12)	0:46.53 [10] (0:11.20)	0:35.33 [7] (0:11.43)	0:23.90 [9] (0:11.62)	0:12.28 [10] (0:12.28)						
verage Speed [km/h]	41.3	64.9	65.3	64.7	63.3	62.4	58.5						
Top Speed [km/h]	60.3	66.3	66.3	65.6	64.7	63.4	61.6						
Avg. Dist. to Rail [m]	6.2	3.8	2.2	1.3	1.4	5.8	6.3						
vg. Stride Freq. [Hz]	2.1	2.3	2.3	2.3	2.3	2.3	2.2						
vg. Stride Length [m]	5.7	7.9	8.0	7.9	7.6	7.6	7.5						
0 5 - 41.3 10 - 10 15 -		10		10		7		9		10		10	80 Average 60 age of peed [km
1200m	1100m	1000m	900m	800m	700m	600m	500m	400m	300m	200m	100m	0m	
2.5 2 - 1.5 - 1 - 0.5 -		7.9		2.3		7.9	3	7.6		7.6		7.5	8 6 4 2 0 0

600m

500m

400m

300m

200m

Report Created: Fri 17 January 2025 21:17 GMT+10

1100m

1000m

900m

800m

700m

Ranking at each section and finish []

No data available at this section -:----

1200m

No data available NA

0m

Page 12/12