

Race 5: PRYDE'S EASIFEED QTIS Three-Year-Old Maiden Handicap - 1300m

04 January 2025 - 19:06



Track Rating: Good 3, Weather: Fine, Rail Position: True

Section Field		;				Overall 1:20.76 (0:08.56)	1200m 1:12.20 (0:11.06)	1000m 1:01.14 (0:12.05)	800m 0:49.09 (0:12.47)	600m 0:36.62 (0:12.43)	400m 0:24.19 (0:12.35)	Last 600m 0:36.62	
Rank	TAB	Horse/Jockey	Barrier	Top Speed [km/h]	Fastest Section								Distance Travelled [m]
1	4	KEEP IT LOKI	9	65.3	0:08.87	1:20.76 [1]	1:11.89 [5]	1:00.64 [6]	0:48.70 [6]	0:36.21 [6]	0:23.77 [6]	0:36.21	
		Brandon Lerena		1200m	Overall	(0:08.87)	(0:11.25)	(0:11.94)	(0:12.49)	(0:12.44)	(0:12.04)		
2	11	BLACK ASSASSIN	5	65.8	0:09.16	1:20.89 [2]	1:11.73 [10]	1:00.50 [10]	0:48.62 [9]	0:36.11 [8]	0:23.79 [8]	0:36.11	-4
		Yvette Lewis		1200m	Overall	(0:09.16)	(0:11.23)	(0:11.88)	(0:12.51)	(0:12.32)	(0:12.03)		
3	7	HEALTHY SUSPICION	8	68.8	0:08.78	1:21.50 [3]	1:12.72 [4]	1:01.88 [1]	0:49.80 [2]	0:37.29 [2]	0:24.93 [1]	0:37.29	-5
		Chris Whiteley		1200m	Overall	(0:08.78)	(0:10.84)	(0:12.08)	(0:12.51)	(0:12.36)	(0:12.35)		
4	3	FOOLSAY	2	64.9	0:08.76	1:21.67 [4]	1:12.91 [3]	1:01.69 [5]	0:49.73 [4]	0:37.24 [5]	0:24.71 [5]	0:37.24	-13
		Chelsea Baker		1200m	Overall	(0:08.76)	(0:11.22)	(0:11.96)	(0:12.49)	(0:12.53)	(0:12.56)		
5	1	POSTMAN'S GAP	7	65.6	0:09.24	1:21.72 [5]	1:12.48 [11]	1:01.11 [11]	0:49.33 [11]	0:36.75 [10]	0:24.37 [10]	0:36.75	-9
		Nathan Fazackerley		1200m	Overall	(0:09.24)	(0:11.37)	(0:11.78)	(0:12.58)	(0:12.38)	(0:12.30)		
6	8	SUNSHINE SALLY	11	67.9	0:08.97	1:21.78 [6]	1:12.81 [8]	1:01.95 [3]	0:50.05 [3]	0:37.52 [3]	0:25.10 [3]	0:37.52	-2
		Madeleine Wishart		1200m	Overall	(0:08.97)	(0:10.86)	(0:11.90)	(0:12.53)	(0:12.42)	(0:12.36)		
7	10	MISSING BOUNDARIES	4	66.4	0:08.74	1:21.93 [7]	1:13.19 [2]	1:02.00 [4]	0:49.99 [5]	0:37.53 [4]	0:25.09 [4]	0:37.53	-5
		Nozi Tomizawa		1200m	Overall	(0:08.74)	(0:11.19)	(0:12.01)	(0:12.46)	(0:12.44)	(0:12.45)		
8	2	RED SUTURE	6	65.8	0:08.95	1:22.34 [8]	1:13.39 [7]	1:02.16 [7]	0:50.10 [8]	0:37.19 [11]	0:24.66 [11]	0:37.19	-3
		Kenji Yoshida		1200m	Overall	(0:08.95)	(0:11.23)	(0:12.06)	(0:12.91)	(0:12.53)	(0:12.38)		
9	5	BACCARAT ROUGE	10	65.2	0:08.89	1:22.41 [9]	1:13.52 [6]	1:02.12 [9]	0:50.06 [10]	0:37.54 [9]	0:25.08 [9]	0:37.54	+2
		Les Tilley		1200m	Overall	(0:08.89)	(0:11.40)	(0:12.06)	(0:12.52)	(0:12.46)	(0:12.47)		
10	6	GAELIC SPIRIT	1	65.3	0:09.04	1:22.50 [10]	1:13.46 [9]	1:02.26 [8]	0:50.41 [7]	0:37.84 [7]	0:25.44 [7]	0:37.84	-10
		Dylan Bennett		1200m	Overall	(0:09.04)	(0:11.20)	(0:11.85)	(0:12.57)	(0:12.40)	(0:12.83)		

Scratched: Great Angles (#12)

Report Created: Sat 4 January 2025 19:31 GMT+10 (Note: Timing is based on position data)

[] Ranking at each section and finish .:-..- No data available at this section

NA No data available

SCN Saddle cloth number

DNF Did not finishDNT Did not track



Page 1/15



Race 5: PRYDE'S EASIFEED QTIS Three-Year-Old Maiden Handicap - 1300m

04 January 2025 - 19:06



Track Rating: Good 3, Weather: Fine, Rail Position: True

Section Field		es				Overall 1:20.76 (0:08.56)	1200m 1:12.20 (0:11.06)	1000m 1:01.14 (0:12.05)	800m 0:49.09 (0:12.47)	600m 0:36.62 (0:12.43)	400m 0:24.19 (0:12.35)	Last 600m 0:36.62	
Rank	TA	B Horse/Jockey	Barrier	Top Speed [km/h]	Fastest Section								Distance Travelled [m]
11	9	RAZOR'S MAGIC	3	66.6	0:08.56	1:23.19 [11]	1:14.63 [1]	1:03.53 [2]	0:51.52 [1]	0:39.05 [1]	0:26.56 [2]	0:39.05	-10
		Amy Graham		1200m	Overall	(0:08.56)	(0:11.10)	(0:12.01)	(0:12.47)	(0:12.49)	(0:13.01)		

Scratched: Great Angles (#12)

Report Created: Sat 4 January 2025 19:31 GMT+10 (Note: Timing is based on position data)

[] Ranking at each section and finish:---- No data available at this sectionNA No data available

SCN Saddle cloth number
DNF Did not finish
DNT Did not track





Race 5: PRYDE'S EASIFEED QTIS Three-Year-Old Maiden Handicap - 1300m

04 January 2025 - 19:06



Track Rating: Good 3, Weather: Fine, Rail Position: True

Section	200m	Last 600m
Field Times	0:11.84	0:36.62
	(0:11.84)	

Rank	TAE	B Horse/Jockey	Barrier	Top Speed [km/h]	Fastest Section		Margin		Distance Travelled [m]
1	4	KEEP IT LOKI	9	65.3	0:08.87	0:11.73 [2]	1:20.76	0:36.21	
		Brandon Lerena		1200m	Overall	(0:11.73)			
2	11	BLACK ASSASSIN	5	65.8	0:09.16	0:11.76 [4]	0.5L	0:36.11	-4
		Yvette Lewis		1200m	Overall	(0:11.76)			
3	7	HEALTHY SUSPICION	8	68.8	0:08.78	0:12.58 [1]	4L	0:37.29	-5
		Chris Whiteley		1200m	Overall	(0:12.58)			
4	3	FOOLSAY	2	64.9	0:08.76	0:12.15 [6]	4.8L	0:37.24	-13
		Chelsea Baker		1200m	Overall	(0:12.15)			
5	1	POSTMAN'S GAP	7	65.6	0:09.24	0:12.07 [8]	5L	0:36.75	-9
		Nathan Fazackerley		1200m	Overall	(0:12.07)			
6	8	SUNSHINE SALLY	11	67.9	0:08.97	0:12.74 [3]	5.2L	0:37.52	-2
		Madeleine Wishart		1200m	Overall	(0:12.74)			
7	10	MISSING BOUNDARIES	4	66.4	0:08.74	0:12.64 [5]	6L	0:37.53	-5
		Nozi Tomizawa		1200m	Overall	(0:12.64)			
8	2	RED SUTURE	6	65.8	0:08.95	0:12.28 [11]	8.3L	0:37.19	-3
		Kenji Yoshida		1200m	Overall	(0:12.28)			
9	5	BACCARAT ROUGE	10	65.2	0:08.89	0:12.61 [9]	8.7L	0:37.54	+2
		Les Tilley		1200m	Overall	(0:12.61)			
10	6	GAELIC SPIRIT	1	65.3	0:09.04	0:12.61 [10]	9.2L	0:37.84	-10
		Dylan Bennett		1200m	Overall	(0:12.61)			

Scratched: Great Angles (#12)

NA

Report Created: Sat 4 January 2025 19:31 GMT+10 (Note: Timing is based on position data)

[] Ranking at each section and finish
-:---- No data available at this section

No data available at this section.

No data available

SCN Saddle cloth number
DNF Did not finish
DNT Did not track





Race 5: PRYDE'S EASIFEED QTIS Three-Year-Old Maiden Handicap - 1300m

04 January 2025 - 19:06



Track Rating: Good 3, Weather: Fine, Rail Position: True

 Section
 200m
 Last 600m

 Field Times
 0:11.84 (0:11.84)
 0:36.62

Ra	nk	TAB	Horse/Jockey	Barrier	Top Speed [km/h]	Fastest Section		Margin		Distance Travelled [m]
1	1	9	RAZOR'S MAGIC	3	66.6	0:08.56	0:13.55 [7]	13.2L	0:39.05	-10
			Amy Graham		1200m	Overall	(0:13.55)			

Scratched: Great Angles (#12)

Report Created: Sat 4 January 2025 19:31 GMT+10 (Note: Timing is based on position data)

[] Ranking at each section and finish:---- No data available at this sectionNA No data available

SCN Saddle cloth number
DNF Did not finish
DNT Did not track





Horse/Jockey Name Keep It Loki Final Rank 1 Fastest Section Time (Section) Top Speed [km/h] (Section) Race State Keep It Loki 0:08.87 (Overall) Finished



Toowoomba QLD Professional

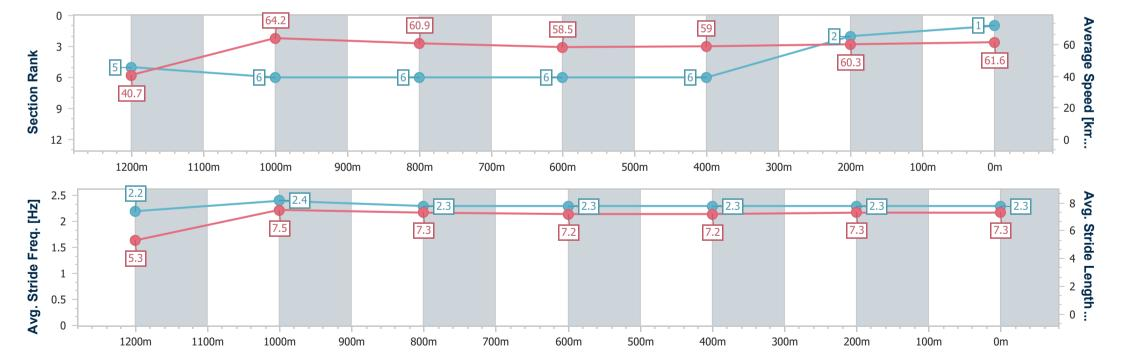
Race 5: PRYDE'S EASIFEED QTIS Three-Year-Old Maiden Handicap - 1300m



04 January 2025 - 19:06

Track Rating: Good 3, Weather: Fine, Rail Position: True

Section	Overall	1200m	1000m	800m	600m	400m	200m
Occion	Overan	1200111	1000111	000111	000111	400111	200111
Section Times	1:20.76 [1] (0:08.87)	1:11.89 [5] (0:11.25)	1:00.64 [6] (0:11.94)	0:48.70 [6] (0:12.49)	0:36.21 [6] (0:12.44)	0:23.77 [6] (0:12.04)	0:11.73 [2] (0:11.73)
Average Speed [km/h]	40.7	64.2	60.9	58.5	59.0	60.3	61.6
Top Speed [km/h]	62.0	65.3	62.6	59.8	59.7	62.5	62.5
Avg. Dist. to Rail [m]	9.1	4.3	2.8	3.6	3.5	3.3	1.6
Avg. Stride Freq. [Hz]	2.2	2.4	2.3	2.3	2.3	2.3	2.3
Avg. Stride Length [m]	5.3	7.5	7.3	7.2	7.2	7.3	7.3



Report Created: Sat 4 January 2025 19:31 GMT+10

[] Ranking at each section and finish

-:--- No data available at this section

NA No data available



Page 5/15



Horse/Jockey Name Final Rank 2 Fastest Section Time (Section) Top Speed [km/h] (Section) Race State Black Assassin 2 0:09.16 (Overall) Finished



Toowoomba QLD Professional

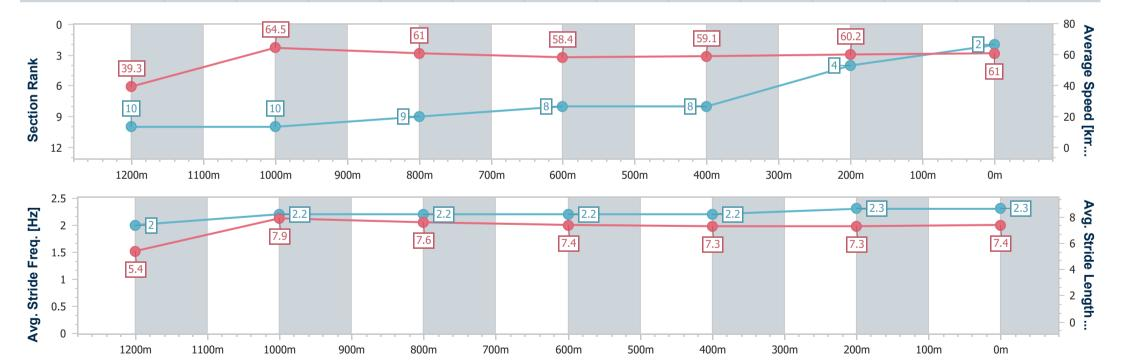
Race 5: PRYDE'S EASIFEED QTIS Three-Year-Old Maiden Handicap - 1300m



04 January 2025 - 19:06

Track Rating: Good 3, Weather: Fine, Rail Position: True

Section	Overall	1200m	1000m	800m	600m	400m	200m	
Section Times	1:20.89 [2] (0:09.16)	1:11.73 [10] (0:11.23)	1:00.50 [10] (0:11.88)	0:48.62 [9] (0:12.51)	0:36.11 [8] (0:12.32)	0:23.79 [8] (0:12.03)	0:11.76 [4] (0:11.76)	
Average Speed [km/h]	39.3	64.5	61.0	58.4	59.1	60.2	61.0	
Top Speed [km/h]	60.8	65.8	63.3	59.6	59.7	61.8	61.8	
Avg. Dist. to Rail [m]	8.3	4.7	3.7	3.1	2.0	0.8	1.2	
Avg. Stride Freq. [Hz]	2.0	2.2	2.2	2.2	2.2	2.3	2.3	
Avg. Stride Length [m]	5.4	7.9	7.6	7.4	7.3	7.3	7.4	



Report Created: Sat 4 January 2025 19:31 GMT+10

[] Ranking at each section and finish

-:--.- No data available at this section

NA No data available



Page 6/15



Horse/Jockey Name Final Rank Fastest Section Time (Section) Top Speed [km/h] (Section) Race State Healthy Suspicion 0:08.78 (Overall) 68.8 (1200m) Finished



Toowoomba QLD Professional

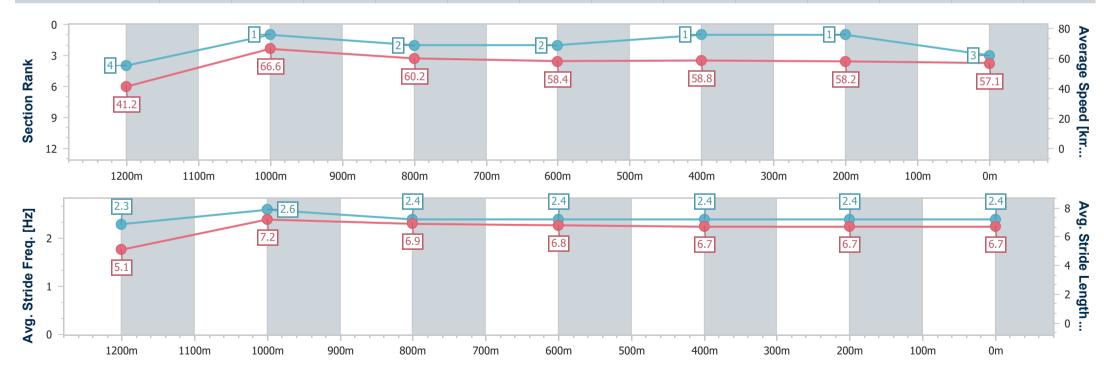
Race 5: PRYDE'S EASIFEED QTIS Three-Year-Old Maiden Handicap - 1300m



04 January 2025 - 19:06

Track Rating: Good 3, Weather: Fine, Rail Position: True

Section	Overall	1200m	1000m	800m	600m	400m	200m
Section Times	1:21.50 [3] (0:08.78)	1:12.72 [4] (0:10.84)	1:01.88 [1] (0:12.08)	0:49.80 [2] (0:12.51)	0:37.29 [2] (0:12.36)	0:24.93 [1] (0:12.35)	0:12.58 [1] (0:12.58)
Average Speed [km/h]	41.2	66.6	60.2	58.4	58.8	58.2	57.1
Top Speed [km/h]	62.2	68.8	64.1	60.2	60.5	59.9	58.6
Avg. Dist. to Rail [m]	7.4	3.8	3.3	3.9	1.7	0.4	0.5
Avg. Stride Freq. [Hz]	2.3	2.6	2.4	2.4	2.4	2.4	2.4
Avg. Stride Length [m]	5.1	7.2	6.9	6.8	6.7	6.7	6.7



Report Created: Sat 4 January 2025 19:31 GMT+10

[] Ranking at each section and finish

-:--- No data available at this section

NA No data available



Page 7/15



Horse/Jockey Name	Foolsay
Final Rank	4
Fastest Section Time (Section)	0:08.76 (Overall)
Top Speed [km/h] (Section)	64.9 (1200m)
Race State	Finished



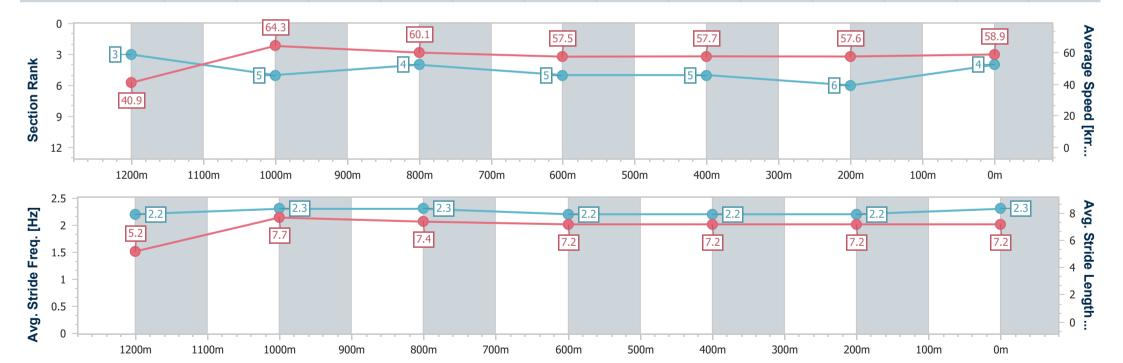
Race 5: PRYDE'S EASIFEED QTIS Three-Year-Old Maiden Handicap - 1300m



04 January 2025 - 19:06

Track Rating: Good 3, Weather: Fine, Rail Position: True

Section	Overall	1200m	1000m	800m	600m	400m	200m
Section Times	1:21.67 [4] (0:08.76)	1:12.91 [3] (0:11.22)	1:01.69 [5] (0:11.96)	0:49.73 [4] (0:12.49)	0:37.24 [5] (0:12.53)	0:24.71 [5] (0:12.56)	0:12.15 [6] (0:12.15)
Average Speed [km/h]	40.9	64.3	60.1	57.5	57.7	57.6	58.9
Top Speed [km/h]	62.9	64.9	63.6	58.7	59.4	58.5	59.6
Avg. Dist. to Rail [m]	3.4	0.7	0.3	0.6	0.7	0.4	0.5
Avg. Stride Freq. [Hz]	2.2	2.3	2.3	2.2	2.2	2.2	2.3
Avg. Stride Length [m]	5.2	7.7	7.4	7.2	7.2	7.2	7.2



Report Created: Sat 4 January 2025 19:31 GMT+10

Ranking at each section and finish [] No data available at this section

No data available NA

-0----





Horse/Jockey Name Postman's Gap Final Rank 5 Fastest Section Time (Section) Top Speed [km/h] (Section) Race State Finished



Toowoomba QLD Professional

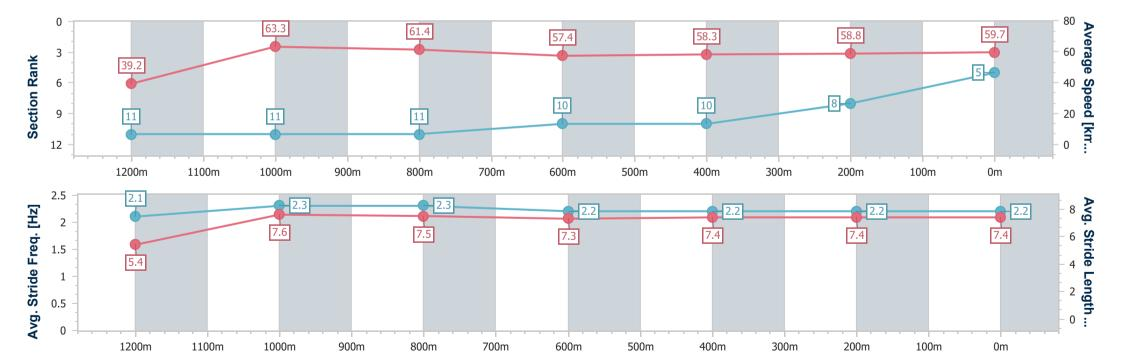
Race 5: PRYDE'S EASIFEED QTIS Three-Year-Old Maiden Handicap - 1300m



04 January 2025 - 19:06

Track Rating: Good 3, Weather: Fine, Rail Position: True

Section	Overall	1200m	1000m	800m	600m	400m	200m
Section Times	1:21.72 [5] (0:09.24)	1:12.48 [11] (0:11.37)	1:01.11 [11] (0:11.78)	0:49.33 [11] (0:12.58)	0:36.75 [10] (0:12.38)	0:24.37 [10] (0:12.30)	0:12.07 [8] (0:12.07)
Average Speed [km/h]	39.2	63.3	61.4	57.4	58.3	58.8	59.7
Top Speed [km/h]	59.0	65.6	62.6	59.0	59.0	60.0	60.8
Avg. Dist. to Rail [m]	7.7	2.0	1.0	0.4	0.7	1.6	4.2
Avg. Stride Freq. [Hz]	2.1	2.3	2.3	2.2	2.2	2.2	2.2
Avg. Stride Length [m]	5.4	7.6	7.5	7.3	7.4	7.4	7.4



Report Created: Sat 4 January 2025 19:31 GMT+10

[] Ranking at each section and finish

-:--- No data available at this section

NA No data available



Page 9/15



Horse/Jockey Name Sunshine Sally Final Rank 6 Fastest Section Time (Section) Top Speed [km/h] (Section) Race State Sunshine Sally 6 0:08.97 (Overall) 67.9 (1200m) Finished



Toowoomba QLD Professional

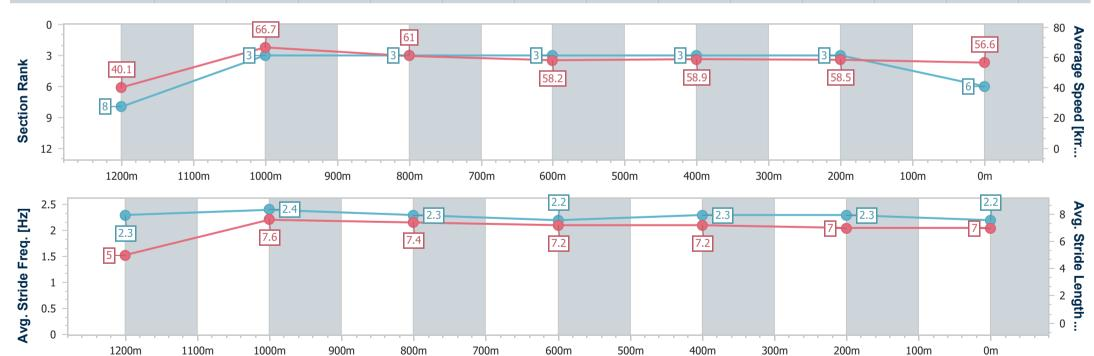
Race 5: PRYDE'S EASIFEED QTIS Three-Year-Old Maiden Handicap - 1300m



04 January 2025 - 19:06

Track Rating: Good 3, Weather: Fine, Rail Position: True

Section	Overall	1200m	1000m	800m	600m	400m	200m
Section Times	1:21.78 [6] (0:08.97)	1:12.81 [8] (0:10.86)	1:01.95 [3] (0:11.90)	0:50.05 [3] (0:12.53)	0:37.52 [3] (0:12.42)	0:25.10 [3] (0:12.36)	0:12.74 [3] (0:12.74)
Average Speed [km/h]	40.1	66.7	61.0	58.2	58.9	58.5	56.6
Top Speed [km/h]	64.3	67.9	65.1	59.7	59.9	59.8	57.9
Avg. Dist. to Rail [m]	12.1	6.5	3.4	3.5	3.0	1.5	2.8
Avg. Stride Freq. [Hz]	2.3	2.4	2.3	2.2	2.3	2.3	2.2
Avg. Stride Length [m]	5.0	7.6	7.4	7.2	7.2	7.0	7.0



Report Created: Sat 4 January 2025 19:31 GMT+10

[] Ranking at each section and finish

-:--- No data available at this section

NA No data available



Page 10/15



Horse/Jockey Name Missing Boundaries Final Rank 7 Fastest Section Time (Section) 0:08.74 (Overall) Top Speed [km/h] (Section) 66.4 (1200m) Race State Finished



Toowoomba QLD Professional

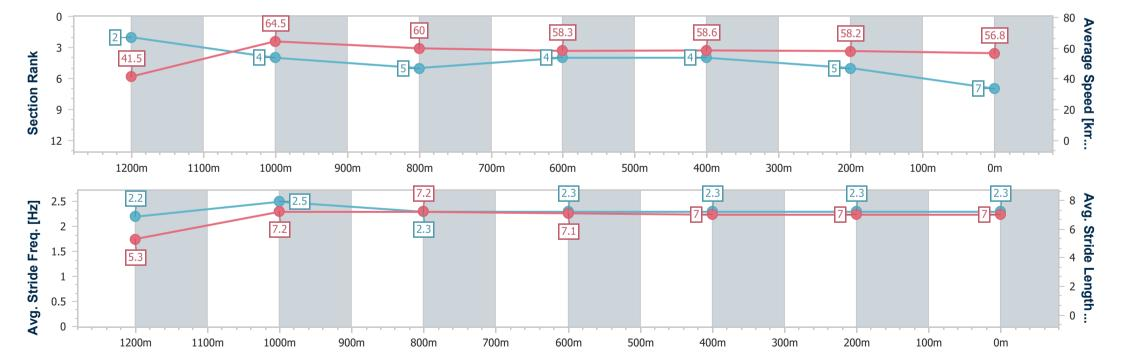
Race 5: PRYDE'S EASIFEED QTIS Three-Year-Old Maiden Handicap - 1300m



04 January 2025 - 19:06

Track Rating: Good 3, Weather: Fine, Rail Position: True

Section	Overall	1200m	1000m	800m	600m	400m	200m
Section Times	1:21.93 [7] (0:08.74)	1:13.19 [2] (0:11.19)	1:02.00 [4] (0:12.01)	0:49.99 [5] (0:12.46)	0:37.53 [4] (0:12.44)	0:25.09 [4] (0:12.45)	0:12.64 [5] (0:12.64)
Average Speed [km/h]	41.5	64.5	60.0	58.3	58.6	58.2	56.8
Top Speed [km/h]	61.9	66.4	64.0	59.3	59.9	59.2	57.7
Avg. Dist. to Rail [m]	5.9	2.7	1.4	2.8	2.5	1.4	0.5
Avg. Stride Freq. [Hz]	2.2	2.5	2.3	2.3	2.3	2.3	2.3
Avg. Stride Length [m]	5.3	7.2	7.2	7.1	7.0	7.0	7.0



Report Created: Sat 4 January 2025 19:31 GMT+10

[] Ranking at each section and finish

-:--- No data available at this section

NA No data available



Page 11/15



Horse/Jockey Name Red Suture Final Rank 8 Fastest Section Time (Section) 0:08.95 (Overall) Top Speed [km/h] (Section) 65.8 (1200m) Race State Finished



Toowoomba QLD Professional

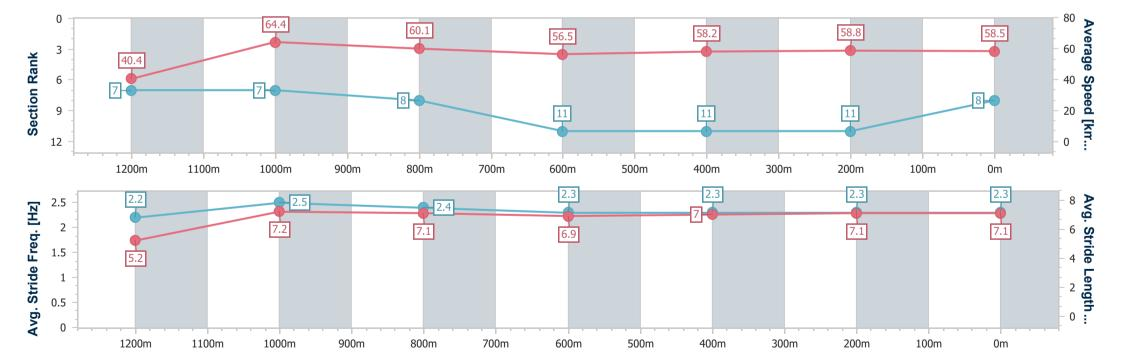
Race 5: PRYDE'S EASIFEED QTIS Three-Year-Old Maiden Handicap - 1300m



04 January 2025 - 19:06

Track Rating: Good 3, Weather: Fine, Rail Position: True

Section	Overall	1200m	1000m	800m	600m	400m	200m
Section Times	1:22.34 [8] (0:08.95)	1:13.39 [7] (0:11.23)	1:02.16 [7] (0:12.06)	0:50.10 [8] (0:12.91)	0:37.19 [11] (0:12.53)	0:24.66 [11] (0:12.38)	0:12.28 [11] (0:12.28)
Average Speed [km/h]	40.4	64.4	60.1	56.5	58.2	58.8	58.5
Top Speed [km/h]	61.7	65.8	63.5	58.2	59.6	60.0	60.1
Avg. Dist. to Rail [m]	7.5	2.8	2.5	3.2	3.1	2.5	3.1
Avg. Stride Freq. [Hz]	2.2	2.5	2.4	2.3	2.3	2.3	2.3
Avg. Stride Length [m]	5.2	7.2	7.1	6.9	7.0	7.1	7.1



Report Created: Sat 4 January 2025 19:31 GMT+10

[] Ranking at each section and finish

-:--- No data available at this section

NA No data available



Page 12/15



Horse/Jockey Name Final Rank 9 Fastest Section Time (Section) Top Speed [km/h] (Section) Race State Baccarat Rouge 9 0:08.89 (Overall) 65.2 (1200m) Finished



Toowoomba QLD Professional

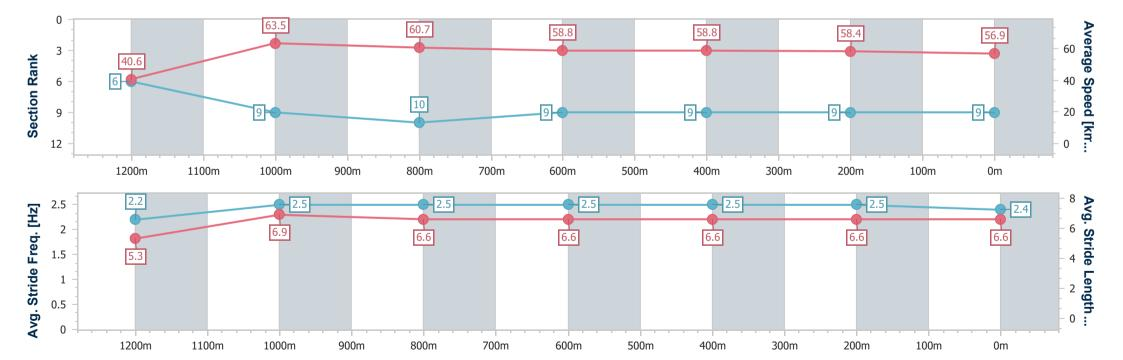
Race 5: PRYDE'S EASIFEED QTIS Three-Year-Old Maiden Handicap - 1300m



04 January 2025 - 19:06

Track Rating: Good 3, Weather: Fine, Rail Position: True

Section	Overall	1200m	1000m	800m	600m	400m	200m
Section Times	1:22.41 [9] (0:08.89)	1:13.52 [6] (0:11.40)	1:02.12 [9] (0:12.06)	0:50.06 [10] (0:12.52)	0:37.54 [9] (0:12.46)	0:25.08 [9] (0:12.47)	0:12.61 [9] (0:12.61)
Average Speed [km/h]	40.6	63.5	60.7	58.8	58.8	58.4	56.9
Top Speed [km/h]	57.6	65.2	63.8	60.4	59.7	59.1	58.0
Avg. Dist. to Rail [m]	10.6	5.5	5.3	6.1	4.0	2.6	3.2
Avg. Stride Freq. [Hz]	2.2	2.5	2.5	2.5	2.5	2.5	2.4
Avg. Stride Length [m]	5.3	6.9	6.6	6.6	6.6	6.6	6.6



Report Created: Sat 4 January 2025 19:31 GMT+10

[] Ranking at each section and finish

-:--- No data available at this section

NA No data available





Horse/Jockey Name	Gaelic Spirit
Final Rank	10
Fastest Section Time (Section)	0:09.04 (Overall)
Top Speed [km/h] (Section)	65.3 (1200m)
Race State	Finished



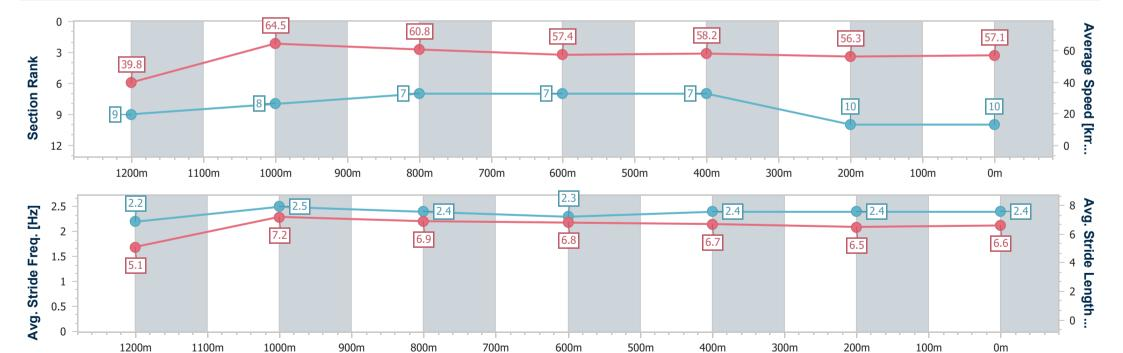
Race 5: PRYDE'S EASIFEED QTIS Three-Year-Old Maiden Handicap - 1300m



04 January 2025 - 19:06

Track Rating: Good 3, Weather: Fine, Rail Position: True

Section	Overall	1200m	1000m	800m	600m	400m	200m
Section Times	1:22.50 [10] (0:09.04)	1:13.46 [9] (0:11.20)	1:02.26 [8] (0:11.85)	0:50.41 [7] (0:12.57)	0:37.84 [7] (0:12.40)	0:25.44 [7] (0:12.83)	0:12.61 [10] (0:12.61)
Average Speed [km/h]	39.8	64.5	60.8	57.4	58.2	56.3	57.1
Top Speed [km/h]	62.4	65.3	63.2	59.4	59.2	58.2	58.0
Avg. Dist. to Rail [m]	3.5	1.7	1.1	0.5	0.7	0.4	0.4
Avg. Stride Freq. [Hz]	2.2	2.5	2.4	2.3	2.4	2.4	2.4
Avg. Stride Length [m]	5.1	7.2	6.9	6.8	6.7	6.5	6.6



Report Created: Sat 4 January 2025 19:31 GMT+10

[] Ranking at each section and finish

-:--- No data available at this section

NA No data available



Page 14/15



Horse/Jockey Name Razor's Magic Final Rank 11 Fastest Section Time (Section) 0:08.56 (Overall) Top Speed [km/h] (Section) 66.6 (1200m) Race State Finished



Toowoomba QLD Professional

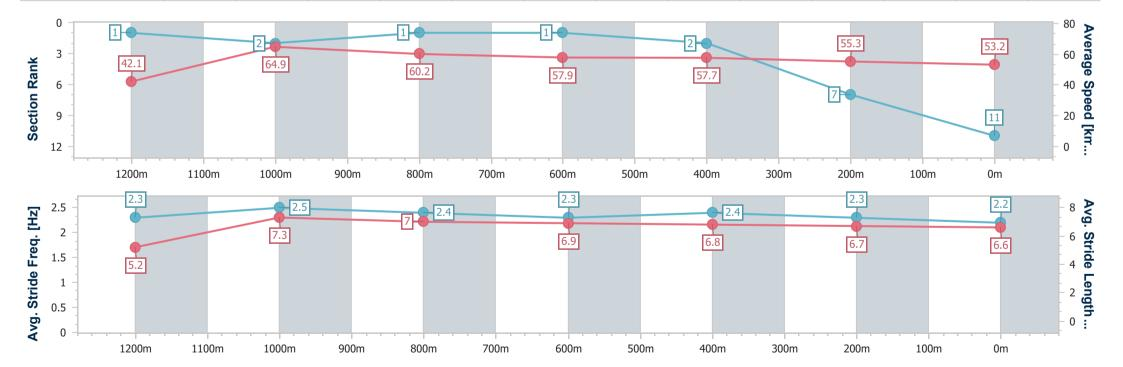
Race 5: PRYDE'S EASIFEED QTIS Three-Year-Old Maiden Handicap - 1300m



04 January 2025 - 19:06

Track Rating: Good 3, Weather: Fine, Rail Position: True

Section	Overall	1200m	1000m	800m	600m	400m	200m
Section Times	1:23.19 [11] (0:08.56)	1:14.63 [1] (0:11.10)	1:03.53 [2] (0:12.01)	0:51.52 [1] (0:12.47)	0:39.05 [1] (0:12.49)	0:26.56 [2] (0:13.01)	0:13.55 [7] (0:13.55)
Average Speed [km/h]	42.1	64.9	60.2	57.9	57.7	55.3	53.2
Top Speed [km/h]	64.4	66.6	65.3	60.0	60.1	57.3	54.6
Avg. Dist. to Rail [m]	3.9	1.2	0.5	1.6	0.6	0.4	0.6
Avg. Stride Freq. [Hz]	2.3	2.5	2.4	2.3	2.4	2.3	2.2
Avg. Stride Length [m]	5.2	7.3	7.0	6.9	6.8	6.7	6.6



Report Created: Sat 4 January 2025 19:31 GMT+10

[] Ranking at each section and finish

-:--- No data available at this section

NA No data available



Page 15/15