

#### Race 1: Great Northern QTIS Three-Years-Old Maiden Handicap - 1200m



31 December 2024 - 12:34

Track Rating: Soft 5, Weather: Overcast, Rail Position: +3m Entire

Section Field		s				Overall 1:10.59 (0:13.09)	1000m 0:57.50 (0:11.32)	800m 0:46.18 (0:11.89)	600m 0:34.29 (0:11.12)	400m 0:23.17 (0:11.30)	200m 0:11.87 (0:11.87)		Last 600m 0:34.29	
Rank	TAE	3 Horse/Jockey	Barrier	Top Speed [km/h]	Fastest Section							Margin		Distance Travelled [m]
1	3	CATMISS	1	66.5	0:11.10	1:10.59 [1]	0:57.28 [4]	0:46.01 [3]	0:34.11 [4]	0:23.01 [3]	0:11.87 [1]	1:10.59	0:34.11	
		Justin Stanley		600m	600m	(0:13.31)	(0:11.27)	(0:11.90)	(0:11.10)	(0:11.14)	(0:11.87)			
2	4	OFFANGO	6	66.6	0:11.11	1:10.80 [2]	0:57.54 [3]	0:46.21 [4]	0:34.34 [3]	0:23.02 [4]	0:11.91 [4]	1.23L	0:34.34	+2
		Ashley Butler		400m	400m	(0:13.26)	(0:11.33)	(0:11.87)	(0:11.32)	(0:11.11)	(0:11.91)			
3	1	ZELEZNY	4	65.9	0:11.12	1:10.86 [3]	0:57.77 [1]	0:46.40 [2]	0:34.56 [1]	0:23.44 [1]	0:12.12 [2]	1.55L	0:34.56	+2
		McKenzie Apel		600m	600m	(0:13.09)	(0:11.37)	(0:11.84)	(0:11.12)	(0:11.32)	(0:12.12)			
4	2	ANGE	3	66.5	0:11.05	1:10.91 [4]	0:57.52 [5]	0:46.00 [5]	0:34.13 [5]	0:23.08 [5]	0:11.94 [5]	1.87L	0:34.13	+4
		Jackson Murphy		600m	600m	(0:13.39)	(0:11.52)	(0:11.87)	(0:11.05)	(0:11.14)	(0:11.94)			
5	6	TRAVELLING SWEET	5	65.8	0:11.15	1:10.97 [5]	0:57.88 [2]	0:46.56 [1]	0:34.64 [2]	0:23.49 [2]	0:12.13 [3]	2.19L	0:34.64	-1
		Georgina Cartwright		600m	600m	(0:13.09)	(0:11.32)	(0:11.92)	(0:11.15)	(0:11.36)	(0:12.13)			
6	5	RUN FREDA RUN	8	67.8	0:11.01	1:11.18 [6]	0:57.49 [7]	0:46.05 [6]	0:34.24 [7]	0:23.23 [6]	0:12.16 [6]	3.48L	0:34.24	+5
		Tasha Chambers		600m	600m	(0:13.69)	(0:11.44)	(0:11.81)	(0:11.01)	(0:11.07)	(0:12.16)			
7	8	DREAMDROP	2	66.2	0:11.46	1:11.87 [7]	0:58.15 [8]	0:46.64 [8]	0:34.96 [6]	0:23.50 [8]	0:11.98 [8]	7.51L	0:34.96	-1
		Damien Boutet		1000m	600m	(0:13.72)	(0:11.51)	(0:11.68)	(0:11.46)	(0:11.52)	(0:11.98)			
8	7	PITLECO LASS	7	66.1	0:11.19	1:11.89 [8]	0:58.24 [6]	0:46.67 [7]	0:34.79 [8]	0:23.60 [7]	0:12.36 [7]	7.66L	0:34.79	+1
		Tahlia Fenlon		600m	600m	(0:13.65)	(0:11.57)	(0:11.88)	(0:11.19)	(0:11.24)	(0:12.36)			

Report Created: Tue 31 December 2024 12:53 GMT (Note: Timing is based on position data)

[] Ranking at each section and finish .:-..- No data available at this section

No data available

NA

SCN Saddle cloth number

DNF DNT

Did not finish Did not track

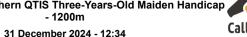




Horse/Jockey Name	Catmiss
Final Rank	1
Fastest Section Time (Section)	0:11.10 (600m)
Top Speed [km/h] (Section)	66.5 (600m)
Race State	Finished



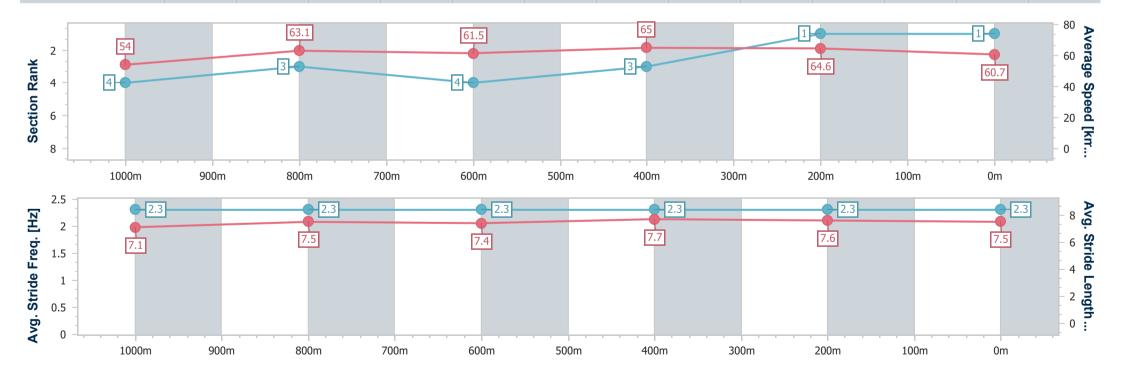
Race 1: Great Northern QTIS Three-Years-Old Maiden Handicap - 1200m





Track Rating: Soft 5, Weather: Overcast, Rail Position: +3m Entire

Section	Overall	1000m	800m	600m	400m	200m			
Section Times	1:10.59 [1] (0:13.31)	0:57.28 [4] (0:11.27)	0:46.01 [3] (0:11.90)	0:34.11 [4] (0:11.10)	0:23.01 [3] (0:11.14)	0:11.87 [1] (0:11.87)			
Average Speed [km/h]	54.0	63.1	61.5	65.0	64.6	60.7			
Top Speed [km/h]	64.5	64.8	62.5	66.5	66.0	63.6			
Avg. Dist. to Rail [m]	1.7	2.3	2.0	4.6	5.1	6.0			
Avg. Stride Freq. [Hz]	2.3	2.3	2.3	2.3	2.3	2.3			
Avg. Stride Length [m]	7.1	7.5	7.4	7.7	7.6	7.5			



Report Created: Tue 31 December 2024 12:53 GMT+10

[] Ranking at each section and finish

No data available at this section -0----

No data available NA



Page 2/9

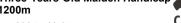


#### Horse/Jockey Name Offango 2 **Final Rank** 0:11.11 (400m) **Fastest Section Time (Section)** Top Speed [km/h] (Section) 66.6 (400m) Race State Finished



#### **Rockhampton QLD Professional**

Race 1: Great Northern QTIS Three-Years-Old Maiden Handicap - 1200m

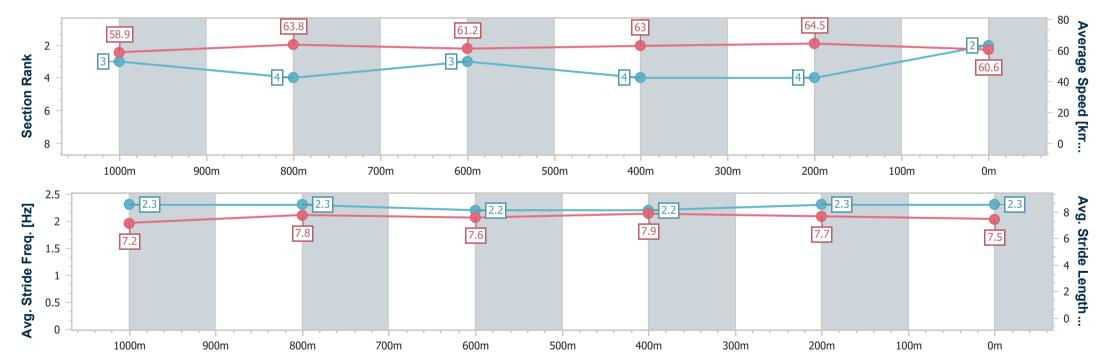




31 December 2024 - 12:34

Track Rating: Soft 5, Weather: Overcast, Rail Position: +3m Entire

Section	Overall	1000m	800m	600m	400m	200m			
Section Times	1:10.80 [2] (0:13.26)	0:57.54 [3] (0:11.33)	0:46.21 [4] (0:11.87)	0:34.34 [3] (0:11.32)	0:23.02 [4] (0:11.11)	0:11.91 [4] (0:11.91)			
Average Speed [km/h]	58.9	63.8	61.2	63.0	64.5	60.6			
Top Speed [km/h]	65.9	66.5	63.7	65.4	66.6	64.9			
Avg. Dist. to Rail [m]	6.6	1.2	2.2	3.5	5.4	9.4			
Avg. Stride Freq. [Hz]	2.3	2.3	2.2	2.2	2.3	2.3			
Avg. Stride Length [m]	7.2	7.8	7.6	7.9	7.7	7.5			



Report Created: Tue 31 December 2024 12:53 GMT+10

[] Ranking at each section and finish

No data available at this section -0----

NA No data available





Horse/Jockey Name	Zelezny
Final Rank	3
Fastest Section Time (Section)	0:11.12 (600m)
Top Speed [km/h] (Section)	65.9 (600m)
Race State	Finished



Race 1: Great Northern QTIS Three-Years-Old Maiden Handicap - 1200m

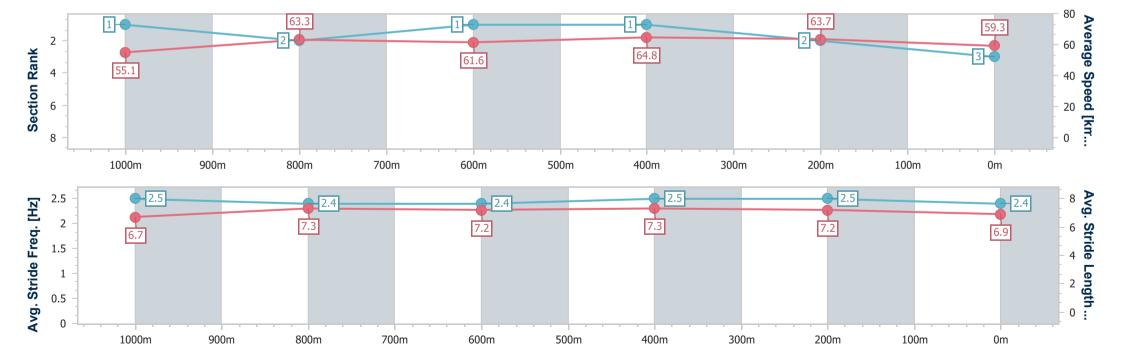




31 December 2024 - 12:34

Track Rating: Soft 5, Weather: Overcast, Rail Position: +3m Entire

Section	Overall	1000m	800m	600m	400m	200m
Section Times	1:10.86 [3] (0:13.09)	0:57.77 [1] (0:11.37)	0:46.40 [2] (0:11.84)	0:34.56 [1] (0:11.12)	0:23.44 [1] (0:11.32)	0:12.12 [2] (0:12.12)
Average Speed [km/h]	55.1	63.3	61.6	64.8	63.7	59.3
Top Speed [km/h]	65.4	65.7	63.7	65.9	65.6	61.9
Avg. Dist. to Rail [m]	4.4	0.5	1.7	2.5	2.5	3.6
Avg. Stride Freq. [Hz]	2.5	2.4	2.4	2.5	2.5	2.4
Avg. Stride Length [m]	6.7	7.3	7.2	7.3	7.2	6.9



Report Created: Tue 31 December 2024 12:53 GMT+10

Ranking at each section and finish []

No data available at this section -0----

No data available NA



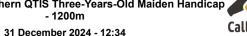
Page 4/9



Horse/Jockey Name	Ange
Final Rank	4
Fastest Section Time (Section)	0:11.05 (600m)
Top Speed [km/h] (Section)	66.5 (600m)
Race State	Finished



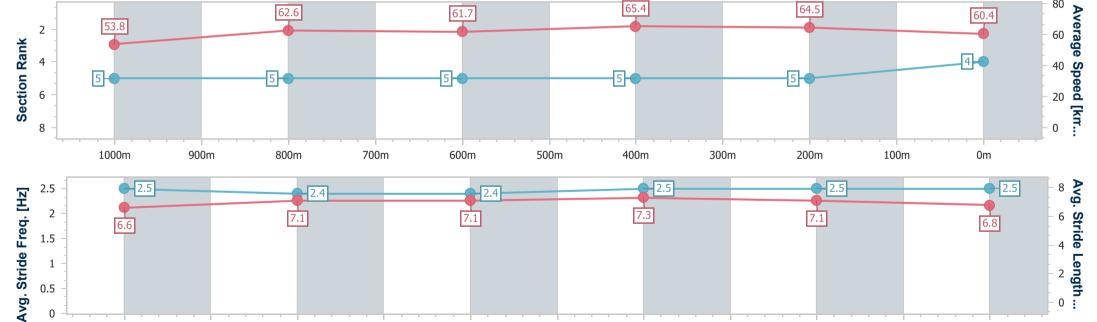
Race 1: Great Northern QTIS Three-Years-Old Maiden Handicap - 1200m





Track Rating: Soft 5, Weather: Overcast, Rail Position: +3m Entire

Section	Overall	1000m	800m	600m	400m	200m
Section Times	1:10.91 [4] (0:13.39)	0:57.52 [5] (0:11.52)	0:46.00 [5] (0:11.87)	0:34.13 [5] (0:11.05)	0:23.08 [5] (0:11.14)	0:11.94 [5] (0:11.94)
Average Speed [km/h]	53.8	62.6	61.7	65.4	64.5	60.4
Top Speed [km/h]	64.5	64.8	64.0	66.5	66.4	62.5
Avg. Dist. to Rail [m]	2.7	0.7	2.1	2.7	2.7	2.4
Avg. Stride Freq. [Hz]	2.5	2.4	2.4	2.5	2.5	2.5
Avg. Stride Length [m]	6.6	7.1	7.1	7.3	7.1	6.8



500m

400m

300m

200m

Report Created: Tue 31 December 2024 12:53 GMT+10

900m

800m

700m

600m

[] Ranking at each section and finish

No data available at this section -:----

1000m

No data available NA



0m

Page 5/9

100m



Horse/Jockey Name	Travelling Sweet
Final Rank	5
Fastest Section Time (Section)	0:11.15 (600m)
Top Speed [km/h] (Section)	65.8 (600m)
Race State	Finished



Race 1: Great Northern QTIS Three-Years-Old Maiden Handicap - 1200m

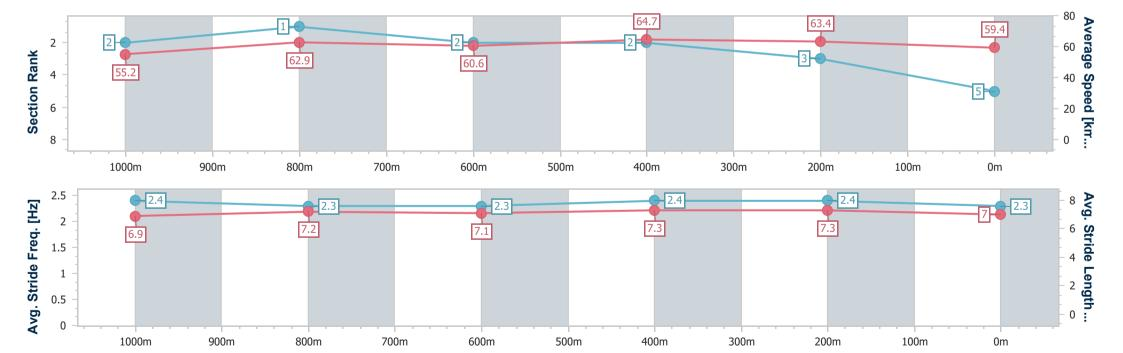




31 December 2024 - 12:34

Track Rating: Soft 5, Weather: Overcast, Rail Position: +3m Entire

Section	Overall	1000m	800m	600m	400m	200m			
Section Times	1:10.97 [5] (0:13.09)	0:57.88 [2] (0:11.32)	0:46.56 [1] (0:11.92)	0:34.64 [2] (0:11.15)	0:23.49 [2] (0:11.36)	0:12.13 [3] (0:12.13)			
Average Speed [km/h]	55.2	62.9	60.6	64.7	63.4	59.4			
Top Speed [km/h]	64.8	65.1	61.4	65.8	65.0	61.8			
Avg. Dist. to Rail [m]	5.0	1.6	1.7	2.8	4.2	6.6			
Avg. Stride Freq. [Hz]	2.4	2.3	2.3	2.4	2.4	2.3			
Avg. Stride Length [m]	6.9	7.2	7.1	7.3	7.3	7.0			



Report Created: Tue 31 December 2024 12:53 GMT+10

[] Ranking at each section and finish

No data available at this section -0----

No data available NA



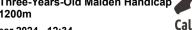
Page 6/9



Horse/Jockey Name	Run Freda Run
Final Rank	6
Fastest Section Time (Section)	0:11.01 (600m)
Top Speed [km/h] (Section)	67.8 (600m)
Race State	Finished



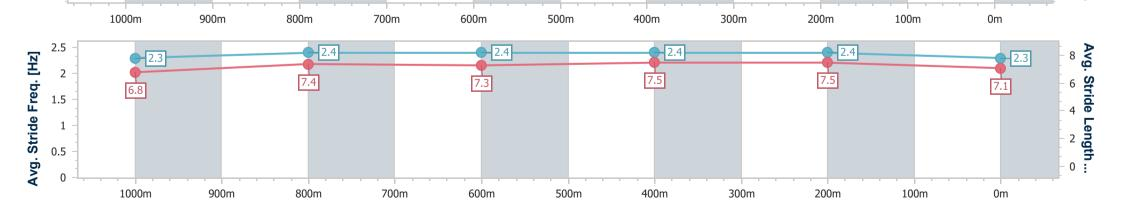
Race 1: Great Northern QTIS Three-Years-Old Maiden Handicap - 1200m





31 December 2024 - 12:34

Race	State		Finished					Track Ratin	ng: Soft 5, Weather: Overc	ast, Rail Position:	+3m Entire	
Section	Overall	1000m	800m	600m	400m	200m						
Section Times	1:11.18 [6] (0:13.69)	0:57.49 [7] (0:11.44)	0:46.05 [6] (0:11.81)	0:34.24 [7] (0:11.01)	0:23.23 [6] (0:11.07)	0:12.16 [6] (0:12.16)						
verage Speed [km/h]	52.8	63.1	62.3	65.5	65.1	59.2						
Top Speed [km/h]	66.2	65.7	63.5	67.8	66.9	63.4						
Avg. Dist. to Rail [m]	6.9	0.7	2.7	4.7	6.0	8.7						
vg. Stride Freq. [Hz]	2.3	2.4	2.4	2.4	2.4	2.3						
vg. Stride Length [m]	6.8	7.4	7.3	7.5	7.5	7.1						
2 - 52.8		63.1	1		62.3		65.5		65.1		59.2	- 80 - 60 - 40 - 20



Report Created: Tue 31 December 2024 12:53 GMT+10

Ranking at each section and finish []

No data available at this section -:----

No data available NA

Page 7/9



Horse/Jockey Name	Dreamdrop
Final Rank	7
Fastest Section Time (Section)	0:11.46 (600m)
Top Speed [km/h] (Section)	66.2 (1000m)
Race State	Finished



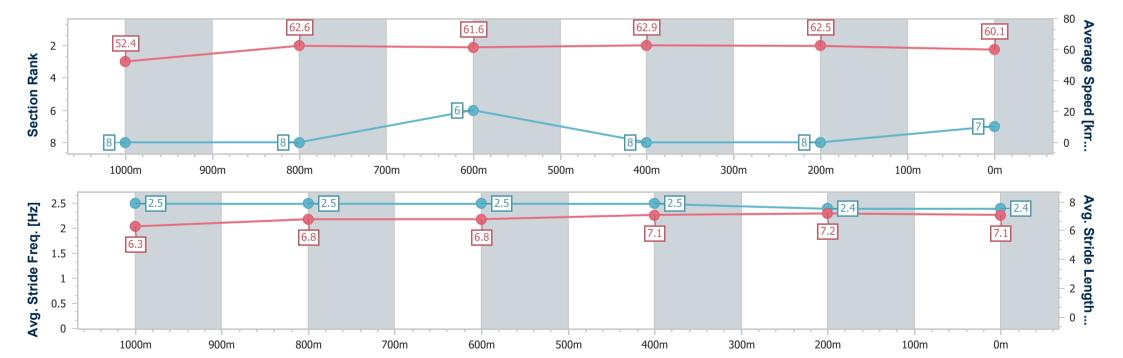
Race 1: Great Northern QTIS Three-Years-Old Maiden Handicap



31 December 2024 - 12:34

Track Rating: Soft 5, Weather: Overcast, Rail Position: +3m Entire

	Section	Overall	1000m	800m	600m	400m	200m
	Section Times	1:11.87 [7] (0:13.72)	0:58.15 [8] (0:11.51)	0:46.64 [8] (0:11.68)	0:34.96 [6] (0:11.46)	0:23.50 [8] (0:11.52)	0:11.98 [8] (0:11.98)
	Average Speed [km/h]	52.4	62.6	61.6	62.9	62.5	60.1
	Top Speed [km/h]	63.7	66.2	62.6	64.9	64.7	62.1
	Avg. Dist. to Rail [m]	1.3	0.2	0.6	2.0	2.0	2.2
	Avg. Stride Freq. [Hz]	2.5	2.5	2.5	2.5	2.4	2.4
1	Avg. Stride Length [m]	6.3	6.8	6.8	7.1	7.2	7.1



Report Created: Tue 31 December 2024 12:53 GMT+10

[] Ranking at each section and finish

-:--- No data available at this section

NA No data available



Page 8/9



Horse/Jockey Name	Pitleco Lass
Final Rank	8
Fastest Section Time (Section)	0:11.19 (600m)
Top Speed [km/h] (Section)	66.1 (600m)
Race State	Finished



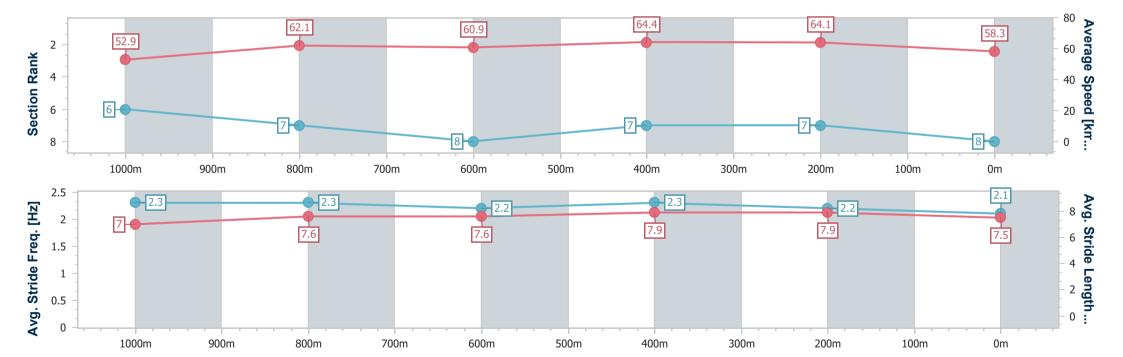
Race 1: Great Northern QTIS Three-Years-Old Maiden Handicap - 1200m



31 December 2024 - 12:34

Track Rating: Soft 5, Weather: Overcast, Rail Position: +3m Entire

Section	Overall	1000m	800m	600m	400m	200m				
Section Times	1:11.89 [8] (0:13.65)	0:58.24 [6] (0:11.57)	0:46.67 [7] (0:11.88)	0:34.79 [8] (0:11.19)	0:23.60 [7] (0:11.24)	0:12.36 [7] (0:12.36)				
Average Speed [km/h]	52.9	62.1	60.9	64.4	64.1	58.3				
Top Speed [km/h]	64.5	64.5	61.8	66.1	65.7	61.7				
Avg. Dist. to Rail [m]	5.8	0.3	0.7	3.0	4.5	5.7				
Avg. Stride Freq. [Hz]	2.3	2.3	2.2	2.3	2.2	2.1				
Avg. Stride Length [m]	7.0	7.6	7.6	7.9	7.9	7.5				



Report Created: Tue 31 December 2024 12:53 GMT+10

[] Ranking at each section and finish

-:--- No data available at this section

NA No data available



Page 9/9



#### Race 2: TAB Maiden Handicap - 1600m

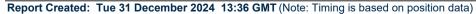
31 December 2024 - 13:06



Track Rating: Soft 5, Weather: Overcast, Rail Position: +3m Entire

Sectio Field 1						Overall 1:35.85 (0:13.01)	1400m 1:22.84 (0:11.13)	1200m 1:11.71 (0:11.59)	1000m 1:00.12 (0:12.07)	800m 0:48.05 (0:12.17)	600m 0:35.88 (0:11.63)	400m 0:24.25 (0:11.94)	Last 600m 0:35.88	
Rank	TAB	Horse/Jockey	Barrier	Top Speed [km/h]	Fastest Section									Distance Travelled [m]
1	10	MY PEPPERJACK	5	65.7	0:11.26	1:35.85 [1]	1:22.27 [6]	1:11.01 [6]	0:59.29 [7]	0:47.26 [7]	0:35.08 [7]	0:23.64 [6]	0:35.08	
		Amy Graham		1400m	1400m	(0:13.58)	(0:11.26)	(0:11.72)	(0:12.03)	(0:12.18)	(0:11.44)	(0:11.44)		
2	1	AIN'T NOBODY	1	66.8	0:11.13	1:36.05 [2]	1:23.04 [1]	1:11.91 [1]	1:00.32 [1]	0:48.25 [1]	0:36.07 [2]	0:24.45 [1]	0:36.07	+4
		Tasha Chambers		Overall	1400m	(0:13.01)	(0:11.13)	(0:11.59)	(0:12.07)	(0:12.18)	(0:11.62)	(0:11.94)		
3	3	FINE AND RARE	7	65.1	0:11.24	1:36.18 [3]	1:22.52 [7]	1:11.28 [7]	0:59.76 [6]	0:47.91 [5]	0:35.77 [5]	0:24.00 [5]	0:35.77	+1
		Georgina Cartwright		1400m	1400m	(0:13.66)	(0:11.24)	(0:11.52)	(0:11.85)	(0:12.14)	(0:11.77)	(0:11.91)		
4	11	TIME TO TURN	3	65.0	0:11.16	1:36.53 [4]	1:23.01 [5]	1:11.85 [5]	1:00.33 [5]	0:48.38 [4]	0:36.27 [4]	0:24.54 [3]	0:36.27	-4
		Damien Boutet		Overall	1400m	(0:13.52)	(0:11.16)	(0:11.52)	(0:11.95)	(0:12.11)	(0:11.73)	(0:11.87)		
5	7	FREE CHOICE	4	65.5	0:11.25	1:37.17 [5]	1:23.92 [4]	1:12.67 [4]	1:01.02 [4]	0:48.85 [6]	0:36.63 [6]	0:24.87 [7]	0:36.63	+1
		McKenzie Apel		1400m	1400m	(0:13.25)	(0:11.25)	(0:11.65)	(0:12.17)	(0:12.22)	(0:11.76)	(0:11.94)		
6	8	HADMYTIME	6	66.0	0:11.28	1:37.28 [6]	1:24.18 [3]	1:12.90 [3]	1:01.22 [3]	0:49.36 [3]	0:37.31 [1]	0:25.48 [2]	0:37.31	+2
		Tahlia Fenlon		Overall	1400m	(0:13.10)	(0:11.28)	(0:11.68)	(0:11.86)	(0:12.05)	(0:11.83)	(0:12.32)		
7	5	VINROSA	2	66.5	0:11.22	1:38.99 [7]	1:25.94 [2]	1:14.72 [2]	1:03.08 [2]	0:51.07 [2]	0:38.90 [3]	0:26.87 [4]	0:38.90	+0
		Adam Sewell		1400m	1400m	(0:13.05)	(0:11.22)	(0:11.64)	(0:12.01)	(0:12.17)	(0:12.03)	(0:12.54)		

Scratched: Fictive (#2), Fighting Edge (#4), Poppy's Pride (#6), Just Like Rosie (#9)



NA





#### Race 2: TAB Maiden Handicap - 1600m





Track Rating: Soft 5, Weather: Overcast, Rail Position: +3m Entire

Section	200m	Last 600m
Field Times	0:12.31	0:35.88
	(0:12.31)	

Rank	TAB	Horse/Jockey	Barrier	Top Speed [km/h]	Fastest Section		Margin		Distance Travelled [m]
1	10	MY PEPPERJACK	5	65.7	0:11.26	0:12.20 [2]	1:35.85	0:35.08	
		Amy Graham		1400m	1400m	(0:12.20)			
2	1	AIN'T NOBODY	1	66.8	0:11.13	0:12.51 [1]	1.19L	0:36.07	+4
		Tasha Chambers		Overall	1400m	(0:12.51)			
3	3	FINE AND RARE	7	65.1	0:11.24	0:12.09 [4]	1.91L	0:35.77	+1
		Georgina Cartwright		1400m	1400m	(0:12.09)			
4	11	TIME TO TURN	3	65.0	0:11.16	0:12.67 [3]	4L	0:36.27	-4
		Damien Boutet		Overall	1400m	(0:12.67)			
5	7	FREE CHOICE	4	65.5	0:11.25	0:12.93 [6]	7.73L	0:36.63	+1
		McKenzie Apel		1400m	1400m	(0:12.93)			
6	8	HADMYTIME	6	66.0	0:11.28	0:13.16 [5]	8.38L	0:37.31	+2
		Tahlia Fenlon		Overall	1400m	(0:13.16)			
7	5	VINROSA	2	66.5	0:11.22	0:14.33 [7]	18.44L	0:38.90	+0
		Adam Sewell		1400m	1400m	(0:14.33)			

Scratched: Fictive (#2), Fighting Edge (#4), Poppy's Pride (#6), Just Like Rosie (#9)



NA



# Horse/Jockey Name My Pepperjack Final Rank 1 Fastest Section Time (Section) 0:11.26 (1400m) Top Speed [km/h] (Section) 65.7 (1400m) Race State Finished



#### **Rockhampton QLD Professional**

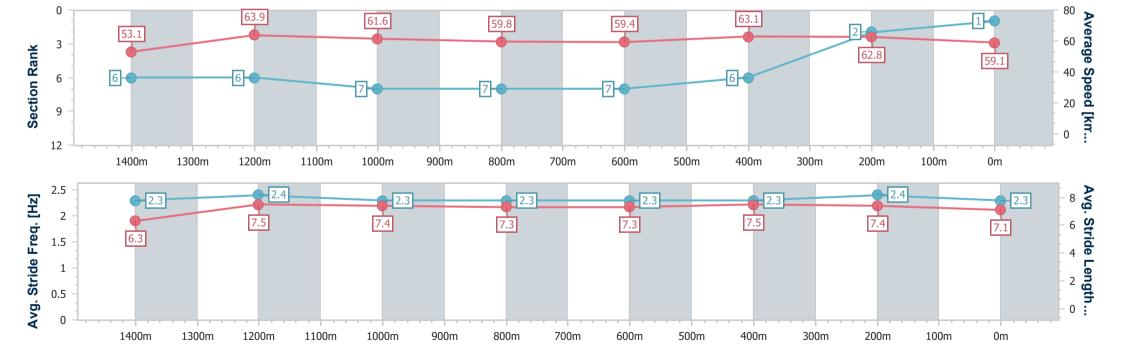
Race 2: TAB Maiden Handicap - 1600m



31 December 2024 - 13:06

Track Rating: Soft 5, Weather: Overcast, Rail Position: +3m Entire

Section	Overall	1400m	1200m	1000m	800m	600m	400m	200m			
Section Times	1:35.85 [1] (0:13.58)	1:22.27 [6] (0:11.26)	1:11.01 [6] (0:11.72)	0:59.29 [7] (0:12.03)	0:47.26 [7] (0:12.18)	0:35.08 [7] (0:11.44)	0:23.64 [6] (0:11.44)	0:12.20 [2] (0:12.20)			
Average Speed [km/h]	53.1	63.9	61.6	59.8	59.4	63.1	62.8	59.1			
Top Speed [km/h]	64.8	65.7	62.5	62.4	60.6	65.0	64.1	61.3			
Avg. Dist. to Rail [m]	4.6	0.3	0.5	0.8	1.0	3.9	5.8	5.1			
Avg. Stride Freq. [Hz]	2.3	2.4	2.3	2.3	2.3	2.3	2.4	2.3			
Avg. Stride Length [m]	6.3	7.5	7.4	7.3	7.3	7.5	7.4	7.1			



Report Created: Tue 31 December 2024 13:36 GMT+10

[] Ranking at each section and finish

-:--- No data available at this section

NA No data available





# Horse/Jockey Name Ain't Nobody Final Rank 2 Fastest Section Time (Section) Top Speed [km/h] (Section) Race State Ain't Nobody 6:11.13 (1400m) Finished



#### **Rockhampton QLD Professional**

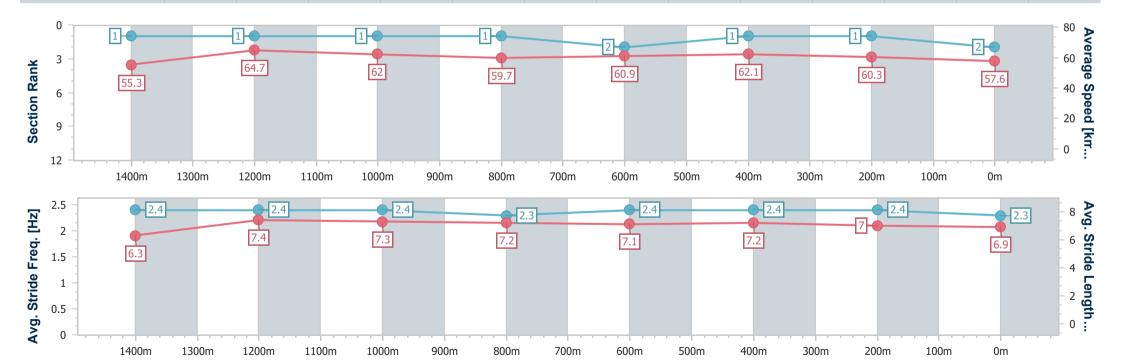
Race 2: TAB Maiden Handicap - 1600m



31 December 2024 - 13:06

Track Rating: Soft 5, Weather: Overcast, Rail Position: +3m Entire

Section	Overall	1400m	1200m	1000m	800m	600m	400m	200m			
Section Times	1:36.05 [2] (0:13.01)	1:23.04 [1] (0:11.13)	1:11.91 [1] (0:11.59)	1:00.32 [1] (0:12.07)	0:48.25 [1] (0:12.18)	0:36.07 [2] (0:11.62)	0:24.45 [1] (0:11.94)	0:12.51 [1] (0:12.51)			
Average Speed [km/h]	55.3	64.7	62.0	59.7	60.9	62.1	60.3	57.6			
Top Speed [km/h]	66.8	66.6	63.4	61.6	61.6	62.6	62.4	59.5			
Avg. Dist. to Rail [m]	1.7	1.3	1.4	0.8	3.5	3.5	3.4	3.2			
Avg. Stride Freq. [Hz]	2.4	2.4	2.4	2.3	2.4	2.4	2.4	2.3			
Avg. Stride Length [m]	6.3	7.4	7.3	7.2	7.1	7.2	7.0	6.9			



Report Created: Tue 31 December 2024 13:36 GMT+10

[] Ranking at each section and finish

-:--- No data available at this section

NA No data available



Page 4/9



# Horse/Jockey Name Fine And Rare Final Rank 3 Fastest Section Time (Section) 0:11.24 (1400m) Top Speed [km/h] (Section) 65.1 (1400m) Race State Finished



#### **Rockhampton QLD Professional**

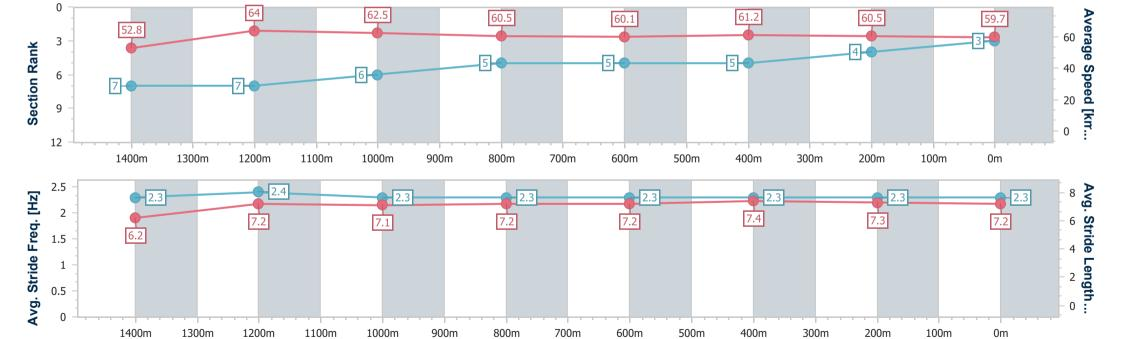
Race 2: TAB Maiden Handicap - 1600m



31 December 2024 - 13:06

Track Rating: Soft 5, Weather: Overcast, Rail Position: +3m Entire

Section	Overall	1400m	1200m	1000m	800m	600m	400m	200m		
Section Times	1:36.18 [3] (0:13.66)	1:22.52 [7] (0:11.24)	1:11.28 [7] (0:11.52)	0:59.76 [6] (0:11.85)	0:47.91 [5] (0:12.14)	0:35.77 [5] (0:11.77)	0:24.00 [5] (0:11.91)	0:12.09 [4] (0:12.09)		
Average Speed [km/h]	52.8	64.0	62.5	60.5	60.1	61.2	60.5	59.7		
Top Speed [km/h]	63.2	65.1	64.0	61.7	61.1	61.9	62.2	60.8		
Avg. Dist. to Rail [m]	6.0	0.7	0.8	0.7	1.7	3.4	4.5	5.7		
Avg. Stride Freq. [Hz]	2.3	2.4	2.3	2.3	2.3	2.3	2.3	2.3		
Avg. Stride Length [m]	6.2	7.2	7.1	7.2	7.2	7.4	7.3	7.2		



Report Created: Tue 31 December 2024 13:36 GMT+10

[] Ranking at each section and finish

-:--- No data available at this section

NA No data available



Page 5/9



# Horse/Jockey Name Time To Turn Final Rank 4 Fastest Section Time (Section) Top Speed [km/h] (Section) Race State Time To Turn 6 0:11.16 (1400m) Finished



#### **Rockhampton QLD Professional**

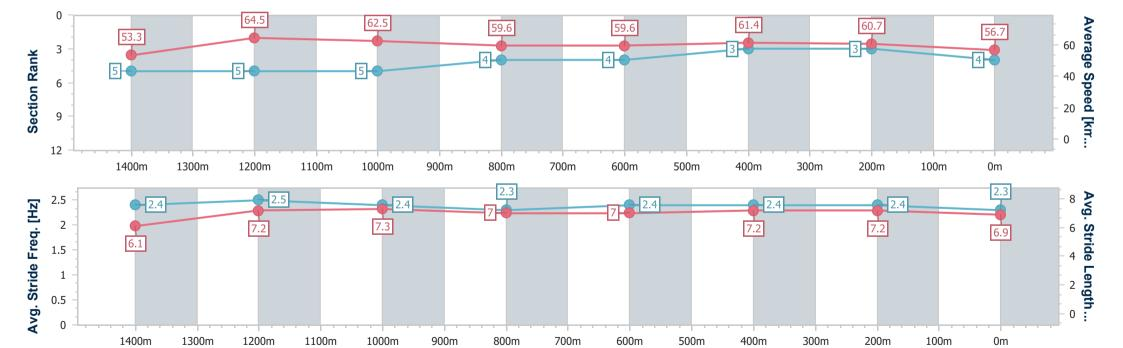
Race 2: TAB Maiden Handicap - 1600m



31 December 2024 - 13:06

Track Rating: Soft 5, Weather: Overcast, Rail Position: +3m Entire

Section	Overall	1400m	1200m	1000m	800m	600m	400m	200m			
Section Times	1:36.53 [4] (0:13.52)	1:23.01 [5] (0:11.16)	1:11.85 [5] (0:11.52)	1:00.33 [5] (0:11.95)	0:48.38 [4] (0:12.11)	0:36.27 [4] (0:11.73)	0:24.54 [3] (0:11.87)	0:12.67 [3] (0:12.67)			
Average Speed [km/h]	53.3	64.5	62.5	59.6	59.6	61.4	60.7	56.7			
Top Speed [km/h]	65.0	65.0	64.5	61.4	62.8	62.8	62.0	59.2			
Avg. Dist. to Rail [m]	3.0	1.2	1.3	1.8	0.7	1.6	2.5	2.5			
Avg. Stride Freq. [Hz]	2.4	2.5	2.4	2.3	2.4	2.4	2.4	2.3			
Avg. Stride Length [m]	6.1	7.2	7.3	7.0	7.0	7.2	7.2	6.9			



Report Created: Tue 31 December 2024 13:36 GMT+10

[] Ranking at each section and finish

-:--- No data available at this section

NA No data available



Page 6/9



# Horse/Jockey Name Free Choice Final Rank 5 Fastest Section Time (Section) 0:11.25 (1400m) Top Speed [km/h] (Section) 65.5 (1400m) Race State Finished



#### **Rockhampton QLD Professional**

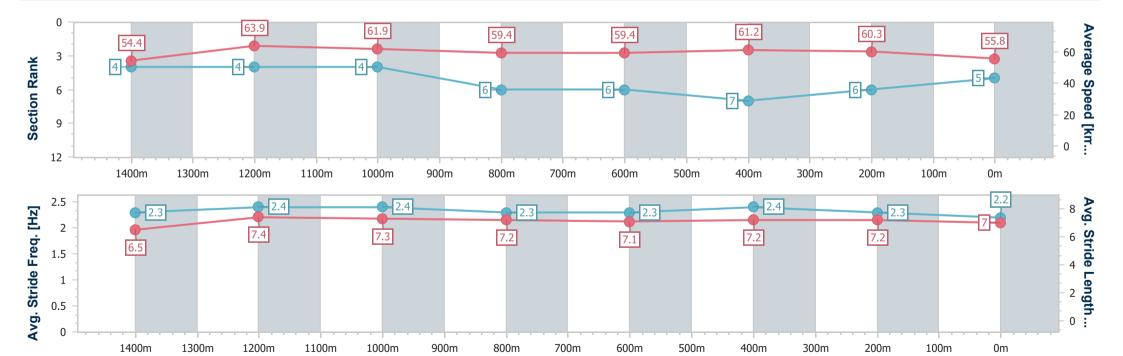
Race 2: TAB Maiden Handicap - 1600m



31 December 2024 - 13:06

Track Rating: Soft 5, Weather: Overcast, Rail Position: +3m Entire

Section	Overall	1400m	1200m	1000m	800m	600m	400m	200m			
Section Times	1:37.17 [5] (0:13.25)	1:23.92 [4] (0:11.25)	1:12.67 [4] (0:11.65)	1:01.02 [4] (0:12.17)	0:48.85 [6] (0:12.22)	0:36.63 [6] (0:11.76)	0:24.87 [7] (0:11.94)	0:12.93 [6] (0:12.93)			
Average Speed [km/h]	54.4	63.9	61.9	59.4	59.4	61.2	60.3	55.8			
Top Speed [km/h]	65.5	65.5	62.8	61.3	60.4	62.4	62.4	58.5			
Avg. Dist. to Rail [m]	4.4	0.4	0.4	0.6	1.1	2.2	4.7	6.7			
Avg. Stride Freq. [Hz]	2.3	2.4	2.4	2.3	2.3	2.4	2.3	2.2			
Avg. Stride Length [m]	6.5	7.4	7.3	7.2	7.1	7.2	7.2	7.0			



Report Created: Tue 31 December 2024 13:36 GMT+10

[] Ranking at each section and finish

-:--- No data available at this section

NA No data available



Page 7/9



# Horse/Jockey Name Final Rank Fastest Section Time (Section) Top Speed [km/h] (Section) Race State Hadmytime 6 0:11.28 (1400m) Finished



#### **Rockhampton QLD Professional**

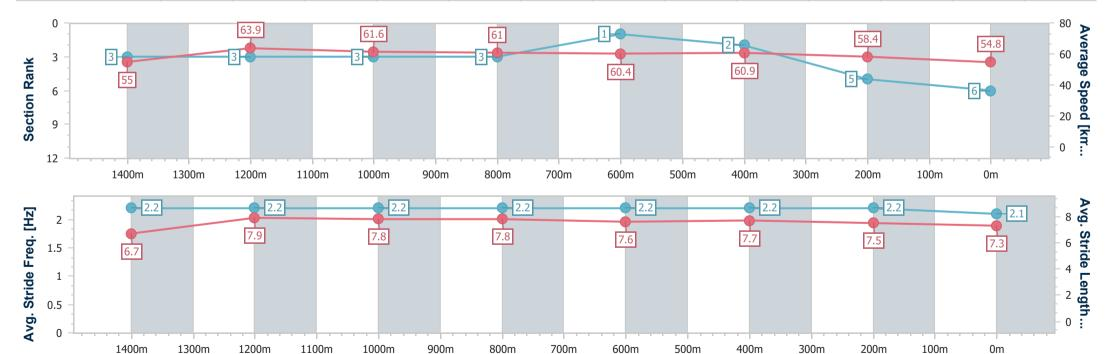
Race 2: TAB Maiden Handicap - 1600m



31 December 2024 - 13:06

Track Rating: Soft 5, Weather: Overcast, Rail Position: +3m Entire

Section	Overall	1400m	1200m	1000m	800m	600m	400m	200m			
Section Times	1:37.28 [6] (0:13.10)	1:24.18 [3] (0:11.28)	1:12.90 [3] (0:11.68)	1:01.22 [3] (0:11.86)	0:49.36 [3] (0:12.05)	0:37.31 [1] (0:11.83)	0:25.48 [2] (0:12.32)	0:13.16 [5] (0:13.16)			
Average Speed [km/h]	55.0	63.9	61.6	61.0	60.4	60.9	58.4	54.8			
Top Speed [km/h]	66.0	65.7	62.9	61.8	61.4	61.7	60.3	57.1			
Avg. Dist. to Rail [m]	5.9	1.3	0.8	0.8	1.5	1.7	4.0	4.8			
Avg. Stride Freq. [Hz]	2.2	2.2	2.2	2.2	2.2	2.2	2.2	2.1			
Avg. Stride Length [m]	6.7	7.9	7.8	7.8	7.6	7.7	7.5	7.3			



Report Created: Tue 31 December 2024 13:36 GMT+10

[] Ranking at each section and finish

-:--- No data available at this section

NA No data available



Page 8/9



# Horse/Jockey Name Vinrosa Final Rank 7 Fastest Section Time (Section) Top Speed [km/h] (Section) Race State Vinrosa 6.5 (1400m) Finished



#### **Rockhampton QLD Professional**

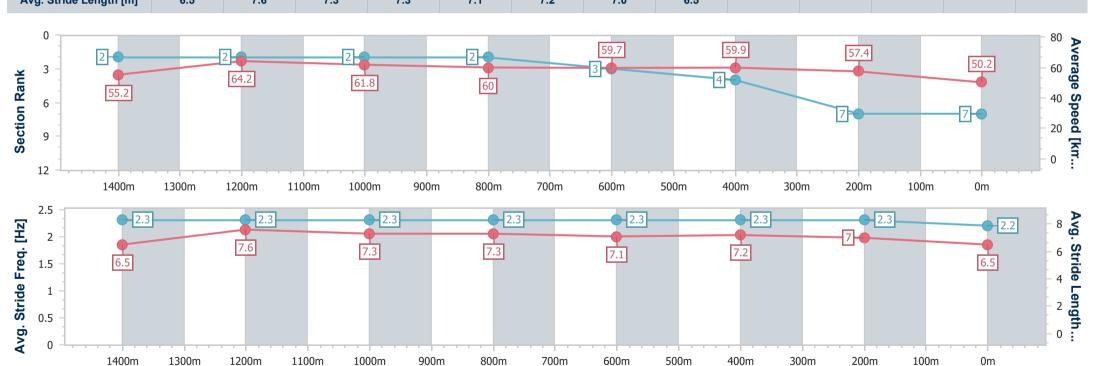
Race 2: TAB Maiden Handicap - 1600m



31 December 2024 - 13:06

Track Rating: Soft 5, Weather: Overcast, Rail Position: +3m Entire

Section	Overall	1400m	1200m	1000m	800m	600m	400m	200m	
Section Times	1:38.99 [7] (0:13.05)	1:25.94 [2] (0:11.22)	1:14.72 [2] (0:11.64)	1:03.08 [2] (0:12.01)	0:51.07 [2] (0:12.17)	0:38.90 [3] (0:12.03)	0:26.87 [4] (0:12.54)	0:14.33 [7] (0:14.33)	
Average Speed [km/h]	55.2	64.2	61.8	60.0	59.7	59.9	57.4	50.2	
Top Speed [km/h]	66.3	66.5	62.8	60.9	60.9	60.8	60.6	54.6	
Avg. Dist. to Rail [m]	4.2	0.7	0.2	0.2	1.3	2.8	4.3	4.8	
Avg. Stride Freq. [Hz]	2.3	2.3	2.3	2.3	2.3	2.3	2.3	2.2	
Avg. Stride Length [m]	6.5	7.6	7.3	7.3	7.1	7.2	7.0	6.5	



Report Created: Tue 31 December 2024 13:36 GMT+10

[] Ranking at each section and finish

-:--- No data available at this section

NA No data available



Page 9/9



### Race 3: Frenchville Sports Club BENCHMARK 68 Handicap (QTIS Bonuses for 3YO's) - 1500m

31 December 2024 - 13:41



Track Rating: Soft 5, Weather: Overcast, Rail Position: +3m Entire

Section Field		5				Overall 1:29.53 (0:07.69)	1400m 1:21.84 (0:11.12)	1200m 1:10.72 (0:11.81)	1000m 0:58.91 (0:12.05)	800m 0:46.86 (0:12.16)	600m 0:34.70 (0:11.61)	400m 0:23.09 (0:11.29)	Last 600m 0:34.70	
Rank	TAB	B Horse/Jockey	Barrier	Top Speed [km/h]	Fastest Section									Distance Travelled [m]
1	6	GENERAL WOLFFE	4	65.8	0:08.00	1:29.53 [1]	1:21.53 [5]	1:10.21 [4]	0:58.31 [4]	0:46.36 [4]	0:34.41 [3]	0:23.06 [3]	0:34.41	
		Tahlia Fenlon		600m	Overall	(0:08.00)	(0:11.32)	(0:11.90)	(0:11.95)	(0:11.95)	(0:11.35)	(0:11.26)		
2	2	NOBLE HEART	2	65.4	0:07.74	1:29.59 [2]	1:21.85 [3]	1:10.35 [3]	0:58.54 [3]	0:46.53 [3]	0:34.43 [4]	0:22.94 [4]	0:34.43	+5
		Chelsea Baker		400m	Overall	(0:07.74)	(0:11.50)	(0:11.81)	(0:12.01)	(0:12.10)	(0:11.49)	(0:11.27)		
3	4	WELL HELD	6	65.6	0:07.73	1:29.80 [3]	1:22.07 [2]	1:10.88 [2]	0:58.98 [2]	0:46.88 [2]	0:34.83 [2]	0:23.36 [2]	0:34.83	+4
		Justin Stanley		1400m	Overall	(0:07.73)	(0:11.19)	(0:11.90)	(0:12.10)	(0:12.05)	(0:11.47)	(0:11.35)		
4	3	BOLD HUSSAR	5	66.3	0:08.04	1:29.95 [4]	1:21.91 [6]	1:10.39 [6]	0:58.57 [6]	0:46.59 [6]	0:34.44 [6]	0:23.17 [5]	0:34.44	+6
		Georgina Cartwright		600m	Overall	(0:08.04)	(0:11.52)	(0:11.82)	(0:11.98)	(0:12.15)	(0:11.27)	(0:11.10)		
5	5	DIASONIC	7	65.6	0:08.29	1:29.99 [5]	1:21.70 [7]	1:10.18 [7]	0:58.41 [7]	0:46.35 [7]	0:34.43 [7]	0:23.10 [6]	0:34.43	+2
		Adam Sewell		400m	Overall	(0:08.29)	(0:11.52)	(0:11.77)	(0:12.06)	(0:11.92)	(0:11.33)	(0:11.24)		
6	1	POET'S DAY	3	66.1	0:07.69	1:30.09 [6]	1:22.40 [1]	1:11.28 [1]	0:59.47 [1]	0:47.42 [1]	0:35.26 [1]	0:23.65 [1]	0:35.26	+5
		McKenzie Apel		1400m	Overall	(0:07.69)	(0:11.12)	(0:11.81)	(0:12.05)	(0:12.16)	(0:11.61)	(0:11.45)		
7	7	NATIVE BEE	1	64.2	0:07.86	1:30.79 [7]	1:22.93 [4]	1:11.35 [5]	0:59.49 [5]	0:47.52 [5]	0:35.46 [5]	0:23.85 [7]	0:35.46	+2
		Jackson Murphy		400m	Overall	(0:07.86)	(0:11.58)	(0:11.86)	(0:11.97)	(0:12.06)	(0:11.61)	(0:11.49)		

Report Created: Tue 31 December 2024 14:15 GMT (Note: Timing is based on position data)



Ranking at each section and finish No data available at this section

SCN Saddle cloth number
DNF Did not finish

DNF Did not finishDNT Did not track





### Race 3: Frenchville Sports Club BENCHMARK 68 Handicap (QTIS Bonuses for 3YO's) - 1500m

31 December 2024 - 13:41



Track Rating: Soft 5, Weather: Overcast, Rail Position: +3m Entire

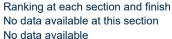
Last 600m Section 200m 0:11.80 **Field Times** 0:34.70 (0:11.80)

Rank	TAB	3 Horse/Jockey	Barrier	Top Speed [km/h]	Fastest Section		Margin			Distance Travelled [m]
1	6	GENERAL WOLFFE	4	65.8	0:08.00	0:11.80 [1]	1:29.53	0:	:34.41	
		Tahlia Fenlon		600m	Overall	(0:11.80)				
2	2	NOBLE HEART	2	65.4	0:07.74	0:11.67 [5]	0.34L	0:	:34.43	+5
		Chelsea Baker		400m	Overall	(0:11.67)				
3	4	WELL HELD	6	65.6	0:07.73	0:12.01 [2]	1.57L	0:	:34.83	+4
		Justin Stanley		1400m	Overall	(0:12.01)				
4	3	BOLD HUSSAR	5	66.3	0:08.04	0:12.07 [3]	2.46L	0:	:34.44	+6
		Georgina Cartwright		600m	Overall	(0:12.07)				
5	5	DIASONIC	7	65.6	0:08.29	0:11.86 [6]	2.69L	0:	:34.43	+2
		Adam Sewell		400m	Overall	(0:11.86)				
6	1	POET'S DAY	3	66.1	0:07.69	0:12.20 [4]	3.32L	0:	:35.26	+5
		McKenzie Apel		1400m	Overall	(0:12.20)				
7	7	NATIVE BEE	1	64.2	0:07.86	0:12.36 [7]	7.44L	0:	:35.46	+2
		Jackson Murphy		400m	Overall	(0:12.36)				

Report Created: Tue 31 December 2024 14:15 GMT (Note: Timing is based on position data)



NA



SCN Saddle cloth number







Horse/Jockey Name	General Wolffe
Final Rank	1
Fastest Section Time (Section)	0:08.00 (Overall)
Top Speed [km/h] (Section)	65.8 (600m)
Race State	Finished



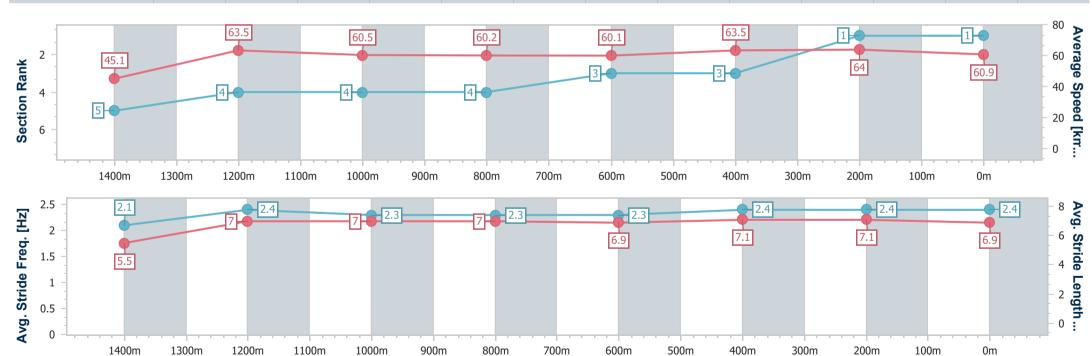
Race 3: Frenchville Sports Club BENCHMARK 68 Handicap (QTIS Bonuses for 3YO's) - 1500m



31 December 2024 - 13:41

Track Rating: Soft 5, Weather: Overcast, Rail Position: +3m Entire

Section	Overall	1400m	1200m	1000m	800m	600m	400m	200m	
Section Times	1:29.53 [1] (0:08.00)	1:21.53 [5] (0:11.32)	1:10.21 [4] (0:11.90)	0:58.31 [4] (0:11.95)	0:46.36 [4] (0:11.95)	0:34.41 [3] (0:11.35)	0:23.06 [3] (0:11.26)	0:11.80 [1] (0:11.80)	
Average Speed [km/h]	45.1	63.5	60.5	60.2	60.1	63.5	64.0	60.9	
Top Speed [km/h]	60.2	64.8	62.5	61.5	61.4	65.8	65.4	63.5	
Avg. Dist. to Rail [m]	2.7	0.2	0.5	0.7	0.4	1.1	2.9	5.1	
Avg. Stride Freq. [Hz]	2.1	2.4	2.3	2.3	2.3	2.4	2.4	2.4	
Avg. Stride Length [m]	5.5	7.0	7.0	7.0	6.9	7.1	7.1	6.9	



Report Created: Tue 31 December 2024 14:15 GMT+10

[] Ranking at each section and finish

-:--- No data available at this section

NA No data available



Page 3/9



# Horse/Jockey Name Final Rank Fastest Section Time (Section) Top Speed [km/h] (Section) Race State Noble Heart 2 0:07.74 (Overall) 65.4 (400m) Finished



#### **Rockhampton QLD Professional**

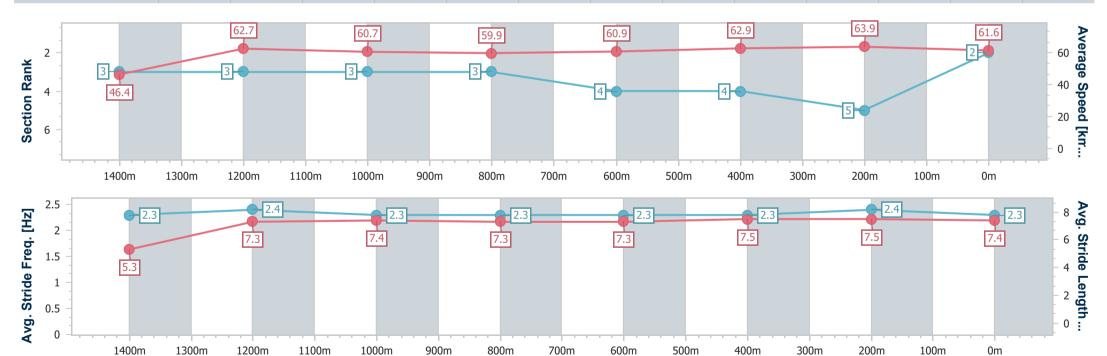
Race 3: Frenchville Sports Club BENCHMARK 68 Handicap (QTIS Bonuses for 3YO's) - 1500m



31 December 2024 - 13:41

Track Rating: Soft 5, Weather: Overcast, Rail Position: +3m Entire

Section	Overall	1400m	1200m	1000m	800m	600m	400m	200m			
Section Times	1:29.59 [2] (0:07.74)	1:21.85 [3] (0:11.50)	1:10.35 [3] (0:11.81)	0:58.54 [3] (0:12.01)	0:46.53 [3] (0:12.10)	0:34.43 [4] (0:11.49)	0:22.94 [4] (0:11.27)	0:11.67 [5] (0:11.67)			
Average Speed [km/h]	46.4	62.7	60.7	59.9	60.9	62.9	63.9	61.6			
Top Speed [km/h]	61.0	64.1	62.8	61.1	61.6	64.9	65.4	63.3			
Avg. Dist. to Rail [m]	1.6	0.7	1.1	0.8	3.0	4.1	5.6	6.2			
Avg. Stride Freq. [Hz]	2.3	2.4	2.3	2.3	2.3	2.3	2.4	2.3			
Avg. Stride Length [m]	5.3	7.3	7.4	7.3	7.3	7.5	7.5	7.4			



Report Created: Tue 31 December 2024 14:15 GMT+10

[] Ranking at each section and finish

-:--- No data available at this section

NA No data available



Page 4/9



Horse/Jockey Name	Well Held
Final Rank	3
Fastest Section Time (Section)	0:07.73 (Overall)
Top Speed [km/h] (Section)	65.6 (1400m)
Race State	Finished



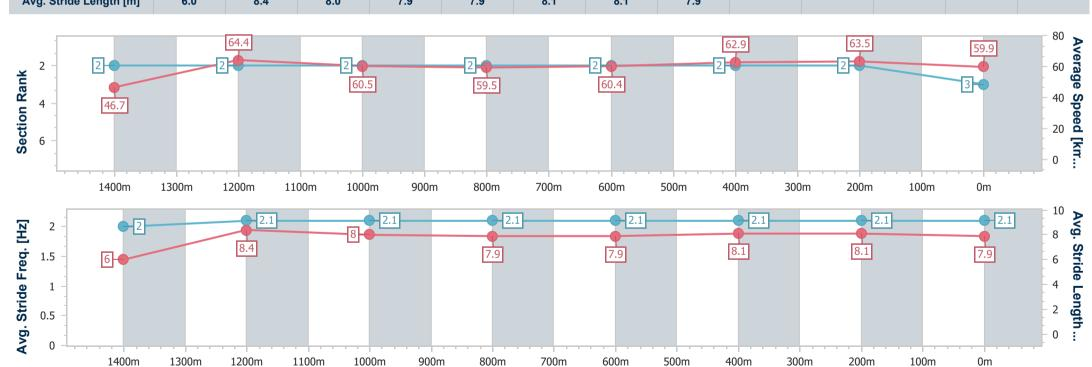
Race 3: Frenchville Sports Club BENCHMARK 68 Handicap (QTIS Bonuses for 3YO's) - 1500m



31 December 2024 - 13:41

Track Rating: Soft 5, Weather: Overcast, Rail Position: +3m Entire

Section	Overall	1400m	1200m	1000m	800m	600m	400m	200m		
Section Times	1:29.80 [3] (0:07.73)	1:22.07 [2] (0:11.19)	1:10.88 [2] (0:11.90)	0:58.98 [2] (0:12.10)	0:46.88 [2] (0:12.05)	0:34.83 [2] (0:11.47)	0:23.36 [2] (0:11.35)	0:12.01 [2] (0:12.01)		
Average Speed [km/h]	46.7	64.4	60.5	59.5	60.4	62.9	63.5	59.9		
Top Speed [km/h]	62.3	65.6	63.0	60.5	61.2	65.1	65.1	62.8		
Avg. Dist. to Rail [m]	5.0	0.9	0.4	0.2	1.5	3.2	4.4	5.2		
Avg. Stride Freq. [Hz]	2.0	2.1	2.1	2.1	2.1	2.1	2.1	2.1		
Avg. Stride Length [m]	6.0	8.4	8.0	7.9	7.9	8.1	8.1	7.9		



Report Created: Tue 31 December 2024 14:15 GMT+10

[] Ranking at each section and finish

-:--- No data available at this section

NA No data available





# Horse/Jockey Name Final Rank Fastest Section Time (Section) Top Speed [km/h] (Section) Race State Bold Hussar 4 For Speed (Section) 66.3 (600m) Finished



#### **Rockhampton QLD Professional**

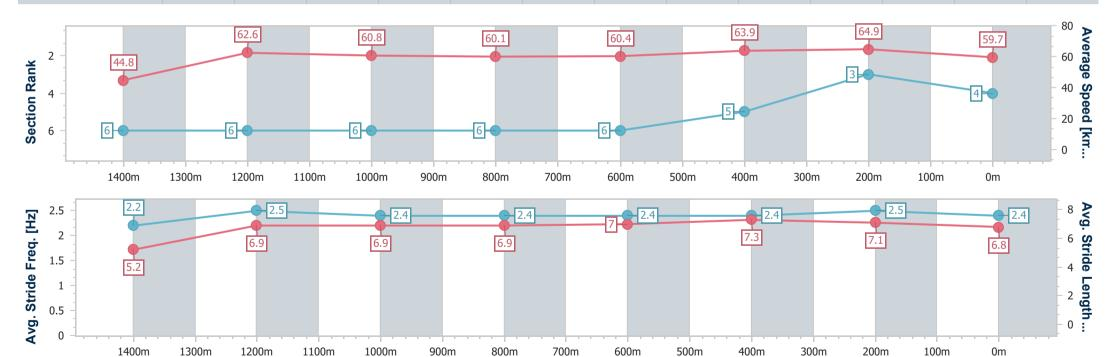
Race 3: Frenchville Sports Club BENCHMARK 68 Handicap (QTIS Bonuses for 3YO's) - 1500m



31 December 2024 - 13:41

Track Rating: Soft 5, Weather: Overcast, Rail Position: +3m Entire

Section	Overall	1400m	1200m	1000m	800m	600m	400m	200m			
Section Times	1:29.95 [4] (0:08.04)	1:21.91 [6] (0:11.52)	1:10.39 [6] (0:11.82)	0:58.57 [6] (0:11.98)	0:46.59 [6] (0:12.15)	0:34.44 [6] (0:11.27)	0:23.17 [5] (0:11.10)	0:12.07 [3] (0:12.07)			
Average Speed [km/h]	44.8	62.6	60.8	60.1	60.4	63.9	64.9	59.7			
Top Speed [km/h]	59.5	63.9	62.2	61.7	62.3	66.3	65.7	63.1			
Avg. Dist. to Rail [m]	3.7	0.8	0.3	0.2	2.4	3.7	5.1	7.1			
Avg. Stride Freq. [Hz]	2.2	2.5	2.4	2.4	2.4	2.4	2.5	2.4			
Avg. Stride Length [m]	5.2	6.9	6.9	6.9	7.0	7.3	7.1	6.8			



Report Created: Tue 31 December 2024 14:15 GMT+10

[] Ranking at each section and finish

-:--- No data available at this section

NA No data available



Page 6/9



Horse/Jockey Name	Diasonic
Final Rank	5
Fastest Section Time (Section)	0:08.29 (Overall)
Top Speed [km/h] (Section)	65.6 (400m)
Race State	Finished



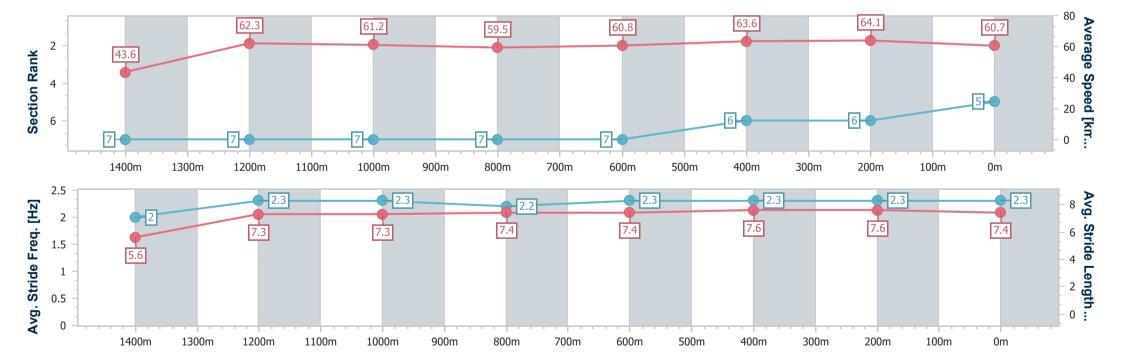
Race 3: Frenchville Sports Club BENCHMARK 68 Handicap (QTIS Bonuses for 3YO's) - 1500m



31 December 2024 - 13:41

Track Rating: Soft 5, Weather: Overcast, Rail Position: +3m Entire

Section	Overall	1400m	1200m	1000m	800m	600m	400m	200m		
Section Times	1:29.99 [5] (0:08.29)	1:21.70 [7] (0:11.52)	1:10.18 [7] (0:11.77)	0:58.41 [7] (0:12.06)	0:46.35 [7] (0:11.92)	0:34.43 [7] (0:11.33)	0:23.10 [6] (0:11.24)	0:11.86 [6] (0:11.86)		
Average Speed [km/h]	43.6	62.3	61.2	59.5	60.8	63.6	64.1	60.7		
Top Speed [km/h]	57.1	64.5	62.3	60.7	61.9	65.4	65.6	63.0		
Avg. Dist. to Rail [m]	5.8	0.6	0.8	0.5	0.8	2.6	4.6	7.9		
Avg. Stride Freq. [Hz]	2.0	2.3	2.3	2.2	2.3	2.3	2.3	2.3		
Avg. Stride Length [m]	5.6	7.3	7.3	7.4	7.4	7.6	7.6	7.4		



Report Created: Tue 31 December 2024 14:15 GMT+10

[] Ranking at each section and finish

-:--- No data available at this section

NA No data available



Page 7/9



Horse/Jockey Name	Poet's Day
Final Rank	6
Fastest Section Time (Section)	0:07.69 (Overall)
Top Speed [km/h] (Section)	66.1 (1400m)
Race State	Finished



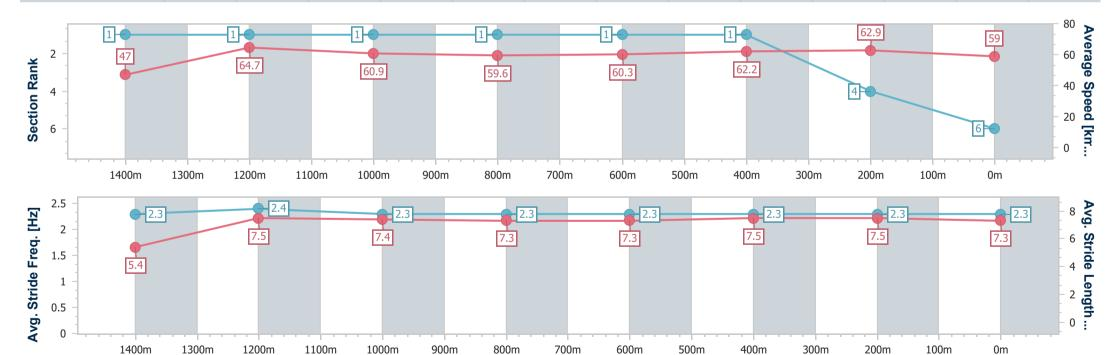
Race 3: Frenchville Sports Club BENCHMARK 68 Handicap (QTIS Bonuses for 3YO's) - 1500m



31 December 2024 - 13:41

Track Rating: Soft 5, Weather: Overcast, Rail Position: +3m Entire

Section	Overall	1400m	1200m	1000m	800m	600m	400m	200m		
Section Times	1:30.09 [6] (0:07.69)	1:22.40 [1] (0:11.12)	1:11.28 [1] (0:11.81)	0:59.47 [1] (0:12.05)	0:47.42 [1] (0:12.16)	0:35.26 [1] (0:11.61)	0:23.65 [1] (0:11.45)	0:12.20 [4] (0:12.20)		
Average Speed [km/h]	47.0	64.7	60.9	59.6	60.3	62.2	62.9	59.0		
Top Speed [km/h]	63.8	66.1	63.4	60.7	61.1	63.3	63.5	62.1		
Avg. Dist. to Rail [m]	1.9	0.8	0.9	0.6	2.3	3.2	3.4	3.6		
Avg. Stride Freq. [Hz]	2.3	2.4	2.3	2.3	2.3	2.3	2.3	2.3		
Avg. Stride Length [m]	5.4	7.5	7.4	7.3	7.3	7.5	7.5	7.3		



Report Created: Tue 31 December 2024 14:15 GMT+10

[] Ranking at each section and finish

-:--- No data available at this section

NA No data available



Page 8/9



Horse/Jockey Name	Native Bee
Final Rank	7
Fastest Section Time (Section)	0:07.86 (Overall)
Top Speed [km/h] (Section)	64.2 (400m)
Pace State	Finished



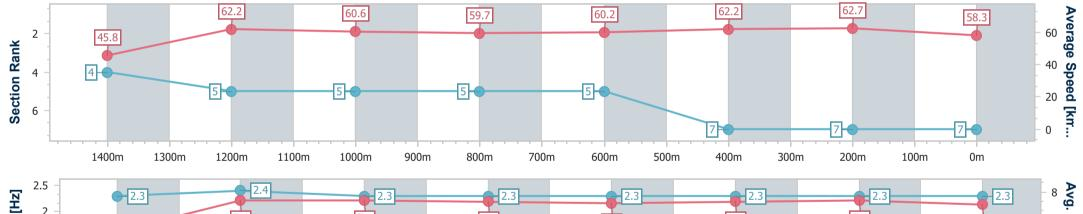
Race 3: Frenchville Sports Club BENCHMARK 68 Handicap (QTIS Bonuses for 3YO's) - 1500m

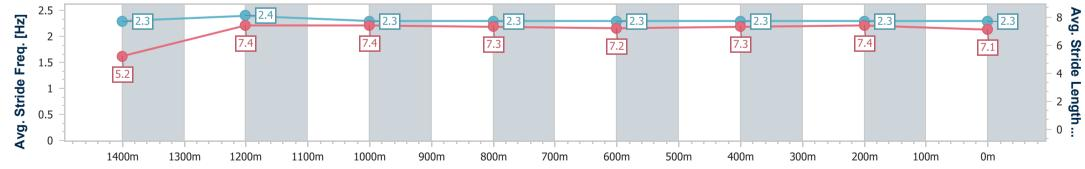


31 December 2024 - 13:41

Track Rating: Soft 5, Weather: Overcast, Rail Position: +3m Entire

Section	Overall	1400m	1200m	1000m	800m	600m	400m	200m			
Section Times	1:30.79 [7] (0:07.86)	1:22.93 [4] (0:11.58)	1:11.35 [5] (0:11.86)	0:59.49 [5] (0:11.97)	0:47.52 [5] (0:12.06)	0:35.46 [5] (0:11.61)	0:23.85 [7] (0:11.49)	0:12.36 [7] (0:12.36)			
Average Speed [km/h]	45.8	62.2	60.6	59.7	60.2	62.2	62.7	58.3			
Top Speed [km/h]	59.4	63.9	62.0	61.0	61.0	64.1	64.2	61.4			
Avg. Dist. to Rail [m]	0.8	1.2	1.3	1.1	1.3	2.9	3.2	2.3			
Avg. Stride Freq. [Hz]	2.3	2.4	2.3	2.3	2.3	2.3	2.3	2.3			
Avg. Stride Length [m]	5.2	7.4	7.4	7.3	7.2	7.3	7.4	7.1			





Report Created: Tue 31 December 2024 14:15 GMT+10

[] Ranking at each section and finish

-:--- No data available at this section

NA No data available



Page 9/9



#### Race 4: Red Lion Hotel OPEN Handicap - 1050m





Track Rating: Good 4, Weather: Overcast, Rail Position: +3m Entire

Section Field						Overall 0:59.23 (0:04.17)	1000m 0:55.06 (0:11.50)	800m 0:43.56 (0:10.96)	600m 0:32.60 (0:10.42)	400m 0:22.18 (0:10.70)	200m 0:11.48 (0:11.48)		Last 600m 0:32.60	
Rank	TAB	Horse/Jockey	Barrier	Top Speed [km/h]	Fastest Section							Margin		Distance Travelled [m]
1	4	TRACK TALE	3	69.8	0:04.39	0:59.23 [1]	0:54.84 [3]	0:43.56 [2]	0:32.60 [1]	0:22.18 [1]	0:11.48 [1]	0:59.23	0:32.60	
		McKenzie Apel		600m	Overall	(0:04.39)	(0:11.28)	(0:10.96)	(0:10.42)	(0:10.70)	(0:11.48)			
2	7	DEEP BLAST	7	71.1	0:04.56	0:59.71 [2]	0:55.15 [6]	0:43.44 [6]	0:32.49 [5]	0:22.15 [5]	0:11.51 [3]	2.85L	0:32.49	+3
		Justin Stanley		600m	Overall	(0:04.56)	(0:11.71)	(0:10.95)	(0:10.34)	(0:10.64)	(0:11.51)			
3	2	MEDIA EMPIRE	4	70.0	0:04.38	0:59.77 [3]	0:55.39 [2]	0:43.95 [3]	0:32.81 [4]	0:22.34 [3]	0:11.57 [3]	3.18L	0:32.81	+8
		Amy Graham		600m	Overall	(0:04.38)	(0:11.44)	(0:11.14)	(0:10.47)	(0:10.77)	(0:11.57)			
4	8	MR TANGLES	6	69.3	0:04.17	0:59.87 [4]	0:55.70 [1]	0:44.20 [1]	0:33.18 [2]	0:22.65 [2]	0:11.90 [2]	3.79L	0:33.18	+7
		Georgina Cartwright		600m	Overall	(0:04.17)	(0:11.50)	(0:11.02)	(0:10.53)	(0:10.75)	(0:11.90)			
5	6	GRAND DE LAGO	1	69.3	0:04.47	0:59.99 [5]	0:55.52 [5]	0:43.95 [4]	0:33.07 [3]	0:22.55 [4]	0:11.70 [5]	4.52L	0:33.07	+3
		Tahlia Fenlon		600m	Overall	(0:04.47)	(0:11.57)	(0:10.88)	(0:10.52)	(0:10.85)	(0:11.70)			
6	5	CAPTAIN FOX	2	70.2	0:04.44	1:00.00 [6]	0:55.56 [4]	0:43.82 [5]	0:32.78 [6]	0:22.37 [6]	0:11.62 [6]	4.56L	0:32.78	+3
		Chelsea Baker		600m	Overall	(0:04.44)	(0:11.74)	(0:11.04)	(0:10.41)	(0:10.75)	(0:11.62)			
7	1	OUTBACK ACTION	5	71.5	0:04.79	1:00.30 [7]	0:55.51 [7]	0:43.66 [7]	0:32.75 [7]	0:22.48 [7]	0:11.79 [7]	6.34L	0:32.75	+6
		Adam Sewell		600m	Overall	(0:04.79)	(0:11.85)	(0:10.91)	(0:10.27)	(0:10.69)	(0:11.79)			

Scratched: King Jester (#3)

Report Created: Tue 31 December 2024 15:29 GMT (Note: Timing is based on position data)

[] Ranking at each section and finish No data available at this section

SCN Saddle cloth number Did not finish

DNF DNT Did not track





# Horse/Jockey Name Final Rank 1 Fastest Section Time (Section) Top Speed [km/h] (Section) Race State Track Tale 0:04.39 (Overall) 69.8 (600m) Finished



#### **Rockhampton QLD Professional**

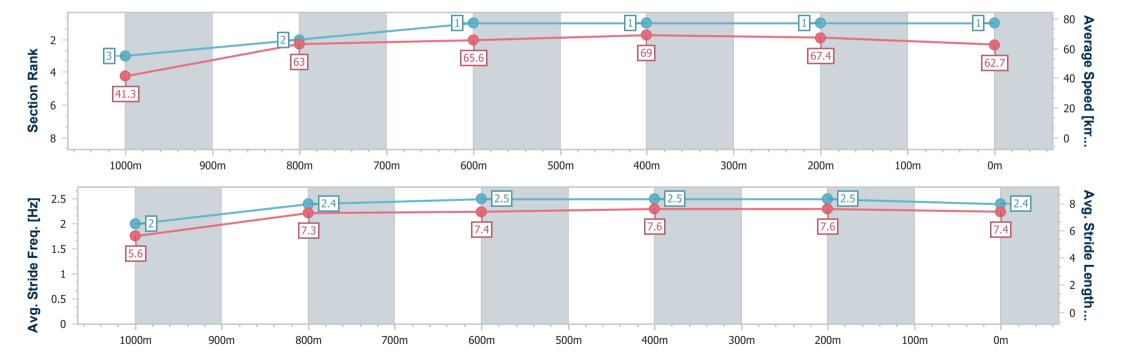
#### Race 4: Red Lion Hotel OPEN Handicap - 1050m



31 December 2024 - 14:21

Track Rating: Good 4, Weather: Overcast, Rail Position: +3m Entire

Section	Overall	1000m	800m	600m	400m	200m
Section Times	0:59.23 [1] (0:04.39)	0:54.84 [3] (0:11.28)	0:43.56 [2] (0:10.96)	0:32.60 [1] (0:10.42)	0:22.18 [1] (0:10.70)	0:11.48 [1] (0:11.48)
Average Speed [km/h]	41.3	63.0	65.6	69.0	67.4	62.7
Top Speed [km/h]	56.1	65.1	67.1	69.8	68.9	65.2
Avg. Dist. to Rail [m]	1.5	2.1	0.4	0.3	0.5	1.0
Avg. Stride Freq. [Hz]	2.0	2.4	2.5	2.5	2.5	2.4
Avg. Stride Length [m]	5.6	7.3	7.4	7.6	7.6	7.4



Report Created: Tue 31 December 2024 15:29 GMT+10

[] Ranking at each section and finish

-:--- No data available at this section

NA No data available





# Horse/Jockey Name Deep Blast Final Rank 2 Fastest Section Time (Section) Top Speed [km/h] (Section) Race State Deep Blast 7 1.1 (600m) Finished



#### **Rockhampton QLD Professional**

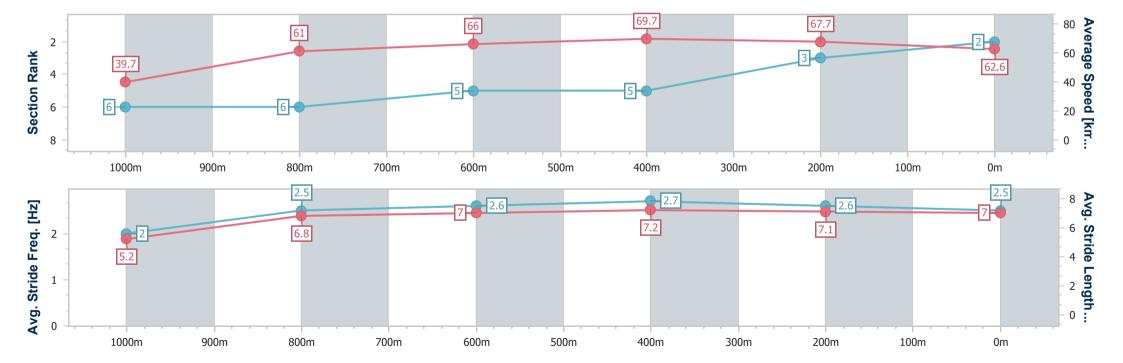
#### Race 4: Red Lion Hotel OPEN Handicap - 1050m



31 December 2024 - 14:21

Track Rating: Good 4, Weather: Overcast, Rail Position: +3m Entire

Section	Overall	1000m	800m	600m	400m	200m
Section Times	0:59.71 [2] (0:04.56)	0:55.15 [6] (0:11.71)	0:43.44 [6] (0:10.95)	0:32.49 [5] (0:10.34)	0:22.15 [5] (0:10.64)	0:11.51 [3] (0:11.51)
Average Speed [km/h]	39.7	61.0	66.0	69.7	67.7	62.6
Top Speed [km/h]	53.5	66.3	68.6	71.1	69.8	65.4
Avg. Dist. to Rail [m]	6.1	1.4	0.7	1.8	2.6	4.2
Avg. Stride Freq. [Hz]	2.0	2.5	2.6	2.7	2.6	2.5
Avg. Stride Length [m]	5.2	6.8	7.0	7.2	7.1	7.0



Report Created: Tue 31 December 2024 15:29 GMT+10

[] Ranking at each section and finish

-:--- No data available at this section

NA No data available





# Horse/Jockey Name Media Empire Final Rank 3 Fastest Section Time (Section) 0:04.38 (Overall) Top Speed [km/h] (Section) 70.0 (600m) Race State Finished



#### **Rockhampton QLD Professional**

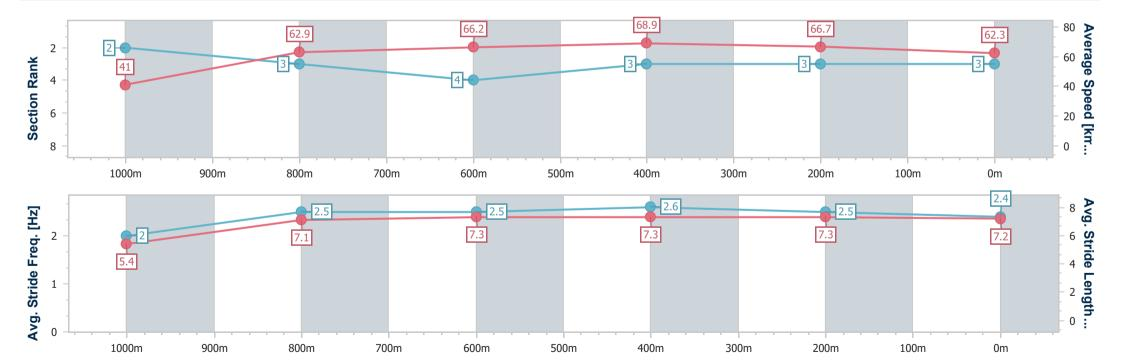
#### Race 4: Red Lion Hotel OPEN Handicap - 1050m



31 December 2024 - 14:21

Track Rating: Good 4, Weather: Overcast, Rail Position: +3m Entire

Section	Overall	1000m	800m	600m	400m	200m
Section Times	0:59.77 [3] (0:04.38)	0:55.39 [2] (0:11.44)	0:43.95 [3] (0:11.14)	0:32.81 [4] (0:10.47)	0:22.34 [3] (0:10.77)	0:11.57 [3] (0:11.57)
Average Speed [km/h]	41.0	62.9	66.2	68.9	66.7	62.3
Top Speed [km/h]	55.0	66.5	67.9	70.0	69.8	64.9
Avg. Dist. to Rail [m]	3.5	0.8	2.8	4.8	5.3	5.7
Avg. Stride Freq. [Hz]	2.0	2.5	2.5	2.6	2.5	2.4
Avg. Stride Length [m]	5.4	7.1	7.3	7.3	7.3	7.2



Report Created: Tue 31 December 2024 15:29 GMT+10

[] Ranking at each section and finish

-:--- No data available at this section

NA No data available



Page 4/8



Horse/Jockey Name	Mr Tangles
Final Rank	4
Fastest Section Time (Section)	0:04.17 (Overall)
Top Speed [km/h] (Section)	69.3 (600m)
Race State	Finished



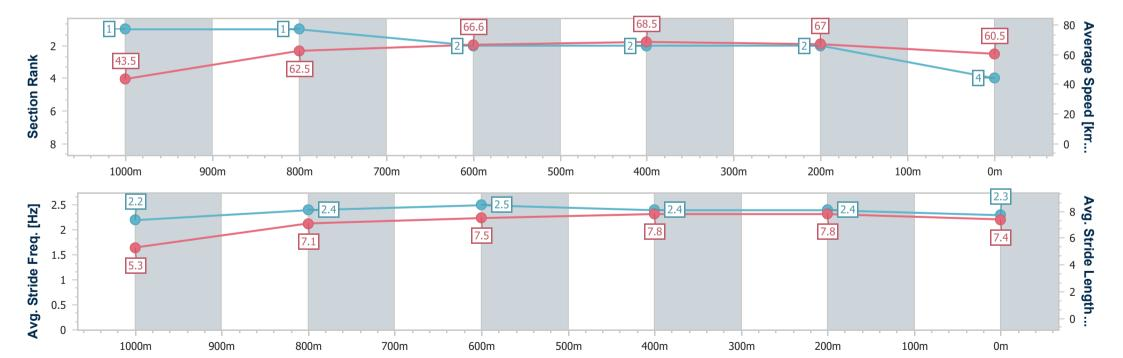
#### Race 4: Red Lion Hotel OPEN Handicap - 1050m



31 December 2024 - 14:21

Track Rating: Good 4, Weather: Overcast, Rail Position: +3m Entire

Section	Overall	1000m	800m	600m	400m	200m
Section Times	0:59.87 [4] (0:04.17)	0:55.70 [1] (0:11.50)	0:44.20 [1] (0:11.02)	0:33.18 [2] (0:10.53)	0:22.65 [2] (0:10.75)	0:11.90 [2] (0:11.90)
Average Speed [km/h]	43.5	62.5	66.6	68.5	67.0	60.5
Top Speed [km/h]	53.3	67.1	67.3	69.3	68.7	64.3
Avg. Dist. to Rail [m]	4.9	1.0	2.4	3.5	3.2	3.3
Avg. Stride Freq. [Hz]	2.2	2.4	2.5	2.4	2.4	2.3
Avg. Stride Length [m]	5.3	7.1	7.5	7.8	7.8	7.4



Report Created: Tue 31 December 2024 15:29 GMT+10

[] Ranking at each section and finish

-:--- No data available at this section

NA No data available



Page 5/8



# Horse/Jockey Name Grand de Lago Final Rank 5 Fastest Section Time (Section) 0:04.47 (Overall) Top Speed [km/h] (Section) 69.3 (600m) Race State Finished



#### **Rockhampton QLD Professional**

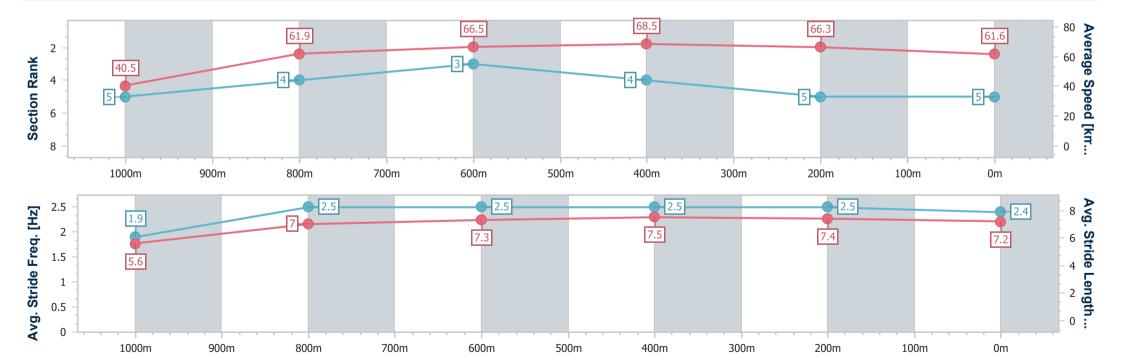
#### Race 4: Red Lion Hotel OPEN Handicap - 1050m



31 December 2024 - 14:21

Track Rating: Good 4, Weather: Overcast, Rail Position: +3m Entire

Section	Overall	1000m	800m	600m	400m	200m
Section Times	0:59.99 [5] (0:04.47)	0:55.52 [5] (0:11.57)	0:43.95 [4] (0:10.88)	0:33.07 [3] (0:10.52)	0:22.55 [4] (0:10.85)	0:11.70 [5] (0:11.70)
Average Speed [km/h]	40.5	61.9	66.5	68.5	66.3	61.6
Top Speed [km/h]	54.3	64.9	68.2	69.3	68.1	64.4
Avg. Dist. to Rail [m]	1.1	0.8	0.6	1.1	1.1	1.4
Avg. Stride Freq. [Hz]	1.9	2.5	2.5	2.5	2.5	2.4
Avg. Stride Length [m]	5.6	7.0	7.3	7.5	7.4	7.2



Report Created: Tue 31 December 2024 15:29 GMT+10

[] Ranking at each section and finish

-:--- No data available at this section

NA No data available





Horse/Jockey Name	Captain Fox
Final Rank	6
Fastest Section Time (Section)	0:04.44 (Overall)
Top Speed [km/h] (Section)	70.2 (600m)
Race State	Finished



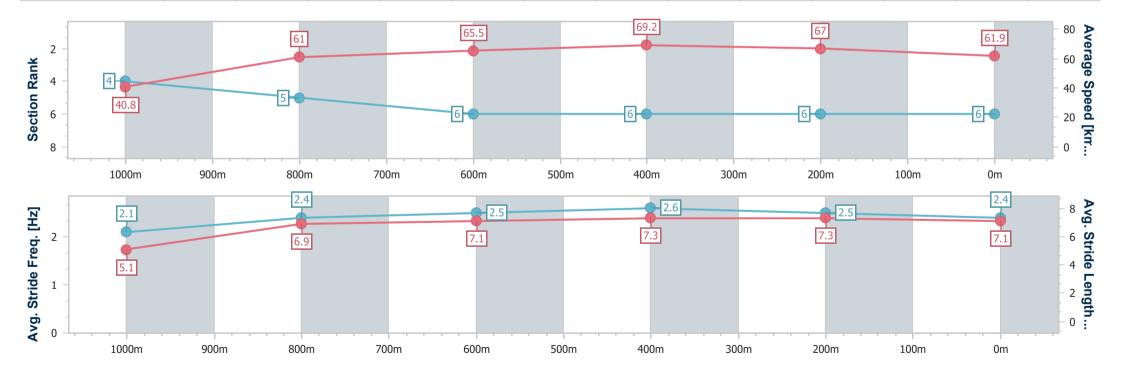
#### Race 4: Red Lion Hotel OPEN Handicap - 1050m



31 December 2024 - 14:21

Track Rating: Good 4, Weather: Overcast, Rail Position: +3m Entire

Section	Overall	1000m	800m	600m	400m	200m			
Section Times	1:00.00 [6] (0:04.44)	0:55.56 [4] (0:11.74)	0:43.82 [5] (0:11.04)	0:32.78 [6] (0:10.41)	0:22.37 [6] (0:10.75)	0:11.62 [6] (0:11.62)			
Average Speed [km/h]	40.8	61.0	65.5	69.2	67.0	61.9			
Top Speed [km/h]	51.9	64.8	69.1	70.2	68.9	65.3			
Avg. Dist. to Rail [m]	1.2	0.6	0.7	1.8	4.0	5.9			
Avg. Stride Freq. [Hz]	2.1	2.4	2.5	2.6	2.5	2.4			
Avg. Stride Length [m]	5.1	6.9	7.1	7.3	7.3	7.1			



Report Created: Tue 31 December 2024 15:29 GMT+10

[] Ranking at each section and finish

-:--- No data available at this section

NA No data available





# Horse/Jockey Name Outback Action Final Rank 7 Fastest Section Time (Section) Top Speed [km/h] (Section) Race State Outback Action 7 71.5 (600m) Finished



#### **Rockhampton QLD Professional**

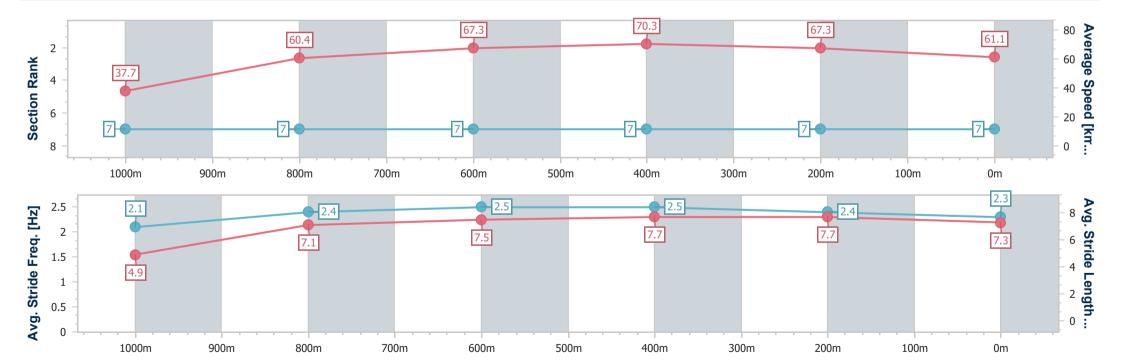
#### Race 4: Red Lion Hotel OPEN Handicap - 1050m



31 December 2024 - 14:21

Track Rating: Good 4, Weather: Overcast, Rail Position: +3m Entire

Section	Overall	1000m	800m	600m	400m	200m			
Section Times	1:00.30 [7] (0:04.79)	0:55.51 [7] (0:11.85)	0:43.66 [7] (0:10.91)	0:32.75 [7] (0:10.27)	0:22.48 [7] (0:10.69)	0:11.79 [7] (0:11.79)			
Average Speed [km/h]	37.7	60.4	67.3	70.3	67.3	61.1			
Top Speed [km/h]	54.3	66.3	69.2	71.5	70.0	65.3			
Avg. Dist. to Rail [m]	3.7	1.0	2.5	4.0	4.3	3.7			
Avg. Stride Freq. [Hz]	2.1	2.4	2.5	2.5	2.4	2.3			
Avg. Stride Length [m]	4.9	7.1	7.5	7.7	7.7	7.3			



Report Created: Tue 31 December 2024 15:29 GMT+10

[] Ranking at each section and finish

-:--- No data available at this section

NA No data available



Page 8/8



#### Race 5: LJ Hooker BM60 Handicap - 1050m





Track Rating: Good 4, Weather: Overcast, Rail Position: +3m Entire

Section Field		s				Overall 0:59.12 (0:03.12)	1000m 0:56.00 (0:11.04)	800m 0:44.96 (0:11.10)	600m 0:33.86 (0:10.69)	400m 0:23.17 (0:11.11)	200m 0:12.06 (0:12.06)		Last 600m 0:33.86	
Rank	TAB	3 Horse/Jockey	Barrier	Top Speed [km/h]	Fastest Section							Margin		Distance Travelled [m]
1	3	BOLD AND SMOOTH	4	68.4	0:03.29	0:59.12 [1]	0:55.83 [3]	0:44.78 [4]	0:33.66 [5]	0:22.97 [5]	0:12.06 [2]	0:59.12	0:33.66	
		Georgina Cartwright		600m	Overall	(0:03.29)	(0:11.05)	(0:11.12)	(0:10.69)	(0:10.91)	(0:12.06)			
2	7	CUMIN SPINNER	5	68.9	0:03.35	0:59.32 [2]	0:55.97 [6]	0:44.74 [7]	0:33.71 [6]	0:23.10 [7]	0:12.02 [4]	1.18L	0:33.71	+0
		Jackson Murphy		600m	Overall	(0:03.35)	(0:11.23)	(0:11.03)	(0:10.61)	(0:11.08)	(0:12.02)			
3	8	SWEET FANTASY	2	68.1	0:03.48	0:59.47 [3]	0:55.99 [7]	0:44.73 [8]	0:33.83 [7]	0:23.17 [8]	0:11.98 [7]	2.06L	0:33.83	-7
		Tasha Chambers		600m	Overall	(0:03.48)	(0:11.26)	(0:10.90)	(0:10.66)	(0:11.19)	(0:11.98)			
4	5	IMPACTFULL MISS	7	68.0	0:03.29	0:59.58 [4]	0:56.29 [4]	0:45.37 [2]	0:34.30 [2]	0:23.63 [1]	0:12.52 [1]	2.71L	0:34.30	+1
		Chelsea Baker		600m	Overall	(0:03.29)	(0:10.92)	(0:11.07)	(0:10.67)	(0:11.11)	(0:12.52)			
5	4	СОВВО	6	68.2	0:03.14	0:59.65 [5]	0:56.51 [2]	0:45.49 [1]	0:34.39 [1]	0:23.61 [2]	0:12.38 [3]	3.14L	0:34.39	-1
		McKenzie Apel		1000m	Overall	(0:03.14)	(0:11.02)	(0:11.10)	(0:10.78)	(0:11.23)	(0:12.38)			
6	10	LOVE MY LOUIS	3	67.9	0:03.32	0:59.77 [6]	0:56.45 [5]	0:45.39 [5]	0:34.38 [4]	0:23.63 [4]	0:12.38 [6]	3.87L	0:34.38	-5
		Amy Graham		1000m	Overall	(0:03.32)	(0:11.06)	(0:11.01)	(0:10.75)	(0:11.25)	(0:12.38)			
7	11	CANTOR	8	68.7	0:03.70	0:59.93 [7]	0:56.23 [9]	0:44.85 [9]	0:34.05 [9]	0:23.40 [9]	0:12.37 [8]	4.78L	0:34.05	-5
		Tahlia Fenlon		600m	Overall	(0:03.70)	(0:11.38)	(0:10.80)	(0:10.65)	(0:11.03)	(0:12.37)			
8	6	NANO STAR	10	68.8	0:03.12	1:00.18 [8]	0:57.06 [1]	0:45.93 [3]	0:34.86 [3]	0:24.12 [3]	0:12.82 [5]	6.26L	0:34.86	+5
		Adam Sewell		1000m	Overall	(0:03.12)	(0:11.13)	(0:11.07)	(0:10.74)	(0:11.30)	(0:12.82)			

Did Not Finish: Gettin' Lippy (#9)

NA

Scratched: Prepotent (#2), Diddley Squat (#1)

Report Created: Tue 31 December 2024 15:39 GMT (Note: Timing is based on position data)

[] Ranking at each section and finish .:-..- No data available at this section

No data available at this section No data available

SCN Saddle cloth number
DNF Did not finish
DNT Did not track





# Horse/Jockey Name Final Rank 1 Fastest Section Time (Section) Top Speed [km/h] (Section) Race State Bold And Smooth 1 68.4 (600m) Finished



### Rockhampton QLD Professional

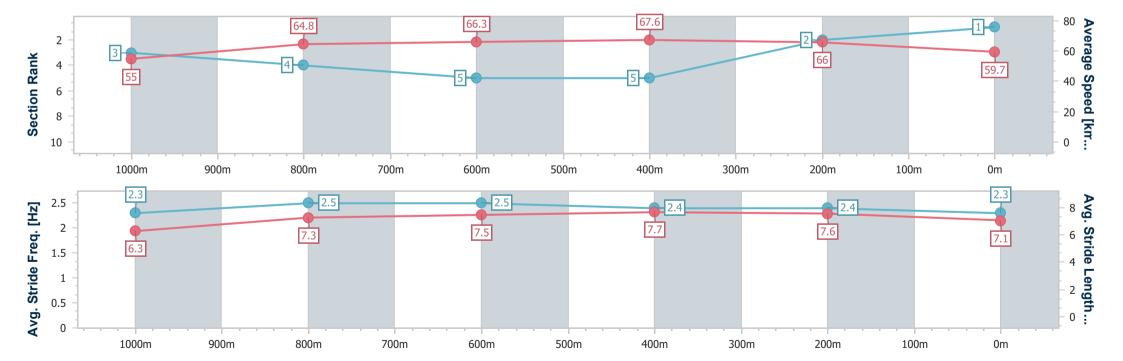
Race 5: LJ Hooker BM60 Handicap - 1050m



31 December 2024 - 15:02

Track Rating: Good 4, Weather: Overcast, Rail Position: +3m Entire

Section	Overall	1000m	800m	600m	400m	200m			
Section Times	0:59.12 [1] (0:03.29)	0:55.83 [3] (0:11.05)	0:44.78 [4] (0:11.12)	0:33.66 [5] (0:10.69)	0:22.97 [5] (0:10.91)	0:12.06 [2] (0:12.06)			
Average Speed [km/h]	55.0	64.8	66.3	67.6	66.0	59.7			
Top Speed [km/h]	57.4	67.7	67.9	68.4	67.8	63.8			
Avg. Dist. to Rail [m]	2.1	1.1	3.2	4.5	4.7	5.0			
Avg. Stride Freq. [Hz]	2.3	2.5	2.5	2.4	2.4	2.3			
Avg. Stride Length [m]	6.3	7.3	7.5	7.7	7.6	7.1			



Report Created: Tue 31 December 2024 15:39 GMT+10

[] Ranking at each section and finish

-:--- No data available at this section

NA No data available



Page 2/11



Horse/Jockey Name	Cumin Spinner
Final Rank	2
Fastest Section Time (Section)	0:03.35 (Overall)
Top Speed [km/h] (Section)	68.9 (600m)
Race State	Finished



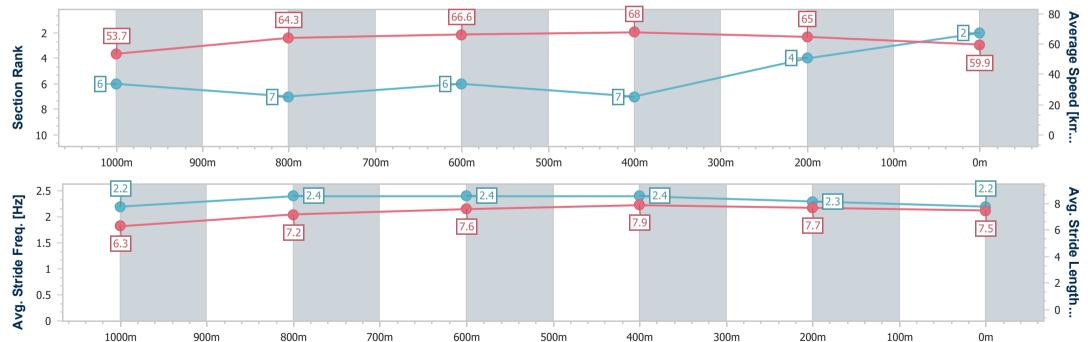
Race 5: LJ Hooker BM60 Handicap - 1050m



31 December 2024 - 15:02

Track Rating: Good 4, Weather: Overcast, Rail Position: +3m Entire

Section	Overall	1000m	800m	600m	400m	200m			
Section Times	0:59.32 [2] (0:03.35)	0:55.97 [6] (0:11.23)	0:44.74 [7] (0:11.03)	0:33.71 [6] (0:10.61)	0:23.10 [7] (0:11.08)	0:12.02 [4] (0:12.02)			
Average Speed [km/h]	53.7	64.3	66.6	68.0	65.0	59.9			
Top Speed [km/h]	56.2	67.1	68.1	68.9	67.3	63.1			
Avg. Dist. to Rail [m]	4.8	0.8	2.5	3.6	2.8	3.3			
Avg. Stride Freq. [Hz]	2.2	2.4	2.4	2.4	2.3	2.2			
Avg. Stride Length [m]	6.3	7.2	7.6	7.9	7.7	7.5			



Report Created: Tue 31 December 2024 15:39 GMT+10

[] Ranking at each section and finish

-:--- No data available at this section

NA No data available



Page 3/11



Horse/Jockey Name	Sweet Fantasy
Final Rank	3
Fastest Section Time (Section)	0:03.48 (Overall)
Top Speed [km/h] (Section)	68.1 (600m)
Race State	Finished



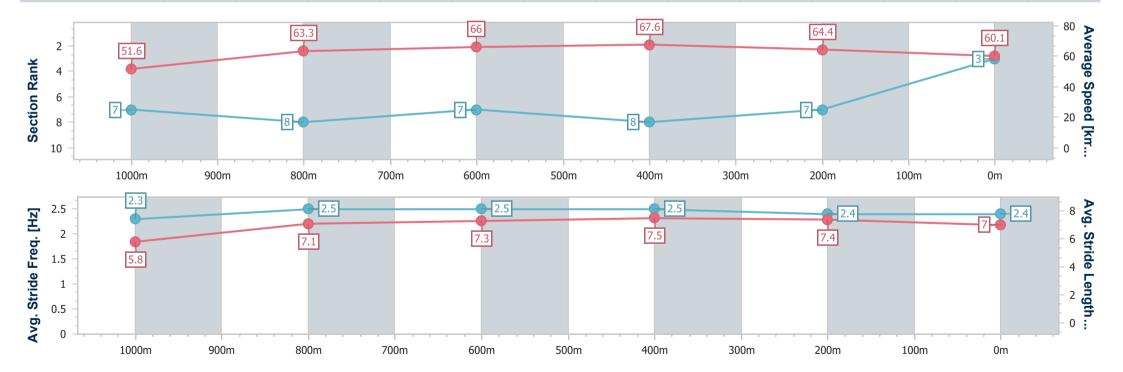
Race 5: LJ Hooker BM60 Handicap - 1050m



31 December 2024 - 15:02

Track Rating: Good 4, Weather: Overcast, Rail Position: +3m Entire

Section	Overall	1000m	800m	600m	400m	200m
Section Times	0:59.47 [3] (0:03.48)	0:55.99 [7] (0:11.26)	0:44.73 [8] (0:10.90)	0:33.83 [7] (0:10.66)	0:23.17 [8] (0:11.19)	0:11.98 [7] (0:11.98)
Average Speed [km/h]	51.6	63.3	66.0	67.6	64.4	60.1
Top Speed [km/h]	55.3	66.7	66.9	68.1	67.4	62.8
Avg. Dist. to Rail [m]	0.7	1.7	1.1	1.5	2.4	3.7
Avg. Stride Freq. [Hz]	2.3	2.5	2.5	2.5	2.4	2.4
Avg. Stride Length [m]	5.8	7.1	7.3	7.5	7.4	7.0



Report Created: Tue 31 December 2024 15:39 GMT+10

[] Ranking at each section and finish

-:--- No data available at this section

NA No data available



Page 4/11



Horse/Jockey Name	Impactfull Miss
Final Rank	4
Fastest Section Time (Section)	0:03.29 (Overall)
Top Speed [km/h] (Section)	68.0 (600m)
Race State	Finished



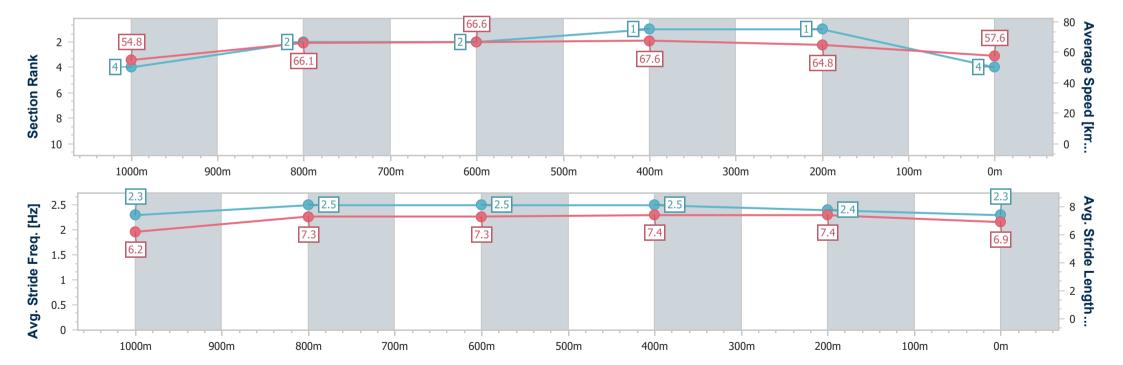
Race 5: LJ Hooker BM60 Handicap - 1050m



31 December 2024 - 15:02

Track Rating: Good 4, Weather: Overcast, Rail Position: +3m Entire

Section	Overall	1000m	800m	600m	400m	200m			
Section Times	0:59.58 [4] (0:03.29)	0:56.29 [4] (0:10.92)	0:45.37 [2] (0:11.07)	0:34.30 [2] (0:10.67)	0:23.63 [1] (0:11.11)	0:12.52 [1] (0:12.52)			
Average Speed [km/h]	54.8	66.1	66.6	67.6	64.8	57.6			
Top Speed [km/h]	58.8	67.6	67.5	68.0	67.2	61.7			
Avg. Dist. to Rail [m]	5.8	0.9	2.7	4.7	6.3	7.8			
Avg. Stride Freq. [Hz]	2.3	2.5	2.5	2.5	2.4	2.3			
Avg. Stride Length [m]	6.2	7.3	7.3	7.4	7.4	6.9			



Report Created: Tue 31 December 2024 15:39 GMT+10

[] Ranking at each section and finish

-:--- No data available at this section

NA No data available



Page 5/11



# Horse/Jockey Name Cobbo Final Rank 5 Fastest Section Time (Section) Top Speed [km/h] (Section) Race State Cobbo 68.2 (1000m) Finished



# **Rockhampton QLD Professional**

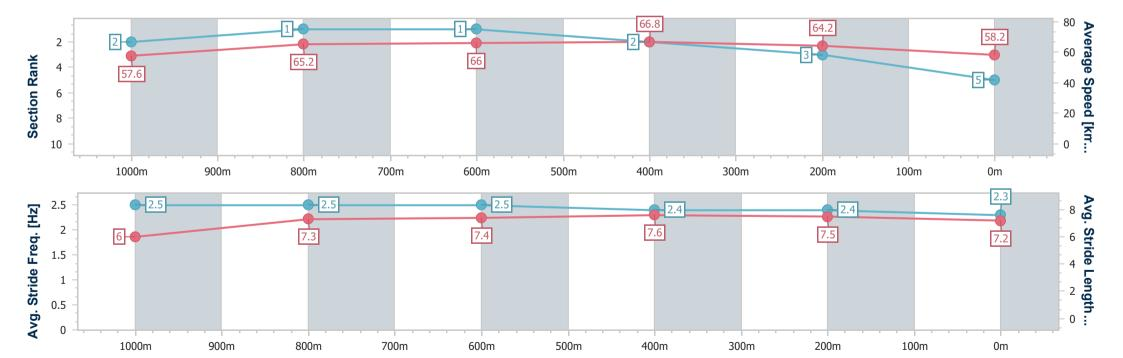
Race 5: LJ Hooker BM60 Handicap - 1050m



31 December 2024 - 15:02

Track Rating: Good 4, Weather: Overcast, Rail Position: +3m Entire

Section	Overall	1000m	800m	600m	400m	200m			
Section Times	0:59.65 [5] (0:03.14)	0:56.51 [2] (0:11.02)	0:45.49 [1] (0:11.10)	0:34.39 [1] (0:10.78)	0:23.61 [2] (0:11.23)	0:12.38 [3] (0:12.38)			
Average Speed [km/h]	57.6	65.2	66.0	66.8	64.2	58.2			
Top Speed [km/h]	57.1	68.2	67.4	68.1	66.6	61.6			
Avg. Dist. to Rail [m]	3.9	0.7	2.0	3.5	4.4	5.7			
Avg. Stride Freq. [Hz]	2.5	2.5	2.5	2.4	2.4	2.3			
Avg. Stride Length [m]	6.0	7.3	7.4	7.6	7.5	7.2			



Report Created: Tue 31 December 2024 15:39 GMT+10

[] Ranking at each section and finish

-:--- No data available at this section

NA No data available



Page 6/11



Horse/Jockey Name	Love My Louis
Final Rank	6
Fastest Section Time (Section)	0:03.32 (Overall)
Top Speed [km/h] (Section)	67.9 (1000m)
Race State	Finished



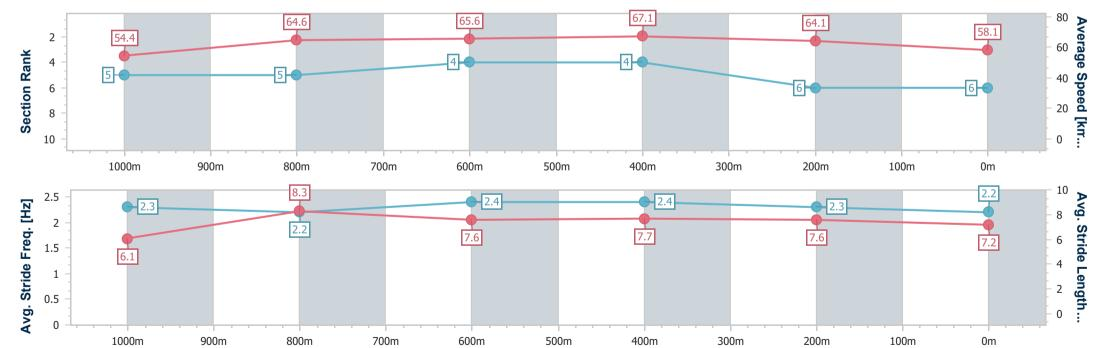
Race 5: LJ Hooker BM60 Handicap - 1050m



31 December 2024 - 15:02

Track Rating: Good 4, Weather: Overcast, Rail Position: +3m Entire

Section	Overall	1000m	800m	600m	400m	200m
Section Times	0:59.77 [6] (0:03.32)	0:56.45 [5] (0:11.06)	0:45.39 [5] (0:11.01)	0:34.38 [4] (0:10.75)	0:23.63 [4] (0:11.25)	0:12.38 [6] (0:12.38)
Average Speed [km/h]	54.4	64.6	65.6	67.1	64.1	58.1
Top Speed [km/h]	57.2	67.9	66.7	67.8	66.0	61.6
Avg. Dist. to Rail [m]	0.7	1.3	0.9	1.5	1.5	1.9
Avg. Stride Freq. [Hz]	2.3	2.2	2.4	2.4	2.3	2.2
Avg. Stride Length [m]	6.1	8.3	7.6	7.7	7.6	7.2



Report Created: Tue 31 December 2024 15:39 GMT+10

[] Ranking at each section and finish

-:--- No data available at this section

NA No data available



Page 7/11



Horse/Jockey Name	Cantor
Final Rank	7
Fastest Section Time (Section)	0:03.70 (Overall)
Top Speed [km/h] (Section)	68.7 (600m)
Race State	Finished



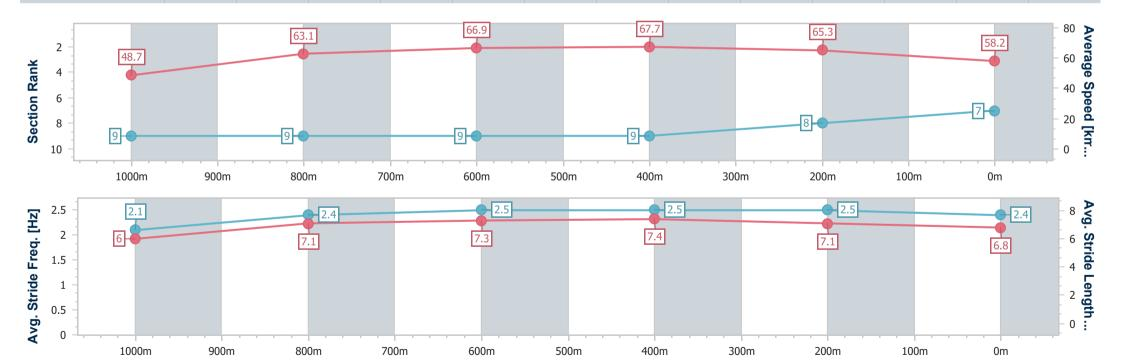
Race 5: LJ Hooker BM60 Handicap - 1050m



31 December 2024 - 15:02

Track Rating: Good 4, Weather: Overcast, Rail Position: +3m Entire

Section	Overall	1000m	800m	600m	400m	200m			
Section Times	0:59.93 [7] (0:03.70)	0:56.23 [9] (0:11.38)	0:44.85 [9] (0:10.80)	0:34.05 [9] (0:10.65)	0:23.40 [9] (0:11.03)	0:12.37 [8] (0:12.37)			
Average Speed [km/h]	48.7	63.1	66.9	67.7	65.3	58.2			
Top Speed [km/h]	51.3	67.8	68.4	68.7	68.2	62.7			
Avg. Dist. to Rail [m]	6.8	1.4	1.2	3.5	7.1	8.4			
Avg. Stride Freq. [Hz]	2.1	2.4	2.5	2.5	2.5	2.4			
Avg. Stride Length [m]	6.0	7.1	7.3	7.4	7.1	6.8			



Report Created: Tue 31 December 2024 15:39 GMT+10

[] Ranking at each section and finish

-:--- No data available at this section

NA No data available



Page 8/11



Horse/Jockey Name	Nano Star
Final Rank	8
Fastest Section Time (Section)	0:03.12 (Overall)
Top Speed [km/h] (Section)	68.8 (1000m)
Race State	Finished



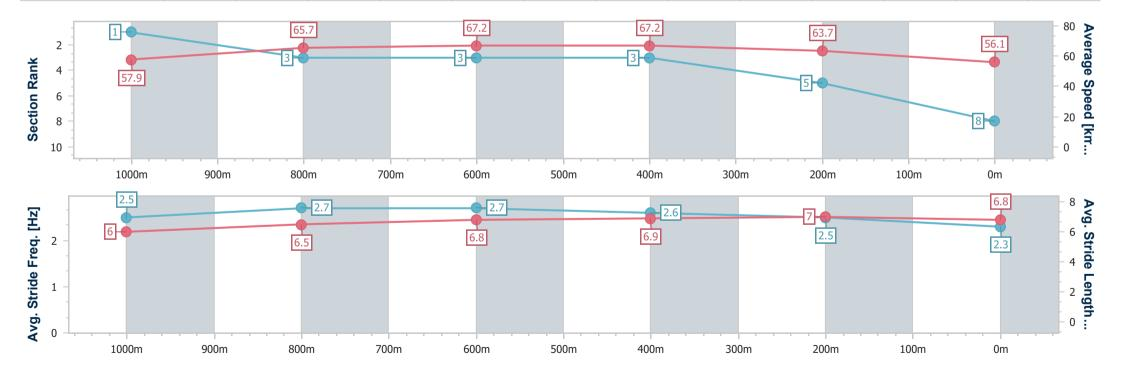
Race 5: LJ Hooker BM60 Handicap - 1050m



31 December 2024 - 15:02

Track Rating: Good 4, Weather: Overcast, Rail Position: +3m Entire

Section	Overall	1000m	800m	600m	400m	200m
Section Times	1:00.18 [8] (0:03.12)	0:57.06 [1] (0:11.13)	0:45.93 [3] (0:11.07)	0:34.86 [3] (0:10.74)	0:24.12 [3] (0:11.30)	0:12.82 [5] (0:12.82)
Average Speed [km/h]	57.9	65.7	67.2	67.2	63.7	56.1
Top Speed [km/h]	57.3	68.8	68.8	68.2	66.1	60.5
Avg. Dist. to Rail [m]	8.0	3.0	3.9	3.6	4.8	6.8
Avg. Stride Freq. [Hz]	2.5	2.7	2.7	2.6	2.5	2.3
Avg. Stride Length [m]	6.0	6.5	6.8	6.9	7.0	6.8



Report Created: Tue 31 December 2024 15:39 GMT+10

[] Ranking at each section and finish

-:--- No data available at this section

NA No data available



Page 9/11



# Horse/Jockey Name Final Rank 2147483647 Fastest Section Time (Section) Top Speed [km/h] (Section) Race State Gettin' Lippy 0:03.53 (Overall) 71.0 (600m)



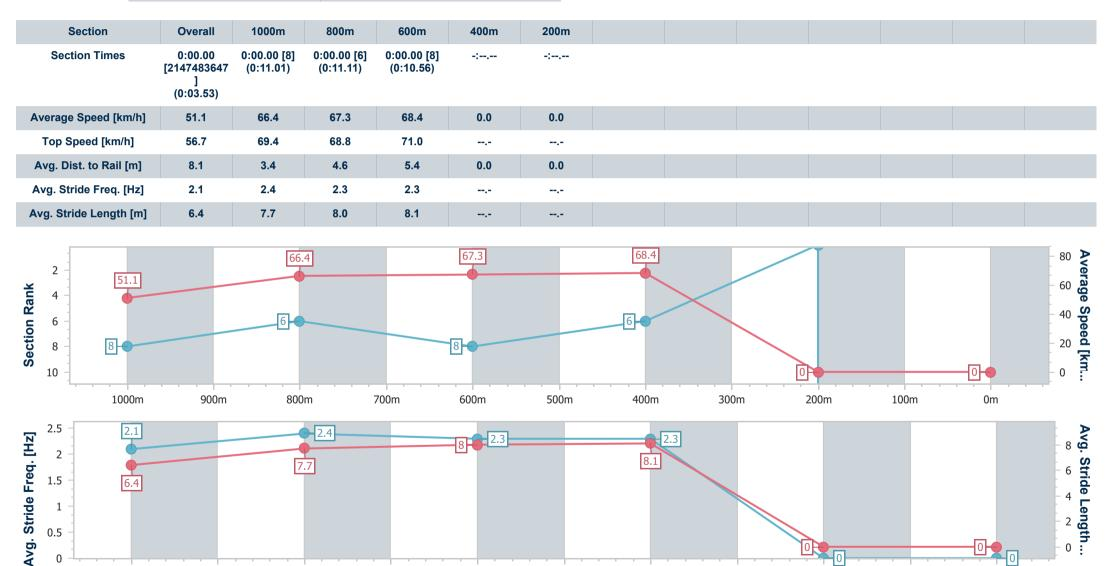
#### **Rockhampton QLD Professional**

Race 5: LJ Hooker BM60 Handicap - 1050m



31 December 2024 - 15:02

Track Rating: Good 4, Weather: Overcast, Rail Position: +3m Entire



500m

400m

300m

200m

Report Created: Tue 31 December 2024 15:39 GMT+10

900m

800m

700m

600m

[] Ranking at each section and finish

-:--- No data available at this section

1000m

NA No data available



0m

Page 10/11

100m

Report Created: Tue 31 December 2024 15:39 GMT+10

Page 11/11

[] Ranking at each section and finish

-:--- No data available at this section

NA No data available





# Race 6: Happy New Year From RJC BM60 Handicap - 1300m



31 December 2024 - 15:41

Track Rating: Good 4, Weather: Overcast, Rail Position: +3m Entire

Section Field		3				Overall 1:15.74 (0:07.44)	1200m 1:08.30 (0:11.16)	1000m 0:57.14 (0:11.22)	800m 0:45.92 (0:11.70)	600m 0:34.22 (0:11.37)	400m 0:22.85 (0:11.26)	Last 600m 0:34.22	
Rank	TAB	B Horse/Jockey	Barrier	Top Speed [km/h]	Fastest Section								Distance Travelled [m]
1	1	GRAYSONG	5	68.4	0:08.27	1:15.74 [1]	1:07.47 [9]	0:56.12 [8]	0:44.97 [8]	0:33.32 [8]	0:22.40 [8]	0:33.32	
		Amy Graham		600m	Overall	(0:08.27)	(0:11.35)	(0:11.15)	(0:11.65)	(0:10.92)	(0:10.81)		
2	6	SUNDARA	10	67.6	0:08.34	1:15.88 [2]	1:07.54 [11]	0:55.74 [10]	0:44.48 [10]	0:33.22 [10]	0:22.36 [9]	0:33.22	+0
		Ashley Butler		600m	Overall	(0:08.34)	(0:11.80)	(0:11.26)	(0:11.26)	(0:10.86)	(0:10.84)		
3	4	JUNGLE BEAT	2	65.4	0:07.44	1:16.09 [3]	1:08.65 [1]	0:57.49 [1]	0:46.27 [1]	0:34.57 [1]	0:23.20 [1]	0:34.57	-1
		Justin Stanley		1200m	Overall	(0:07.44)	(0:11.16)	(0:11.22)	(0:11.70)	(0:11.37)	(0:11.27)		
4	5	MONEY MAN	6	66.8	0:07.88	1:16.11 [4]	1:08.23 [5]	0:56.80 [6]	0:45.60 [6]	0:33.92 [6]	0:22.99 [4]	0:33.92	+9
		Nikki Olzard		600m	Overall	(0:07.88)	(0:11.43)	(0:11.20)	(0:11.68)	(0:10.93)	(0:11.11)		
5	3	DECIDUOUS	4	65.9	0:07.89	1:16.27 [5]	1:08.38 [6]	0:56.99 [5]	0:45.83 [5]	0:34.20 [5]	0:22.98 [5]	0:34.20	+3
		Chelsea Baker		400m	Overall	(0:07.89)	(0:11.39)	(0:11.16)	(0:11.63)	(0:11.22)	(0:11.08)		
6	7	ANDIRON	3	66.6	0:08.12	1:16.34 [6]	1:08.22 [7]	0:56.82 [7]	0:45.74 [7]	0:34.15 [7]	0:23.03 [7]	0:34.15	-3
		McKenzie Apel		400m	Overall	(0:08.12)	(0:11.40)	(0:11.08)	(0:11.59)	(0:11.12)	(0:10.97)		
7	9	THE LAST SAGA	11	67.5	0:08.28	1:16.56 [7]	1:08.28 [10]	0:56.28 [11]	0:44.87 [11]	0:33.53 [11]	0:22.69 [11]	0:33.53	+3
		Jackson Murphy		600m	Overall	(0:08.28)	(0:12.00)	(0:11.41)	(0:11.34)	(0:10.84)	(0:10.96)		
8	13	OUR HEART THROB	9	66.6	0:08.12	1:16.72 [8]	1:08.60 [8]	0:56.91 [9]	0:45.55 [9]	0:34.14 [9]	0:23.14 [10]	0:34.14	+0
		Georgina Cartwright		600m	Overall	(0:08.12)	(0:11.69)	(0:11.36)	(0:11.41)	(0:11.00)	(0:11.12)		
9	11	AGE OF AQUARIUS	7	66.2	0:07.61	1:16.85 [9]	1:09.24 [2]	0:57.87 [3]	0:46.61 [3]	0:35.00 [2]	0:23.73 [3]	0:35.00	+3
		Tasha Chambers		1000m	Overall	(0:07.61)	(0:11.37)	(0:11.26)	(0:11.61)	(0:11.27)	(0:11.28)		
10	10	LYNRIC LASS	1	66.5	0:07.68	1:17.06 [10]	1:09.38 [3]	0:58.05 [4]	0:46.76 [4]	0:35.02 [4]	0:23.75 [6]	0:35.02	+3
		Adam Spinks		600m	Overall	(0:07.68)	(0:11.33)	(0:11.29)	(0:11.74)	(0:11.27)	(0:11.50)		

Scratched: Masonry Man (#12), Srini (#2)

NA

Report Created: Tue 31 December 2024 15:58 GMT (Note: Timing is based on position data)

[] Ranking at each section and finish No data available at this section

No data available

SCN Saddle cloth number DNF Did not finish

DNT Did not track



Page 1/15



# Race 6: Happy New Year From RJC BM60 Handicap - 1300m



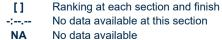
31 December 2024 - 15:41

Track Rating: Good 4, Weather: Overcast, Rail Position: +3m Entire

Section Field Times				Overall 1:15.74 (0:07.44)	1200m 1:08.30 (0:11.16)	1000m 0:57.14 (0:11.22)	800m 0:45.92 (0:11.70)	600m 0:34.22 (0:11.37)	400m 0:22.85 (0:11.26)	Last 600m 0:34.22	
Rank TAB Horse/Jockey	Barrier	Top Speed [km/h]	Fastest Section								Distance Travelled [m]
11 8 LADY TOWNSON	8	67.5	0:07.75	1:17.08 [11]	1:09.33 [4]	0:58.10 [2]	0:46.88 [2]	0:35.11 [3]	0:23.99 [2]	0:35.11	+12
Tahlia Fenlon		1200m	Overall	(0:07.75)	(0:11.23)	(0:11.22)	(0:11.77)	(0:11.12)	(0:11.42)		

Scratched: Masonry Man (#12), Srini (#2)

Report Created: Tue 31 December 2024 15:58 GMT (Note: Timing is based on position data)



SCN Saddle cloth number
DNF Did not finish
DNT Did not track





# Race 6: Happy New Year From RJC BM60 Handicap - 1300m



31 December 2024 - 15:41

Track Rating: Good 4, Weather: Overcast, Rail Position: +3m Entire

Section Field		5				200m 0:11.59 (0:11.59)			Last 600m 0:34.22	
Rank	TAE	3 Horse/Jockey	Barrier	Top Speed [km/h]	Fastest Section		Margin			Distance Travelled [m]
1	1	GRAYSONG	5	68.4	0:08.27	0:11.59 [1]	1:15.74		0:33.32	
		Amy Graham		600m	Overall	(0:11.59)				
2	6	SUNDARA	10	67.6	0:08.34	0:11.52 [5]	0.79L		0:33.22	+0
		Ashley Butler		600m	Overall	(0:11.52)				
3	4	JUNGLE BEAT	2	65.4	0:07.44	0:11.93 [2]	2.02L		0:34.57	-1
		Justin Stanley		1200m	Overall	(0:11.93)				
4	5	MONEY MAN	6	66.8	0:07.88	0:11.88 [3]	2.16L		0:33.92	+9
		Nikki Olzard		600m	Overall	(0:11.88)				
5	3	DECIDUOUS	4	65.9	0:07.89	0:11.90 [6]	3.11L		0:34.20	+3
		Chelsea Baker		400m	Overall	(0:11.90)				
6	7	ANDIRON	3	66.6	0:08.12	0:12.06 [4]	3.52L		0:34.15	-3
		McKenzie Apel		400m	Overall	(0:12.06)				
7	9	THE LAST SAGA	11	67.5	0:08.28	0:11.73 [11]	4.83L		0:33.53	+3
		Jackson Murphy		600m	Overall	(0:11.73)				
8	13	OUR HEART THROB	9	66.6	0:08.12	0:12.02 [9]	5.72L		0:34.14	+0
		Georgina Cartwright		600m	Overall	(0:12.02)				
9	11	AGE OF AQUARIUS	7	66.2	0:07.61	0:12.45 [7]	6.52L		0:35.00	+3
		Tasha Chambers		1000m	Overall	(0:12.45)				
10	10	LYNRIC LASS	1	66.5	0:07.68	0:12.25 [10]	7.75L		0:35.02	+3
		Adam Spinks		600m	Overall	(0:12.25)				

Scratched: Masonry Man (#12), Srini (#2)

Report Created: Tue 31 December 2024 15:58 GMT (Note: Timing is based on position data)

[] Ranking at each section and finish .:-..- No data available at this section

NA No data available

SCN Saddle cloth number
DNF Did not finish
DNT Did not track





# Race 6: Happy New Year From RJC BM60 Handicap - 1300m



31 December 2024 - 15:41


Track Rating: Good 4, Weather: Overcast, Rail Position: +3m Entire

 
 Section
 200m
 Last 600m

 Field Times
 0:11.59 (0:11.59)
 0:34.22

Ra	ank	TAB	Horse/Jockey	Barrier	Top Speed [km/h]	Fastest Section		Margin		Distance Travelled [m]
1	1	8	LADY TOWNSON	8	67.5	0:07.75	0:12.57 [8]	7.83L	0:35.11	+12
			Tahlia Fenlon		1200m	Overall	(0:12.57)			

Scratched: Masonry Man (#12), Srini (#2)





Page 4/15



Horse/Jockey Name	Graysong
Final Rank	1
Fastest Section Time (Section)	0:08.27 (Overall)
Top Speed [km/h] (Section)	68.4 (600m)
Race State	Finished



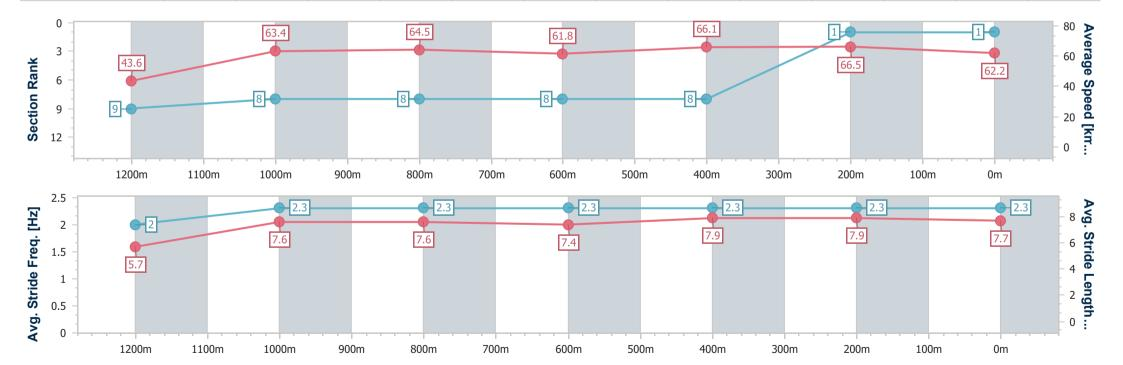
Race 6: Happy New Year From RJC BM60 Handicap - 1300m



31 December 2024 - 15:41

Track Rating: Good 4, Weather: Overcast, Rail Position: +3m Entire

Section	Overall	1200m	1000m	800m	600m	400m	200m
Section Times	1:15.74 [1] (0:08.27)	1:07.47 [9] (0:11.35)	0:56.12 [8] (0:11.15)	0:44.97 [8] (0:11.65)	0:33.32 [8] (0:10.92)	0:22.40 [8] (0:10.81)	0:11.59 [1] (0:11.59)
Average Speed [km/h]	43.6	63.4	64.5	61.8	66.1	66.5	62.2
Top Speed [km/h]	60.1	66.2	66.6	63.1	68.4	68.4	65.0
Avg. Dist. to Rail [m]	4.0	0.5	0.4	0.6	3.3	6.1	5.9
Avg. Stride Freq. [Hz]	2.0	2.3	2.3	2.3	2.3	2.3	2.3
Avg. Stride Length [m]	5.7	7.6	7.6	7.4	7.9	7.9	7.7



Report Created: Tue 31 December 2024 15:58 GMT+10

[] Ranking at each section and finish

-:--- No data available at this section

NA No data available



Page 5/15



Horse/Jockey Name	Sundara
Final Rank	2
Fastest Section Time (Section)	0:08.34 (Overall)
Top Speed [km/h] (Section)	67.6 (600m)
Race State	Finished



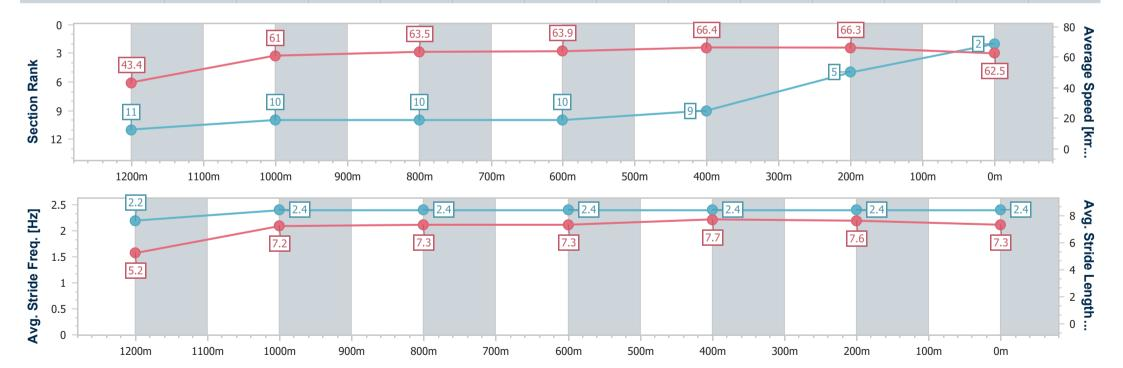
Race 6: Happy New Year From RJC BM60 Handicap - 1300m



31 December 2024 - 15:41

Track Rating: Good 4, Weather: Overcast, Rail Position: +3m Entire

Section	Overall	1200m	1000m	800m	600m	400m	200m
Section Times	1:15.88 [2] (0:08.34)	1:07.54 [11] (0:11.80)	0:55.74 [10] (0:11.26)	0:44.48 [10] (0:11.26)	0:33.22 [10] (0:10.86)	0:22.36 [9] (0:10.84)	0:11.52 [5] (0:11.52)
Average Speed [km/h]	43.4	61.0	63.5	63.9	66.4	66.3	62.5
Top Speed [km/h]	57.3	63.1	64.8	64.7	67.6	67.5	65.8
Avg. Dist. to Rail [m]	7.2	1.2	1.3	1.4	3.8	6.5	8.4
Avg. Stride Freq. [Hz]	2.2	2.4	2.4	2.4	2.4	2.4	2.4
Avg. Stride Length [m]	5.2	7.2	7.3	7.3	7.7	7.6	7.3



Report Created: Tue 31 December 2024 15:58 GMT+10

[] Ranking at each section and finish

-:--- No data available at this section

NA No data available



Page 6/15



Horse/Jockey Name	Jungle Beat	
Final Rank	3	
Fastest Section Time (Section)	0:07.44 (Overall)	
Top Speed [km/h] (Section)	65.4 (1200m)	
Race State	Finished	



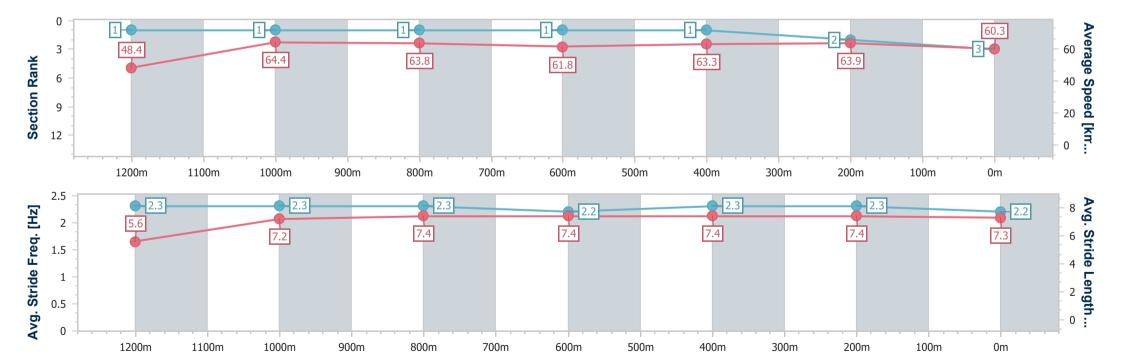
Race 6: Happy New Year From RJC BM60 Handicap - 1300m



31 December 2024 - 15:41

Track Rating: Good 4, Weather: Overcast, Rail Position: +3m Entire

Section	Overall	1200m	1000m	800m	600m	400m	200m
Section Times	1:16.09 [3] (0:07.44)	1:08.65 [1] (0:11.16)	0:57.49 [1] (0:11.22)	0:46.27 [1] (0:11.70)	0:34.57 [1] (0:11.37)	0:23.20 [1] (0:11.27)	0:11.93 [2] (0:11.93)
Average Speed [km/h]	48.4	64.4	63.8	61.8	63.3	63.9	60.3
Top Speed [km/h]	61.7	65.4	65.0	63.4	64.4	64.5	62.6
Avg. Dist. to Rail [m]	2.2	1.5	1.5	0.8	2.2	2.5	3.0
Avg. Stride Freq. [Hz]	2.3	2.3	2.3	2.2	2.3	2.3	2.2
Avg. Stride Length [m]	5.6	7.2	7.4	7.4	7.4	7.4	7.3



Report Created: Tue 31 December 2024 15:58 GMT+10

[] Ranking at each section and finish

-:--- No data available at this section

NA No data available



Page 7/15



Horse/Jockey Name	Money Man
Final Rank	4
Fastest Section Time (Section)	0:07.88 (Overall)
Top Speed [km/h] (Section)	66.8 (600m)
Race State	Finished



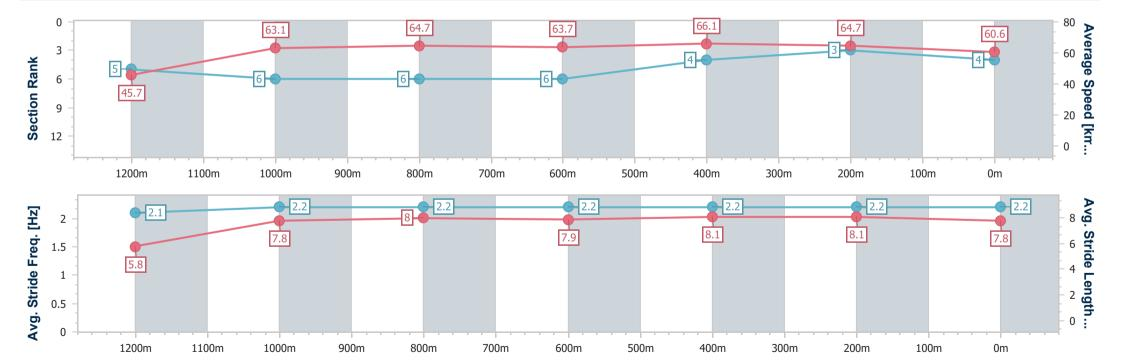
Race 6: Happy New Year From RJC BM60 Handicap - 1300m



31 December 2024 - 15:41

Track Rating: Good 4, Weather: Overcast, Rail Position: +3m Entire

Section	Overall	1200m	1000m	800m	600m	400m	200m
Section Times	1:16.11 [4] (0:07.88)	1:08.23 [5] (0:11.43)	0:56.80 [6] (0:11.20)	0:45.60 [6] (0:11.68)	0:33.92 [6] (0:10.93)	0:22.99 [4] (0:11.11)	0:11.88 [3] (0:11.88)
Average Speed [km/h]	45.7	63.1	64.7	63.7	66.1	64.7	60.6
Top Speed [km/h]	60.2	65.8	66.1	64.6	66.8	66.6	63.7
Avg. Dist. to Rail [m]	4.1	0.4	1.2	4.0	5.1	5.1	3.3
Avg. Stride Freq. [Hz]	2.1	2.2	2.2	2.2	2.2	2.2	2.2
Avg. Stride Length [m]	5.8	7.8	8.0	7.9	8.1	8.1	7.8



Report Created: Tue 31 December 2024 15:58 GMT+10

[] Ranking at each section and finish

-:--- No data available at this section

NA No data available



Page 8/15



Horse/Jockey Name	Deciduous
Final Rank	5
Fastest Section Time (Section)	0:07.89 (Overall)
Top Speed [km/h] (Section)	65.9 (400m)
Race State	Finished



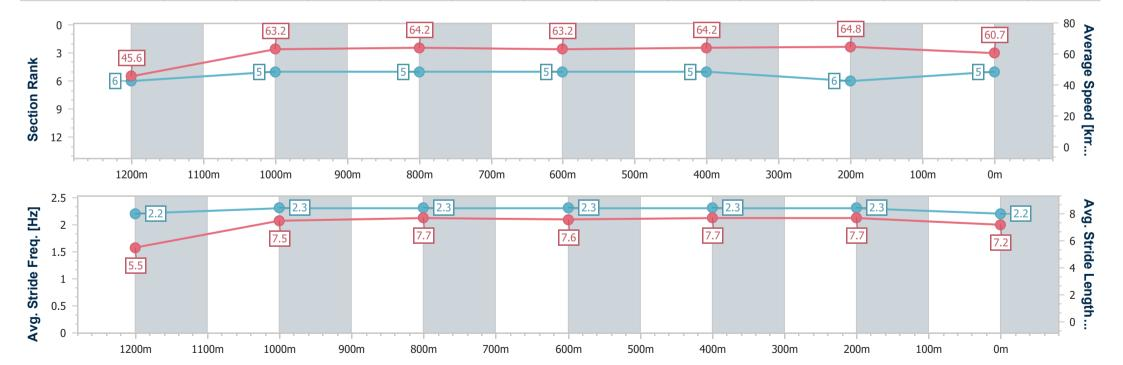
Race 6: Happy New Year From RJC BM60 Handicap - 1300m



31 December 2024 - 15:41

Track Rating: Good 4, Weather: Overcast, Rail Position: +3m Entire

Section	Overall	1200m	1000m	800m	600m	400m	200m		
Section Times	1:16.27 [5] (0:07.89)	1:08.38 [6] (0:11.39)	0:56.99 [5] (0:11.16)	0:45.83 [5] (0:11.63)	0:34.20 [5] (0:11.22)	0:22.98 [5] (0:11.08)	0:11.90 [6] (0:11.90)		
Average Speed [km/h]	45.6	63.2	64.2	63.2	64.2	64.8	60.7		
Top Speed [km/h]	60.8	65.3	65.3	63.9	65.2	65.9	64.8		
Avg. Dist. to Rail [m]	2.7	1.2	1.1	2.3	3.3	2.3	2.6		
Avg. Stride Freq. [Hz]	2.2	2.3	2.3	2.3	2.3	2.3	2.2		
Avg. Stride Length [m]	5.5	7.5	7.7	7.6	7.7	7.7	7.2		



Report Created: Tue 31 December 2024 15:58 GMT+10

[] Ranking at each section and finish

-:--- No data available at this section

NA No data available



Page 9/15



Horse/Jockey Name	Andiron	
Final Rank	6	
Fastest Section Time (Section)	0:08.12 (Overall)	
Top Speed [km/h] (Section)	66.6 (400m)	
Race State	Finished	



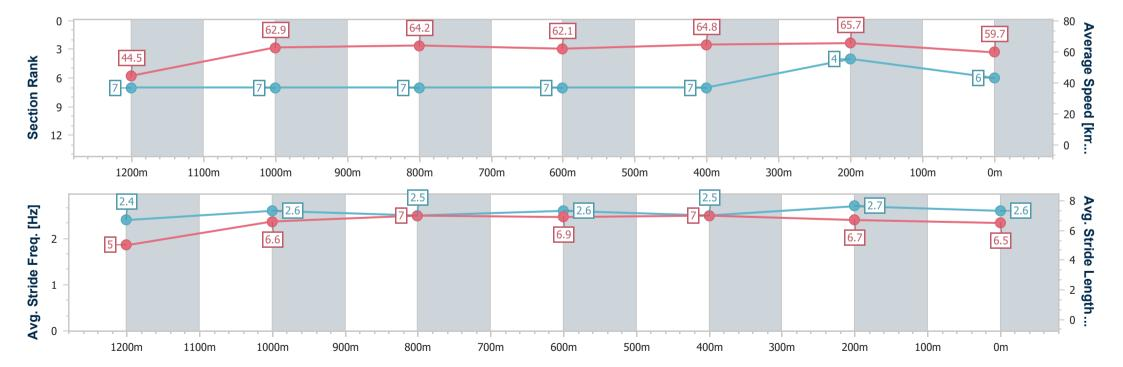
Race 6: Happy New Year From RJC BM60 Handicap - 1300m



31 December 2024 - 15:41

Track Rating: Good 4, Weather: Overcast, Rail Position: +3m Entire

Section	Overall	1200m	1000m	800m	600m	400m	200m
Section Times	1:16.34 [6] (0:08.12)	1:08.22 [7] (0:11.40)	0:56.82 [7] (0:11.08)	0:45.74 [7] (0:11.59)	0:34.15 [7] (0:11.12)	0:23.03 [7] (0:10.97)	0:12.06 [4] (0:12.06)
Average Speed [km/h]	44.5	62.9	64.2	62.1	64.8	65.7	59.7
Top Speed [km/h]	59.7	65.1	65.7	63.6	66.4	66.6	64.3
Avg. Dist. to Rail [m]	2.2	2.3	2.3	0.8	2.6	4.8	6.3
Avg. Stride Freq. [Hz]	2.4	2.6	2.5	2.6	2.5	2.7	2.6
Avg. Stride Length [m]	5.0	6.6	7.0	6.9	7.0	6.7	6.5



Report Created: Tue 31 December 2024 15:58 GMT+10

[] Ranking at each section and finish

-:--- No data available at this section

NA No data available



Page 10/15



Horse/Jockey Name	The Last Saga
Final Rank	7
Fastest Section Time (Section)	0:08.28 (Overall)
Top Speed [km/h] (Section)	67.5 (600m)
Race State	Finished



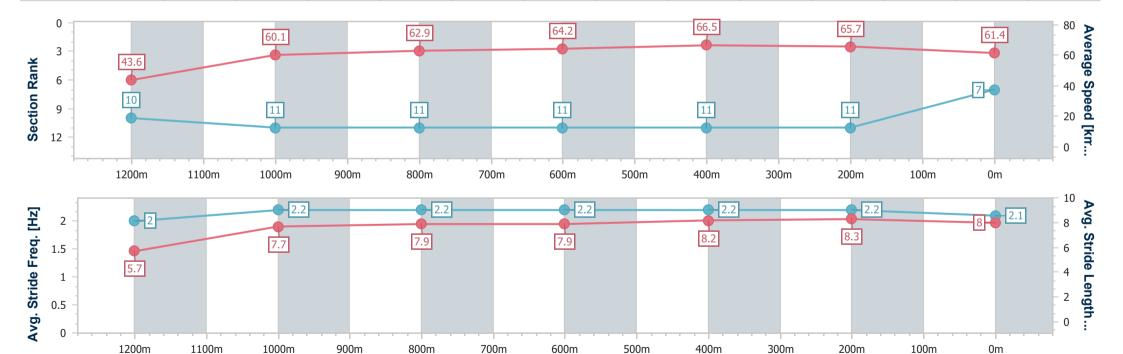
Race 6: Happy New Year From RJC BM60 Handicap - 1300m



31 December 2024 - 15:41

Track Rating: Good 4, Weather: Overcast, Rail Position: +3m Entire

Section	Overall	1200m	1000m	800m	600m	400m	200m
Section Times	1:16.56 [7] (0:08.28)	1:08.28 [10] (0:12.00)	0:56.28 [11] (0:11.41)	0:44.87 [11] (0:11.34)	0:33.53 [11] (0:10.84)	0:22.69 [11] (0:10.96)	0:11.73 [11] (0:11.73)
Average Speed [km/h]	43.6	60.1	62.9	64.2	66.5	65.7	61.4
Top Speed [km/h]	55.9	62.6	64.6	65.3	67.5	67.2	64.6
Avg. Dist. to Rail [m]	9.0	1.3	0.4	1.1	4.2	7.7	8.7
Avg. Stride Freq. [Hz]	2.0	2.2	2.2	2.2	2.2	2.2	2.1
Avg. Stride Length [m]	5.7	7.7	7.9	7.9	8.2	8.3	8.0



Report Created: Tue 31 December 2024 15:58 GMT+10

[] Ranking at each section and finish

-:--- No data available at this section

NA No data available



Page 11/15



Horse/Jockey Name	Our Heart Throb
Final Rank	8
Fastest Section Time (Section)	0:08.12 (Overall)
Top Speed [km/h] (Section)	66.6 (600m)
Race State	Finished

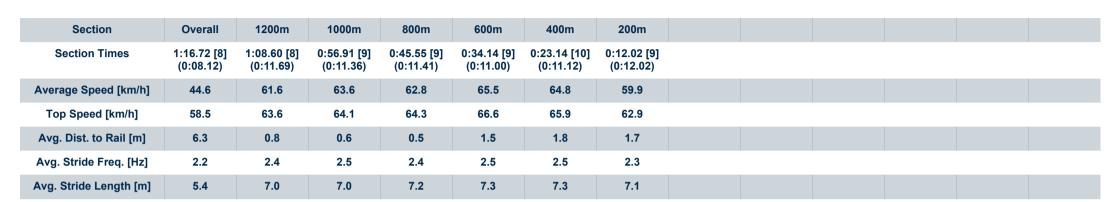


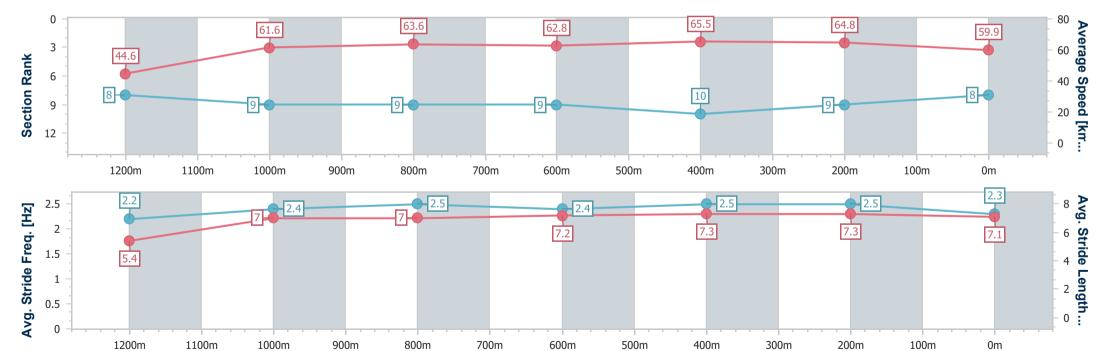
Race 6: Happy New Year From RJC BM60 Handicap - 1300m



31 December 2024 - 15:41

Track Rating: Good 4, Weather: Overcast, Rail Position: +3m Entire





Report Created: Tue 31 December 2024 15:58 GMT+10

[] Ranking at each section and finish

-:--- No data available at this section

NA No data available



Page 12/15



Horse/Jockey Name	Age Of Aquarius
Final Rank	9
Fastest Section Time (Section)	0:07.61 (Overall)
Гор Speed [km/h] (Section)	66.2 (1000m)
Race State	Finished



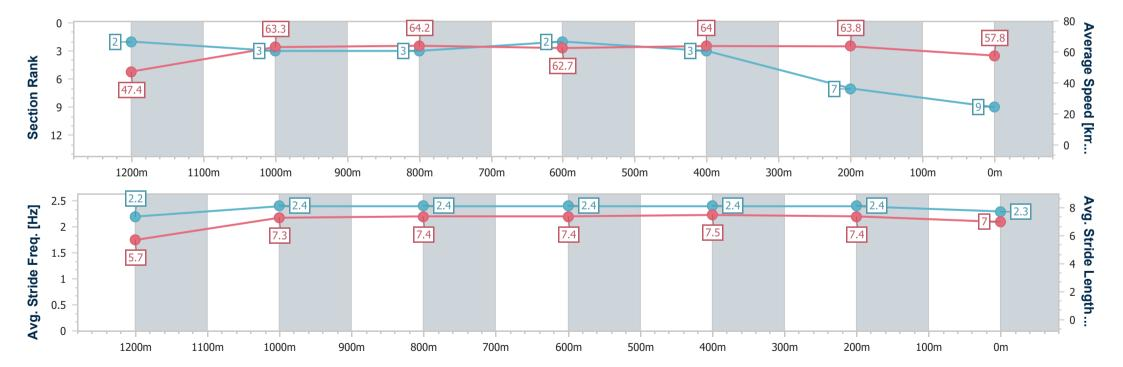
Race 6: Happy New Year From RJC BM60 Handicap - 1300m



31 December 2024 - 15:41

Track Rating: Good 4, Weather: Overcast, Rail Position: +3m Entire

Section	Overall	1200m	1000m	800m	600m	400m	200m
Section Times	1:16.85 [9] (0:07.61)	1:09.24 [2] (0:11.37)	0:57.87 [3] (0:11.26)	0:46.61 [3] (0:11.61)	0:35.00 [2] (0:11.27)	0:23.73 [3] (0:11.28)	0:12.45 [7] (0:12.45)
Average Speed [km/h]	47.4	63.3	64.2	62.7	64.0	63.8	57.8
Top Speed [km/h]	60.3	65.3	66.2	64.6	64.9	65.5	62.3
Avg. Dist. to Rail [m]	5.7	0.5	0.7	1.3	2.4	3.0	3.7
Avg. Stride Freq. [Hz]	2.2	2.4	2.4	2.4	2.4	2.4	2.3
Avg. Stride Length [m]	5.7	7.3	7.4	7.4	7.5	7.4	7.0



Report Created: Tue 31 December 2024 15:58 GMT+10

[] Ranking at each section and finish

-:--- No data available at this section

NA No data available



Page 13/15



Horse/Jockey Name	Lynric Lass
Final Rank	10
Fastest Section Time (Section)	0:07.68 (Overall)
Top Speed [km/h] (Section)	66.5 (600m)
Race State	Finished



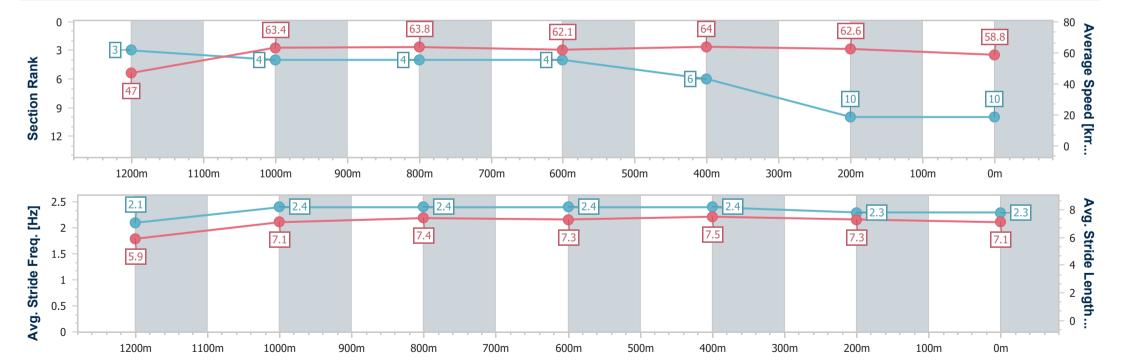
Race 6: Happy New Year From RJC BM60 Handicap - 1300m



31 December 2024 - 15:41

Track Rating: Good 4, Weather: Overcast, Rail Position: +3m Entire

Section	Overall	1200m	1000m	800m	600m	400m	200m
Section Times	1:17.06 [10] (0:07.68)	1:09.38 [3] (0:11.33)	0:58.05 [4] (0:11.29)	0:46.76 [4] (0:11.74)	0:35.02 [4] (0:11.27)	0:23.75 [6] (0:11.50)	0:12.25 [10] (0:12.25)
Average Speed [km/h]	47.0	63.4	63.8	62.1	64.0	62.6	58.8
Top Speed [km/h]	61.7	65.3	65.3	63.2	66.5	64.3	61.5
Avg. Dist. to Rail [m]	1.1	0.9	0.6	1.6	1.5	2.1	3.2
Avg. Stride Freq. [Hz]	2.1	2.4	2.4	2.4	2.4	2.3	2.3
Avg. Stride Length [m]	5.9	7.1	7.4	7.3	7.5	7.3	7.1



Report Created: Tue 31 December 2024 15:58 GMT+10

[] Ranking at each section and finish

-:--- No data available at this section

NA No data available



Page 14/15



Horse/Jockey Name	Lady Townson
Final Rank	11
Fastest Section Time (Section)	0:07.75 (Overall)
Top Speed [km/h] (Section)	67.5 (1200m)
Race State	Finished



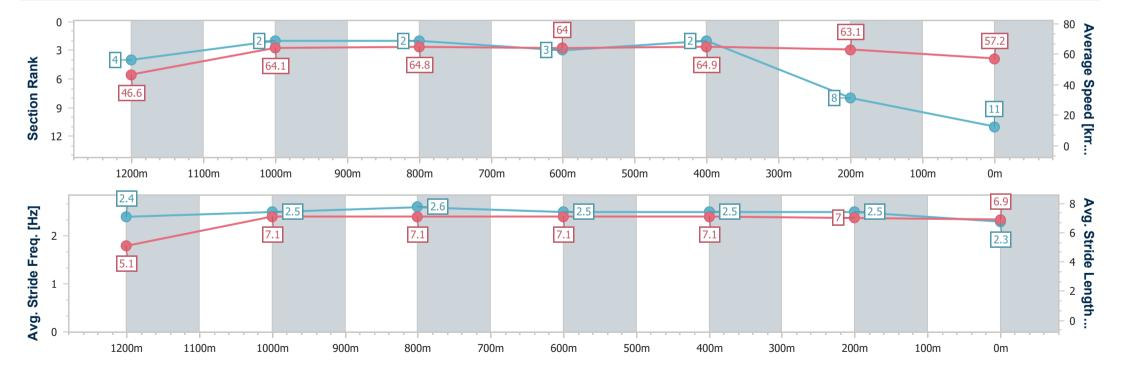
Race 6: Happy New Year From RJC BM60 Handicap - 1300m



31 December 2024 - 15:41

Track Rating: Good 4, Weather: Overcast, Rail Position: +3m Entire

Section	Overall	1200m	1000m	800m	600m	400m	200m
Section Times	1:17.08 [11] (0:07.75)	1:09.33 [4] (0:11.23)	0:58.10 [2] (0:11.22)	0:46.88 [2] (0:11.77)	0:35.11 [3] (0:11.12)	0:23.99 [2] (0:11.42)	0:12.57 [8] (0:12.57)
Average Speed [km/h]	46.6	64.1	64.8	64.0	64.9	63.1	57.2
Top Speed [km/h]	59.2	67.5	67.5	64.9	66.3	65.7	61.2
Avg. Dist. to Rail [m]	6.0	0.8	1.7	5.4	5.4	6.8	7.9
Avg. Stride Freq. [Hz]	2.4	2.5	2.6	2.5	2.5	2.5	2.3
Avg. Stride Length [m]	5.1	7.1	7.1	7.1	7.1	7.0	6.9



Report Created: Tue 31 December 2024 15:58 GMT+10

[] Ranking at each section and finish

-:--- No data available at this section

NA No data available



Page 15/15