

Sunshine Coast QLD Professional Race 2: PROMO GEAR QTIS Three-Year-Old Colts and Geldings Maiden Plate - 1200m 29 December 2024 - 13:05



Track Rating: Good 4, Weather: Overcast, Rail Position: +2m Entire

| Section Field | | s | | | | Overall 1:11.86 (0:13.30) | 1000m 0:58.56 (0:11.00) | 800m 0:47.56 (0:11.75) | 600m 0:35.81 (0:11.79) | 400m 0:24.02 (0:11.93) | 200m 0:12.09 (0:12.09) | | Last 600m 0:35.81 | |
|------------------|----|--------------------|---------|---------------------|--------------------|---------------------------------|-------------------------------|------------------------------|------------------------------|------------------------------|------------------------------|---------|----------------------|---------------------------|
| Rank | TA | B Horse/Jockey | Barrier | Top Speed [km/h] | Fastest Section | | | | | | | Margin | | Distance Travelled [m] |
| 1 | 3 | DRANITZELLE | 9 | 67.1 | 0:11.15 | 1:11.86 [1] | 0:57.82 [7] | 0:46.60 [7] | 0:34.93 [7] | 0:23.24 [7] | 0:12.09 [1] | 1:11.86 | 0:34.93 | |
| | | Angela Jones | | 1000m | 400m | (0:14.04) | (0:11.22) | (0:11.67) | (0:11.69) | (0:11.15) | (0:12.09) | | | |
| 2 | 8 | ROCKY REWARD | 6 | 67.8 | 0:11.23 | 1:12.21 [2] | 0:58.01 [9] | 0:46.78 [8] | 0:35.20 [8] | 0:23.48 [8] | 0:12.25 [4] | 2L | 0:35.20 | -2 |
| | | Justin Stanley | | Overall | 1000m | (0:14.20) | (0:11.23) | (0:11.58) | (0:11.72) | (0:11.23) | (0:12.25) | | | |
| 3 | 7 | PUFF 'N' HARRY | 3 | 67.6 | 0:11.12 | 1:12.43 [3] | 0:58.92 [3] | 0:47.80 [4] | 0:36.03 [4] | 0:24.32 [3] | 0:12.65 [2] | 3.3L | 0:36.03 | -2 |
| | | Martin Harley | | Overall | 1000m | (0:13.51) | (0:11.12) | (0:11.77) | (0:11.71) | (0:11.67) | (0:12.65) | | | |
| 4 | 1 | AVERRED | 2 | 66.6 | 0:11.33 | 1:12.92 [4] | 0:58.75 [8] | 0:47.42 [9] | 0:35.52 [10] | 0:23.78 [10] | 0:12.07 [10] | 6.1L | 0:35.52 | -2 |
| | | Adam Sewell | | Overall | 1000m | (0:14.17) | (0:11.33) | (0:11.90) | (0:11.74) | (0:11.71) | (0:12.07) | | | |
| 5 | 6 | JED EYE NIGHT | 10 | 66.9 | 0:11.37 | 1:12.93 [5] | 0:58.55 [10] | 0:47.18 [10] | 0:35.70 [9] | 0:24.19 [9] | 0:12.67 [7] | 6.2L | 0:35.70 | -2 |
| | | Adin Thompson | | 1000m | 1000m | (0:14.38) | (0:11.37) | (0:11.48) | (0:11.51) | (0:11.52) | (0:12.67) | | | |
| 6 | 2 | BEE TWO | 7 | 68.3 | 0:10.99 | 1:13.04 [6] | 0:59.73 [2] | 0:48.74 [1] | 0:36.99 [1] | 0:25.20 [1] | 0:13.16 [3] | 6.7L | 0:36.99 | -3 |
| | | Ron Stewart | | Overall | 1000m | (0:13.31) | (0:10.99) | (0:11.75) | (0:11.79) | (0:12.04) | (0:13.16) | | | |
| 7 | 5 | FULL STRENGTH | 1 | 69.8 | 0:11.05 | 1:13.08 [7] | 0:59.55 [4] | 0:48.50 [3] | 0:36.74 [3] | 0:24.93 [4] | 0:12.95 [5] | 6.9L | 0:36.74 | -5 |
| | | Dale Smith | | Overall | 1000m | (0:13.53) | (0:11.05) | (0:11.76) | (0:11.81) | (0:11.98) | (0:12.95) | | | |
| 8 | 4 | DUKEDOM | 5 | 67.7 | 0:11.34 | 1:13.19 [8] | 0:59.57 [5] | 0:48.23 [6] | 0:36.62 [5] | 0:24.69 [6] | 0:12.85 [9] | 7.4L | 0:36.62 | -1 |
| | | Kyle Wilson-Taylor | | 1000m | 1000m | (0:13.62) | (0:11.34) | (0:11.61) | (0:11.93) | (0:11.84) | (0:12.85) | | | |
| 9 | 10 | THE ADJUSTA | 4 | 66.9 | 0:11.10 | 1:13.47 [9] | 0:59.66 [6] | 0:48.56 [5] | 0:36.88 [6] | 0:25.09 [5] | 0:13.16 [8] | 8.9L | 0:36.88 | -2 |
| | | Michael Murphy | | 1000m | 1000m | (0:13.81) | (0:11.10) | (0:11.68) | (0:11.79) | (0:11.93) | (0:13.16) | | | |
| 10 | 11 | ZOUCHASE | 8 | 67.7 | 0:11.07 | 1:13.66 [10] | 1:00.36 [1] | 0:49.29 [2] | 0:37.57 [2] | 0:25.57 [2] | 0:13.44 [6] | 9.9L | 0:37.57 | -1 |
| | | Nikita Beriman | | Overall | 1000m | (0:13.30) | (0:11.07) | (0:11.72) | (0:12.00) | (0:12.13) | (0:13.44) | | | |

Scratched: Zoular (#12), Sugar Island (#9)

Report Created: Sun 29 December 2024 13:29 GM (Note: Timing is based on position data)

- [] Ranking at each section and finish
- -:--- No data available at this section

NA No data available

SCN Saddle cloth number

DNF Did not finish

DNT Did not track



Page 1/11

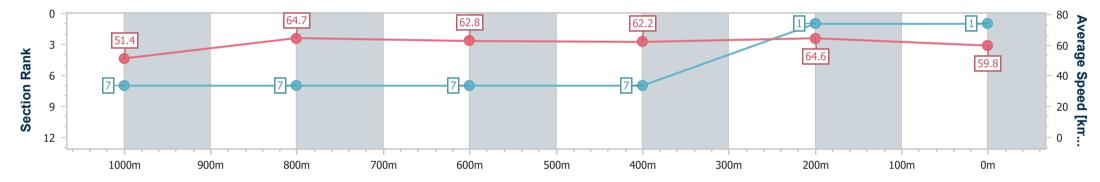
| Horse/Jockey Name | Dranitzelle |
|--------------------------------|----------------|
| Final Rank | 1 |
| Fastest Section Time (Section) | 0:11.15 (400m) |
| Top Speed [km/h] (Section) | 67.1 (1000m) |
| Race State | Finished |

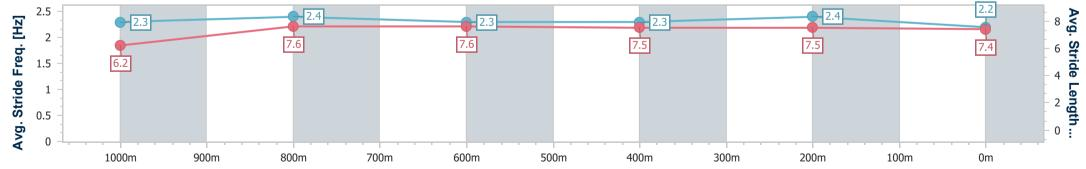




Track Rating: Good 4, Weather: Overcast, Rail Position: +2m Entire

| Section | Overall | 1000m | 800m | 600m | 400m | 200m |
|------------------------|--------------------------|--------------------------|--------------------------|--------------------------|--------------------------|--------------------------|
| Section Times | 1:11.86 [1] (0:14.04) | 0:57.82 [7] (0:11.22) | 0:46.60 [7] (0:11.67) | 0:34.93 [7] (0:11.69) | 0:23.24 [7] (0:11.15) | 0:12.09 [1] (0:12.09) |
| Average Speed [km/h] | 51.4 | 64.7 | 62.8 | 62.2 | 64.6 | 59.8 |
| Top Speed [km/h] | 64.6 | 67.1 | 63.6 | 64.3 | 65.5 | 63.0 |
| Avg. Dist. to Rail [m] | 8.7 | 3.9 | 2.4 | 2.4 | 5.9 | 6.8 |
| Avg. Stride Freq. [Hz] | 2.3 | 2.4 | 2.3 | 2.3 | 2.4 | 2.2 |
| Avg. Stride Length [m] | 6.2 | 7.6 | 7.6 | 7.5 | 7.5 | 7.4 |





Report Created: Sun 29 December 2024 13:29 GMT+10

[] Ranking at each section and finish

-:--- No data available at this section

NA No data available



Page 2/11

| Rocky Reward |
|-----------------|
| 2 |
| 0:11.23 (1000m) |
| 67.8 (Overall) |
| Finished |
| |

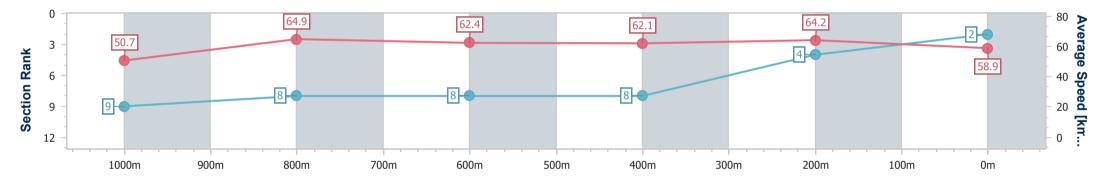
Sunshine Coast QLD Professional

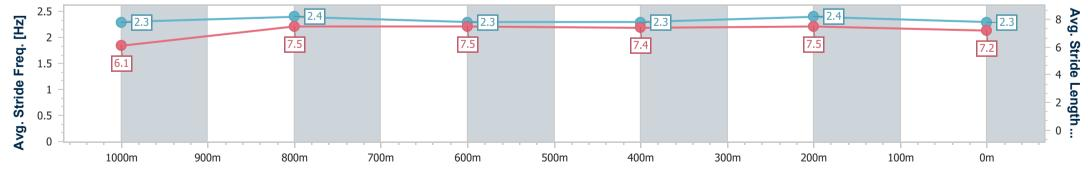
Race 2: PROMO GEAR QTIS Three-Year-Old Colts and Geldings Maiden Plate - 1200m 29 December 2024 - 13:05



Track Rating: Good 4, Weather: Overcast, Rail Position: +2m Entire

| Section | Overall | 1000m | 800m | 600m | 400m | 200m | | | | |
|------------------------|--------------------------|--------------------------|--------------------------|--------------------------|--------------------------|--------------------------|--|--|--|--|
| Section Times | 1:12.21 [2] (0:14.20) | 0:58.01 [9] (0:11.23) | 0:46.78 [8] (0:11.58) | 0:35.20 [8] (0:11.72) | 0:23.48 [8] (0:11.23) | 0:12.25 [4] (0:12.25) | | | | |
| Average Speed [km/h] | 50.7 | 64.9 | 62.4 | 62.1 | 64.2 | 58.9 | | | | |
| Top Speed [km/h] | 67.8 | 66.3 | 63.4 | 63.1 | 65.7 | 62.3 | | | | |
| Avg. Dist. to Rail [m] | 5.8 | 3.4 | 1.0 | 2.4 | 5.5 | 6.8 | | | | |
| Avg. Stride Freq. [Hz] | 2.3 | 2.4 | 2.3 | 2.3 | 2.4 | 2.3 | | | | |
| Avg. Stride Length [m] | 6.1 | 7.5 | 7.5 | 7.4 | 7.5 | 7.2 | | | | |





Report Created: Sun 29 December 2024 13:29 GMT+10

[] Ranking at each section and finish

-:--- No data available at this section

NA No data available



Page 3/11

| Horse/Jockey Name | Puff 'N' Harry |
|--------------------------------|-----------------|
| Final Rank | 3 |
| Fastest Section Time (Section) | 0:11.12 (1000m) |
| Top Speed [km/h] (Section) | 67.6 (Overall) |
| Race State | Finished |

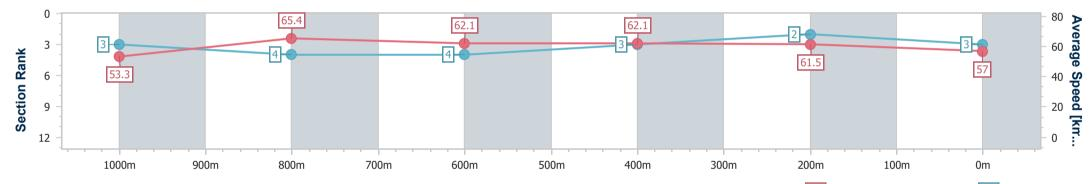
Sunshine Coast QLD Professional

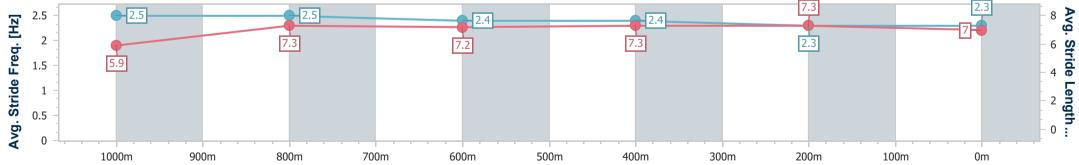
Race 2: PROMO GEAR QTIS Three-Year-Old Colts and Geldings Maiden Plate - 1200m 29 December 2024 - 13:05



Track Rating: Good 4, Weather: Overcast, Rail Position: +2m Entire

| Section | Overall | 1000m | 800m | 600m | 400m | 200m | | | |
|------------------------|--------------------------|--------------------------|--------------------------|--------------------------|--------------------------|--------------------------|--|--|--|
| Section Times | 1:12.43 [3] (0:13.51) | 0:58.92 [3] (0:11.12) | 0:47.80 [4] (0:11.77) | 0:36.03 [4] (0:11.71) | 0:24.32 [3] (0:11.67) | 0:12.65 [2] (0:12.65) | | | |
| Average Speed [km/h] | 53.3 | 65.4 | 62.1 | 62.1 | 61.5 | 57.0 | | | |
| Top Speed [km/h] | 67.6 | 67.1 | 63.9 | 63.2 | 64.3 | 59.7 | | | |
| Avg. Dist. to Rail [m] | 4.7 | 3.5 | 2.9 | 1.3 | 3.3 | 4.8 | | | |
| Avg. Stride Freq. [Hz] | 2.5 | 2.5 | 2.4 | 2.4 | 2.3 | 2.3 | | | |
| Avg. Stride Length [m] | 5.9 | 7.3 | 7.2 | 7.3 | 7.3 | 7.0 | | | |





Report Created: Sun 29 December 2024 13:29 GMT+10

[] Ranking at each section and finish

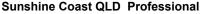
No data available at this section -0----

No data available NA



Page 4/11

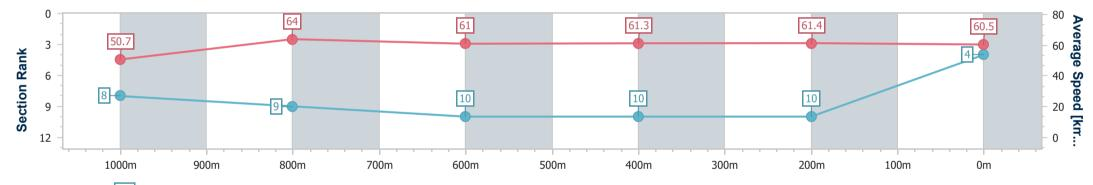
| Horse/Jockey Name | Averred |
|--------------------------------|-----------------|
| Final Rank | 4 |
| Fastest Section Time (Section) | 0:11.33 (1000m) |
| Top Speed [km/h] (Section) | 66.6 (Overall) |
| Race State | Finished |

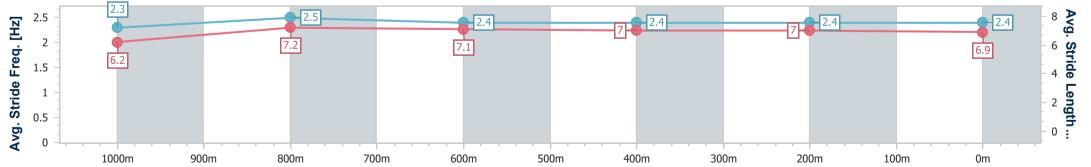




Track Rating: Good 4, Weather: Overcast, Rail Position: +2m Entire

| Section | Overall | 1000m | 800m | 600m | 400m | 200m | | | | |
|------------------------|--------------------------|--------------------------|--------------------------|---------------------------|---------------------------|---------------------------|--|--|--|--|
| Section Times | 1:12.92 [4] (0:14.17) | 0:58.75 [8] (0:11.33) | 0:47.42 [9] (0:11.90) | 0:35.52 [10] (0:11.74) | 0:23.78 [10] (0:11.71) | 0:12.07 [10] (0:12.07) | | | | |
| Average Speed [km/h] | 50.7 | 64.0 | 61.0 | 61.3 | 61.4 | 60.5 | | | | |
| Top Speed [km/h] | 66.6 | 65.9 | 62.9 | 64.0 | 63.5 | 64.8 | | | | |
| Avg. Dist. to Rail [m] | 3.4 | 2.2 | 1.5 | 0.5 | 0.2 | 2.7 | | | | |
| Avg. Stride Freq. [Hz] | 2.3 | 2.5 | 2.4 | 2.4 | 2.4 | 2.4 | | | | |
| Avg. Stride Length [m] | 6.2 | 7.2 | 7.1 | 7.0 | 7.0 | 6.9 | | | | |





Report Created: Sun 29 December 2024 13:29 GMT+10

[] Ranking at each section and finish

-:--- No data available at this section

NA No data available



Page 5/11

| 1 | |
|---|--|
| | |

| Horse/Jockey Name | Jed Eye Night |
|--------------------------------|-----------------|
| Final Rank | 5 |
| Fastest Section Time (Section) | 0:11.37 (1000m) |
| Top Speed [km/h] (Section) | 66.9 (1000m) |
| Race State | Finished |

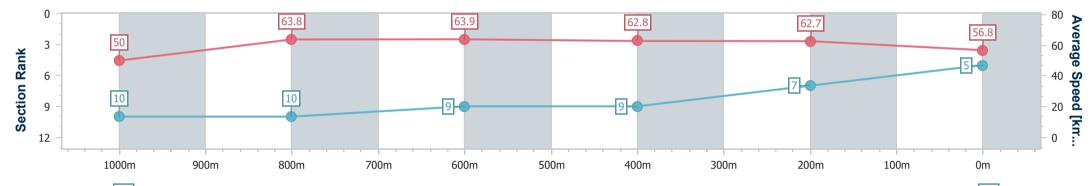


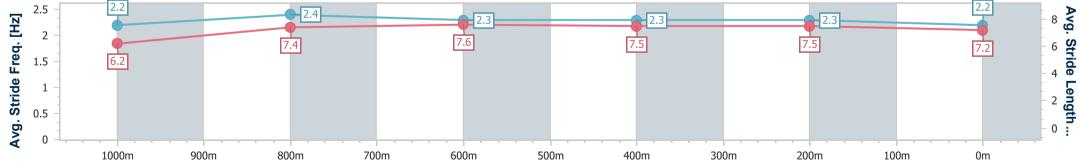
Race 2: PROMO GEAR QTIS Three-Year-Old Colts and Geldings Maiden Plate - 1200m 29 December 2024 - 13:05



Track Rating: Good 4, Weather: Overcast, Rail Position: +2m Entire

| Section | Overall | 1000m | 800m | 600m | 400m | 200m | | | | |
|------------------------|--------------------------|---------------------------|---------------------------|--------------------------|--------------------------|--------------------------|--|--|--|--|
| Section Times | 1:12.93 [5] (0:14.38) | 0:58.55 [10] (0:11.37) | 0:47.18 [10] (0:11.48) | 0:35.70 [9] (0:11.51) | 0:24.19 [9] (0:11.52) | 0:12.67 [7] (0:12.67) | | | | |
| Average Speed [km/h] | 50.0 | 63.8 | 63.9 | 62.8 | 62.7 | 56.8 | | | | |
| Top Speed [km/h] | 62.0 | 66.9 | 64.9 | 63.8 | 64.4 | 59.8 | | | | |
| Avg. Dist. to Rail [m] | 8.8 | 2.9 | 2.5 | 1.3 | 3.0 | 5.4 | | | | |
| Avg. Stride Freq. [Hz] | 2.2 | 2.4 | 2.3 | 2.3 | 2.3 | 2.2 | | | | |
| Avg. Stride Length [m] | 6.2 | 7.4 | 7.6 | 7.5 | 7.5 | 7.2 | | | | |





Report Created: Sun 29 December 2024 13:29 GMT+10

[] Ranking at each section and finish

No data available at this section -0----

No data available NA



Page 6/11

E

Т

| Horse/Jockey Name | Bee Two |
|--------------------------------|-----------------|
| Final Rank | 6 |
| Fastest Section Time (Section) | 0:10.99 (1000m) |
| Гор Speed [km/h] (Section) | 68.3 (Overall) |
| Race State | Finished |

Sunshine Coast QLD Professional

Race 2: PROMO GEAR QTIS Three-Year-Old Colts and Geldings Maiden Plate - 1200m 29 December 2024 - 13:05



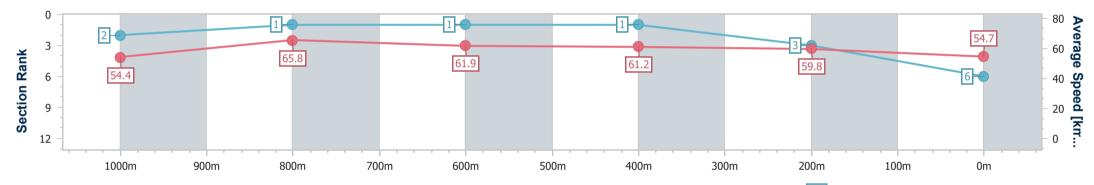
Page 7/11

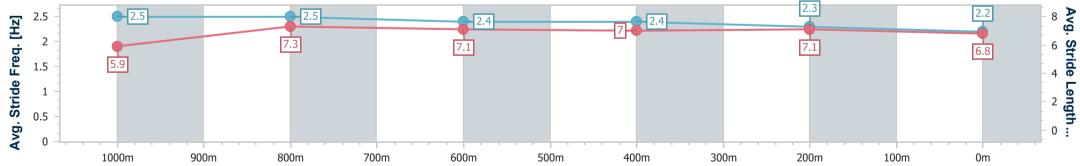
TRIPLESDATA

Track Rating: Good 4, Weather: Overcast, Rail Position: +2m Entire

data processed by

| Section | Overall | 1000m | 800m | 600m | 400m | 200m | | | | |
|------------------------|--------------------------|--------------------------|--------------------------|--------------------------|--------------------------|--------------------------|--|--|--|--|
| Section Times | 1:13.04 [6] (0:13.31) | 0:59.73 [2] (0:10.99) | 0:48.74 [1] (0:11.75) | 0:36.99 [1] (0:11.79) | 0:25.20 [1] (0:12.04) | 0:13.16 [3] (0:13.16) | | | | |
| Average Speed [km/h] | 54.4 | 65.8 | 61.9 | 61.2 | 59.8 | 54.7 | | | | |
| Top Speed [km/h] | 68.3 | 67.3 | 63.2 | 62.0 | 61.3 | 57.4 | | | | |
| Avg. Dist. to Rail [m] | 7.4 | 2.2 | 1.9 | 0.7 | 1.1 | 3.2 | | | | |
| Avg. Stride Freq. [Hz] | 2.5 | 2.5 | 2.4 | 2.4 | 2.3 | 2.2 | | | | |
| Avg. Stride Length [m] | 5.9 | 7.3 | 7.1 | 7.0 | 7.1 | 6.8 | | | | |





Report Created: Sun 29 December 2024 13:29 GMT+10

[] Ranking at each section and finish

-:--- No data available at this section

NA No data available

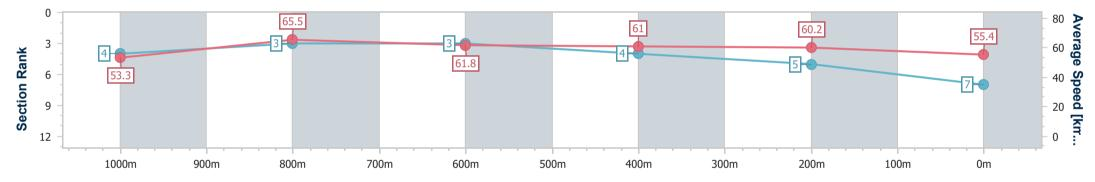
| Full Strength |
|-----------------|
| 7 |
| 0:11.05 (1000m) |
| 69.8 (Overall) |
| Finished |
| |

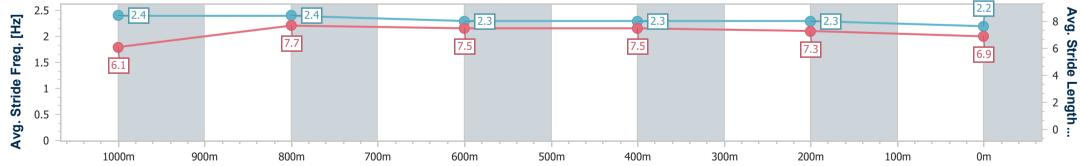




Track Rating: Good 4, Weather: Overcast, Rail Position: +2m Entire

| Section | Overall | 1000m | 800m | 600m | 400m | 200m | | | | |
|------------------------|--------------------------|--------------------------|--------------------------|--------------------------|--------------------------|--------------------------|--|--|--|--|
| Section Times | 1:13.08 [7] (0:13.53) | 0:59.55 [4] (0:11.05) | 0:48.50 [3] (0:11.76) | 0:36.74 [3] (0:11.81) | 0:24.93 [4] (0:11.98) | 0:12.95 [5] (0:12.95) | | | | |
| Average Speed [km/h] | 53.3 | 65.5 | 61.8 | 61.0 | 60.2 | 55.4 | | | | |
| Top Speed [km/h] | 69.8 | 67.5 | 63.0 | 61.4 | 61.0 | 58.4 | | | | |
| Avg. Dist. to Rail [m] | 3.4 | 2.4 | 1.6 | 0.6 | 1.3 | 2.5 | | | | |
| Avg. Stride Freq. [Hz] | 2.4 | 2.4 | 2.3 | 2.3 | 2.3 | 2.2 | | | | |
| Avg. Stride Length [m] | 6.1 | 7.7 | 7.5 | 7.5 | 7.3 | 6.9 | | | | |





Report Created: Sun 29 December 2024 13:29 GMT+10

[] Ranking at each section and finish

-:--- No data available at this section

NA No data available



Page 8/11

|--|

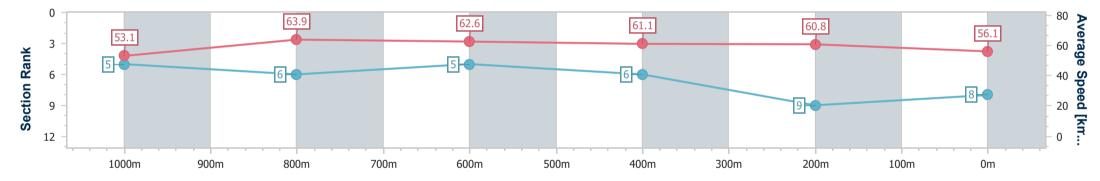
| Horse/Jockey Name | Dukedom |
|--------------------------------|-----------------|
| Final Rank | 8 |
| Fastest Section Time (Section) | 0:11.34 (1000m) |
| Top Speed [km/h] (Section) | 67.7 (1000m) |
| Race State | Finished |

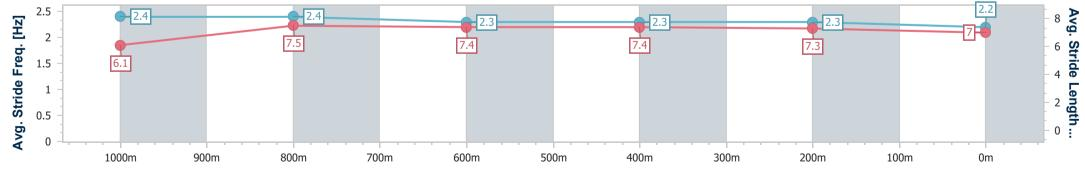




Track Rating: Good 4, Weather: Overcast, Rail Position: +2m Entire

| Section | Overall | 1000m | 800m | 600m | 400m | 200m | | | | |
|------------------------|--------------------------|--------------------------|--------------------------|--------------------------|--------------------------|--------------------------|--|--|--|--|
| Section Times | 1:13.19 [8] (0:13.62) | 0:59.57 [5] (0:11.34) | 0:48.23 [6] (0:11.61) | 0:36.62 [5] (0:11.93) | 0:24.69 [6] (0:11.84) | 0:12.85 [9] (0:12.85) | | | | |
| Average Speed [km/h] | 53.1 | 63.9 | 62.6 | 61.1 | 60.8 | 56.1 | | | | |
| Top Speed [km/h] | 67.3 | 67.7 | 64.0 | 62.5 | 62.6 | 59.3 | | | | |
| Avg. Dist. to Rail [m] | 6.0 | 2.9 | 2.0 | 2.1 | 4.1 | 6.4 | | | | |
| Avg. Stride Freq. [Hz] | 2.4 | 2.4 | 2.3 | 2.3 | 2.3 | 2.2 | | | | |
| Avg. Stride Length [m] | 6.1 | 7.5 | 7.4 | 7.4 | 7.3 | 7.0 | | | | |





Report Created: Sun 29 December 2024 13:29 GMT+10

[] Ranking at each section and finish

-:--- No data available at this section

NA No data available



Page 9/11

| Horse/Jockey Name | The Adjusta |
|--------------------------------|-----------------|
| Final Rank | 9 |
| Fastest Section Time (Section) | 0:11.10 (1000m) |
| Top Speed [km/h] (Section) | 66.9 (1000m) |
| Race State | Finished |

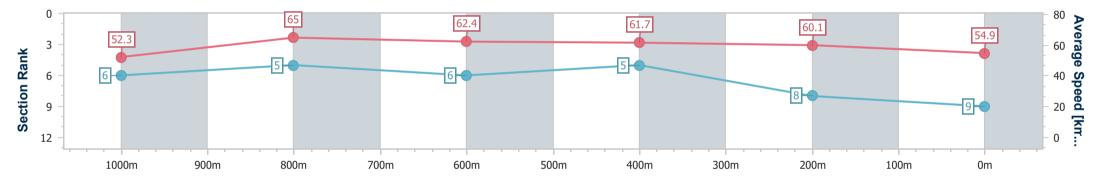


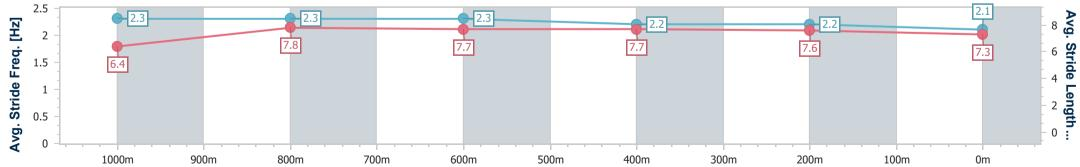
Race 2: PROMO GEAR QTIS Three-Year-Old Colts and Geldings Maiden Plate - 1200m 29 December 2024 - 13:05



Track Rating: Good 4, Weather: Overcast, Rail Position: +2m Entire

| Section | Overall | 1000m | 800m | 600m | 400m | 200m | | | | |
|------------------------|--------------------------|--------------------------|--------------------------|--------------------------|--------------------------|--------------------------|--|--|--|--|
| Section Times | 1:13.47 [9] (0:13.81) | 0:59.66 [6] (0:11.10) | 0:48.56 [5] (0:11.68) | 0:36.88 [6] (0:11.79) | 0:25.09 [5] (0:11.93) | 0:13.16 [8] (0:13.16) | | | | |
| Average Speed [km/h] | 52.3 | 65.0 | 62.4 | 61.7 | 60.1 | 54.9 | | | | |
| Top Speed [km/h] | 64.6 | 66.9 | 63.7 | 62.4 | 61.5 | 57.9 | | | | |
| Avg. Dist. to Rail [m] | 4.8 | 2.2 | 2.1 | 1.3 | 3.8 | 6.0 | | | | |
| Avg. Stride Freq. [Hz] | 2.3 | 2.3 | 2.3 | 2.2 | 2.2 | 2.1 | | | | |
| Avg. Stride Length [m] | 6.4 | 7.8 | 7.7 | 7.7 | 7.6 | 7.3 | | | | |





Report Created: Sun 29 December 2024 13:29 GMT+10

[] Ranking at each section and finish

No data available at this section -0----

No data available NA



Page 10/11

| Horse/Jockey Name | Zouchase |
|--------------------------------|-----------------|
| Final Rank | 10 |
| Fastest Section Time (Section) | 0:11.07 (1000m) |
| Top Speed [km/h] (Section) | 67.7 (Overall) |
| Race State | Finished |

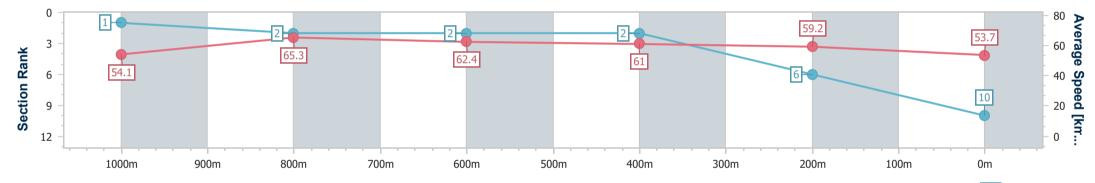


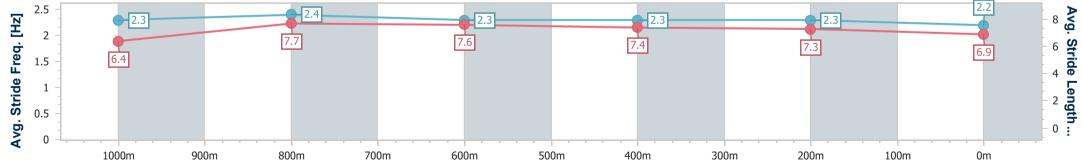
Race 2: PROMO GEAR QTIS Three-Year-Old Colts and Geldings Maiden Plate - 1200m 29 December 2024 - 13:05



Track Rating: Good 4, Weather: Overcast, Rail Position: +2m Entire

| Section | Overall | 1000m | 800m | 600m | 400m | 200m | | | | |
|------------------------|---------------------------|--------------------------|--------------------------|--------------------------|--------------------------|--------------------------|--|--|--|--|
| Section Times | 1:13.66 [10] (0:13.30) | 1:00.36 [1] (0:11.07) | 0:49.29 [2] (0:11.72) | 0:37.57 [2] (0:12.00) | 0:25.57 [2] (0:12.13) | 0:13.44 [6] (0:13.44) | | | | |
| Average Speed [km/h] | 54.1 | 65.3 | 62.4 | 61.0 | 59.2 | 53.7 | | | | |
| Top Speed [km/h] | 67.7 | 67.3 | 63.6 | 62.3 | 60.6 | 56.9 | | | | |
| Avg. Dist. to Rail [m] | 7.6 | 2.3 | 2.7 | 2.6 | 2.1 | 3.4 | | | | |
| Avg. Stride Freq. [Hz] | 2.3 | 2.4 | 2.3 | 2.3 | 2.3 | 2.2 | | | | |
| Avg. Stride Length [m] | 6.4 | 7.7 | 7.6 | 7.4 | 7.3 | 6.9 | | | | |





Report Created: Sun 29 December 2024 13:29 GMT+10

[] Ranking at each section and finish

No data available at this section -0----

No data available NA



Page 11/11