

Ladbrokes Cannon Park QLD Professional

Race 5: Lindon Reed Mortgage Choice Cairns Class 3 Plate - 1400m

28 December 2024 - 13:32



Track Rating: Good 4, Weather: Fine, Rail Position: +0m Entire

| Section Field | | 5 | | | | Overall 1:23.10 (0:14.68) | 1200m 1:08.42 (0:11.09) | 1000m 0:57.33 (0:11.48) | 800m 0:45.85 (0:11.14) | 600m 0:34.71 (0:11.28) | 400m 0:23.43 (0:11.22) | Last 600m 0:34.71 | |
|------------------|-----|-----------------|---------|---------------------|--------------------|---------------------------------|-------------------------------|-------------------------------|------------------------------|------------------------------|------------------------------|----------------------|---------------------------|
| Rank | TAE | 3 Horse/Jockey | Barrier | Top Speed [km/h] | Fastest Section | | | | | | | | Distance Travelled [m] |
| 1 | 4 | KING'S HALO | 8 | 67.4 | 0:11.09 | 1:23.10 [1] | 1:08.42 [1] | 0:57.33 [1] | 0:45.77 [2] | 0:34.66 [2] | 0:23.40 [2] | 0:34.66 | |
| | | Ryan Wiggins | | Overall | 1200m | (0:14.68) | (0:11.09) | (0:11.56) | (0:11.11) | (0:11.26) | (0:11.19) | | |
| 2 | 1 | CANDLELIT | 4 | 69.4 | 0:11.06 | 1:23.64 [2] | 1:08.57 [4] | 0:57.18 [6] | 0:45.79 [5] | 0:34.47 [6] | 0:23.06 [6] | 0:34.47 | +6 |
| | | Jackson Murphy | | 600m | 400m | (0:15.07) | (0:11.39) | (0:11.39) | (0:11.32) | (0:11.41) | (0:11.06) | | |
| 3 | 3 | TALONS | 3 | 66.0 | 0:11.17 | 1:23.85 [3] | 1:08.87 [3] | 0:57.70 [3] | 0:46.37 [3] | 0:35.18 [3] | 0:23.89 [3] | 0:35.18 | -1 |
| | | Aidan Holt | | 1200m | 1200m | (0:14.98) | (0:11.17) | (0:11.33) | (0:11.19) | (0:11.29) | (0:11.57) | | |
| 4 | 2 | OVER THE FALLS | 1 | 66.2 | 0:11.00 | 1:23.95 [4] | 1:09.14 [2] | 0:58.14 [2] | 0:46.70 [1] | 0:35.56 [1] | 0:24.28 [1] | 0:35.56 | +3 |
| | | Adam Sewell | | 1200m | 1200m | (0:14.81) | (0:11.00) | (0:11.44) | (0:11.14) | (0:11.28) | (0:11.80) | | |
| 5 | 8 | FIND MY CALM | 2 | 66.2 | 0:11.12 | 1:24.31 [5] | 1:09.09 [6] | 0:57.97 [4] | 0:46.41 [6] | 0:35.27 [4] | 0:23.78 [5] | 0:35.27 | +3 |
| | | Pietro Romeo | | 800m | 1200m | (0:15.22) | (0:11.12) | (0:11.56) | (0:11.14) | (0:11.49) | (0:11.61) | | |
| 6 | 7 | SWAHILI MAI | 5 | 66.9 | 0:11.22 | 1:24.34 [6] | 1:09.21 [5] | 0:57.99 [5] | 0:46.53 [4] | 0:35.25 [5] | 0:23.90 [4] | 0:35.25 | +1 |
| | | Nathan Thomas | | 1200m | 1200m | (0:15.13) | (0:11.22) | (0:11.46) | (0:11.28) | (0:11.35) | (0:11.70) | | |
| 7 | 6 | SAVEE | 6 | 67.8 | 0:11.14 | 1:24.45 [7] | 1:08.81 [9] | 0:57.67 [7] | 0:46.26 [8] | 0:35.09 [8] | 0:23.70 [8] | 0:35.09 | +2 |
| | | Graham Kliese | | 800m | 1200m | (0:15.64) | (0:11.14) | (0:11.41) | (0:11.17) | (0:11.39) | (0:11.63) | | |
| 8 | 5 | MIRROR ILLUSION | 9 | 66.8 | 0:11.09 | 1:24.70 [8] | 1:09.25 [7] | 0:57.83 [8] | 0:46.55 [7] | 0:35.46 [7] | 0:24.02 [7] | 0:35.46 | +6 |
| | | Chelsea Jokic | | 800m | 800m | (0:15.45) | (0:11.42) | (0:11.28) | (0:11.09) | (0:11.44) | (0:11.77) | | |
| 9 | 9 | MISS FARSTAR | 7 | 67.6 | 0:11.12 | 1:24.86 [9] | 1:09.24 [8] | 0:57.78 [9] | 0:46.36 [9] | 0:35.24 [9] | 0:24.00 [9] | 0:35.24 | +0 |
| | | Isabella Teh | | Overall | 800m | (0:15.62) | (0:11.46) | (0:11.42) | (0:11.12) | (0:11.24) | (0:11.82) | | |

Report Created: Sat 28 December 2024 13:53 GMT (Note: Timing is based on position data)

- [] Ranking at each section and finish
- -:--- No data available at this section

NA No data available

SCN Saddle cloth number

DNF Did not finish

DNT Did not track



Page 1/11



Ladbrokes Cannon Park QLD Professional

Race 5: Lindon Reed Mortgage Choice Cairns Class 3 Plate - 1400m

28 December 2024 - 13:32



Track Rating: Good 4, Weather: Fine, Rail Position: +0m Entire

| Section Field | | s | | | | 200m 0:12.21 (0:12.21) | | | Last 600m 0:34.71 | |
|------------------|-----|-----------------|---------|---------------------|--------------------|------------------------------|---------|--|----------------------|---------------------------|
| Rank | TAI | B Horse/Jockey | Barrier | Top Speed [km/h] | Fastest Section | | Margin | | | Distance Travelled [m] |
| 1 | 4 | KING'S HALO | 8 | 67.4 | 0:11.09 | 0:12.21 [1] | 1:23.10 | | 0:34.66 | |
| | | Ryan Wiggins | | Overall | 1200m | (0:12.21) | | | | |
| 2 | 1 | CANDLELIT | 4 | 69.4 | 0:11.06 | 0:12.00 [4] | 3.14L | | 0:34.47 | +6 |
| | | Jackson Murphy | | 600m | 400m | (0:12.00) | | | | |
| 3 | 3 | TALONS | 3 | 66.0 | 0:11.17 | 0:12.32 [3] | 4.4L | | 0:35.18 | -1 |
| | | Aidan Holt | | 1200m | 1200m | (0:12.32) | | | | |
| 4 | 2 | OVER THE FALLS | 1 | 66.2 | 0:11.00 | 0:12.48 [2] | 4.96L | | 0:35.56 | +3 |
| | | Adam Sewell | | 1200m | 1200m | (0:12.48) | | | | |
| 5 | 8 | FIND MY CALM | 2 | 66.2 | 0:11.12 | 0:12.17 [6] | 7.07L | | 0:35.27 | +3 |
| | | Pietro Romeo | | 800m | 1200m | (0:12.17) | | | | |
| 6 | 7 | SWAHILI MAI | 5 | 66.9 | 0:11.22 | 0:12.20 [5] | 7.29L | | 0:35.25 | +1 |
| | | Nathan Thomas | | 1200m | 1200m | (0:12.20) | | | | |
| 7 | 6 | SAVEE | 6 | 67.8 | 0:11.14 | 0:12.07 [7] | 7.91L | | 0:35.09 | +2 |
| | | Graham Kliese | | 800m | 1200m | (0:12.07) | | | | |
| 8 | 5 | MIRROR ILLUSION | 9 | 66.8 | 0:11.09 | 0:12.25 [8] | 9.39L | | 0:35.46 | +6 |
| | | Chelsea Jokic | | 800m | 800m | (0:12.25) | | | | |
| 9 | 9 | MISS FARSTAR | 7 | 67.6 | 0:11.12 | 0:12.18 [9] | 10.35L | | 0:35.24 | +0 |
| | | Isabella Teh | | Overall | 800m | (0:12.18) | | | | |

Report Created: Sat 28 December 2024 13:53 GMT (Note: Timing is based on position data)

- [] Ranking at each section and finish
- -:--- No data available at this section

NA No data available

SCN Saddle cloth number DNF Did not finish

T Did not finis

DNT Did not track



Page 2/11

| Horse/Jockey Name | King's Halo |
|--------------------------------|-----------------|
| Final Rank | 1 |
| Fastest Section Time (Section) | 0:11.09 (1200m) |
| Top Speed [km/h] (Section) | 67.4 (Overall) |
| Race State | Finished |



Ladbrokes Cannon Park QLD Professional Race 5: Lindon Reed Mortgage Choice Cairns Class 3 Plate -1400m 28 December 2024 - 13:32



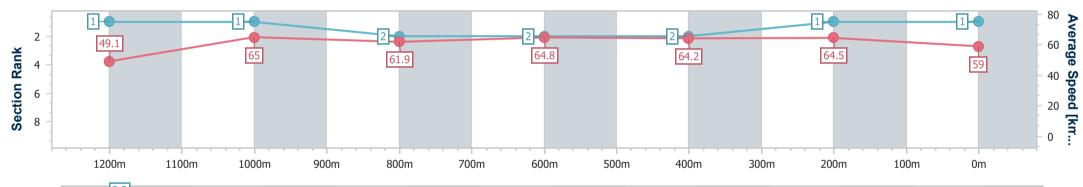
Page 3/11

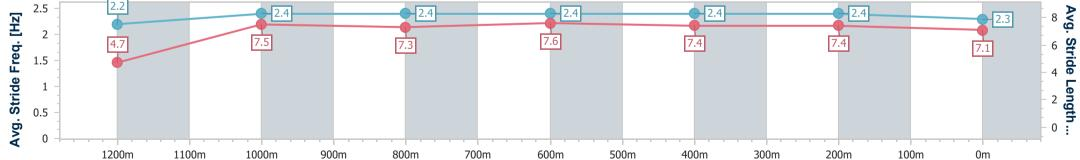
TRIPLESDATA

Track Rating: Good 4, Weather: Fine, Rail Position: +0m Entire

data processed by

| Section | Overall | 1200m | 1000m | 800m | 600m | 400m | 200m |
|------------------------|--------------------------|--------------------------|--------------------------|--------------------------|--------------------------|--------------------------|--------------------------|
| Section Times | 1:23.10 [1] (0:14.68) | 1:08.42 [1] (0:11.09) | 0:57.33 [1] (0:11.56) | 0:45.77 [2] (0:11.11) | 0:34.66 [2] (0:11.26) | 0:23.40 [2] (0:11.19) | 0:12.21 [1] (0:12.21) |
| Average Speed [km/h] | 49.1 | 65.0 | 61.9 | 64.8 | 64.2 | 64.5 | 59.0 |
| Top Speed [km/h] | 67.4 | 67.4 | 63.0 | 65.9 | 65.7 | 67.1 | 62.7 |
| Avg. Dist. to Rail [m] | 8.4 | 0.4 | 0.7 | 0.8 | 1.2 | 1.0 | 0.2 |
| Avg. Stride Freq. [Hz] | 2.2 | 2.4 | 2.4 | 2.4 | 2.4 | 2.4 | 2.3 |
| Avg. Stride Length [m] | 4.7 | 7.5 | 7.3 | 7.6 | 7.4 | 7.4 | 7.1 |





Report Created: Sat 28 December 2024 13:53 GMT+10

[] Ranking at each section and finish

No data available at this section (-1) =

No data available NA

| Horse/Jockey Name | Candlelit |
|--------------------------------|----------------|
| Final Rank | 2 |
| Fastest Section Time (Section) | 0:11.06 (400m) |
| Top Speed [km/h] (Section) | 69.4 (600m) |
| Race State | Finished |



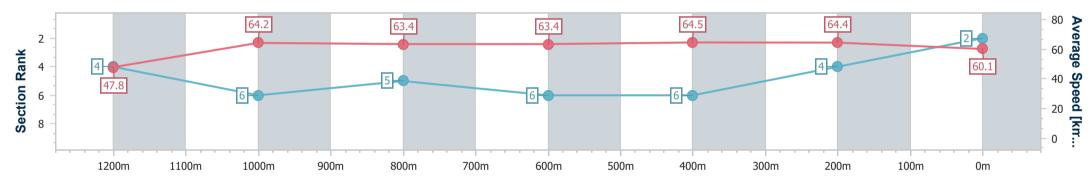


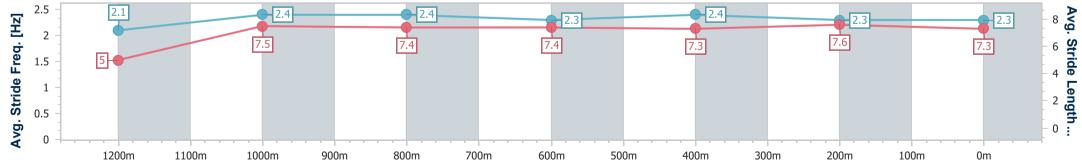
Page 4/11

data processed by

Track Rating: Good 4, Weather: Fine, Rail Position: +0m Entire

| Section | Overall | 1200m | 1000m | 800m | 600m | 400m | 200m | | | |
|------------------------|--------------------------|--------------------------|--------------------------|--------------------------|--------------------------|--------------------------|--------------------------|--|--|--|
| Section Times | 1:23.64 [2] (0:15.07) | 1:08.57 [4] (0:11.39) | 0:57.18 [6] (0:11.39) | 0:45.79 [5] (0:11.32) | 0:34.47 [6] (0:11.41) | 0:23.06 [6] (0:11.06) | 0:12.00 [4] (0:12.00) | | | |
| Average Speed [km/h] | 47.8 | 64.2 | 63.4 | 63.4 | 64.5 | 64.4 | 60.1 | | | |
| Top Speed [km/h] | 64.0 | 66.8 | 64.8 | 69.2 | 69.4 | 66.4 | 62.0 | | | |
| Avg. Dist. to Rail [m] | 8.0 | 4.1 | 1.1 | 4.8 | 3.6 | 1.6 | 1.9 | | | |
| Avg. Stride Freq. [Hz] | 2.1 | 2.4 | 2.4 | 2.3 | 2.4 | 2.3 | 2.3 | | | |
| Avg. Stride Length [m] | 5.0 | 7.5 | 7.4 | 7.4 | 7.3 | 7.6 | 7.3 | | | |





Report Created: Sat 28 December 2024 13:53 GMT+10

[] Ranking at each section and finish

-:--- No data available at this section

| Horse/Jockey Name | Talons |
|--------------------------------|-----------------|
| Final Rank | 3 |
| Fastest Section Time (Section) | 0:11.17 (1200m) |
| Top Speed [km/h] (Section) | 66.0 (1200m) |
| Race State | Finished |



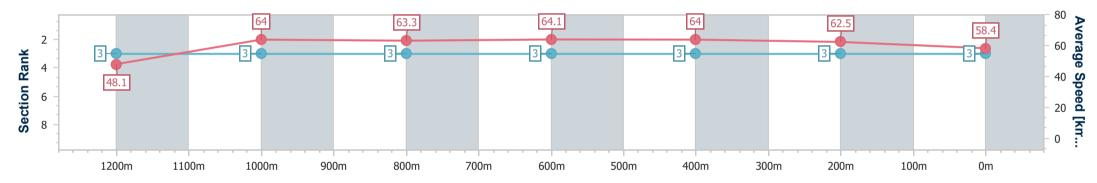


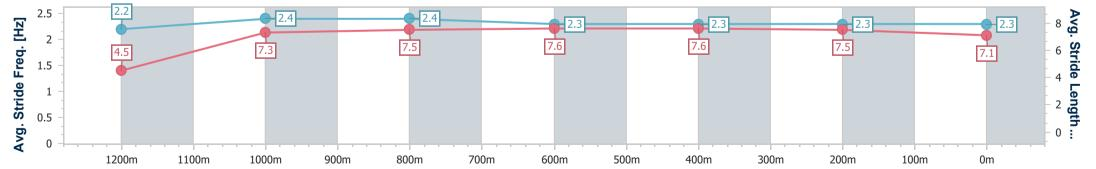
Page 5/11

data processed by

Track Rating: Good 4, Weather: Fine, Rail Position: +0m Entire

| Section | Overall | 1200m | 1000m | 800m | 600m | 400m | 200m | | | |
|------------------------|--------------------------|--------------------------|--------------------------|--------------------------|--------------------------|--------------------------|--------------------------|--|--|--|
| Section Times | 1:23.85 [3] (0:14.98) | 1:08.87 [3] (0:11.17) | 0:57.70 [3] (0:11.33) | 0:46.37 [3] (0:11.19) | 0:35.18 [3] (0:11.29) | 0:23.89 [3] (0:11.57) | 0:12.32 [3] (0:12.32) | | | |
| Average Speed [km/h] | 48.1 | 64.0 | 63.3 | 64.1 | 64.0 | 62.5 | 58.4 | | | |
| Top Speed [km/h] | 64.4 | 66.0 | 63.7 | 65.7 | 65.6 | 63.6 | 61.3 | | | |
| Avg. Dist. to Rail [m] | 5.8 | 2.3 | 1.1 | 0.9 | 1.2 | 1.6 | 0.9 | | | |
| Avg. Stride Freq. [Hz] | 2.2 | 2.4 | 2.4 | 2.3 | 2.3 | 2.3 | 2.3 | | | |
| Avg. Stride Length [m] | 4.5 | 7.3 | 7.5 | 7.6 | 7.6 | 7.5 | 7.1 | | | |





Report Created: Sat 28 December 2024 13:53 GMT+10

[] Ranking at each section and finish

-:--- No data available at this section

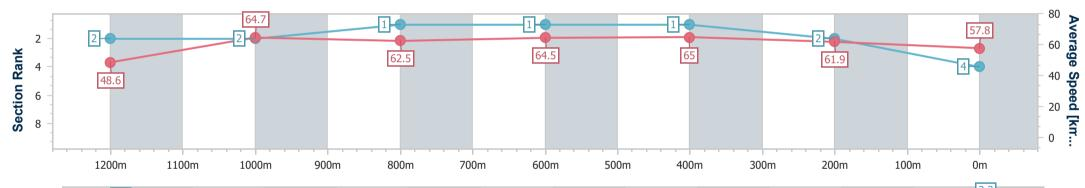
| Horse/Jockey Name | Over The Falls |
|--------------------------------|-----------------|
| Final Rank | 4 |
| Fastest Section Time (Section) | 0:11.00 (1200m) |
| Top Speed [km/h] (Section) | 66.2 (1200m) |
| Race State | Finished |

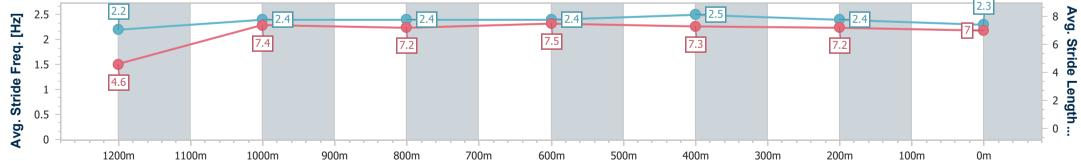




Track Rating: Good 4, Weather: Fine, Rail Position: +0m Entire

| Section | Overall | 1200m | 1000m | 800m | 600m | 400m | 200m |
|------------------------|--------------------------|--------------------------|--------------------------|--------------------------|--------------------------|--------------------------|--------------------------|
| Section Times | 1:23.95 [4] (0:14.81) | 1:09.14 [2] (0:11.00) | 0:58.14 [2] (0:11.44) | 0:46.70 [1] (0:11.14) | 0:35.56 [1] (0:11.28) | 0:24.28 [1] (0:11.80) | 0:12.48 [2] (0:12.48) |
| Average Speed [km/h] | 48.6 | 64.7 | 62.5 | 64.5 | 65.0 | 61.9 | 57.8 |
| Top Speed [km/h] | 65.3 | 66.2 | 63.1 | 65.7 | 65.6 | 64.8 | 60.4 |
| Avg. Dist. to Rail [m] | 8.1 | 3.8 | 2.6 | 2.3 | 2.7 | 3.5 | 1.6 |
| Avg. Stride Freq. [Hz] | 2.2 | 2.4 | 2.4 | 2.4 | 2.5 | 2.4 | 2.3 |
| Avg. Stride Length [m] | 4.6 | 7.4 | 7.2 | 7.5 | 7.3 | 7.2 | 7.0 |





Report Created: Sat 28 December 2024 13:53 GMT+10

[] Ranking at each section and finish

-:--- No data available at this section

NA No data available



Page 6/11

| Horse/Jockey Name | Find My Calm |
|--------------------------------|-----------------|
| Final Rank | 5 |
| Fastest Section Time (Section) | 0:11.12 (1200m) |
| Top Speed [km/h] (Section) | 66.2 (800m) |
| Race State | Finished |



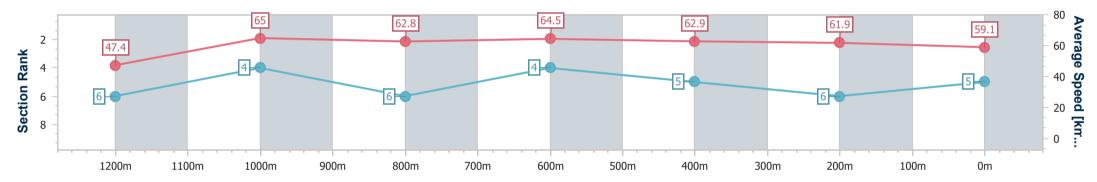


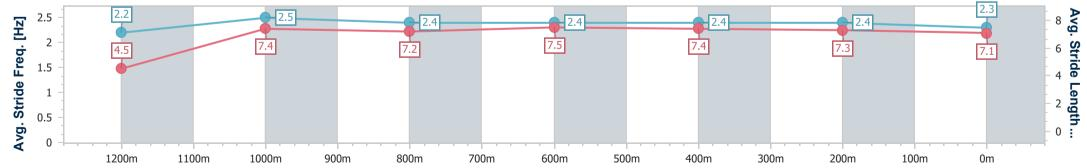
Page 7/11

data processed by

Track Rating: Good 4, Weather: Fine, Rail Position: +0m Entire

| Section | Overall | 1200m | 1000m | 800m | 600m | 400m | 200m | |
|------------------------|--------------------------|--------------------------|--------------------------|--------------------------|--------------------------|--------------------------|--------------------------|--|
| Section Times | 1:24.31 [5] (0:15.22) | 1:09.09 [6] (0:11.12) | 0:57.97 [4] (0:11.56) | 0:46.41 [6] (0:11.14) | 0:35.27 [4] (0:11.49) | 0:23.78 [5] (0:11.61) | 0:12.17 [6] (0:12.17) | |
| Average Speed [km/h] | 47.4 | 65.0 | 62.8 | 64.5 | 62.9 | 61.9 | 59.1 | |
| Top Speed [km/h] | 65.8 | 66.1 | 63.6 | 66.2 | 65.6 | 64.1 | 60.9 | |
| Avg. Dist. to Rail [m] | 6.1 | 0.9 | 1.2 | 1.3 | 0.9 | 0.5 | 0.5 | |
| Avg. Stride Freq. [Hz] | 2.2 | 2.5 | 2.4 | 2.4 | 2.4 | 2.4 | 2.3 | |
| Avg. Stride Length [m] | 4.5 | 7.4 | 7.2 | 7.5 | 7.4 | 7.3 | 7.1 | |





Report Created: Sat 28 December 2024 13:53 GMT+10

[] Ranking at each section and finish

No data available at this section -0----

No data available NA

| Horse/Jockey Name | Swahili Mai |
|--------------------------------|-----------------|
| Final Rank | 6 |
| Fastest Section Time (Section) | 0:11.22 (1200m) |
| Top Speed [km/h] (Section) | 66.9 (1200m) |
| Race State | Finished |



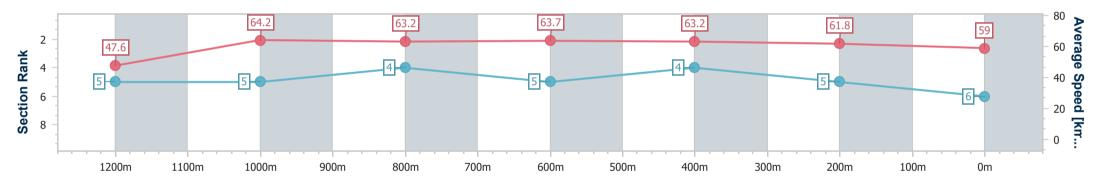


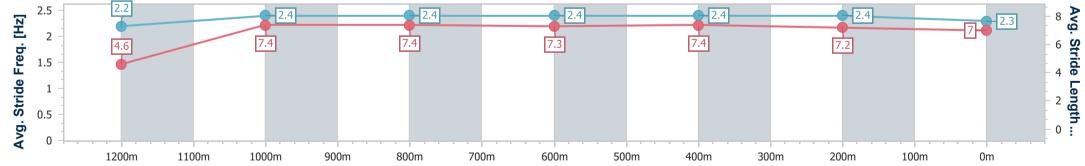
Page 8/11

data processed by

Track Rating: Good 4, Weather: Fine, Rail Position: +0m Entire

| Section | Overall | 1200m | 1000m | 800m | 600m | 400m | 200m | | | |
|------------------------|--------------------------|--------------------------|--------------------------|--------------------------|--------------------------|--------------------------|--------------------------|--|--|--|
| Section Times | 1:24.34 [6] (0:15.13) | 1:09.21 [5] (0:11.22) | 0:57.99 [5] (0:11.46) | 0:46.53 [4] (0:11.28) | 0:35.25 [5] (0:11.35) | 0:23.90 [4] (0:11.70) | 0:12.20 [5] (0:12.20) | | | |
| Average Speed [km/h] | 47.6 | 64.2 | 63.2 | 63.7 | 63.2 | 61.8 | 59.0 | | | |
| Top Speed [km/h] | 64.1 | 66.9 | 66.2 | 64.8 | 65.3 | 63.0 | 60.5 | | | |
| Avg. Dist. to Rail [m] | 7.3 | 0.7 | 1.1 | 0.8 | 0.8 | 1.9 | 2.3 | | | |
| Avg. Stride Freq. [Hz] | 2.2 | 2.4 | 2.4 | 2.4 | 2.4 | 2.4 | 2.3 | | | |
| Avg. Stride Length [m] | 4.6 | 7.4 | 7.4 | 7.3 | 7.4 | 7.2 | 7.0 | | | |





Report Created: Sat 28 December 2024 13:53 GMT+10

[] Ranking at each section and finish

-:--- No data available at this section

| Horse/Jockey Name | Savee |
|--------------------------------|-----------------|
| Final Rank | 7 |
| Fastest Section Time (Section) | 0:11.14 (1200m) |
| Top Speed [km/h] (Section) | 67.8 (800m) |
| Race State | Finished |





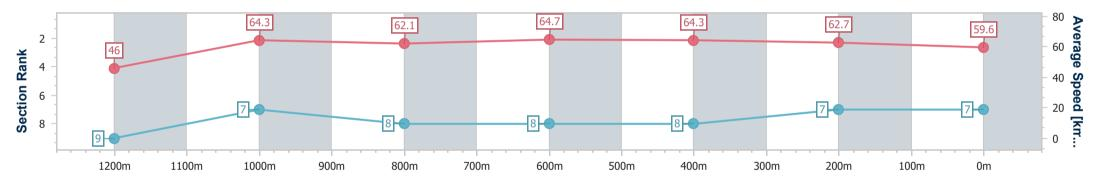
Page 9/11

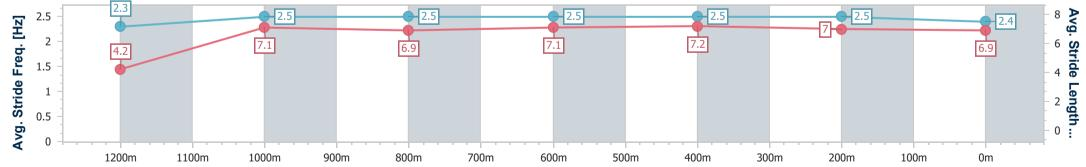
data processed by

Track Rating: Good 4, Weather: Fine, Rail Position: +0m Entire

| Section | Overall | 1200m | 1000m | 800m | 600m | 400m | 200m |
|------------------------|--------------------------|--------------------------|--------------------------|--------------------------|--------------------------|--------------------------|--------------------------|
| Section Times | 1:24.45 [7] (0:15.64) | 1:08.81 [9] (0:11.14) | 0:57.67 [7] (0:11.41) | 0:46.26 [8] (0:11.17) | 0:35.09 [8] (0:11.39) | 0:23.70 [8] (0:11.63) | 0:12.07 [7] (0:12.07) |
| Average Speed [km/h] | 46.0 | 64.3 | 62.1 | 64.7 | 64.3 | 62.7 | 59.6 |
| Top Speed [km/h] | 63.1 | 67.0 | 64.1 | 67.8 | 67.8 | 64.0 | 61.8 |
| Avg. Dist. to Rail [m] | 7.3 | 1.7 | 2.0 | 0.3 | 2.8 | 3.9 | 4.5 |
| Avg. Stride Freq. [Hz] | 2.3 | 2.5 | 2.5 | 2.5 | 2.5 | 2.5 | 2.4 |
| Avg. Stride Length [m] | 4.2 | 7.1 | 6.9 | 7.1 | 7.2 | 7.0 | 6.9 |

RACING





Report Created: Sat 28 December 2024 13:53 GMT+10

[] Ranking at each section and finish

-:--- No data available at this section

| Horse/Jockey Name | Mirror Illusion |
|--------------------------------|-----------------|
| Final Rank | 8 |
| Fastest Section Time (Section) | 0:11.09 (800m) |
| Top Speed [km/h] (Section) | 66.8 (800m) |
| Race State | Finished |



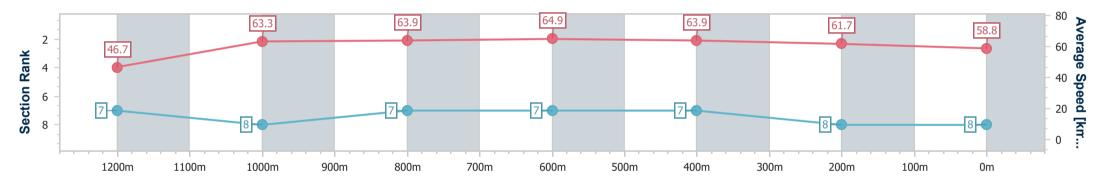


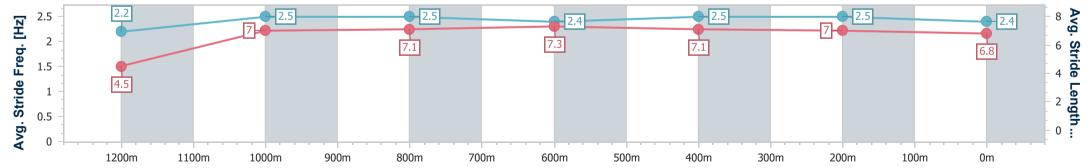
Page 10/11

data processed by

Track Rating: Good 4, Weather: Fine, Rail Position: +0m Entire

| Section | Overall | 1200m | 1000m | 800m | 600m | 400m | 200m | | | |
|------------------------|--------------------------|--------------------------|--------------------------|--------------------------|--------------------------|--------------------------|--------------------------|--|--|--|
| Section Times | 1:24.70 [8] (0:15.45) | 1:09.25 [7] (0:11.42) | 0:57.83 [8] (0:11.28) | 0:46.55 [7] (0:11.09) | 0:35.46 [7] (0:11.44) | 0:24.02 [7] (0:11.77) | 0:12.25 [8] (0:12.25) | | | |
| Average Speed [km/h] | 46.7 | 63.3 | 63.9 | 64.9 | 63.9 | 61.7 | 58.8 | | | |
| Top Speed [km/h] | 63.6 | 64.9 | 65.8 | 66.8 | 65.5 | 63.7 | 61.6 | | | |
| Avg. Dist. to Rail [m] | 10.9 | 2.2 | 0.5 | 1.3 | 2.2 | 4.5 | 5.5 | | | |
| Avg. Stride Freq. [Hz] | 2.2 | 2.5 | 2.5 | 2.4 | 2.5 | 2.5 | 2.4 | | | |
| Avg. Stride Length [m] | 4.5 | 7.0 | 7.1 | 7.3 | 7.1 | 7.0 | 6.8 | | | |





Report Created: Sat 28 December 2024 13:53 GMT+10

[] Ranking at each section and finish

No data available at this section -0----

No data available NA

| Horse/Jockey Name | Miss Farstar |
|--------------------------------|----------------|
| Final Rank | 9 |
| Fastest Section Time (Section) | 0:11.12 (800m) |
| Top Speed [km/h] (Section) | 67.6 (Overall) |
| Race State | Finished |



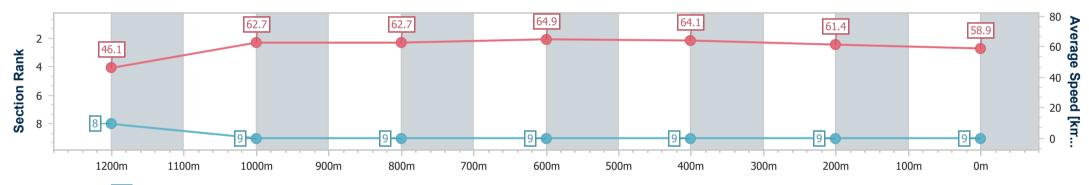


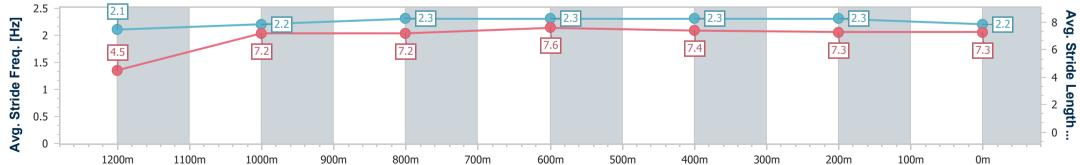
Page 11/11

data processed by

Track Rating: Good 4, Weather: Fine, Rail Position: +0m Entire

| Section | Overall | 1200m | 1000m | 800m | 600m | 400m | 200m | | | |
|------------------------|--------------------------|--------------------------|--------------------------|--------------------------|--------------------------|--------------------------|--------------------------|--|--|--|
| Section Times | 1:24.86 [9] (0:15.62) | 1:09.24 [8] (0:11.46) | 0:57.78 [9] (0:11.42) | 0:46.36 [9] (0:11.12) | 0:35.24 [9] (0:11.24) | 0:24.00 [9] (0:11.82) | 0:12.18 [9] (0:12.18) | | | |
| Average Speed [km/h] | 46.1 | 62.7 | 62.7 | 64.9 | 64.1 | 61.4 | 58.9 | | | |
| Top Speed [km/h] | 67.6 | 65.4 | 64.4 | 65.1 | 64.5 | 62.6 | 60.3 | | | |
| Avg. Dist. to Rail [m] | 8.2 | 0.6 | 1.0 | 2.7 | 0.9 | 2.5 | 3.7 | | | |
| Avg. Stride Freq. [Hz] | 2.1 | 2.2 | 2.3 | 2.3 | 2.3 | 2.3 | 2.2 | | | |
| Avg. Stride Length [m] | 4.5 | 7.2 | 7.2 | 7.6 | 7.4 | 7.3 | 7.3 | | | |





Report Created: Sat 28 December 2024 13:53 GMT+10

[] Ranking at each section and finish

-:--- No data available at this section