

Race 6: MAGIC MILLIONS NUDGEE STAKES - 1200m





Track Rating: Good 4, Weather: Fine, Rail Position: +6.5m 1000m-400m; +6m Remainder

Section Field		5				Overall 1:09.23 (0:13.14)	1000m 0:56.09 (0:10.75)	800m 0:45.34 (0:10.90)	600m 0:34.44 (0:11.37)	400m 0:23.07 (0:11.17)	200m 0:11.90 (0:11.90)		Last 600m 0:34.44	
Rank	TAB	Horse/Jockey	Barrier	Top Speed [km/h]	Fastest Section							Margin		Distance Travelled [m]
1	3	BUBBA'S BAY	10	70.2	0:10.70	1:09.23 [1]	0:55.95 [2]	0:45.25 [2]	0:34.34 [2]	0:22.97 [2]	0:11.84 [2]	1:09.23	0:34.34	
		Andrew Mallyon		1000m	1000m	(0:13.28)	(0:10.70)	(0:10.91)	(0:11.37)	(0:11.13)	(0:11.84)			
2	7	MIDNIGHT IN TOKYO	11	69.0	0:10.71	1:09.29 [2]	0:55.39 [12]	0:44.56 [12]	0:33.59 [12]	0:22.53 [11]	0:11.82 [3]	0.37L	0:33.59	+1
		Jag Guthmann-Chester		800m	400m	(0:13.90)	(0:10.83)	(0:10.97)	(0:11.06)	(0:10.71)	(0:11.82)			
3	6	SHALAA'S MOMENT	5	69.0	0:10.84	1:09.30 [3]	0:55.89 [5]	0:45.05 [6]	0:34.01 [5]	0:22.74 [6]	0:11.68 [7]	0.4L	0:34.01	-2
		Nikita Beriman		1000m	1000m	(0:13.41)	(0:10.84)	(0:11.04)	(0:11.27)	(0:11.06)	(0:11.68)			
4	10	BLACK ON BEAUTY	2	69.6	0:10.75	1:09.36 [4]	0:56.22 [1]	0:45.47 [1]	0:34.57 [1]	0:23.20 [1]	0:12.03 [1]	0.76L	0:34.57	-5
		Angela Jones		Overall	1000m	(0:13.14)	(0:10.75)	(0:10.90)	(0:11.37)	(0:11.17)	(0:12.03)			
5	14	ANAHITA	12	68.8	0:10.85	1:09.40 [5]	0:55.31 [14]	0:44.46 [14]	0:33.58 [14]	0:22.48 [14]	0:11.63 [13]	0.98L	0:33.58	+0
		Bailey Wheeler		800m	1000m	(0:14.09)	(0:10.85)	(0:10.88)	(0:11.10)	(0:10.85)	(0:11.63)			
6	2	ABOUNDING	15	71.5	0:10.70	1:09.41 [6]	0:55.74 [10]	0:45.04 [7]	0:33.95 [8]	0:22.59 [13]	0:11.72 [8]	1.03L	0:33.95	+6
		Martin Harley		1000m	1000m	(0:13.67)	(0:10.70)	(0:11.09)	(0:11.36)	(0:10.87)	(0:11.72)			
7	9	CIGAR FLICK	1	69.6	0:10.79	1:09.42 [7]	0:55.79 [8]	0:45.00 [8]	0:34.02 [7]	0:22.69 [8]	0:11.67 [12]	1.12L	0:34.02	-3
		Chad Schofield		1000m	1000m	(0:13.63)	(0:10.79)	(0:10.98)	(0:11.33)	(0:11.02)	(0:11.67)			
8	5	KIN	14	69.0	0:10.82	1:09.47 [8]	0:55.43 [13]	0:44.56 [13]	0:33.74 [13]	0:22.85 [7]	0:11.92 [6]	1.41L	0:33.74	+0
		Vlad Duric		800m	800m	(0:14.04)	(0:10.87)	(0:10.82)	(0:10.89)	(0:10.93)	(0:11.92)			
9	4	DANNY'S ST DARCI	9	69.6	0:10.78	1:09.51 [9]	0:56.09 [6]	0:45.31 [4]	0:34.22 [6]	0:23.04 [3]	0:11.99 [4]	1.62L	0:34.22	-1
		Ryan Maloney		1000m	1000m	(0:13.42)	(0:10.78)	(0:11.09)	(0:11.18)	(0:11.05)	(0:11.99)			
10	1	REVOLUTIONARY MISS	7	69.3	0:10.87	1:09.56 [10]	0:56.22 [3]	0:45.35 [5]	0:34.35 [4]	0:23.04 [5]	0:12.04 [5]	1.92L	0:34.35	-2
		Jason Collett		Overall	1000m	(0:13.34)	(0:10.87)	(0:11.00)	(0:11.31)	(0:11.00)	(0:12.04)			

Scratched: La Soeur (#18), Typhoon Taavi (#13), Dirty Dancing (#15)

Report Created: Sat 28 December 2024 15:26 GMT (Note: Timing is based on position data)

[] Ranking at each section and finish .:-..- No data available at this section

No data available

NA

SCN Saddle cloth number
DNF Did not finish

DNF Did not finishDNT Did not track



Page 1/17



Race 6: MAGIC MILLIONS NUDGEE STAKES - 1200m



28 December 2024 - 15:13

Track Rating: Good 4, Weather: Fine, Rail Position: +6.5m 1000m-400m; +6m Remainder

Section Field		:				Overall 1:09.23 (0:13.14)	1000m 0:56.09 (0:10.75)	800m 0:45.34 (0:10.90)	600m 0:34.44 (0:11.37)	400m 0:23.07 (0:11.17)	200m 0:11.90 (0:11.90)		Last 600m 0:34.44	
Rank	TAB	Horse/Jockey	Barrier	Top Speed [km/h]	Fastest Section							Margin		Distance Travelled [m]
11	11	MAHBABY	13	68.8	0:10.76	1:09.58 [11]	0:55.36 [15]	0:44.41 [15]	0:33.65 [15]	0:22.51 [15]	0:11.68 [15]	2.05L	0:33.65	-1
		Mark Du Plessis		800m	800m	(0:14.22)	(0:10.95)	(0:10.76)	(0:11.14)	(0:10.83)	(0:11.68)			
12	16	ADIELLA	6	69.5	0:10.77	1:09.61 [12]	0:56.22 [4]	0:45.45 [3]	0:34.45 [3]	0:23.10 [4]	0:11.90 [10]	2.2L	0:34.45	-5
		Justin Stanley		Overall	1000m	(0:13.39)	(0:10.77)	(0:11.00)	(0:11.35)	(0:11.20)	(0:11.90)			
13	17	RED DEFCON	8	69.6	0:10.78	1:09.64 [13]	0:55.82 [11]	0:45.04 [11]	0:34.12 [11]	0:22.85 [12]	0:11.80 [14]	2.39L	0:34.12	-3
		Madeleine Wishart		800m	1000m	(0:13.82)	(0:10.78)	(0:10.92)	(0:11.27)	(0:11.05)	(0:11.80)			
14	12	COUNTYOURBLESSINGS	4	69.7	0:10.83	1:09.69 [14]	0:56.07 [7]	0:45.24 [9]	0:34.18 [10]	0:22.94 [10]	0:11.95 [11]	2.71L	0:34.18	+2
		Joshua Parr		1000m	1000m	(0:13.62)	(0:10.83)	(0:11.06)	(0:11.24)	(0:10.99)	(0:11.95)			
15	8	APPIN GIRL	3	68.7	0:10.89	1:09.73 [15]	0:56.07 [9]	0:45.18 [10]	0:34.23 [9]	0:22.99 [9]	0:12.03 [9]	2.94L	0:34.23	-2
		Damien Thornton		800m	1000m	(0:13.66)	(0:10.89)	(0:10.95)	(0:11.24)	(0:10.96)	(0:12.03)			

Scratched: La Soeur (#18), Typhoon Taavi (#13), Dirty Dancing (#15)



NA



Horse/Jockey Name	Bubba's Bay
Final Rank	1
Fastest Section Time (Section)	0:10.70 (1000m)
Top Speed [km/h] (Section)	70.2 (1000m)
Pace State	Finished





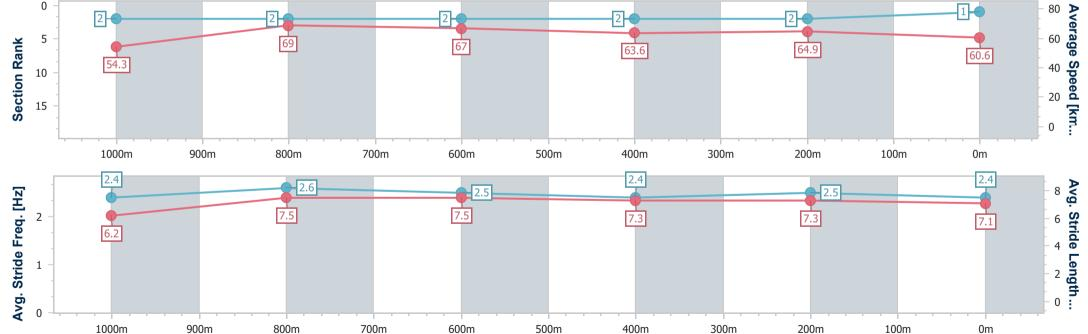
Race 6: MAGIC MILLIONS NUDGEE STAKES - 1200m

28 December 2024 - 15:13

BRISBANE

Track Rating: Good 4, Weather: Fine, Rail Position: +6.5m 1000m- RACING CLUB 400m; +6m Remainder

Section	Overall	1000m	800m	600m	400m	200m				
Section Times	1:09.23 [1] (0:13.28)	0:55.95 [2] (0:10.70)	0:45.25 [2] (0:10.91)	0:34.34 [2] (0:11.37)	0:22.97 [2] (0:11.13)	0:11.84 [2] (0:11.84)				
Average Speed [km/h]	54.3	69.0	67.0	63.6	64.9	60.6				
Top Speed [km/h]	67.8	70.2	68.4	65.5	65.3	64.2				
Avg. Dist. to Rail [m]	8.7	5.1	2.8	1.2	2.0	1.2				
Avg. Stride Freq. [Hz]	2.4	2.6	2.5	2.4	2.5	2.4				
Avg. Stride Length [m]	6.2	7.5	7.5	7.3	7.3	7.1				
0 -										



Report Created: Sat 28 December 2024 15:26 GMT+10

[] Ranking at each section and finish

-:--- No data available at this section

NA No data available



Page 3/17



Horse/Jockey Name	Midnight In Tokyo
Final Rank	2
Fastest Section Time (Section)	0:10.71 (400m)
Top Speed [km/h] (Section)	69.0 (800m)
Race State	Finished



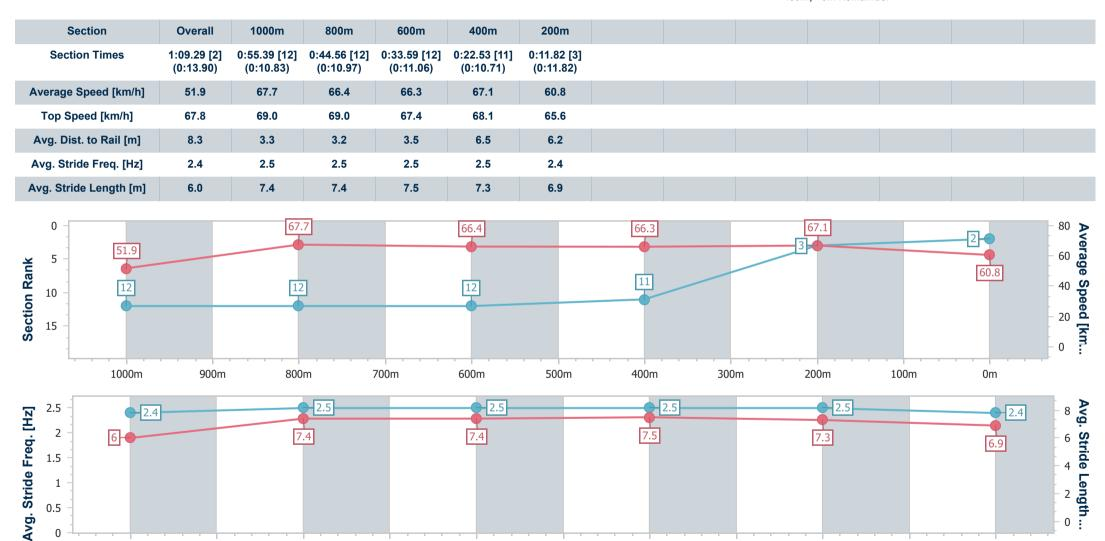


Race 6: MAGIC MILLIONS NUDGEE STAKES - 1200m

28 December 2024 - 15:13

BRISBANE

Track Rating: Good 4, Weather: Fine, Rail Position: +6.5m 1000m- RACING CLUB 400m; +6m Remainder



500m

400m

300m

200m

Report Created: Sat 28 December 2024 15:26 GMT+10

900m

800m

700m

600m

[] Ranking at each section and finish

-:--- No data available at this section

1000m

NA No data available



0m

Page 4/17



Horse/Jockey Name	Shalaa's Moment
Final Rank	3
Fastest Section Time (Section)	0:10.84 (1000m)
Top Speed [km/h] (Section)	69.0 (1000m)
Race State	Finished





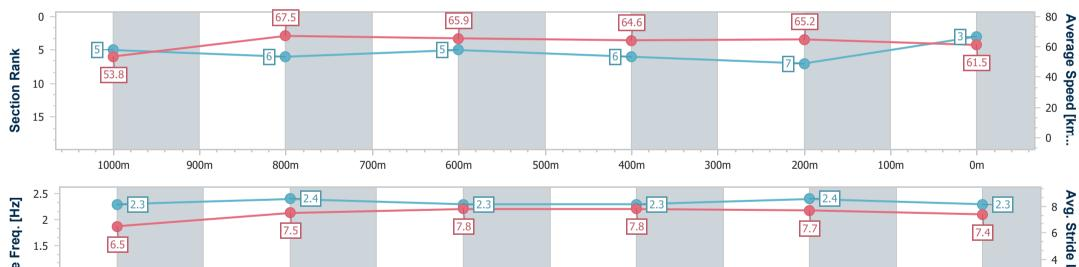
Race 6: MAGIC MILLIONS NUDGEE STAKES - 1200m

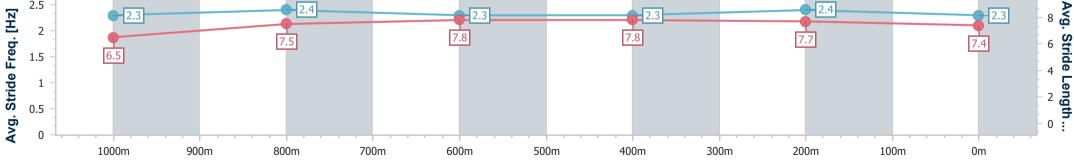
28 December 2024 - 15:13

BRISBANE

Track Rating: Good 4, Weather: Fine, Rail Position: +6.5m 1000m- RACING CLUB 400m; +6m Remainder

Section Section Times	Overall	1000m	800m	600m	400m	200m				
Section Times						200111				
	1:09.30 [3] (0:13.41)	0:55.89 [5] (0:10.84)	0:45.05 [6] (0:11.04)	0:34.01 [5] (0:11.27)	0:22.74 [6] (0:11.06)	0:11.68 [7] (0:11.68)				
Average Speed [km/h]	53.8	67.5	65.9	64.6	65.2	61.5				
Top Speed [km/h]	68.8	69.0	68.8	65.8	65.9	64.1				
Avg. Dist. to Rail [m]	4.4	3.1	2.5	1.7	2.2	2.1				
Avg. Stride Freq. [Hz]	2.3	2.4	2.3	2.3	2.4	2.3				
Avg. Stride Length [m]	6.5	7.5	7.8	7.8	7.7	7.4				





Report Created: Sat 28 December 2024 15:26 GMT+10

[] Ranking at each section and finish

-:--- No data available at this section

NA No data available



Page 5/17



Horse/Jockey Name	Black On Beauty
Final Rank	4
Fastest Section Time (Section)	0:10.75 (1000m)
Top Speed [km/h] (Section)	69.6 (Overall)
Race State	Finished





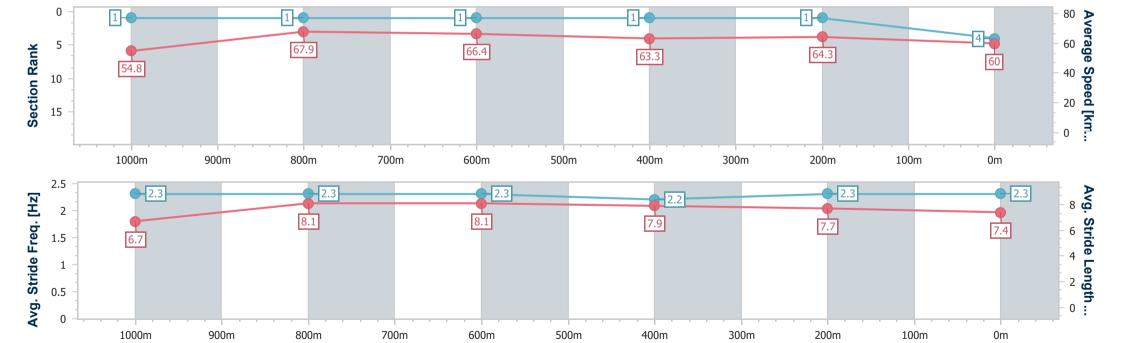
BRISBANE

Race 6: MAGIC MILLIONS NUDGEE STAKES - 1200m

28 December 2024 - 15:13

Track Rating: Good 4, Weather: Fine, Rail Position: +6.5m 1000m- RACING CLUB 400m: +6m Remainder

Section	Overall	1000m	800m	600m	400m	200m
Section Times	1:09.36 [4] (0:13.14)	0:56.22 [1] (0:10.75)	0:45.47 [1] (0:10.90)	0:34.57 [1] (0:11.37)	0:23.20 [1] (0:11.17)	0:12.03 [1] (0:12.03)
Average Speed [km/h]	54.8	67.9	66.4	63.3	64.3	60.0
Top Speed [km/h]	69.6	68.8	67.8	64.7	65.4	62.8
Avg. Dist. to Rail [m]	3.0	2.3	0.9	0.2	0.3	0.5
Avg. Stride Freq. [Hz]	2.3	2.3	2.3	2.2	2.3	2.3
Avg. Stride Length [m]	6.7	8.1	8.1	7.9	7.7	7.4



Report Created: Sat 28 December 2024 15:26 GMT+10

[] Ranking at each section and finish

-:--- No data available at this section

NA No data available



Page 6/17



Horse/Jockey Name	Anahita
Final Rank	5
Fastest Section Time (Section)	0:10.85 (1000m)
Top Speed [km/h] (Section)	68.8 (800m)
Race State	Finished



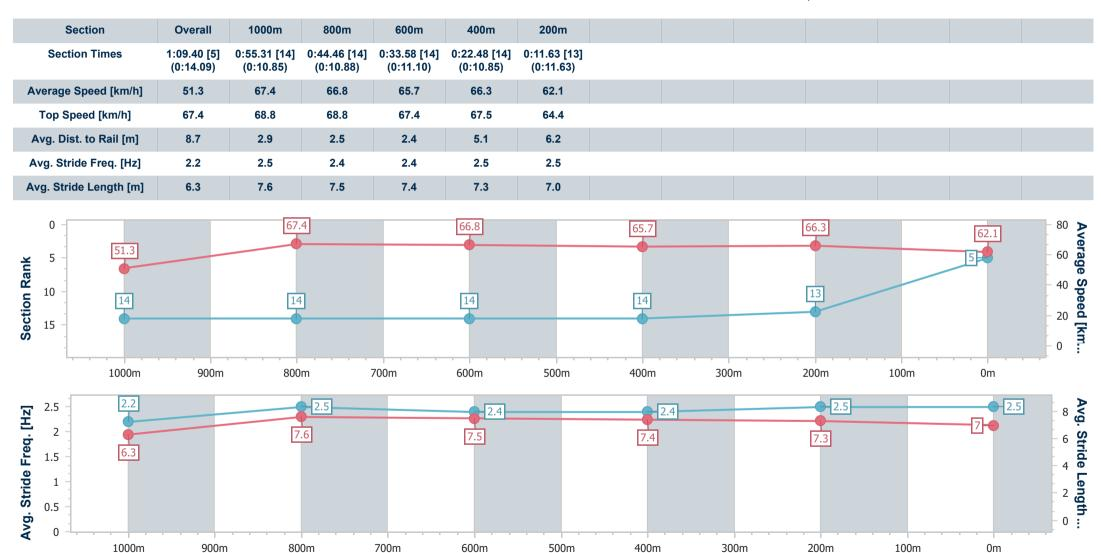


Race 6: MAGIC MILLIONS NUDGEE STAKES - 1200m

28 December 2024 - 15:13

BRISBANE

Track Rating: Good 4, Weather: Fine, Rail Position: +6.5m 1000m- RACING CLUB 400m; +6m Remainder



Report Created: Sat 28 December 2024 15:26 GMT+10

[] Ranking at each section and finish

-:--- No data available at this section

NA No data available



Page 7/17



Horse/Jockey Name	Abounding
Final Rank	6
Fastest Section Time (Section)	0:10.70 (1000m)
Top Speed [km/h] (Section)	71.5 (1000m)
Pace State	Finished



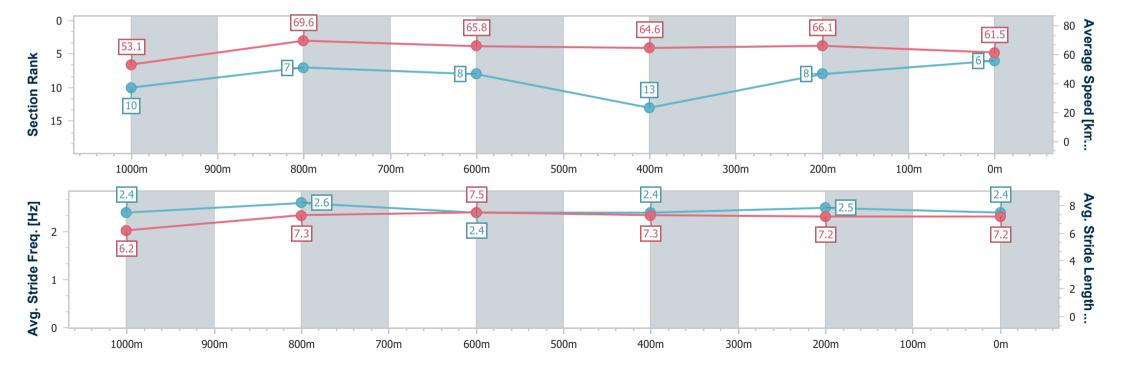
Race 6: MAGIC MILLIONS NUDGEE STAKES - 1200m

28 December 2024 - 15:13

BRISBANE

Track Rating: Good 4, Weather: Fine, Rail Position: +6.5m 1000m- RACING CLUB 400m; +6m Remainder

Section	Overall	1000m	800m	600m	400m	200m			
Section Times	1:09.41 [6] (0:13.67)	0:55.74 [10] (0:10.70)	0:45.04 [7] (0:11.09)	0:33.95 [8] (0:11.36)	0:22.59 [13] (0:10.87)	0:11.72 [8] (0:11.72)			
Average Speed [km/h]	53.1	69.6	65.8	64.6	66.1	61.5			
Top Speed [km/h]	67.5	71.5	68.7	66.6	67.5	66.0			
Avg. Dist. to Rail [m]	11.6	6.6	2.8	4.3	8.1	6.6			
Avg. Stride Freq. [Hz]	2.4	2.6	2.4	2.4	2.5	2.4			
Avg. Stride Length [m]	6.2	7.3	7.5	7.3	7.2	7.2			



Report Created: Sat 28 December 2024 15:26 GMT+10

[] Ranking at each section and finish

-:--- No data available at this section

NA No data available



Page 8/17



Horse/Jockey Name	Cigar Flick
Final Rank	7
Fastest Section Time (Section)	0:10.79 (1000m)
Top Speed [km/h] (Section)	69.6 (1000m)
Pace State	Finished



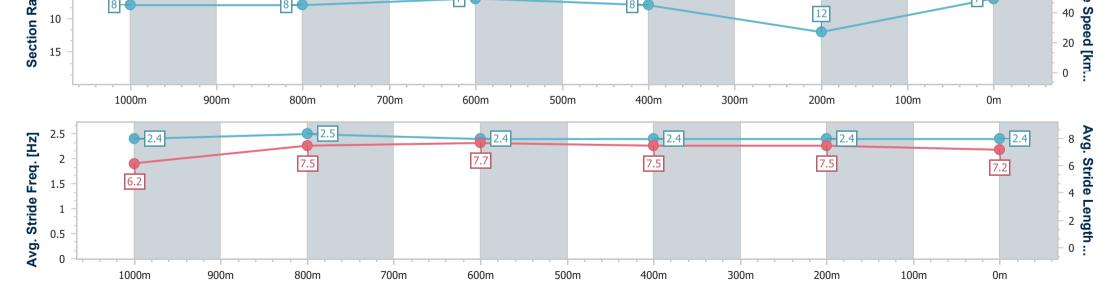
Race 6: MAGIC MILLIONS NUDGEE STAKES - 1200m

28 December 2024 - 15:13

BRISBANE

Track Rating: Good 4, Weather: Fine, Rail Position: +6.5m 1000m- RACING CLUB 400m; +6m Remainder

								4001	n, rom Kemamo	iei		
Section	Overall	1000m	800m	600m	400m	200m						
Section Times	1:09.42 [7] (0:13.63)	0:55.79 [8] (0:10.79)	0:45.00 [8] (0:10.98)	0:34.02 [7] (0:11.33)	0:22.69 [8] (0:11.02)	0:11.67 [12] (0:11.67)						
Average Speed [km/h]	53.0	67.8	65.9	64.0	65.2	61.6						
Top Speed [km/h]	67.4	69.6	68.1	64.8	66.7	66.5						
Avg. Dist. to Rail [m]	2.0	3.1	1.8	0.9	1.6	0.7						
Avg. Stride Freq. [Hz]	2.4	2.5	2.4	2.4	2.4	2.4						
Avg. Stride Length [m]	6.2	7.5	7.7	7.5	7.5	7.2						
0												
0 -		67	.8		65.9		64		65.2		61.6	80 A
Arm 5					7						7	- 60 erage



Report Created: Sat 28 December 2024 15:26 GMT+10

[] Ranking at each section and finish

-:--- No data available at this section

NA No data available



Page 9/17



Horse/Jockey Name	Kin
Final Rank	8
Fastest Section Time (Section)	0:10.82 (800m)
Top Speed [km/h] (Section)	69.0 (800m)
Race State	Finished





Race 6: MAGIC MILLIONS NUDGEE STAKES - 1200m

28 December 2024 - 15:13

BRISBANE

Track Rating: Good 4, Weather: Fine, Rail Position: +6.5m 1000m- RACING CLUB 400m; +6m Remainder

								4001	ii, toili Keillaili	iei		
Section	Overall	1000m	800m	600m	400m	200m						
Section Times	1:09.47 [8] (0:14.04)	0:55.43 [13] (0:10.87)	0:44.56 [13] (0:10.82)	0:33.74 [13] (0:10.89)	0:22.85 [7] (0:10.93)	0:11.92 [6] (0:11.92)						
Average Speed [km/h]	51.5	67.4	67.0	67.1	66.0	60.3						
Top Speed [km/h]	65.8	68.4	69.0	68.3	69.0	63.1	'					
Avg. Dist. to Rail [m]	10.3	3.0	2.0	3.1	7.0	6.2						
Avg. Stride Freq. [Hz]	2.2	2.4	2.4	2.4	2.5	2.3	'					
Avg. Stride Length [m]	6.3	7.8	7.9	7.8	7.4	7.2						
5 - 51.5		13			13		7		66		8	- 80 Average - 40 Operation - 20 In a contract - 20
1000m	900m	800)m	700m	600m	500m	400m 3	300m	200m	100m	0m	
2.5 - 2.2 2 - 1.5 - 6.3		7	.8		7.9		7.8		7.4		7.2	8 6 6 4 Pen

500m

600m

400m

300m

200m

Report Created: Sat 28 December 2024 15:26 GMT+10

900m

800m

700m

[] Ranking at each section and finish

-:--- No data available at this section

1000m

NA No data available



0m

Page 10/17



Horse/Jockey Name	Danny's St Darci
Final Rank	9
Fastest Section Time (Section)	0:10.78 (1000m)
Top Speed [km/h] (Section)	69.6 (1000m)
Race State	Finished



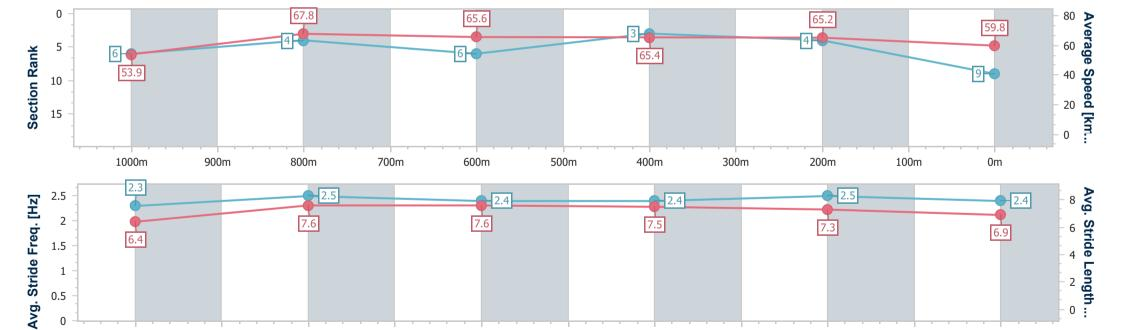


Race 6: MAGIC MILLIONS NUDGEE STAKES - 1200m

28 December 2024 - 15:13 B R I S B A N E

Track Rating: Good 4, Weather: Fine, Rail Position: +6.5m 1000m- RACING CLUB 400m: +6m Remainder

Section	Overall	1000m	800m	600m	400m	200m
Section Times	1:09.51 [9] (0:13.42)	0:56.09 [6] (0:10.78)	0:45.31 [4] (0:11.09)	0:34.22 [6] (0:11.18)	0:23.04 [3] (0:11.05)	0:11.99 [4] (0:11.99)
Average Speed [km/h]	53.9	67.8	65.6	65.4	65.2	59.8
Top Speed [km/h]	67.7	69.6	67.6	66.4	66.2	63.5
Avg. Dist. to Rail [m]	7.7	3.4	2.8	2.4	4.1	4.7
Avg. Stride Freq. [Hz]	2.3	2.5	2.4	2.4	2.5	2.4
Avg. Stride Length [m]	6.4	7.6	7.6	7.5	7.3	6.9



500m

400m

300m

200m

Report Created: Sat 28 December 2024 15:26 GMT+10

900m

800m

700m

600m

[] Ranking at each section and finish

-:--- No data available at this section

1000m

NA No data available



0m

Page 11/17



Horse/Jockey Name	Revolutionary Miss
Final Rank	10
Fastest Section Time (Section)	0:10.87 (1000m)
Top Speed [km/h] (Section)	69.3 (Overall)
Pace State	Finished





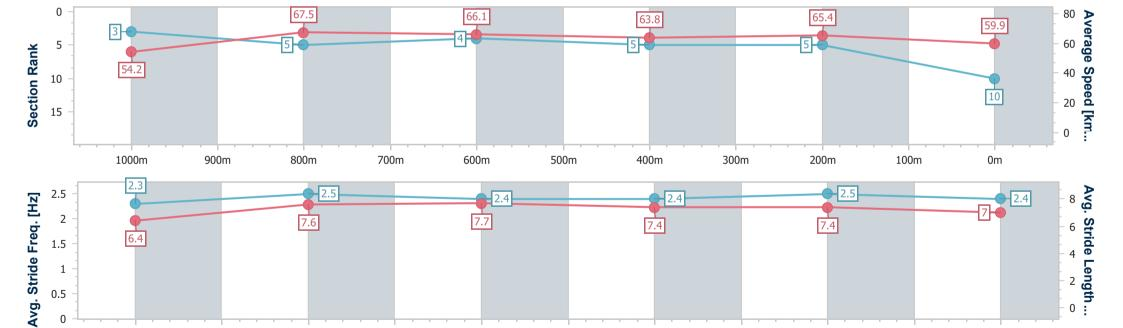
Race 6: MAGIC MILLIONS NUDGEE STAKES - 1200m

28 December 2024 - 15:13

BRISBANE

Track Rating: Good 4, Weather: Fine, Rail Position: +6.5m 1000m- RACING CLUB 400m; +6m Remainder

Section	Overall	1000m	800m	600m	400m	200m			
Section Times	1:09.56 [10] (0:13.34)	0:56.22 [3] (0:10.87)	0:45.35 [5] (0:11.00)	0:34.35 [4] (0:11.31)	0:23.04 [5] (0:11.00)	0:12.04 [5] (0:12.04)			
Average Speed [km/h]	54.2	67.5	66.1	63.8	65.4	59.9			
Top Speed [km/h]	69.3	69.3	68.0	66.2	67.3	63.2			
Avg. Dist. to Rail [m]	6.3	3.8	1.8	1.2	4.6	4.9			
Avg. Stride Freq. [Hz]	2.3	2.5	2.4	2.4	2.5	2.4			
Avg. Stride Length [m]	6.4	7.6	7.7	7.4	7.4	7.0			



500m

400m

300m

200m

Report Created: Sat 28 December 2024 15:26 GMT+10

900m

800m

700m

600m

[] Ranking at each section and finish

-:--- No data available at this section

1000m

NA No data available



0m

Page 12/17



Horse/Jockey Name	Mahbaby
Final Rank	11
Fastest Section Time (Section)	0:10.76 (800m)
Top Speed [km/h] (Section)	68.8 (800m)
Race State	Finished

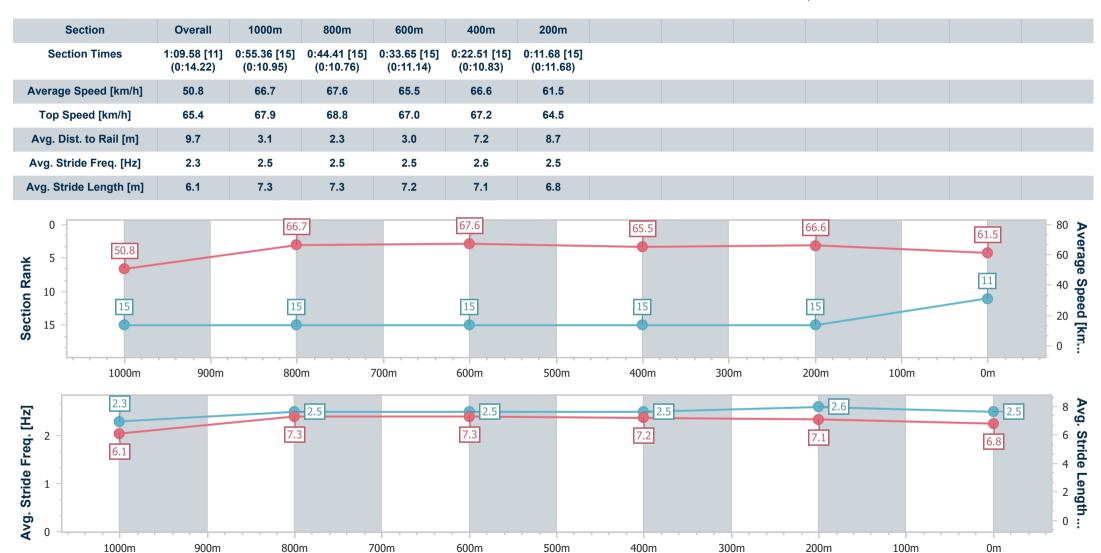


Race 6: MAGIC MILLIONS NUDGEE STAKES - 1200m

28 December 2024 - 15:13

BRISBANE

Track Rating: Good 4, Weather: Fine, Rail Position: +6.5m 1000m- RACING CLUB 400m: +6m Remainder



Report Created: Sat 28 December 2024 15:26 GMT+10

[] Ranking at each section and finish

-:--- No data available at this section

NA No data available



Page 13/17



Horse/Jockey Name	Adiella
Final Rank	12
Fastest Section Time (Section)	0:10.77 (1000m)
Top Speed [km/h] (Section)	69.5 (Overall)
Race State	Finished





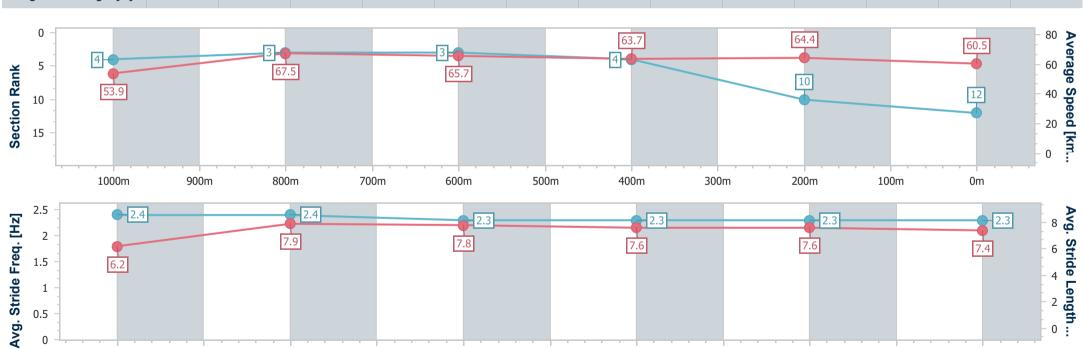
Race 6: MAGIC MILLIONS NUDGEE STAKES - 1200m

28 December 2024 - 15:13

BRISBANE

Track Rating: Good 4, Weather: Fine, Rail Position: +6.5m 1000m- RACING CLUB 400m; +6m Remainder

Section	Overall	1000m	800m	600m	400m	200m			
Section Times	1:09.61 [12] (0:13.39)	0:56.22 [4] (0:10.77)	0:45.45 [3] (0:11.00)	0:34.45 [3] (0:11.35)	0:23.10 [4] (0:11.20)	0:11.90 [10] (0:11.90)			
Average Speed [km/h]	53.9	67.5	65.7	63.7	64.4	60.5			
Top Speed [km/h]	69.5	68.2	67.4	65.1	65.1	63.9			
Avg. Dist. to Rail [m]	4.8	1.2	1.6	0.8	0.5	0.2			
Avg. Stride Freq. [Hz]	2.4	2.4	2.3	2.3	2.3	2.3			
Avg. Stride Length [m]	6.2	7.9	7.8	7.6	7.6	7.4			



500m

400m

300m

200m

Report Created: Sat 28 December 2024 15:26 GMT+10

900m

800m

700m

600m

[] Ranking at each section and finish

No data available at this section -0----

1000m

No data available NA

0



0m

Page 14/17



Horse/Jockey Name	Red Defcon
Final Rank	13
Fastest Section Time (Section)	0:10.78 (1000m)
Top Speed [km/h] (Section)	69.6 (800m)
Pace State	Finished



Race 6: MAGIC MILLIONS NUDGEE STAKES - 1200m

28 December 2024 - 15:13

BRISBANE

Track Rating: Good 4, Weather: Fine, Rail Position: +6.5m 1000m- RACING CLUB 400m; +6m Remainder

Section	Overall	1000m	800m	600m	400m	200m						
Section Times	1:09.64 [13] (0:13.82)	0:55.82 [11] (0:10.78)	0:45.04 [11] (0:10.92)	0:34.12 [11] (0:11.27)	0:22.85 [12] (0:11.05)	0:11.80 [14] (0:11.80)						
verage Speed [km/h]	52.3	67.6	66.4	64.2	65.2	61.0						
Top Speed [km/h]	67.9	69.6	69.6	65.7	66.2	63.5						
Avg. Dist. to Rail [m]	5.5	2.4	1.7	1.0	1.8	1.0						
vg. Stride Freq. [Hz]	2.4	2.5	2.4	2.4	2.4	2.3						
vg. Stride Length [m]	6.1	7.5	7.6	7.5	7.5	7.3						
5 - 52.3		11			11		12		65.2		13	- 80 - 60 - 40 - 20 - 0
1000m	900m	800)m	700m	600m	500m	400m	300m	200m	100m	0m	
2.5 - 2.4 2 - 1.5 - 6.1 1 - 0.5 -		7	.5		7.6		7.5		7.5		7.3	

500m

400m

300m

200m

Report Created: Sat 28 December 2024 15:26 GMT+10

900m

800m

700m

600m

[] Ranking at each section and finish

-:--- No data available at this section

1000m

NA No data available



0m

Page 15/17



Horse/Jockey Name	Countyourblessings						
Final Rank	14						
Fastest Section Time (Section)	0:10.83 (1000m)						
Top Speed [km/h] (Section)	69.7 (1000m)						
Paca State	Finished						



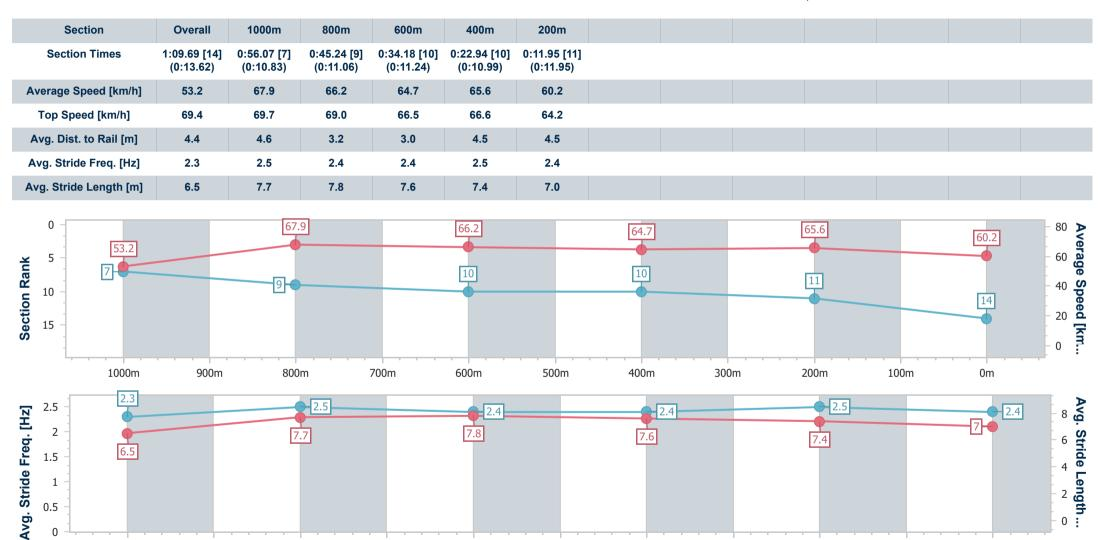


Race 6: MAGIC MILLIONS NUDGEE STAKES - 1200m

28 December 2024 - 15:13

BRISBANE

Track Rating: Good 4, Weather: Fine, Rail Position: +6.5m 1000m- RACING CLUB 400m; +6m Remainder



500m

400m

300m

200m

Report Created: Sat 28 December 2024 15:26 GMT+10

900m

800m

700m

600m

[] Ranking at each section and finish

No data available at this section -:----

1000m

NA No data available

0



0m

Page 16/17



Horse/Jockey Name	Appin Girl						
Final Rank	15						
Fastest Section Time (Section)	0:10.89 (1000m)						
Top Speed [km/h] (Section)	68.7 (800m)						
Race State	Finished						





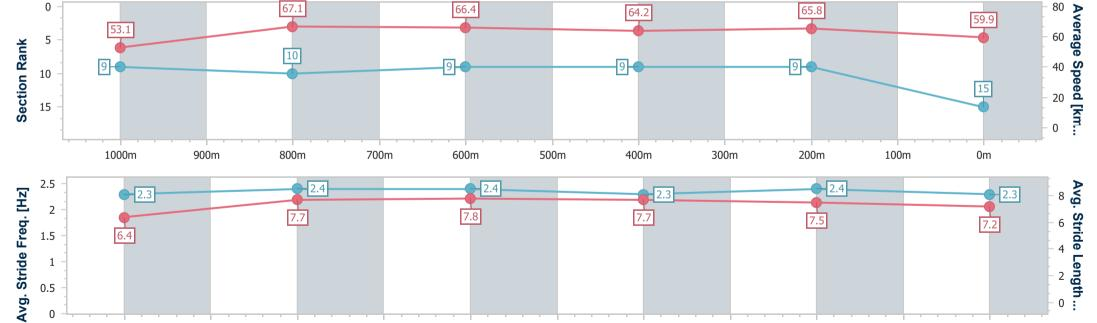
Race 6: MAGIC MILLIONS NUDGEE STAKES - 1200m

28 December 2024 - 15:13

BRISBANE

Track Rating: Good 4, Weather: Fine, Rail Position: +6.5m 1000m- RACING CLUB 400m; +6m Remainder

Section	Overall	1000m	800m	600m	400m	200m			
Section Times	1:09.73 [15] (0:13.66)	0:56.07 [9] (0:10.89)	0:45.18 [10] (0:10.95)	0:34.23 [9] (0:11.24)	0:22.99 [9] (0:10.96)	0:12.03 [9] (0:12.03)			
Average Speed [km/h]	53.1	67.1	66.4	64.2	65.8	59.9			
Top Speed [km/h]	67.5	68.7	68.7	65.2	67.0	64.2			
Avg. Dist. to Rail [m]	3.7	3.4	2.0	1.2	3.1	3.1			
Avg. Stride Freq. [Hz]	2.3	2.4	2.4	2.3	2.4	2.3			
Avg. Stride Length [m]	6.4	7.7	7.8	7.7	7.5	7.2			



500m

400m

300m

200m

Report Created: Sat 28 December 2024 15:26 GMT+10

900m

800m

700m

600m

[] Ranking at each section and finish

No data available at this section -0----

1000m

No data available NA

0



0m

Page 17/17