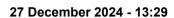


## Race 1: SCHWEPPES BENCHMARK 68 Handicap - 2190m





Track Rating: Good 4, Weather: Fine, Rail Position: +7m Entire

Section Field		<b>S</b>				Overall 2:16.41 (0:13.83)	2000m 2:02.58 (0:11.40)	1800m 1:51.18 (0:12.12)	1600m 1:39.06 (0:12.92)	1400m 1:26.14 (0:12.65)	1200m 1:13.49 (0:12.62)	1000m 1:00.87 (0:12.53)	Last 600m 0:36.07	
Rank	TAB	B Horse/Jockey	Barrier	Top Speed [km/h]	Fastest Section									Distance Travelled [m]
1	4	VERMEER	1	63.3	0:11.55	2:16.41 [1]	2:02.58 [1]	1:51.03 [2]	1:38.57 [2]	1:25.73 [3]	1:13.05 [3]	1:00.38 [3]	0:35.73	
		Mark Du Plessis		2000m	2000m	(0:13.83)	(0:11.55)	(0:12.46)	(0:12.84)	(0:12.68)	(0:12.67)	(0:12.41)		
2	5	CLASSIQUE GAL	3	63.0	0:11.73	2:16.42 [2]	2:01.89 [5]	1:50.16 [4]	1:37.89 [5]	1:25.30 [5]	1:12.90 [4]	1:00.27 [4]	0:35.81	+6
		Samantha Collett		2000m	2000m	(0:14.53)	(0:11.73)	(0:12.27)	(0:12.59)	(0:12.40)	(0:12.63)	(0:12.37)		
3	3	VENTUROUS	5	63.1	0:11.63	2:16.45 [3]	2:02.18 [3]	1:50.55 [3]	1:38.40 [3]	1:25.86 [2]	1:13.25 [2]	1:00.62 [2]	0:36.02	+4
		Cejay Graham		Overall	2000m	(0:14.27)	(0:11.63)	(0:12.15)	(0:12.54)	(0:12.61)	(0:12.63)	(0:12.39)		
4	6	DEL CAMPO	7	62.2	0:11.69	2:16.75 [4]	2:01.90 [7]	1:50.21 [6]	1:37.92 [7]	1:25.31 [7]	1:12.93 [6]	1:00.33 [6]	0:35.92	+6
		Kenji Yoshida		2000m	2000m	(0:14.85)	(0:11.69)	(0:12.29)	(0:12.61)	(0:12.38)	(0:12.60)	(0:12.33)		
5	1	TAPPY'S LAD	2	62.8	0:11.80	2:17.02 [5]	2:02.54 [4]	1:50.74 [5]	1:38.53 [4]	1:25.96 [4]	1:13.41 [5]	1:00.70 [5]	0:36.13	-5
		Paul Hamblin		2000m	2000m	(0:14.48)	(0:11.80)	(0:12.21)	(0:12.57)	(0:12.55)	(0:12.71)	(0:12.38)		
6	8	BAMBALAM	4	64.6	0:11.24	2:17.51 [6]	2:03.52 [2]	1:52.28 [1]	1:40.16 [1]	1:27.24 [1]	1:14.59 [1]	1:01.97 [1]	0:37.17	-1
		Georgina Cartwright		2000m	2000m	(0:13.99)	(0:11.24)	(0:12.12)	(0:12.92)	(0:12.65)	(0:12.62)	(0:12.53)		
7	7	GENERAL BARCA	6	62.2	0:11.74	2:18.17 [7]	2:03.33 [6]	1:51.59 [7]	1:39.43 [6]	1:26.80 [6]	1:14.32 [7]	1:01.63 [7]	0:37.11	+1
		Micheal Hellyer		600m	2000m	(0:14.84)	(0:11.74)	(0:12.16)	(0:12.63)	(0:12.48)	(0:12.69)	(0:12.37)		

Scratched: Highland Hill (#2)

Report Created: Fri 27 December 2024 14:06 GMT (Note: Timing is based on position data)

[] Ranking at each section and finish:---- No data available at this sectionNo data available

SCN Saddle cloth number
DNF Did not finish
DNT Did not track





## Race 1: SCHWEPPES BENCHMARK 68 Handicap - 2190m



27 December 2024 - 13:29

Track Rating: Good 4, Weather: Fine, Rail Position: +7m Entire

Sectio Field 1						800m 0:48.34 (0:12.27)	600m 0:36.07 (0:11.87)	400m 0:24.20 (0:12.02)	200m 0:12.18 (0:12.18)		Last 600m 0:36.07	
Rank	TAB	Horse/Jockey	Barrier	Top Speed [km/h]	Fastest Section					Margin		Distance Travelled [m]
1	4	VERMEER	1	63.3	0:11.55	0:47.97 [3]	0:35.73 [4]	0:23.92 [4]	0:12.11 [2]	2:16.41	0:35.73	
		Mark Du Plessis		2000m	2000m	(0:12.24)	(0:11.81)	(0:11.81)	(0:12.11)			
2	5	CLASSIQUE GAL	3	63.0	0:11.73	0:47.90 [4]	0:35.81 [3]	0:23.93 [3]	0:12.06 [3]	0.07L	0:35.81	+6
		Samantha Collett		2000m	2000m	(0:12.09)	(0:11.88)	(0:11.87)	(0:12.06)			
3	3	VENTUROUS	5	63.1	0:11.63	0:48.23 [2]	0:36.02 [2]	0:24.24 [1]	0:12.22 [1]	0.22L	0:36.02	+4
		Cejay Graham		Overall	2000m	(0:12.21)	(0:11.78)	(0:12.02)	(0:12.22)			
4	6	DEL CAMPO	7	62.2	0:11.69	0:48.00 [6]	0:35.92 [5]	0:24.05 [5]	0:12.10 [5]	2L	0:35.92	+6
		Kenji Yoshida		2000m	2000m	(0:12.08)	(0:11.87)	(0:11.95)	(0:12.10)			
5	1	TAPPY'S LAD	2	62.8	0:11.80	0:48.32 [5]	0:36.13 [6]	0:24.16 [6]	0:12.09 [6]	3.6L	0:36.13	-5
		Paul Hamblin		2000m	2000m	(0:12.19)	(0:11.97)	(0:12.07)	(0:12.09)			
6	8	BAMBALAM	4	64.6	0:11.24	0:49.44 [1]	0:37.17 [1]	0:25.22 [2]	0:12.91 [4]	6.48L	0:37.17	-1
		Georgina Cartwright		2000m	2000m	(0:12.27)	(0:11.95)	(0:12.31)	(0:12.91)			
7	7	GENERAL BARCA	6	62.2	0:11.74	0:49.26 [7]	0:37.11 [7]	0:25.26 [7]	0:13.05 [7]	10.36L	0:37.11	+1
		Micheal Hellyer		600m	2000m	(0:12.15)	(0:11.85)	(0:12.21)	(0:13.05)			

Scratched: Highland Hill (#2)

Report Created: Fri 27 December 2024 14:06 GMT (Note: Timing is based on position data)



SCN Saddle cloth number
DNF Did not finish
DNT Did not track





# Horse/Jockey Name Final Rank 1 Fastest Section Time (Section) Top Speed [km/h] (Section) Race State Vermeer 0:11.55 (2000m) 63.3 (2000m) Finished



## **Ipswich QLD Professional**

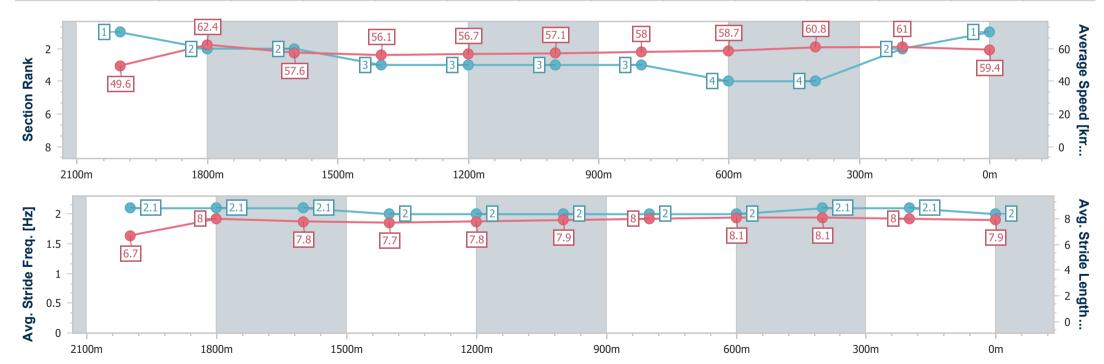
Race 1: SCHWEPPES BENCHMARK 68 Handicap - 2190m



27 December 2024 - 13:29

Track Rating: Good 4, Weather: Fine, Rail Position: +7m Entire

Section	Overall	2000m	1800m	1600m	1400m	1200m	1000m	800m	600m	400m	200m	
Section Times	2:16.41 [1] (0:13.83)	2:02.58 [1] (0:11.55)	1:51.03 [2] (0:12.46)	1:38.57 [2] (0:12.84)	1:25.73 [3] (0:12.68)	1:13.05 [3] (0:12.67)	1:00.38 [3] (0:12.41)	0:47.97 [3] (0:12.24)	0:35.73 [4] (0:11.81)	0:23.92 [4] (0:11.81)	0:12.11 [2] (0:12.11)	
Average Speed [km/h]	49.6	62.4	57.6	56.1	56.7	57.1	58.0	58.7	60.8	61.0	59.4	
Top Speed [km/h]	62.6	63.3	60.4	57.4	57.5	58.1	58.5	60.6	61.6	62.1	61.1	
Avg. Dist. to Rail [m]	0.6	0.6	0.4	0.2	0.2	0.4	0.3	0.6	0.5	0.6	1.2	
Avg. Stride Freq. [Hz]	2.1	2.1	2.1	2.0	2.0	2.0	2.0	2.0	2.1	2.1	2.0	
Avg. Stride Length [m]	6.7	8.0	7.8	7.7	7.8	7.9	8.0	8.1	8.1	8.0	7.9	



Report Created: Fri 27 December 2024 14:06 GMT+10

[] Ranking at each section and finish

-:--- No data available at this section





# Horse/Jockey Name Classique Gal Final Rank 2 Fastest Section Time (Section) Top Speed [km/h] (Section) Race State Classique Gal 0:11.73 (2000m) Finished



## **Ipswich QLD Professional**

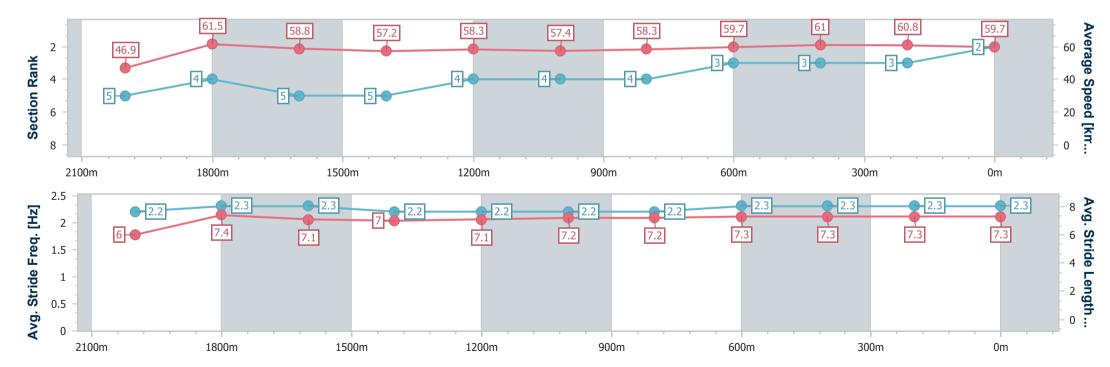
Race 1: SCHWEPPES BENCHMARK 68 Handicap - 2190m



27 December 2024 - 13:29

Track Rating: Good 4, Weather: Fine, Rail Position: +7m Entire

Section	Overall	2000m	1800m	1600m	1400m	1200m	1000m	800m	600m	400m	200m	
Section Times	2:16.42 [2] (0:14.53)	2:01.89 [5] (0:11.73)	1:50.16 [4] (0:12.27)	1:37.89 [5] (0:12.59)	1:25.30 [5] (0:12.40)	1:12.90 [4] (0:12.63)	1:00.27 [4] (0:12.37)	0:47.90 [4] (0:12.09)	0:35.81 [3] (0:11.88)	0:23.93 [3] (0:11.87)	0:12.06 [3] (0:12.06)	
Average Speed [km/h]	46.9	61.5	58.8	57.2	58.3	57.4	58.3	59.7	61.0	60.8	59.7	
Top Speed [km/h]	60.0	63.0	60.5	58.4	58.8	58.8	59.0	61.1	61.7	62.1	61.3	
Avg. Dist. to Rail [m]	1.1	0.5	0.5	0.5	0.8	0.9	0.7	0.7	1.1	2.0	2.5	
Avg. Stride Freq. [Hz]	2.2	2.3	2.3	2.2	2.2	2.2	2.2	2.3	2.3	2.3	2.3	
Avg. Stride Length [m]	6.0	7.4	7.1	7.0	7.1	7.2	7.2	7.3	7.3	7.3	7.3	



Report Created: Fri 27 December 2024 14:06 GMT+10

[] Ranking at each section and finish

-:--- No data available at this section

NA No data available



Page 4/9



# Horse/Jockey Name Final Rank Fastest Section Time (Section) Top Speed [km/h] (Section) Race State Venturous 0:11.63 (2000m) 63.1 (Overall) Finished



## **Ipswich QLD Professional**

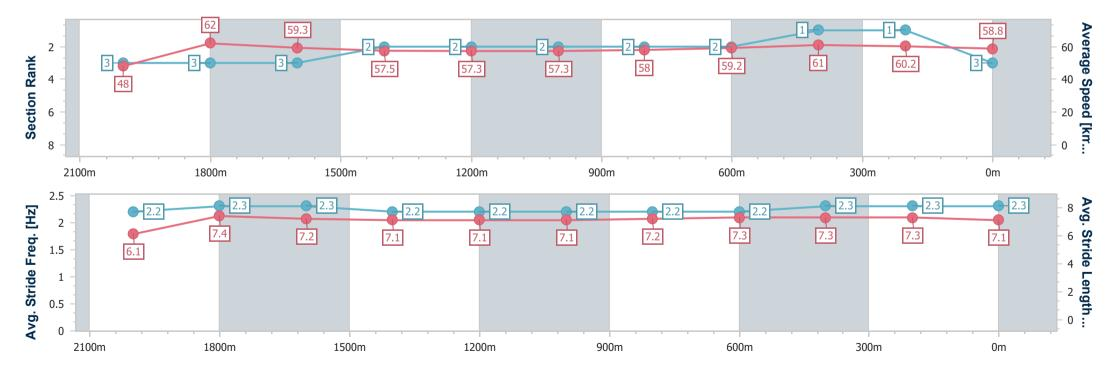
Race 1: SCHWEPPES BENCHMARK 68 Handicap - 2190m



27 December 2024 - 13:29

Track Rating: Good 4, Weather: Fine, Rail Position: +7m Entire

Section	Overall	2000m	1800m	1600m	1400m	1200m	1000m	800m	600m	400m	200m	
Section Times	2:16.45 [3] (0:14.27)	2:02.18 [3] (0:11.63)	1:50.55 [3] (0:12.15)	1:38.40 [3] (0:12.54)	1:25.86 [2] (0:12.61)	1:13.25 [2] (0:12.63)	1:00.62 [2] (0:12.39)	0:48.23 [2] (0:12.21)	0:36.02 [2] (0:11.78)	0:24.24 [1] (0:12.02)	0:12.22 [1] (0:12.22)	
Average Speed [km/h]	48.0	62.0	59.3	57.5	57.3	57.3	58.0	59.2	61.0	60.2	58.8	
Top Speed [km/h]	63.1	62.3	60.8	58.9	58.5	57.9	58.6	60.7	61.7	61.1	59.4	
Avg. Dist. to Rail [m]	4.0	0.7	0.3	1.1	0.6	0.9	0.6	0.2	0.4	0.2	0.5	
Avg. Stride Freq. [Hz]	2.2	2.3	2.3	2.2	2.2	2.2	2.2	2.2	2.3	2.3	2.3	
Avg. Stride Length [m]	6.1	7.4	7.2	7.1	7.1	7.1	7.2	7.3	7.3	7.3	7.1	



Report Created: Fri 27 December 2024 14:06 GMT+10

[] Ranking at each section and finish

-:--- No data available at this section





# Horse/Jockey Name Final Rank Fastest Section Time (Section) Top Speed [km/h] (Section) Race State Del Campo 0:11.69 (2000m) 62.2 (2000m) Finished



## **Ipswich QLD Professional**

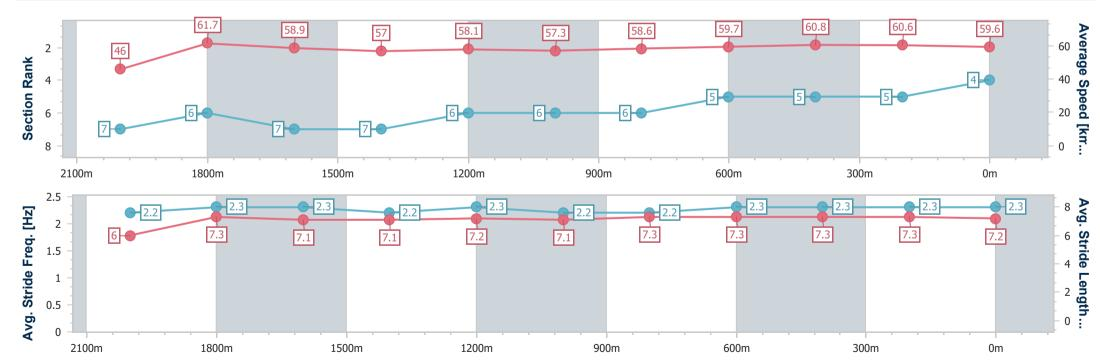
Race 1: SCHWEPPES BENCHMARK 68 Handicap - 2190m



27 December 2024 - 13:29

Track Rating: Good 4, Weather: Fine, Rail Position: +7m Entire

Section	Overall	2000m	1800m	1600m	1400m	1200m	1000m	800m	600m	400m	200m	
Section Times	2:16.75 [4] (0:14.85)	2:01.90 [7] (0:11.69)	1:50.21 [6] (0:12.29)	1:37.92 [7] (0:12.61)	1:25.31 [7] (0:12.38)	1:12.93 [6] (0:12.60)	1:00.33 [6] (0:12.33)	0:48.00 [6] (0:12.08)	0:35.92 [5] (0:11.87)	0:24.05 [5] (0:11.95)	0:12.10 [5] (0:12.10)	
Average Speed [km/h]	46.0	61.7	58.9	57.0	58.1	57.3	58.6	59.7	60.8	60.6	59.6	
Top Speed [km/h]	60.4	62.2	61.5	58.1	58.9	58.3	59.6	61.1	61.7	60.9	60.8	
Avg. Dist. to Rail [m]	4.7	1.1	0.6	0.6	0.7	0.9	0.8	0.3	1.0	1.9	3.2	
Avg. Stride Freq. [Hz]	2.2	2.3	2.3	2.2	2.3	2.2	2.2	2.3	2.3	2.3	2.3	
Avg. Stride Length [m]	6.0	7.3	7.1	7.1	7.2	7.1	7.3	7.3	7.3	7.3	7.2	



Report Created: Fri 27 December 2024 14:06 GMT+10

[] Ranking at each section and finish

-:--- No data available at this section





# Horse/Jockey Name Tappy's Lad Final Rank 5 Fastest Section Time (Section) 0:11.80 (2000m) Top Speed [km/h] (Section) 62.8 (2000m) Race State Finished



## **Ipswich QLD Professional**

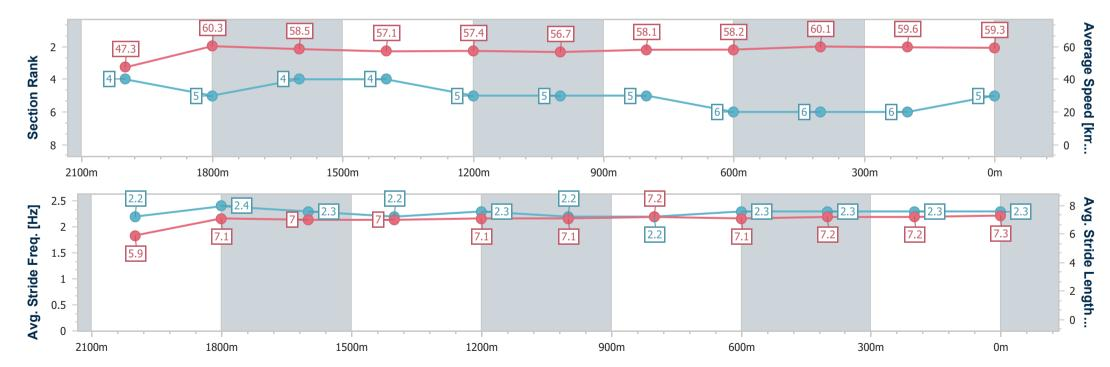
Race 1: SCHWEPPES BENCHMARK 68 Handicap - 2190m



27 December 2024 - 13:29

Track Rating: Good 4, Weather: Fine, Rail Position: +7m Entire

Section	Overall	2000m	1800m	1600m	1400m	1200m	1000m	800m	600m	400m	200m	
Section Times	2:17.02 [5] (0:14.48)	2:02.54 [4] (0:11.80)	1:50.74 [5] (0:12.21)	1:38.53 [4] (0:12.57)	1:25.96 [4] (0:12.55)	1:13.41 [5] (0:12.71)	1:00.70 [5] (0:12.38)	0:48.32 [5] (0:12.19)	0:36.13 [6] (0:11.97)	0:24.16 [6] (0:12.07)	0:12.09 [6] (0:12.09)	
Average Speed [km/h]	47.3	60.3	58.5	57.1	57.4	56.7	58.1	58.2	60.1	59.6	59.3	
Top Speed [km/h]	57.9	62.8	62.3	59.7	58.7	58.3	59.5	60.1	61.4	60.9	61.4	
Avg. Dist. to Rail [m]	0.9	0.7	0.6	0.5	0.2	0.2	0.2	0.5	0.5	0.5	1.2	
Avg. Stride Freq. [Hz]	2.2	2.4	2.3	2.2	2.3	2.2	2.2	2.3	2.3	2.3	2.3	
Avg. Stride Length [m]	5.9	7.1	7.0	7.0	7.1	7.1	7.2	7.1	7.2	7.2	7.3	



Report Created: Fri 27 December 2024 14:06 GMT+10

[] Ranking at each section and finish

-:--- No data available at this section





# Horse/Jockey Name Final Rank 6 Fastest Section Time (Section) Top Speed [km/h] (Section) Race State Bambalam 6 0:11.24 (2000m) Finished



## **Ipswich QLD Professional**

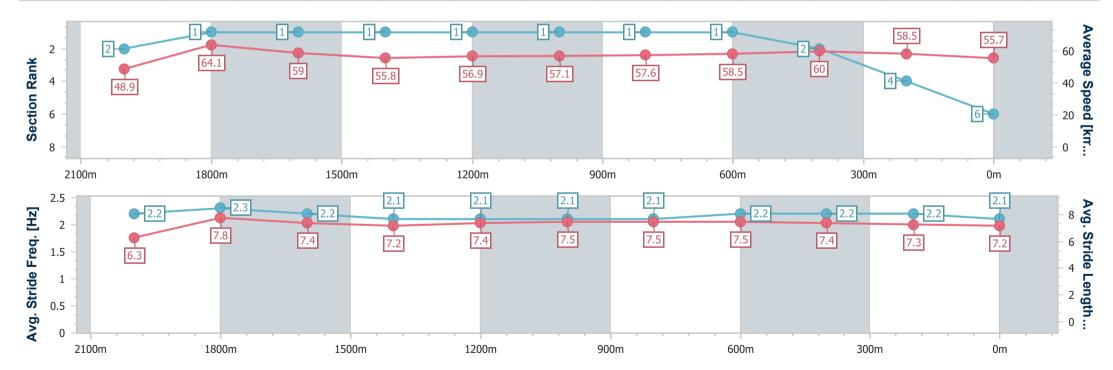
Race 1: SCHWEPPES BENCHMARK 68 Handicap - 2190m



27 December 2024 - 13:29

Track Rating: Good 4, Weather: Fine, Rail Position: +7m Entire

Section	Overall	2000m	1800m	1600m	1400m	1200m	1000m	800m	600m	400m	200m	
Section Times	2:17.51 [6] (0:13.99)	2:03.52 [2] (0:11.24)	1:52.28 [1] (0:12.12)	1:40.16 [1] (0:12.92)	1:27.24 [1] (0:12.65)	1:14.59 [1] (0:12.62)	1:01.97 [1] (0:12.53)	0:49.44 [1] (0:12.27)	0:37.17 [1] (0:11.95)	0:25.22 [2] (0:12.31)	0:12.91 [4] (0:12.91)	
Average Speed [km/h]	48.9	64.1	59.0	55.8	56.9	57.1	57.6	58.5	60.0	58.5	55.7	
Top Speed [km/h]	63.2	64.6	63.6	56.2	57.4	57.8	58.3	60.5	60.8	59.9	57.1	
Avg. Dist. to Rail [m]	2.2	0.4	0.8	1.2	0.4	0.7	0.5	0.3	0.8	1.1	0.9	
Avg. Stride Freq. [Hz]	2.2	2.3	2.2	2.1	2.1	2.1	2.1	2.2	2.2	2.2	2.1	
Avg. Stride Length [m]	6.3	7.8	7.4	7.2	7.4	7.5	7.5	7.5	7.4	7.3	7.2	



Report Created: Fri 27 December 2024 14:06 GMT+10

[] Ranking at each section and finish

-:--- No data available at this section





Horse/Jockey Name	General Barca
Final Rank	7
Fastest Section Time (Section)	0:11.74 (2000m)
Top Speed [km/h] (Section)	62.2 (600m)
Race State	Finished



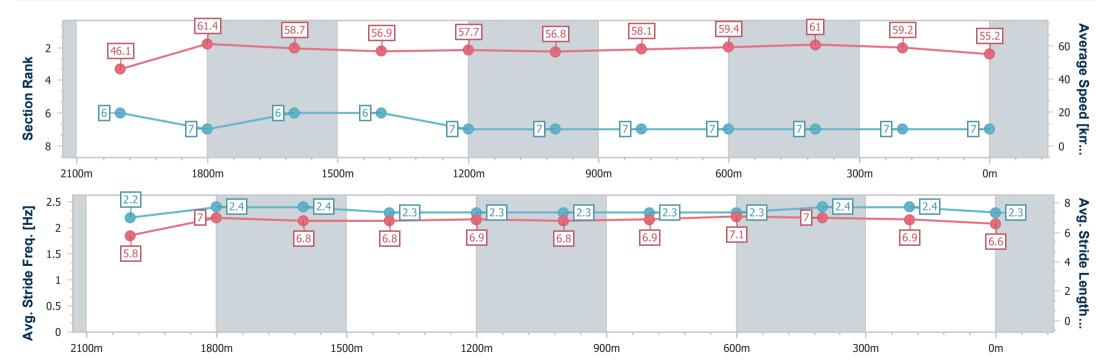
Race 1: SCHWEPPES BENCHMARK 68 Handicap - 2190m



27 December 2024 - 13:29

Track Rating: Good 4, Weather: Fine, Rail Position: +7m Entire

Section	Overall	2000m	1800m	1600m	1400m	1200m	1000m	800m	600m	400m	200m	
Section Times	2:18.17 [7] (0:14.84)	2:03.33 [6] (0:11.74)	1:51.59 [7] (0:12.16)	1:39.43 [6] (0:12.63)	1:26.80 [6] (0:12.48)	1:14.32 [7] (0:12.69)	1:01.63 [7] (0:12.37)	0:49.26 [7] (0:12.15)	0:37.11 [7] (0:11.85)	0:25.26 [7] (0:12.21)	0:13.05 [7] (0:13.05)	
Average Speed [km/h]	46.1	61.4	58.7	56.9	57.7	56.8	58.1	59.4	61.0	59.2	55.2	
Top Speed [km/h]	60.3	61.9	61.6	58.1	59.4	58.0	59.1	61.4	62.2	60.4	58.6	
Avg. Dist. to Rail [m]	3.2	0.4	0.9	0.3	0.2	0.2	0.1	0.5	0.9	1.8	3.4	
Avg. Stride Freq. [Hz]	2.2	2.4	2.4	2.3	2.3	2.3	2.3	2.3	2.4	2.4	2.3	
Avg. Stride Length [m]	5.8	7.0	6.8	6.8	6.9	6.8	6.9	7.1	7.0	6.9	6.6	



Report Created: Fri 27 December 2024 14:06 GMT+10

[] Ranking at each section and finish

-:--- No data available at this section

NA No data available



Page 9/9



# Race 2: GREAT NORTHERN QTIS Two-Year-Old Handicap - 800m



27 December 2024 - 14:04

Track Rating: Good 4, Weather: Fine, Rail Position: +7m Entire

Section Field						Overall 0:46.45 (0:13.65)	600m 0:32.80 (0:10.46)	400m 0:22.34 (0:10.92)	200m 0:11.42 (0:11.42)		Last 600m 0:32.80	
Rank	TAB	Horse/Jockey	Barrier	Top Speed [km/h]	Fastest Section					Margin		Distance Travelled [m]
1	3	MISHANI EXTREME	6	69.5	0:10.47	0:46.45 [1]	0:32.72 [2]	0:22.25 [2]	0:11.42 [1]	0:46.45	0:32.72	
		Olivia Kendal		600m	600m	(0:13.73)	(0:10.47)	(0:10.83)	(0:11.42)			
2	7	MILESTONE	4	69.9	0:10.46	0:46.58 [2]	0:32.93 [1]	0:22.47 [1]	0:11.47 [2]	0.8L	0:32.93	-4
		Heidi Gillie		Overall	600m	(0:13.65)	(0:10.46)	(0:11.00)	(0:11.47)			
3	6	LOVEBUG	5	69.4	0:10.55	0:46.63 [3]	0:32.81 [3]	0:22.26 [3]	0:11.36 [3]	1.08L	0:32.81	-2
		Georgina Cartwright		600m	600m	(0:13.82)	(0:10.55)	(0:10.90)	(0:11.36)			
4	5	MISHANI MOET	9	70.3	0:10.40	0:46.64 [4]	0:32.48 [7]	0:22.08 [6]	0:11.22 [5]	1.14L	0:32.48	+2
		Cejay Graham		600m	600m	(0:14.16)	(0:10.40)	(0:10.86)	(0:11.22)			
5	2	STIKTODASCRYPT	1	70.1	0:10.42	0:46.65 [5]	0:32.63 [4]	0:22.21 [5]	0:11.24 [4]	1.2L	0:32.63	-2
		Jake Molloy		600m	600m	(0:14.02)	(0:10.42)	(0:10.97)	(0:11.24)			
6	4	GOLDARNIE	3	69.3	0:10.55	0:46.71 [6]	0:32.64 [5]	0:22.09 [7]	0:11.27 [6]	1.54L	0:32.64	+0
		Kyle Wilson-Taylor		600m	600m	(0:14.07)	(0:10.55)	(0:10.82)	(0:11.27)			
7	1	RIDENDO	2	69.3	0:10.63	0:47.12 [7]	0:32.84 [9]	0:22.21 [9]	0:11.26 [9]	3.94L	0:32.84	-3
		Jake Bayliss		600m	600m	(0:14.28)	(0:10.63)	(0:10.95)	(0:11.26)			
8	9	HAPPY COFFEE	8	69.1	0:10.56	0:47.24 [8]	0:33.02 [8]	0:22.46 [8]	0:11.47 [8]	4.66L	0:33.02	-1
		Micheal Hellyer		600m	600m	(0:14.22)	(0:10.56)	(0:10.99)	(0:11.47)			
9	8	DESTINYS PINNACLE	7	70.6	0:10.33	0:47.39 [9]	0:33.29 [6]	0:22.96 [4]	0:11.86 [7]	5.53L	0:33.29	+2
		Colleen Krahnen		600m	600m	(0:14.10)	(0:10.33)	(0:11.10)	(0:11.86)			

Report Created: Fri 27 December 2024 14:30 GMT (Note: Timing is based on position data)

[] Ranking at each section and finish
---- No data available at this section

NA

No data available at this section No data available SCN Saddle cloth number
DNF Did not finish
DNT Did not track





# Horse/Jockey Name Mishani Extreme Final Rank 1 Fastest Section Time (Section) 0:10.47 (600m) Top Speed [km/h] (Section) 69.5 (600m) Race State Finished



## **Ipswich QLD Professional**

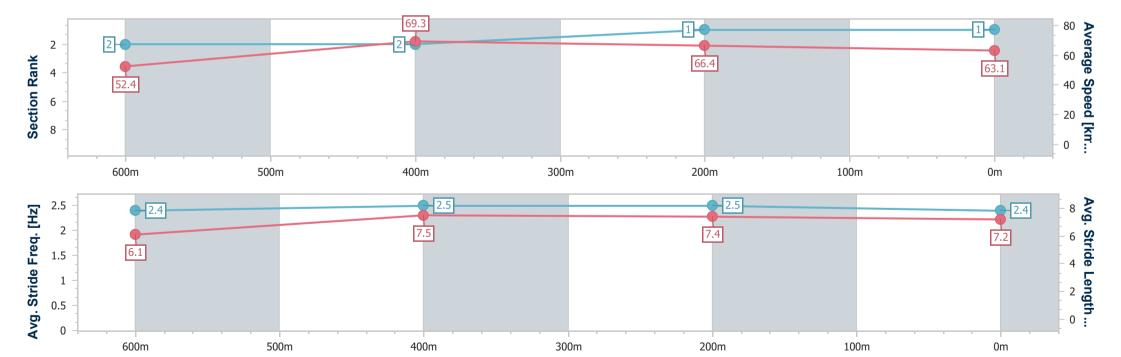
# Race 2: GREAT NORTHERN QTIS Two-Year-Old Handicap - 800m



27 December 2024 - 14:04

Track Rating: Good 4, Weather: Fine, Rail Position: +7m Entire

Section	Overall	600m	400m	200m					
Section Times	0:46.45 [1] (0:13.73)	0:32.72 [2] (0:10.47)	0:22.25 [2] (0:10.83)	0:11.42 [1] (0:11.42)					
Average Speed [km/h]	52.4	69.3	66.4	63.1					
Top Speed [km/h]	68.8	69.5	68.1	64.6					
Avg. Dist. to Rail [m]	4.8	1.5	1.1	3.4					
Avg. Stride Freq. [Hz]	2.4	2.5	2.5	2.4					
Avg. Stride Length [m]	6.1	7.5	7.4	7.2					



Report Created: Fri 27 December 2024 14:30 GMT+10

[] Ranking at each section and finish

-:--- No data available at this section





# Horse/Jockey Name Milestone Final Rank 2 Fastest Section Time (Section) 0:10.46 (600m) Top Speed [km/h] (Section) 69.9 (Overall) Race State Finished



## **Ipswich QLD Professional**

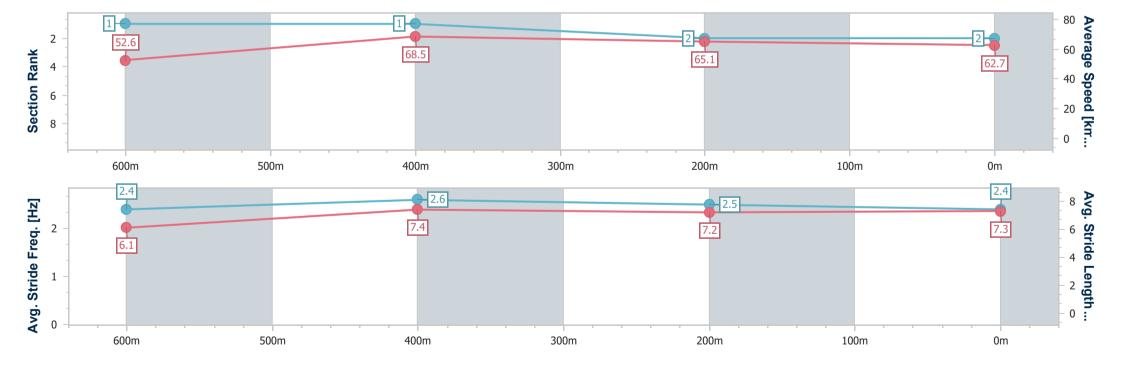
# Race 2: GREAT NORTHERN QTIS Two-Year-Old Handicap - 800m



27 December 2024 - 14:04

Track Rating: Good 4, Weather: Fine, Rail Position: +7m Entire

Section	Overall	600m	400m	200m					
Section Times	0:46.58 [2] (0:13.65)	0:32.93 [1] (0:10.46)	0:22.47 [1] (0:11.00)	0:11.47 [2] (0:11.47)					
Average Speed [km/h]	52.6	68.5	65.1	62.7					
Top Speed [km/h]	69.9	69.9	65.9	64.6					
Avg. Dist. to Rail [m]	1.6	1.5	1.5	1.3					
Avg. Stride Freq. [Hz]	2.4	2.6	2.5	2.4					
Avg. Stride Length [m]	6.1	7.4	7.2	7.3					



Report Created: Fri 27 December 2024 14:30 GMT+10

[] Ranking at each section and finish

-:--- No data available at this section

NA No data available



Page 3/10



Horse/Jockey Name	Lovebug
Final Rank	3
Fastest Section Time (Section)	0:10.55 (600m)
Top Speed [km/h] (Section)	69.4 (600m)
Race State	Finished

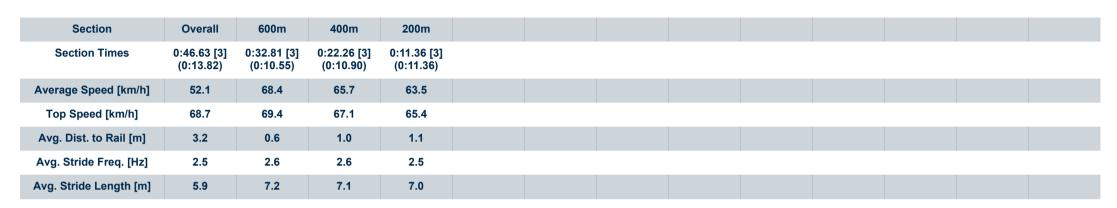


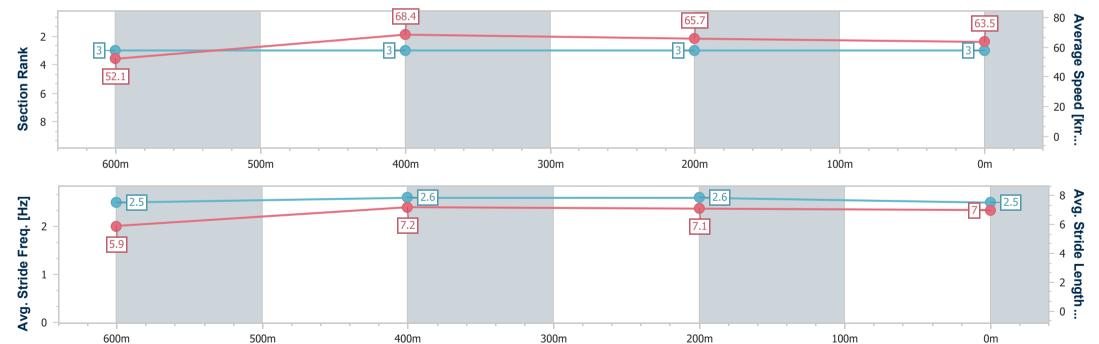
# Race 2: GREAT NORTHERN QTIS Two-Year-Old Handicap - 800m



27 December 2024 - 14:04

Track Rating: Good 4, Weather: Fine, Rail Position: +7m Entire





Report Created: Fri 27 December 2024 14:30 GMT+10

[] Ranking at each section and finish

-:--.- No data available at this section





Horse/Jockey Name	Mishani Moet
Final Rank	4
Fastest Section Time (Section)	0:10.40 (600m)
Top Speed [km/h] (Section)	70.3 (600m)
Race State	Finished



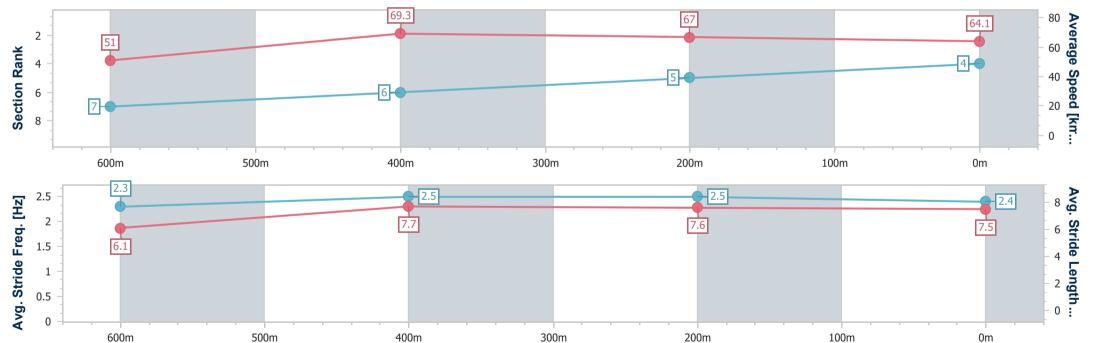
# Race 2: GREAT NORTHERN QTIS Two-Year-Old Handicap - 800m



27 December 2024 - 14:04

Track Rating: Good 4, Weather: Fine, Rail Position: +7m Entire

Section	Overall	600m	400m	200m					
Section Times	0:46.64 [4] (0:14.16)	0:32.48 [7] (0:10.40)	0:22.08 [6] (0:10.86)	0:11.22 [5] (0:11.22)					
Average Speed [km/h]	51.0	69.3	67.0	64.1					
Top Speed [km/h]	68.6	70.3	69.0	65.9					
Avg. Dist. to Rail [m]	5.4	1.4	2.2	5.0					
Avg. Stride Freq. [Hz]	2.3	2.5	2.5	2.4					
Avg. Stride Length [m]	6.1	7.7	7.6	7.5					



Report Created: Fri 27 December 2024 14:30 GMT+10

[] Ranking at each section and finish

-:--- No data available at this section





Horse/Jockey Name	Stiktodascrypt
Final Rank	5
Fastest Section Time (Section)	0:10.42 (600m)
Top Speed [km/h] (Section)	70.1 (600m)
Pace State	Finished

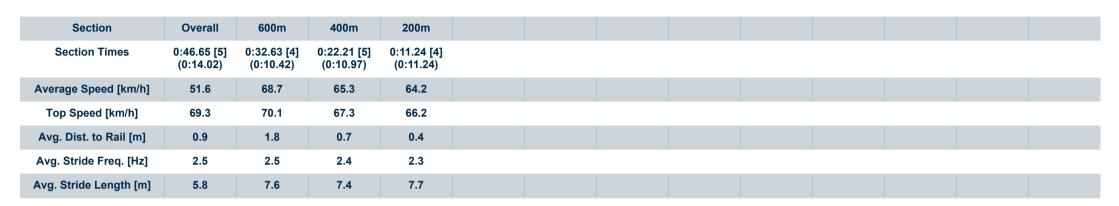


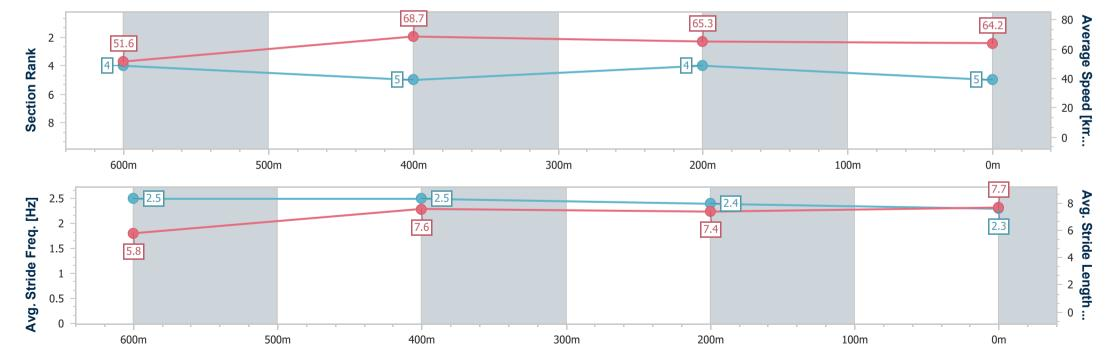
# Race 2: GREAT NORTHERN QTIS Two-Year-Old Handicap - 800m



27 December 2024 - 14:04

Track Rating: Good 4, Weather: Fine, Rail Position: +7m Entire





Report Created: Fri 27 December 2024 14:30 GMT+10

[] Ranking at each section and finish

-:--.- No data available at this section

NA No data available



Page 6/10



Horse/Jockey Name	Goldarnie
Final Rank	6
Fastest Section Time (Section)	0:10.55 (600m)
Top Speed [km/h] (Section)	69.3 (600m)
Pace State	Finished

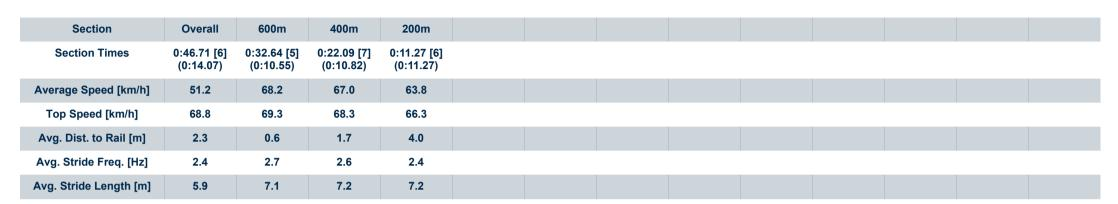


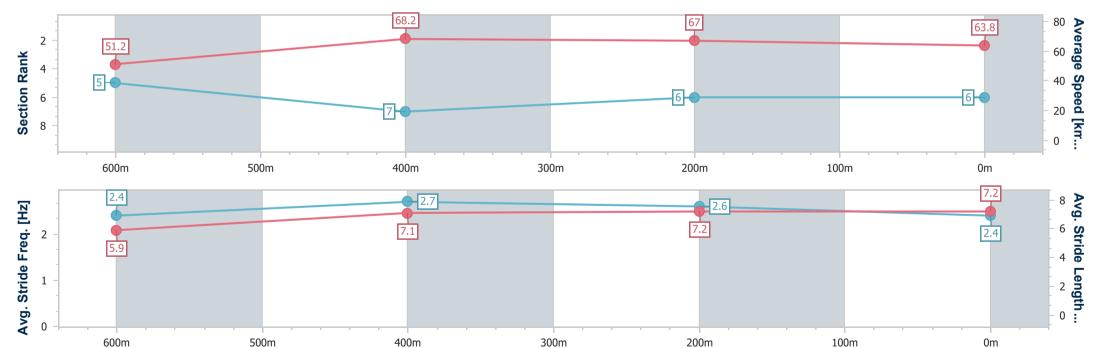
Race 2: GREAT NORTHERN QTIS Two-Year-Old Handicap - 800m



27 December 2024 - 14:04

Track Rating: Good 4, Weather: Fine, Rail Position: +7m Entire





Report Created: Fri 27 December 2024 14:30 GMT+10

[] Ranking at each section and finish

-:--- No data available at this section

NA No data available



Page 7/10



Horse/Jockey Name	Ridendo
Final Rank	7
Fastest Section Time (Section)	0:10.63 (600m)
Top Speed [km/h] (Section)	69.3 (600m)
Race State	Finished

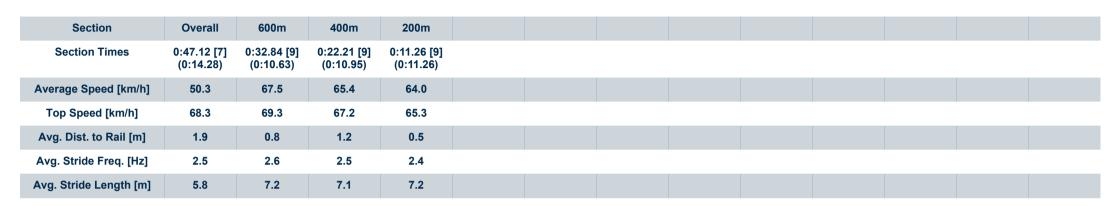


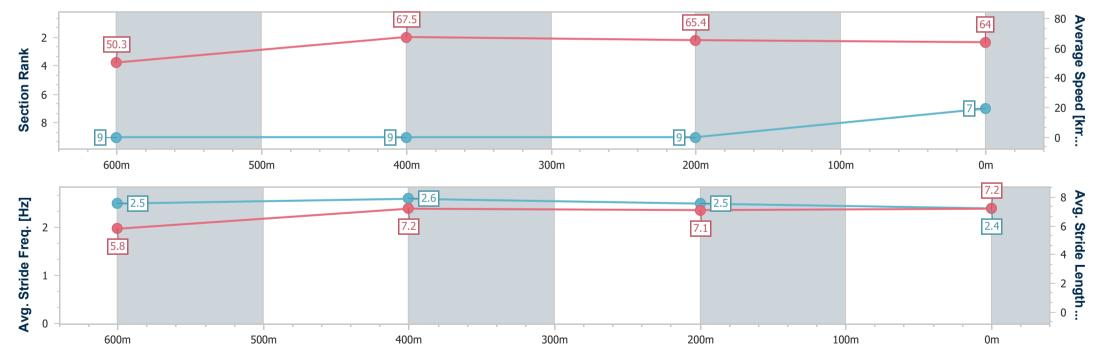
# Race 2: GREAT NORTHERN QTIS Two-Year-Old Handicap - 800m



27 December 2024 - 14:04

Track Rating: Good 4, Weather: Fine, Rail Position: +7m Entire





Report Created: Fri 27 December 2024 14:30 GMT+10

[] Ranking at each section and finish

-:--.- No data available at this section





Horse/Jockey Name	Happy Coffee
Final Rank	8
Fastest Section Time (Section)	0:10.56 (600m)
Top Speed [km/h] (Section)	69.1 (600m)
Race State	Finished



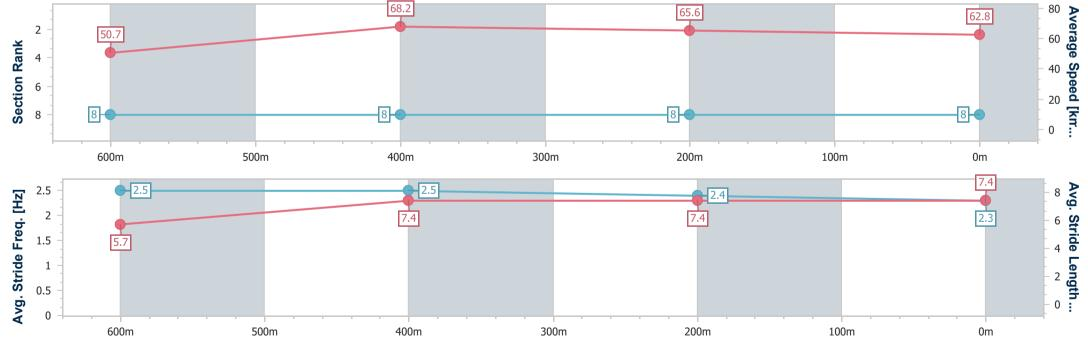
# Race 2: GREAT NORTHERN QTIS Two-Year-Old Handicap - 800m



27 December 2024 - 14:04

Track Rating: Good 4, Weather: Fine, Rail Position: +7m Entire

Continu	Overell	600m	400m	200
Section	Overall	600m	400m	200m
Section Times	0:47.24 [8] (0:14.22)	0:33.02 [8] (0:10.56)	0:22.46 [8] (0:10.99)	0:11.47 [8] (0:11.47)
Average Speed [km/h]	50.7	68.2	65.6	62.8
Top Speed [km/h]	69.1	69.1	67.4	64.0
Avg. Dist. to Rail [m]	4.4	0.7	0.5	3.1
Avg. Stride Freq. [Hz]	2.5	2.5	2.4	2.3
Avg. Stride Length [m]	5.7	7.4	7.4	7.4
				60.2



Report Created: Fri 27 December 2024 14:30 GMT+10

[] Ranking at each section and finish

-:--- No data available at this section

NA No data available



Page 9/10



Horse/Jockey Name	Destinys Pinnacle
Final Rank	9
Fastest Section Time (Section)	0:10.33 (600m)
Top Speed [km/h] (Section)	70.6 (600m)
Race State	Finished

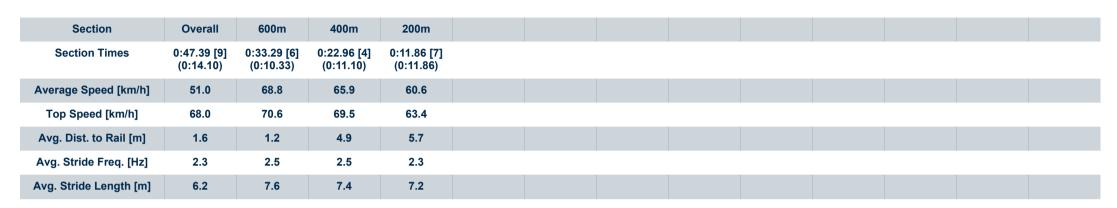


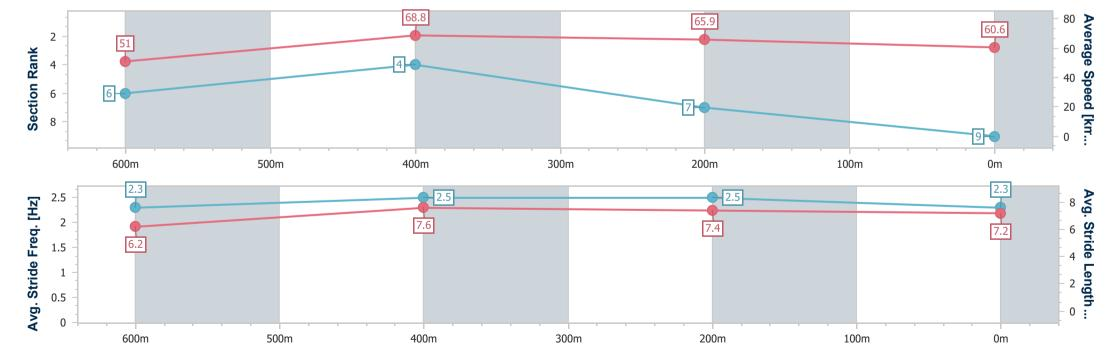
# Race 2: GREAT NORTHERN QTIS Two-Year-Old Handicap - 800m



27 December 2024 - 14:04

Track Rating: Good 4, Weather: Fine, Rail Position: +7m Entire





Report Created: Fri 27 December 2024 14:30 GMT+10

[] Ranking at each section and finish

-:--- No data available at this section





# Race 3: RED BULL AUSTRALIA QTIS Three-Year-Old BENCHMARK 65 Handicap - 800m

Ipswichturfclub

27 December 2024 - 14:44

Track Rating: Good 4, Weather: Fine, Rail Position: +7m Entire

Section Field		s				Overall 0:45.45 (0:13.63)	600m 0:31.82 (0:10.48)	400m 0:21.34 (0:10.43)	200m 0:10.91 (0:10.91)		Last 600m 0:31.82	
Rank	TAI	3 Horse/Jockey	Barrier	Top Speed [km/h]	Fastest Section					Margin		Distance Travelled [m]
1	6	HEARTS ARE BETTER	1	68.9	0:10.48	0:45.45 [1]	0:31.82 [1]	0:21.33 [2]	0:10.85 [2]	0:45.45	0:31.82	
		Damien Thornton		400m	400m	(0:13.63)	(0:10.49)	(0:10.48)	(0:10.85)			
2	4	BONFIRE SPARK	5	69.7	0:10.43	0:45.55 [2]	0:31.87 [2]	0:21.44 [1]	0:11.01 [1]	0.56L	0:31.87	+2
		Madeleine Wishart		400m	600m	(0:13.68)	(0:10.43)	(0:10.43)	(0:11.01)			
3	2	MISHANI ROCK	3	70.3	0:10.51	0:45.69 [3]	0:31.90 [4]	0:21.38 [4]	0:10.87 [3]	1.41L	0:31.90	+3
		Les Tilley		600m	400m	(0:13.79)	(0:10.52)	(0:10.51)	(0:10.87)			
4	7	TAKE A BOW	4	69.6	0:10.45	0:45.83 [4]	0:31.62 [6]	0:21.17 [6]	0:10.61 [5]	2.25L	0:31.62	+1
		Fiona Sandkuhl		600m	600m	(0:14.21)	(0:10.45)	(0:10.56)	(0:10.61)			
5	1	I'LLTELLYOUGO	2	69.2	0:10.54	0:46.53 [5]	0:32.79 [3]	0:22.25 [3]	0:11.32 [4]	6.31L	0:32.79	-1
		Corey Sutherland		Overall	600m	(0:13.74)	(0:10.54)	(0:10.93)	(0:11.32)			
6	8	MISHANI INVINCIBLE	6	69.1	0:10.61	0:46.65 [6]	0:32.78 [5]	0:22.17 [5]	0:11.36 [6]	7.05L	0:32.78	+3
		Olivia Kendal		600m	600m	(0:13.87)	(0:10.61)	(0:10.81)	(0:11.36)			

Scratched: Inazuma Boy (#3), Head Case (#5)



NA





#### Horse/Jockey Name **Hearts Are Better Final Rank Fastest Section Time (Section)** 0:10.48 (400m) Top Speed [km/h] (Section) 68.9 (400m) Race State Finished



#### **Ipswich QLD Professional**

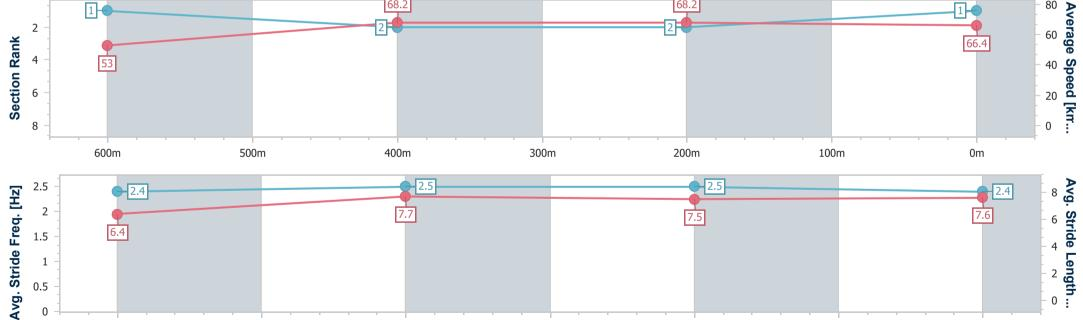
#### Race 3: RED BULL AUSTRALIA QTIS Three-Year-Old BENCHMARK 65 Handicap - 800m



27 December 2024 - 14:44

Track Rating: Good 4, Weather: Fine, Rail Position: +7m Entire

Section	Overall	600m	400m	200m				
Section Times	0:45.45 [1] (0:13.63)	0:31.82 [1] (0:10.49)	0:21.33 [2] (0:10.48)	0:10.85 [2] (0:10.85)				
Average Speed [km/h]	53.0	68.2	68.2	66.4				
Top Speed [km/h]	68.3	68.7	68.9	68.5				
Avg. Dist. to Rail [m]	0.6	1.6	0.9	0.5				
Avg. Stride Freq. [Hz]	2.4	2.5	2.5	2.4				
Avg. Stride Length [m]	6.4	7.7	7.5	7.6				



300m

200m

Report Created: Fri 27 December 2024 15:39 GMT+10

500m

400m

[] Ranking at each section and finish

No data available at this section -0----

600m

No data available NA

0



0m

100m



Horse/Jockey Name	Bonfire Spark
Final Rank	2
Fastest Section Time (Section)	0:10.43 (600m)
Top Speed [km/h] (Section)	69.7 (400m)
Pace State	Finished



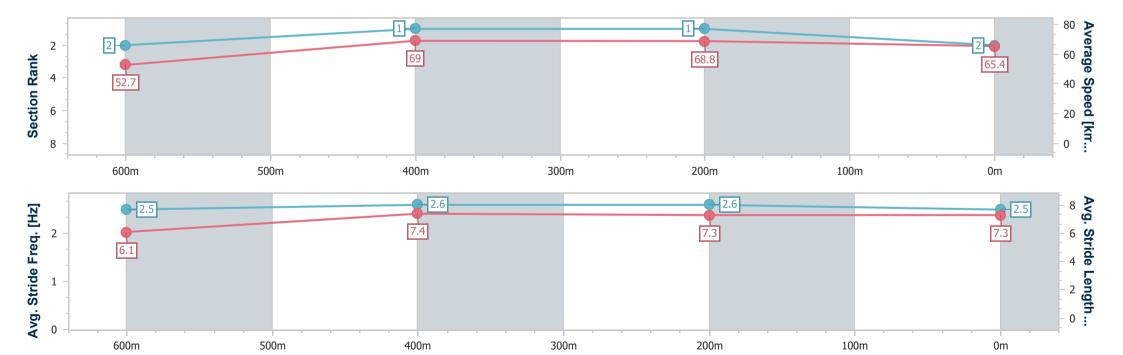
# Race 3: RED BULL AUSTRALIA QTIS Three-Year-Old BENCHMARK 65 Handicap - 800m



27 December 2024 - 14:44

Track Rating: Good 4, Weather: Fine, Rail Position: +7m Entire

Section	Overall	600m	400m	200m					
Section Times	0:45.55 [2] (0:13.68)	0:31.87 [2] (0:10.43)	0:21.44 [1] (0:10.43)	0:11.01 [1] (0:11.01)					
Average Speed [km/h]	52.7	69.0	68.8	65.4					
Top Speed [km/h]	68.4	69.5	69.7	68.0					
Avg. Dist. to Rail [m]	2.7	0.7	1.0	2.1					
Avg. Stride Freq. [Hz]	2.5	2.6	2.6	2.5					
Avg. Stride Length [m]	6.1	7.4	7.3	7.3					



Report Created: Fri 27 December 2024 15:39 GMT+10

[] Ranking at each section and finish

-:--- No data available at this section





#### Horse/Jockey Name Mishani Rock **Final Rank** 3 **Fastest Section Time (Section)** 0:10.51 (400m) Top Speed [km/h] (Section) 70.3 (600m) Race State Finished



### **Ipswich QLD Professional**

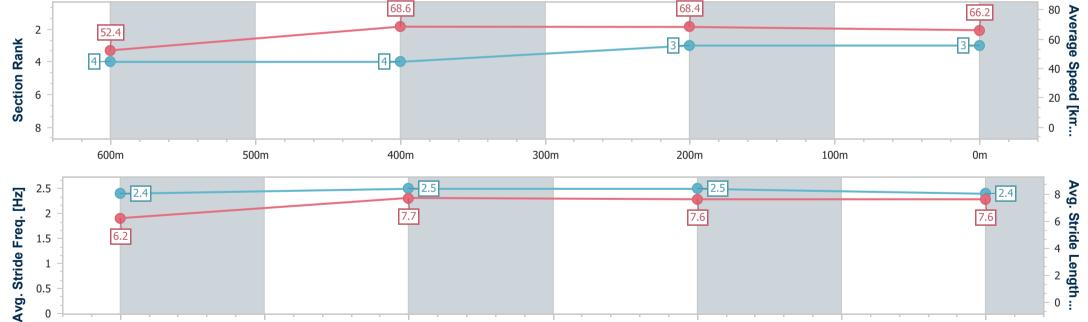
#### Race 3: RED BULL AUSTRALIA QTIS Three-Year-Old BENCHMARK 65 Handicap - 800m



27 December 2024 - 14:44

Track Rating: Good 4, Weather: Fine, Rail Position: +7m Entire

Section	Overall	600m	400m	200m					
Section Times	0:45.69 [3] (0:13.79)	0:31.90 [4] (0:10.52)	0:21.38 [4] (0:10.51)	0:10.87 [3] (0:10.87)					
Average Speed [km/h]	52.4	68.6	68.4	66.2					
Top Speed [km/h]	69.7	70.3	69.7	69.2					
Avg. Dist. to Rail [m]	1.3	0.7	0.8	0.8					
Avg. Stride Freq. [Hz]	2.4	2.5	2.5	2.4					
Avg. Stride Length [m]	6.2	7.7	7.6	7.6					



300m

200m

Report Created: Fri 27 December 2024 15:39 GMT+10

500m

400m

[] Ranking at each section and finish

No data available at this section -0----

600m

No data available NA

0



0m

100m



Horse/Jockey Name	Take A Bow
Final Rank	4
Fastest Section Time (Section)	0:10.45 (600m)
Top Speed [km/h] (Section)	69.6 (600m)
Race State	Finished



200m

#### **Ipswich QLD Professional**

# Race 3: RED BULL AUSTRALIA QTIS Three-Year-Old BENCHMARK 65 Handicap - 800m



27 December 2024 - 14:44

Track Rating: Good 4, Weather: Fine, Rail Position: +7m Entire



300m

Report Created: Fri 27 December 2024 15:39 GMT+10

500m

400m

[] Ranking at each section and finish

-:--.- No data available at this section

600m

NA No data available



0m

100m



Horse/Jockey Name	l'Iltellyougo
Final Rank	5
Fastest Section Time (Section)	0:10.54 (600m)
Top Speed [km/h] (Section)	69.2 (Overall)
Race State	Finished



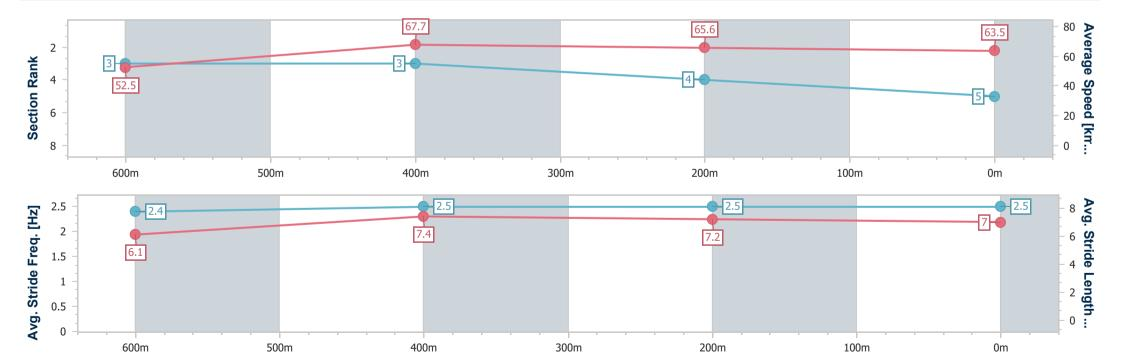
# Race 3: RED BULL AUSTRALIA QTIS Three-Year-Old BENCHMARK 65 Handicap - 800m



27 December 2024 - 14:44

Track Rating: Good 4, Weather: Fine, Rail Position: +7m Entire

Section	Overall	600m	400m	200m					
Section Times	0:46.53 [5] (0:13.74)	0:32.79 [3] (0:10.54)	0:22.25 [3] (0:10.93)	0:11.32 [4] (0:11.32)					
Average Speed [km/h]	52.5	67.7	65.6	63.5					
Top Speed [km/h]	69.2	68.7	67.1	65.9					
Avg. Dist. to Rail [m]	1.3	2.4	1.1	0.7					
Avg. Stride Freq. [Hz]	2.4	2.5	2.5	2.5					
Avg. Stride Length [m]	6.1	7.4	7.2	7.0					



Report Created: Fri 27 December 2024 15:39 GMT+10

[] Ranking at each section and finish

-:--- No data available at this section





Horse/Jockey Name	Mishani Invincible
Final Rank	6
Fastest Section Time (Section)	0:10.61 (600m)
Top Speed [km/h] (Section)	69.1 (600m)
Race State	Finished

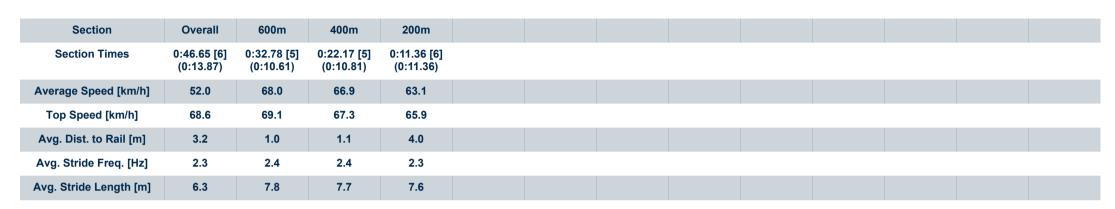


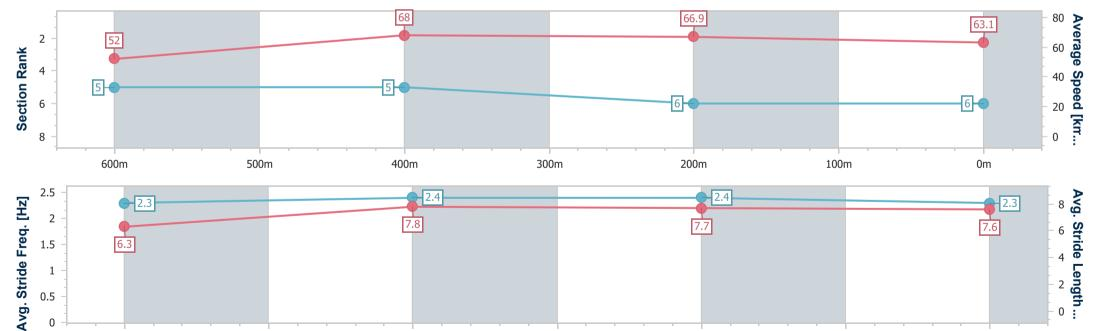
#### Race 3: RED BULL AUSTRALIA QTIS Three-Year-Old BENCHMARK 65 Handicap - 800m



27 December 2024 - 14:44

Track Rating: Good 4, Weather: Fine, Rail Position: +7m Entire





300m

200m

Report Created: Fri 27 December 2024 15:39 GMT+10

500m

400m

[] Ranking at each section and finish

No data available at this section

600m

NA No data available

0

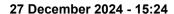


0m

100m



## Race 4: IMPERIAL RACING Class 4 Handicap - 1200m





Track Rating: Good 4, Weather: Fine, Rail Position: +7m Entire

Section Field						Overall 1:10.14 (0:13.76)	1000m 0:56.38 (0:11.11)	800m 0:45.27 (0:11.32)	600m 0:33.95 (0:11.28)	400m 0:22.67 (0:11.18)	200m 0:11.49 (0:11.49)		Last 600m 0:33.95	
Rank	TAB	Horse/Jockey	Barrier	Top Speed [km/h]	Fastest Section							Margin		Distance Travelled [m]
1	4	THE FIXER	1	66.0	0:11.11	1:10.14 [1]	0:56.38 [1]	0:45.27 [1]	0:33.95 [1]	0:22.67 [1]	0:11.49 [1]	1:10.14	0:33.95	
		Jake Bayliss		Overall	1000m	(0:13.76)	(0:11.11)	(0:11.32)	(0:11.28)	(0:11.18)	(0:11.49)			
2	2	I SEE YOU COMING	4	66.5	0:11.05	1:10.29 [2]	0:56.26 [3]	0:45.10 [4]	0:33.76 [4]	0:22.56 [3]	0:11.51 [3]	0.89L	0:33.76	+3
		Michael Rodd		400m	400m	(0:14.03)	(0:11.16)	(0:11.34)	(0:11.20)	(0:11.05)	(0:11.51)			
3	5	COMMAND APPROVED	2	66.6	0:11.18	1:10.36 [3]	0:56.58 [2]	0:45.40 [2]	0:34.05 [2]	0:22.83 [2]	0:11.61 [2]	1.28L	0:34.05	+1
		Chelsea Baker		400m	1000m	(0:13.78)	(0:11.18)	(0:11.35)	(0:11.22)	(0:11.22)	(0:11.61)			
4	6	JUKEBOX GLOW	3	66.7	0:10.95	1:10.90 [4]	0:56.76 [4]	0:45.81 [3]	0:34.38 [3]	0:23.09 [4]	0:11.76 [4]	4.46L	0:34.38	+0
		Georgina Cartwright		1000m	1000m	(0:14.14)	(0:10.95)	(0:11.43)	(0:11.29)	(0:11.33)	(0:11.76)			

Scratched: Zelgaria (#1), Maid To Fit (#3), Worthy Essgee (#7), Almighty Rising (#8)







# Horse/Jockey Name The Fixer Final Rank 1 Fastest Section Time (Section) Top Speed [km/h] (Section) Race State The Fixer 0:11.11 (1000m) Finished



## **Ipswich QLD Professional**

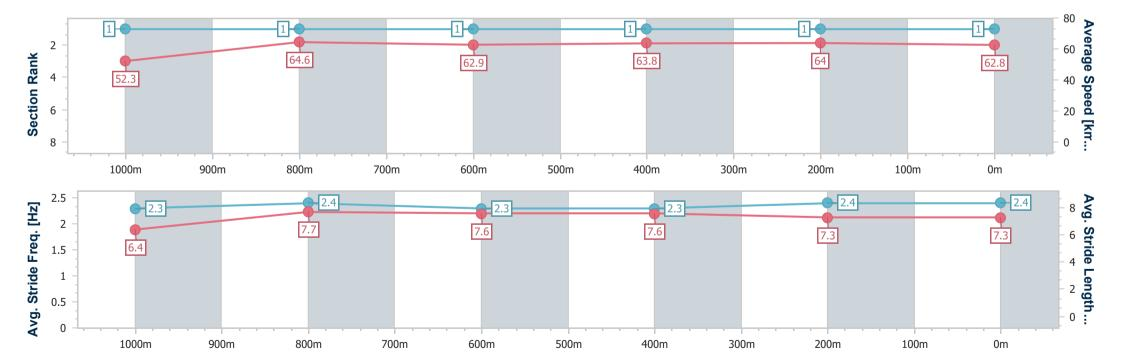
# Race 4: IMPERIAL RACING Class 4 Handicap - 1200m



27 December 2024 - 15:24

Track Rating: Good 4, Weather: Fine, Rail Position: +7m Entire

Section	Overall	1000m	800m	600m	400m	200m
Section Times	1:10.14 [1] (0:13.76)	0:56.38 [1] (0:11.11)	0:45.27 [1] (0:11.32)	0:33.95 [1] (0:11.28)	0:22.67 [1] (0:11.18)	0:11.49 [1] (0:11.49)
Average Speed [km/h]	52.3	64.6	62.9	63.8	64.0	62.8
Top Speed [km/h]	66.0	65.9	63.9	64.8	65.6	64.1
Avg. Dist. to Rail [m]	0.5	1.9	2.6	0.8	1.3	1.1
Avg. Stride Freq. [Hz]	2.3	2.4	2.3	2.3	2.4	2.4
Avg. Stride Length [m]	6.4	7.7	7.6	7.6	7.3	7.3



Report Created: Fri 27 December 2024 15:47 GMT+10

[] Ranking at each section and finish

-:--- No data available at this section





# Horse/Jockey Name I See You Coming Final Rank 2 Fastest Section Time (Section) 0:11.05 (400m) Top Speed [km/h] (Section) 66.5 (400m) Race State Finished



## **Ipswich QLD Professional**

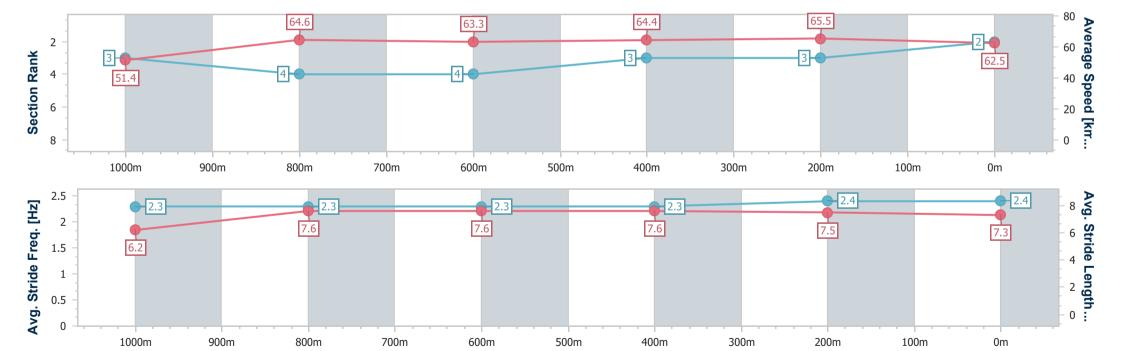
Race 4: IMPERIAL RACING Class 4 Handicap - 1200m



27 December 2024 - 15:24

Track Rating: Good 4, Weather: Fine, Rail Position: +7m Entire

Section	Overall	1000m	800m	600m	400m	200m
Section Times	1:10.29 [2] (0:14.03)	0:56.26 [3] (0:11.16)	0:45.10 [4] (0:11.34)	0:33.76 [4] (0:11.20)	0:22.56 [3] (0:11.05)	0:11.51 [3] (0:11.51)
Average Speed [km/h]	51.4	64.6	63.3	64.4	65.5	62.5
Top Speed [km/h]	66.2	66.0	64.2	65.5	66.5	66.0
Avg. Dist. to Rail [m]	3.9	0.4	0.5	0.4	2.2	4.2
Avg. Stride Freq. [Hz]	2.3	2.3	2.3	2.3	2.4	2.4
Avg. Stride Length [m]	6.2	7.6	7.6	7.6	7.5	7.3



Report Created: Fri 27 December 2024 15:47 GMT+10

[] Ranking at each section and finish

-:--- No data available at this section





# Horse/Jockey Name Command Approved Final Rank 3 Fastest Section Time (Section) 0:11.18 (1000m) Top Speed [km/h] (Section) 66.6 (400m) Race State Finished



## **Ipswich QLD Professional**

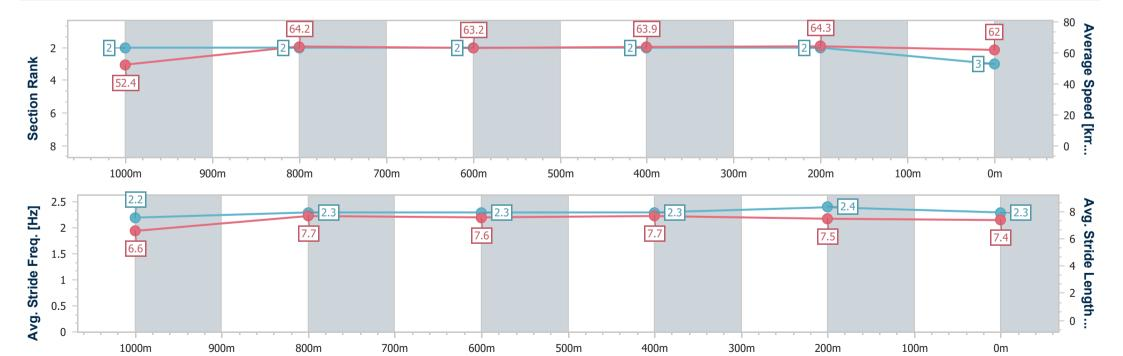
## Race 4: IMPERIAL RACING Class 4 Handicap - 1200m



27 December 2024 - 15:24

Track Rating: Good 4, Weather: Fine, Rail Position: +7m Entire

Section	Overall	1000m	800m	600m	400m	200m				
Section Times	1:10.36 [3] (0:13.78)	0:56.58 [2] (0:11.18)	0:45.40 [2] (0:11.35)	0:34.05 [2] (0:11.22)	0:22.83 [2] (0:11.22)	0:11.61 [2] (0:11.61)				
Average Speed [km/h]	52.4	64.2	63.2	63.9	64.3	62.0				
Top Speed [km/h]	66.0	66.0	64.1	65.4	66.6	64.2				
Avg. Dist. to Rail [m]	2.9	0.5	1.3	0.9	1.5	3.8				
Avg. Stride Freq. [Hz]	2.2	2.3	2.3	2.3	2.4	2.3				
Avg. Stride Length [m]	6.6	7.7	7.6	7.7	7.5	7.4				



Report Created: Fri 27 December 2024 15:47 GMT+10

[] Ranking at each section and finish

-:--- No data available at this section





# Horse/Jockey Name Final Rank Fastest Section Time (Section) Top Speed [km/h] (Section) Race State Jukebox Glow 6.7 (1000m) Finished



## **Ipswich QLD Professional**

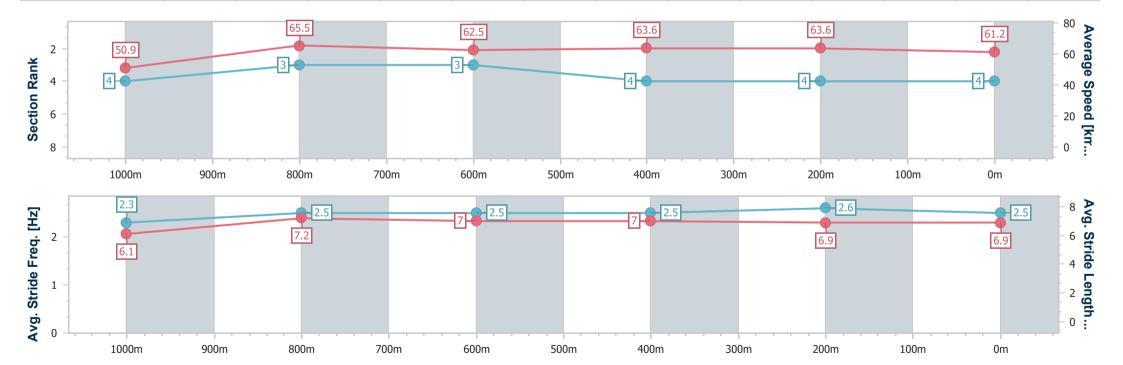
## Race 4: IMPERIAL RACING Class 4 Handicap - 1200m



27 December 2024 - 15:24

Track Rating: Good 4, Weather: Fine, Rail Position: +7m Entire

Section	Overall	1000m	800m	600m	400m	200m			
Section Times	1:10.90 [4] (0:14.14)	0:56.76 [4] (0:10.95)	0:45.81 [3] (0:11.43)	0:34.38 [3] (0:11.29)	0:23.09 [4] (0:11.33)	0:11.76 [4] (0:11.76)			
Average Speed [km/h]	50.9	65.5	62.5	63.6	63.6	61.2			
Top Speed [km/h]	66.7	66.7	64.5	65.7	65.9	63.4			
Avg. Dist. to Rail [m]	1.9	1.3	1.2	1.6	0.9	2.5			
Avg. Stride Freq. [Hz]	2.3	2.5	2.5	2.5	2.6	2.5			
Avg. Stride Length [m]	6.1	7.2	7.0	7.0	6.9	6.9			



Report Created: Fri 27 December 2024 15:47 GMT+10

[] Ranking at each section and finish

-:--- No data available at this section





### Race 5: BARRIER REEF POOLS Maiden Plate - 1200m





Track Rating: Good 4, Weather: Fine, Rail Position: +7m Entire

n imes					Overall 1:09.95 (0:13.30)	1000m 0:56.65 (0:10.82)	800m 0:45.83 (0:11.20)	600m 0:34.63 (0:11.21)	400m 0:23.42 (0:11.47)	200m 0:11.95 (0:11.95)		Last 600m 0:34.63	
TAB	Horse/Jockey	Barrier	Top Speed [km/h]	Fastest Section							Margin		Distance Travelled [m]
12	PICKABAE	7	69.1	0:10.82	1:09.95 [1]	0:56.65 [1]	0:45.83 [1]	0:34.63 [1]	0:23.42 [1]	0:11.95 [1]	1:09.95	0:34.63	
	Nikita Beriman		Overall	1000m	(0:13.30)	(0:10.82)	(0:11.20)	(0:11.21)	(0:11.47)	(0:11.95)			
3	KEEP SAFE	3	68.6	0:10.76	1:10.28 [2]	0:56.70 [2]	0:45.94 [3]	0:34.71 [3]	0:23.32 [3]	0:11.79 [2]	1.98L	0:34.71	+0
	Mark Du Plessis		1000m	1000m	(0:13.58)	(0:10.76)	(0:11.23)	(0:11.39)	(0:11.53)	(0:11.79)			
11	MY MISCHKA	4	68.9	0:10.79	1:10.90 [3]	0:57.12 [5]	0:46.33 [5]	0:35.02 [5]	0:23.64 [5]	0:12.14 [4]	5.61L	0:35.02	+0
	Jake Bayliss		1000m	1000m	(0:13.78)	(0:10.79)	(0:11.31)	(0:11.38)	(0:11.50)	(0:12.14)			
5	BOROGORU	1	69.4	0:10.84	1:11.28 [4]	0:57.37 [6]	0:46.53 [6]	0:35.15 [7]	0:23.78 [7]	0:12.21 [6]	7.85L	0:35.15	+2
	Ron Stewart		Overall	1000m	(0:13.91)	(0:10.84)	(0:11.38)	(0:11.37)	(0:11.57)	(0:12.21)			
7	SUGAR ISLAND	6	68.1	0:10.76	1:11.35 [5]	0:57.61 [4]	0:46.85 [4]	0:35.58 [4]	0:24.17 [4]	0:12.47 [5]	8.26L	0:35.58	+4
	Nathan Evans		Overall	1000m	(0:13.74)	(0:10.76)	(0:11.27)	(0:11.41)	(0:11.70)	(0:12.47)			
8	WHAT ARTISTS DO	2	67.9	0:10.80	1:11.48 [6]	0:57.49 [7]	0:46.69 [7]	0:35.42 [6]	0:24.07 [6]	0:12.29 [7]	8.99L	0:35.42	+5
	Angela Jones		Overall	1000m	(0:13.99)	(0:10.80)	(0:11.27)	(0:11.35)	(0:11.78)	(0:12.29)			
9	YOUCOMPLETEME	5	70.7	0:10.57	1:11.57 [7]	0:57.88 [3]	0:47.31 [2]	0:36.13 [2]	0:24.83 [2]	0:12.94 [3]	9.55L	0:36.13	+1
	Justin Huxtable		1000m	1000m	(0:13.69)	(0:10.57)	(0:11.18)	(0:11.30)	(0:11.89)	(0:12.94)			
	TAB 12 3 11 5 7	TAB Horse/Jockey  12 PICKABAE Nikita Beriman  3 KEEP SAFE Mark Du Plessis  11 MY MISCHKA Jake Bayliss  5 BOROGORU Ron Stewart  7 SUGAR ISLAND Nathan Evans  8 WHAT ARTISTS DO Angela Jones  9 YOUCOMPLETEME	TAB Horse/Jockey Barrier  12 PICKABAE 7 Nikita Beriman  3 KEEP SAFE 3 Mark Du Plessis  11 MY MISCHKA 4 Jake Bayliss  5 BOROGORU 1 Ron Stewart  7 SUGAR ISLAND 6 Nathan Evans  8 WHAT ARTISTS DO 2 Angela Jones  9 YOUCOMPLETEME 5	TAB Horse/Jockey         Barrier Top Speed [km/h]           12 PICKABAE         7         69.1           Nikita Beriman         Overall           3 KEEP SAFE Mark Du Plessis         3         68.6           Mark Du Plessis         1000m           11 MY MISCHKA Jake Bayliss         4         68.9           Jake Bayliss         1000m           5 BOROGORU ARON Stewart         1         69.4           Overall         7         SUGAR ISLAND ARTISTS DO Angela Jones         6         68.1           8 WHAT ARTISTS DO Angela Jones         2         67.9           Overall         9         YOUCOMPLETEME         5         70.7	TAB Horse/Jockey  Barrier Top Speed [km/h]  PICKABAE  Nikita Beriman  Neep SAFE  Mark Du Plessis  Nake Bayliss  BOROGORU  Ron Stewart  Sugar ISLAND  Nathan Evans  Mark Du Plessis  Noom  Coverall  Noom  Poverall  Noom  Coverall  Noom  Coverall  Noom  Coverall  Noom  Coverall  Noom  Coverall  Noom  Coverall  Noom  Noom  Coverall  Noom  Coverall  Noom  No	TAB Horse/Jockey  Barrier Top Speed [km/h]  PICKABAE  7 69.1 0:10.82 1:09.95 [1]  Nikita Beriman  Overall 1000m (0:13.30)  KEEP SAFE Mark Du Plessis  1000m 1000m (0:13.58)  11 MY MISCHKA Jake Bayliss  1000m 1000m (0:13.78)  BOROGORU Top Stewart  Overall 1000m (0:13.91)  SUGAR ISLAND For Stewart  Overall 1000m (0:13.74)  WHAT ARTISTS DO Angela Jones  Overall 1000m (0:13.99)  YOUCOMPLETEME Fastest Section  Fastest Section  1:09.95 (0:13.30)  Fastest Section  1:09.95 (0:13.30)  Fastest Section  1:00.82  1:00.93 1:10.28 [2]  MOOM  Overall 1000m  Overall 1000m	TAB Horse/Jockey  Barrier Top Speed [km/h]  PICKABAE  7 69.1 0:10.82 1:09.95 [1] 0:56.65 [1]  Nikita Beriman  Overall 1000m (0:13.30) (0:10.82)  KEEP SAFE  Mark Du Plessis  1000m 1000m (0:13.58) (0:10.76)  MY MISCHKA  Jake Bayliss  1000m 1000m (0:13.78) (0:10.79)  BOROGORU  Ron Stewart  Overall 1000m (0:13.84 1:11.28 [4] 0:57.37 [6]  Ron Stewart  Overall 1000m (0:13.74) (0:10.76)  SUGAR ISLAND  6 68.1 0:10.76 1:11.35 [5] 0:57.61 [4]  Nathan Evans  Overall 1000m (0:13.74) (0:10.76)  WHAT ARTISTS DO  Angela Jones  Overall 1000m (0:13.99) (0:10.80)  9 YOUCOMPLETEME  5 70.7 0:10.57 1:11.57 [7] 0:57.88 [3]	TAB   Horse/Jockey   Barrier   Top Speed   Fastest Section   1:09.95   (0:10.82)   (0:11.20)   (0:11	TAB   Horse/Jockey   Barrier   Top Speed   Fastest   Section   Top Speed   Fastest   Section   Top Speed   Fastest   Section   Top Speed   Fastest   Section   Top Speed   Fastest   Top Speed   Fastest   Section   Top Speed   Fastest   Top Speed   Top Spe	1:09.95	TAB Horse/Jockey   Barrier   Top Speed   Fastest   Top Speed   T		

Scratched: Bring Me Saki (#1), Flying Astern (#2), Superzoom (#4), Makeminemilo (#6), Darling Take Care (#10), Shamiela (#13), Reveillon (#14), Spiritual Rhythm (#15), Vincent (#16), In No Doubt (#17), Luvt

Report Created: Fri 27 December 2024 16:35 GMT (Note: Timing is based on position data)

[] Ranking at each section and finish No data available at this section

SCN Saddle cloth number

DNF DNT

Did not finish





# Horse/Jockey Name Pickabae Final Rank 1 Fastest Section Time (Section) 0:10.82 (1000m) Top Speed [km/h] (Section) 69.1 (Overall) Race State Finished



## **Ipswich QLD Professional**

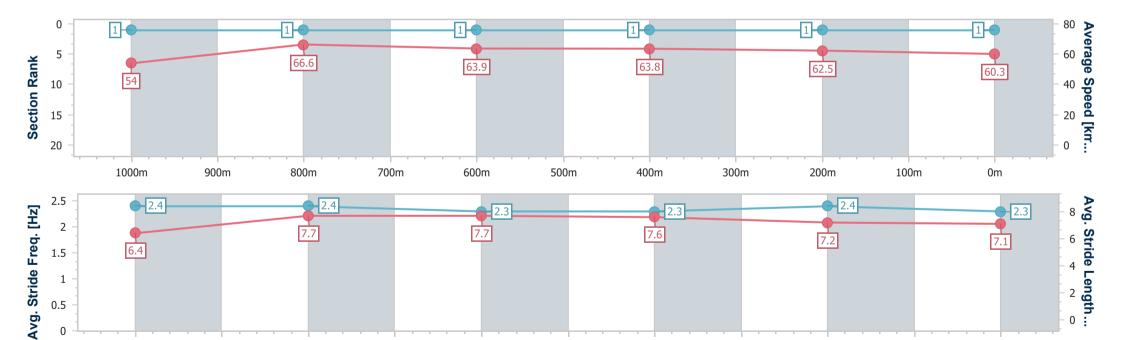
### Race 5: BARRIER REEF POOLS Maiden Plate - 1200m



27 December 2024 - 16:04

Track Rating: Good 4, Weather: Fine, Rail Position: +7m Entire

Section	on	Overall	1000m	800m	600m	400m	200m
Section 1	Times	1:09.95 [1] (0:13.30)	0:56.65 [1] (0:10.82)	0:45.83 [1] (0:11.20)	0:34.63 [1] (0:11.21)	0:23.42 [1] (0:11.47)	0:11.95 [1] (0:11.95)
Average Spe	ed [km/h]	54.0	66.6	63.9	63.8	62.5	60.3
Top Speed	l [km/h]	69.1	68.7	65.2	64.6	63.4	62.5
Avg. Dist. to	Rail [m]	6.3	0.5	1.4	1.6	0.6	0.4
Avg. Stride F	Freq. [Hz]	2.4	2.4	2.3	2.3	2.4	2.3
Avg. Stride L	ength [m]	6.4	7.7	7.7	7.6	7.2	7.1



500m

400m

300m

200m

Report Created: Fri 27 December 2024 16:35 GMT+10

900m

800m

700m

600m

[] Ranking at each section and finish

-:--- No data available at this section

1000m

NA No data available



0m

100m



# Horse/Jockey Name Final Rank 2 Fastest Section Time (Section) Top Speed [km/h] (Section) Race State Keep Safe 0:10.76 (1000m) 68.6 (1000m) Finished



## **Ipswich QLD Professional**

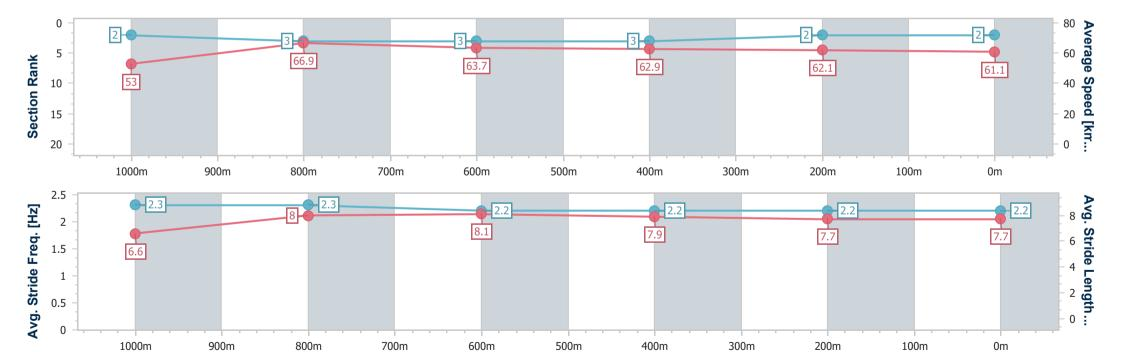
### Race 5: BARRIER REEF POOLS Maiden Plate - 1200m



27 December 2024 - 16:04

Track Rating: Good 4, Weather: Fine, Rail Position: +7m Entire

Section	Overall	1000m	800m	600m	400m	200m
Section Times	1:10.28 [2] (0:13.58)	0:56.70 [2] (0:10.76)	0:45.94 [3] (0:11.23)	0:34.71 [3] (0:11.39)	0:23.32 [3] (0:11.53)	0:11.79 [2] (0:11.79)
Average Speed [km/h]	53.0	66.9	63.7	62.9	62.1	61.1
Top Speed [km/h]	68.5	68.6	64.6	64.6	63.1	62.5
Avg. Dist. to Rail [m]	2.5	0.9	1.8	1.5	1.0	0.6
Avg. Stride Freq. [Hz]	2.3	2.3	2.2	2.2	2.2	2.2
Avg. Stride Length [m]	6.6	8.0	8.1	7.9	7.7	7.7



Report Created: Fri 27 December 2024 16:35 GMT+10

[] Ranking at each section and finish

-:--- No data available at this section





# Horse/Jockey Name My Mischka Final Rank 3 Fastest Section Time (Section) 0:10.79 (1000m) Top Speed [km/h] (Section) 68.9 (1000m) Race State Finished



## **Ipswich QLD Professional**

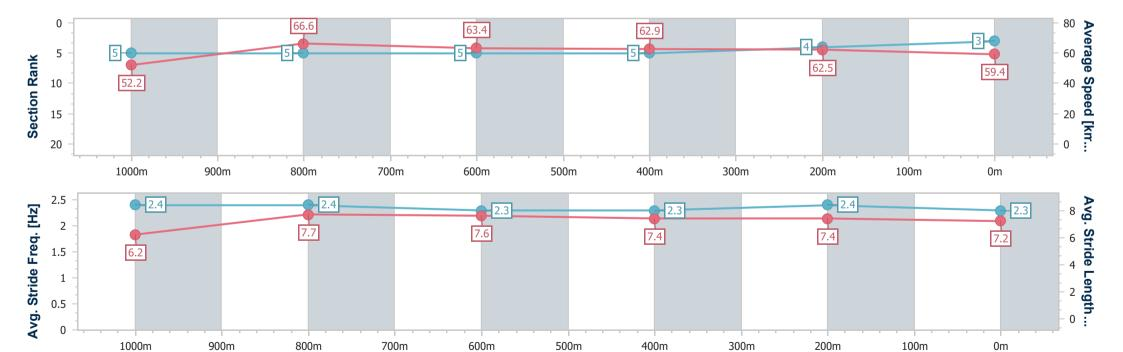
### Race 5: BARRIER REEF POOLS Maiden Plate - 1200m



27 December 2024 - 16:04

Track Rating: Good 4, Weather: Fine, Rail Position: +7m Entire

Section	Overall	1000m	800m	600m	400m	200m
Section Times	1:10.90 [3] (0:13.78)	0:57.12 [5] (0:10.79)	0:46.33 [5] (0:11.31)	0:35.02 [5] (0:11.38)	0:23.64 [5] (0:11.50)	0:12.14 [4] (0:12.14)
Average Speed [km/h]	52.2	66.6	63.4	62.9	62.5	59.4
Top Speed [km/h]	68.9	68.9	64.2	64.7	63.1	61.9
Avg. Dist. to Rail [m]	3.3	0.7	1.7	1.2	1.0	3.5
Avg. Stride Freq. [Hz]	2.4	2.4	2.3	2.3	2.4	2.3
Avg. Stride Length [m]	6.2	7.7	7.6	7.4	7.4	7.2



Report Created: Fri 27 December 2024 16:35 GMT+10

[] Ranking at each section and finish

-:--- No data available at this section





# Horse/Jockey Name Final Rank Fastest Section Time (Section) Top Speed [km/h] (Section) Race State Borogoru 4 0:10.84 (1000m) 69.4 (Overall) Finished



## **Ipswich QLD Professional**

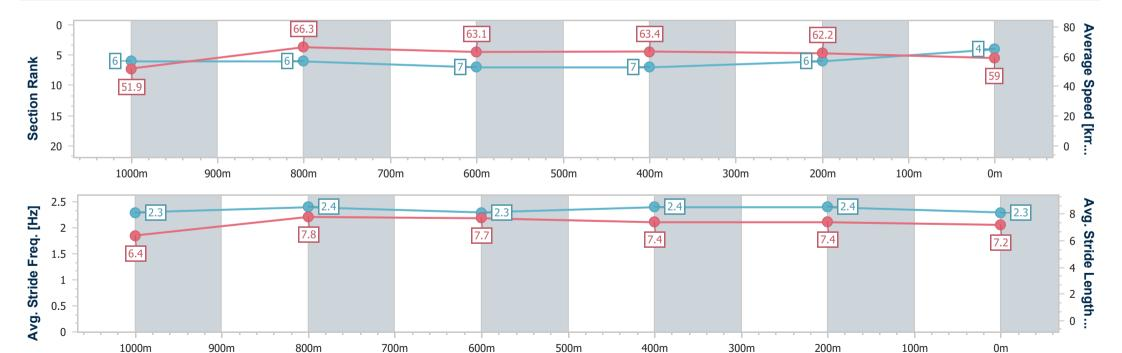
### Race 5: BARRIER REEF POOLS Maiden Plate - 1200m



27 December 2024 - 16:04

Track Rating: Good 4, Weather: Fine, Rail Position: +7m Entire

Section	Overall	1000m	800m	600m	400m	200m
Section Times	1:11.28 [4] (0:13.91)	0:57.37 [6] (0:10.84)	0:46.53 [6] (0:11.38)	0:35.15 [7] (0:11.37)	0:23.78 [7] (0:11.57)	0:12.21 [6] (0:12.21)
Average Speed [km/h]	51.9	66.3	63.1	63.4	62.2	59.0
Top Speed [km/h]	69.4	69.3	64.2	65.2	63.8	60.9
Avg. Dist. to Rail [m]	2.4	0.5	0.9	0.8	1.3	2.9
Avg. Stride Freq. [Hz]	2.3	2.4	2.3	2.4	2.4	2.3
Avg. Stride Length [m]	6.4	7.8	7.7	7.4	7.4	7.2



Report Created: Fri 27 December 2024 16:35 GMT+10

[] Ranking at each section and finish

-:--- No data available at this section





# Horse/Jockey Name Sugar Island Final Rank 5 Fastest Section Time (Section) Top Speed [km/h] (Section) Race State Sugar Island 68.1 (1000m) Finished



#### **Ipswich QLD Professional**

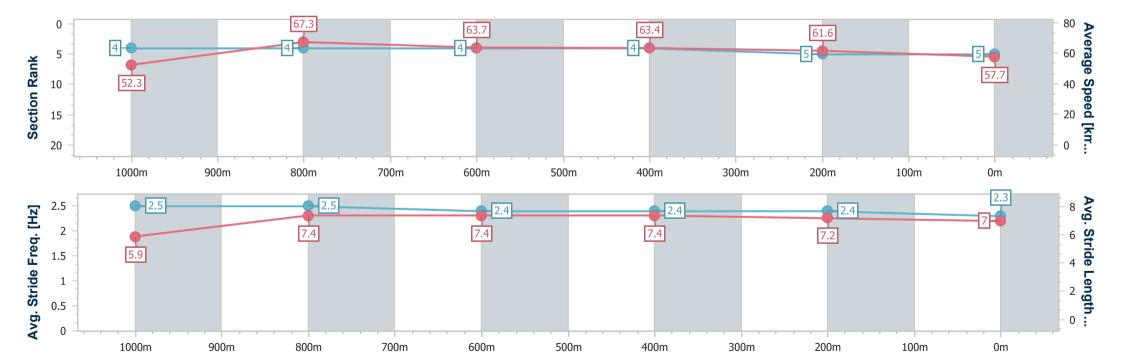
#### Race 5: BARRIER REEF POOLS Maiden Plate - 1200m



27 December 2024 - 16:04

Track Rating: Good 4, Weather: Fine, Rail Position: +7m Entire

Section	Overall	1000m	800m	600m	400m	200m
Section Times	1:11.35 [5] (0:13.74)	0:57.61 [4] (0:10.76)	0:46.85 [4] (0:11.27)	0:35.58 [4] (0:11.41)	0:24.17 [4] (0:11.70)	0:12.47 [5] (0:12.47)
Average Speed [km/h]	52.3	67.3	63.7	63.4	61.6	57.7
Top Speed [km/h]	68.1	68.1	65.4	64.7	62.2	60.1
Avg. Dist. to Rail [m]	6.2	1.7	0.3	0.7	1.3	4.3
Avg. Stride Freq. [Hz]	2.5	2.5	2.4	2.4	2.4	2.3
Avg. Stride Length [m]	5.9	7.4	7.4	7.4	7.2	7.0



Report Created: Fri 27 December 2024 16:35 GMT+10

[] Ranking at each section and finish

-:--- No data available at this section





# Horse/Jockey Name What Artists Do Final Rank 6 Fastest Section Time (Section) 0:10.80 (1000m) Top Speed [km/h] (Section) 67.9 (Overall) Race State Finished



#### **Ipswich QLD Professional**

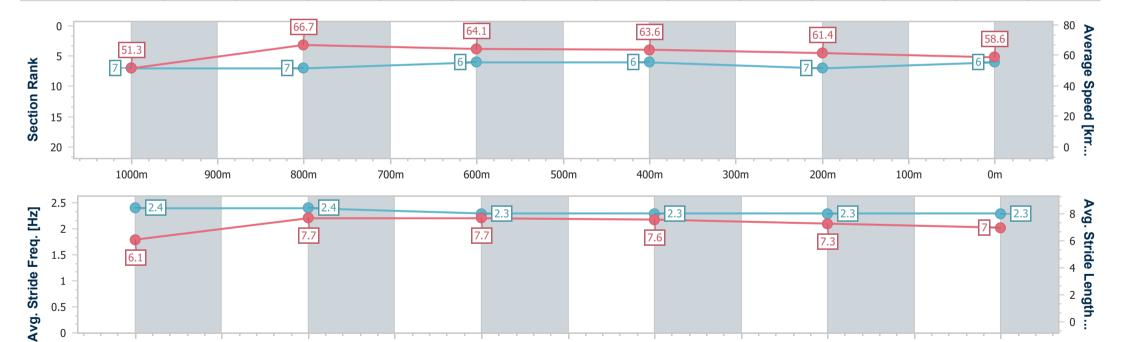
#### Race 5: BARRIER REEF POOLS Maiden Plate - 1200m



27 December 2024 - 16:04

Track Rating: Good 4, Weather: Fine, Rail Position: +7m Entire

Section	Overall	1000m	800m	600m	400m	200m
Section Times	1:11.48 [6] (0:13.99)	0:57.49 [7] (0:10.80)	0:46.69 [7] (0:11.27)	0:35.42 [6] (0:11.35)	0:24.07 [6] (0:11.78)	0:12.29 [7] (0:12.29)
Average Speed [km/h]	51.3	66.7	64.1	63.6	61.4	58.6
Top Speed [km/h]	67.9	67.9	65.3	65.2	62.8	60.7
Avg. Dist. to Rail [m]	3.2	0.6	0.2	0.9	2.7	5.8
Avg. Stride Freq. [Hz]	2.4	2.4	2.3	2.3	2.3	2.3
Avg. Stride Length [m]	6.1	7.7	7.7	7.6	7.3	7.0



500m

400m

300m

200m

Report Created: Fri 27 December 2024 16:35 GMT+10

900m

800m

700m

600m

[] Ranking at each section and finish

-:--- No data available at this section

1000m

NA No data available



0m

100m



# Horse/Jockey Name Final Rank 7 Fastest Section Time (Section) Top Speed [km/h] (Section) Race State Youcompleteme 7 70.7 (1000m) Finished



#### **Ipswich QLD Professional**

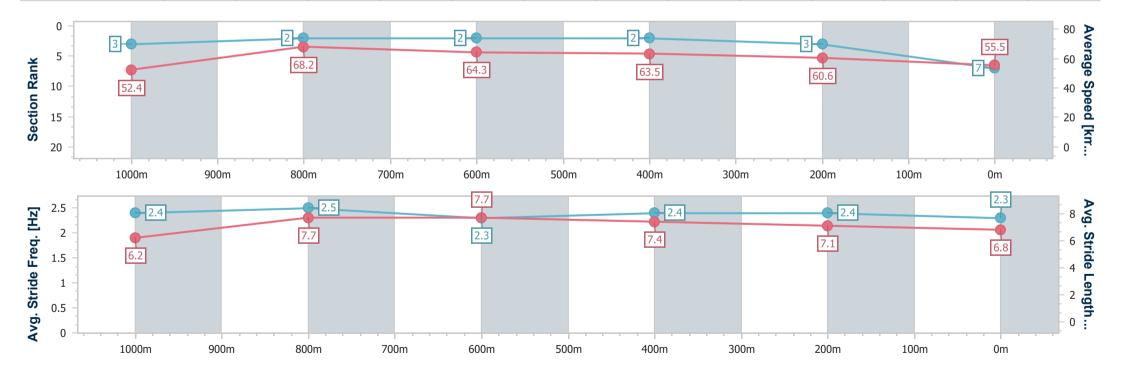
#### Race 5: BARRIER REEF POOLS Maiden Plate - 1200m



27 December 2024 - 16:04

Track Rating: Good 4, Weather: Fine, Rail Position: +7m Entire

Caption	Overell	4000m	900m	600m	400m	200
Section	Overall	1000m	800m	600m	400m	200m
Section Times	1:11.57 [7] (0:13.69)	0:57.88 [3] (0:10.57)	0:47.31 [2] (0:11.18)	0:36.13 [2] (0:11.30)	0:24.83 [2] (0:11.89)	0:12.94 [3] (0:12.94)
Average Speed [km/h]	52.4	68.2	64.3	63.5	60.6	55.5
Top Speed [km/h]	70.5	70.7	65.5	64.5	62.6	59.2
Avg. Dist. to Rail [m]	4.6	0.7	1.0	0.7	0.3	0.8
Avg. Stride Freq. [Hz]	2.4	2.5	2.3	2.4	2.4	2.3
Avg. Stride Length [m]	6.2	7.7	7.7	7.4	7.1	6.8



Report Created: Fri 27 December 2024 16:35 GMT+10

[] Ranking at each section and finish

-:--- No data available at this section





### Race 6: TAB Class 6 Handicap - 1350m





Track Rating: Good 4, Weather: Fine, Rail Position: +7m Entire

Sectio Field 1						Overall 1:19.67 (0:11.13)	1200m 1:08.54 (0:10.99)	1000m 0:57.55 (0:11.34)	800m 0:46.21 (0:11.35)	600m 0:34.86 (0:11.49)	400m 0:23.37 (0:11.52)	Last 600m 0:34.86	
Rank	TAB	Horse/Jockey	Barrier	Top Speed [km/h]	Fastest Section								Distance Travelled [m]
1	5	KIPLING'S JOURNEY	5	66.0	0:11.17	1:19.67 [1]	1:08.42 [2]	0:57.25 [2]	0:45.87 [2]	0:34.53 [2]	0:23.29 [2]	0:34.53	
		Mark Du Plessis		Overall	1200m	(0:11.25)	(0:11.17)	(0:11.38)	(0:11.34)	(0:11.24)	(0:11.44)		
2	3	OUR MAGNUS	3	65.2	0:11.23	1:19.87 [2]	1:08.52 [3]	0:57.29 [3]	0:45.88 [3]	0:34.58 [3]	0:23.33 [4]	0:34.58	-2
		Karl Zechner		600m	1200m	(0:11.35)	(0:11.23)	(0:11.41)	(0:11.30)	(0:11.25)	(0:11.42)		
3	1	SOLAR APEX	6	65.9	0:11.16	1:19.88 [3]	1:08.11 [6]	0:56.93 [5]	0:45.52 [5]	0:34.36 [5]	0:23.19 [5]	0:34.36	+5
		Justin Huxtable		600m	800m	(0:11.77)	(0:11.18)	(0:11.41)	(0:11.16)	(0:11.17)	(0:11.44)		
4	2	COLLEAGUES	2	65.6	0:11.13	1:20.10 [4]	1:08.39 [5]	0:57.05 [6]	0:45.59 [6]	0:34.46 [6]	0:23.27 [6]	0:34.46	-2
		Vlad Duric		800m	800m	(0:11.71)	(0:11.34)	(0:11.46)	(0:11.13)	(0:11.19)	(0:11.46)		
5	8	WHISTLING SPIRIT	4	65.9	0:11.17	1:20.23 [5]	1:08.77 [4]	0:57.54 [4]	0:46.10 [4]	0:34.93 [4]	0:23.75 [3]	0:34.93	+3
		Samantha Collett		600m	800m	(0:11.46)	(0:11.23)	(0:11.44)	(0:11.17)	(0:11.18)	(0:11.58)		
6	4	EVOCATOR	7	66.3	0:11.08	1:20.41 [6]	1:08.37 [7]	0:57.12 [7]	0:45.73 [7]	0:34.65 [7]	0:23.54 [7]	0:34.65	+2
		Cejay Graham		600m	800m	(0:12.04)	(0:11.25)	(0:11.39)	(0:11.08)	(0:11.11)	(0:11.50)		
7	6	ELECTED	1	66.9	0:10.99	1:20.87 [7]	1:09.74 [1]	0:58.75 [1]	0:47.41 [1]	0:36.06 [1]	0:24.57 [1]	0:36.06	-3
		Robbie Dolan	_	1200m	1200m	(0:11.13)	(0:10.99)	(0:11.34)	(0:11.35)	(0:11.49)	(0:11.74)		

Scratched: Bandit (#7)

NA

Report Created: Fri 27 December 2024 17:59 GMT (Note: Timing is based on position data)

[] Ranking at each section and finish .:-..- No data available at this section

No data available

n

SCN Saddle cloth number
DNF Did not finish

DNT

Did not track





#### Race 6: TAB Class 6 Handicap - 1350m





Track Rating: Good 4, Weather: Fine, Rail Position: +7m Entire

Section Field	on Times					200m 0:11.85 (0:11.85)			ist 600m 0:34.86	
Rank	TAB	Horse/Jockey	Barrier	Top Speed [km/h]	Fastest Section		Margin			Distance Travelled [m]
1	5	KIPLING'S JOURNEY	5	66.0	0:11.17	0:11.85 [1]	1:19.67		0:34.53	
		Mark Du Plessis		Overall	1200m	(0:11.85)				
2	3	OUR MAGNUS	3	65.2	0:11.23	0:11.91 [2]	1.19L		0:34.58	-2
		Karl Zechner		600m	1200m	(0:11.91)				
3	1	SOLAR APEX	6	65.9	0:11.16	0:11.75 [5]	1.24L	C	0:34.36	+5
		Justin Huxtable		600m	800m	(0:11.75)				
4	2	COLLEAGUES	2	65.6	0:11.13	0:11.81 [6]	2.53L	C	0:34.46	-2
		Vlad Duric		800m	800m	(0:11.81)				
5	8	WHISTLING SPIRIT	4	65.9	0:11.17	0:12.17 [4]	3.3L	C	0:34.93	+3
		Samantha Collett		600m	800m	(0:12.17)				
6	4	EVOCATOR	7	66.3	0:11.08	0:12.04 [7]	4.35L	C	0:34.65	+2
		Cejay Graham		600m	800m	(0:12.04)				
7	6	ELECTED	1	66.9	0:10.99	0:12.83 [3]	7.06L	C	0:36.06	-3
		Robbie Dolan		1200m	1200m	(0:12.83)				

Scratched: Bandit (#7)

NA

Report Created: Fri 27 December 2024 17:59 GMT (Note: Timing is based on position data)

[] Ranking at each section and finish :--.- No data available at this section

No data available

SCN Saddle cloth number
DNF Did not finish
DNT Did not track





Race State

### Horse/Jockey Name Kipling's Journey Final Rank 1 Fastest Section Time (Section) Top Speed [km/h] (Section) 66.0 (Overall)

Finished



#### **Ipswich QLD Professional**

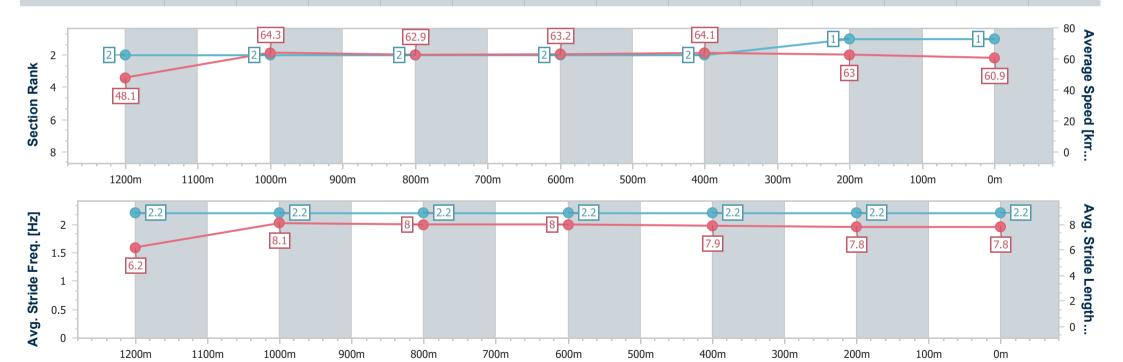
Race 6: TAB Class 6 Handicap - 1350m



27 December 2024 - 16:44

Track Rating: Good 4, Weather: Fine, Rail Position: +7m Entire

Section	Overall	1200m	1000m	800m	600m	400m	200m
Section Times	1:19.67 [1] (0:11.25)	1:08.42 [2] (0:11.17)	0:57.25 [2] (0:11.38)	0:45.87 [2] (0:11.34)	0:34.53 [2] (0:11.24)	0:23.29 [2] (0:11.44)	0:11.85 [1] (0:11.85)
Average Speed [km/h]	48.1	64.3	62.9	63.2	64.1	63.0	60.9
Top Speed [km/h]	66.0	65.4	64.0	64.3	65.2	63.5	63.1
Avg. Dist. to Rail [m]	2.9	0.8	0.7	1.1	0.6	0.8	2.0
Avg. Stride Freq. [Hz]	2.2	2.2	2.2	2.2	2.2	2.2	2.2
Avg. Stride Length [m]	6.2	8.1	8.0	8.0	7.9	7.8	7.8



Report Created: Fri 27 December 2024 17:59 GMT+10

[] Ranking at each section and finish

-:--- No data available at this section





# Horse/Jockey Name Our Magnus Final Rank 2 Fastest Section Time (Section) Top Speed [km/h] (Section) Race State Our Magnus 6 5.2 (600m) Finished



#### **Ipswich QLD Professional**

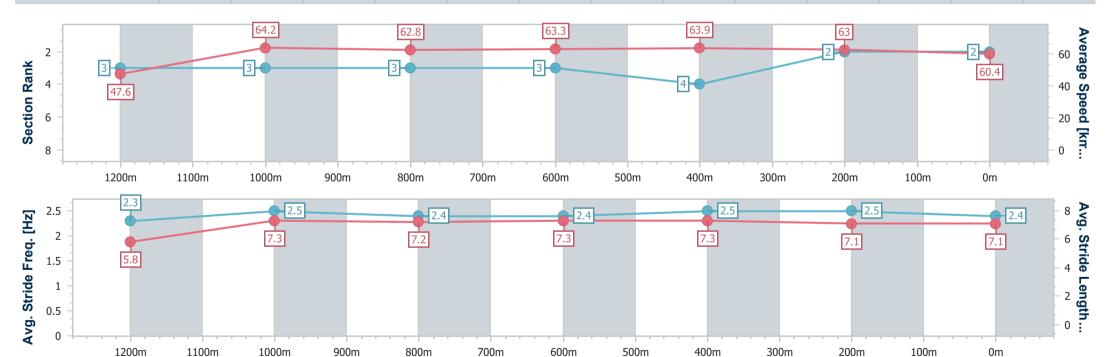
Race 6: TAB Class 6 Handicap - 1350m



27 December 2024 - 16:44

Track Rating: Good 4, Weather: Fine, Rail Position: +7m Entire

Section	Overall	1200m	1000m	800m	600m	400m	200m
Section Times	1:19.87 [2] (0:11.35)	1:08.52 [3] (0:11.23)	0:57.29 [3] (0:11.41)	0:45.88 [3] (0:11.30)	0:34.58 [3] (0:11.25)	0:23.33 [4] (0:11.42)	0:11.91 [2] (0:11.91)
Average Speed [km/h]	47.6	64.2	62.8	63.3	63.9	63.0	60.4
Top Speed [km/h]	63.7	64.7	63.6	64.6	65.2	63.9	62.7
Avg. Dist. to Rail [m]	0.9	1.3	1.7	1.9	1.0	0.6	2.0
Avg. Stride Freq. [Hz]	2.3	2.5	2.4	2.4	2.5	2.5	2.4
Avg. Stride Length [m]	5.8	7.3	7.2	7.3	7.3	7.1	7.1



Report Created: Fri 27 December 2024 17:59 GMT+10

[] Ranking at each section and finish

-:--- No data available at this section





Race State

### Horse/Jockey Name Final Rank Fastest Section Time (Section) Top Speed [km/h] (Section) 50lar Apex 0:11.16 (800m) 65.9 (600m)

Finished



#### **Ipswich QLD Professional**

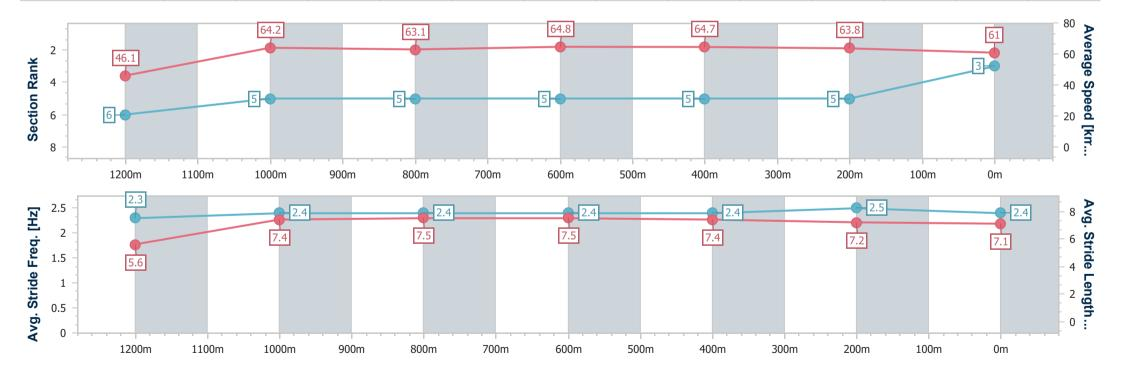
Race 6: TAB Class 6 Handicap - 1350m



27 December 2024 - 16:44

Track Rating: Good 4, Weather: Fine, Rail Position: +7m Entire

Section	Overall	1200m	1000m	800m	600m	400m	200m
Section Times	1:19.88 [3] (0:11.77)	1:08.11 [6] (0:11.18)	0:56.93 [5] (0:11.41)	0:45.52 [5] (0:11.16)	0:34.36 [5] (0:11.17)	0:23.19 [5] (0:11.44)	0:11.75 [5] (0:11.75)
Average Speed [km/h]	46.1	64.2	63.1	64.8	64.7	63.8	61.0
Top Speed [km/h]	64.3	65.3	63.8	65.8	65.9	64.5	63.3
Avg. Dist. to Rail [m]	2.6	0.9	0.3	0.2	1.0	3.5	4.0
Avg. Stride Freq. [Hz]	2.3	2.4	2.4	2.4	2.4	2.5	2.4
Avg. Stride Length [m]	5.6	7.4	7.5	7.5	7.4	7.2	7.1



Report Created: Fri 27 December 2024 17:59 GMT+10

[] Ranking at each section and finish

-:--- No data available at this section

NA No data available



Page 5/9



# Horse/Jockey Name Colleagues Final Rank 4 Fastest Section Time (Section) 0:11.13 (800m) Top Speed [km/h] (Section) 65.6 (800m) Race State Finished



#### **Ipswich QLD Professional**

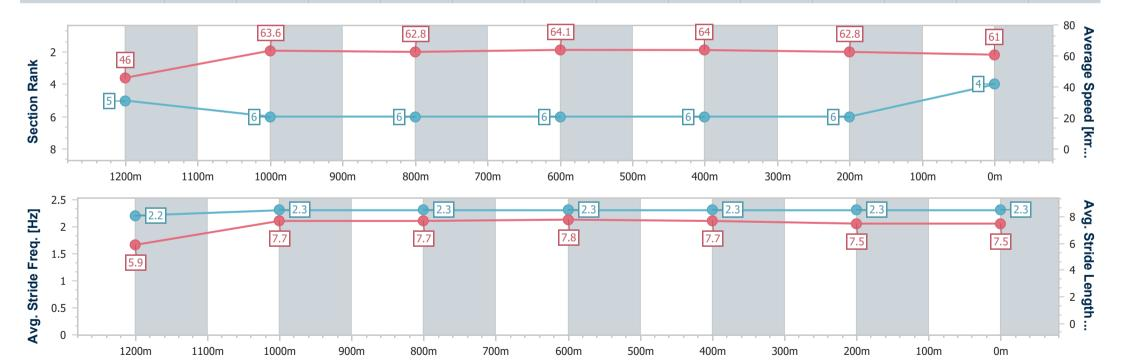
Race 6: TAB Class 6 Handicap - 1350m



27 December 2024 - 16:44

Track Rating: Good 4, Weather: Fine, Rail Position: +7m Entire

Section	Overall	1200m	1000m	800m	600m	400m	200m
Section Times	1:20.10 [4] (0:11.71)	1:08.39 [5] (0:11.34)	0:57.05 [6] (0:11.46)	0:45.59 [6] (0:11.13)	0:34.46 [6] (0:11.19)	0:23.27 [6] (0:11.46)	0:11.81 [6] (0:11.81)
Average Speed [km/h]	46.0	63.6	62.8	64.1	64.0	62.8	61.0
Top Speed [km/h]	64.2	64.3	63.6	65.6	65.2	64.0	62.3
Avg. Dist. to Rail [m]	0.9	0.3	0.3	1.7	2.0	1.6	5.6
Avg. Stride Freq. [Hz]	2.2	2.3	2.3	2.3	2.3	2.3	2.3
Avg. Stride Length [m]	5.9	7.7	7.7	7.8	7.7	7.5	7.5



Report Created: Fri 27 December 2024 17:59 GMT+10

[] Ranking at each section and finish

-:--- No data available at this section





### Horse/Jockey Name Whistling Spirit Final Rank 5 Fastest Section Time (Section) 0:11.17 (800m) Top Speed [km/h] (Section) 65.9 (600m)

Finished



#### **Ipswich QLD Professional**

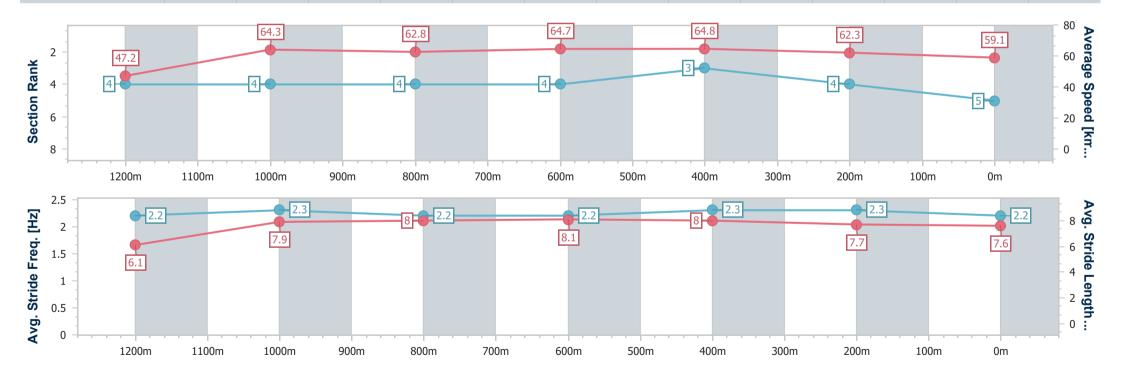
Race 6: TAB Class 6 Handicap - 1350m



27 December 2024 - 16:44

Track Rating: Good 4, Weather: Fine, Rail Position: +7m Entire

Section	Overall	1200m	1000m	800m	600m	400m	200m
Section Times	1:20.23 [5] (0:11.46)	1:08.77 [4] (0:11.23)	0:57.54 [4] (0:11.44)	0:46.10 [4] (0:11.17)	0:34.93 [4] (0:11.18)	0:23.75 [3] (0:11.58)	0:12.17 [4] (0:12.17)
Average Speed [km/h]	47.2	64.3	62.8	64.7	64.8	62.3	59.1
Top Speed [km/h]	63.9	64.9	63.7	65.1	65.9	63.9	61.7
Avg. Dist. to Rail [m]	1.8	1.2	0.8	0.4	1.1	2.0	3.4
Avg. Stride Freq. [Hz]	2.2	2.3	2.2	2.2	2.3	2.3	2.2
Avg. Stride Length [m]	6.1	7.9	8.0	8.1	8.0	7.7	7.6



Report Created: Fri 27 December 2024 17:59 GMT+10

[] Ranking at each section and finish

-:--- No data available at this section

No data available

NA



Page 7/9



Race State

### Horse/Jockey Name Evocator Final Rank 6 Fastest Section Time (Section) 0:11.08 (800m) Top Speed [km/h] (Section) 66.3 (600m)

Finished



#### **Ipswich QLD Professional**

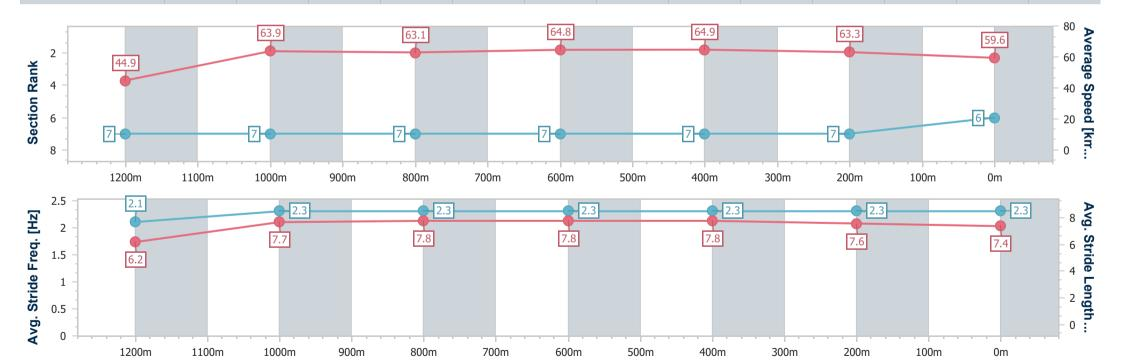
Race 6: TAB Class 6 Handicap - 1350m



27 December 2024 - 16:44

Track Rating: Good 4, Weather: Fine, Rail Position: +7m Entire

Section	Overall	1200m	1000m	800m	600m	400m	200m
Section Times	1:20.41 [6] (0:12.04)	1:08.37 [7] (0:11.25)	0:57.12 [7] (0:11.39)	0:45.73 [7] (0:11.08)	0:34.65 [7] (0:11.11)	0:23.54 [7] (0:11.50)	0:12.04 [7] (0:12.04)
Average Speed [km/h]	44.9	63.9	63.1	64.8	64.9	63.3	59.6
Top Speed [km/h]	63.4	64.4	64.1	66.2	66.3	64.7	62.1
Avg. Dist. to Rail [m]	4.3	1.1	0.7	1.1	0.5	3.7	6.4
Avg. Stride Freq. [Hz]	2.1	2.3	2.3	2.3	2.3	2.3	2.3
Avg. Stride Length [m]	6.2	7.7	7.8	7.8	7.8	7.6	7.4



Report Created: Fri 27 December 2024 17:59 GMT+10

[] Ranking at each section and finish

-:--- No data available at this section





Race State

### Horse/Jockey Name Elected Final Rank 7 Fastest Section Time (Section) 0:10.99 (1200m) Top Speed [km/h] (Section) 66.9 (1200m)

Finished



#### **Ipswich QLD Professional**

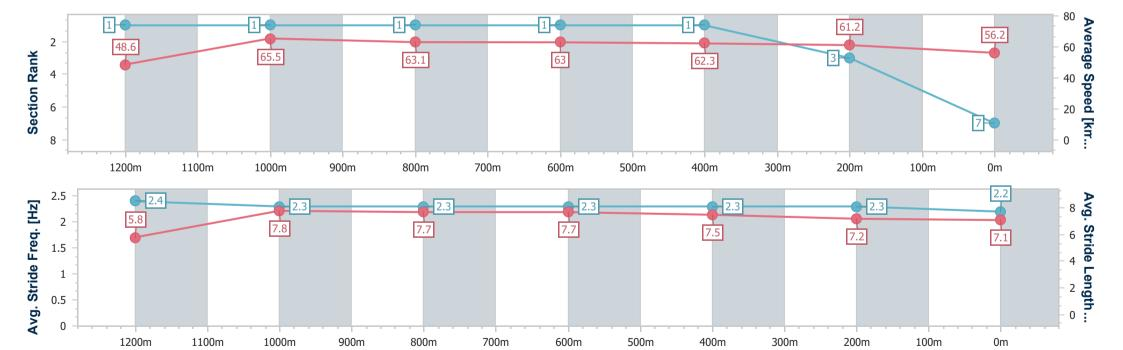
Race 6: TAB Class 6 Handicap - 1350m



27 December 2024 - 16:44

Track Rating: Good 4, Weather: Fine, Rail Position: +7m Entire

Section	Overall	1200m	1000m	800m	600m	400m	200m
Section Times	1:20.87 [7] (0:11.13)	1:09.74 [1] (0:10.99)	0:58.75 [1] (0:11.34)	0:47.41 [1] (0:11.35)	0:36.06 [1] (0:11.49)	0:24.57 [1] (0:11.74)	0:12.83 [3] (0:12.83)
Average Speed [km/h]	48.6	65.5	63.1	63.0	62.3	61.2	56.2
Top Speed [km/h]	65.3	66.9	65.3	63.7	63.2	62.8	60.8
Avg. Dist. to Rail [m]	0.5	0.5	1.3	1.7	1.4	0.5	0.2
Avg. Stride Freq. [Hz]	2.4	2.3	2.3	2.3	2.3	2.3	2.2
Avg. Stride Length [m]	5.8	7.8	7.7	7.7	7.5	7.2	7.1



Report Created: Fri 27 December 2024 17:59 GMT+10

[] Ranking at each section and finish

-:--- No data available at this section





#### Race 7: GORDON'S GIN BENCHMARK 62 Handicap - 1350m





Track Rating: Good 4, Weather: Fine, Rail Position: +7m Entire

Section Field		:				Overall 1:20.06 (0:11.26)	1200m 1:08.80 (0:10.55)	1000m 0:58.25 (0:11.00)	800m 0:47.25 (0:11.39)	600m 0:35.86 (0:11.57)	400m 0:24.29 (0:12.01)	Last 600m 0:35.86	
Rank	TAB	Horse/Jockey	Barrier	Top Speed [km/h]	Fastest Section								Distance Travelled [m]
1	5	JUST FLYING	1	68.4	0:10.74	1:20.06 [1]	1:08.78 [2]	0:58.04 [2]	0:46.92 [2]	0:35.48 [3]	0:23.97 [3]	0:35.48	
		Jag Guthmann-Chester		1200m	1200m	(0:11.28)	(0:10.74)	(0:11.12)	(0:11.44)	(0:11.51)	(0:11.91)		
2	7	WEST CORK	6	69.1	0:10.55	1:20.07 [2]	1:08.81 [1]	0:58.26 [1]	0:47.26 [1]	0:35.87 [1]	0:24.30 [1]	0:35.87	+1
		Robbie Dolan		1200m	1200m	(0:11.26)	(0:10.55)	(0:11.00)	(0:11.39)	(0:11.57)	(0:12.01)		
3	11	ARAMINTA	8	66.6	0:10.96	1:20.17 [3]	1:08.20 [9]	0:57.21 [9]	0:46.25 [9]	0:34.92 [9]	0:23.43 [9]	0:34.92	+4
		Siobhan Rutledge		1000m	1000m	(0:11.97)	(0:10.99)	(0:10.96)	(0:11.33)	(0:11.49)	(0:11.74)		
4	4	JUNGLE PRINCE	4	66.5	0:10.98	1:20.18 [4]	1:08.42 [7]	0:57.44 [7]	0:46.37 [8]	0:34.95 [8]	0:23.46 [7]	0:34.95	+6
		Jasper Franklin		1200m	1200m	(0:11.76)	(0:10.98)	(0:11.07)	(0:11.42)	(0:11.49)	(0:11.69)		
5	1	SECURITY ADVISOR	5	67.4	0:10.80	1:20.53 [5]	1:08.82 [6]	0:58.02 [6]	0:47.02 [6]	0:35.65 [6]	0:23.99 [6]	0:35.65	+2
		Madeleine Wishart		1200m	1200m	(0:11.71)	(0:10.80)	(0:11.00)	(0:11.37)	(0:11.66)	(0:11.88)		
6	13	APPELLANT	10	68.1	0:10.77	1:20.58 [6]	1:09.10 [5]	0:58.33 [5]	0:47.24 [5]	0:35.78 [5]	0:24.22 [5]	0:35.78	+0
		Jai Williams		1200m	1200m	(0:11.48)	(0:10.77)	(0:11.09)	(0:11.46)	(0:11.56)	(0:11.93)		
7	17	TO WISH	7	67.0	0:10.91	1:20.70 [7]	1:09.41 [3]	0:58.50 [4]	0:47.48 [4]	0:36.06 [4]	0:24.63 [2]	0:36.06	+3
		Angela Jones		1200m	1200m	(0:11.29)	(0:10.91)	(0:11.02)	(0:11.42)	(0:11.43)	(0:11.92)		
8	8	GREGARIOUS	3	68.8	0:10.76	1:21.02 [8]	1:09.72 [4]	0:58.96 [3]	0:47.87 [3]	0:36.51 [2]	0:24.87 [4]	0:36.51	+0
		Emily Lang		1200m	1200m	(0:11.30)	(0:10.76)	(0:11.09)	(0:11.36)	(0:11.64)	(0:12.09)		
9	9	ONE THING COUNTS	9	67.5	0:10.91	1:21.23 [9]	1:09.16 [10]	0:58.25 [10]	0:47.14 [10]	0:35.80 [10]	0:24.28 [10]	0:35.80	+7
		Damien Thornton		1200m	1200m	(0:12.07)	(0:10.91)	(0:11.11)	(0:11.34)	(0:11.52)	(0:11.98)		
10	15	STAR SEEKER	2	66.7	0:10.86	1:22.29 [10]	1:10.48 [8]	0:59.49 [8]	0:48.63 [7]	0:37.24 [7]	0:25.57 [8]	0:37.24	-1
		Georgina Cartwright		1000m	1000m	(0:11.81)	(0:10.99)	(0:10.86)	(0:11.39)	(0:11.67)	(0:12.27)		

Scratched: Sobute (#18), Kareem (#19), Hard To Dismiss (#20), Starlight Nation (#2), Valantino Roc (#3), Russian Mystic (#6), London Point (#10), Banana Slide (#12), Better Be Slick (#14), Starlea (#16)

Report Created: Fri 27 December 2024 18:21 GMT (Note: Timing is based on position data)

[] Ranking at each section and finish .:-..- No data available at this section

NA No data available

SCN Saddle cloth number
DNF Did not finish
DNT Did not track





#### Race 7: GORDON'S GIN BENCHMARK 62 Handicap - 1350m



27 December 2024 - 17:20

Track Rating: Good 4, Weather: Fine, Rail Position: +7m Entire

Section Field		;				200m 0:12.28 (0:12.28)			Last 600m 0:35.86	
Rank	TAB	Horse/Jockey	Barrier	Top Speed [km/h]	Fastest Section		Margin			Distance Travelled [m]
1	5	JUST FLYING	1	68.4	0:10.74	0:12.06 [3]	1:20.06		0:35.48	
		Jag Guthmann-Chester		1200m	1200m	(0:12.06)				
2	7	WEST CORK	6	69.1	0:10.55	0:12.29 [1]	0.1L		0:35.87	+1
		Robbie Dolan		1200m	1200m	(0:12.29)				
3	11	ARAMINTA	8	66.6	0:10.96	0:11.69 [8]	0.67L		0:34.92	+4
		Siobhan Rutledge		1000m	1000m	(0:11.69)				
4	4	JUNGLE PRINCE	4	66.5	0:10.98	0:11.77 [6]	0.7L		0:34.95	+6
		Jasper Franklin		1200m	1200m	(0:11.77)				
5	1	SECURITY ADVISOR	5	67.4	0:10.80	0:12.11 [7]	2.79L		0:35.65	+2
		Madeleine Wishart		1200m	1200m	(0:12.11)				
6	13	APPELLANT	10	68.1	0:10.77	0:12.29 [5]	3.07L		0:35.78	+0
		Jai Williams		1200m	1200m	(0:12.29)				
7	17	TO WISH	7	67.0	0:10.91	0:12.71 [2]	3.79L		0:36.06	+3
		Angela Jones		1200m	1200m	(0:12.71)				
8	8	GREGARIOUS	3	68.8	0:10.76	0:12.78 [4]	5.67L		0:36.51	+0
		Emily Lang		1200m	1200m	(0:12.78)				
9	9	ONE THING COUNTS	9	67.5	0:10.91	0:12.30 [9]	6.88L		0:35.80	+7
		Damien Thornton		1200m	1200m	(0:12.30)				
10	15	STAR SEEKER	2	66.7	0:10.86	0:13.30 [10]	13.15L		0:37.24	-1
		Georgina Cartwright		1000m	1000m	(0:13.30)				

Scratched: Sobute (#18), Kareem (#19), Hard To Dismiss (#20), Starlight Nation (#2), Valantino Roc (#3), Russian Mystic (#6), London Point (#10), Banana Slide (#12), Better Be Slick (#14), Starlea (#16)

Report Created: Fri 27 December 2024 18:21 GMT (Note: Timing is based on position data)

[] Ranking at each section and finish .:-..- No data available at this section

NA No data available

SCN Saddle cloth number
DNF Did not finish
DNT Did not track





# Horse/Jockey Name Final Rank Fastest Section Time (Section) Top Speed [km/h] (Section) Race State Just Flying 0:10.74 (1200m) 68.4 (1200m) Finished



#### **Ipswich QLD Professional**

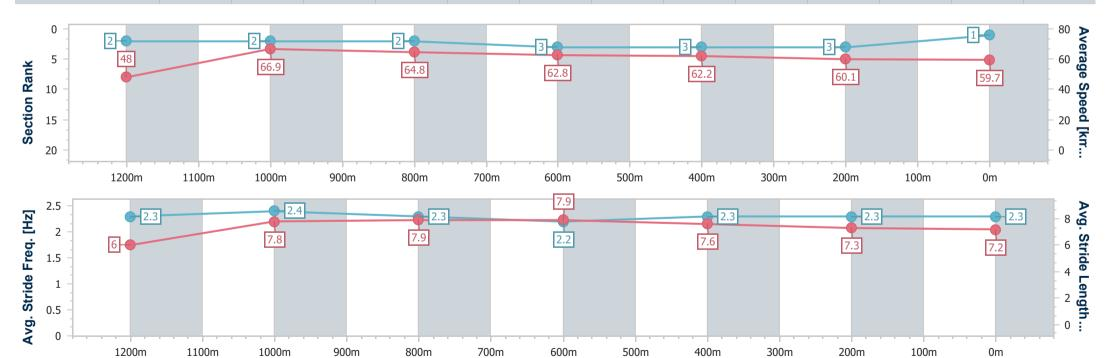
Race 7: GORDON'S GIN BENCHMARK 62 Handicap - 1350m



27 December 2024 - 17:20

Track Rating: Good 4, Weather: Fine, Rail Position: +7m Entire

Section	Overall	1200m	1000m	800m	600m	400m	200m
Section Times	1:20.06 [1] (0:11.28)	1:08.78 [2] (0:10.74)	0:58.04 [2] (0:11.12)	0:46.92 [2] (0:11.44)	0:35.48 [3] (0:11.51)	0:23.97 [3] (0:11.91)	0:12.06 [3] (0:12.06)
Average Speed [km/h]	48.0	66.9	64.8	62.8	62.2	60.1	59.7
Top Speed [km/h]	65.8	68.4	66.2	64.4	63.4	62.1	61.4
Avg. Dist. to Rail [m]	0.9	0.5	0.5	1.0	1.2	0.8	1.1
Avg. Stride Freq. [Hz]	2.3	2.4	2.3	2.2	2.3	2.3	2.3
Avg. Stride Length [m]	6.0	7.8	7.9	7.9	7.6	7.3	7.2



Report Created: Fri 27 December 2024 18:21 GMT+10

[] Ranking at each section and finish

-:--- No data available at this section





Race State

### Horse/Jockey Name West Cork Final Rank 2 Fastest Section Time (Section) 0:10.55 (1200m) Top Speed [km/h] (Section) 69.1 (1200m)

Finished



#### **Ipswich QLD Professional**

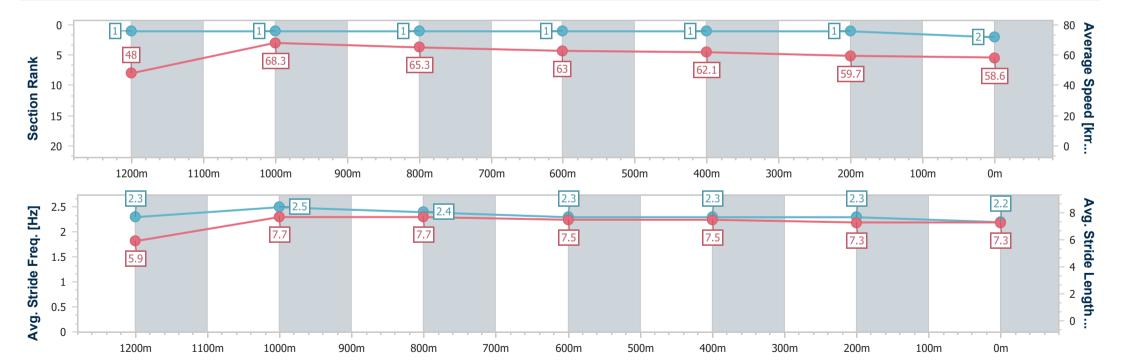
Race 7: GORDON'S GIN BENCHMARK 62 Handicap - 1350m



27 December 2024 - 17:20

Track Rating: Good 4, Weather: Fine, Rail Position: +7m Entire

Section	Overall	1200m	1000m	800m	600m	400m	200m
Section Times	1:20.07 [2] (0:11.26)	1:08.81 [1] (0:10.55)	0:58.26 [1] (0:11.00)	0:47.26 [1] (0:11.39)	0:35.87 [1] (0:11.57)	0:24.30 [1] (0:12.01)	0:12.29 [1] (0:12.29)
Average Speed [km/h]	48.0	68.3	65.3	63.0	62.1	59.7	58.6
Top Speed [km/h]	67.9	69.1	67.6	63.5	62.9	61.0	59.6
Avg. Dist. to Rail [m]	3.3	1.9	0.9	1.3	1.1	0.8	0.7
Avg. Stride Freq. [Hz]	2.3	2.5	2.4	2.3	2.3	2.3	2.2
Avg. Stride Length [m]	5.9	7.7	7.7	7.5	7.5	7.3	7.3



Report Created: Fri 27 December 2024 18:21 GMT+10

[] Ranking at each section and finish

-:--- No data available at this section

NA No data available



Page 4/12



# Horse/Jockey Name Araminta Final Rank 3 Fastest Section Time (Section) 0:10.96 (1000m) Top Speed [km/h] (Section) 66.6 (1000m) Race State Finished



#### **Ipswich QLD Professional**

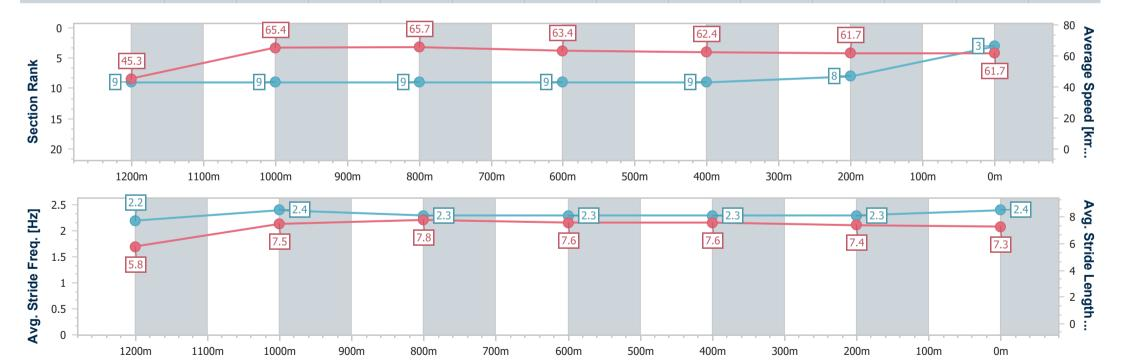
Race 7: GORDON'S GIN BENCHMARK 62 Handicap - 1350m



27 December 2024 - 17:20

Track Rating: Good 4, Weather: Fine, Rail Position: +7m Entire

Section	Overall	1200m	1000m	800m	600m	400m	200m
Section Times	1:20.17 [3] (0:11.97)	1:08.20 [9] (0:10.99)	0:57.21 [9] (0:10.96)	0:46.25 [9] (0:11.33)	0:34.92 [9] (0:11.49)	0:23.43 [9] (0:11.74)	0:11.69 [8] (0:11.69)
Average Speed [km/h]	45.3	65.4	65.7	63.4	62.4	61.7	61.7
Top Speed [km/h]	63.7	66.4	66.6	64.2	63.7	63.3	63.3
Avg. Dist. to Rail [m]	3.7	0.8	0.6	1.2	0.7	2.1	5.0
Avg. Stride Freq. [Hz]	2.2	2.4	2.3	2.3	2.3	2.3	2.4
Avg. Stride Length [m]	5.8	7.5	7.8	7.6	7.6	7.4	7.3



Report Created: Fri 27 December 2024 18:21 GMT+10

[] Ranking at each section and finish

-:--- No data available at this section

NA No data available



Page 5/12



# Horse/Jockey Name Final Rank Fastest Section Time (Section) Top Speed [km/h] (Section) Race State Jungle Prince 4 0:10.98 (1200m) 66.5 (1200m) Finished



#### **Ipswich QLD Professional**

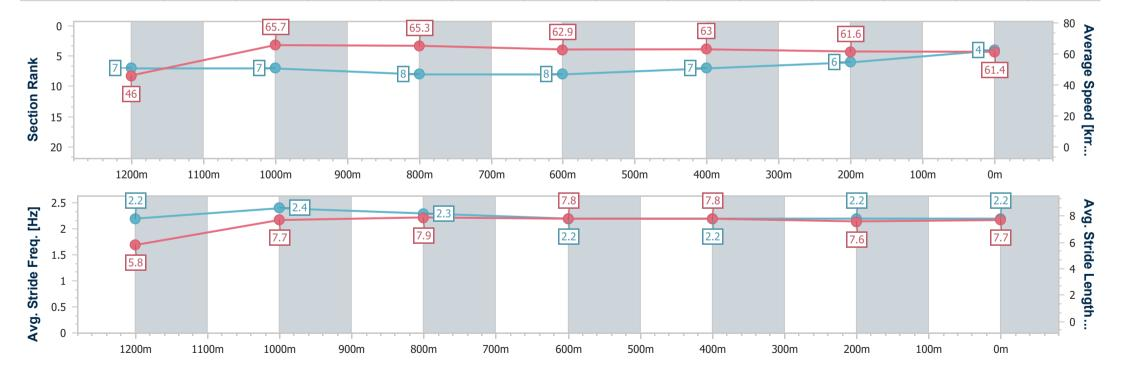
Race 7: GORDON'S GIN BENCHMARK 62 Handicap - 1350m



27 December 2024 - 17:20

Track Rating: Good 4, Weather: Fine, Rail Position: +7m Entire

Section	Overall	1200m	1000m	800m	600m	400m	200m
Section Times	1:20.18 [4] (0:11.76)	1:08.42 [7] (0:10.98)	0:57.44 [7] (0:11.07)	0:46.37 [8] (0:11.42)	0:34.95 [8] (0:11.49)	0:23.46 [7] (0:11.69)	0:11.77 [6] (0:11.77)
Average Speed [km/h]	46.0	65.7	65.3	62.9	63.0	61.6	61.4
Top Speed [km/h]	64.0	66.5	66.5	64.1	63.6	62.9	62.1
Avg. Dist. to Rail [m]	1.4	0.7	1.6	0.5	0.4	1.7	4.0
Avg. Stride Freq. [Hz]	2.2	2.4	2.3	2.2	2.2	2.2	2.2
Avg. Stride Length [m]	5.8	7.7	7.9	7.8	7.8	7.6	7.7



Report Created: Fri 27 December 2024 18:21 GMT+10

[] Ranking at each section and finish

-:--- No data available at this section





# Horse/Jockey Name Final Rank 5 Fastest Section Time (Section) Top Speed [km/h] (Section) Race State Security Advisor 5 67.4 (1200m) Finished



#### **Ipswich QLD Professional**

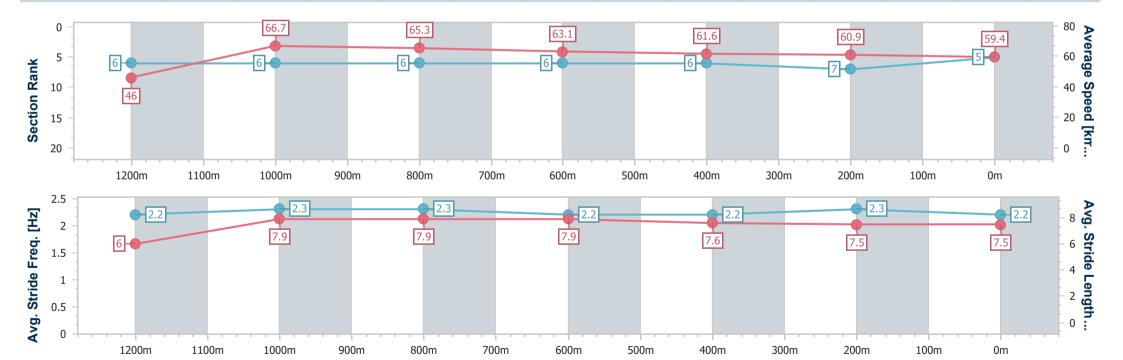
Race 7: GORDON'S GIN BENCHMARK 62 Handicap - 1350m



27 December 2024 - 17:20

Track Rating: Good 4, Weather: Fine, Rail Position: +7m Entire

Section	Overall	1200m	1000m	800m	600m	400m	200m
Section Times	1:20.53 [5] (0:11.71)	1:08.82 [6] (0:10.80)	0:58.02 [6] (0:11.00)	0:47.02 [6] (0:11.37)	0:35.65 [6] (0:11.66)	0:23.99 [6] (0:11.88)	0:12.11 [7] (0:12.11)
Average Speed [km/h]	46.0	66.7	65.3	63.1	61.6	60.9	59.4
Top Speed [km/h]	64.7	67.4	66.8	64.2	62.4	61.6	61.6
Avg. Dist. to Rail [m]	2.4	1.5	0.6	1.3	0.8	1.3	3.5
Avg. Stride Freq. [Hz]	2.2	2.3	2.3	2.2	2.2	2.3	2.2
Avg. Stride Length [m]	6.0	7.9	7.9	7.9	7.6	7.5	7.5



Report Created: Fri 27 December 2024 18:21 GMT+10

[] Ranking at each section and finish

-:--- No data available at this section





# Horse/Jockey Name Appellant Final Rank 6 Fastest Section Time (Section) 0:10.77 (1200m) Top Speed [km/h] (Section) 68.1 (1200m) Race State Finished



#### **Ipswich QLD Professional**

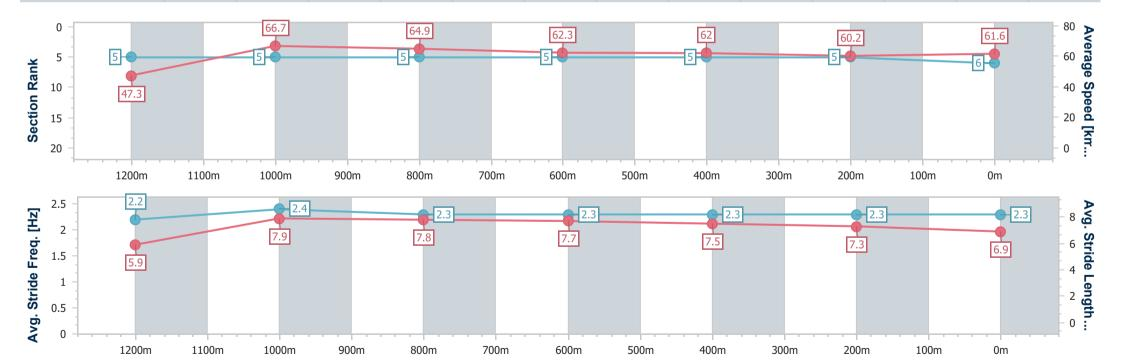
Race 7: GORDON'S GIN BENCHMARK 62 Handicap - 1350m



27 December 2024 - 17:20

Track Rating: Good 4, Weather: Fine, Rail Position: +7m Entire

Section	Overall	1200m	1000m	800m	600m	400m	200m
Section Times	1:20.58 [6] (0:11.48)	1:09.10 [5] (0:10.77)	0:58.33 [5] (0:11.09)	0:47.24 [5] (0:11.46)	0:35.78 [5] (0:11.56)	0:24.22 [5] (0:11.93)	0:12.29 [5] (0:12.29)
Average Speed [km/h]	47.3	66.7	64.9	62.3	62.0	60.2	61.6
Top Speed [km/h]	65.3	68.1	66.1	63.9	63.0	61.4	64.8
Avg. Dist. to Rail [m]	6.0	0.9	1.0	1.4	1.5	1.5	1.4
Avg. Stride Freq. [Hz]	2.2	2.4	2.3	2.3	2.3	2.3	2.3
Avg. Stride Length [m]	5.9	7.9	7.8	7.7	7.5	7.3	6.9



Report Created: Fri 27 December 2024 18:21 GMT+10

[] Ranking at each section and finish

-:--- No data available at this section





Horse/Jockey Name	To Wish
Final Rank	7
Fastest Section Time (Section)	0:10.91 (1200m)
Top Speed [km/h] (Section)	67.0 (1200m)
Race State	Finished



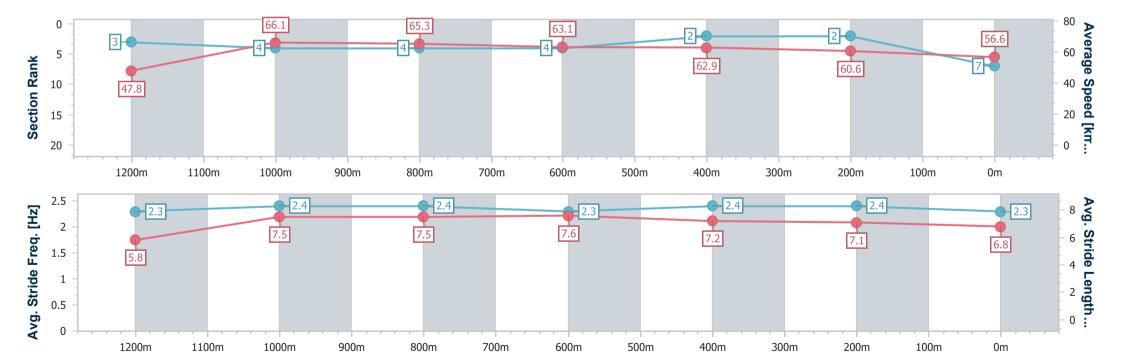
Race 7: GORDON'S GIN BENCHMARK 62 Handicap - 1350m



27 December 2024 - 17:20

Track Rating: Good 4, Weather: Fine, Rail Position: +7m Entire

Section	Overall	1200m	1000m	800m	600m	400m	200m
Section Times	1:20.70 [7] (0:11.29)	1:09.41 [3] (0:10.91)	0:58.50 [4] (0:11.02)	0:47.48 [4] (0:11.42)	0:36.06 [4] (0:11.43)	0:24.63 [2] (0:11.92)	0:12.71 [2] (0:12.71)
Average Speed [km/h]	47.8	66.1	65.3	63.1	62.9	60.6	56.6
Top Speed [km/h]	65.9	67.0	66.7	64.0	63.8	63.2	58.9
Avg. Dist. to Rail [m]	4.9	2.0	0.4	0.3	0.3	0.8	2.6
Avg. Stride Freq. [Hz]	2.3	2.4	2.4	2.3	2.4	2.4	2.3
Avg. Stride Length [m]	5.8	7.5	7.5	7.6	7.2	7.1	6.8



Report Created: Fri 27 December 2024 18:21 GMT+10

[] Ranking at each section and finish

-:--- No data available at this section

NA No data available



Page 9/12



# Horse/Jockey Name Gregarious Final Rank 8 Fastest Section Time (Section) 0:10.76 (1200m) Top Speed [km/h] (Section) 68.8 (1200m) Race State Finished



#### **Ipswich QLD Professional**

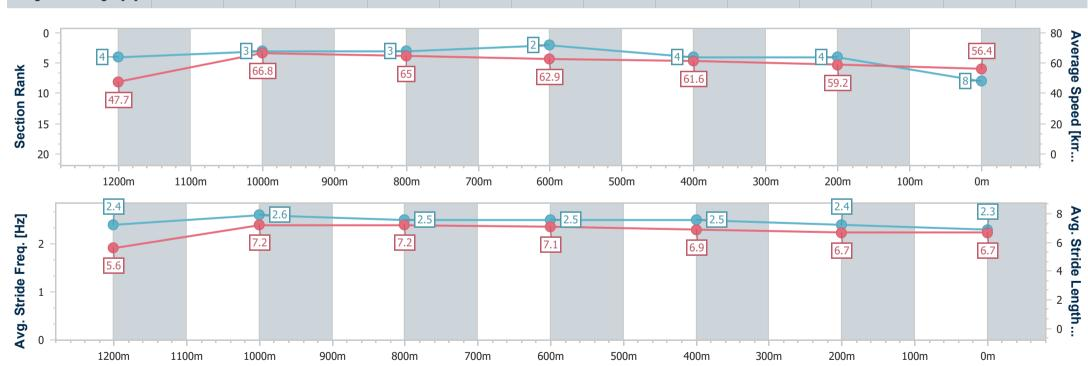
Race 7: GORDON'S GIN BENCHMARK 62 Handicap - 1350m



27 December 2024 - 17:20

Track Rating: Good 4, Weather: Fine, Rail Position: +7m Entire

Section	Overall	1200m	1000m	800m	600m	400m	200m
Section Times	1:21.02 [8] (0:11.30)	1:09.72 [4] (0:10.76)	0:58.96 [3] (0:11.09)	0:47.87 [3] (0:11.36)	0:36.51 [2] (0:11.64)	0:24.87 [4] (0:12.09)	0:12.78 [4] (0:12.78)
Average Speed [km/h]	47.7	66.8	65.0	62.9	61.6	59.2	56.4
Top Speed [km/h]	66.8	68.8	65.9	64.3	63.2	61.8	57.9
Avg. Dist. to Rail [m]	1.2	0.7	0.4	1.6	1.4	1.4	0.7
Avg. Stride Freq. [Hz]	2.4	2.6	2.5	2.5	2.5	2.4	2.3
Avg. Stride Length [m]	5.6	7.2	7.2	7.1	6.9	6.7	6.7



Report Created: Fri 27 December 2024 18:21 GMT+10

[] Ranking at each section and finish

-:--- No data available at this section

NA No data available



Page 10/12



# Horse/Jockey Name One Thing Counts Final Rank 9 Fastest Section Time (Section) Top Speed [km/h] (Section) Race State One Thing Counts 6 67.5 (1200m) Finished



#### **Ipswich QLD Professional**

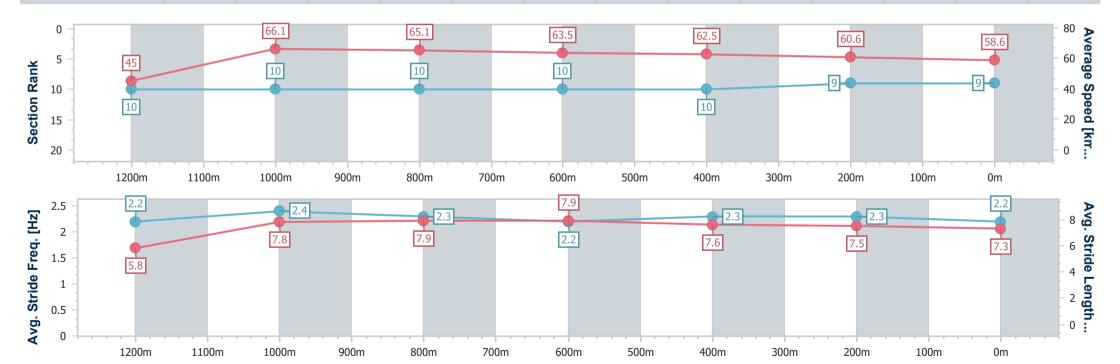
Race 7: GORDON'S GIN BENCHMARK 62 Handicap - 1350m



27 December 2024 - 17:20

Track Rating: Good 4, Weather: Fine, Rail Position: +7m Entire

Section	Overall	1200m	1000m	800m	600m	400m	200m
Section Times	1:21.23 [9] (0:12.07)	1:09.16 [10] (0:10.91)	0:58.25 [10] (0:11.11)	0:47.14 [10] (0:11.34)	0:35.80 [10] (0:11.52)	0:24.28 [10] (0:11.98)	0:12.30 [9] (0:12.30)
Average Speed [km/h]	45.0	66.1	65.1	63.5	62.5	60.6	58.6
Top Speed [km/h]	64.1	67.5	66.7	64.3	63.2	62.3	61.1
Avg. Dist. to Rail [m]	6.0	1.5	0.7	0.2	0.8	2.5	4.7
Avg. Stride Freq. [Hz]	2.2	2.4	2.3	2.2	2.3	2.3	2.2
Avg. Stride Length [m]	5.8	7.8	7.9	7.9	7.6	7.5	7.3



Report Created: Fri 27 December 2024 18:21 GMT+10

[] Ranking at each section and finish

-:--- No data available at this section





# Horse/Jockey Name Final Rank 10 Fastest Section Time (Section) Top Speed [km/h] (Section) Race State Star Seeker 0:10.86 (1000m) Finished



#### **Ipswich QLD Professional**

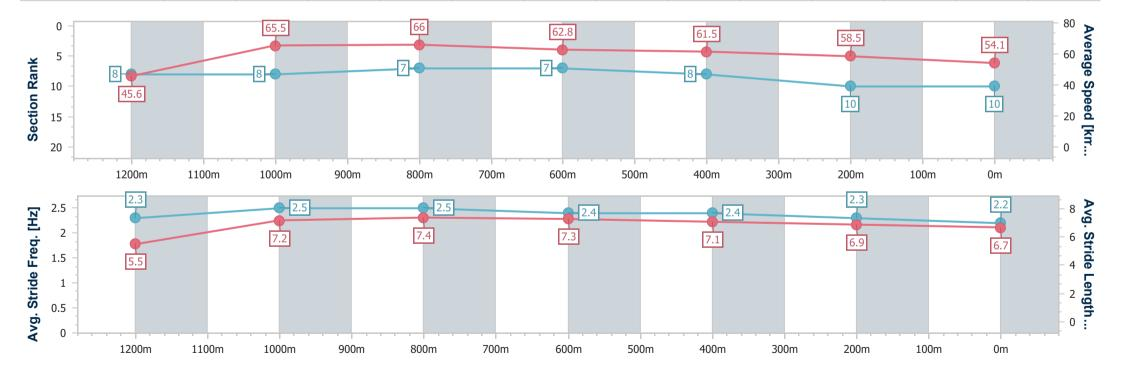
Race 7: GORDON'S GIN BENCHMARK 62 Handicap - 1350m



27 December 2024 - 17:20

Track Rating: Good 4, Weather: Fine, Rail Position: +7m Entire

Section	Overall	1200m	1000m	800m	600m	400m	200m	
Section Times	1:22.29 [10] (0:11.81)	1:10.48 [8] (0:10.99)	0:59.49 [8] (0:10.86)	0:48.63 [7] (0:11.39)	0:37.24 [7] (0:11.67)	0:25.57 [8] (0:12.27)	0:13.30 [10] (0:13.30)	
Average Speed [km/h]	45.6	65.5	66.0	62.8	61.5	58.5	54.1	
Top Speed [km/h]	63.6	66.5	66.7	64.0	62.7	60.4	57.2	
Avg. Dist. to Rail [m]	1.2	0.9	1.3	1.9	1.4	0.6	0.9	
Avg. Stride Freq. [Hz]	2.3	2.5	2.5	2.4	2.4	2.3	2.2	
Avg. Stride Length [m]	5.5	7.2	7.4	7.3	7.1	6.9	6.7	



Report Created: Fri 27 December 2024 18:21 GMT+10

[] Ranking at each section and finish

-:--- No data available at this section





#### Race 8: RAY WHITE IPSWICH RATINGS BAND 0 - 58 Handicap - 1100m



27 December 2024 - 17:55

Track Rating: Good 4, Weather: Fine, Rail Position: +7m Entire

Section Field		5				Overall 1:04.89 (0:08.45)	1000m 0:56.44 (0:10.92)	800m 0:45.52 (0:10.85)	600m 0:34.67 (0:11.21)	400m 0:23.46 (0:11.51)	200m 0:11.95 (0:11.95)		Last 600m 0:34.67	
Rank	TAE	B Horse/Jockey	Barrier	Top Speed [km/h]	Fastest Section							Margin		Distance Travelled [m]
1	7	VAST KAMA	11	68.5	0:08.71	1:04.89 [1]	0:56.18 [5]	0:45.13 [5]	0:34.44 [5]	0:23.29 [4]	0:11.94 [2]	1:04.89	0:34.44	
		Olivia Kendal		800m	Overall	(0:08.71)	(0:11.05)	(0:10.69)	(0:11.15)	(0:11.35)	(0:11.94)			
2	11	SHAPIN POWER	1	67.5	0:08.65	1:05.04 [2]	0:56.39 [3]	0:45.41 [3]	0:34.60 [4]	0:23.45 [3]	0:12.08 [3]	0.88L	0:34.60	-4
		Matthew Palmer		800m	Overall	(0:08.65)	(0:10.98)	(0:10.81)	(0:11.15)	(0:11.37)	(0:12.08)			
3	15	TAPIS MAGIQUE	4	67.8	0:08.88	1:05.15 [3]	0:56.27 [8]	0:45.28 [7]	0:34.53 [7]	0:23.39 [6]	0:12.02 [4]	1.56L	0:34.53	-4
		Georgina Cartwright		800m	Overall	(88.80:0)	(0:10.99)	(0:10.75)	(0:11.14)	(0:11.37)	(0:12.02)			
4	19	INSPIRED DREAM	8	67.5	0:08.83	1:05.21 [4]	0:56.38 [6]	0:45.31 [8]	0:34.41 [9]	0:23.04 [9]	0:11.89 [6]	1.91L	0:34.41	-2
		Robbie Dolan		800m	Overall	(0:08.83)	(0:11.07)	(0:10.90)	(0:11.37)	(0:11.15)	(0:11.89)			
5	13	WARRIOR CHIEF	5	68.4	0:08.45	1:05.22 [5]	0:56.77 [1]	0:45.85 [1]	0:34.97 [2]	0:23.79 [1]	0:12.28 [1]	1.95L	0:34.97	-7
		Luke Dempsey		1000m	Overall	(0:08.45)	(0:10.92)	(0:10.88)	(0:11.18)	(0:11.51)	(0:12.28)			
6	9	SUCCESSFUL	3	68.1	0:08.87	1:05.46 [6]	0:56.59 [7]	0:45.67 [6]	0:35.05 [3]	0:23.81 [5]	0:12.22 [5]	3.37L	0:35.05	-8
		Jag Guthmann-Chester		800m	Overall	(0:08.87)	(0:10.92)	(0:10.62)	(0:11.24)	(0:11.59)	(0:12.22)			
7	4	REIGN OF POWER	7	67.4	0:09.01	1:05.46 [7]	0:56.45 [10]	0:45.36 [11]	0:34.58 [10]	0:23.22 [10]	0:11.82 [9]	3.38L	0:34.58	-4
		Madeleine Wishart		1000m	Overall	(0:09.01)	(0:11.09)	(0:10.78)	(0:11.36)	(0:11.40)	(0:11.82)			
8	16	THUNDEROUS	2	68.4	0:08.61	1:05.63 [8]	0:57.02 [2]	0:45.89 [4]	0:35.03 [6]	0:23.68 [7]	0:12.14 [8]	4.36L	0:35.03	+0
		Cejay Graham		800m	Overall	(0:08.61)	(0:11.13)	(0:10.86)	(0:11.35)	(0:11.54)	(0:12.14)			
9	8	SNOWY FINN	6	68.8	0:08.66	1:06.38 [9]	0:57.72 [4]	0:47.01 [1]	0:36.16 [1]	0:24.83 [2]	0:12.95 [7]	8.77L	0:36.16	-4
		Jasper Franklin		1000m	Overall	(0:08.66)	(0:10.71)	(0:10.85)	(0:11.33)	(0:11.88)	(0:12.95)			
10	14	ALL ENGLAND	9	67.8	0:09.29	1:06.41 [10]	0:57.12 [11]	0:46.31 [10]	0:35.67 [8]	0:24.40 [8]	0:12.68 [10]	8.93L	0:35.67	-6
		Angela Jones		800m	Overall	(0:09.29)	(0:10.81)	(0:10.64)	(0:11.27)	(0:11.72)	(0:12.68)			

Scratched: Our Drummer (#17), Born Fearless (#18), Naughty Words (#20), Northumbria (#3), Like Smoke (#1), Smart Action (#5), Noble Intent (#2), Rubix Love (#10), Velvet (#12)

Report Created: Fri 27 December 2024 18:28 GMT (Note: Timing is based on position data)

[] Ranking at each section and finish No data available at this section

NA No data available SCN Saddle cloth number DNF Did not finish Did not track

DNT



#### Race 8: RAY WHITE IPSWICH RATINGS BAND 0 - 58 Handicap - 1100m



27 December 2024 - 17:55

Track Rating: Good 4, Weather: Fine, Rail Position: +7m Entire

Section Field		5				Overall 1:04.89 (0:08.45)	1000m 0:56.44 (0:10.92)	800m 0:45.52 (0:10.85)	600m 0:34.67 (0:11.21)	400m 0:23.46 (0:11.51)	200m 0:11.95 (0:11.95)		Last 600m 0:34.67	
Rank	TAE	B Horse/Jockey	Barrier	Top Speed [km/h]	Fastest Section							Margin		Distance Travelled [m]
11	6	STORMTROOPER	10	67.0	0:08.94	1:06.95 [11]	0:58.01 [9]	0:46.89 [9]	0:35.85 [11]	0:24.49 [11]	0:12.57 [11]	12.16L	0:35.85	-2
		Corey Sutherland		800m	Overall	(0:08.94)	(0:11.12)	(0:11.04)	(0:11.36)	(0:11.92)	(0:12.57)			

Scratched: Our Drummer (#17), Born Fearless (#18), Naughty Words (#20), Northumbria (#3), Like Smoke (#1), Smart Action (#5), Noble Intent (#2), Rubix Love (#10), Velvet (#12)

Report Created: Fri 27 December 2024 18:28 GMT (Note: Timing is based on position data)

[] Ranking at each section and finish .:-.- No data available at this section

SCN Saddle cloth number
DNF Did not finish
DNT Did not track





Horse/Jockey Name	Vast Kama
Final Rank	1
Fastest Section Time (Section)	0:08.71 (Overall)
Top Speed [km/h] (Section)	68.5 (800m)
Race State	Finished



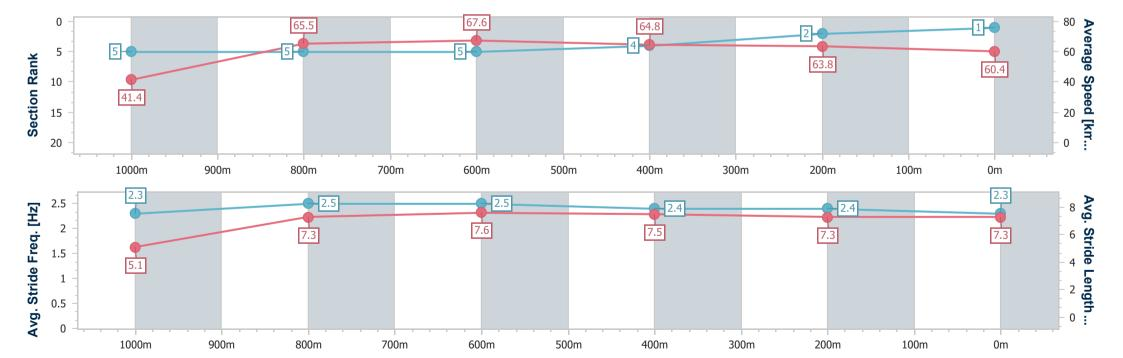
### Race 8: RAY WHITE IPSWICH RATINGS BAND 0 - 58 Handicap - 1100m



27 December 2024 - 17:55

Track Rating: Good 4, Weather: Fine, Rail Position: +7m Entire

Section	Overall	1000m	800m	600m	400m	200m				
Section Times	1:04.89 [1] (0:08.71)	0:56.18 [5] (0:11.05)	0:45.13 [5] (0:10.69)	0:34.44 [5] (0:11.15)	0:23.29 [4] (0:11.35)	0:11.94 [2] (0:11.94)				
Average Speed [km/h]	41.4	65.5	67.6	64.8	63.8	60.4				
Top Speed [km/h]	64.0	68.4	68.5	66.2	66.0	62.7				
Avg. Dist. to Rail [m]	11.0	4.1	0.7	1.0	2.0	2.8				
Avg. Stride Freq. [Hz]	2.3	2.5	2.5	2.4	2.4	2.3				
Avg. Stride Length [m]	5.1	7.3	7.6	7.5	7.3	7.3				



Report Created: Fri 27 December 2024 18:28 GMT+10

[] Ranking at each section and finish

-:--- No data available at this section

NA No data available



Page 3/13



Horse/Jockey Name	Shapin Power
Final Rank	2
Fastest Section Time (Section)	0:08.65 (Overall)
Top Speed [km/h] (Section)	67.5 (800m)
Race State	Finished



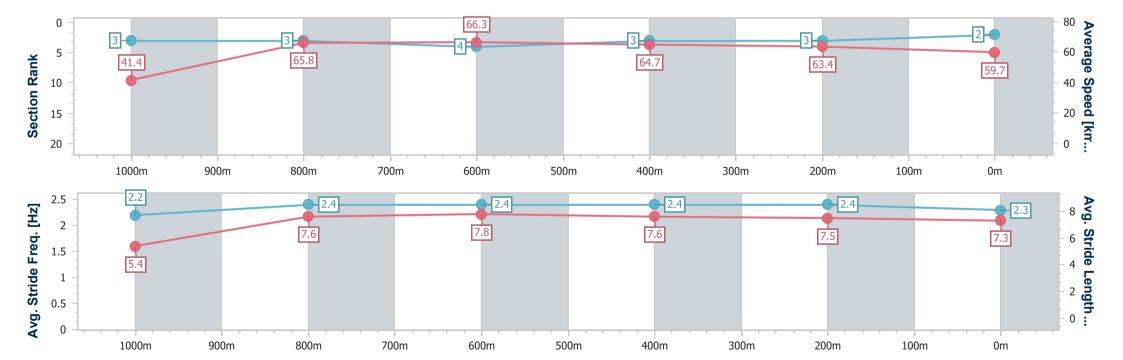
### Race 8: RAY WHITE IPSWICH RATINGS BAND 0 - 58 Handicap - 1100m



27 December 2024 - 17:55

Track Rating: Good 4, Weather: Fine, Rail Position: +7m Entire

Section	Overall	1000m	800m	600m	400m	200m			
Section Times	1:05.04 [2] (0:08.65)	0:56.39 [3] (0:10.98)	0:45.41 [3] (0:10.81)	0:34.60 [4] (0:11.15)	0:23.45 [3] (0:11.37)	0:12.08 [3] (0:12.08)			
Average Speed [km/h]	41.4	65.8	66.3	64.7	63.4	59.7			
Top Speed [km/h]	63.3	66.6	67.5	65.6	64.7	62.4			
Avg. Dist. to Rail [m]	2.1	0.3	0.7	0.7	0.6	1.5			
Avg. Stride Freq. [Hz]	2.2	2.4	2.4	2.4	2.4	2.3			
Avg. Stride Length [m]	5.4	7.6	7.8	7.6	7.5	7.3			



Report Created: Fri 27 December 2024 18:28 GMT+10

[] Ranking at each section and finish

-:--- No data available at this section





Horse/Jockey Name	Tapis Magique
Final Rank	3
Fastest Section Time (Section)	0:08.88 (Overall)
Top Speed [km/h] (Section)	67.8 (800m)
Race State	Finished



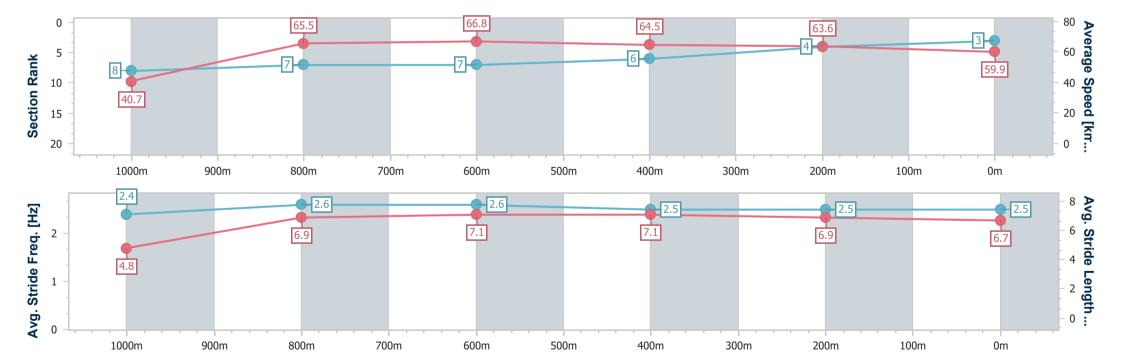
### Race 8: RAY WHITE IPSWICH RATINGS BAND 0 - 58 Handicap - 1100m



27 December 2024 - 17:55

Track Rating: Good 4, Weather: Fine, Rail Position: +7m Entire

Section	Overall	1000m	800m	600m	400m	200m
Section Times	1:05.15 [3] (0:08.88)	0:56.27 [8] (0:10.99)	0:45.28 [7] (0:10.75)	0:34.53 [7] (0:11.14)	0:23.39 [6] (0:11.37)	0:12.02 [4] (0:12.02)
Average Speed [km/h]	40.7	65.5	66.8	64.5	63.6	59.9
Top Speed [km/h]	62.5	67.2	67.8	66.4	64.1	63.3
Avg. Dist. to Rail [m]	3.7	0.5	0.7	0.7	2.1	3.7
Avg. Stride Freq. [Hz]	2.4	2.6	2.6	2.5	2.5	2.5
Avg. Stride Length [m]	4.8	6.9	7.1	7.1	6.9	6.7



Report Created: Fri 27 December 2024 18:28 GMT+10

[] Ranking at each section and finish

-:--- No data available at this section





Horse/Jockey Name	Inspired Dream
Final Rank	4
Fastest Section Time (Section)	0:08.83 (Overall)
Top Speed [km/h] (Section)	67.5 (800m)
Race State	Finished



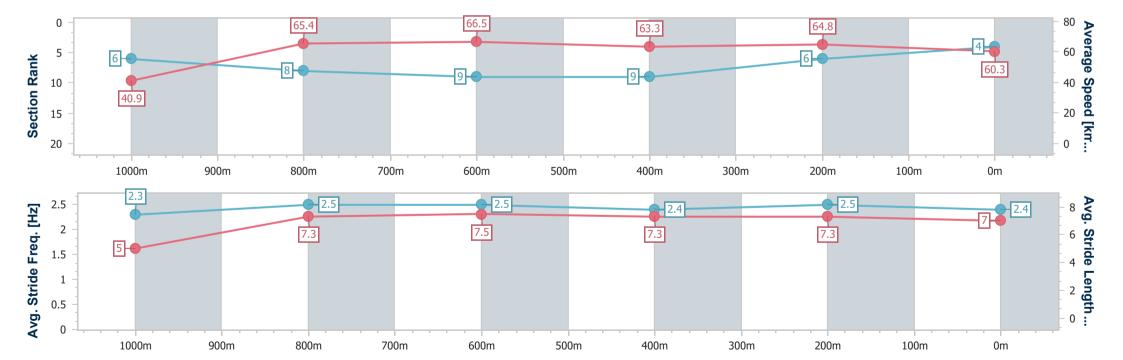
### Race 8: RAY WHITE IPSWICH RATINGS BAND 0 - 58 Handicap - 1100m



27 December 2024 - 17:55

Track Rating: Good 4, Weather: Fine, Rail Position: +7m Entire

Section	Overall	1000m	800m	600m	400m	200m
Section Times	1:05.21 [4] (0:08.83)	0:56.38 [6] (0:11.07)	0:45.31 [8] (0:10.90)	0:34.41 [9] (0:11.37)	0:23.04 [9] (0:11.15)	0:11.89 [6] (0:11.89)
Average Speed [km/h]	40.9	65.4	66.5	63.3	64.8	60.3
Top Speed [km/h]	63.8	66.5	67.5	65.7	65.7	63.9
Avg. Dist. to Rail [m]	9.2	3.2	1.2	0.2	1.1	1.9
Avg. Stride Freq. [Hz]	2.3	2.5	2.5	2.4	2.5	2.4
Avg. Stride Length [m]	5.0	7.3	7.5	7.3	7.3	7.0



Report Created: Fri 27 December 2024 18:28 GMT+10

[] Ranking at each section and finish

-:--- No data available at this section





# Horse/Jockey Name Warrior Chief Final Rank 5 Fastest Section Time (Section) 0:08.45 (Overall) Top Speed [km/h] (Section) 68.4 (1000m) Race State Finished



#### **Ipswich QLD Professional**

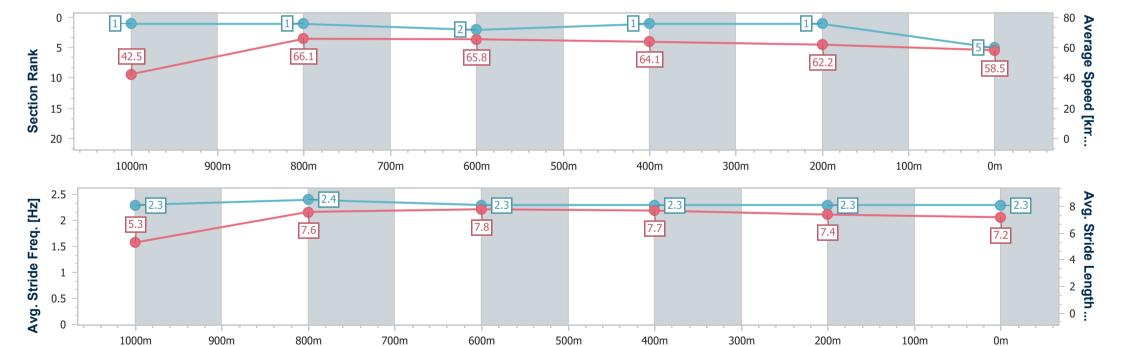
### Race 8: RAY WHITE IPSWICH RATINGS BAND 0 - 58 Handicap - 1100m



27 December 2024 - 17:55

Track Rating: Good 4, Weather: Fine, Rail Position: +7m Entire

Section	Overall	1000m	800m	600m	400m	200m			
Section Times	1:05.22 [5] (0:08.45)	0:56.77 [1] (0:10.92)	0:45.85 [1] (0:10.88)	0:34.97 [2] (0:11.18)	0:23.79 [1] (0:11.51)	0:12.28 [1] (0:12.28)			
Average Speed [km/h]	42.5	66.1	65.8	64.1	62.2	58.5			
Top Speed [km/h]	63.9	68.4	67.6	65.1	63.5	61.4			
Avg. Dist. to Rail [m]	4.2	0.7	0.6	1.6	0.9	1.0			
Avg. Stride Freq. [Hz]	2.3	2.4	2.3	2.3	2.3	2.3			
Avg. Stride Length [m]	5.3	7.6	7.8	7.7	7.4	7.2			



Report Created: Fri 27 December 2024 18:28 GMT+10

[] Ranking at each section and finish

-:--- No data available at this section





# Horse/Jockey Name Final Rank Fastest Section Time (Section) Top Speed [km/h] (Section) Race State Successful 6 0:08.87 (Overall) 68.1 (800m) Finished



#### **Ipswich QLD Professional**

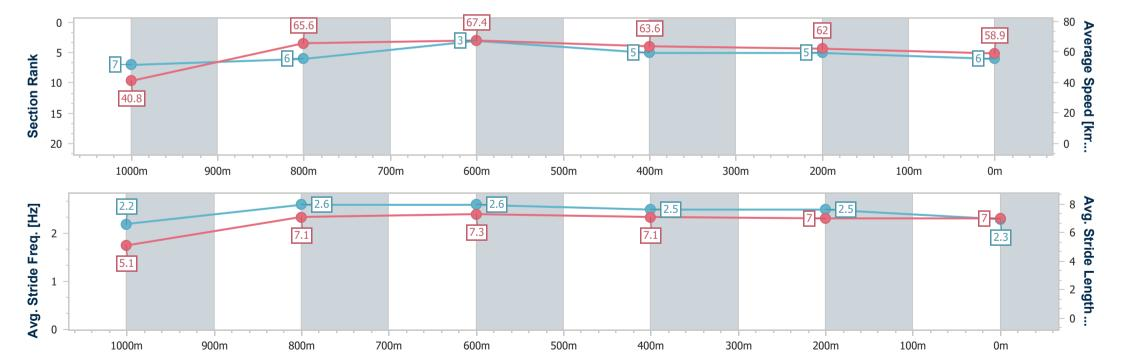
### Race 8: RAY WHITE IPSWICH RATINGS BAND 0 - 58 Handicap - 1100m



27 December 2024 - 17:55

Track Rating: Good 4, Weather: Fine, Rail Position: +7m Entire

Section	Overall	1000m	800m	600m	400m	200m
Section Times	1:05.46 [6] (0:08.87)	0:56.59 [7] (0:10.92)	0:45.67 [6] (0:10.62)	0:35.05 [3] (0:11.24)	0:23.81 [5] (0:11.59)	0:12.22 [5] (0:12.22)
Average Speed [km/h]	40.8	65.6	67.4	63.6	62.0	58.9
Top Speed [km/h]	62.9	66.8	68.1	66.1	63.1	61.7
Avg. Dist. to Rail [m]	1.7	1.6	1.7	1.4	0.6	0.5
Avg. Stride Freq. [Hz]	2.2	2.6	2.6	2.5	2.5	2.3
Avg. Stride Length [m]	5.1	7.1	7.3	7.1	7.0	7.0



Report Created: Fri 27 December 2024 18:28 GMT+10

[] Ranking at each section and finish

-:--- No data available at this section





# Horse/Jockey Name Reign Of Power Final Rank 7 Fastest Section Time (Section) Top Speed [km/h] (Section) Race State Reign Of Power 67.4 (1000m) Finished



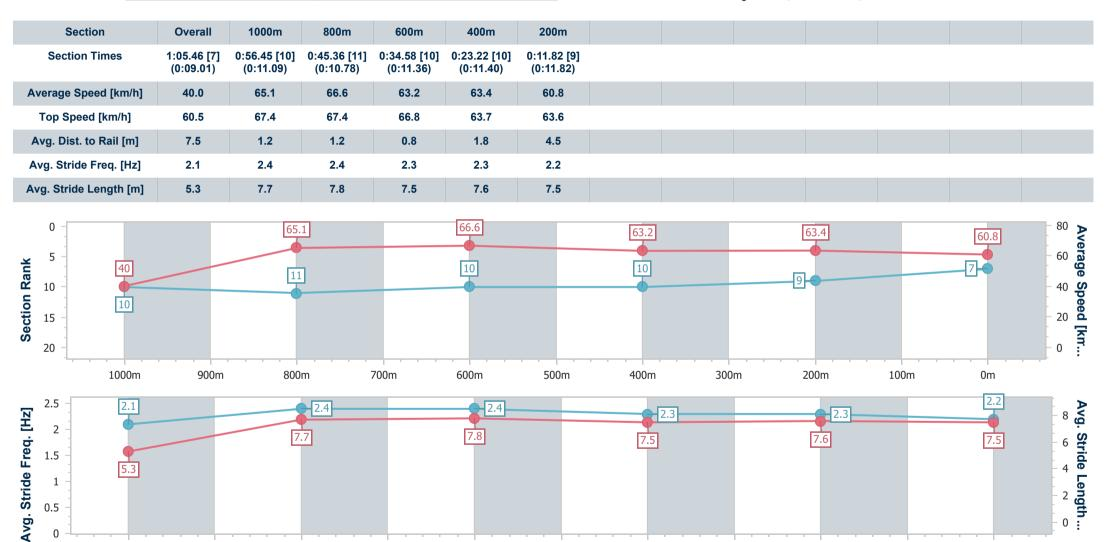
#### **Ipswich QLD Professional**

### Race 8: RAY WHITE IPSWICH RATINGS BAND 0 - 58 Handicap - 1100m



27 December 2024 - 17:55

Track Rating: Good 4, Weather: Fine, Rail Position: +7m Entire



500m

400m

300m

200m

Report Created: Fri 27 December 2024 18:28 GMT+10

900m

800m

700m

600m

[] Ranking at each section and finish

-:--- No data available at this section

1000m

NA No data available



0m

100m



# Horse/Jockey Name Thunderous Final Rank 8 Fastest Section Time (Section) Top Speed [km/h] (Section) Race State Thunderous 68.4 (800m) Finished



#### **Ipswich QLD Professional**

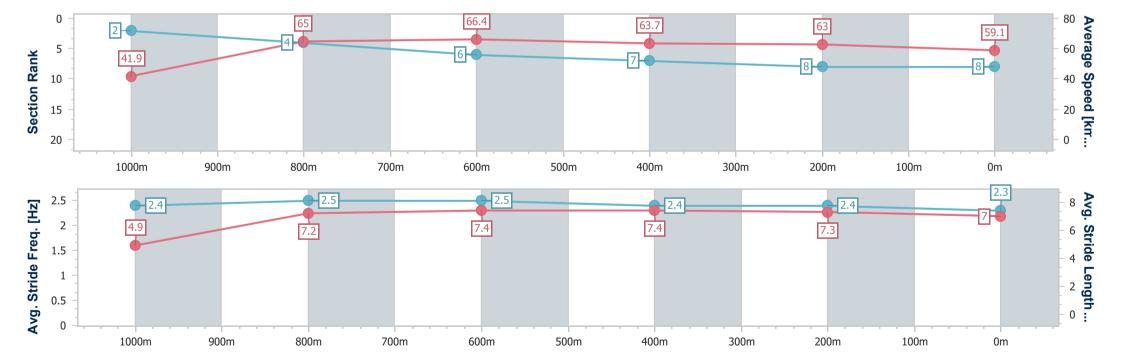
### Race 8: RAY WHITE IPSWICH RATINGS BAND 0 - 58 Handicap - 1100m



27 December 2024 - 17:55

Track Rating: Good 4, Weather: Fine, Rail Position: +7m Entire

Section	Overall	1000m	800m	600m	400m	200m				
Section Times	1:05.63 [8] (0:08.61)	0:57.02 [2] (0:11.13)	0:45.89 [4] (0:10.86)	0:35.03 [6] (0:11.35)	0:23.68 [7] (0:11.54)	0:12.14 [8] (0:12.14)				
Average Speed [km/h]	41.9	65.0	66.4	63.7	63.0	59.1				
Top Speed [km/h]	61.5	67.4	68.4	64.5	63.9	62.1				
Avg. Dist. to Rail [m]	2.7	0.8	0.6	0.9	3.1	5.7				
Avg. Stride Freq. [Hz]	2.4	2.5	2.5	2.4	2.4	2.3				
Avg. Stride Length [m]	4.9	7.2	7.4	7.4	7.3	7.0				



Report Created: Fri 27 December 2024 18:28 GMT+10

[] Ranking at each section and finish

-:--- No data available at this section

NA No data available



Page 10/13



# Horse/Jockey Name Final Rank Fastest Section Time (Section) Top Speed [km/h] (Section) Race State Snowy Finn 9 0:08.66 (Overall) 68.8 (1000m) Finished



#### **Ipswich QLD Professional**

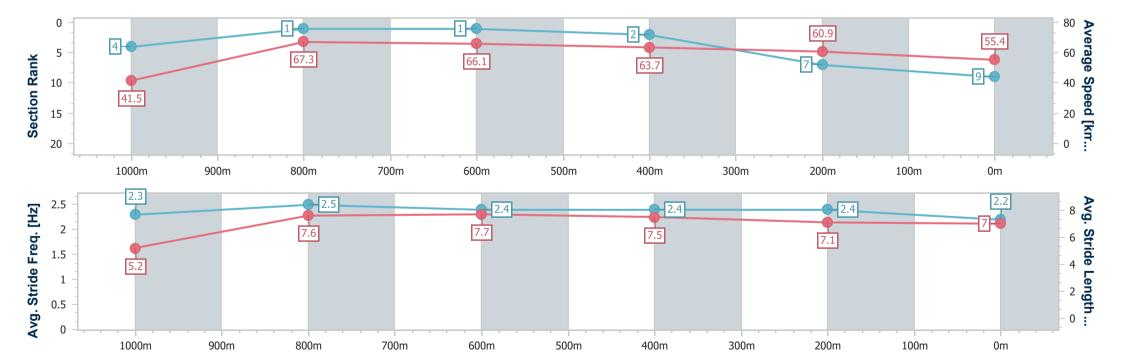
### Race 8: RAY WHITE IPSWICH RATINGS BAND 0 - 58 Handicap - 1100m



27 December 2024 - 17:55

Track Rating: Good 4, Weather: Fine, Rail Position: +7m Entire

Section	Overall	1000m	800m	600m	400m	200m
Section Times	1:06.38 [9] (0:08.66)	0:57.72 [4] (0:10.71)	0:47.01 [1] (0:10.85)	0:36.16 [1] (0:11.33)	0:24.83 [2] (0:11.88)	0:12.95 [7] (0:12.95)
Average Speed [km/h]	41.5	67.3	66.1	63.7	60.9	55.4
Top Speed [km/h]	65.2	68.8	67.1	65.7	62.8	58.9
Avg. Dist. to Rail [m]	6.9	1.2	0.6	0.7	1.1	1.9
Avg. Stride Freq. [Hz]	2.3	2.5	2.4	2.4	2.4	2.2
Avg. Stride Length [m]	5.2	7.6	7.7	7.5	7.1	7.0



Report Created: Fri 27 December 2024 18:28 GMT+10

[] Ranking at each section and finish

-:--- No data available at this section

NA No data available



Page 11/13



#### Horse/Jockey Name All England **Final Rank** 10 **Fastest Section Time (Section)** 0:09.29 (Overall) Top Speed [km/h] (Section) 67.8 (800m) Race State Finished



#### **Ipswich QLD Professional**

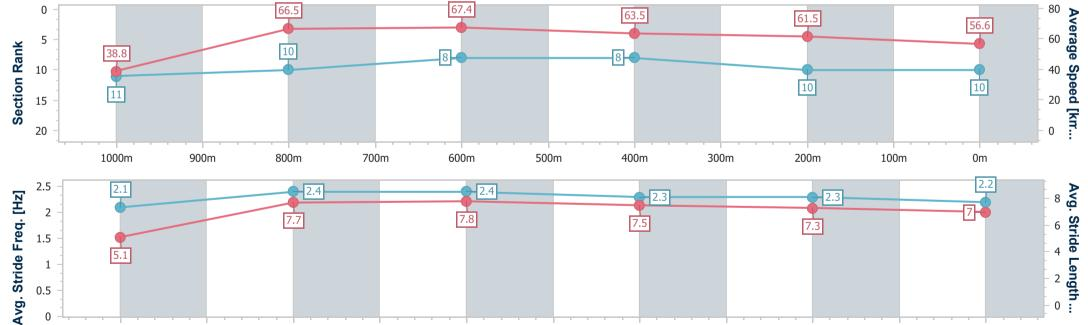
#### Race 8: RAY WHITE IPSWICH RATINGS BAND 0 - 58 Handicap -1100m



27 December 2024 - 17:55

Track Rating: Good 4, Weather: Fine, Rail Position: +7m Entire

Section	Overall	1000m	800m	600m	400m	200m				
Section Times	1:06.41 [10] (0:09.29)	0:57.12 [11] (0:10.81)	0:46.31 [10] (0:10.64)	0:35.67 [8] (0:11.27)	0:24.40 [8] (0:11.72)	0:12.68 [10] (0:12.68)				
Average Speed [km/h]	38.8	66.5	67.4	63.5	61.5	56.6				
Top Speed [km/h]	63.6	67.4	67.8	66.3	62.9	59.5				
Avg. Dist. to Rail [m]	8.7	0.7	1.4	1.3	0.4	0.4				
Avg. Stride Freq. [Hz]	2.1	2.4	2.4	2.3	2.3	2.2				
Avg. Stride Length [m]	5.1	7.7	7.8	7.5	7.3	7.0				



500m

400m

300m

200m

Report Created: Fri 27 December 2024 18:28 GMT+10

900m

800m

700m

600m

[] Ranking at each section and finish

No data available at this section -0----

1000m

No data available NA

0



0m

100m



Horse/Jockey Name	Stormtrooper
Final Rank	11
Fastest Section Time (Section)	0:08.94 (Overall)
Top Speed [km/h] (Section)	67.0 (800m)
Race State	Finished



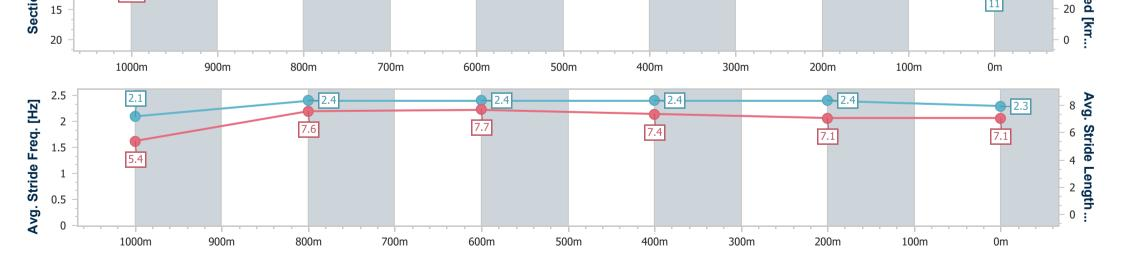
### Race 8: RAY WHITE IPSWICH RATINGS BAND 0 - 58 Handicap - 1100m



27 December 2024 - 17:55

Track Rating: Good 4, Weather: Fine, Rail Position: +7m Entire

							Track Rating: Good 4, Weather: Fine, Rail Position: +/m Entire
Section	Overall	1000m	800m	600m	400m	200m	
Section Times	1:06.95 [11] (0:08.94)	0:58.01 [9] (0:11.12)	0:46.89 [9] (0:11.04)	0:35.85 [11] (0:11.36)	0:24.49 [11] (0:11.92)	0:12.57 [11] (0:12.57)	
Average Speed [km/h]	40.4	65.2	65.2	63.5	60.6	57.1	
Top Speed [km/h]	62.5	66.5	67.0	65.6	62.0	59.5	
Avg. Dist. to Rail [m]	9.2	3.0	0.6	0.4	1.2	1.8	
Avg. Stride Freq. [Hz]	2.1	2.4	2.4	2.4	2.4	2.3	
Avg. Stride Length [m]	5.4	7.6	7.7	7.4	7.1	7.1	
0 - 5 - 10 - 9 - 40.4		9	.2		65.2		63.5 60.6 57.1 60 40 41 20



Report Created: Fri 27 December 2024 18:28 GMT+10

[] Ranking at each section and finish

-:--- No data available at this section

