

Mackay QLD Professional Race 6: HAVE A SAFE AND HAPPY NEW YEAR QTIS Class 2 Handicap -1200m 23 December 2024 - 16:44



Track Rating: Soft 5, Weather: Fine, Rail Position: +0m Entire

Sectio Field		S				Overall 1:10.25 (0:12.94)	1000m 0:57.31 (0:10.74)	800m 0:46.57 (0:10.67)	600m 0:35.90 (0:11.66)	400m 0:24.24 (0:12.07)	200m 0:12.17 (0:12.17)		Last 600m 0:35.90	
Rank	TAE	3 Horse/Jockey	Barrier	Top Speed [km/h]	Fastest Section							Margin		Distance Travelled [m]
1	1	TRICKETEER	3	67.8	0:10.76	1:10.25 [1]	0:56.79 [7]	0:46.03 [7]	0:35.25 [5]	0:23.82 [5]	0:12.10 [3]	1:10.25	0:35.25	
		Justin Stanley		1000m	1000m	(0:13.46)	(0:10.76)	(0:10.78)	(0:11.43)	(0:11.72)	(0:12.10)			
2	18	CHALKLEY	2	68.6	0:10.76	1:10.29 [2]	0:57.11 [3]	0:46.31 [4]	0:35.55 [4]	0:23.95 [4]	0:12.21 [1]	0.2L	0:35.55	-3
		McKenzie Apel		800m	800m	(0:13.18)	(0:10.80)	(0:10.76)	(0:11.60)	(0:11.74)	(0:12.21)			
3	13	MORE STYLISH	5	67.7	0:10.80	1:10.30 [3]	0:56.64 [9]	0:45.84 [9]	0:34.97 [9]	0:23.54 [9]	0:11.98 [6]	0.29L	0:34.97	-3
		Warwick Satherley		1000m	1000m	(0:13.66)	(0:10.80)	(0:10.87)	(0:11.43)	(0:11.56)	(0:11.98)			
4	3	WIN AND TONIC	7	70.8	0:10.72	1:10.78 [4]	0:57.84 [1]	0:47.10 [1]	0:36.38 [2]	0:24.77 [1]	0:12.68 [2]	3.1L	0:36.38	-6
		Jackson Murphy		1000m	800m	(0:12.94)	(0:10.74)	(0:10.72)	(0:11.61)	(0:12.09)	(0:12.68)			
5	5	LAMENTUM	11	68.7	0:10.77	1:10.82 [5]	0:57.18 [8]	0:46.41 [8]	0:35.61 [8]	0:24.11 [8]	0:12.41 [7]	3.31L	0:35.61	+6
		Georgina Cartwright		800m	1000m	(0:13.64)	(0:10.77)	(0:10.80)	(0:11.50)	(0:11.70)	(0:12.41)			
6	17	EYES ARE LION	4	66.9	0:10.90	1:10.97 [6]	0:57.01 [10]	0:46.11 [11]	0:35.19 [11]	0:23.83 [11]	0:12.30 [10]	4.19L	0:35.19	-11
		Chelsea Jokic		800m	1000m	(0:13.96)	(0:10.90)	(0:10.92)	(0:11.36)	(0:11.53)	(0:12.30)			
7	4	RICH DIVINITY	9	68.9	0:10.67	1:11.02 [7]	0:57.56 [6]	0:46.89 [5]	0:35.93 [7]	0:24.31 [7]	0:12.43 [9]	4.53L	0:35.93	+6
		Nathan Thomas		1000m	1000m	(0:13.46)	(0:10.67)	(0:10.96)	(0:11.62)	(0:11.88)	(0:12.43)			
8	14	ANSWERING	1	67.2	0:10.91	1:11.32 [8]	0:58.10 [4]	0:47.18 [6]	0:36.27 [6]	0:24.80 [6]	0:12.91 [8]	6.25L	0:36.27	-3
		Raul Silvera Olivera		800m	800m	(0:13.22)	(0:10.92)	(0:10.91)	(0:11.47)	(0:11.89)	(0:12.91)			
9	19	TSUNAMI FORCE	13	68.9	0:10.67	1:11.45 [9]	0:57.35 [11]	0:46.68 [10]	0:35.84 [10]	0:24.57 [10]	0:12.66 [11]	7.03L	0:35.84	+5
		Pietro Romeo		1000m	1000m	(0:14.10)	(0:10.67)	(0:10.84)	(0:11.27)	(0:11.91)	(0:12.66)			
10	16	WHITTLESFORD	10	70.3	0:10.47	1:11.61 [10]	0:58.32 [5]	0:47.85 [2]	0:37.26 [1]	0:25.49 [3]	0:13.41 [4]	8L	0:37.26	+4
		Adam Sewell		1000m	1000m	(0:13.29)	(0:10.47)	(0:10.59)	(0:11.77)	(0:12.08)	(0:13.41)			

Scratched: Mishani Perfection (#15), Scrub Chain (#8), Cumin Spinner (#9), Woodstock Rock (#12), Underrated (#11), Swahili Mai (#20), Roth 'N' Bubble (#10)

Report Created: Mon 23 December 2024 17:40 GM (Note: Timing is based on position data)

- [] Ranking at each section and finish
- -:--.-- No data available at this section

NA No data available

- SCN Saddle cloth number
- DNF Did not finish

DNT Did not track



Page 1/15



Mackay QLD Professional Race 6: HAVE A SAFE AND HAPPY NEW YEAR QTIS Class 2 Handicap -1200m 23 December 2024 - 16:44



Track Rating: Soft 5, Weather: Fine, Rail Position: +0m Entire

Section Field Times						Overall 1:10.25 (0:12.94)	1000m 0:57.31 (0:10.74)	800m 0:46.57 (0:10.67)	600m 0:35.90 (0:11.66)	400m 0:24.24 (0:12.07)	200m 0:12.17 (0:12.17)		Last 600m 0:35.90	
Rank	TAE	3 Horse/Jockey	Barrier	Top Speed [km/h]	Fastest Section							Margin		Distance Travelled [m]
11	7	CICCONE	6	67.3	0:10.87	1:11.71 [11]	0:57.47 [12]	0:46.37 [12]	0:35.50 [12]	0:24.03 [12]	0:12.48 [12]	8.55L	0:35.50	-4
		Luke Miller		800m	800m	(0:14.24)	(0:11.10)	(0:10.87)	(0:11.47)	(0:11.55)	(0:12.48)			
12	6	MISHANI MAVERICK	8	70.4	0:10.66	1:11.89 [12]	0:58.87 [2]	0:48.11 [3]	0:37.45 [3]	0:25.79 [2]	0:13.60 [5]	9.65L	0:37.45	+1
		Olivia Kendal		800m	800m	(0:13.02)	(0:10.76)	(0:10.66)	(0:11.66)	(0:12.19)	(0:13.60)			
13	2	HYDE PARK	12	67.2	0:10.86	1:12.66 [13]	0:57.70 [13]	0:46.24 [13]	0:35.38 [13]	0:24.05 [13]	0:12.57 [13]	14.16L	0:35.38	-5
		Ashley Butler		800m	800m	(0:14.96)	(0:11.46)	(0:10.86)	(0:11.33)	(0:11.48)	(0:12.57)			

Scratched: Mishani Perfection (#15), Scrub Chain (#8), Cumin Spinner (#9), Woodstock Rock (#12), Underrated (#11), Swahili Mai (#20), Roth 'N' Bubble (#10)

Report Created: Mon 23 December 2024 17:40 GM (Note: Timing is based on position data)

- [] Ranking at each section and finish
- -:--- No data available at this section

NA No data available

SCN Saddle cloth number DNF Did not finish

DNT Did not track



Page 2/15

E

Т

Horse/Jockey Name	Tricketeer
Final Rank	1
Fastest Section Time (Section)	0:10.76 (1000m)
Top Speed [km/h] (Section)	67.8 (1000m)
Race State	Finished





Page 3/15

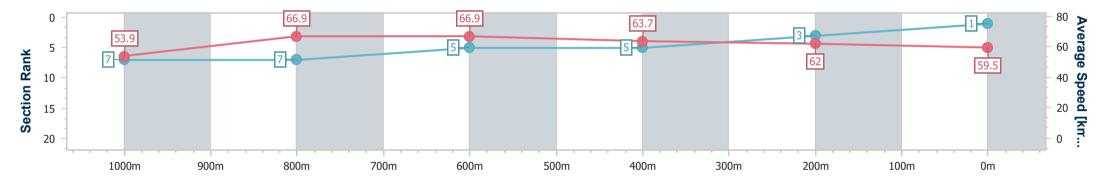
TRIPLESDATA

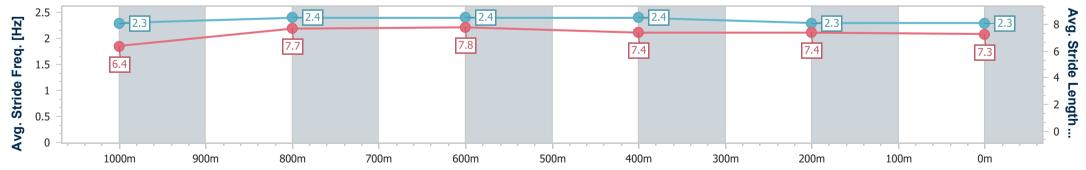
Track Rating: Soft 5, Weather: Fine, Rail Position: +0m Entire

data processed by

Section	Overall	1000m	800m	600m	400m	200m			
Section Times	1:10.25 [1] (0:13.46)	0:56.79 [7] (0:10.76)	0:46.03 [7] (0:10.78)	0:35.25 [5] (0:11.43)	0:23.82 [5] (0:11.72)	0:12.10 [3] (0:12.10)			
Average Speed [km/h]	53.9	66.9	66.9	63.7	62.0	59.5			
Top Speed [km/h]	66.8	67.8	67.4	65.5	62.6	61.6			
Avg. Dist. to Rail [m]	3.7	0.4	0.6	1.9	4.1	5.4			
Avg. Stride Freq. [Hz]	2.3	2.4	2.4	2.4	2.3	2.3			
Avg. Stride Length [m]	6.4	7.7	7.8	7.4	7.4	7.3			

RACING





Report Created: Mon 23 December 2024 17:40 GMT+10

[] Ranking at each section and finish

-:--- No data available at this section

E

Т

Horse/Jockey Name	Chalkley
Final Rank	2
Fastest Section Time (Section)	0:10.76 (800m)
Fop Speed [km/h] (Section)	68.6 (800m)
Race State	Finished





Page 4/15

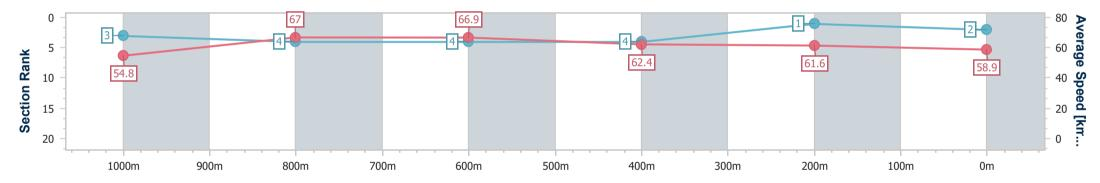
TRIPLESDATA

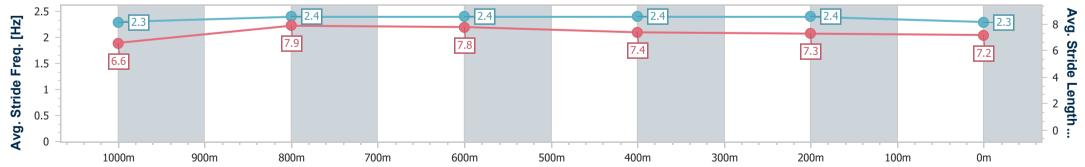
Track Rating: Soft 5, Weather: Fine, Rail Position: +0m Entire

data processed by

Section	Overall	1000m	800m	600m	400m	200m				
Section Times	1:10.29 [2] (0:13.18)	0:57.11 [3] (0:10.80)	0:46.31 [4] (0:10.76)	0:35.55 [4] (0:11.60)	0:23.95 [4] (0:11.74)	0:12.21 [1] (0:12.21)				
Average Speed [km/h]	54.8	67.0	66.9	62.4	61.6	58.9				
Top Speed [km/h]	67.5	67.7	68.6	65.3	62.8	61.7				
Avg. Dist. to Rail [m]	2.1	0.8	0.4	1.0	3.2	4.5				
Avg. Stride Freq. [Hz]	2.3	2.4	2.4	2.4	2.4	2.3				
Avg. Stride Length [m]	6.6	7.9	7.8	7.4	7.3	7.2				

RACING





Report Created: Mon 23 December 2024 17:40 GMT+10

[] Ranking at each section and finish

-:--- No data available at this section

E

Т

Horse/Jockey Name	More Stylish
Final Rank	3
Fastest Section Time (Section)	0:10.80 (1000m)
Top Speed [km/h] (Section)	67.7 (1000m)
Race State	Finished





Page 5/15

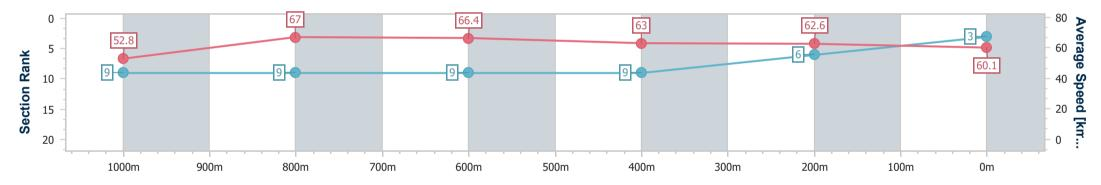
TRIPLESDATA

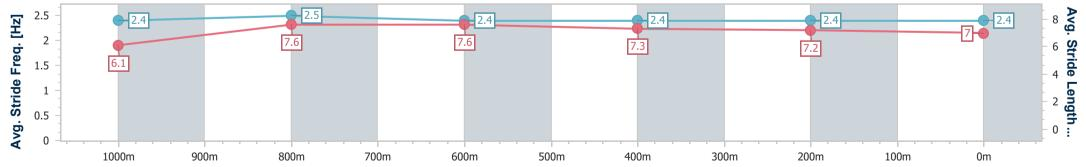
Track Rating: Soft 5, Weather: Fine, Rail Position: +0m Entire

data processed by

Section	Overall	1000m	800m	600m	400m	200m				
Section Times	1:10.30 [3] (0:13.66)	0:56.64 [9] (0:10.80)	0:45.84 [9] (0:10.87)	0:34.97 [9] (0:11.43)	0:23.54 [9] (0:11.56)	0:11.98 [6] (0:11.98)				
Average Speed [km/h]	52.8	67.0	66.4	63.0	62.6	60.1				
Top Speed [km/h]	65.8	67.7	67.4	65.1	64.0	62.1				
Avg. Dist. to Rail [m]	3.6	0.8	0.7	0.8	3.4	4.3				
Avg. Stride Freq. [Hz]	2.4	2.5	2.4	2.4	2.4	2.4				
Avg. Stride Length [m]	6.1	7.6	7.6	7.3	7.2	7.0				

RACING





Report Created: Mon 23 December 2024 17:40 GMT+10

[] Ranking at each section and finish

-:--- No data available at this section

Horse/Jockey Name	Win And Tonic
Final Rank	4
Fastest Section Time (Section)	0:10.72 (800m)
Top Speed [km/h] (Section)	70.8 (1000m)
Race State	Finished

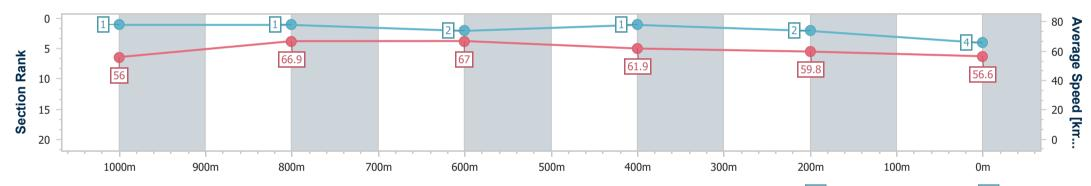


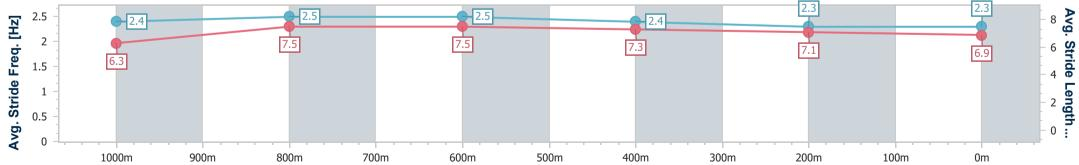


Track Rating: Soft 5, Weather: Fine, Rail Position: +0m Entire

Section	Overall	1000m	800m	600m	400m	200m		
Section Times	1:10.78 [4] (0:12.94)	0:57.84 [1] (0:10.74)	0:47.10 [1] (0:10.72)	0:36.38 [2] (0:11.61)	0:24.77 [1] (0:12.09)	0:12.68 [2] (0:12.68)		
Average Speed [km/h]	56.0	66.9	67.0	61.9	59.8	56.6		
Top Speed [km/h]	70.4	70.8	68.7	64.6	60.7	58.7		
Avg. Dist. to Rail [m]	3.9	0.9	0.6	0.6	1.1	1.8		
Avg. Stride Freq. [Hz]	2.4	2.5	2.5	2.4	2.3	2.3		
Avg. Stride Length [m]	6.3	7.5	7.5	7.3	7.1	6.9		

RACING





Report Created: Mon 23 December 2024 17:40 GMT+10

[] Ranking at each section and finish

-:--- No data available at this section

NA No data available



Page 6/15

7	

Horse/Jockey Name	Lamentum
Final Rank	5
Fastest Section Time (Section)	0:10.77 (1000m)
Top Speed [km/h] (Section)	68.7 (800m)
Race State	Finished

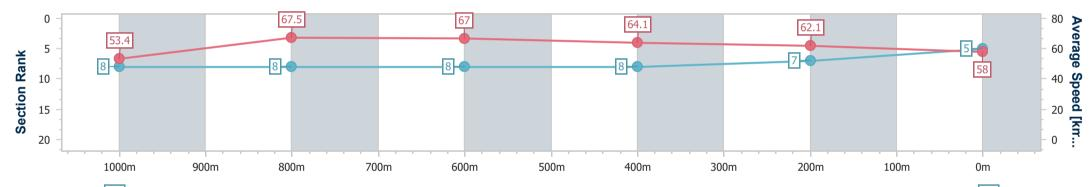


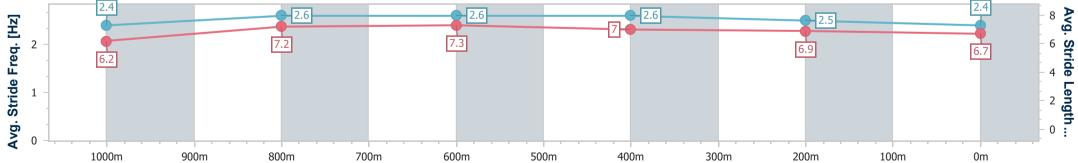


Track Rating: Soft 5, Weather: Fine, Rail Position: +0m Entire

Section	Overall	1000m	800m	600m	400m	200m				
Section Times	1:10.82 [5] (0:13.64)	0:57.18 [8] (0:10.77)	0:46.41 [8] (0:10.80)	0:35.61 [8] (0:11.50)	0:24.11 [8] (0:11.70)	0:12.41 [7] (0:12.41)				
Average Speed [km/h]	53.4	67.5	67.0	64.1	62.1	58.0				
Top Speed [km/h]	67.4	68.2	68.7	66.4	63.5	61.7				
Avg. Dist. to Rail [m]	8.2	2.9	2.5	3.0	5.4	6.6				
Avg. Stride Freq. [Hz]	2.4	2.6	2.6	2.6	2.5	2.4				
Avg. Stride Length [m]	6.2	7.2	7.3	7.0	6.9	6.7				

RACING





Report Created: Mon 23 December 2024 17:40 GMT+10

[] Ranking at each section and finish

No data available at this section -0----

No data available NA



Page 7/15

Horse/Jockey Name	Eyes Are Lion
Final Rank	6
Fastest Section Time (Section)	0:10.90 (1000m)
Top Speed [km/h] (Section)	66.9 (800m)
Race State	Finished

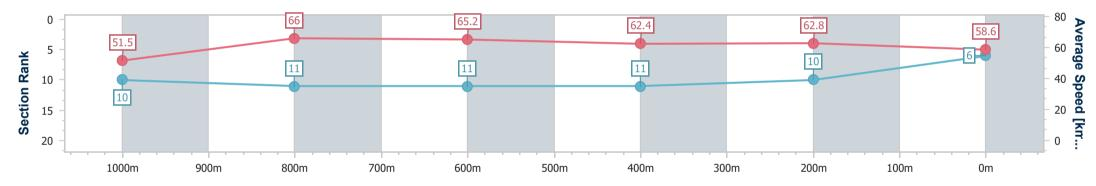


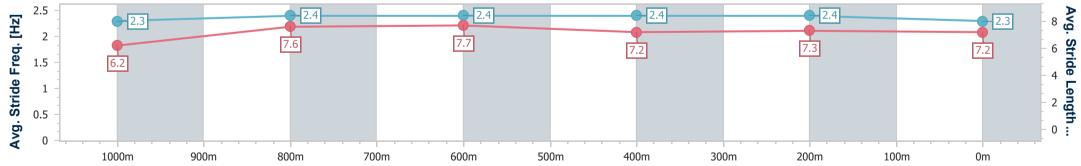


Track Rating: Soft 5, Weather: Fine, Rail Position: +0m Entire

Section	Overall	1000m	800m	600m	400m	200m				
Section Times	1:10.97 [6] (0:13.96)	0:57.01 [10] (0:10.90)	0:46.11 [11] (0:10.92)	0:35.19 [11] (0:11.36)	0:23.83 [11] (0:11.53)	0:12.30 [10] (0:12.30)				
Average Speed [km/h]	51.5	66.0	65.2	62.4	62.8	58.6				
Top Speed [km/h]	64.5	66.7	66.9	63.7	63.8	62.4				
Avg. Dist. to Rail [m]	2.1	0.8	2.4	2.1	4.2	5.3				
Avg. Stride Freq. [Hz]	2.3	2.4	2.4	2.4	2.4	2.3				
Avg. Stride Length [m]	6.2	7.6	7.7	7.2	7.3	7.2				

RACING





Report Created: Mon 23 December 2024 17:40 GMT+10

[] Ranking at each section and finish

-:--- No data available at this section

NA No data available



Page 8/15

Horse/Jockey Name	Rich Divinity
Final Rank	7
Fastest Section Time (Section)	0:10.67 (1000m)
Top Speed [km/h] (Section)	68.9 (1000m)
Race State	Finished

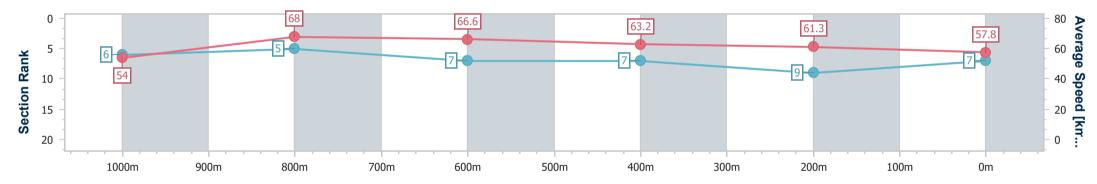


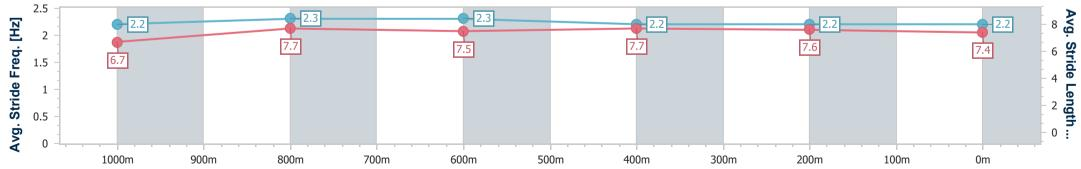


Track Rating: Soft 5, Weather: Fine, Rail Position: +0m Entire

Section	Overall	1000m	800m	600m	400m	200m				
Section Times	1:11.02 [7] (0:13.46)	0:57.56 [6] (0:10.67)	0:46.89 [5] (0:10.96)	0:35.93 [7] (0:11.62)	0:24.31 [7] (0:11.88)	0:12.43 [9] (0:12.43)				
Average Speed [km/h]	54.0	68.0	66.6	63.2	61.3	57.8				
Top Speed [km/h]	68.0	68.9	68.6	65.3	62.3	60.1				
Avg. Dist. to Rail [m]	7.2	2.8	3.7	2.7	6.0	6.8				
Avg. Stride Freq. [Hz]	2.2	2.3	2.3	2.2	2.2	2.2				
Avg. Stride Length [m]	6.7	7.7	7.5	7.7	7.6	7.4				

RACING





Report Created: Mon 23 December 2024 17:40 GMT+10

[] Ranking at each section and finish

No data available at this section $\{a_i^*\}_{i=1,\dots,n-1}$

No data available NA



Page 9/15

Horse/Jockey Name	Answering
Final Rank	8
Fastest Section Time (Section)	0:10.91 (800m)
Top Speed [km/h] (Section)	67.2 (800m)
Race State	Finished

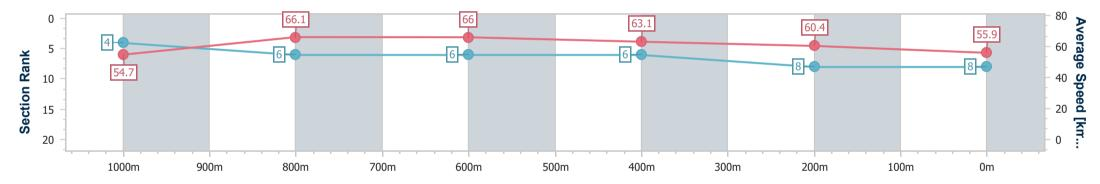


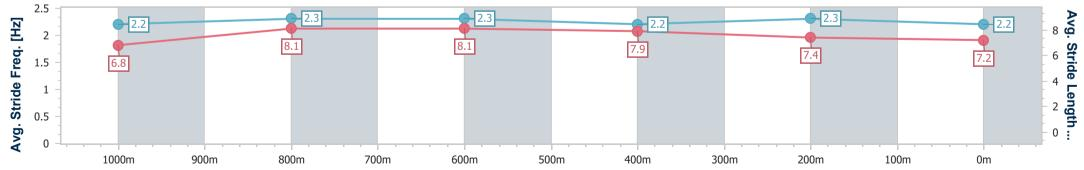


Track Rating: Soft 5, Weather: Fine, Rail Position: +0m Entire

Section	Overall	1000m	800m	600m	400m	200m				
Section Times	1:11.32 [8] (0:13.22)	0:58.10 [4] (0:10.92)	0:47.18 [6] (0:10.91)	0:36.27 [6] (0:11.47)	0:24.80 [6] (0:11.89)	0:12.91 [8] (0:12.91)				
Average Speed [km/h]	54.7	66.1	66.0	63.1	60.4	55.9				
Top Speed [km/h]	66.6	66.6	67.2	65.0	62.0	57.0				
Avg. Dist. to Rail [m]	1.4	1.1	1.4	0.3	1.0	1.1				
Avg. Stride Freq. [Hz]	2.2	2.3	2.3	2.2	2.3	2.2				
Avg. Stride Length [m]	6.8	8.1	8.1	7.9	7.4	7.2				

RACING





Report Created: Mon 23 December 2024 17:40 GMT+10

[] Ranking at each section and finish

No data available at this section $\{a_i^*\}_{i=1,\dots,n-1}$

No data available NA



Page 10/15

1	

Horse/Jockey Name	Tsunami Force
Final Rank	9
Fastest Section Time (Section)	0:10.67 (1000m)
Top Speed [km/h] (Section)	68.9 (1000m)
Race State	Finished

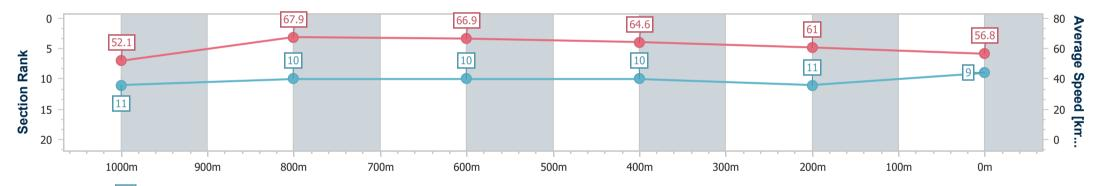


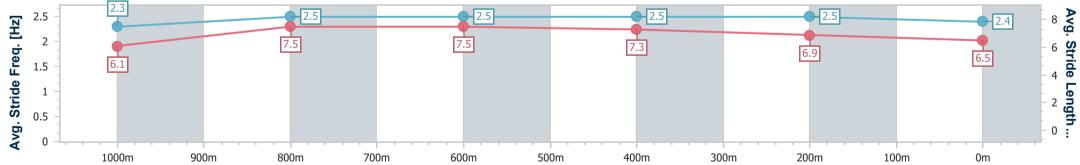


Track Rating: Soft 5, Weather: Fine, Rail Position: +0m Entire

Section	Overall	1000m	800m	600m	400m	200m				
Section Times	1:11.45 [9] (0:14.10)	0:57.35 [11] (0:10.67)	0:46.68 [10] (0:10.84)	0:35.84 [10] (0:11.27)	0:24.57 [10] (0:11.91)	0:12.66 [11] (0:12.66)				
Average Speed [km/h]	52.1	67.9	66.9	64.6	61.0	56.8				
Top Speed [km/h]	68.5	68.9	68.3	66.9	63.0	59.6				
Avg. Dist. to Rail [m]	11.1	2.5	2.5	1.3	6.7	7.3				
Avg. Stride Freq. [Hz]	2.3	2.5	2.5	2.5	2.5	2.4				
Avg. Stride Length [m]	6.1	7.5	7.5	7.3	6.9	6.5				

RACING





Report Created: Mon 23 December 2024 17:40 GMT+10

[] Ranking at each section and finish

-:--- No data available at this section

NA No data available



Page 11/15

1	

Horse/Jockey Name	Whittlesford
Final Rank	10
Fastest Section Time (Section)	0:10.47 (1000m)
Top Speed [km/h] (Section)	70.3 (1000m)
Race State	Finished





Page 12/15

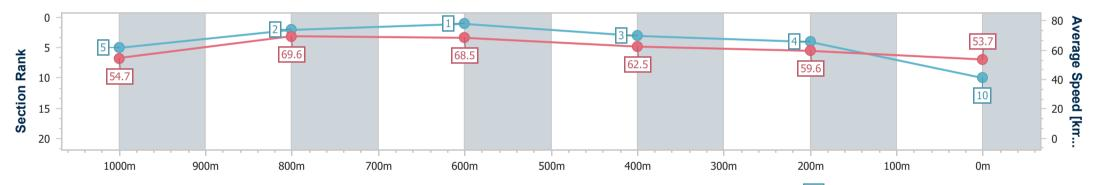
TRIPLESDATA

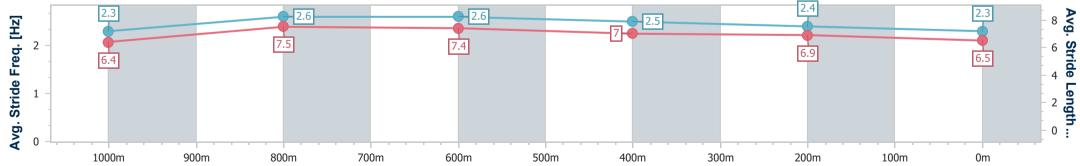
Track Rating: Soft 5, Weather: Fine, Rail Position: +0m Entire

data processed by

Section	Overall	1000m	800m	600m	400m	200m				
Section Times	1:11.61 [10] (0:13.29)	0:58.32 [5] (0:10.47)	0:47.85 [2] (0:10.59)	0:37.26 [1] (0:11.77)	0:25.49 [3] (0:12.08)	0:13.41 [4] (0:13.41)				
Average Speed [km/h]	54.7	69.6	68.5	62.5	59.6	53.7				
Top Speed [km/h]	69.2	70.3	70.2	65.4	61.2	58.2				
Avg. Dist. to Rail [m]	7.9	2.9	3.3	2.4	2.1	2.9				
Avg. Stride Freq. [Hz]	2.3	2.6	2.6	2.5	2.4	2.3				
Avg. Stride Length [m]	6.4	7.5	7.4	7.0	6.9	6.5				

RACING





Report Created: Mon 23 December 2024 17:40 GMT+10

[] Ranking at each section and finish

-:--- No data available at this section

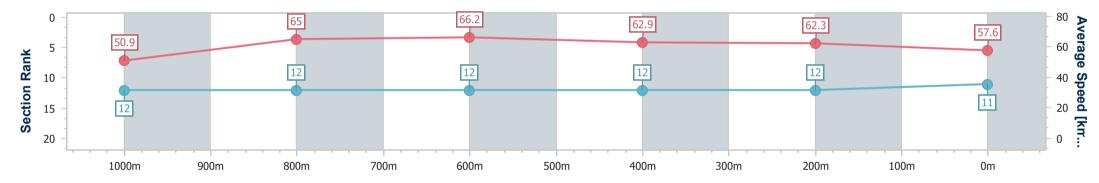
Horse/Jockey Name	Ciccone
Final Rank	11
Fastest Section Time (Section)	0:10.87 (800m)
Top Speed [km/h] (Section)	67.3 (800m)
Race State	Finished

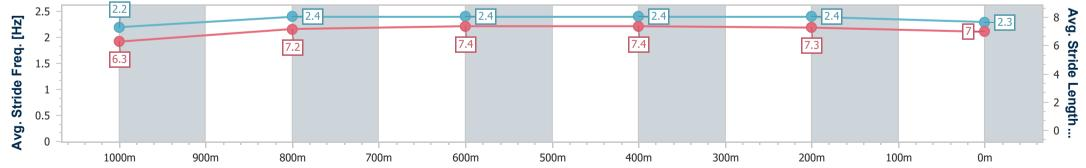
Mackay QLD Professional Race 6: HAVE A SAFE AND HAPPY NEW YEAR QTIS Class 2 Handicap - 1200m 23 December 2024 - 16:44



Track Rating: Soft 5, Weather: Fine, Rail Position: +0m Entire

Section	Overall	1000m	800m	600m	400m	200m			
Section Times	1:11.71 [11] (0:14.24)	0:57.47 [12] (0:11.10)	0:46.37 [12] (0:10.87)	0:35.50 [12] (0:11.47)	0:24.03 [12] (0:11.55)	0:12.48 [12] (0:12.48)			
Average Speed [km/h]	50.9	65.0	66.2	62.9	62.3	57.6			
Top Speed [km/h]	62.1	67.3	67.3	64.6	62.8	61.2			
Avg. Dist. to Rail [m]	4.1	0.5	0.3	0.6	0.6	0.4			
Avg. Stride Freq. [Hz]	2.2	2.4	2.4	2.4	2.4	2.3			
Avg. Stride Length [m]	6.3	7.2	7.4	7.4	7.3	7.0			





Report Created: Mon 23 December 2024 17:40 GMT+10

[] Ranking at each section and finish

No data available at this section -0----

No data available NA



Page 13/15

1	

Horse/Jockey Name	Mishani Maverick
Final Rank	12
Fastest Section Time (Section)	0:10.66 (800m)
Top Speed [km/h] (Section)	70.4 (800m)
Race State	Finished





Page 14/15

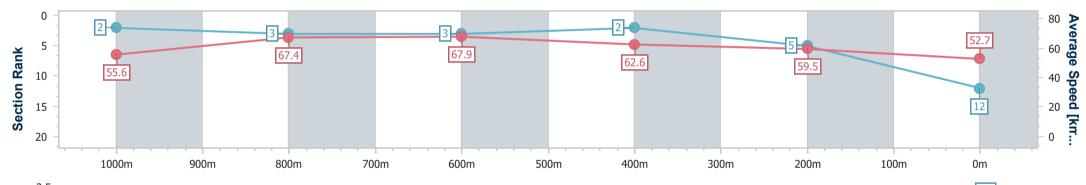
TRIPLESDATA

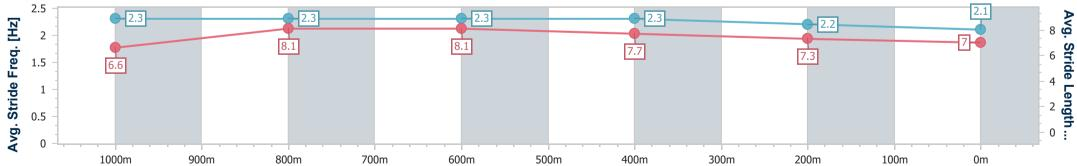
Track Rating: Soft 5, Weather: Fine, Rail Position: +0m Entire

data processed by

Section	Overall	1000m	800m	600m	400m	200m				
Section Times	1:11.89 [12] (0:13.02)	0:58.87 [2] (0:10.76)	0:48.11 [3] (0:10.66)	0:37.45 [3] (0:11.66)	0:25.79 [2] (0:12.19)	0:13.60 [5] (0:13.60)				
Average Speed [km/h]	55.6	67.4	67.9	62.6	59.5	52.7				
Top Speed [km/h]	68.0	69.3	70.4	66.0	61.1	60.2				
Avg. Dist. to Rail [m]	5.4	2.0	2.1	1.5	2.0	2.4				
Avg. Stride Freq. [Hz]	2.3	2.3	2.3	2.3	2.2	2.1				
Avg. Stride Length [m]	6.6	8.1	8.1	7.7	7.3	7.0				

RACING





Report Created: Mon 23 December 2024 17:40 GMT+10

[] Ranking at each section and finish

-:--- No data available at this section

Horse/Jockey Name	Hyde Park
Final Rank	13
Fastest Section Time (Section)	0:10.86 (800m)
Top Speed [km/h] (Section)	67.2 (800m)
Race State	Finished

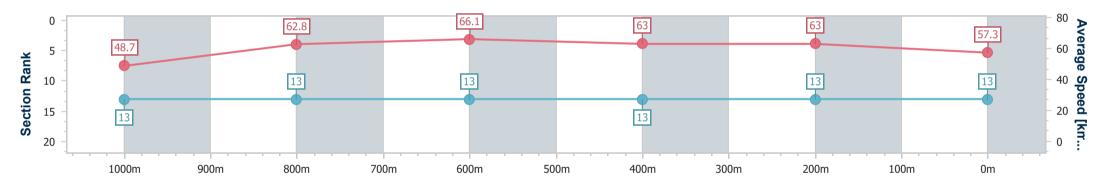
Mackay QLD Professional Race 6: HAVE A SAFE AND HAPPY NEW YEAR QTIS Class 2 Handicap - 1200m 23 December 2024 - 16:44

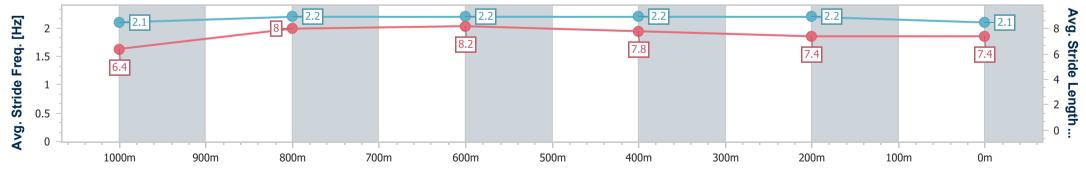


Track Rating: Soft 5, Weather: Fine, Rail Position: +0m Entire

Section	Overall	1000m	800m	600m	400m	200m			
Section Times	1:12.66 [13] (0:14.96)	0:57.70 [13] (0:11.46)	0:46.24 [13] (0:10.86)	0:35.38 [13] (0:11.33)	0:24.05 [13] (0:11.48)	0:12.57 [13] (0:12.57)			
Average Speed [km/h]	48.7	62.8	66.1	63.0	63.0	57.3			
Top Speed [km/h]	58.6	66.2	67.2	63.8	63.3	62.3			
Avg. Dist. to Rail [m]	8.1	0.6	0.9	1.3	4.0	6.1			
Avg. Stride Freq. [Hz]	2.1	2.2	2.2	2.2	2.2	2.1			
Avg. Stride Length [m]	6.4	8.0	8.2	7.8	7.4	7.4			

RACING





Report Created: Mon 23 December 2024 17:40 GMT+10

[] Ranking at each section and finish

-:--- No data available at this section

NA No data available



Page 15/15