

Ipswich QLD Professional Race 1: VALE BARRY HINTON QTIS Three-Year-Old Maiden Handicap -800m 21 December 2024 - 13:04



Track Rating: Soft 5, Weather: Fine, Rail Position: +5m Entire

| Section Field | | S | | | | Overall 0:45.86 (0:13.42) | 600m 0:32.44 (0:10.23) | 400m 0:22.21 (0:10.75) | 200m 0:11.46 (0:11.46) | | Last 600m 0:32.44 | |
|------------------|-----|-------------------|---------|---------------------|--------------------|---------------------------------|------------------------------|------------------------------|------------------------------|---------|----------------------|---------------------------|
| Rank | ΤΑΙ | 3 Horse/Jockey | Barrier | Top Speed [km/h] | Fastest Section | | | | | Margin | | Distance Travelled [m] |
| 1 | 3 | MISHANI HITMAN | 9 | 72.4 | 0:10.20 | 0:45.86 [1] | 0:32.41 [2] | 0:22.21 [1] | 0:11.46 [1] | 0:45.86 | 0:32.41 | |
| | | Olivia Kendal | | 600m | 600m | (0:13.45) | (0:10.20) | (0:10.75) | (0:11.46) | | | |
| 2 | 9 | CHARLOTTE'S HERE | 5 | 71.1 | 0:10.28 | 0:45.94 [2] | 0:32.52 [1] | 0:22.24 [2] | 0:11.48 [2] | 0.47L | 0:32.52 | -2 |
| | | Matthew Palmer | | Overall | 600m | (0:13.42) | (0:10.28) | (0:10.76) | (0:11.48) | | | |
| 3 | 1 | DAY TO REMEMBER | 2 | 70.8 | 0:10.47 | 0:46.22 [3] | 0:32.70 [3] | 0:22.23 [4] | 0:11.21 [4] | 2.12L | 0:32.70 | +0 |
| | | Montanna Savva | | 600m | 600m | (0:13.52) | (0:10.47) | (0:11.02) | (0:11.21) | | | |
| 4 | 8 | BODYSWERVE | 1 | 70.6 | 0:10.49 | 0:46.43 [4] | 0:32.78 [8] | 0:22.29 [8] | 0:11.44 [3] | 3.37L | 0:32.78 | -3 |
| | | Micheal Hellyer | | 600m | 600m | (0:13.65) | (0:10.49) | (0:10.85) | (0:11.44) | | | |
| 5 | 4 | UPTURN | 8 | 70.0 | 0:10.43 | 0:46.53 [5] | 0:32.90 [7] | 0:22.47 [5] | 0:11.41 [6] | 3.95L | 0:32.90 | +3 |
| | | Madeleine Wishart | | 600m | 600m | (0:13.63) | (0:10.43) | (0:11.06) | (0:11.41) | | | |
| 6 | 11 | SANDY GRIP | 10 | 70.9 | 0:10.44 | 0:46.73 [6] | 0:33.05 [9] | 0:22.61 [6] | 0:11.63 [5] | 5.09L | 0:33.05 | +4 |
| | | Anthony Allen | | 600m | 600m | (0:13.68) | (0:10.44) | (0:10.98) | (0:11.63) | | | |
| 7 | 10 | LUCKY MAN | 7 | 69.7 | 0:10.59 | 0:46.85 [7] | 0:33.31 [4] | 0:22.72 [7] | 0:11.42 [8] | 5.8L | 0:33.31 | +5 |
| | | Dan McGillivray | | 600m | 600m | (0:13.54) | (0:10.59) | (0:11.30) | (0:11.42) | | | |
| 8 | 2 | JUMBLED | 4 | 71.3 | 0:10.40 | 0:47.06 [8] | 0:33.49 [5] | 0:23.09 [3] | 0:11.84 [7] | 7.04L | 0:33.49 | +1 |
| | | Jace McMurray | | 600m | 600m | (0:13.57) | (0:10.40) | (0:11.25) | (0:11.84) | | | |
| 9 | 13 | LEUCAENA | 6 | 69.7 | 0:10.57 | 0:47.16 [9] | 0:33.58 [6] | 0:23.01 [9] | 0:11.58 [9] | 7.66L | 0:33.58 | +1 |
| | | Colleen Krahnen | | Overall | 600m | (0:13.58) | (0:10.57) | (0:11.43) | (0:11.58) | | | |
| 10 | 6 | ARNIE'S LANE | 3 | 68.2 | 0:10.70 | 0:47.28 [10] | 0:33.10 [10] | 0:22.40 [10] | 0:11.48 [10] | 8.34L | 0:33.10 | -2 |
| | | Brandon Lerena | | 600m | 600m | (0:14.18) | (0:10.70) | (0:10.92) | (0:11.48) | | | |

Scratched: Giggy (#5), Belle Affair (#7), Copenhagen Cat (#12), Addictive Piranha (#14)

Report Created: Sat 21 December 2024 13:46 GMT (Note: Timing is based on position data)

- [] Ranking at each section and finish
- -:--- No data available at this section

NA No data available

SCN Saddle cloth number DNF Did not finish

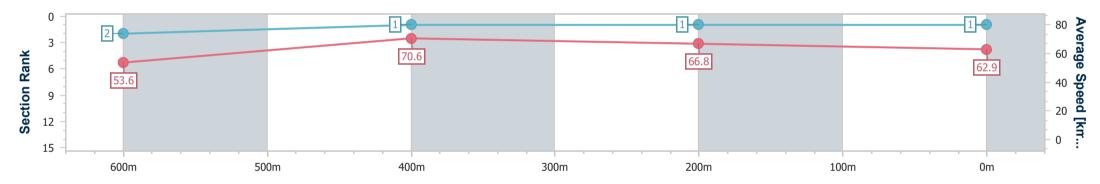
DNT Did not track

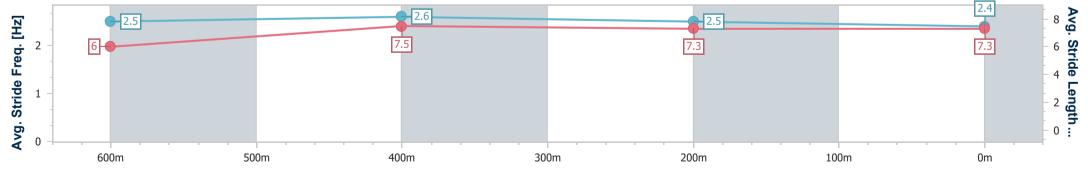


Page 1/11

| Horse/Jockey NameMishani HitmanFinal Rank1Fastest Section Time (Section)0:10.20 (600m)Top Speed [km/h] (Section)72.4 (600m)Race StateFinished | Ipswich QLD Professional Race 1: VALE BARRY HINTON QTIS Three-Year-Old Maiden Handicap - 800m 21 December 2024 - 13:04 Track Rating: Soft 5, Weather: Fine, Rail Position: +5m Entire |
|---|---|
|---|---|

| Section | Overall | 600m | 400m | 200m | | | | | |
|------------------------|--------------------------|--------------------------|--------------------------|--------------------------|--|--|--|--|--|
| Section Times | 0:45.86 [1] (0:13.45) | 0:32.41 [2] (0:10.20) | 0:22.21 [1] (0:10.75) | 0:11.46 [1] (0:11.46) | | | | | |
| Average Speed [km/h] | 53.6 | 70.6 | 66.8 | 62.9 | | | | | |
| Top Speed [km/h] | 70.9 | 72.4 | 68.6 | 65.0 | | | | | |
| Avg. Dist. to Rail [m] | 8.0 | 1.9 | 0.5 | 1.4 | | | | | |
| Avg. Stride Freq. [Hz] | 2.5 | 2.6 | 2.5 | 2.4 | | | | | |
| Avg. Stride Length [m] | 6.0 | 7.5 | 7.3 | 7.3 | | | | | |





[] Ranking at each section and finish

-:--.- No data available at this section

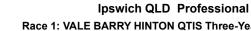
NA No data available



Page 2/11

hturfel

| | Horse/Jockey Name | Charlotte's Here | |
|--|--------------------------------|------------------|---|
| | Final Rank | 2 | 0 |
| | Fastest Section Time (Section) | 0:10.28 (600m) | |
| | Top Speed [km/h] (Section) | 71.1 (Overall) | |
| | Race State | Finished | |



Race 1: VALE BARRY HINTON QTIS Three-Year-Old Maiden Handicap - 800m 21 December 2024 - 13:04

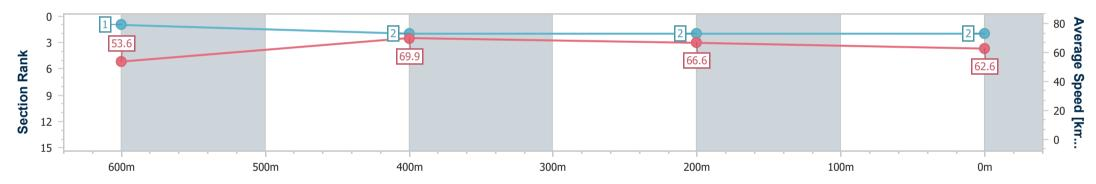


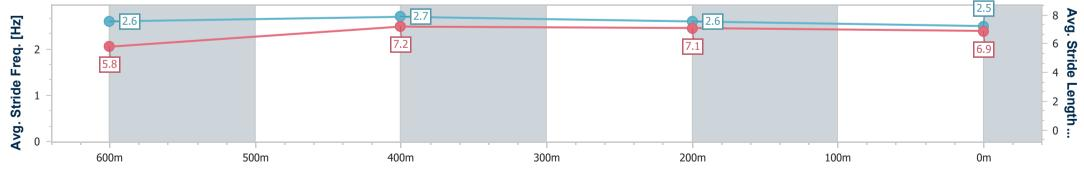
Page 3/11

Track Rating: Soft 5, Weather: Fine, Rail Position: +5m Entire

data processed by

| Section | Overall | 600m | 400m | 200m | | | | | |
|------------------------|--------------------------|--------------------------|--------------------------|--------------------------|--|--|--|--|--|
| Section Times | 0:45.94 [2] (0:13.42) | 0:32.52 [1] (0:10.28) | 0:22.24 [2] (0:10.76) | 0:11.48 [2] (0:11.48) | | | | | |
| Average Speed [km/h] | 53.6 | 69.9 | 66.6 | 62.6 | | | | | |
| Top Speed [km/h] | 71.1 | 71.0 | 67.8 | 64.7 | | | | | |
| Avg. Dist. to Rail [m] | 4.2 | 1.2 | 0.7 | 0.5 | | | | | |
| Avg. Stride Freq. [Hz] | 2.6 | 2.7 | 2.6 | 2.5 | | | | | |
| Avg. Stride Length [m] | 5.8 | 7.2 | 7.1 | 6.9 | | | | | |





Report Created: Sat 21 December 2024 13:47 GMT+10

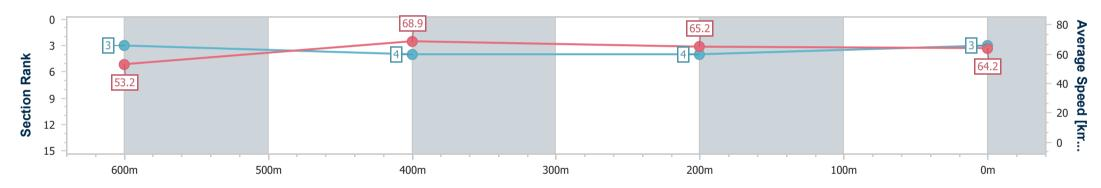
[] Ranking at each section and finish

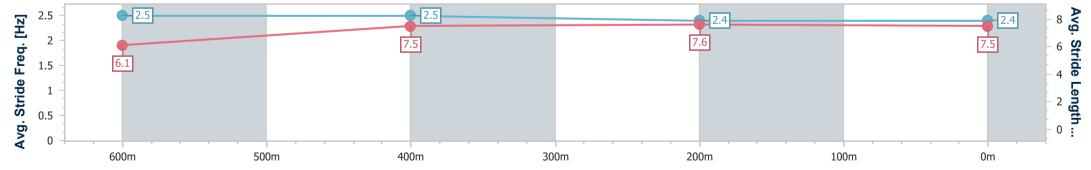
-:--- No data available at this section

NA No data available

| Horse/Jockey Name Final Rank Fastest Section Time (Section) Top Speed [km/h] (Section) Race State | Day To Remember 3 0:10.47 (600m) 70.8 (600m) Finished | Ipswich QLD Professional Race 1: VALE BARRY HINTON QTIS Three-Year-Old Maiden Handicap - 800m 21 December 2024 - 13:04 Track Rating: Soft 5, Weather: Fine, Rail Position: +5m Entire | Ipswichturfclub |
|---|---|---|-----------------|
| | | Track Rating: Soft 5, weather: Fine, Rail Position: +5m Entire | |

| Section | Overall | 600m | 400m | 200m |
|------------------------|--------------------------|--------------------------|--------------------------|--------------------------|
| Section Times | 0:46.22 [3] (0:13.52) | 0:32.70 [3] (0:10.47) | 0:22.23 [4] (0:11.02) | 0:11.21 [4] (0:11.21) |
| Average Speed [km/h] | 53.2 | 68.9 | 65.2 | 64.2 |
| Top Speed [km/h] | 70.3 | 70.8 | 67.5 | 65.2 |
| Avg. Dist. to Rail [m] | 2.2 | 0.6 | 0.8 | 1.9 |
| Avg. Stride Freq. [Hz] | 2.5 | 2.5 | 2.4 | 2.4 |
| Avg. Stride Length [m] | 6.1 | 7.5 | 7.6 | 7.5 |





Page 4/11

data processed by

Report Created: Sat 21 December 2024 13:47 GMT+10

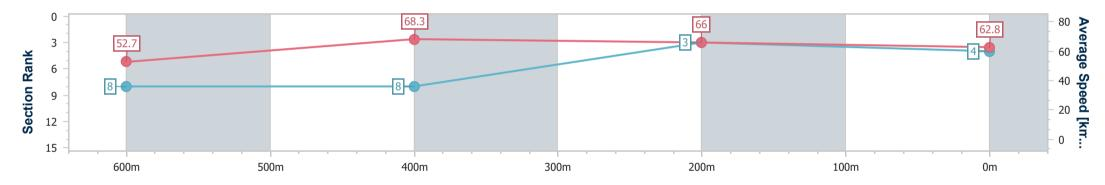
[] Ranking at each section and finish

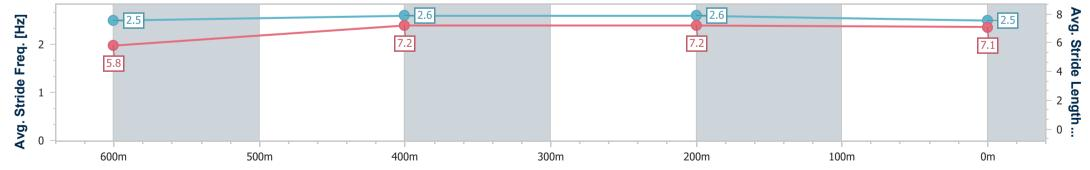
-:--- No data available at this section

NA No data available

| Horse/Jockey Name | Bodyswerve | | |
|--------------------------------|----------------|--|----|
| Final Rank | 4 | Ipswich QLD Professional | |
| Fastest Section Time (Section) | 0:10.49 (600m) | Race 1: VALE BARRY HINTON QTIS Three-Year-Old Maide Handicap - 800m | en |
| Top Speed [km/h] (Section) | 70.6 (600m) | 21 December 2024 - 13:04 | |
| Race State | Finished | Track Rating: Soft 5, Weather: Fine, Rail Position: +5m Entire | re |
| | | | • |

| Section | Overall | 600m | 400m | 200m | | | | |
|------------------------|--------------------------|--------------------------|--------------------------|--------------------------|--|--|--|--|
| Section Times | 0:46.43 [4] (0:13.65) | 0:32.78 [8] (0:10.49) | 0:22.29 [8] (0:10.85) | 0:11.44 [3] (0:11.44) | | | | |
| Average Speed [km/h] | 52.7 | 68.3 | 66.0 | 62.8 | | | | |
| Top Speed [km/h] | 70.1 | 70.6 | 67.0 | 65.1 | | | | |
| Avg. Dist. to Rail [m] | 1.0 | 2.5 | 1.2 | 0.8 | | | | |
| Avg. Stride Freq. [Hz] | 2.5 | 2.6 | 2.6 | 2.5 | | | | |
| Avg. Stride Length [m] | 5.8 | 7.2 | 7.2 | 7.1 | | | | |





Report Created: Sat 21 December 2024 13:47 GMT+10

[] Ranking at each section and finish

-:--.- No data available at this section

NA No data available



Page 5/11

Ipswichturfclub

| Horse/Jockey Name | Upturn |
|--------------------------------|----------------|
| Final Rank | 5 |
| Fastest Section Time (Section) | 0:10.43 (600m) |
| Top Speed [km/h] (Section) | 70.0 (600m) |
| Race State | Finished |

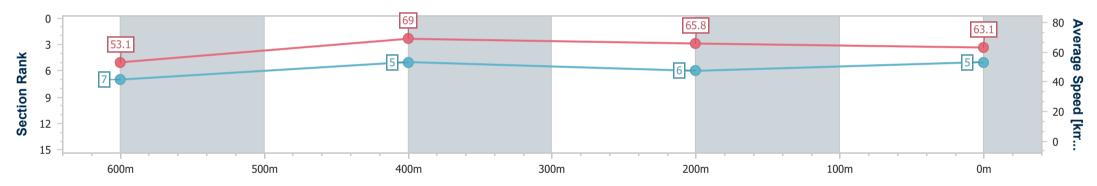


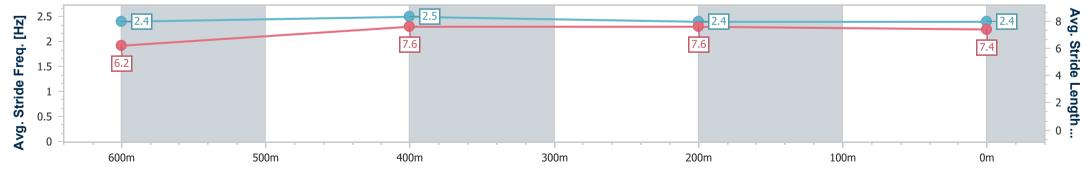
Ipswich QLD Professional Race 1: VALE BARRY HINTON QTIS Three-Year-Old Maiden Handicap - 800m



21 December 2024 - 13:04 Track Rating: Soft 5, Weather: Fine, Rail Position: +5m Entire

| Section | Overall | 600m | 400m | 200m | | | | | |
|------------------------|--------------------------|--------------------------|--------------------------|--------------------------|--|--|--|--|--|
| Section Times | 0:46.53 [5] (0:13.63) | 0:32.90 [7] (0:10.43) | 0:22.47 [5] (0:11.06) | 0:11.41 [6] (0:11.41) | | | | | |
| Average Speed [km/h] | 53.1 | 69.0 | 65.8 | 63.1 | | | | | |
| Top Speed [km/h] | 68.9 | 70.0 | 67.6 | 65.3 | | | | | |
| Avg. Dist. to Rail [m] | 7.6 | 2.2 | 3.1 | 5.0 | | | | | |
| Avg. Stride Freq. [Hz] | 2.4 | 2.5 | 2.4 | 2.4 | | | | | |
| Avg. Stride Length [m] | 6.2 | 7.6 | 7.6 | 7.4 | | | | | |





Report Created: Sat 21 December 2024 13:47 GMT+10

[] Ranking at each section and finish

-:--- No data available at this section

NA No data available



Page 6/11

| l l | |
|-----|--|

| Horse/Jockey Name | Sandy Grip |
|--------------------------------|----------------|
| Final Rank | 6 |
| Fastest Section Time (Section) | 0:10.44 (600m) |
| Top Speed [km/h] (Section) | 70.9 (600m) |
| Race State | Finished |
| | |



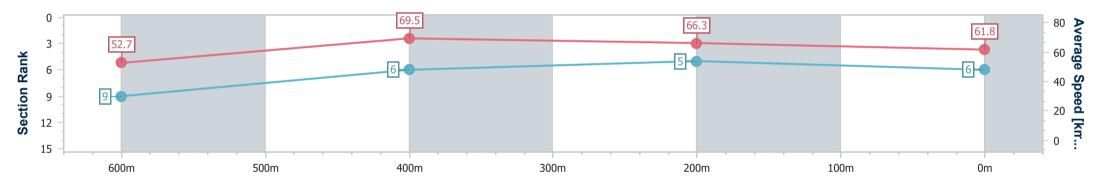
Ipswich QLD Professional Race 1: VALE BARRY HINTON QTIS Three-Year-Old Maiden

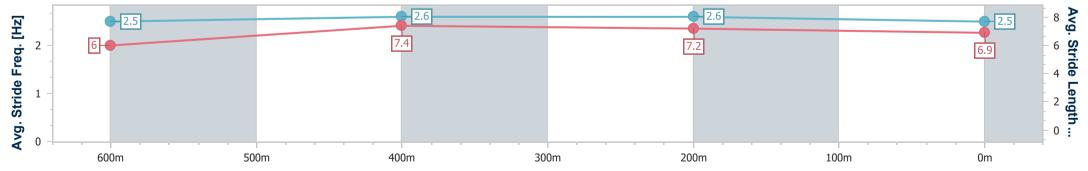
VALE BARRY HINTON QTIS Three-Year-Old Maiden Handicap - 800m Ir 21 December 2024 - 13:04



Track Rating: Soft 5, Weather: Fine, Rail Position: +5m Entire

| Section | Overall | 600m | 400m | 200m | | | | | |
|------------------------|--------------------------|--------------------------|--------------------------|--------------------------|--|--|--|--|--|
| Section Times | 0:46.73 [6] (0:13.68) | 0:33.05 [9] (0:10.44) | 0:22.61 [6] (0:10.98) | 0:11.63 [5] (0:11.63) | | | | | |
| Average Speed [km/h] | 52.7 | 69.5 | 66.3 | 61.8 | | | | | |
| Top Speed [km/h] | 69.4 | 70.9 | 68.9 | 64.6 | | | | | |
| Avg. Dist. to Rail [m] | 10.0 | 3.2 | 3.0 | 5.9 | | | | | |
| Avg. Stride Freq. [Hz] | 2.5 | 2.6 | 2.6 | 2.5 | | | | | |
| Avg. Stride Length [m] | 6.0 | 7.4 | 7.2 | 6.9 | | | | | |





Report Created: Sat 21 December 2024 13:47 GMT+10

[] Ranking at each section and finish

-:--- No data available at this section

NA No data available



Page 7/11

| Horse/Jockey Name | Lucky Man |
|--------------------------------|----------------|
| Final Rank | 7 |
| Fastest Section Time (Section) | 0:10.59 (600m) |
| Top Speed [km/h] (Section) | 69.7 (600m) |
| Race State | Finished |
| | |

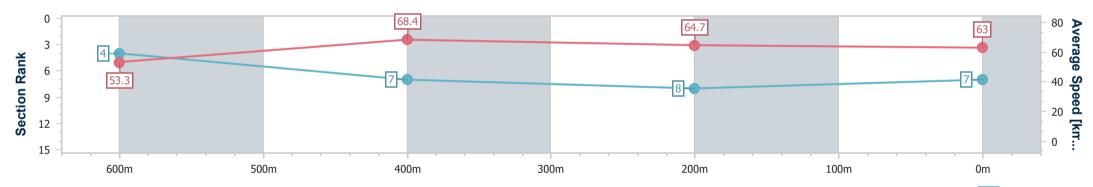


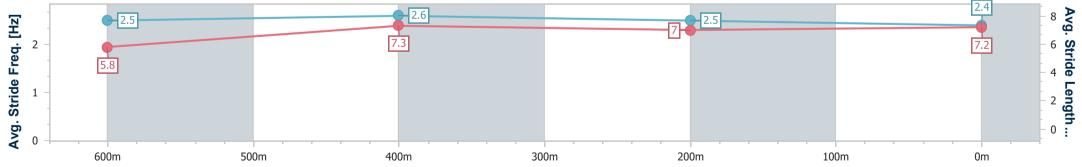
Race 1: VALE BARRY HINTON QTIS Three-Year-Old Maiden Handicap - 800m 21 December 2024 - 13:04



Track Rating: Soft 5, Weather: Fine, Rail Position: +5m Entire

| Section | Overall | 600m | 400m | 200m | | | | | |
|------------------------|--------------------------|--------------------------|--------------------------|--------------------------|--|--|--|--|--|
| Section Times | 0:46.85 [7] (0:13.54) | 0:33.31 [4] (0:10.59) | 0:22.72 [7] (0:11.30) | 0:11.42 [8] (0:11.42) | | | | | |
| Average Speed [km/h] | 53.3 | 68.4 | 64.7 | 63.0 | | | | | |
| Top Speed [km/h] | 69.5 | 69.7 | 67.6 | 64.7 | | | | | |
| Avg. Dist. to Rail [m] | 6.0 | 2.8 | 4.8 | 5.7 | | | | | |
| Avg. Stride Freq. [Hz] | 2.5 | 2.6 | 2.5 | 2.4 | | | | | |
| Avg. Stride Length [m] | 5.8 | 7.3 | 7.0 | 7.2 | | | | | |





Report Created: Sat 21 December 2024 13:47 GMT+10

[] Ranking at each section and finish

-:--- No data available at this section

NA No data available



Page 8/11

| Horse/Jockey Name | Jumbled |
|--------------------------------|----------------|
| Final Rank | 8 |
| Fastest Section Time (Section) | 0:10.40 (600m) |
| Top Speed [km/h] (Section) | 71.3 (600m) |
| Race State | Finished |
| | |

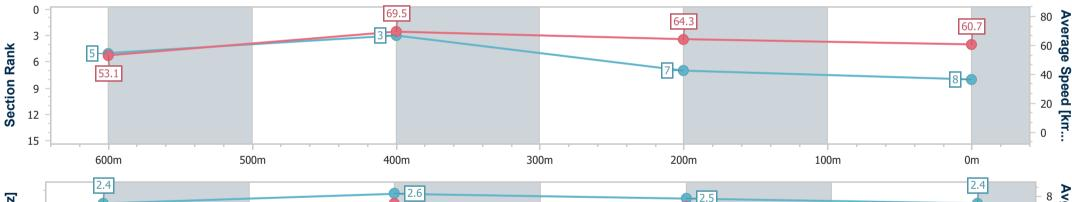


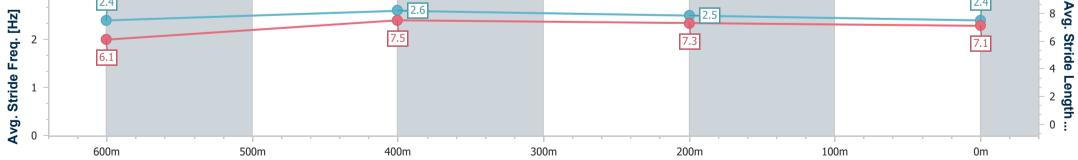
Ipswich QLD Professional Race 1: VALE BARRY HINTON QTIS Three-Year-Old Maiden Handicap - 800m



21 December 2024 - 13:04 Track Rating: Soft 5, Weather: Fine, Rail Position: +5m Entire

| Section | Overall | 600m | 400m | 200m | | | | | |
|------------------------|--------------------------|--------------------------|--------------------------|--------------------------|--|--|--|--|--|
| Section Times | 0:47.06 [8] (0:13.57) | 0:33.49 [5] (0:10.40) | 0:23.09 [3] (0:11.25) | 0:11.84 [7] (0:11.84) | | | | | |
| Average Speed [km/h] | 53.1 | 69.5 | 64.3 | 60.7 | | | | | |
| Top Speed [km/h] | 70.0 | 71.3 | 67.3 | 62.7 | | | | | |
| Avg. Dist. to Rail [m] | 3.2 | 1.2 | 1.5 | 1.3 | | | | | |
| Avg. Stride Freq. [Hz] | 2.4 | 2.6 | 2.5 | 2.4 | | | | | |
| Avg. Stride Length [m] | 6.1 | 7.5 | 7.3 | 7.1 | | | | | |





Report Created: Sat 21 December 2024 13:47 GMT+10

[] Ranking at each section and finish

-:--- No data available at this section

NA No data available



Page 9/11

| Horse/Jockey Name | Leucaena |
|--------------------------------|----------------|
| Final Rank | 9 |
| Fastest Section Time (Section) | 0:10.57 (600m) |
| Top Speed [km/h] (Section) | 69.7 (Overall) |
| Race State | Finished |



Race 1: VALE BARRY HINTON QTIS Three-Year-Old Maiden Handicap - 800m 21 December 2024 - 13:04

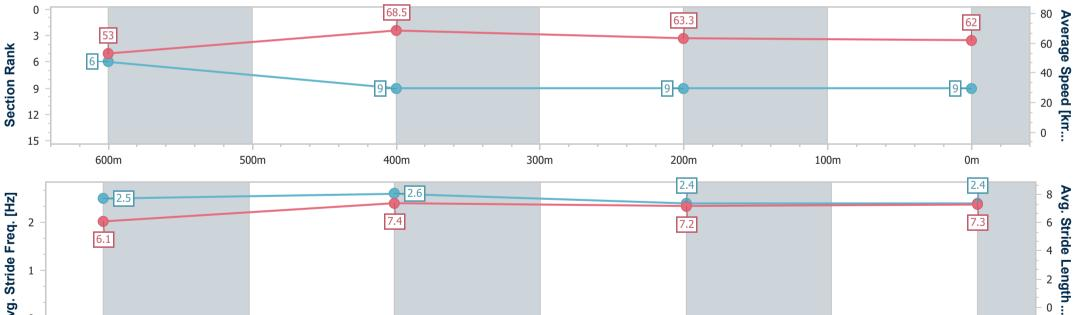


Page 10/11

Track Rating: Soft 5, Weather: Fine, Rail Position: +5m Entire

data processed by

| Section | Overall | 600m | 400m | 200m | | | | | |
|------------------------|--------------------------|--------------------------|--------------------------|--------------------------|--|--|--|--|--|
| Section Times | 0:47.16 [9] (0:13.58) | 0:33.58 [6] (0:10.57) | 0:23.01 [9] (0:11.43) | 0:11.58 [9] (0:11.58) | | | | | |
| Average Speed [km/h] | 53.0 | 68.5 | 63.3 | 62.0 | | | | | |
| Top Speed [km/h] | 69.7 | 69.7 | 66.0 | 63.5 | | | | | |
| Avg. Dist. to Rail [m] | 5.0 | 1.0 | 1.9 | 1.2 | | | | | |
| Avg. Stride Freq. [Hz] | 2.5 | 2.6 | 2.4 | 2.4 | | | | | |
| Avg. Stride Length [m] | 6.1 | 7.4 | 7.2 | 7.3 | | | | | |



Avg. Stride Freq. [Hz] 1 0 600m 500m 400m 300m 200m 100m 0m

Report Created: Sat 21 December 2024 13:47 GMT+10

Ranking at each section and finish []

No data available at this section -0----

No data available NA

|--|

| Horse/Jockey Name | Arnie's Lane |
|--------------------------------|----------------|
| Final Rank | 10 |
| Fastest Section Time (Section) | 0:10.70 (600m) |
| Top Speed [km/h] (Section) | 68.2 (600m) |
| Race State | Finished |
| | |



Race 1: VALE BARRY HINTON QTIS Three-Year-Old Maiden Handicap - 800m 21 December 2024 - 13:04

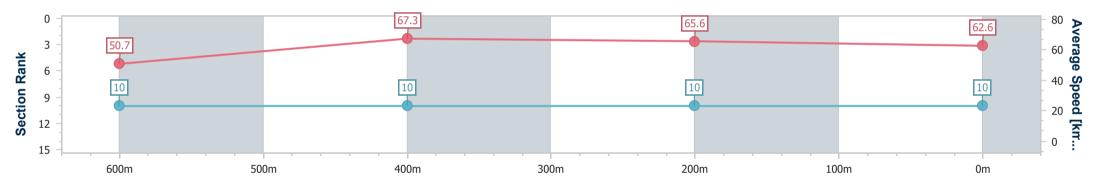


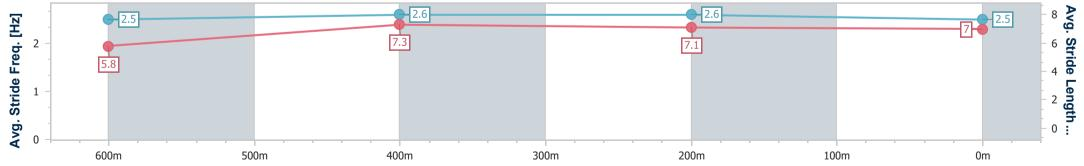
Page 11/11

data processed by

Track Rating: Soft 5, Weather: Fine, Rail Position: +5m Entire

| Section | Overall | 600m | 400m | 200m | | | | | |
|------------------------|---------------------------|---------------------------|---------------------------|---------------------------|--|--|--|--|--|
| Section Times | 0:47.28 [10] (0:14.18) | 0:33.10 [10] (0:10.70) | 0:22.40 [10] (0:10.92) | 0:11.48 [10] (0:11.48) | | | | | |
| Average Speed [km/h] | 50.7 | 67.3 | 65.6 | 62.6 | | | | | |
| Top Speed [km/h] | 66.9 | 68.2 | 66.8 | 65.0 | | | | | |
| Avg. Dist. to Rail [m] | 2.6 | 1.1 | 1.2 | 0.9 | | | | | |
| Avg. Stride Freq. [Hz] | 2.5 | 2.6 | 2.6 | 2.5 | | | | | |
| Avg. Stride Length [m] | 5.8 | 7.3 | 7.1 | 7.0 | | | | | |





Report Created: Sat 21 December 2024 13:47 GMT+10

[] Ranking at each section and finish

-:--- No data available at this section

NA No data available



Race 2: IMPERIAL RACING Maiden Plate - 1690m

21 December 2024 - 13:39



Track Rating: Soft 5, Weather: Fine, Rail Position: +5m Entire

| Secti Field | | 3 | | | | Overall 1:43.13 (0:19.08) | 1400m 1:24.05 (0:11.63) | 1200m 1:12.42 (0:11.81) | 1000m 1:00.61 (0:11.89) | 800m 0:48.72 (0:12.15) | 600m 0:36.57 (0:12.10) | 400m 0:24.47 (0:12.38) | Last 600m 0:36.57 | |
|----------------|-----|---------------------|---------|---------------------|--------------------|---------------------------------|-------------------------------|-------------------------------|-------------------------------|------------------------------|------------------------------|------------------------------|----------------------|---------------------------|
| Rank | TAE | B Horse/Jockey | Barrier | Top Speed [km/h] | Fastest Section | | | | | | | | | Distance Travelled [m] |
| 1 | 11 | MIGRATORY | 1 | 64.5 | 0:11.71 | 1:43.13 [1] | 1:23.67 [4] | 1:11.96 [5] | 0:59.90 [5] | 0:47.98 [5] | 0:36.01 [4] | 0:24.09 [3] | 0:36.01 | |
| | | Micheal Hellyer | | Overall | 1400m | (0:19.46) | (0:11.71) | (0:12.06) | (0:11.92) | (0:11.97) | (0:11.92) | (0:12.07) | | |
| 2 | 8 | ALLEZBEC | 4 | 63.7 | 0:11.67 | 1:43.26 [2] | 1:23.48 [7] | 1:11.81 [8] | 0:59.70 [7] | 0:47.75 [9] | 0:35.92 [7] | 0:23.76 [5] | 0:35.92 | +0 |
| | | Justin Huxtable | | Overall | 1400m | (0:19.78) | (0:11.67) | (0:12.11) | (0:11.95) | (0:11.83) | (0:12.16) | (0:11.90) | | |
| 3 | 6 | LOVE 'N' GAMES | 9 | 67.5 | 0:11.63 | 1:43.49 [3] | 1:24.41 [1] | 1:12.78 [1] | 1:00.97 [1] | 0:49.08 [1] | 0:36.93 [1] | 0:24.83 [1] | 0:36.93 | -3 |
| | | Anthony Allen | | Overall | 1400m | (0:19.08) | (0:11.63) | (0:11.81) | (0:11.89) | (0:12.15) | (0:12.10) | (0:12.38) | | |
| 4 | 5 | BONZABELTER | 6 | 64.0 | 0:11.67 | 1:43.63 [4] | 1:23.72 [8] | 1:12.05 [9] | 1:00.00 [9] | 0:48.14 [8] | 0:36.19 [9] | 0:23.96 [7] | 0:36.19 | +2 |
| | | Karl Zechner | | 1400m | 1400m | (0:19.91) | (0:11.67) | (0:12.05) | (0:11.86) | (0:11.95) | (0:12.23) | (0:12.02) | | |
| 5 | 10 | EXFOLIATE | 2 | 66.0 | 0:11.79 | 1:44.03 [5] | 1:24.51 [5] | 1:12.62 [7] | 1:00.48 [6] | 0:48.60 [6] | 0:36.61 [8] | 0:24.12 [9] | 0:36.61 | +1 |
| | | Jace McMurray | | Overall | 200m | (0:19.52) | (0:11.89) | (0:12.14) | (0:11.88) | (0:11.99) | (0:12.49) | (0:12.33) | | |
| 6 | 13 | AVIOR | 8 | 64.6 | 0:11.72 | 1:44.23 [6] | 1:24.95 [3] | 1:13.23 [4] | 1:01.11 [4] | 0:49.37 [2] | 0:37.40 [2] | 0:25.33 [2] | 0:37.40 | +5 |
| | | Michael Cahill | | Overall | 1400m | (0:19.28) | (0:11.72) | (0:12.12) | (0:11.74) | (0:11.97) | (0:12.07) | (0:12.33) | | |
| 7 | 3 | STPETERSCATHEDRAL | 3 | 66.0 | 0:11.70 | 1:45.13 [7] | 1:25.95 [2] | 1:14.25 [2] | 1:02.15 [3] | 0:50.17 [4] | 0:38.19 [3] | 0:25.72 [4] | 0:38.19 | -2 |
| | | Corey Sutherland | | Overall | 1400m | (0:19.18) | (0:11.70) | (0:12.10) | (0:11.98) | (0:11.98) | (0:12.47) | (0:12.79) | | |
| 8 | 9 | ASINGLEPROMISE | 10 | 64.4 | 0:11.43 | 1:45.19 [8] | 1:25.23 [9] | 1:13.80 [6] | 1:01.61 [8] | 0:49.74 [7] | 0:37.87 [6] | 0:25.61 [6] | 0:37.87 | +9 |
| | | Michael Schrapel | | 1400m | 1400m | (0:19.96) | (0:11.43) | (0:12.19) | (0:11.87) | (0:11.87) | (0:12.26) | (0:12.67) | | |
| 9 | 4 | TAKE ME OUT | 7 | 65.7 | 0:11.40 | 1:46.61 [9] | 1:27.02 [6] | 1:15.62 [3] | 1:03.73 [2] | 0:51.74 [3] | 0:39.42 [5] | 0:26.81 [8] | 0:39.42 | -2 |
| | | Anna Bakos-Schrapel | | Overall | 1400m | (0:19.59) | (0:11.40) | (0:11.89) | (0:11.99) | (0:12.32) | (0:12.61) | (0:13.00) | | |
| 10 | 2 | PARALYZED FLAXEN | 5 | 64.4 | 0:11.46 | 1:48.72 [10] | 1:27.85 [10] | 1:16.39 [10] | 1:04.62 [10] | 0:52.37 [10] | 0:40.12 [10] | 0:27.57 [10] | 0:40.12 | -3 |
| | | Luke Miller | | 1200m | 1400m | (0:20.87) | (0:11.46) | (0:11.77) | (0:12.25) | (0:12.25) | (0:12.55) | (0:12.97) | | |

Scratched: Discover (#1), Majestic Louvre (#7), Miss Reilly (#12)

Report Created: Sat 21 December 2024 14:07 GMT (Note: Timing is based on position data)

- [] Ranking at each section and finish
- No data available at this section -0-----

No data available NA

SCN Saddle cloth number DNF

Did not finish

DNT Did not track



Page 1/12



Race 2: IMPERIAL RACING Maiden Plate - 1690m

21 December 2024 - 13:39



Track Rating: Soft 5, Weather: Fine, Rail Position: +5m Entire

| Section Field | | 3 | | | | 200m 0:12.09 (0:12.09) | | | I | Last 600m 0:36.57 | |
|------------------|-----|---------------------|---------|---------------------|--------------------|------------------------------|---------|--|---|----------------------|---------------------------|
| Rank | TAE | B Horse/Jockey | Barrier | Top Speed [km/h] | Fastest Section | | Margin | | | | Distance Travelled [m] |
| 1 | 11 | MIGRATORY | 1 | 64.5 | 0:11.71 | 0:12.02 [2] | 1:43.13 | | | 0:36.01 | |
| | | Micheal Hellyer | | Overall | 1400m | (0:12.02) | | | | | |
| 2 | 8 | ALLEZBEC | 4 | 63.7 | 0:11.67 | 0:11.86 [4] | 0.72L | | | 0:35.92 | +0 |
| | | Justin Huxtable | | Overall | 1400m | (0:11.86) | | | | | |
| 3 | 6 | LOVE 'N' GAMES | 9 | 67.5 | 0:11.63 | 0:12.45 [1] | 2.08L | | | 0:36.93 | -3 |
| | | Anthony Allen | | Overall | 1400m | (0:12.45) | | | | | |
| 4 | 5 | BONZABELTER | 6 | 64.0 | 0:11.67 | 0:11.94 [5] | 2.89L | | | 0:36.19 | +2 |
| | | Karl Zechner | | 1400m | 1400m | (0:11.94) | | | | | |
| 5 | 10 | EXFOLIATE | 2 | 66.0 | 0:11.79 | 0:11.79 [7] | 5.25L | | | 0:36.61 | +1 |
| | | Jace McMurray | | Overall | 200m | (0:11.79) | | | | | |
| 6 | 13 | AVIOR | 8 | 64.6 | 0:11.72 | 0:13.00 [3] | 6.42L | | | 0:37.40 | +5 |
| | | Michael Cahill | | Overall | 1400m | (0:13.00) | | | | | |
| 7 | 3 | STPETERSCATHEDRAL | 3 | 66.0 | 0:11.70 | 0:12.93 [6] | 11.73L | | | 0:38.19 | -2 |
| | | Corey Sutherland | | Overall | 1400m | (0:12.93) | | | | | |
| 8 | 9 | ASINGLEPROMISE | 10 | 64.4 | 0:11.43 | 0:12.94 [8] | 12.08L | | | 0:37.87 | +9 |
| | | Michael Schrapel | | 1400m | 1400m | (0:12.94) | | | | | |
| 9 | 4 | TAKE ME OUT | 7 | 65.7 | 0:11.40 | 0:13.81 [9] | 20.43L | | | 0:39.42 | -2 |
| | | Anna Bakos-Schrapel | | Overall | 1400m | (0:13.81) | | | | | |
| 10 | 2 | PARALYZED FLAXEN | 5 | 64.4 | 0:11.46 | 0:14.60 [10] | 32.83L | | | 0:40.12 | -3 |
| | | Luke Miller | | 1200m | 1400m | (0:14.60) | | | | | |

Scratched: Discover (#1), Majestic Louvre (#7), Miss Reilly (#12)

Report Created: Sat 21 December 2024 14:07 GMT (Note: Timing is based on position data)

- [] Ranking at each section and finish
- No data available at this section -0----

No data available NA

SCN Saddle cloth number DNF Did not finish DNT

Did not track



Page 2/12

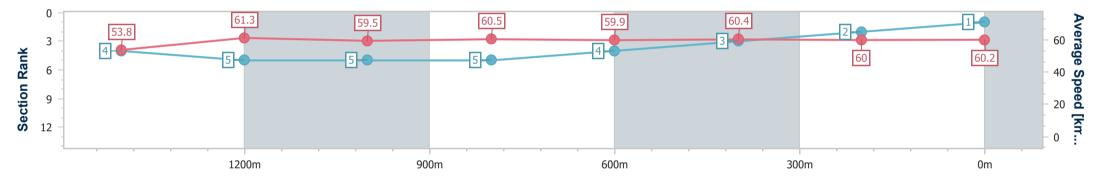
| Horse/Jockey Name | Migratory |
|--------------------------------|-----------------|
| Final Rank | 1 |
| Fastest Section Time (Section) | 0:11.71 (1400m) |
| Top Speed [km/h] (Section) | 64.5 (Overall) |
| Race State | Finished |

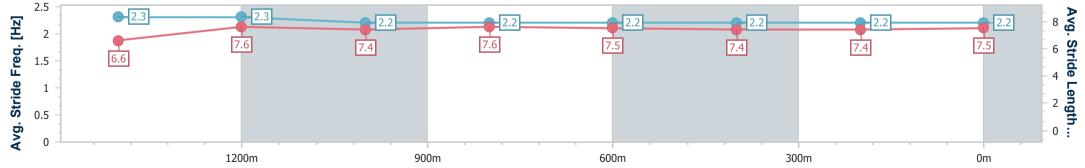
Race 2: IMPERIAL RACING Maiden Plate - 1690m



21 December 2024 - 13:39 Track Rating: Soft 5, Weather: Fine, Rail Position: +5m Entire

| Section | Overall | 1400m | 1200m | 1000m | 800m | 600m | 400m | 200m | |
|------------------------|--------------------------|--------------------------|--------------------------|--------------------------|--------------------------|--------------------------|--------------------------|--------------------------|--|
| Section Times | 1:43.13 [1] (0:19.46) | 1:23.67 [4] (0:11.71) | 1:11.96 [5] (0:12.06) | 0:59.90 [5] (0:11.92) | 0:47.98 [5] (0:11.97) | 0:36.01 [4] (0:11.92) | 0:24.09 [3] (0:12.07) | 0:12.02 [2] (0:12.02) | |
| Average Speed [km/h] | 53.8 | 61.3 | 59.5 | 60.5 | 59.9 | 60.4 | 60.0 | 60.2 | |
| Top Speed [km/h] | 64.5 | 63.3 | 60.8 | 61.2 | 60.8 | 61.2 | 60.4 | 60.5 | |
| Avg. Dist. to Rail [m] | 0.8 | 0.5 | 0.5 | 0.2 | 0.7 | 0.6 | 1.7 | 4.3 | |
| Avg. Stride Freq. [Hz] | 2.3 | 2.3 | 2.2 | 2.2 | 2.2 | 2.2 | 2.2 | 2.2 | |
| Avg. Stride Length [m] | 6.6 | 7.6 | 7.4 | 7.6 | 7.5 | 7.4 | 7.4 | 7.5 | |





Report Created: Sat 21 December 2024 14:07 GMT+10

[] Ranking at each section and finish

-:--- No data available at this section

NA No data available



Page 3/12

| 1 | |
|---|--|
| | |

| Horse/Jockey Name | Allezbec |
|--------------------------------|-----------------|
| Final Rank | 2 |
| Fastest Section Time (Section) | 0:11.67 (1400m) |
| Top Speed [km/h] (Section) | 63.7 (Overall) |
| Race State | Finished |

Ipswich QLD Professional

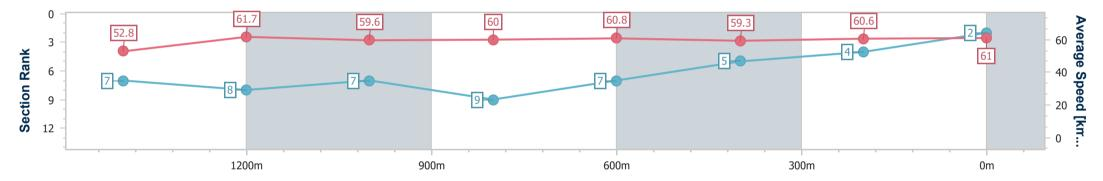
Race 2: IMPERIAL RACING Maiden Plate - 1690m

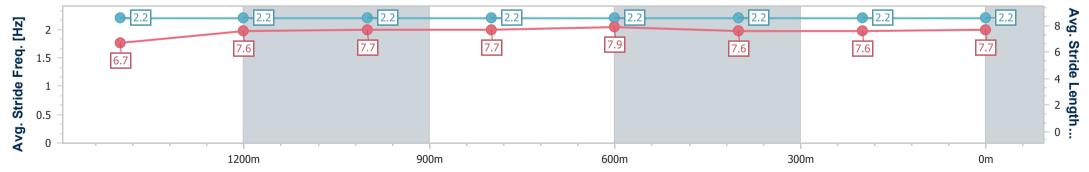


21 December 2024 - 13:39 Track Rating: Soft 5, Weather: Fine, Rail Position: +5m Entire

| Section | Overall | 1400m | 1200m | 1000m | 800m | 600m | 400m | 200m | | | |
|------------------------|--------------------------|--------------------------|--------------------------|--------------------------|--------------------------|--------------------------|--------------------------|--------------------------|--|--|--|
| Section Times | 1:43.26 [2] (0:19.78) | 1:23.48 [7] (0:11.67) | 1:11.81 [8] (0:12.11) | 0:59.70 [7] (0:11.95) | 0:47.75 [9] (0:11.83) | 0:35.92 [7] (0:12.16) | 0:23.76 [5] (0:11.90) | 0:11.86 [4] (0:11.86) | | | |
| Average Speed [km/h] | 52.8 | 61.7 | 59.6 | 60.0 | 60.8 | 59.3 | 60.6 | 61.0 | | | |
| Top Speed [km/h] | 63.7 | 63.2 | 60.0 | 61.1 | 61.6 | 60.4 | 61.7 | 61.8 | | | |
| Avg. Dist. to Rail [m] | 2.2 | 0.2 | 0.1 | 0.2 | 0.9 | 0.6 | 1.1 | 4.6 | | | |
| Avg. Stride Freq. [Hz] | 2.2 | 2.2 | 2.2 | 2.2 | 2.2 | 2.2 | 2.2 | 2.2 | | | |
| Avg. Stride Length [m] | 6.7 | 7.6 | 7.7 | 7.7 | 7.9 | 7.6 | 7.6 | 7.7 | | | |

RACING QUEENSLAND





Report Created: Sat 21 December 2024 14:07 GMT+10

Ranking at each section and finish 11

No data available at this section -0----

No data available NA



Page 4/12

| Horse/Jockey Name | Love 'N' Games |
|--------------------------------|-----------------|
| Final Rank | 3 |
| Fastest Section Time (Section) | 0:11.63 (1400m) |
| Top Speed [km/h] (Section) | 67.5 (Overall) |
| Race State | Finished |

Race 2: IMPERIAL RACING Maiden Plate - 1690m

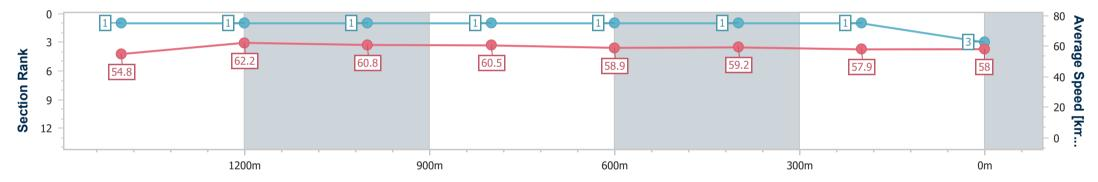


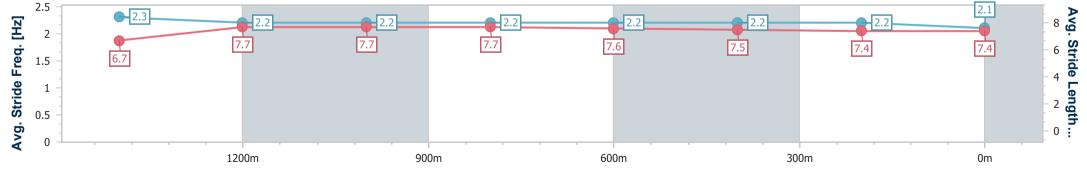
Page 5/12

data processed by

21 December 2024 - 13:39 Track Rating: Soft 5, Weather: Fine, Rail Position: +5m Entire

| Section | Overall | 1400m | 1200m | 1000m | 800m | 600m | 400m | 200m | |
|------------------------|--------------------------|--------------------------|--------------------------|--------------------------|--------------------------|--------------------------|--------------------------|--------------------------|--|
| Section Times | 1:43.49 [3] (0:19.08) | 1:24.41 [1] (0:11.63) | 1:12.78 [1] (0:11.81) | 1:00.97 [1] (0:11.89) | 0:49.08 [1] (0:12.15) | 0:36.93 [1] (0:12.10) | 0:24.83 [1] (0:12.38) | 0:12.45 [1] (0:12.45) | |
| Average Speed [km/h] | 54.8 | 62.2 | 60.8 | 60.5 | 58.9 | 59.2 | 57.9 | 58.0 | |
| Top Speed [km/h] | 67.5 | 65.5 | 61.4 | 61.1 | 59.7 | 59.7 | 59.0 | 58.8 | |
| Avg. Dist. to Rail [m] | 5.7 | 0.6 | 0.3 | 0.5 | 1.6 | 1.5 | 0.7 | 1.5 | |
| Avg. Stride Freq. [Hz] | 2.3 | 2.2 | 2.2 | 2.2 | 2.2 | 2.2 | 2.2 | 2.1 | |
| Avg. Stride Length [m] | 6.7 | 7.7 | 7.7 | 7.7 | 7.6 | 7.5 | 7.4 | 7.4 | |





Report Created: Sat 21 December 2024 14:07 GMT+10

[] Ranking at each section and finish

-:--- No data available at this section

NA No data available

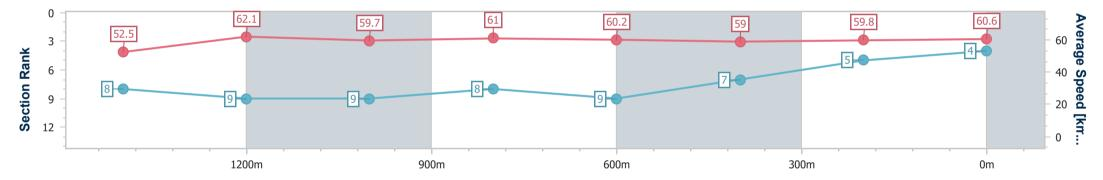
| Horse/Jockey Name | Bonzabelter |
|--------------------------------|-----------------|
| Final Rank | 4 |
| Fastest Section Time (Section) | 0:11.67 (1400m) |
| Top Speed [km/h] (Section) | 64.0 (1400m) |
| Race State | Finished |

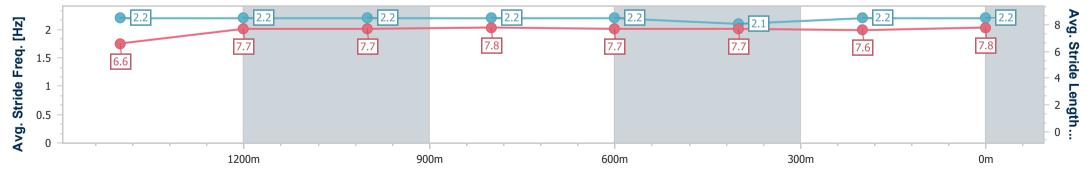
Race 2: IMPERIAL RACING Maiden Plate - 1690m



21 December 2024 - 13:39 Track Rating: Soft 5, Weather: Fine, Rail Position: +5m Entire

| Section | Overall | 1400m | 1200m | 1000m | 800m | 600m | 400m | 200m | | | |
|------------------------|--------------------------|--------------------------|--------------------------|--------------------------|--------------------------|--------------------------|--------------------------|--------------------------|--|--|--|
| Section Times | 1:43.63 [4] (0:19.91) | 1:23.72 [8] (0:11.67) | 1:12.05 [9] (0:12.05) | 1:00.00 [9] (0:11.86) | 0:48.14 [8] (0:11.95) | 0:36.19 [9] (0:12.23) | 0:23.96 [7] (0:12.02) | 0:11.94 [5] (0:11.94) | | | |
| Average Speed [km/h] | 52.5 | 62.1 | 59.7 | 61.0 | 60.2 | 59.0 | 59.8 | 60.6 | | | |
| Top Speed [km/h] | 64.0 | 64.0 | 60.9 | 62.1 | 61.6 | 60.3 | 61.7 | 60.8 | | | |
| Avg. Dist. to Rail [m] | 3.4 | 1.4 | 0.2 | 0.5 | 0.4 | 0.4 | 0.4 | 1.8 | | | |
| Avg. Stride Freq. [Hz] | 2.2 | 2.2 | 2.2 | 2.2 | 2.2 | 2.1 | 2.2 | 2.2 | | | |
| Avg. Stride Length [m] | 6.6 | 7.7 | 7.7 | 7.8 | 7.7 | 7.7 | 7.6 | 7.8 | | | |





Report Created: Sat 21 December 2024 14:07 GMT+10

[] Ranking at each section and finish

-:--- No data available at this section

NA No data available



Page 6/12

| ' | |
|---|--|
| | |

| Horse/Jockey Name | Exfoliate |
|--------------------------------|----------------|
| Final Rank | 5 |
| Fastest Section Time (Section) | 0:11.79 (200m) |
| Top Speed [km/h] (Section) | 66.0 (Overall) |
| Race State | Finished |

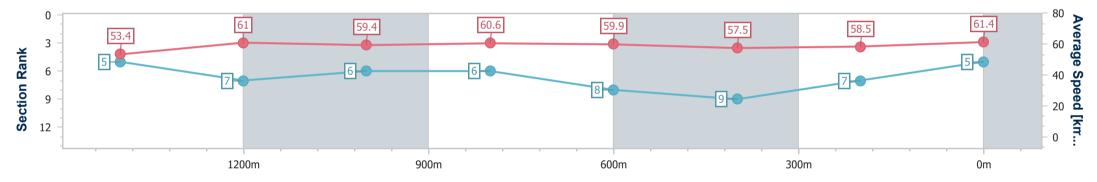
Race 2: IMPERIAL RACING Maiden Plate - 1690m

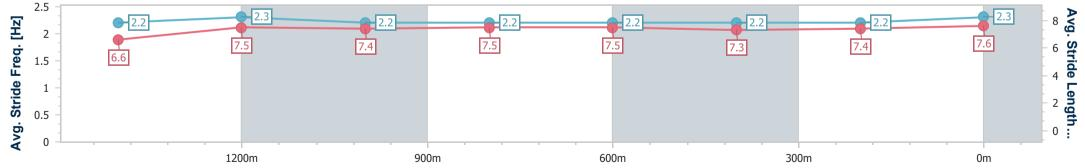


21 December 2024 - 13:39 Track Rating: Soft 5, Weather: Fine, Rail Position: +5m Entire

| Section | Overall | 1400m | 1200m | 1000m | 800m | 600m | 400m | 200m | | | |
|------------------------|--------------------------|--------------------------|--------------------------|--------------------------|--------------------------|--------------------------|--------------------------|--------------------------|--|--|--|
| Section Times | 1:44.03 [5] (0:19.52) | 1:24.51 [5] (0:11.89) | 1:12.62 [7] (0:12.14) | 1:00.48 [6] (0:11.88) | 0:48.60 [6] (0:11.99) | 0:36.61 [8] (0:12.49) | 0:24.12 [9] (0:12.33) | 0:11.79 [7] (0:11.79) | | | |
| Average Speed [km/h] | 53.4 | 61.0 | 59.4 | 60.6 | 59.9 | 57.5 | 58.5 | 61.4 | | | |
| Top Speed [km/h] | 66.0 | 62.3 | 60.6 | 61.5 | 60.8 | 60.6 | 61.1 | 61.7 | | | |
| Avg. Dist. to Rail [m] | 1.6 | 0.9 | 0.6 | 0.4 | 0.6 | 0.6 | 1.5 | 5.9 | | | |
| Avg. Stride Freq. [Hz] | 2.2 | 2.3 | 2.2 | 2.2 | 2.2 | 2.2 | 2.2 | 2.3 | | | |
| Avg. Stride Length [m] | 6.6 | 7.5 | 7.4 | 7.5 | 7.5 | 7.3 | 7.4 | 7.6 | | | |

G





Report Created: Sat 21 December 2024 14:07 GMT+10

[] Ranking at each section and finish

-:--- No data available at this section

NA No data available



Page 7/12

| Horse/Jockey Name | Avior |
|--------------------------------|-----------------|
| Final Rank | 6 |
| Fastest Section Time (Section) | 0:11.72 (1400m) |
| Top Speed [km/h] (Section) | 64.6 (Overall) |
| Race State | Finished |

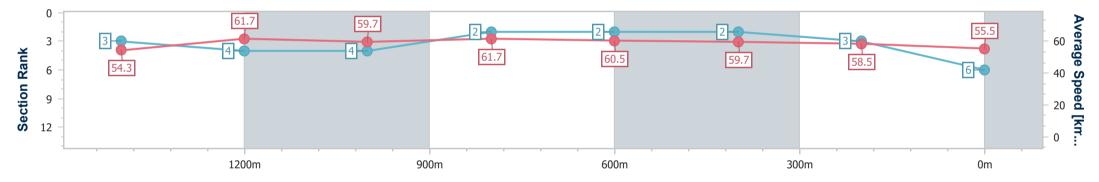
Ipswich QLD Professional

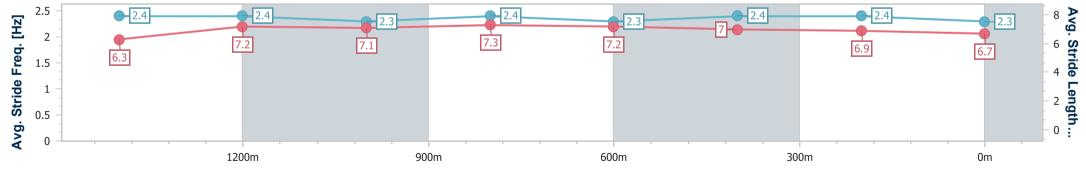
Race 2: IMPERIAL RACING Maiden Plate - 1690m



21 December 2024 - 13:39 Track Rating: Soft 5, Weather: Fine, Rail Position: +5m Entire

| Section | Overall | 1400m | 1200m | 1000m | 800m | 600m | 400m | 200m | | | |
|------------------------|--------------------------|--------------------------|--------------------------|--------------------------|--------------------------|--------------------------|--------------------------|--------------------------|--|--|--|
| Section Times | 1:44.23 [6] (0:19.28) | 1:24.95 [3] (0:11.72) | 1:13.23 [4] (0:12.12) | 1:01.11 [4] (0:11.74) | 0:49.37 [2] (0:11.97) | 0:37.40 [2] (0:12.07) | 0:25.33 [2] (0:12.33) | 0:13.00 [3] (0:13.00) | | | |
| Average Speed [km/h] | 54.3 | 61.7 | 59.7 | 61.7 | 60.5 | 59.7 | 58.5 | 55.5 | | | |
| Top Speed [km/h] | 64.6 | 63.5 | 61.1 | 61.9 | 61.5 | 61.1 | 59.3 | 57.4 | | | |
| Avg. Dist. to Rail [m] | 4.2 | 1.0 | 1.9 | 1.9 | 1.3 | 1.0 | 0.3 | 1.9 | | | |
| Avg. Stride Freq. [Hz] | 2.4 | 2.4 | 2.3 | 2.4 | 2.3 | 2.4 | 2.4 | 2.3 | | | |
| Avg. Stride Length [m] | 6.3 | 7.2 | 7.1 | 7.3 | 7.2 | 7.0 | 6.9 | 6.7 | | | |





Report Created: Sat 21 December 2024 14:07 GMT+10

Ranking at each section and finish 11

No data available at this section -0----

No data available NA



Page 8/12

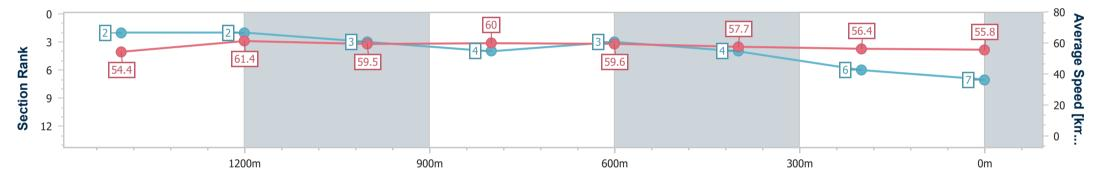
| Horse/Jockey Name | Stpeterscathedral |
|--------------------------------|-------------------|
| Final Rank | 7 |
| Fastest Section Time (Section) | 0:11.70 (1400m) |
| Top Speed [km/h] (Section) | 66.0 (Overall) |
| Race State | Finished |

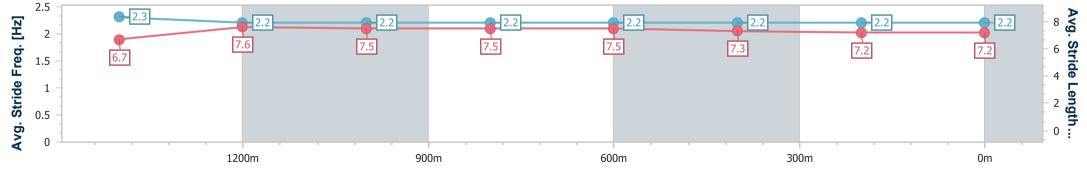
Race 2: IMPERIAL RACING Maiden Plate - 1690m



21 December 2024 - 13:39 Track Rating: Soft 5, Weather: Fine, Rail Position: +5m Entire

| Section | Overall | 1400m | 1200m | 1000m | 800m | 600m | 400m | 200m | | | |
|------------------------|--------------------------|--------------------------|--------------------------|--------------------------|--------------------------|--------------------------|--------------------------|--------------------------|--|--|--|
| Section Times | 1:45.13 [7] (0:19.18) | 1:25.95 [2] (0:11.70) | 1:14.25 [2] (0:12.10) | 1:02.15 [3] (0:11.98) | 0:50.17 [4] (0:11.98) | 0:38.19 [3] (0:12.47) | 0:25.72 [4] (0:12.79) | 0:12.93 [6] (0:12.93) | | | |
| Average Speed [km/h] | 54.4 | 61.4 | 59.5 | 60.0 | 59.6 | 57.7 | 56.4 | 55.8 | | | |
| Top Speed [km/h] | 66.0 | 63.9 | 60.4 | 60.4 | 60.6 | 59.7 | 57.3 | 56.6 | | | |
| Avg. Dist. to Rail [m] | 1.8 | 0.5 | 0.2 | 0.8 | 1.4 | 0.8 | 0.5 | 0.7 | | | |
| Avg. Stride Freq. [Hz] | 2.3 | 2.2 | 2.2 | 2.2 | 2.2 | 2.2 | 2.2 | 2.2 | | | |
| Avg. Stride Length [m] | 6.7 | 7.6 | 7.5 | 7.5 | 7.5 | 7.3 | 7.2 | 7.2 | | | |





Report Created: Sat 21 December 2024 14:07 GMT+10

[] Ranking at each section and finish

-:--- No data available at this section

NA No data available



Page 9/12

| Horse/Jockey Name | Asinglepromise |
|--------------------------------|-----------------|
| Final Rank | 8 |
| Fastest Section Time (Section) | 0:11.43 (1400m) |
| Top Speed [km/h] (Section) | 64.4 (1400m) |
| Race State | Finished |

Race 2: IMPERIAL RACING Maiden Plate - 1690m

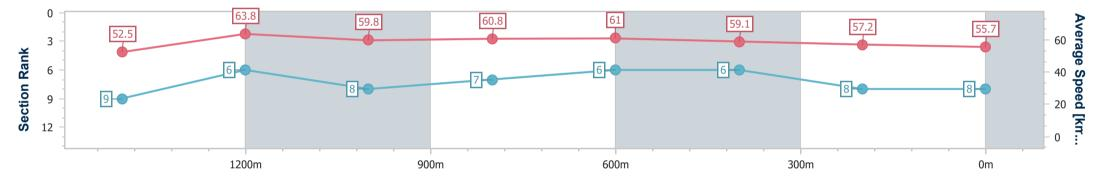


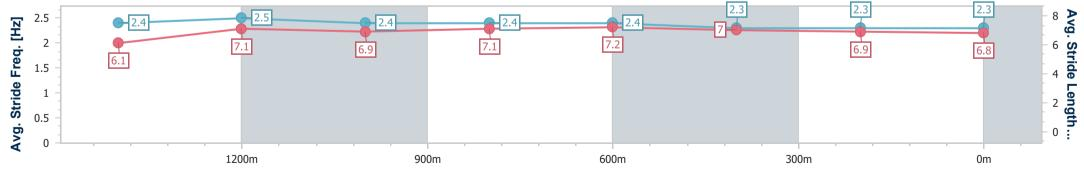
Page 10/12

data processed by

21 December 2024 - 13:39 Track Rating: Soft 5, Weather: Fine, Rail Position: +5m Entire

| Section | Overall | 1400m | 1200m | 1000m | 800m | 600m | 400m | 200m | | | |
|------------------------|--------------------------|--------------------------|--------------------------|--------------------------|--------------------------|--------------------------|--------------------------|--------------------------|--|--|--|
| Section Times | 1:45.19 [8] (0:19.96) | 1:25.23 [9] (0:11.43) | 1:13.80 [6] (0:12.19) | 1:01.61 [8] (0:11.87) | 0:49.74 [7] (0:11.87) | 0:37.87 [6] (0:12.26) | 0:25.61 [6] (0:12.67) | 0:12.94 [8] (0:12.94) | | | |
| Average Speed [km/h] | 52.5 | 63.8 | 59.8 | 60.8 | 61.0 | 59.1 | 57.2 | 55.7 | | | |
| Top Speed [km/h] | 64.1 | 64.4 | 62.0 | 62.4 | 61.9 | 60.4 | 58.1 | 57.1 | | | |
| Avg. Dist. to Rail [m] | 7.1 | 2.6 | 2.8 | 2.7 | 1.1 | 1.7 | 1.4 | 1.3 | | | |
| Avg. Stride Freq. [Hz] | 2.4 | 2.5 | 2.4 | 2.4 | 2.4 | 2.3 | 2.3 | 2.3 | | | |
| Avg. Stride Length [m] | 6.1 | 7.1 | 6.9 | 7.1 | 7.2 | 7.0 | 6.9 | 6.8 | | | |





Report Created: Sat 21 December 2024 14:07 GMT+10

[] Ranking at each section and finish

-:--.- No data available at this section

NA No data available

| ' | |
|---|--|
| | |

| Horse/Jockey Name | Take Me Out |
|--------------------------------|-----------------|
| Final Rank | 9 |
| Fastest Section Time (Section) | 0:11.40 (1400m) |
| Top Speed [km/h] (Section) | 65.7 (Overall) |
| Race State | Finished |

Ipswich QLD Professional

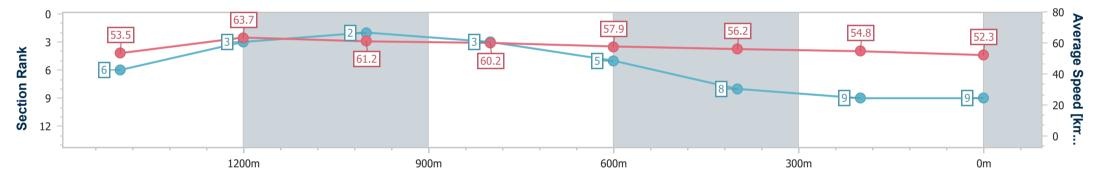
Race 2: IMPERIAL RACING Maiden Plate - 1690m

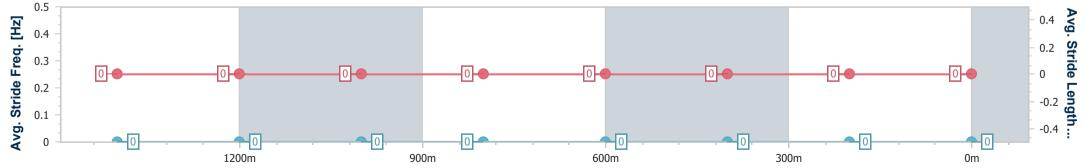


21 December 2024 - 13:39 Track Rating: Soft 5, Weather: Fine, Rail Position: +5m Entire

| Section | Overall | 1400m | 1200m | 1000m | 800m | 600m | 400m | 200m | |
|------------------------|--------------------------|--------------------------|--------------------------|--------------------------|--------------------------|--------------------------|--------------------------|--------------------------|--|
| Section Times | 1:46.61 [9] (0:19.59) | 1:27.02 [6] (0:11.40) | 1:15.62 [3] (0:11.89) | 1:03.73 [2] (0:11.99) | 0:51.74 [3] (0:12.32) | 0:39.42 [5] (0:12.61) | 0:26.81 [8] (0:13.00) | 0:13.81 [9] (0:13.81) | |
| Average Speed [km/h] | 53.5 | 63.7 | 61.2 | 60.2 | 57.9 | 56.2 | 54.8 | 52.3 | |
| Top Speed [km/h] | 65.7 | 65.1 | 62.6 | 60.5 | 59.7 | 58.2 | 55.5 | 54.4 | |
| Avg. Dist. to Rail [m] | 4.5 | 2.8 | 2.4 | 1.3 | 2.2 | 3.7 | 1.9 | 0.6 | |
| Avg. Stride Freq. [Hz] | | | ,- | | | | ,- | | |
| Avg. Stride Length [m] | | | | | | | | | |

RACING QUEENSLAND





Report Created: Sat 21 December 2024 14:07 GMT+10

Ranking at each section and finish 11

No data available at this section -0----

No data available NA



Page 11/12

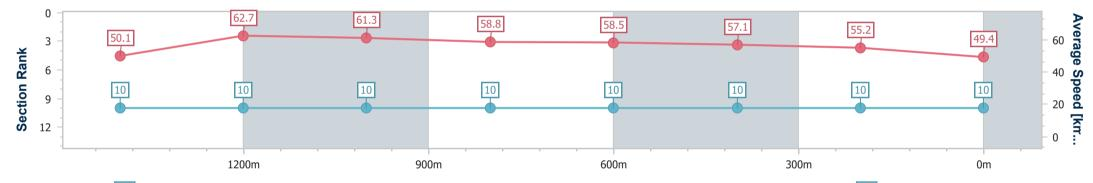
| | Horse/Jockey Name | Paralyzed Flaxen | |
|--|--------------------------------|------------------|---|
| | Final Rank | 10 | 0 |
| | Fastest Section Time (Section) | 0:11.46 (1400m) | |
| | Top Speed [km/h] (Section) | 64.4 (1200m) | |
| | Race State | Finished | |

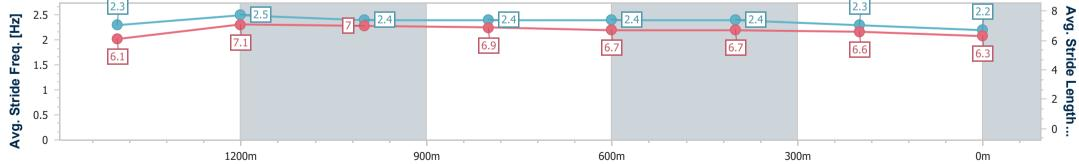
Race 2: IMPERIAL RACING Maiden Plate - 1690m



21 December 2024 - 13:39 Track Rating: Soft 5, Weather: Fine, Rail Position: +5m Entire

| | Section | Overall | 1400m | 1200m | 1000m | 800m | 600m | 400m | 200m | | |
|---|------------------------|---------------------------|---------------------------|---------------------------|---------------------------|---------------------------|---------------------------|---------------------------|---------------------------|--|--|
| | Section Times | 1:48.72 [10] (0:20.87) | 1:27.85 [10] (0:11.46) | 1:16.39 [10] (0:11.77) | 1:04.62 [10] (0:12.25) | 0:52.37 [10] (0:12.25) | 0:40.12 [10] (0:12.55) | 0:27.57 [10] (0:12.97) | 0:14.60 [10] (0:14.60) | | |
| A | verage Speed [km/h] | 50.1 | 62.7 | 61.3 | 58.8 | 58.5 | 57.1 | 55.2 | 49.4 | | |
| | Top Speed [km/h] | 62.4 | 63.7 | 64.4 | 59.9 | 60.2 | 60.8 | 56.5 | 54.4 | | |
| | Avg. Dist. to Rail [m] | 3.0 | 0.3 | 0.6 | 0.4 | 1.4 | 1.1 | 1.4 | 0.6 | | |
| A | vg. Stride Freq. [Hz] | 2.3 | 2.5 | 2.4 | 2.4 | 2.4 | 2.4 | 2.3 | 2.2 | | |
| Α | vg. Stride Length [m] | 6.1 | 7.1 | 7.0 | 6.9 | 6.7 | 6.7 | 6.6 | 6.3 | | |





Report Created: Sat 21 December 2024 14:07 GMT+10

[] Ranking at each section and finish

-:--- No data available at this section

NA No data available



Page 12/12



Race 3: RAY WHITE IPSWICH Class 1 Handicap - 1690m

21 December 2024 - 14:15



Track Rating: Good 4, Weather: Fine, Rail Position: +5m Entire

| Section Field | | 5 | | | | Overall 1:43.74 (0:19.24) | 1400m 1:24.50 (0:11.73) | 1200m 1:12.77 (0:12.27) | 1000m 1:00.50 (0:12.37) | 800m 0:48.13 (0:12.11) | 600m 0:36.02 (0:12.14) | 400m 0:23.88 (0:11.84) | Last 600m 0:36.02 | |
|------------------|-----|--------------------|---------|---------------------|--------------------|---------------------------------|-------------------------------|-------------------------------|-------------------------------|------------------------------|------------------------------|------------------------------|----------------------|---------------------------|
| Rank | TAE | B Horse/Jockey | Barrier | Top Speed [km/h] | Fastest Section | | | | | | | | | Distance Travelled [m] |
| 1 | 14 | LONERGY | 10 | 64.2 | 0:11.59 | 1:43.74 [1] | 1:24.10 [6] | 1:12.14 [9] | 0:59.71 [9] | 0:47.31 [9] | 0:35.44 [9] | 0:23.85 [3] | 0:35.44 | |
| | | Billie-Rose Andrew | | Overall | 600m | (0:19.64) | (0:11.96) | (0:12.43) | (0:12.40) | (0:11.87) | (0:11.59) | (0:11.85) | | |
| 2 | 12 | HELLO IN THERE | 12 | 65.4 | 0:11.38 | 1:43.75 [2] | 1:24.01 [8] | 1:12.63 [3] | 1:00.29 [3] | 0:47.91 [3] | 0:35.86 [3] | 0:23.89 [1] | 0:35.86 | -1 |
| | | Madeleine Wishart | | 1400m | 1400m | (0:19.74) | (0:11.38) | (0:12.34) | (0:12.38) | (0:12.05) | (0:11.97) | (0:11.84) | | |
| 3 | 11 | ADELAIDE'S LACE | 13 | 64.5 | 0:11.51 | 1:43.76 [3] | 1:23.46 [13] | 1:11.53 [13] | 0:59.18 [13] | 0:46.72 [13] | 0:35.13 [13] | 0:23.62 [8] | 0:35.13 | -4 |
| | | Amy Graham | | 800m | 600m | (0:20.30) | (0:11.93) | (0:12.35) | (0:12.46) | (0:11.59) | (0:11.51) | (0:11.80) | | |
| 4 | 1 | AUTORA | 4 | 63.6 | 0:11.38 | 1:43.76 [4] | 1:23.73 [11] | 1:11.73 [12] | 0:59.41 [12] | 0:47.03 [12] | 0:35.16 [12] | 0:23.22 [12] | 0:35.16 | -10 |
| | | Michael Cahill | | 200m | 200m | (0:20.03) | (0:12.00) | (0:12.32) | (0:12.38) | (0:11.87) | (0:11.94) | (0:11.84) | | |
| 5 | 3 | GENERAL BARCA | 1 | 66.2 | 0:11.23 | 1:43.80 [5] | 1:24.03 [9] | 1:12.00 [10] | 0:59.70 [10] | 0:47.24 [10] | 0:35.28 [11] | 0:23.16 [13] | 0:35.28 | -12 |
| | | Justin Huxtable | | 200m | 200m | (0:19.77) | (0:12.03) | (0:12.30) | (0:12.46) | (0:11.96) | (0:12.12) | (0:11.93) | | |
| 6 | 2 | MOONSHINE RUN | 11 | 65.7 | 0:11.73 | 1:43.85 [6] | 1:24.61 [1] | 1:12.88 [1] | 1:00.55 [2] | 0:48.21 [2] | 0:36.09 [2] | 0:23.96 [2] | 0:36.09 | -6 |
| | | Jake Molloy | | Overall | 1400m | (0:19.24) | (0:11.73) | (0:12.33) | (0:12.34) | (0:12.12) | (0:12.13) | (0:11.91) | | |
| 7 | 13 | WANDILLA | 2 | 63.7 | 0:11.73 | 1:44.06 [7] | 1:24.28 [10] | 1:12.55 [8] | 1:00.32 [6] | 0:47.90 [7] | 0:35.86 [7] | 0:23.75 [9] | 0:35.86 | -8 |
| | | Rob Thorburn | | Overall | 1400m | (0:19.78) | (0:11.73) | (0:12.23) | (0:12.42) | (0:12.04) | (0:12.11) | (0:11.89) | | |
| 8 | 5 | LUMIERE | 5 | 63.5 | 0:11.66 | 1:44.25 [8] | 1:24.65 [5] | 1:12.99 [4] | 1:00.71 [4] | 0:48.32 [4] | 0:36.25 [5] | 0:24.13 [7] | 0:36.25 | -8 |
| | | Karl Zechner | | 1400m | 1400m | (0:19.60) | (0:11.66) | (0:12.28) | (0:12.39) | (0:12.07) | (0:12.12) | (0:11.95) | | |
| 9 | 10 | ROSEFINCH | 3 | 64.0 | 0:11.92 | 1:44.48 [9] | 1:24.98 [4] | 1:13.05 [6] | 1:00.72 [8] | 0:48.26 [8] | 0:36.22 [8] | 0:24.15 [10] | 0:36.22 | -9 |
| | | Micheal Hellyer | | Overall | 400m | (0:19.50) | (0:11.93) | (0:12.33) | (0:12.46) | (0:12.04) | (0:12.07) | (0:11.92) | | |
| 10 | 7 | TYPHOON TIP | 6 | 66.5 | 0:11.95 | 1:44.51 [10] | 1:25.14 [3] | 1:13.19 [5] | 1:00.96 [5] | 0:48.54 [5] | 0:36.53 [4] | 0:24.46 [6] | 0:36.53 | -12 |
| | | Jai Williams | | Overall | 1400m | (0:19.37) | (0:11.95) | (0:12.23) | (0:12.42) | (0:12.01) | (0:12.07) | (0:11.98) | | |

Scratched: King Of Swing (#8), Ready For Vegas (#9)

Report Created: Sat 21 December 2024 14:50 GMT (Note: Timing is based on position data)

- [] Ranking at each section and finish
- No data available at this section -0-----

No data available NA

SCN Saddle cloth number DNF Did not finish

DNT

Did not track



Page 1/17



Race 3: RAY WHITE IPSWICH Class 1 Handicap - 1690m

21 December 2024 - 14:15



Track Rating: Good 4, Weather: Fine, Rail Position: +5m Entire

| Secti Field | on Times | 5 | | | | Overall 1:43.74 (0:19.24) | 1400m 1:24.50 (0:11.73) | 1200m 1:12.77 (0:12.27) | 1000m 1:00.50 (0:12.37) | 800m 0:48.13 (0:12.11) | 600m 0:36.02 (0:12.14) | 400m 0:23.88 (0:11.84) | Last 600m 0:36.02 | |
|----------------|-------------|-------------------|---------|---------------------|--------------------|---------------------------------|-------------------------------|-------------------------------|-------------------------------|------------------------------|------------------------------|------------------------------|----------------------|---------------------------|
| Rank | TAE | B Horse/Jockey | Barrier | Top Speed [km/h] | Fastest Section | | | | | | | | | Distance Travelled [m] |
| 11 | 4 | JEDIAH | 7 | 64.1 | 0:11.60 | 1:44.99 [11] | 1:24.96 [12] | 1:13.12 [11] | 1:00.71 [11] | 0:48.32 [11] | 0:36.67 [10] | 0:25.07 [4] | 0:36.67 | -2 |
| | | Darren Evans | | 600m | 600m | (0:20.03) | (0:11.84) | (0:12.41) | (0:12.39) | (0:11.65) | (0:11.60) | (0:12.55) | | |
| 12 | 6 | NO DOUBLE DIPPING | 8 | 64.3 | 0:11.82 | 1:45.01 [12] | 1:25.36 [7] | 1:13.54 [7] | 1:01.26 [7] | 0:48.87 [6] | 0:36.83 [6] | 0:24.64 [11] | 0:36.83 | -3 |
| | | Brooke Ainsworth | | Overall | 1400m | (0:19.65) | (0:11.82) | (0:12.28) | (0:12.39) | (0:12.04) | (0:12.19) | (0:12.23) | | |
| 13 | 15 | GIRRAMAY | 9 | 65.2 | 0:11.75 | 1:46.20 [13] | 1:26.93 [2] | 1:15.18 [2] | 1:02.96 [1] | 0:50.59 [1] | 0:38.48 [1] | 0:26.18 [5] | 0:38.48 | -11 |
| | | Hannah Richardson | | Overall | 1400m | (0:19.27) | (0:11.75) | (0:12.22) | (0:12.37) | (0:12.11) | (0:12.30) | (0:12.81) | | |

Scratched: King Of Swing (#8), Ready For Vegas (#9)

Report Created: Sat 21 December 2024 14:50 GMT (Note: Timing is based on position data)

- [] Ranking at each section and finish
- -:--- No data available at this section

NA No data available

SCN Saddle cloth number DNF Did not finish

DNT Did not track



Page 2/17



Race 3: RAY WHITE IPSWICH Class 1 Handicap - 1690m

21 December 2024 - 14:15



Track Rating: Good 4, Weather: Fine, Rail Position: +5m Entire

| Section Field | | S | | | | 200m 0:12.04 (0:12.04) | | | Last 600m 0:36.02 | |
|------------------|-----|--------------------|---------|---------------------|--------------------|------------------------------|---------|--|----------------------|---------------------------|
| Rank | TAI | B Horse/Jockey | Barrier | Top Speed [km/h] | Fastest Section | | Margin | | | Distance Travelled [m] |
| 1 | 14 | LONERGY | 10 | 64.2 | 0:11.59 | 0:12.00 [2] | 1:43.74 | | 0:35.44 | |
| | | Billie-Rose Andrew | | Overall | 600m | (0:12.00) | | | | |
| 2 | 12 | HELLO IN THERE | 12 | 65.4 | 0:11.38 | 0:12.05 [1] | 0.03L | | 0:35.86 | -1 |
| | | Madeleine Wishart | | 1400m | 1400m | (0:12.05) | | | | |
| 3 | 11 | ADELAIDE'S LACE | 13 | 64.5 | 0:11.51 | 0:11.82 [4] | 0.1L | | 0:35.13 | -4 |
| | | Amy Graham | | 800m | 600m | (0:11.82) | | | | |
| 4 | 1 | AUTORA | 4 | 63.6 | 0:11.38 | 0:11.38 [9] | 0.12L | | 0:35.16 | -10 |
| | | Michael Cahill | | 200m | 200m | (0:11.38) | | | | |
| 5 | 3 | GENERAL BARCA | 1 | 66.2 | 0:11.23 | 0:11.23 [11] | 0.36L | | 0:35.28 | -12 |
| | | Justin Huxtable | | 200m | 200m | (0:11.23) | | | | |
| 6 | 2 | MOONSHINE RUN | 11 | 65.7 | 0:11.73 | 0:12.05 [3] | 0.65L | | 0:36.09 | -6 |
| | | Jake Molloy | | Overall | 1400m | (0:12.05) | | | | |
| 7 | 13 | WANDILLA | 2 | 63.7 | 0:11.73 | 0:11.86 [7] | 1.89L | | 0:35.86 | -8 |
| | | Rob Thorburn | | Overall | 1400m | (0:11.86) | | | | |
| 8 | 5 | LUMIERE | 5 | 63.5 | 0:11.66 | 0:12.18 [6] | 2.99L | | 0:36.25 | -8 |
| | | Karl Zechner | | 1400m | 1400m | (0:12.18) | | | | |
| 9 | 10 | ROSEFINCH | 3 | 64.0 | 0:11.92 | 0:12.23 [8] | 4.34L | | 0:36.22 | -9 |
| | | Micheal Hellyer | | Overall | 400m | (0:12.23) | | | | |
| 10 | 7 | TYPHOON TIP | 6 | 66.5 | 0:11.95 | 0:12.48 [5] | 4.53L | | 0:36.53 | -12 |
| | | Jai Williams | | Overall | 1400m | (0:12.48) | | | | |

Scratched: King Of Swing (#8), Ready For Vegas (#9)

Report Created: Sat 21 December 2024 14:50 GMT (Note: Timing is based on position data)

- [] Ranking at each section and finish
- -:--- No data available at this section

NA No data available

SCN Saddle cloth number **DNF** Did not finish

DNT Did not track



Page 3/17



Race 3: RAY WHITE IPSWICH Class 1 Handicap - 1690m

21 December 2024 - 14:15



Track Rating: Good 4, Weather: Fine, Rail Position: +5m Entire

| Section Field | | 5 | | | | 200m 0:12.04 (0:12.04) | | | Last 600m 0:36.02 | |
|------------------|-----|-------------------|---------|---------------------|--------------------|------------------------------|--------|--|----------------------|---------------------------|
| Rank | TAB | B Horse/Jockey | Barrier | Top Speed [km/h] | Fastest Section | | Margin | | | Distance Travelled [m] |
| 11 | 4 | JEDIAH | 7 | 64.1 | 0:11.60 | 0:12.52 [10] | 7.33L | | 0:36.67 | -2 |
| | | Darren Evans | | 600m | 600m | (0:12.52) | | | | |
| 12 | 6 | NO DOUBLE DIPPING | 8 | 64.3 | 0:11.82 | 0:12.41 [12] | 7.47L | | 0:36.83 | -3 |
| | | Brooke Ainsworth | | Overall | 1400m | (0:12.41) | | | | |
| 13 | 15 | GIRRAMAY | 9 | 65.2 | 0:11.75 | 0:13.37 [13] | 14.48L | | 0:38.48 | -11 |
| | | Hannah Richardson | | Overall | 1400m | (0:13.37) | | | | |

Scratched: King Of Swing (#8), Ready For Vegas (#9)

Report Created: Sat 21 December 2024 14:50 GMT (Note: Timing is based on position data)

- [] Ranking at each section and finish
- -:--- No data available at this section

NA No data available

SCN Saddle cloth number DNF Did not finish

DNT Did not track



Page 4/17

| Horse/Jockey Name | Lonergy |
|--------------------------------|----------------|
| Final Rank | 1 |
| Fastest Section Time (Section) | 0:11.59 (600m) |
| Top Speed [km/h] (Section) | 64.2 (Overall) |
| Race State | Finished |

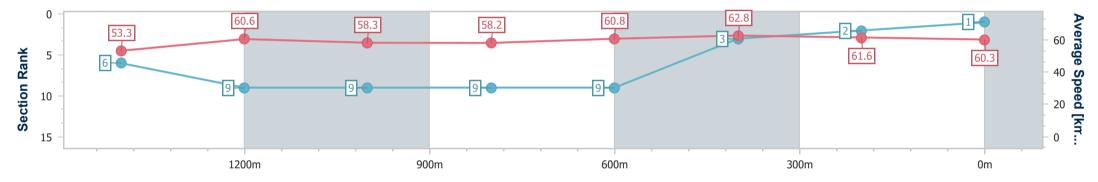
Race 3: RAY WHITE IPSWICH Class 1 Handicap - 1690m 21 December 2024 - 14:15

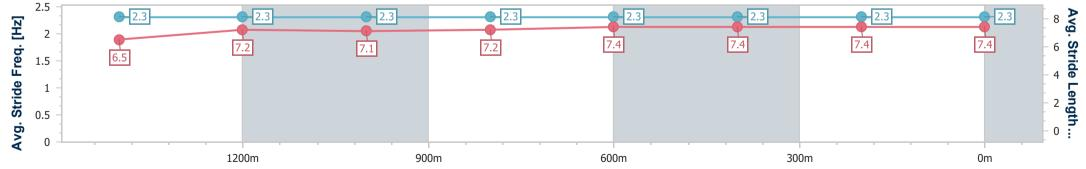


Track Rating: Good 4, Weather: Fine, Rail Position: +5m Entire

| Section | Overall | 1400m | 1200m | 1000m | 800m | 600m | 400m | 200m | | | |
|------------------------|--------------------------|--------------------------|--------------------------|--------------------------|--------------------------|--------------------------|--------------------------|--------------------------|--|--|--|
| Section Times | 1:43.74 [1] (0:19.64) | 1:24.10 [6] (0:11.96) | 1:12.14 [9] (0:12.43) | 0:59.71 [9] (0:12.40) | 0:47.31 [9] (0:11.87) | 0:35.44 [9] (0:11.59) | 0:23.85 [3] (0:11.85) | 0:12.00 [2] (0:12.00) | | | |
| Average Speed [km/h] | 53.3 | 60.6 | 58.3 | 58.2 | 60.8 | 62.8 | 61.6 | 60.3 | | | |
| Top Speed [km/h] | 64.2 | 63.3 | 59.5 | 60.1 | 61.5 | 63.8 | 62.4 | 61.0 | | | |
| Avg. Dist. to Rail [m] | 6.0 | 2.1 | 1.4 | 0.9 | 0.9 | 2.3 | 3.9 | 5.9 | | | |
| Avg. Stride Freq. [Hz] | 2.3 | 2.3 | 2.3 | 2.3 | 2.3 | 2.3 | 2.3 | 2.3 | | | |
| Avg. Stride Length [m] | 6.5 | 7.2 | 7.1 | 7.2 | 7.4 | 7.4 | 7.4 | 7.4 | | | |

RACING





Report Created: Sat 21 December 2024 14:50 GMT+10

[] Ranking at each section and finish

-:--- No data available at this section

NA No data available



Page 5/17

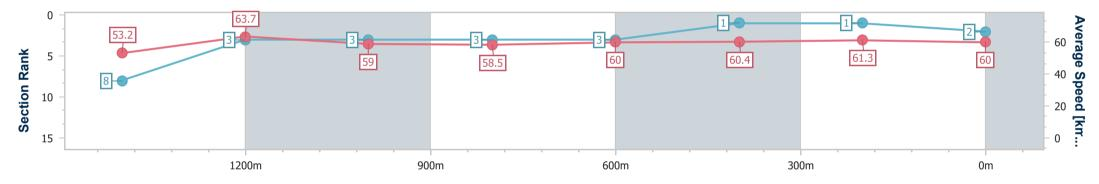
| Horse/Jockey Name | Hello In There |
|--------------------------------|-----------------|
| Final Rank | 2 |
| Fastest Section Time (Section) | 0:11.38 (1400m) |
| Top Speed [km/h] (Section) | 65.4 (1400m) |
| Race State | Finished |

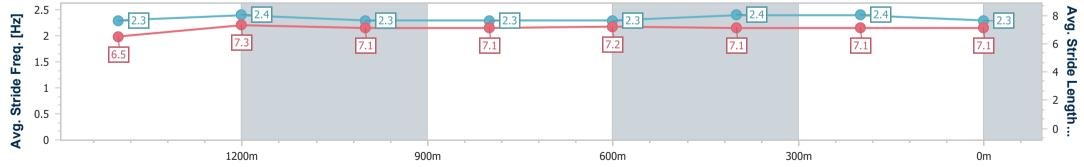
Race 3: RAY WHITE IPSWICH Class 1 Handicap - 1690m 21 December 2024 - 14:15



Track Rating: Good 4, Weather: Fine, Rail Position: +5m Entire

| | Section | Overall | 1400m | 1200m | 1000m | 800m | 600m | 400m | 200m | |
|---|------------------------|--------------------------|--------------------------|--------------------------|--------------------------|--------------------------|--------------------------|--------------------------|--------------------------|--|
| | Section Times | 1:43.75 [2] (0:19.74) | 1:24.01 [8] (0:11.38) | 1:12.63 [3] (0:12.34) | 1:00.29 [3] (0:12.38) | 0:47.91 [3] (0:12.05) | 0:35.86 [3] (0:11.97) | 0:23.89 [1] (0:11.84) | 0:12.05 [1] (0:12.05) | |
| 4 | Average Speed [km/h] | 53.2 | 63.7 | 59.0 | 58.5 | 60.0 | 60.4 | 61.3 | 60.0 | |
| | Top Speed [km/h] | 64.8 | 65.4 | 60.2 | 59.7 | 60.6 | 61.9 | 61.9 | 60.9 | |
| | Avg. Dist. to Rail [m] | 8.1 | 2.2 | 2.1 | 1.7 | 1.0 | 1.3 | 2.5 | 3.4 | |
| | Avg. Stride Freq. [Hz] | 2.3 | 2.4 | 2.3 | 2.3 | 2.3 | 2.4 | 2.4 | 2.3 | |
| | Avg. Stride Length [m] | 6.5 | 7.3 | 7.1 | 7.1 | 7.2 | 7.1 | 7.1 | 7.1 | |





Report Created: Sat 21 December 2024 14:50 GMT+10

[] Ranking at each section and finish

-:--- No data available at this section

NA No data available



Page 6/17

| Horse/Jock |
|-------------|
| Final Rank |
| Fastest Sec |
| Top Speed |
| Race State |

| orse/Jockey Name | Adelaide's Lace |
|-------------------------------|-----------------|
| nal Rank | 3 |
| astest Section Time (Section) | 0:11.51 (600m) |
| op Speed [km/h] (Section) | 64.5 (800m) |
| ace State | Finished |

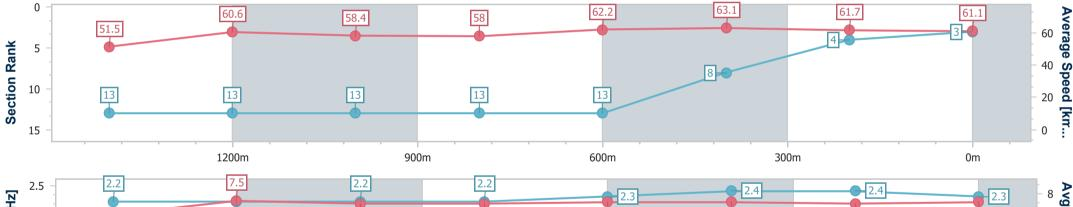
Race 3: RAY WHITE IPSWICH Class 1 Handicap - 1690m 21 December 2024 - 14:15

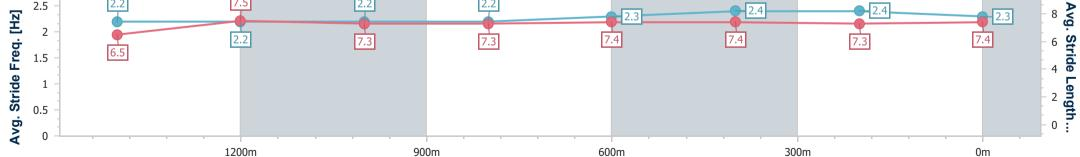


Track Rating: Good 4, Weather: Fine, Rail Position: +5m Entire

| Section | Overall | 1400m | 1200m | 1000m | 800m | 600m | 400m | 200m | | | |
|------------------------|--------------------------|---------------------------|---------------------------|---------------------------|---------------------------|---------------------------|--------------------------|--------------------------|--|--|--|
| Section Times | 1:43.76 [3] (0:20.30) | 1:23.46 [13] (0:11.93) | 1:11.53 [13] (0:12.35) | 0:59.18 [13] (0:12.46) | 0:46.72 [13] (0:11.59) | 0:35.13 [13] (0:11.51) | 0:23.62 [8] (0:11.80) | 0:11.82 [4] (0:11.82) | | | |
| Average Speed [km/h] | 51.5 | 60.6 | 58.4 | 58.0 | 62.2 | 63.1 | 61.7 | 61.1 | | | |
| Top Speed [km/h] | 63.0 | 63.1 | 60.5 | 59.3 | 64.5 | 64.0 | 62.8 | 62.0 | | | |
| Avg. Dist. to Rail [m] | 6.3 | 0.7 | 1.0 | 0.8 | 0.6 | 2.1 | 3.3 | 4.5 | | | |
| Avg. Stride Freq. [Hz] | 2.2 | 2.2 | 2.2 | 2.2 | 2.3 | 2.4 | 2.4 | 2.3 | | | |
| Avg. Stride Length [m] | 6.5 | 7.5 | 7.3 | 7.3 | 7.4 | 7.4 | 7.3 | 7.4 | | | |

RACING QUEENSLAND





Report Created: Sat 21 December 2024 14:50 GMT+10

[] Ranking at each section and finish

-:--- No data available at this section

NA No data available



Page 7/17

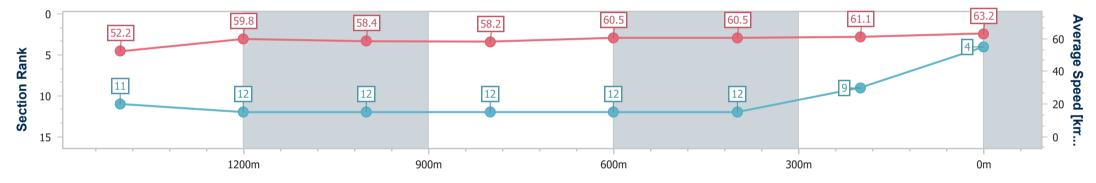
| Horse/Jockey Name | Autora |
|--------------------------------|----------------|
| Final Rank | 4 |
| Fastest Section Time (Section) | 0:11.38 (200m) |
| Top Speed [km/h] (Section) | 63.6 (200m) |
| Race State | Finished |

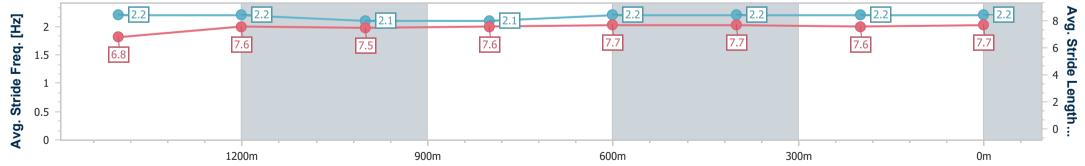
Race 3: RAY WHITE IPSWICH Class 1 Handicap - 1690m 21 December 2024 - 14:15



Track Rating: Good 4, Weather: Fine, Rail Position: +5m Entire

| Section | Overall | 1400m | 1200m | 1000m | 800m | 600m | 400m | 200m | | | |
|------------------------|--------------------------|---------------------------|---------------------------|---------------------------|---------------------------|---------------------------|---------------------------|--------------------------|--|--|--|
| Section Times | 1:43.76 [4] (0:20.03) | 1:23.73 [11] (0:12.00) | 1:11.73 [12] (0:12.32) | 0:59.41 [12] (0:12.38) | 0:47.03 [12] (0:11.87) | 0:35.16 [12] (0:11.94) | 0:23.22 [12] (0:11.84) | 0:11.38 [9] (0:11.38) | | | |
| Average Speed [km/h] | 52.2 | 59.8 | 58.4 | 58.2 | 60.5 | 60.5 | 61.1 | 63.2 | | | |
| Top Speed [km/h] | 63.4 | 62.7 | 59.5 | 59.4 | 61.2 | 61.3 | 62.9 | 63.6 | | | |
| Avg. Dist. to Rail [m] | 2.4 | 0.5 | 0.1 | 0.2 | 0.4 | 0.7 | 2.2 | 6.1 | | | |
| Avg. Stride Freq. [Hz] | 2.2 | 2.2 | 2.1 | 2.1 | 2.2 | 2.2 | 2.2 | 2.2 | | | |
| Avg. Stride Length [m] | 6.8 | 7.6 | 7.5 | 7.6 | 7.7 | 7.7 | 7.6 | 7.7 | | | |





Report Created: Sat 21 December 2024 14:50 GMT+10

[] Ranking at each section and finish

-:--- No data available at this section

NA No data available



Page 8/17

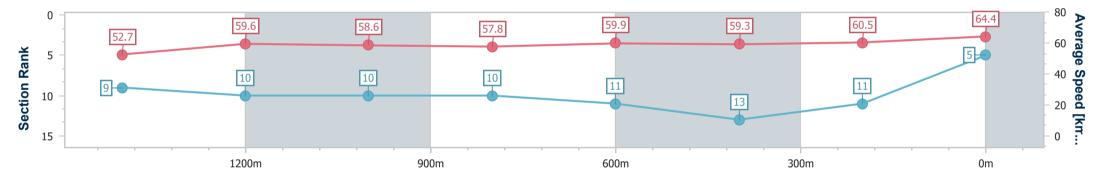
| Horse/Jockey Name | General Barca |
|--------------------------------|----------------|
| Final Rank | 5 |
| Fastest Section Time (Section) | 0:11.23 (200m) |
| Top Speed [km/h] (Section) | 66.2 (200m) |
| Race State | Finished |

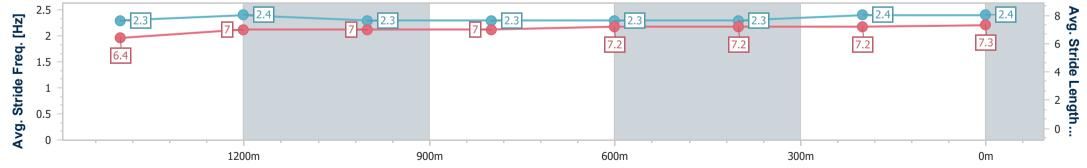
Race 3: RAY WHITE IPSWICH Class 1 Handicap - 1690m 21 December 2024 - 14:15



Track Rating: Good 4, Weather: Fine, Rail Position: +5m Entire

| Section | Overall | 1400m | 1200m | 1000m | 800m | 600m | 400m | 200m | | | |
|------------------------|--------------------------|--------------------------|---------------------------|---------------------------|---------------------------|---------------------------|---------------------------|---------------------------|--|--|--|
| Section Times | 1:43.80 [5] (0:19.77) | 1:24.03 [9] (0:12.03) | 1:12.00 [10] (0:12.30) | 0:59.70 [10] (0:12.46) | 0:47.24 [10] (0:11.96) | 0:35.28 [11] (0:12.12) | 0:23.16 [13] (0:11.93) | 0:11.23 [11] (0:11.23) | | | |
| Average Speed [km/h] | 52.7 | 59.6 | 58.6 | 57.8 | 59.9 | 59.3 | 60.5 | 64.4 | | | |
| Top Speed [km/h] | 63.7 | 61.5 | 59.5 | 59.3 | 60.9 | 59.9 | 64.1 | 66.2 | | | |
| Avg. Dist. to Rail [m] | 1.0 | 0.7 | 0.2 | 0.4 | 0.7 | 0.7 | 1.4 | 5.8 | | | |
| Avg. Stride Freq. [Hz] | 2.3 | 2.4 | 2.3 | 2.3 | 2.3 | 2.3 | 2.4 | 2.4 | | | |
| Avg. Stride Length [m] | 6.4 | 7.0 | 7.0 | 7.0 | 7.2 | 7.2 | 7.2 | 7.3 | | | |





Report Created: Sat 21 December 2024 14:50 GMT+10

[] Ranking at each section and finish

-:--- No data available at this section

NA No data available



Page 9/17

| Horse/Jockey Name | Moonshine Run |
|--------------------------------|-----------------|
| Final Rank | 6 |
| Fastest Section Time (Section) | 0:11.73 (1400m) |
| Top Speed [km/h] (Section) | 65.7 (Overall) |
| Race State | Finished |

Ipswich QLD Professional

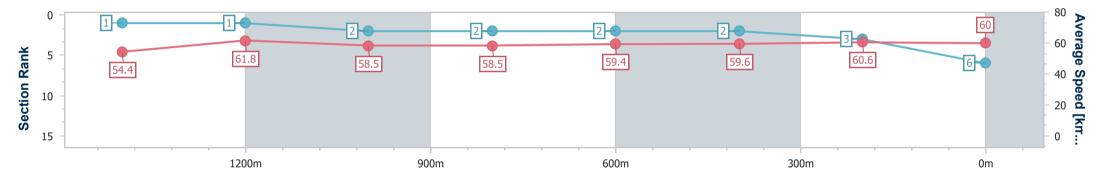
Race 3: RAY WHITE IPSWICH Class 1 Handicap - 1690m 21 December 2024 - 14:15

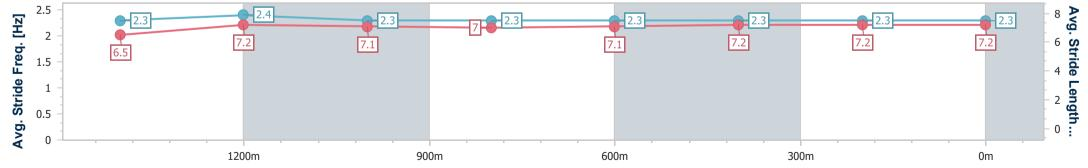


Track Rating: Good 4, Weather: Fine, Rail Position: +5m Entire

| Section | Overall | 1400m | 1200m | 1000m | 800m | 600m | 400m | 200m | | | |
|------------------------|--------------------------|--------------------------|--------------------------|--------------------------|--------------------------|--------------------------|--------------------------|--------------------------|--|--|--|
| Section Times | 1:43.85 [6] (0:19.24) | 1:24.61 [1] (0:11.73) | 1:12.88 [1] (0:12.33) | 1:00.55 [2] (0:12.34) | 0:48.21 [2] (0:12.12) | 0:36.09 [2] (0:12.13) | 0:23.96 [2] (0:11.91) | 0:12.05 [3] (0:12.05) | | | |
| Average Speed [km/h] | 54.4 | 61.8 | 58.5 | 58.5 | 59.4 | 59.6 | 60.6 | 60.0 | | | |
| Top Speed [km/h] | 65.7 | 65.3 | 60.2 | 59.5 | 60.1 | 60.3 | 61.1 | 60.8 | | | |
| Avg. Dist. to Rail [m] | 6.7 | 1.1 | 1.0 | 0.8 | 0.3 | 0.6 | 1.1 | 1.4 | | | |
| Avg. Stride Freq. [Hz] | 2.3 | 2.4 | 2.3 | 2.3 | 2.3 | 2.3 | 2.3 | 2.3 | | | |
| Avg. Stride Length [m] | 6.5 | 7.2 | 7.1 | 7.0 | 7.1 | 7.2 | 7.2 | 7.2 | | | |

RACING GUEENSLAND





Report Created: Sat 21 December 2024 14:50 GMT+10

Ranking at each section and finish 11

No data available at this section -0----

No data available NA



Page 10/17

| Horse/Jockey Name | Wandilla |
|--------------------------------|-----------------|
| Final Rank | 7 |
| Fastest Section Time (Section) | 0:11.73 (1400m) |
| Top Speed [km/h] (Section) | 63.7 (Overall) |
| Race State | Finished |

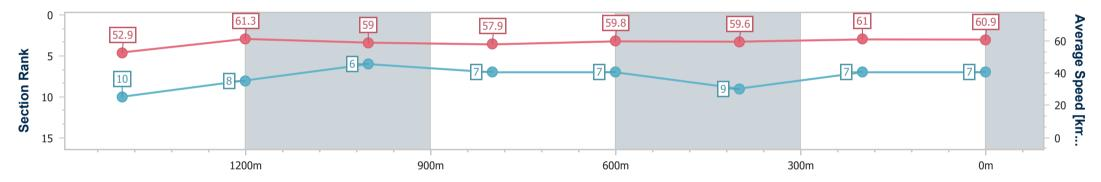
Race 3: RAY WHITE IPSWICH Class 1 Handicap - 1690m 21 December 2024 - 14:15

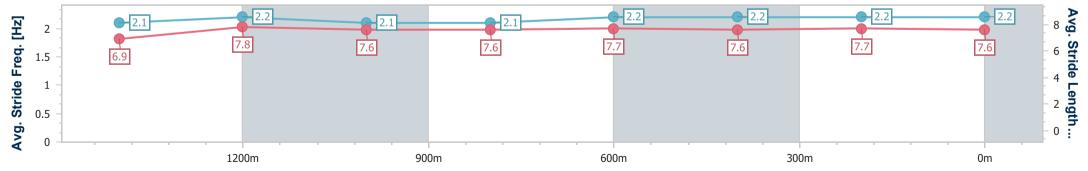


Track Rating: Good 4, Weather: Fine, Rail Position: +5m Entire

| Section | Overall | 1400m | 1200m | 1000m | 800m | 600m | 400m | 200m | | | |
|------------------------|--------------------------|---------------------------|--------------------------|--------------------------|--------------------------|--------------------------|--------------------------|--------------------------|--|--|--|
| Section Times | 1:44.06 [7] (0:19.78) | 1:24.28 [10] (0:11.73) | 1:12.55 [8] (0:12.23) | 1:00.32 [6] (0:12.42) | 0:47.90 [7] (0:12.04) | 0:35.86 [7] (0:12.11) | 0:23.75 [9] (0:11.89) | 0:11.86 [7] (0:11.86) | | | |
| Average Speed [km/h] | 52.9 | 61.3 | 59.0 | 57.9 | 59.8 | 59.6 | 61.0 | 60.9 | | | |
| Top Speed [km/h] | 63.7 | 62.3 | 60.2 | 59.1 | 61.0 | 61.3 | 62.0 | 61.9 | | | |
| Avg. Dist. to Rail [m] | 0.8 | 0.3 | 0.2 | 0.4 | 0.3 | 0.6 | 2.2 | 2.8 | | | |
| Avg. Stride Freq. [Hz] | 2.1 | 2.2 | 2.1 | 2.1 | 2.2 | 2.2 | 2.2 | 2.2 | | | |
| Avg. Stride Length [m] | 6.9 | 7.8 | 7.6 | 7.6 | 7.7 | 7.6 | 7.7 | 7.6 | | | |

RACING





Report Created: Sat 21 December 2024 14:50 GMT+10

[] Ranking at each section and finish

-:--- No data available at this section

NA No data available



Page 11/17

| Horse/Jockey Name | Lumiere |
|--------------------------------|-----------------|
| Final Rank | 8 |
| Fastest Section Time (Section) | 0:11.66 (1400m) |
| Top Speed [km/h] (Section) | 63.5 (1400m) |
| Race State | Finished |

Ipswich QLD Professional

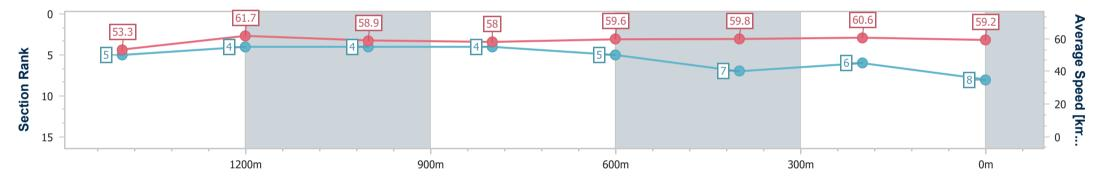
Race 3: RAY WHITE IPSWICH Class 1 Handicap - 1690m 21 December 2024 - 14:15

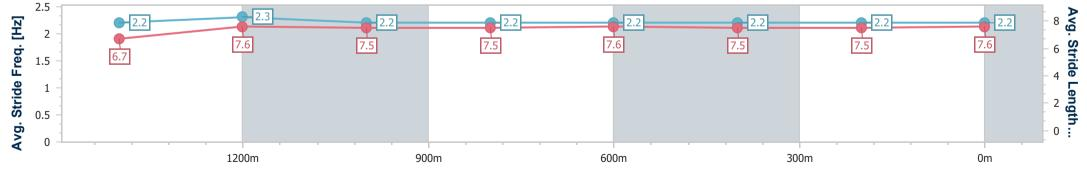


Track Rating: Good 4, Weather: Fine, Rail Position: +5m Entire

| Section | Overall | 1400m | 1200m | 1000m | 800m | 600m | 400m | 200m | | |
|------------------------|--------------------------|--------------------------|--------------------------|--------------------------|--------------------------|--------------------------|--------------------------|--------------------------|--|--|
| Section Times | 1:44.25 [8] (0:19.60) | 1:24.65 [5] (0:11.66) | 1:12.99 [4] (0:12.28) | 1:00.71 [4] (0:12.39) | 0:48.32 [4] (0:12.07) | 0:36.25 [5] (0:12.12) | 0:24.13 [7] (0:11.95) | 0:12.18 [6] (0:12.18) | | |
| Average Speed [km/h] | 53.3 | 61.7 | 58.9 | 58.0 | 59.6 | 59.8 | 60.6 | 59.2 | | |
| Top Speed [km/h] | 62.9 | 63.5 | 59.9 | 59.6 | 60.3 | 60.4 | 61.3 | 59.6 | | |
| Avg. Dist. to Rail [m] | 2.4 | 0.2 | 0.7 | 0.8 | 0.3 | 0.8 | 1.8 | 1.5 | | |
| Avg. Stride Freq. [Hz] | 2.2 | 2.3 | 2.2 | 2.2 | 2.2 | 2.2 | 2.2 | 2.2 | | |
| Avg. Stride Length [m] | 6.7 | 7.6 | 7.5 | 7.5 | 7.6 | 7.5 | 7.5 | 7.6 | | |

RACING





Report Created: Sat 21 December 2024 14:50 GMT+10

Ranking at each section and finish 11

No data available at this section -0----

No data available NA



Page 12/17

| Horse/Jockey Name | Rosefinch | | | | | | |
|--------------------------------|----------------|--|--|--|--|--|--|
| Final Rank | 9 | | | | | | |
| Fastest Section Time (Section) | 0:11.92 (400m) | | | | | | |
| Top Speed [km/h] (Section) | 64.0 (Overall) | | | | | | |
| Race State | Finished | | | | | | |

Ipswich QLD Professional

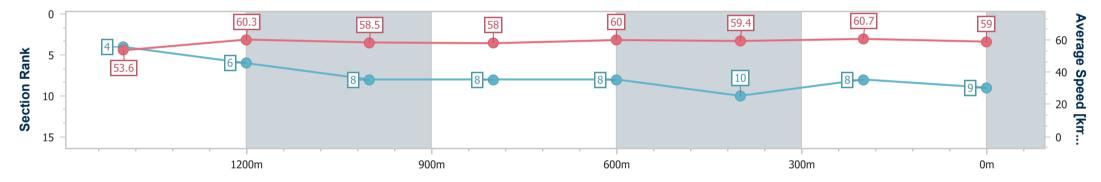
Race 3: RAY WHITE IPSWICH Class 1 Handicap - 1690m 21 December 2024 - 14:15

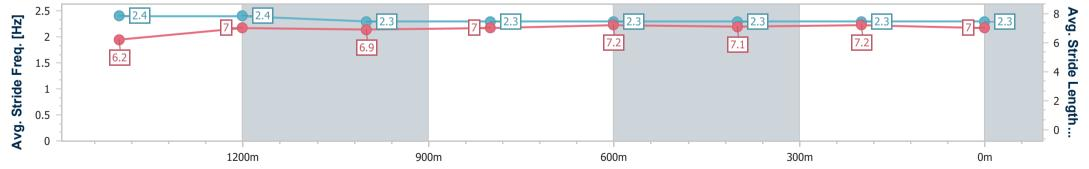


Track Rating: Good 4, Weather: Fine, Rail Position: +5m Entire

| Section | Overall | 1400m | 1200m | 1000m | 800m | 600m | 400m | 200m | | | |
|------------------------|--------------------------|--------------------------|--------------------------|--------------------------|--------------------------|--------------------------|---------------------------|--------------------------|--|--|--|
| Section Times | 1:44.48 [9] (0:19.50) | 1:24.98 [4] (0:11.93) | 1:13.05 [6] (0:12.33) | 1:00.72 [8] (0:12.46) | 0:48.26 [8] (0:12.04) | 0:36.22 [8] (0:12.07) | 0:24.15 [10] (0:11.92) | 0:12.23 [8] (0:12.23) | | | |
| Average Speed [km/h] | 53.6 | 60.3 | 58.5 | 58.0 | 60.0 | 59.4 | 60.7 | 59.0 | | | |
| Top Speed [km/h] | 64.0 | 62.2 | 59.9 | 59.2 | 60.5 | 60.4 | 62.3 | 61.1 | | | |
| Avg. Dist. to Rail [m] | 1.8 | 0.5 | 0.9 | 1.6 | 0.6 | 0.5 | 0.9 | 0.6 | | | |
| Avg. Stride Freq. [Hz] | 2.4 | 2.4 | 2.3 | 2.3 | 2.3 | 2.3 | 2.3 | 2.3 | | | |
| Avg. Stride Length [m] | 6.2 | 7.0 | 6.9 | 7.0 | 7.2 | 7.1 | 7.2 | 7.0 | | | |

RACING





Report Created: Sat 21 December 2024 14:50 GMT+10

Ranking at each section and finish 11

No data available at this section -0----

No data available NA



Page 13/17

| Horse/Jockey Name | Typhoon Tip |
|--------------------------------|-----------------|
| Final Rank | 10 |
| Fastest Section Time (Section) | 0:11.95 (1400m) |
| Top Speed [km/h] (Section) | 66.5 (Overall) |
| Race State | Finished |

Ipswich QLD Professional

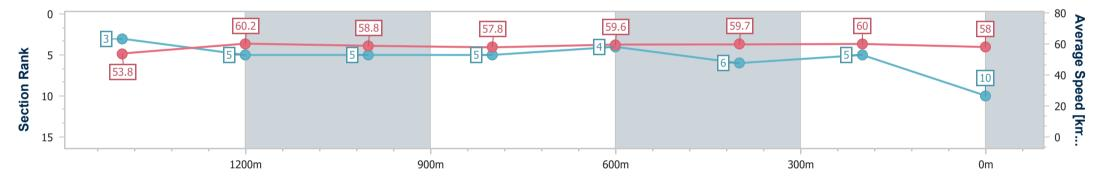
Race 3: RAY WHITE IPSWICH Class 1 Handicap - 1690m 21 December 2024 - 14:15

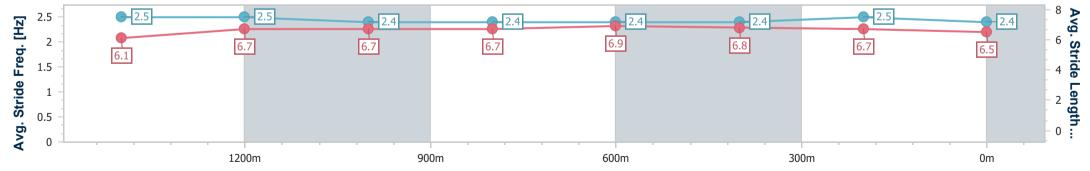


Track Rating: Good 4, Weather: Fine, Rail Position: +5m Entire

| Section | Overall | 1400m | 1200m | 1000m | 800m | 600m | 400m | 200m | | | |
|------------------------|---------------------------|--------------------------|--------------------------|--------------------------|--------------------------|--------------------------|--------------------------|--------------------------|--|--|--|
| Section Times | 1:44.51 [10] (0:19.37) | 1:25.14 [3] (0:11.95) | 1:13.19 [5] (0:12.23) | 1:00.96 [5] (0:12.42) | 0:48.54 [5] (0:12.01) | 0:36.53 [4] (0:12.07) | 0:24.46 [6] (0:11.98) | 0:12.48 [5] (0:12.48) | | | |
| Average Speed [km/h] | 53.8 | 60.2 | 58.8 | 57.8 | 59.6 | 59.7 | 60.0 | 58.0 | | | |
| Top Speed [km/h] | 66.5 | 61.7 | 60.2 | 59.1 | 60.7 | 60.1 | 61.3 | 60.0 | | | |
| Avg. Dist. to Rail [m] | 3.5 | 0.4 | 0.3 | 0.7 | 1.5 | 1.1 | 0.4 | 0.4 | | | |
| Avg. Stride Freq. [Hz] | 2.5 | 2.5 | 2.4 | 2.4 | 2.4 | 2.4 | 2.5 | 2.4 | | | |
| Avg. Stride Length [m] | 6.1 | 6.7 | 6.7 | 6.7 | 6.9 | 6.8 | 6.7 | 6.5 | | | |

RACING GUEENSLAND





Report Created: Sat 21 December 2024 14:50 GMT+10

Ranking at each section and finish 11

No data available at this section -0----

No data available NA



Page 14/17

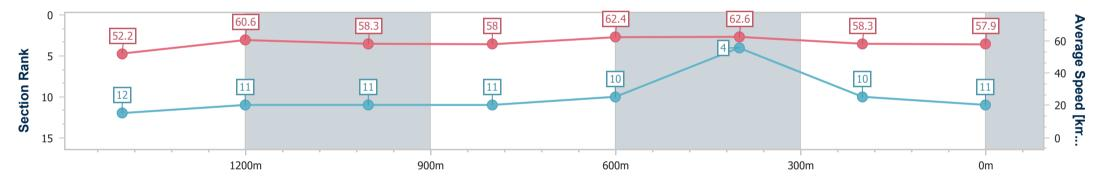
| Jediah |
|----------------|
| 11 |
| 0:11.60 (600m) |
| 64.1 (600m) |
| Finished |
| |

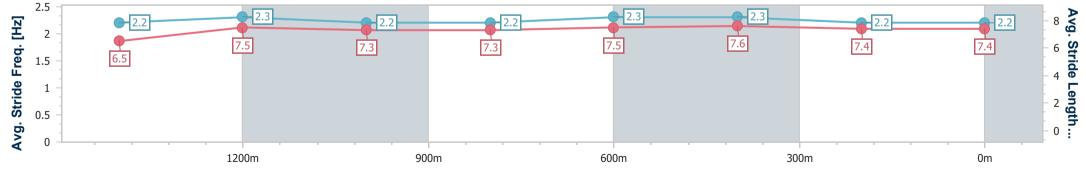
Race 3: RAY WHITE IPSWICH Class 1 Handicap - 1690m 21 December 2024 - 14:15



Track Rating: Good 4, Weather: Fine, Rail Position: +5m Entire

| Section | Overall | 1400m | 1200m | 1000m | 800m | 600m | 400m | 200m | | | |
|------------------------|---------------------------|---------------------------|---------------------------|---------------------------|---------------------------|---------------------------|--------------------------|---------------------------|--|--|--|
| Section Times | 1:44.99 [11] (0:20.03) | 1:24.96 [12] (0:11.84) | 1:13.12 [11] (0:12.41) | 1:00.71 [11] (0:12.39) | 0:48.32 [11] (0:11.65) | 0:36.67 [10] (0:11.60) | 0:25.07 [4] (0:12.55) | 0:12.52 [10] (0:12.52) | | | |
| Average Speed [km/h] | 52.2 | 60.6 | 58.3 | 58.0 | 62.4 | 62.6 | 58.3 | 57.9 | | | |
| Top Speed [km/h] | 63.8 | 63.3 | 60.1 | 59.9 | 63.9 | 64.1 | 60.9 | 58.7 | | | |
| Avg. Dist. to Rail [m] | 3.7 | 0.3 | 0.2 | 1.0 | 1.5 | 3.2 | 4.4 | 4.6 | | | |
| Avg. Stride Freq. [Hz] | 2.2 | 2.3 | 2.2 | 2.2 | 2.3 | 2.3 | 2.2 | 2.2 | | | |
| Avg. Stride Length [m] | 6.5 | 7.5 | 7.3 | 7.3 | 7.5 | 7.6 | 7.4 | 7.4 | | | |





Report Created: Sat 21 December 2024 14:50 GMT+10

[] Ranking at each section and finish

-:--- No data available at this section

NA No data available



Page 15/17

| Horse/Jockey Name | No Double Dipping |
|--------------------------------|-------------------|
| Final Rank | 12 |
| Fastest Section Time (Section) | 0:11.82 (1400m) |
| Top Speed [km/h] (Section) | 64.3 (Overall) |
| Race State | Finished |

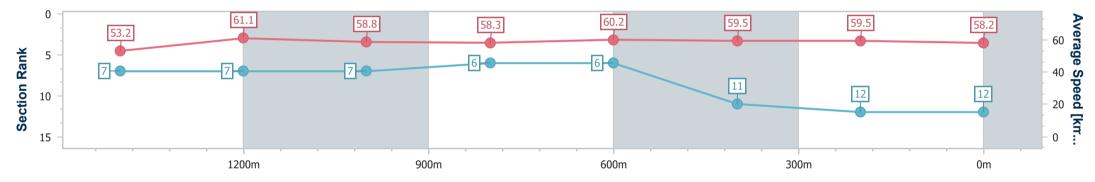
Ipswich QLD Professional

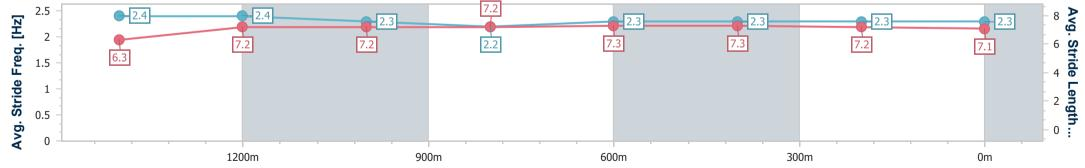
Race 3: RAY WHITE IPSWICH Class 1 Handicap - 1690m 21 December 2024 - 14:15



Track Rating: Good 4, Weather: Fine, Rail Position: +5m Entire

| Section | Overall | 1400m | 1200m | 1000m | 800m | 600m | 400m | 200m | | | |
|------------------------|---------------------------|--------------------------|--------------------------|--------------------------|--------------------------|--------------------------|---------------------------|---------------------------|--|--|--|
| Section Times | 1:45.01 [12] (0:19.65) | 1:25.36 [7] (0:11.82) | 1:13.54 [7] (0:12.28) | 1:01.26 [7] (0:12.39) | 0:48.87 [6] (0:12.04) | 0:36.83 [6] (0:12.19) | 0:24.64 [11] (0:12.23) | 0:12.41 [12] (0:12.41) | | | |
| Average Speed [km/h] | 53.2 | 61.1 | 58.8 | 58.3 | 60.2 | 59.5 | 59.5 | 58.2 | | | |
| Top Speed [km/h] | 64.3 | 63.4 | 59.9 | 59.6 | 61.0 | 59.9 | 61.1 | 59.5 | | | |
| Avg. Dist. to Rail [m] | 4.7 | 1.1 | 1.0 | 1.3 | 1.0 | 1.5 | 4.6 | 6.6 | | | |
| Avg. Stride Freq. [Hz] | 2.4 | 2.4 | 2.3 | 2.2 | 2.3 | 2.3 | 2.3 | 2.3 | | | |
| Avg. Stride Length [m] | 6.3 | 7.2 | 7.2 | 7.2 | 7.3 | 7.3 | 7.2 | 7.1 | | | |





Report Created: Sat 21 December 2024 14:50 GMT+10

Ranking at each section and finish 11

No data available at this section -0----

No data available NA



Page 16/17

| Horse/Jockey Name | Girramay |
|--------------------------------|-----------------|
| Final Rank | 13 |
| Fastest Section Time (Section) | 0:11.75 (1400m) |
| Top Speed [km/h] (Section) | 65.2 (Overall) |
| Race State | Finished |

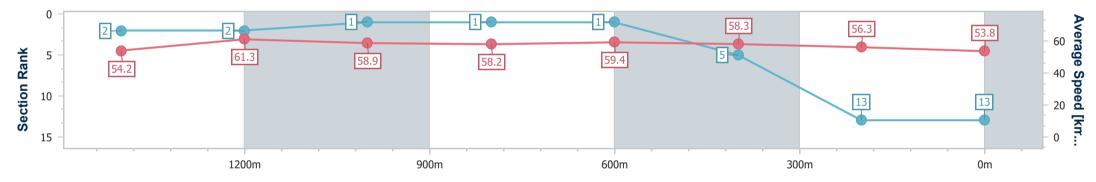
Ipswich QLD Professional

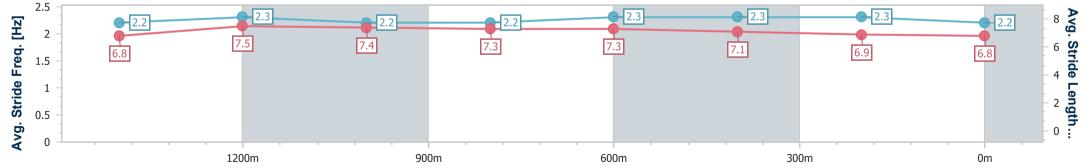
Race 3: RAY WHITE IPSWICH Class 1 Handicap - 1690m 21 December 2024 - 14:15



Track Rating: Good 4, Weather: Fine, Rail Position: +5m Entire

| Section | Overall | 1400m | 1200m | 1000m | 800m | 600m | 400m | 200m | | | |
|------------------------|---------------------------|--------------------------|--------------------------|--------------------------|--------------------------|--------------------------|--------------------------|---------------------------|--|--|--|
| Section Times | 1:46.20 [13] (0:19.27) | 1:26.93 [2] (0:11.75) | 1:15.18 [2] (0:12.22) | 1:02.96 [1] (0:12.37) | 0:50.59 [1] (0:12.11) | 0:38.48 [1] (0:12.30) | 0:26.18 [5] (0:12.81) | 0:13.37 [13] (0:13.37) | | | |
| Average Speed [km/h] | 54.2 | 61.3 | 58.9 | 58.2 | 59.4 | 58.3 | 56.3 | 53.8 | | | |
| Top Speed [km/h] | 65.2 | 62.8 | 59.8 | 59.0 | 59.6 | 59.2 | 57.4 | 55.4 | | | |
| Avg. Dist. to Rail [m] | 5.5 | 0.4 | 0.2 | 0.3 | 0.7 | 0.7 | 0.5 | 1.2 | | | |
| Avg. Stride Freq. [Hz] | 2.2 | 2.3 | 2.2 | 2.2 | 2.3 | 2.3 | 2.3 | 2.2 | | | |
| Avg. Stride Length [m] | 6.8 | 7.5 | 7.4 | 7.3 | 7.3 | 7.1 | 6.9 | 6.8 | | | |





Report Created: Sat 21 December 2024 14:50 GMT+10

Ranking at each section and finish 11

No data available at this section -0----

No data available NA



Page 17/17



Race 4: GREAT NORTHERN Class 5 Handicap - 1200m

21 December 2024 - 14:55



Track Rating: Good 4, Weather: Fine, Rail Position: +5m Entire

| Section Field | | 5 | | | | Overall 1:09.99 (0:13.88) | 1000m 0:56.11 (0:10.60) | 800m 0:45.51 (0:10.83) | 600m 0:34.68 (0:11.21) | 400m 0:23.47 (0:11.57) | 200m 0:11.90 (0:11.90) | | Last 600m 0:34.68 | |
|------------------|-----|-------------------|---------|---------------------|--------------------|---------------------------------|-------------------------------|------------------------------|------------------------------|------------------------------|------------------------------|---------|----------------------|---------------------------|
| Rank | TAE | B Horse/Jockey | Barrier | Top Speed [km/h] | Fastest Section | | | | | | | Margin | | Distance Travelled [m] |
| 1 | 3 | FASTCONI | 6 | 68.5 | 0:10.65 | 1:09.99 [1] | 0:56.00 [3] | 0:45.35 [3] | 0:34.61 [2] | 0:23.40 [2] | 0:11.84 [2] | 1:09.99 | 0:34.61 | |
| | | Michael Cahill | | 1000m | 1000m | (0:13.99) | (0:10.65) | (0:10.74) | (0:11.21) | (0:11.56) | (0:11.84) | | | |
| 2 | 8 | DUNE AND DUSTED | 8 | 70.2 | 0:10.58 | 1:09.99 [2] | 0:56.09 [2] | 0:45.51 [1] | 0:34.68 [1] | 0:23.47 [1] | 0:11.90 [1] | 0.02L | 0:34.68 | -1 |
| | | Anthony Allen | | 1000m | 1000m | (0:13.90) | (0:10.58) | (0:10.83) | (0:11.21) | (0:11.57) | (0:11.90) | | | |
| 3 | 6 | MAGNUS BELLAGIO | 5 | 67.7 | 0:10.68 | 1:10.09 [3] | 0:55.87 [6] | 0:45.19 [6] | 0:34.42 [5] | 0:23.10 [5] | 0:11.70 [3] | 0.63L | 0:34.42 | +0 |
| | | Madeleine Wishart | | 1000m | 1000m | (0:14.22) | (0:10.68) | (0:10.77) | (0:11.32) | (0:11.40) | (0:11.70) | | | |
| 4 | 7 | MIO SORRENTO | 3 | 70.2 | 0:10.51 | 1:10.26 [4] | 0:55.93 [7] | 0:45.42 [5] | 0:34.53 [6] | 0:23.20 [6] | 0:11.56 [5] | 1.59L | 0:34.53 | -5 |
| | | Rob Thorburn | | 1000m | 1000m | (0:14.33) | (0:10.51) | (0:10.89) | (0:11.33) | (0:11.64) | (0:11.56) | | | |
| 5 | 4 | PRIME ASSET | 2 | 68.7 | 0:10.64 | 1:10.39 [5] | 0:56.33 [4] | 0:45.69 [4] | 0:34.90 [4] | 0:23.46 [4] | 0:11.84 [4] | 2.38L | 0:34.90 | +1 |
| | | Jace McMurray | | 1000m | 1000m | (0:14.06) | (0:10.64) | (0:10.79) | (0:11.44) | (0:11.62) | (0:11.84) | | | |
| 6 | 5 | DWINDLING SPIRIT | 7 | 68.0 | 0:10.74 | 1:10.67 [6] | 0:56.45 [5] | 0:45.71 [7] | 0:34.91 [7] | 0:23.46 [7] | 0:11.94 [6] | 4.01L | 0:34.91 | +3 |
| | | Justin Huxtable | | 1000m | 1000m | (0:14.22) | (0:10.74) | (0:10.80) | (0:11.45) | (0:11.52) | (0:11.94) | | | |
| 7 | 1 | LOST HIS BEANS | 4 | 70.1 | 0:10.46 | 1:11.25 [7] | 0:56.45 [8] | 0:45.99 [8] | 0:35.31 [8] | 0:23.91 [8] | 0:12.22 [8] | 7.44L | 0:35.31 | +0 |
| | | Micheal Hellyer | | 1000m | 1000m | (0:14.80) | (0:10.46) | (0:10.68) | (0:11.40) | (0:11.69) | (0:12.22) | | | |
| 8 | 9 | WHISTLIN' ARROW | 1 | 68.2 | 0:10.64 | 1:11.65 [8] | 0:57.77 [1] | 0:47.13 [2] | 0:36.21 [3] | 0:24.76 [3] | 0:12.81 [7] | 9.78L | 0:36.21 | -4 |
| | | Luke Miller | | 1000m | 1000m | (0:13.88) | (0:10.64) | (0:10.92) | (0:11.45) | (0:11.95) | (0:12.81) | | | |

Scratched: Maximum Vortex (#2)

Report Created: Sat 21 December 2024 15:16 GMT (Note: Timing is based on position data)

- [] Ranking at each section and finish
- -:--- No data available at this section

NA No data available

SCN Saddle cloth number DNF Did not finish

DNT Did not track



Page 1/9

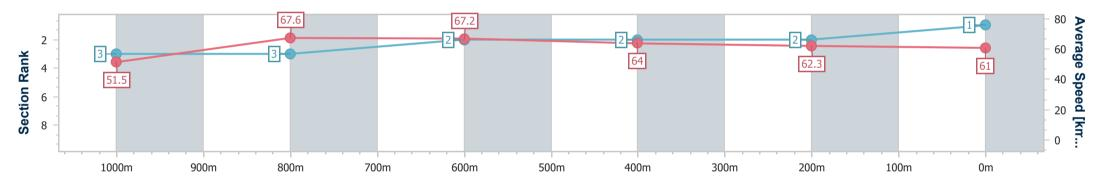
| Horse/Jockey Name | Fastconi | | |
|--------------------------------|-----------------|-------------|-----------------|
| Final Rank | 1 | | |
| Fastest Section Time (Section) | 0:10.65 (1000m) | Race 4: GRI | |
| Top Speed [km/h] (Section) | 68.5 (1000m) | QUEENSLAND | |
| Race State | Finished | | Track Rating: 0 |

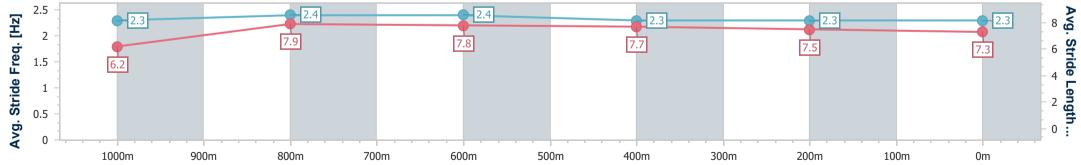
Race 4: GREAT NORTHERN Class 5 Handicap - 1200m 21 December 2024 - 14:55



Track Rating: Good 4, Weather: Fine, Rail Position: +5m Entire

| Section | Overall | 1000m | 800m | 600m | 400m | 200m | | | | |
|------------------------|--------------------------|--------------------------|--------------------------|--------------------------|--------------------------|--------------------------|--|--|--|--|
| Section Times | 1:09.99 [1] (0:13.99) | 0:56.00 [3] (0:10.65) | 0:45.35 [3] (0:10.74) | 0:34.61 [2] (0:11.21) | 0:23.40 [2] (0:11.56) | 0:11.84 [2] (0:11.84) | | | | |
| Average Speed [km/h] | 51.5 | 67.6 | 67.2 | 64.0 | 62.3 | 61.0 | | | | |
| Top Speed [km/h] | 67.5 | 68.5 | 68.1 | 66.4 | 62.9 | 62.7 | | | | |
| Avg. Dist. to Rail [m] | 5.4 | 0.6 | 0.4 | 0.7 | 1.0 | 2.5 | | | | |
| Avg. Stride Freq. [Hz] | 2.3 | 2.4 | 2.4 | 2.3 | 2.3 | 2.3 | | | | |
| Avg. Stride Length [m] | 6.2 | 7.9 | 7.8 | 7.7 | 7.5 | 7.3 | | | | |





Report Created: Sat 21 December 2024 15:16 GMT+10

[] Ranking at each section and finish

-:--- No data available at this section

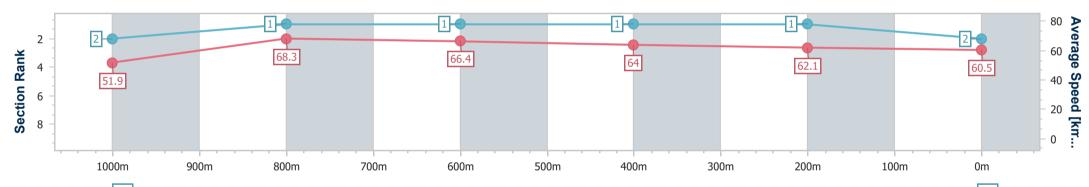
NA No data available

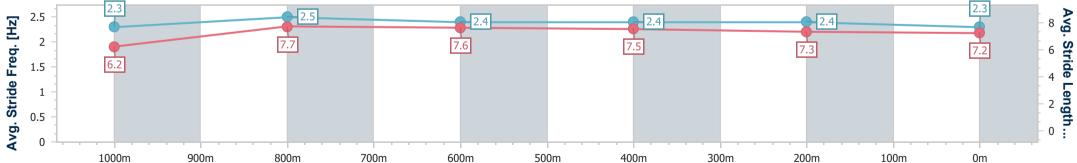


Page 2/9

| Horse/Jockey Name Final Rank Fastest Section Time (Section) Top Speed [km/h] (Section) Race State | Dune And Dusted 2 0:10.58 (1000m) 70.2 (1000m) Finished | RACING | Ipswich QLD Professional Race 4: GREAT NORTHERN Class 5 Handicap - 1200m 21 December 2024 - 14:55 Track Rating: Good 4. Weather: Fine, Rail Position: +5m Entire | Ipswichturfclub |
|---|---|--------|---|-----------------|
| Race State | Finished | | Track Rating: Good 4, Weather: Fine, Rail Position: +5m Entire | |

| Section | Overall | 1000m | 800m | 600m | 400m | 200m | | | |
|------------------------|--------------------------|--------------------------|--------------------------|--------------------------|--------------------------|--------------------------|--|--|--|
| Section Times | 1:09.99 [2] (0:13.90) | 0:56.09 [2] (0:10.58) | 0:45.51 [1] (0:10.83) | 0:34.68 [1] (0:11.21) | 0:23.47 [1] (0:11.57) | 0:11.90 [1] (0:11.90) | | | |
| Average Speed [km/h] | 51.9 | 68.3 | 66.4 | 64.0 | 62.1 | 60.5 | | | |
| Top Speed [km/h] | 67.6 | 70.2 | 67.9 | 66.1 | 62.6 | 62.1 | | | |
| Avg. Dist. to Rail [m] | 7.5 | 1.9 | 0.7 | 0.7 | 0.2 | 1.6 | | | |
| Avg. Stride Freq. [Hz] | 2.3 | 2.5 | 2.4 | 2.4 | 2.4 | 2.3 | | | |
| Avg. Stride Length [m] | 6.2 | 7.7 | 7.6 | 7.5 | 7.3 | 7.2 | | | |





[] Ranking at each section and finish

-:--- No data available at this section

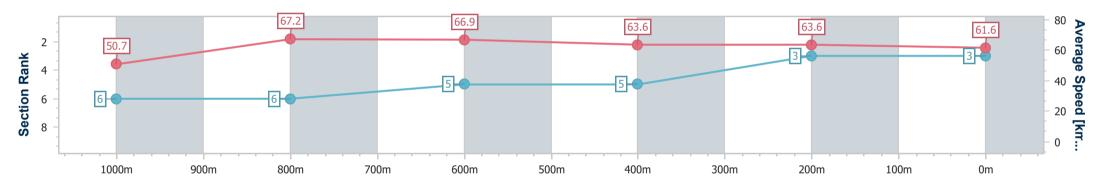
NA No data available

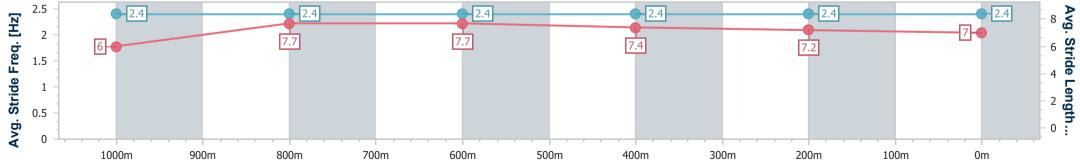


Page 3/9

| Ipswich QLD Professional Race 4: GREAT NORTHERN Class 5 Handicap - 1200m 21 December 2024 - 14:55 Track Rating: Good 4, Weather: Fine, Rail Position: +5m Entire |
|---|
| |

| Section | Overall | 1000m | 800m | 600m | 400m | 200m | | | | |
|------------------------|--------------------------|--------------------------|--------------------------|--------------------------|--------------------------|--------------------------|--|--|--|--|
| Section Times | 1:10.09 [3] (0:14.22) | 0:55.87 [6] (0:10.68) | 0:45.19 [6] (0:10.77) | 0:34.42 [5] (0:11.32) | 0:23.10 [5] (0:11.40) | 0:11.70 [3] (0:11.70) | | | | |
| Average Speed [km/h] | 50.7 | 67.2 | 66.9 | 63.6 | 63.6 | 61.6 | | | | |
| Top Speed [km/h] | 67.0 | 67.7 | 67.7 | 65.8 | 63.9 | 63.3 | | | | |
| Avg. Dist. to Rail [m] | 4.6 | 0.3 | 0.5 | 0.6 | 2.1 | 3.6 | | | | |
| Avg. Stride Freq. [Hz] | 2.4 | 2.4 | 2.4 | 2.4 | 2.4 | 2.4 | | | | |
| Avg. Stride Length [m] | 6.0 | 7.7 | 7.7 | 7.4 | 7.2 | 7.0 | | | | |





[] Ranking at each section and finish

-:--- No data available at this section

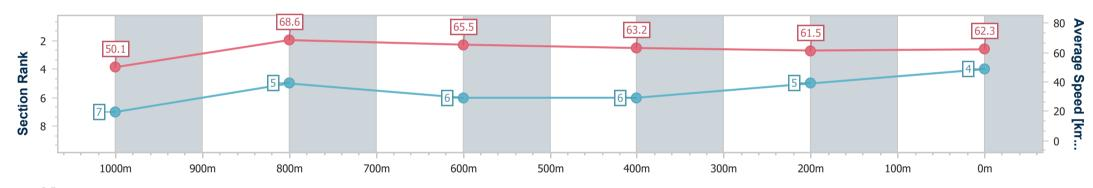
NA No data available

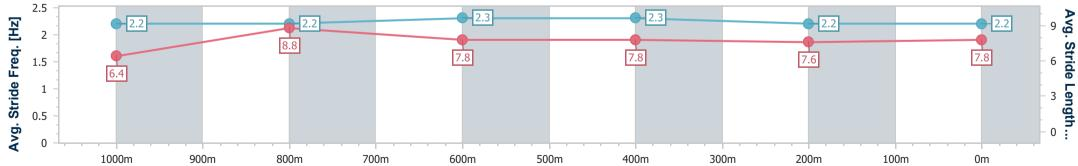


Page 4/9

| | Horse/Jockey Name Final Rank Fastest Section Time (Section) Top Speed [km/h] (Section) Race State | Mio Sorrento 4 0:10.51 (1000m) 70.2 (1000m) Finished | | Ipswich QLD Professional Race 4: GREAT NORTHERN Class 5 Handicap - 1200m 21 December 2024 - 14:55 Track Rating: Good 4, Weather: Fine, Rail Position: +5m Entire | Ipswichturfclub |
|--|---|--|--|---|-----------------|
|--|---|--|--|---|-----------------|

| Section | Overall | 1000m | 800m | 600m | 400m | 200m | | | | |
|------------------------|--------------------------|--------------------------|--------------------------|--------------------------|--------------------------|--------------------------|--|--|--|--|
| Section Times | 1:10.26 [4] (0:14.33) | 0:55.93 [7] (0:10.51) | 0:45.42 [5] (0:10.89) | 0:34.53 [6] (0:11.33) | 0:23.20 [6] (0:11.64) | 0:11.56 [5] (0:11.56) | | | | |
| Average Speed [km/h] | 50.1 | 68.6 | 65.5 | 63.2 | 61.5 | 62.3 | | | | |
| Top Speed [km/h] | 69.6 | 70.2 | 66.9 | 64.0 | 63.6 | 63.9 | | | | |
| Avg. Dist. to Rail [m] | 3.5 | 0.7 | 2.0 | 2.1 | 1.2 | 1.9 | | | | |
| Avg. Stride Freq. [Hz] | 2.2 | 2.2 | 2.3 | 2.3 | 2.2 | 2.2 | | | | |
| Avg. Stride Length [m] | 6.4 | 8.8 | 7.8 | 7.8 | 7.6 | 7.8 | | | | |





[] Ranking at each section and finish

-:--- No data available at this section

NA No data available



Page 5/9

| Horse/Jockey Name Final Rank | Prime Asset 5 | | Ipswich QLD Professiona |
|---------------------------------|------------------|------------|---|
| Fastest Section Time (Section) | 0:10.64 (1000m) | RACING | Race 4: GREAT NORTHERN Class 5 Hand |
| Top Speed [km/h] (Section) | 68.7 (1000m) | QUEENSLAND | 21 December 2024 - 14:55 |
| Race State | Finished | | Track Rating: Good 4, Weather: Fine, Rail Pos |

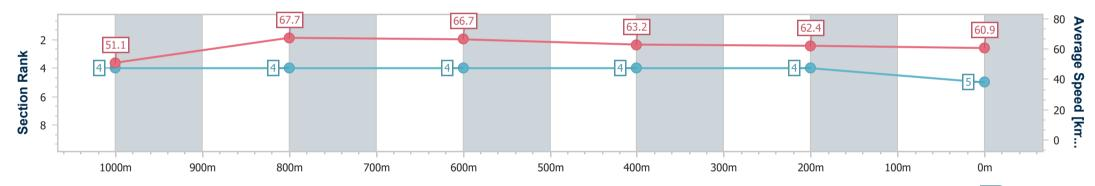


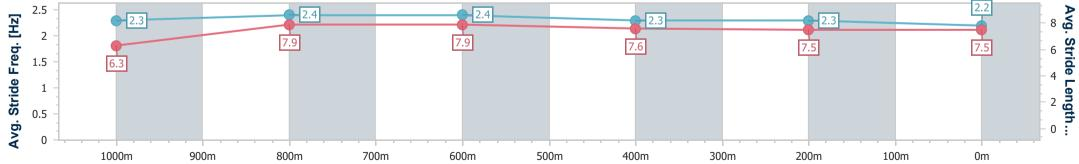
RTHERN Class 5 Handicap - 1200m



Weather: Fine, Rail Position: +5m Entire

| Section | Overall | 1000m | 800m | 600m | 400m | 200m | | | |
|------------------------|--------------------------|--------------------------|--------------------------|--------------------------|--------------------------|--------------------------|--|--|--|
| Section Times | 1:10.39 [5] (0:14.06) | 0:56.33 [4] (0:10.64) | 0:45.69 [4] (0:10.79) | 0:34.90 [4] (0:11.44) | 0:23.46 [4] (0:11.62) | 0:11.84 [4] (0:11.84) | | | |
| Average Speed [km/h] | 51.1 | 67.7 | 66.7 | 63.2 | 62.4 | 60.9 | | | |
| Top Speed [km/h] | 67.0 | 68.7 | 67.9 | 64.7 | 64.0 | 62.0 | | | |
| Avg. Dist. to Rail [m] | 3.6 | 0.3 | 0.5 | 0.7 | 3.2 | 5.9 | | | |
| Avg. Stride Freq. [Hz] | 2.3 | 2.4 | 2.4 | 2.3 | 2.3 | 2.2 | | | |
| Avg. Stride Length [m] | 6.3 | 7.9 | 7.9 | 7.6 | 7.5 | 7.5 | | | |





Report Created: Sat 21 December 2024 15:16 GMT+10

Ranking at each section and finish 11

No data available at this section -0----

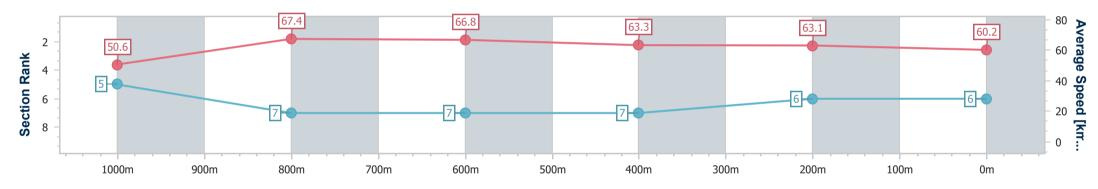
NA No data available

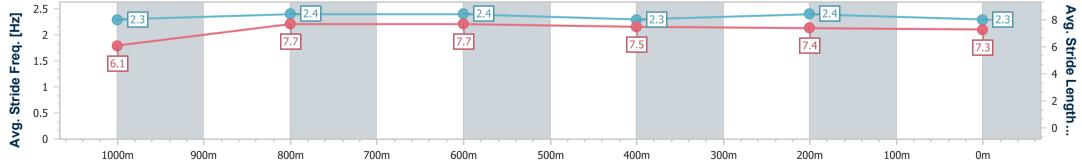


Page 6/9

| Horse/Jockey Name Final Rank Fastest Section Time (Section) | Dwindling Spirit 6 0:10.74 (1000m) | RACING | Ipswich QLD Professional Race 4: GREAT NORTHERN Class 5 Handicap - 1200m | Ipswichturfclub |
|---|--|------------|---|-----------------|
| Top Speed [km/h] (Section) | 68.0 (1000m) | QUEENSLAND | 21 December 2024 - 14:55 | |
| Race State | Finished | | Track Rating: Good 4, Weather: Fine, Rail Position: +5m Entire | |
| | | - | | |

| Section | Overall | 1000m | 800m | 600m | 400m | 200m | | | | |
|------------------------|--------------------------|--------------------------|--------------------------|--------------------------|--------------------------|--------------------------|--|--|--|--|
| Section Times | 1:10.67 [6] (0:14.22) | 0:56.45 [5] (0:10.74) | 0:45.71 [7] (0:10.80) | 0:34.91 [7] (0:11.45) | 0:23.46 [7] (0:11.52) | 0:11.94 [6] (0:11.94) | | | | |
| Average Speed [km/h] | 50.6 | 67.4 | 66.8 | 63.3 | 63.1 | 60.2 | | | | |
| Top Speed [km/h] | 65.7 | 68.0 | 67.6 | 65.8 | 65.0 | 62.6 | | | | |
| Avg. Dist. to Rail [m] | 5.9 | 1.4 | 0.5 | 1.3 | 4.4 | 7.5 | | | | |
| Avg. Stride Freq. [Hz] | 2.3 | 2.4 | 2.4 | 2.3 | 2.4 | 2.3 | | | | |
| Avg. Stride Length [m] | 6.1 | 7.7 | 7.7 | 7.5 | 7.4 | 7.3 | | | | |





[] Ranking at each section and finish

-:--- No data available at this section

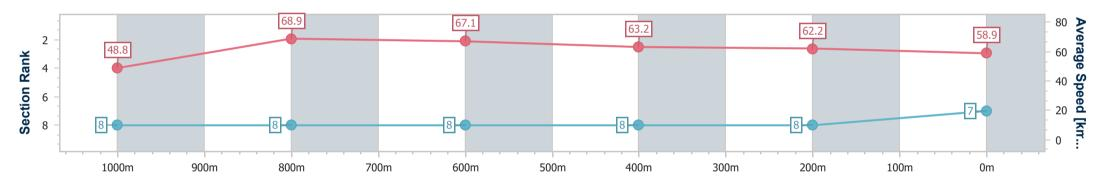
NA No data available

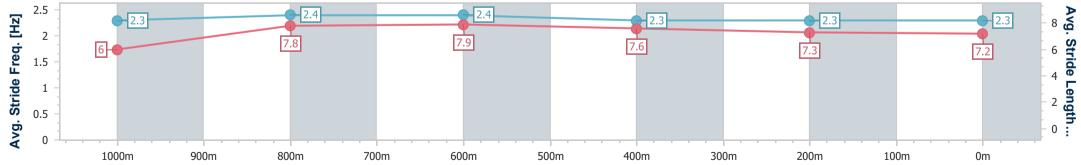


Page 7/9

| Horse/Jockey Name Final Rank Fastest Section Time (Section) | Lost His Beans 7 0:10.46 (1000m) | 0 | Ipswich QLD Professional Race 4: GREAT NORTHERN Class 5 Handicap - 1200m |
|---|--|----------------------|---|
| Top Speed [km/h] (Section) | 70.1 (1000m) | RACING QUEENSLAND | 21 December 2024 - 14:55 |
| Race State | Finished | | Track Rating: Good 4, Weather: Fine, Rail Position: +5m Entire |

| Section | Overall | 1000m | 800m | 600m | 400m | 200m | | | | |
|------------------------|--------------------------|--------------------------|--------------------------|--------------------------|--------------------------|--------------------------|--|--|--|--|
| Section Times | 1:11.25 [7] (0:14.80) | 0:56.45 [8] (0:10.46) | 0:45.99 [8] (0:10.68) | 0:35.31 [8] (0:11.40) | 0:23.91 [8] (0:11.69) | 0:12.22 [8] (0:12.22) | | | | |
| Average Speed [km/h] | 48.8 | 68.9 | 67.1 | 63.2 | 62.2 | 58.9 | | | | |
| Top Speed [km/h] | 67.0 | 70.1 | 69.0 | 66.0 | 62.9 | 61.6 | | | | |
| Avg. Dist. to Rail [m] | 5.4 | 0.8 | 0.8 | 0.6 | 3.1 | 5.3 | | | | |
| Avg. Stride Freq. [Hz] | 2.3 | 2.4 | 2.4 | 2.3 | 2.3 | 2.3 | | | | |
| Avg. Stride Length [m] | 6.0 | 7.8 | 7.9 | 7.6 | 7.3 | 7.2 | | | | |





[] Ranking at each section and finish

-:--- No data available at this section

NA No data available

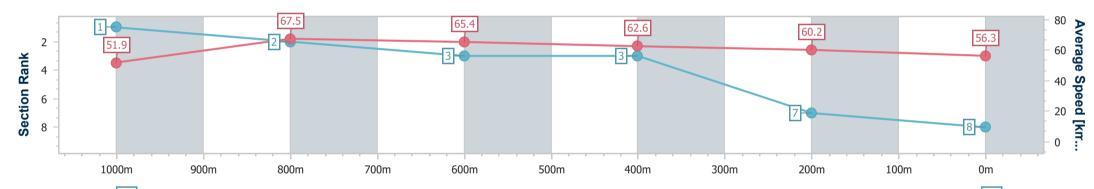


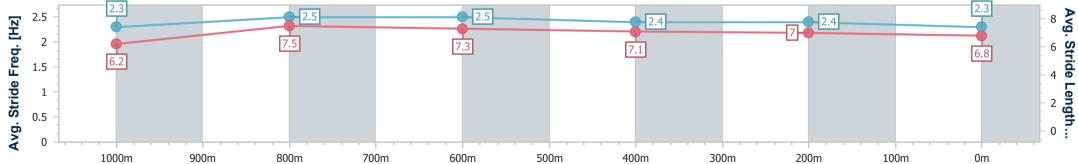
Page 8/9

Ipswichturfclub

| Horse/Jockey Name | Whistlin' Arrow | | |
|--------------------------------|-----------------|--|-----------------|
| Final Rank | 8 | Ipswich QLD Professional | |
| Fastest Section Time (Section) | 0:10.64 (1000m) | Race 4: GREAT NORTHERN Class 5 Handi | cap - 1200m |
| Top Speed [km/h] (Section) | 68.2 (1000m) | RACING OVERNSLAND 21 December 2024 - 14:55 | |
| Race State | Finished | Track Rating: Good 4, Weather: Fine, Rail Positi | ion: +5m Entire |

| Section | Overall | 1000m | 800m | 600m | 400m | 200m | | | | |
|------------------------|--------------------------|--------------------------|--------------------------|--------------------------|--------------------------|--------------------------|--|--|--|--|
| Section Times | 1:11.65 [8] (0:13.88) | 0:57.77 [1] (0:10.64) | 0:47.13 [2] (0:10.92) | 0:36.21 [3] (0:11.45) | 0:24.76 [3] (0:11.95) | 0:12.81 [7] (0:12.81) | | | | |
| Average Speed [km/h] | 51.9 | 67.5 | 65.4 | 62.6 | 60.2 | 56.3 | | | | |
| Top Speed [km/h] | 67.9 | 68.2 | 66.8 | 64.0 | 61.8 | 58.0 | | | | |
| Avg. Dist. to Rail [m] | 2.4 | 0.8 | 1.5 | 1.1 | 0.4 | 3.1 | | | | |
| Avg. Stride Freq. [Hz] | 2.3 | 2.5 | 2.5 | 2.4 | 2.4 | 2.3 | | | | |
| Avg. Stride Length [m] | 6.2 | 7.5 | 7.3 | 7.1 | 7.0 | 6.8 | | | | |





[] Ranking at each section and finish

-:--- No data available at this section

NA No data available



Page 9/9

Ipswichturfclub



Race 5: TAB Maiden Plate - 1350m

21 December 2024 - 15:31



Track Rating: Good 4, Weather: Fine, Rail Position: +5m Entire

| Secti Field | on Time: | 5 | | | | Overall 1:21.10 (0:11.16) | 1200m 1:09.94 (0:10.72) | 1000m 0:59.22 (0:10.99) | 800m 0:48.23 (0:11.70) | 600m 0:36.53 (0:11.74) | 400m 0:24.79 (0:12.18) | Last 600m 0:36.53 | |
|----------------|-------------|-------------------|---------|---------------------|--------------------|---------------------------------|-------------------------------|-------------------------------|------------------------------|------------------------------|------------------------------|----------------------|---------------------------|
| Rank | TAE | 3 Horse/Jockey | Barrier | Top Speed [km/h] | Fastest Section | | | | | | | | Distance Travelled [m] |
| 1 | 11 | LADY NIKSTER | 9 | 66.9 | 0:10.89 | 1:21.10 [1] | 1:09.31 [11] | 0:58.42 [11] | 0:47.32 [11] | 0:35.75 [9] | 0:24.08 [9] | 0:35.75 | |
| | | Michael Cahill | | 1200m | 1200m | (0:11.79) | (0:10.89) | (0:11.10) | (0:11.57) | (0:11.67) | (0:11.92) | | |
| 2 | 16 | DARE I SAY | 1 | 68.2 | 0:10.78 | 1:21.13 [2] | 1:09.91 [3] | 0:59.13 [3] | 0:48.08 [3] | 0:36.43 [4] | 0:24.67 [3] | 0:36.43 | +2 |
| | | Dale Smith | | 1200m | 1200m | (0:11.22) | (0:10.78) | (0:11.05) | (0:11.65) | (0:11.76) | (0:12.21) | | |
| 3 | 19 | FREYA'S MAGIC | 6 | 68.5 | 0:10.73 | 1:21.30 [3] | 1:09.82 [8] | 0:59.09 [7] | 0:48.06 [5] | 0:36.70 [3] | 0:24.99 [1] | 0:36.70 | +5 |
| | | Darren Evans | | 1200m | 1200m | (0:11.48) | (0:10.73) | (0:11.03) | (0:11.36) | (0:11.71) | (0:12.18) | | |
| 4 | 15 | GREEN MEADOWS | 2 | 67.5 | 0:10.88 | 1:21.67 [4] | 1:10.16 [9] | 0:59.28 [9] | 0:48.17 [8] | 0:36.51 [8] | 0:24.77 [6] | 0:36.51 | +0 |
| | | Justin Huxtable | | 1200m | 1200m | (0:11.51) | (0:10.88) | (0:11.11) | (0:11.66) | (0:11.74) | (0:12.19) | | |
| 4 | 1 | MALOTRU | 8 | 68.3 | 0:10.71 | 1:21.67 [4] | 1:10.46 [2] | 0:59.75 [2] | 0:48.74 [2] | 0:37.10 [1] | 0:25.30 [2] | 0:37.10 | +1 |
| | | Micheal Hellyer | | 1200m | 1200m | (0:11.21) | (0:10.71) | (0:11.01) | (0:11.64) | (0:11.80) | (0:12.38) | | |
| 6 | 9 | NAVILLUS HELLFIRE | 12 | 68.3 | 0:10.90 | 1:21.79 [6] | 1:09.89 [12] | 0:58.99 [12] | 0:47.91 [12] | 0:36.26 [12] | 0:24.57 [11] | 0:36.26 | +12 |
| | | Hannah Richardson | | 1200m | 1200m | (0:11.90) | (0:10.90) | (0:11.08) | (0:11.65) | (0:11.69) | (0:12.08) | | |
| 7 | 8 | LILICA EBET | 3 | 67.1 | 0:10.94 | 1:22.00 [7] | 1:10.46 [10] | 0:59.52 [10] | 0:48.28 [10] | 0:36.57 [11] | 0:24.85 [10] | 0:36.57 | +8 |
| | | Jace McMurray | | 1200m | 1200m | (0:11.54) | (0:10.94) | (0:11.24) | (0:11.71) | (0:11.72) | (0:12.20) | | |
| 8 | 17 | BARGARA BOUND | 5 | 68.7 | 0:10.76 | 1:22.09 [8] | 1:10.72 [5] | 0:59.96 [6] | 0:48.79 [7] | 0:37.12 [6] | 0:25.18 [7] | 0:37.12 | +2 |
| | | Colleen Krahnen | | 1200m | 1200m | (0:11.37) | (0:10.76) | (0:11.17) | (0:11.67) | (0:11.94) | (0:12.44) | | |
| 9 | 7 | KELLISA | 13 | 69.3 | 0:10.67 | 1:22.20 [9] | 1:10.77 [7] | 1:00.10 [5] | 0:49.13 [4] | 0:37.39 [5] | 0:25.49 [5] | 0:37.39 | +7 |
| | | Jai Williams | | 1200m | 1200m | (0:11.43) | (0:10.67) | (0:10.97) | (0:11.74) | (0:11.90) | (0:12.58) | | |
| 10 | 2 | RUMBLING BOY | 11 | 68.7 | 0:10.72 | 1:22.57 [10] | 1:11.41 [1] | 1:00.69 [1] | 0:49.70 [1] | 0:37.99 [2] | 0:25.96 [4] | 0:37.99 | +7 |
| | | Michael Murphy | | 1200m | 1200m | (0:11.16) | (0:10.72) | (0:10.99) | (0:11.71) | (0:12.03) | (0:12.71) | | |

Scratched: Lady Lethan (#21), Red Suture (#5), Aratiri (#10), Podcast (#12), Ucelle (#14), Land Bank (#22), Shadow Cruiser (#3), Victory Flame (#6), Trust In A Gale (#20)

Report Created: Sat 21 December 2024 16:00 GMT (Note: Timing is based on position data)

- [] Ranking at each section and finish
- -:--.- No data available at this section
- NA No data available

- SCN Saddle cloth number DNF Did not finish
- DNT Did not track



Page 1/17



Race 5: TAB Maiden Plate - 1350m

21 December 2024 - 15:31



Track Rating: Good 4, Weather: Fine, Rail Position: +5m Entire

| Sectio Field | | | | | | Overall 1:21.10 (0:11.16) | 1200m 1:09.94 (0:10.72) | 1000m 0:59.22 (0:10.99) | 800m 0:48.23 (0:11.70) | 600m 0:36.53 (0:11.74) | 400m 0:24.79 (0:12.18) | Last 600m 0:36.53 | |
|-----------------|-----|--------------------|---------|---------------------|--------------------|---------------------------------|-------------------------------|-------------------------------|------------------------------|------------------------------|------------------------------|----------------------|---------------------------|
| Rank | TAB | Horse/Jockey | Barrier | Top Speed [km/h] | Fastest Section | | | | | | | | Distance Travelled [m] |
| 11 | 13 | SCOTTVILLE SCOOTER | 4 | 67.6 | 0:10.92 | 1:22.87 [11] | 1:11.44 [6] | 1:00.52 [8] | 0:49.27 [9] | 0:37.48 [10] | 0:25.61 [12] | 0:37.48 | +7 |
| | | Rob Thorburn | | 1200m | 1200m | (0:11.43) | (0:10.92) | (0:11.25) | (0:11.79) | (0:11.87) | (0:12.44) | | |
| 12 | 4 | OUR MISSILE | 10 | 68.4 | 0:10.76 | 1:23.14 [12] | 1:11.85 [4] | 1:01.09 [4] | 0:49.87 [6] | 0:38.16 [7] | 0:26.21 [8] | 0:38.16 | +6 |
| | | Anthony Allen | | 1200m | 1200m | (0:11.29) | (0:10.76) | (0:11.22) | (0:11.71) | (0:11.95) | (0:12.50) | | |
| 13 | 18 | SNIPPETY BOBBINS | 7 | 65.9 | 0:11.08 | 1:23.32 [13] | 1:11.27 [13] | 1:00.19 [13] | 0:49.07 [13] | 0:37.67 [13] | 0:25.96 [13] | 0:37.67 | +2 |
| | | Corey Sutherland | | 1000m | 1200m | (0:12.05) | (0:11.08) | (0:11.12) | (0:11.40) | (0:11.71) | (0:12.56) | | |

Scratched: Lady Lethan (#21), Red Suture (#5), Aratiri (#10), Podcast (#12), Ucelle (#14), Land Bank (#22), Shadow Cruiser (#3), Victory Flame (#6), Trust In A Gale (#20)

Report Created: Sat 21 December 2024 16:00 GMT (Note: Timing is based on position data)

- [] Ranking at each section and finish
- -:--- No data available at this section

NA No data available

SCNSaddle cloth numberDNFDid not finish

DNT Did not track



Page 2/17



Race 5: TAB Maiden Plate - 1350m

21 December 2024 - 15:31



Track Rating: Good 4, Weather: Fine, Rail Position: +5m Entire

| Sectio Field | | 5 | | | | 200m 0:12.61 (0:12.61) | | | Last 600m 0:36.53 | |
|-----------------|-----|-------------------|---------|---------------------|--------------------|------------------------------|---------|--|----------------------|---------------------------|
| Rank | TAE | 3 Horse/Jockey | Barrier | Top Speed [km/h] | Fastest Section | | Margin | | | Distance Travelled [m] |
| 1 | 11 | LADY NIKSTER | 9 | 66.9 | 0:10.89 | 0:12.16 [4] | 1:21.10 | | 0:35.75 | |
| | | Michael Cahill | | 1200m | 1200m | (0:12.16) | | | | |
| 2 | 16 | DARE I SAY | 1 | 68.2 | 0:10.78 | 0:12.46 [2] | 0.16L | | 0:36.43 | +2 |
| | | Dale Smith | | 1200m | 1200m | (0:12.46) | | | | |
| 3 | 19 | FREYA'S MAGIC | 6 | 68.5 | 0:10.73 | 0:12.81 [1] | 1.2L | | 0:36.70 | +5 |
| | | Darren Evans | | 1200m | 1200m | (0:12.81) | | | | |
| 4 | 15 | GREEN MEADOWS | 2 | 67.5 | 0:10.88 | 0:12.58 [5] | 3.34L | | 0:36.51 | +0 |
| | | Justin Huxtable | | 1200m | 1200m | (0:12.58) | | | | |
| 4 | 1 | MALOTRU | 8 | 68.3 | 0:10.71 | 0:12.92 [3] | 3.34L | | 0:37.10 | +1 |
| | | Micheal Hellyer | | 1200m | 1200m | (0:12.92) | | | | |
| 6 | 9 | NAVILLUS HELLFIRE | 12 | 68.3 | 0:10.90 | 0:12.49 [7] | 4.04L | | 0:36.26 | +12 |
| | | Hannah Richardson | | 1200m | 1200m | (0:12.49) | | | | |
| 7 | 8 | LILICA EBET | 3 | 67.1 | 0:10.94 | 0:12.65 [9] | 5.3L | | 0:36.57 | +8 |
| | | Jace McMurray | | 1200m | 1200m | (0:12.65) | | | | |
| 8 | 17 | BARGARA BOUND | 5 | 68.7 | 0:10.76 | 0:12.74 [10] | 5.8L | | 0:37.12 | +2 |
| | | Colleen Krahnen | | 1200m | 1200m | (0:12.74) | | | | |
| 9 | 7 | KELLISA | 13 | 69.3 | 0:10.67 | 0:12.91 [6] | 6.46L | | 0:37.39 | +7 |
| | | Jai Williams | | 1200m | 1200m | (0:12.91) | | | | |
| 10 | 2 | RUMBLING BOY | 11 | 68.7 | 0:10.72 | 0:13.25 [8] | 8.65L | | 0:37.99 | +7 |
| | | Michael Murphy | | 1200m | 1200m | (0:13.25) | | | | |

Scratched: Lady Lethan (#21), Red Suture (#5), Aratiri (#10), Podcast (#12), Ucelle (#14), Land Bank (#22), Shadow Cruiser (#3), Victory Flame (#6), Trust In A Gale (#20)

Report Created: Sat 21 December 2024 16:00 GMT (Note: Timing is based on position data)

[] Ranking at each section and finish

-:--- No data available at this section

NA No data available

SCN Saddle cloth number DNF Did not finish

DNT Did not track



Page 3/17



Race 5: TAB Maiden Plate - 1350m

21 December 2024 - 15:31



Track Rating: Good 4, Weather: Fine, Rail Position: +5m Entire

| Sectio Field | | | | | | 200m 0:12.61 (0:12.61) | | | Last 600m 0:36.53 | |
|-----------------|-----|--------------------|---------|---------------------|--------------------|------------------------------|--------|--|----------------------|---------------------------|
| Rank | ТАВ | Horse/Jockey | Barrier | Top Speed [km/h] | Fastest Section | | Margin | | | Distance Travelled [m] |
| 11 | 13 | SCOTTVILLE SCOOTER | 4 | 67.6 | 0:10.92 | 0:13.17 [12] | 10.4L | | 0:37.48 | +7 |
| | | Rob Thorburn | | 1200m | 1200m | (0:13.17) | | | | |
| 12 | 4 | OUR MISSILE | 10 | 68.4 | 0:10.76 | 0:13.71 [11] | 12.01L | | 0:38.16 | +6 |
| | | Anthony Allen | | 1200m | 1200m | (0:13.71) | | | | |
| 13 | 18 | SNIPPETY BOBBINS | 7 | 65.9 | 0:11.08 | 0:13.40 [13] | 13.05L | | 0:37.67 | +2 |
| | | Corey Sutherland | | 1000m | 1200m | (0:13.40) | | | | |

Scratched: Lady Lethan (#21), Red Suture (#5), Aratiri (#10), Podcast (#12), Ucelle (#14), Land Bank (#22), Shadow Cruiser (#3), Victory Flame (#6), Trust In A Gale (#20)

Report Created: Sat 21 December 2024 16:00 GMT (Note: Timing is based on position data)

[] Ranking at each section and finish

-:--.-- No data available at this section

NA No data available

SCN Saddle cloth number DNF Did not finish

DNT Did not track

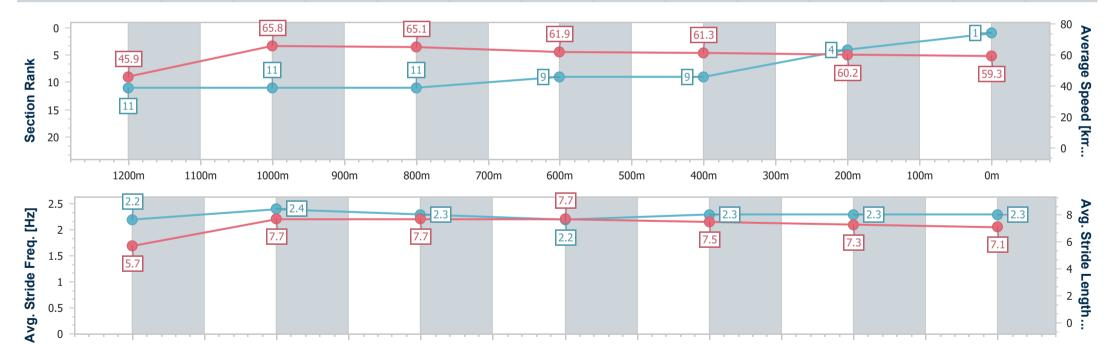


Page 4/17

| Horse/Jockey Name | Lady Nikster | | |
|--------------------------------|-----------------|------------|---|
| Final Rank | 1 | 0 | Ipswich QLD Professional |
| Fastest Section Time (Section) | 0:10.89 (1200m) | | Race 5: TAB Maiden Plate - 1350m |
| Top Speed [km/h] (Section) | 66.9 (1200m) | QUEENSLAND | 21 December 2024 - 15:31 |
| Race State | Finished | Track F | Rating: Good 4, Weather: Fine, Rail Position: +5m I |

| Section | Overall | 1200m | 1000m | 800m | 600m | 400m | 200m |
|------------------------|--------------------------|---------------------------|---------------------------|---------------------------|--------------------------|--------------------------|--------------------------|
| Section Times | 1:21.10 [1] (0:11.79) | 1:09.31 [11] (0:10.89) | 0:58.42 [11] (0:11.10) | 0:47.32 [11] (0:11.57) | 0:35.75 [9] (0:11.67) | 0:24.08 [9] (0:11.92) | 0:12.16 [4] (0:12.16) |
| Average Speed [km/h] | 45.9 | 65.8 | 65.1 | 61.9 | 61.3 | 60.2 | 59.3 |
| Top Speed [km/h] | 63.6 | 66.9 | 66.3 | 63.9 | 62.2 | 62.4 | 61.3 |
| Avg. Dist. to Rail [m] | 4.9 | 0.9 | 0.2 | 1.3 | 1.3 | 0.8 | 3.3 |
| Avg. Stride Freq. [Hz] | 2.2 | 2.4 | 2.3 | 2.2 | 2.3 | 2.3 | 2.3 |
| Avg. Stride Length [m] | 5.7 | 7.7 | 7.7 | 7.7 | 7.5 | 7.3 | 7.1 |

Ipswichturfclub



600m

500m

400m

300m

200m

100m

0m

Page 5/17

Report Created: Sat 21 December 2024 16:00 GMT+10

1100m

1000m

900m

800m

700m

Ranking at each section and finish 11

No data available at this section ------

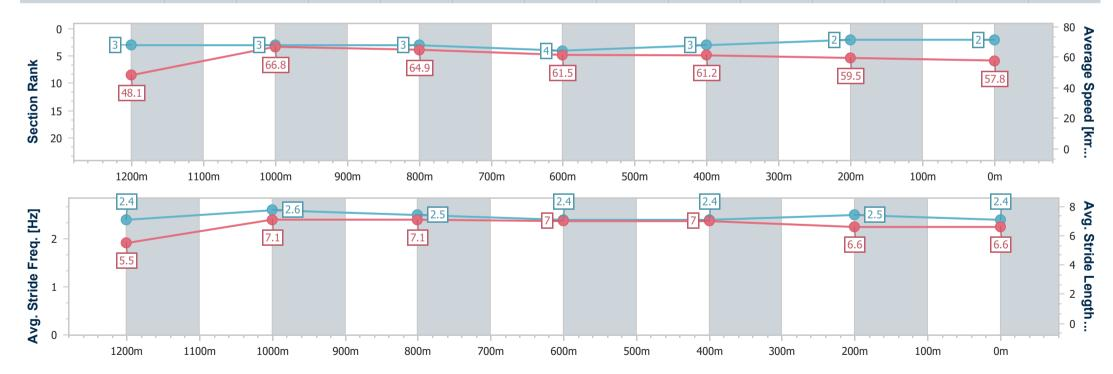
1200m

No data available NA

0

| Ho | orse/Jockey Name | Dare I Say | | |
|----|-------------------------------|-----------------|---|--|
| Fi | nal Rank | 2 | 0 | Ipswich QLD Professional |
| Fa | astest Section Time (Section) | 0:10.78 (1200m) | | Race 5: TAB Maiden Plate - 1350m |
| Тс | op Speed [km/h] (Section) | 68.2 (1200m) | | 21 December 2024 - 15:31 |
| Ra | ace State | Finished | | Track Rating: Good 4, Weather: Fine, Rail Position: +5m Entire |

| Section | Overall | 1200m | 1000m | 800m | 600m | 400m | 200m |
|------------------------|--------------------------|--------------------------|--------------------------|--------------------------|--------------------------|--------------------------|--------------------------|
| Section Times | 1:21.13 [2] (0:11.22) | 1:09.91 [3] (0:10.78) | 0:59.13 [3] (0:11.05) | 0:48.08 [3] (0:11.65) | 0:36.43 [4] (0:11.76) | 0:24.67 [3] (0:12.21) | 0:12.46 [2] (0:12.46) |
| Average Speed [km/h |] 48.1 | 66.8 | 64.9 | 61.5 | 61.2 | 59.5 | 57.8 |
| Top Speed [km/h] | 64.6 | 68.2 | 66.8 | 62.6 | 62.2 | 62.2 | 59.0 |
| Avg. Dist. to Rail [m] | 0.9 | 0.9 | 0.9 | 0.9 | 1.0 | 3.3 | 2.1 |
| Avg. Stride Freq. [Hz | 2.4 | 2.6 | 2.5 | 2.4 | 2.4 | 2.5 | 2.4 |
| Avg. Stride Length [m |] 5.5 | 7.1 | 7.1 | 7.0 | 7.0 | 6.6 | 6.6 |



[] Ranking at each section and finish

-:--- No data available at this section

NA No data available

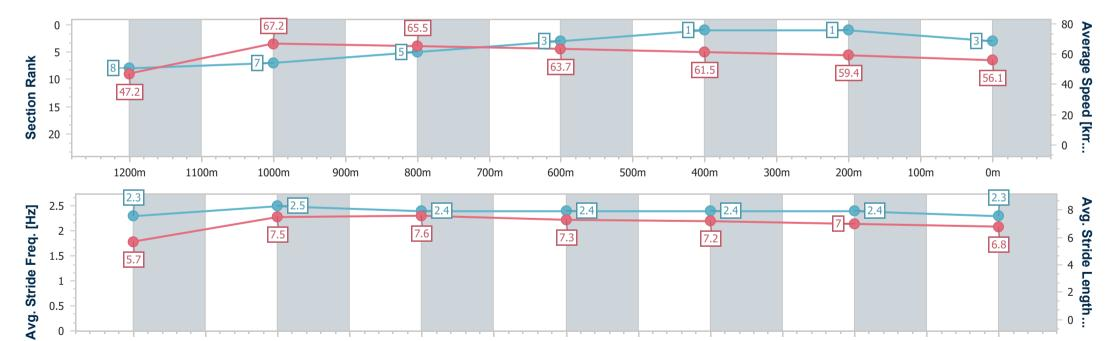


Page 6/17

Ipswichturfclub

| | Horse/Jockey Name | Freya's Magic | | |
|--|--------------------------------|-----------------|---|----------------------|
| | Final Rank | 3 | Ipswich QLD Profession | onal |
| | Fastest Section Time (Section) | 0:10.73 (1200m) | Race 5: TAB Maiden Plate - | |
| | Top Speed [km/h] (Section) | 68.5 (1200m) | COLORING 21 December 2024 - 15:3 | Ipswichturfclub |
| | Race State | Finished | Track Rating: Good 4, Weather: Fine, Rail F | Position: +5m Entire |

| Section | Overall | 1200m | 1000m | 800m | 600m | 400m | 200m | | | |
|------------------------|--------------------------|--------------------------|--------------------------|--------------------------|--------------------------|--------------------------|--------------------------|--|--|--|
| Section Times | 1:21.30 [3] (0:11.48) | 1:09.82 [8] (0:10.73) | 0:59.09 [7] (0:11.03) | 0:48.06 [5] (0:11.36) | 0:36.70 [3] (0:11.71) | 0:24.99 [1] (0:12.18) | 0:12.81 [1] (0:12.81) | | | |
| Average Speed [km/h] | 47.2 | 67.2 | 65.5 | 63.7 | 61.5 | 59.4 | 56.1 | | | |
| Top Speed [km/h] | 65.8 | 68.5 | 66.9 | 65.4 | 63.1 | 61.1 | 57.8 | | | |
| Avg. Dist. to Rail [m] | 3.5 | 2.6 | 1.3 | 1.0 | 0.9 | 1.7 | 4.1 | | | |
| Avg. Stride Freq. [Hz] | 2.3 | 2.5 | 2.4 | 2.4 | 2.4 | 2.4 | 2.3 | | | |
| Avg. Stride Length [m] | 5.7 | 7.5 | 7.6 | 7.3 | 7.2 | 7.0 | 6.8 | | | |



0.5 0 1200m 1100m 500m 400m 1000m 900m 800m 700m 600m 300m

Report Created: Sat 21 December 2024 16:00 GMT+10

Ranking at each section and finish 11

No data available at this section -:----

NA No data available



0m

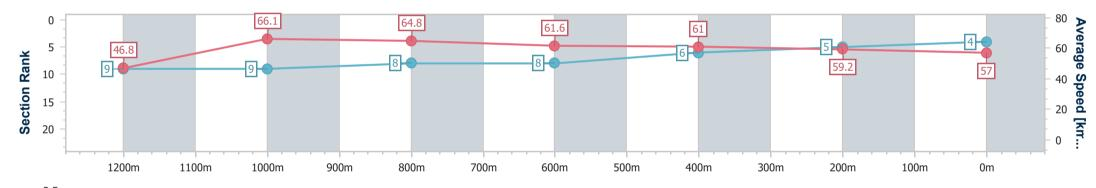
Page 7/17

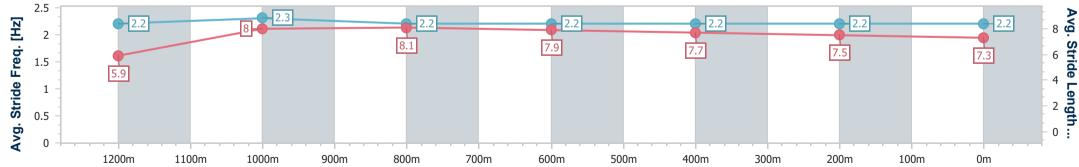
100m

200m

| Horse/Jockey Name | Green Meadows | | | |
|--------------------------------|-----------------|---|--|-----------------|
| Final Rank | 4 | 0 | Ipswich QLD Professional | Ipswichturfclub |
| Fastest Section Time (Section) | 0:10.88 (1200m) | | Race 5: TAB Maiden Plate - 1350m | |
| Top Speed [km/h] (Section) | 67.5 (1200m) | | 21 December 2024 - 15:31 | |
| Race State | Finished | | Track Rating: Good 4, Weather: Fine, Rail Position: +5m Entire | |

| Section | Overall | 1200m | 1000m | 800m | 600m | 400m | 200m | |
|------------------------|--------------------------|--------------------------|--------------------------|--------------------------|--------------------------|--------------------------|--------------------------|--|
| Section Times | 1:21.67 [4] (0:11.51) | 1:10.16 [9] (0:10.88) | 0:59.28 [9] (0:11.11) | 0:48.17 [8] (0:11.66) | 0:36.51 [8] (0:11.74) | 0:24.77 [6] (0:12.19) | 0:12.58 [5] (0:12.58) | |
| Average Speed [km/h] | 46.8 | 66.1 | 64.8 | 61.6 | 61.0 | 59.2 | 57.0 | |
| Top Speed [km/h] | 64.7 | 67.5 | 66.3 | 63.6 | 62.2 | 60.2 | 59.2 | |
| Avg. Dist. to Rail [m] | 0.7 | 0.4 | 0.6 | 1.0 | 1.0 | 1.5 | 5.6 | |
| Avg. Stride Freq. [Hz] | 2.2 | 2.3 | 2.2 | 2.2 | 2.2 | 2.2 | 2.2 | |
| Avg. Stride Length [m] | 5.9 | 8.0 | 8.1 | 7.9 | 7.7 | 7.5 | 7.3 | |





[] Ranking at each section and finish

-:--- No data available at this section

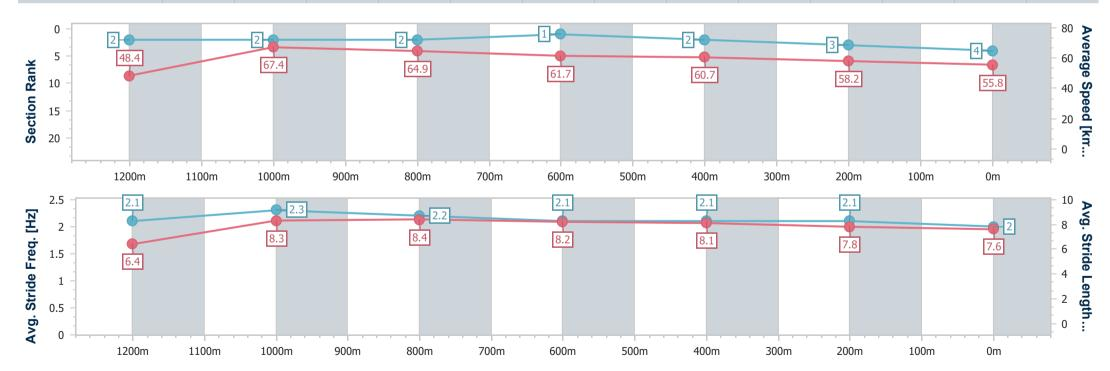
NA No data available



Page 8/17

| Horse/Jockey Name | Malotru | | |
|--------------------------------|-----------------|---|----------------------|
| Final Rank | 4 | Ipswich QLD Profess | ional |
| Fastest Section Time (Section) | 0:10.71 (1200m) | Race 5: TAB Maiden Plate - | - 1350m |
| Top Speed [km/h] (Section) | 68.3 (1200m) | RACING OVERNSLAND 21 December 2024 - 15: | :31 |
| Race State | Finished | Track Rating: Good 4, Weather: Fine, Rail | Position: +5m Entire |

| Section | Overall | 1200m | 1000m | 800m | 600m | 400m | 200m | |
|------------------------|--------------------------|--------------------------|--------------------------|--------------------------|--------------------------|--------------------------|--------------------------|--|
| Section Times | 1:21.67 [4] (0:11.21) | 1:10.46 [2] (0:10.71) | 0:59.75 [2] (0:11.01) | 0:48.74 [2] (0:11.64) | 0:37.10 [1] (0:11.80) | 0:25.30 [2] (0:12.38) | 0:12.92 [3] (0:12.92) | |
| Average Speed [km/h] | 48.4 | 67.4 | 64.9 | 61.7 | 60.7 | 58.2 | 55.8 | |
| Top Speed [km/h] | 65.5 | 68.3 | 67.6 | 62.7 | 62.3 | 59.7 | 57.5 | |
| Avg. Dist. to Rail [m] | 4.0 | 1.1 | 0.7 | 1.1 | 0.7 | 0.4 | 0.8 | |
| Avg. Stride Freq. [Hz] | 2.1 | 2.3 | 2.2 | 2.1 | 2.1 | 2.1 | 2.0 | |
| Avg. Stride Length [m] | 6.4 | 8.3 | 8.4 | 8.2 | 8.1 | 7.8 | 7.6 | |



[] Ranking at each section and finish

-:--- No data available at this section

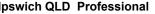
NA No data available



Page 9/17

Ipswichturfclub

| | Horse/Jockey Name | Navillus Hellfire | |
|--|--------------------------------|-------------------|--|
| | Final Rank | 6 | Ipswich QLD Professiona |
| | Fastest Section Time (Section) | 0:10.90 (1200m) | Race 5: TAB Maiden Plate - 135 |
| | Top Speed [km/h] (Section) | 68.3 (1200m) | 21 December 2024 - 15:31 |
| | Race State | Finished | |
| | | i moneu | Track Rating: Good 4, Weather: Fine, Rail Posi |

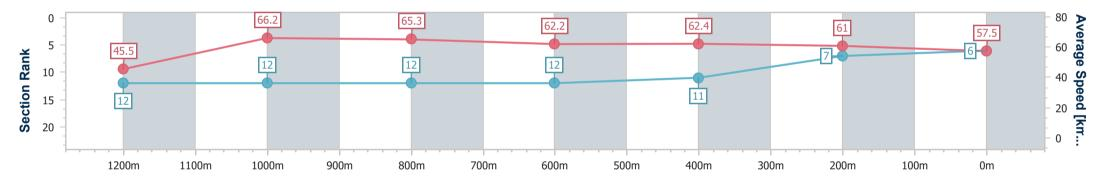


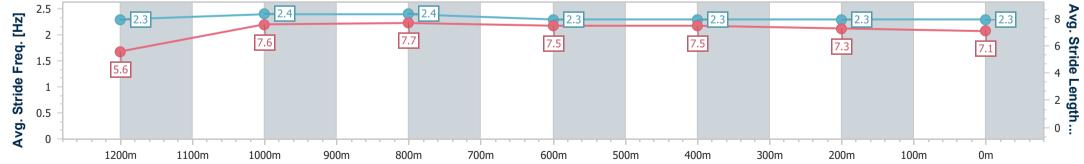
te - 1350m



Rail Position: +5m Entire

| | Section | Overall | 1200m | 1000m | 800m | 600m | 400m | 200m |
|---|------------------------|--------------------------|---------------------------|---------------------------|---------------------------|---------------------------|---------------------------|--------------------------|
| | Section Times | 1:21.79 [6] (0:11.90) | 1:09.89 [12] (0:10.90) | 0:58.99 [12] (0:11.08) | 0:47.91 [12] (0:11.65) | 0:36.26 [12] (0:11.69) | 0:24.57 [11] (0:12.08) | 0:12.49 [7] (0:12.49) |
| A | Average Speed [km/h] | 45.5 | 66.2 | 65.3 | 62.2 | 62.4 | 61.0 | 57.5 |
| | Top Speed [km/h] | 63.1 | 68.3 | 67.3 | 63.5 | 64.2 | 62.4 | 59.9 |
| | Avg. Dist. to Rail [m] | 6.4 | 2.5 | 1.6 | 1.9 | 2.9 | 6.4 | 8.9 |
| | Avg. Stride Freq. [Hz] | 2.3 | 2.4 | 2.4 | 2.3 | 2.3 | 2.3 | 2.3 |
| A | vg. Stride Length [m] | 5.6 | 7.6 | 7.7 | 7.5 | 7.5 | 7.3 | 7.1 |





Report Created: Sat 21 December 2024 16:00 GMT+10

Ranking at each section and finish 11

No data available at this section -0----

NA No data available



Page 10/17

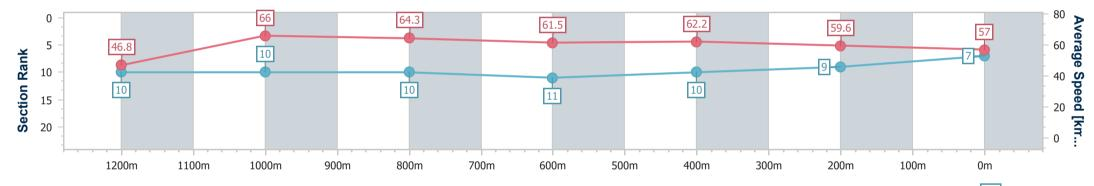
| Horse/Jockey Name | Lilica Ebet | | |
|--------------------------------|-----------------|--------|---|
| Final Rank | 7 | | Ipswich QLD Professiona |
| Fastest Section Time (Section) | 0:10.94 (1200m) | | Race 5: TAB Maiden Plate - 135 |
| Top Speed [km/h] (Section) | 67.1 (1200m) | RACING | 21 December 2024 - 15:31 |
| Race State | Finished | | Track Rating: Good 4, Weather: Fine, Rail Pos |

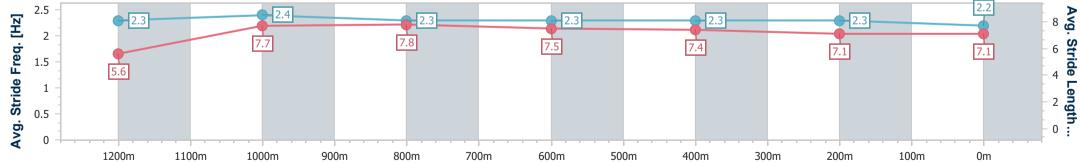
AB Maiden Plate - 1350m



Weather: Fine, Rail Position: +5m Entire

| Section | Overall | 1200m | 1000m | 800m | 600m | 400m | 200m | | | |
|------------------------|--------------------------|---------------------------|---------------------------|---------------------------|---------------------------|---------------------------|--------------------------|--|--|--|
| Section Times | 1:22.00 [7] (0:11.54) | 1:10.46 [10] (0:10.94) | 0:59.52 [10] (0:11.24) | 0:48.28 [10] (0:11.71) | 0:36.57 [11] (0:11.72) | 0:24.85 [10] (0:12.20) | 0:12.65 [9] (0:12.65) | | | |
| Average Speed [km/h] | 46.8 | 66.0 | 64.3 | 61.5 | 62.2 | 59.6 | 57.0 | | | |
| Top Speed [km/h] | 64.3 | 67.1 | 66.0 | 62.7 | 63.9 | 61.2 | 59.6 | | | |
| Avg. Dist. to Rail [m] | 1.2 | 1.0 | 0.9 | 1.1 | 2.3 | 4.7 | 6.4 | | | |
| Avg. Stride Freq. [Hz] | 2.3 | 2.4 | 2.3 | 2.3 | 2.3 | 2.3 | 2.2 | | | |
| Avg. Stride Length [m] | 5.6 | 7.7 | 7.8 | 7.5 | 7.4 | 7.1 | 7.1 | | | |





Report Created: Sat 21 December 2024 16:00 GMT+10

Ranking at each section and finish 11

No data available at this section -0----

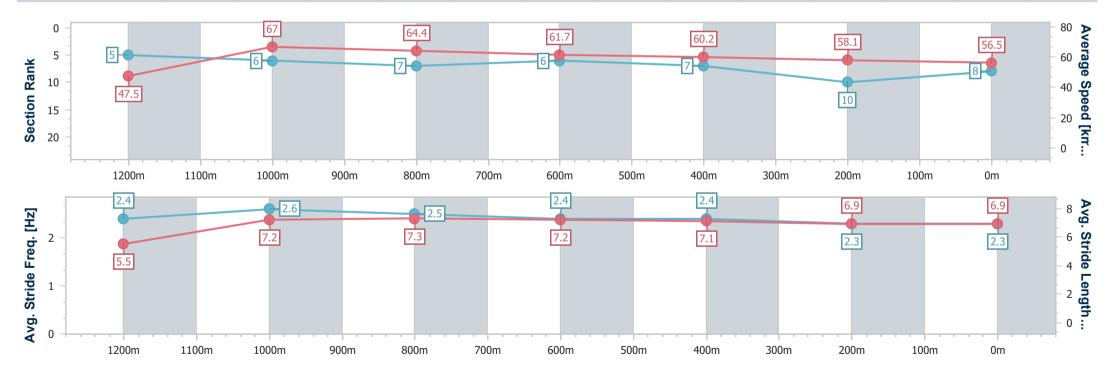
NA No data available



Page 11/17

| Horse/Jockey Name | Bargara Bound | | | |
|--------------------------------|-----------------|---|--|-----------------|
| Final Rank | 8 | 6 | Ipswich QLD Professional | |
| Fastest Section Time (Section) | 0:10.76 (1200m) | | Race 5: TAB Maiden Plate - 1350m | Ipswichturfclub |
| Top Speed [km/h] (Section) | 68.7 (1200m) | | 21 December 2024 - 15:31 | ipswichtunclub |
| Race State | Finished | | Track Rating: Good 4, Weather: Fine, Rail Position: +5m Entire | |

| Section | Overall | 1200m | 1000m | 800m | 600m | 400m | 200m | | | |
|------------------------|--------------------------|--------------------------|--------------------------|--------------------------|--------------------------|--------------------------|---------------------------|--|--|--|
| Section Times | 1:22.09 [8] (0:11.37) | 1:10.72 [5] (0:10.76) | 0:59.96 [6] (0:11.17) | 0:48.79 [7] (0:11.67) | 0:37.12 [6] (0:11.94) | 0:25.18 [7] (0:12.44) | 0:12.74 [10] (0:12.74) | | | |
| Average Speed [km/h] | 47.5 | 67.0 | 64.4 | 61.7 | 60.2 | 58.1 | 56.5 | | | |
| Top Speed [km/h] | 65.7 | 68.7 | 66.5 | 63.4 | 62.1 | 60.6 | 57.3 | | | |
| Avg. Dist. to Rail [m] | 2.1 | 0.4 | 0.4 | 0.7 | 0.6 | 1.2 | 2.0 | | | |
| Avg. Stride Freq. [Hz] | 2.4 | 2.6 | 2.5 | 2.4 | 2.4 | 2.3 | 2.3 | | | |
| Avg. Stride Length [m] | 5.5 | 7.2 | 7.3 | 7.2 | 7.1 | 6.9 | 6.9 | | | |



[] Ranking at each section and finish

-:--- No data available at this section

NA No data available



Page 12/17

| Horse/Jockey Name | Kellisa | 1 | |
|--------------------------------|-----------------|---|---|
| Final Rank | 9 | | Ipswich QLD Professiona |
| Fastest Section Time (Section) | 0:10.67 (1200m) | | Race 5: TAB Maiden Plate - 135 |
| Top Speed [km/h] (Section) | 69.3 (1200m) | | 21 December 2024 - 15:31 |
| Race State | Finished | | Track Rating: Good 4, Weather: Fine, Rail Pos |

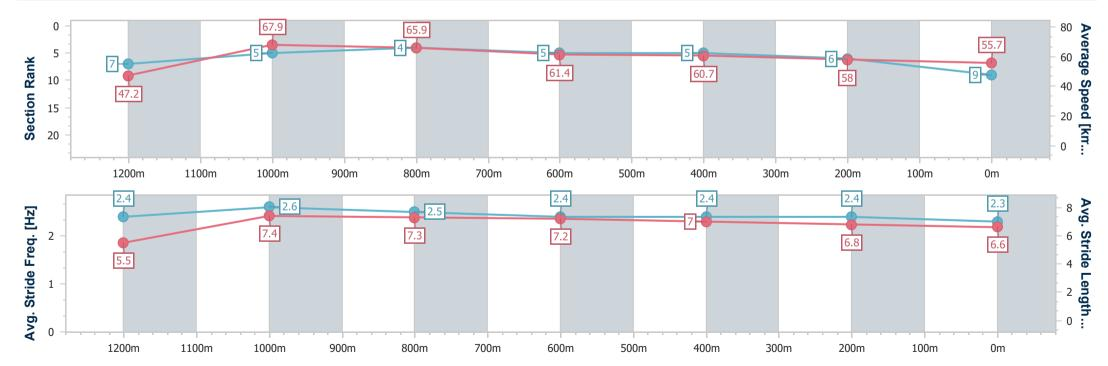
Professional

en Plate - 1350m



Fine, Rail Position: +5m Entire

| Section | Overall | 1200m | 1000m | 800m | 600m | 400m | 200m | | | |
|------------------------|--------------------------|--------------------------|--------------------------|--------------------------|--------------------------|--------------------------|--------------------------|--|--|--|
| Section Times | 1:22.20 [9] (0:11.43) | 1:10.77 [7] (0:10.67) | 1:00.10 [5] (0:10.97) | 0:49.13 [4] (0:11.74) | 0:37.39 [5] (0:11.90) | 0:25.49 [5] (0:12.58) | 0:12.91 [6] (0:12.91) | | | |
| Average Speed [km/h] | 47.2 | 67.9 | 65.9 | 61.4 | 60.7 | 58.0 | 55.7 | | | |
| Top Speed [km/h] | 65.7 | 69.3 | 67.3 | 63.0 | 62.3 | 59.6 | 57.8 | | | |
| Avg. Dist. to Rail [m] | 8.3 | 4.3 | 2.1 | 0.4 | 0.6 | 3.7 | 4.2 | | | |
| Avg. Stride Freq. [Hz] | 2.4 | 2.6 | 2.5 | 2.4 | 2.4 | 2.4 | 2.3 | | | |
| Avg. Stride Length [m] | 5.5 | 7.4 | 7.3 | 7.2 | 7.0 | 6.8 | 6.6 | | | |



Report Created: Sat 21 December 2024 16:00 GMT+10

Ranking at each section and finish 11

No data available at this section -0----

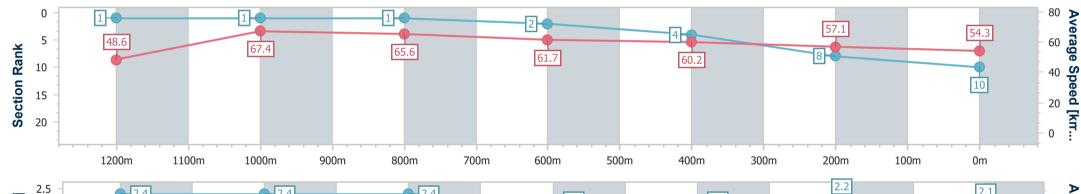
NA No data available

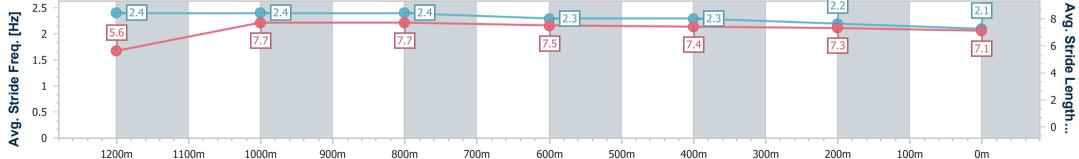


Page 13/17

| Horse/Jockey Name | Rumbling Boy | | |
|--------------------------------|-----------------|---|--|
| Final Rank | 10 | 0 | Ipswich QLD Professional |
| Fastest Section Time (Section) | 0:10.72 (1200m) | | Race 5: TAB Maiden Plate - 1350m |
| Top Speed [km/h] (Section) | 68.7 (1200m) | | 21 December 2024 - 15:31 |
| Race State | Finished | | Track Rating: Good 4, Weather: Fine, Rail Position: +5m Entire |

| Section | Overall | 1200m | 1000m | 800m | 600m | 400m | 200m |
|------------------------|---------------------------|--------------------------|--------------------------|--------------------------|--------------------------|--------------------------|--------------------------|
| Section Times | 1:22.57 [10] (0:11.16) | 1:11.41 [1] (0:10.72) | 1:00.69 [1] (0:10.99) | 0:49.70 [1] (0:11.71) | 0:37.99 [2] (0:12.03) | 0:25.96 [4] (0:12.71) | 0:13.25 [8] (0:13.25) |
| Average Speed [km/h] | 48.6 | 67.4 | 65.6 | 61.7 | 60.2 | 57.1 | 54.3 |
| Top Speed [km/h] | 65.6 | 68.7 | 67.5 | 63.3 | 61.8 | 58.8 | 57.0 |
| Avg. Dist. to Rail [m] | 7.0 | 3.5 | 2.0 | 1.0 | 0.8 | 2.5 | 2.8 |
| Avg. Stride Freq. [Hz] | 2.4 | 2.4 | 2.4 | 2.3 | 2.3 | 2.2 | 2.1 |
| Avg. Stride Length [m] | 5.6 | 7.7 | 7.7 | 7.5 | 7.4 | 7.3 | 7.1 |





[] Ranking at each section and finish

-:--- No data available at this section

NA No data available

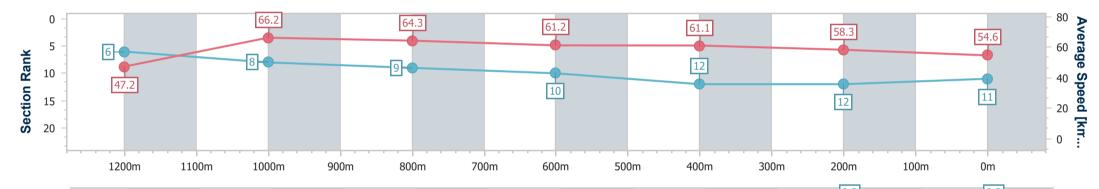


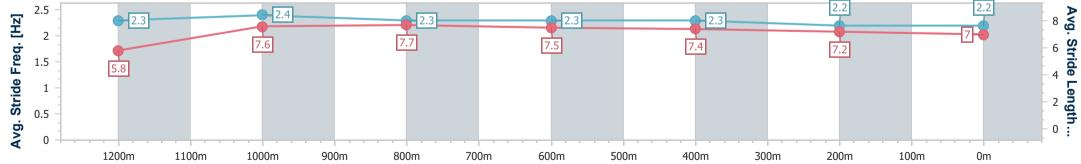
Page 14/17

Ipswichturfclub

| Horse/Jockey Name | Scottville Scooter | | | |
|--------------------------------|--------------------|------------|--|-----------------|
| Final Rank | 11 | 0 | Ipswich QLD Professional | |
| Fastest Section Time (Section) | 0:10.92 (1200m) | | Race 5: TAB Maiden Plate - 1350m | Ipswichturfclub |
| Top Speed [km/h] (Section) | 67.6 (1200m) | QUEENSLAND | 21 December 2024 - 15:31 | ipswichturiciub |
| Race State | Finished | | Track Rating: Good 4, Weather: Fine, Rail Position: +5m Entire | |

| Section | Overall | 1200m | 1000m | 800m | 600m | 400m | 200m | | | |
|------------------------|---------------------------|--------------------------|--------------------------|--------------------------|---------------------------|---------------------------|---------------------------|--|--|--|
| Section Times | 1:22.87 [11] (0:11.43) | 1:11.44 [6] (0:10.92) | 1:00.52 [8] (0:11.25) | 0:49.27 [9] (0:11.79) | 0:37.48 [10] (0:11.87) | 0:25.61 [12] (0:12.44) | 0:13.17 [12] (0:13.17) | | | |
| Average Speed [km/h] | 47.2 | 66.2 | 64.3 | 61.2 | 61.1 | 58.3 | 54.6 | | | |
| Top Speed [km/h] | 66.0 | 67.6 | 66.3 | 62.4 | 62.7 | 60.1 | 58.2 | | | |
| Avg. Dist. to Rail [m] | 2.9 | 2.3 | 1.6 | 0.8 | 1.8 | 2.2 | 2.2 | | | |
| Avg. Stride Freq. [Hz] | 2.3 | 2.4 | 2.3 | 2.3 | 2.3 | 2.2 | 2.2 | | | |
| Avg. Stride Length [m] | 5.8 | 7.6 | 7.7 | 7.5 | 7.4 | 7.2 | 7.0 | | | |





[] Ranking at each section and finish

-:--- No data available at this section

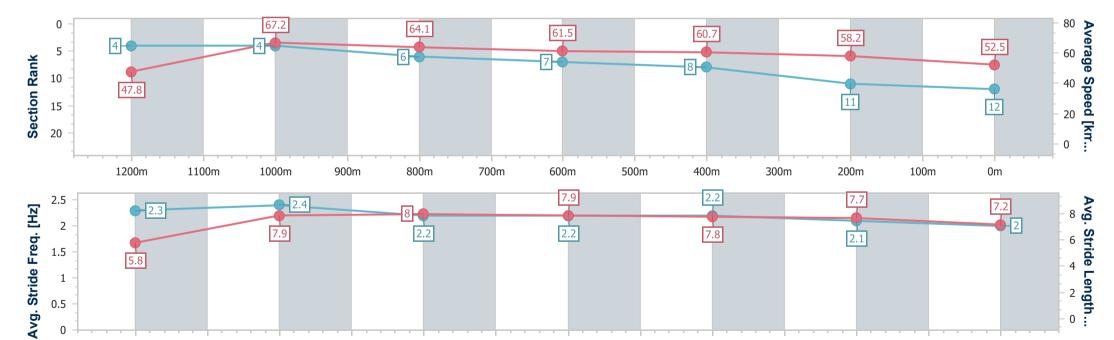
NA No data available



Page 15/17

| Horse/Jockey Name | Our Missile | | | |
|--------------------------------|-----------------|------------|--|------------------|
| Final Rank | 12 | 0 | Ipswich QLD Professional | |
| Fastest Section Time (Section) | 0:10.76 (1200m) | DACING | Race 5: TAB Maiden Plate - 1350m | Incusiohturfolub |
| Top Speed [km/h] (Section) | 68.4 (1200m) | QUEENSLAND | 21 December 2024 - 15:31 | lpswichturfclub |
| Race State | Finished | | Track Rating: Good 4, Weather: Fine, Rail Position: +5m Entire | |

| Section | Overall | 1200m | 1000m | 800m | 600m | 400m | 200m | | | |
|------------------------|---------------------------|--------------------------|--------------------------|--------------------------|--------------------------|--------------------------|---------------------------|--|--|--|
| Section Times | 1:23.14 [12] (0:11.29) | 1:11.85 [4] (0:10.76) | 1:01.09 [4] (0:11.22) | 0:49.87 [6] (0:11.71) | 0:38.16 [7] (0:11.95) | 0:26.21 [8] (0:12.50) | 0:13.71 [11] (0:13.71) | | | |
| Average Speed [km/h] | 47.8 | 67.2 | 64.1 | 61.5 | 60.7 | 58.2 | 52.5 | | | |
| Top Speed [km/h] | 67.8 | 68.4 | 66.6 | 63.1 | 61.6 | 59.9 | 56.5 | | | |
| Avg. Dist. to Rail [m] | 5.8 | 2.4 | 0.6 | 0.3 | 1.2 | 4.0 | 5.6 | | | |
| Avg. Stride Freq. [Hz] | 2.3 | 2.4 | 2.2 | 2.2 | 2.2 | 2.1 | 2.0 | | | |
| Avg. Stride Length [m] | 5.8 | 7.9 | 8.0 | 7.9 | 7.8 | 7.7 | 7.2 | | | |



600m

500m

400m

300m

200m

100m

data processed by

0m

Page 16/17

Report Created: Sat 21 December 2024 16:00 GMT+10

1100m

1000m

900m

800m

700m

Ranking at each section and finish 11

1200m

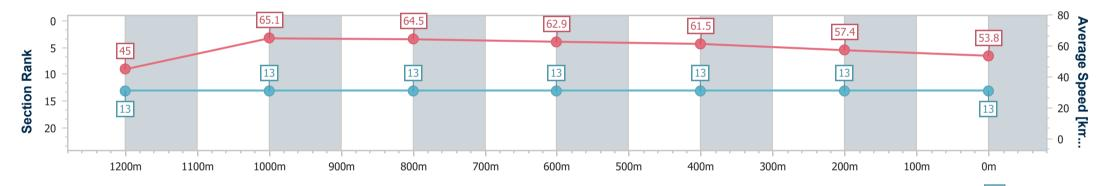
No data available at this section ------

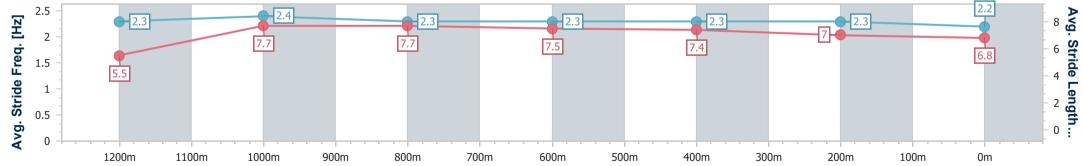
NA No data available

0

| | Horse/Jockey Name | Snippety Bobbins | | |
|--|--------------------------------|------------------|--|-----------------|
| | Final Rank | 13 | Ipswich QLD Professional | |
| | Fastest Section Time (Section) | 0:11.08 (1200m) | Race 5: TAB Maiden Plate - 1350m | Ipswichturfclub |
| | Top Speed [km/h] (Section) | 65.9 (1000m) | 21 December 2024 - 15:31 | ipswichturiciub |
| | Race State | Finished | Track Rating: Good 4, Weather: Fine, Rail Position: +5m Entire | |

| Section | Overall | 1200m | 1000m | 800m | 600m | 400m | 200m | | |
|------------------------|---------------------------|---------------------------|---------------------------|---------------------------|---------------------------|---------------------------|---------------------------|--|--|
| Section Times | 1:23.32 [13] (0:12.05) | 1:11.27 [13] (0:11.08) | 1:00.19 [13] (0:11.12) | 0:49.07 [13] (0:11.40) | 0:37.67 [13] (0:11.71) | 0:25.96 [13] (0:12.56) | 0:13.40 [13] (0:13.40) | | |
| Average Speed [km/h] | 45.0 | 65.1 | 64.5 | 62.9 | 61.5 | 57.4 | 53.8 | | |
| Top Speed [km/h] | 62.6 | 65.8 | 65.9 | 64.2 | 62.7 | 59.2 | 56.7 | | |
| Avg. Dist. to Rail [m] | 3.4 | 0.5 | 0.4 | 0.8 | 0.4 | 0.7 | 1.2 | | |
| Avg. Stride Freq. [Hz] | 2.3 | 2.4 | 2.3 | 2.3 | 2.3 | 2.3 | 2.2 | | |
| Avg. Stride Length [m] | 5.5 | 7.7 | 7.7 | 7.5 | 7.4 | 7.0 | 6.8 | | |





[] Ranking at each section and finish

-:--- No data available at this section

NA No data available



Page 17/17



Race 6: SEVEN RATINGS BAND 0 - 58 Handicap - 1350m

21 December 2024 - 16:11



Track Rating: Good 3, Weather: Fine, Rail Position: +5m Entire

| Section Field | | 3 | | | | Overall 1:20.21 (0:11.07) | 1200m 1:09.14 (0:10.68) | 1000m 0:58.46 (0:11.37) | 800m 0:47.09 (0:11.57) | 600m 0:35.52 (0:11.44) | 400m 0:24.08 (0:11.62) | Last 600m 0:35.52 | |
|---------------|-----|--------------------|---------|---------------------|--------------------|---------------------------------|-------------------------------|-------------------------------|------------------------------|------------------------------|------------------------------|----------------------|---------------------------|
| Rank | TAE | B Horse/Jockey | Barrier | Top Speed [km/h] | Fastest Section | | | | | | | | Distance Travelled [m] |
| 1 | 3 | SUSPECT | 6 | 67.4 | 0:10.76 | 1:20.21 [1] | 1:08.93 [3] | 0:58.17 [3] | 0:46.93 [2] | 0:35.36 [2] | 0:23.98 [2] | 0:35.36 | |
| | | Anthony Allen | | 1200m | 1200m | (0:11.28) | (0:10.76) | (0:11.24) | (0:11.57) | (0:11.38) | (0:11.65) | | |
| 2 | 1 | NAILS AND PRIDE | 9 | 69.4 | 0:10.68 | 1:20.21 [2] | 1:09.14 [1] | 0:58.46 [1] | 0:47.09 [1] | 0:35.52 [1] | 0:24.08 [1] | 0:35.52 | +0 |
| | | Jai Williams | | 1200m | 1200m | (0:11.07) | (0:10.68) | (0:11.37) | (0:11.57) | (0:11.44) | (0:11.62) | | |
| 3 | 5 | JUNGLE FEVER | 3 | 67.0 | 0:10.82 | 1:20.35 [3] | 1:09.23 [2] | 0:58.41 [2] | 0:47.01 [3] | 0:35.38 [3] | 0:23.89 [3] | 0:35.38 | +1 |
| | | Corey Sutherland | | 1200m | 1200m | (0:11.12) | (0:10.82) | (0:11.40) | (0:11.63) | (0:11.49) | (0:11.72) | | |
| 4 | 17 | THE KHAN | 4 | 65.7 | 0:11.08 | 1:20.67 [4] | 1:08.83 [9] | 0:57.75 [9] | 0:46.50 [9] | 0:34.86 [9] | 0:23.40 [9] | 0:34.86 | +1 |
| | | Michael Cahill | | 1000m | 1200m | (0:11.84) | (0:11.08) | (0:11.25) | (0:11.64) | (0:11.46) | (0:11.62) | | |
| 5 | 2 | RECANATI | 1 | 67.5 | 0:10.83 | 1:20.78 [5] | 1:09.45 [4] | 0:58.62 [4] | 0:47.17 [5] | 0:35.55 [5] | 0:24.04 [5] | 0:35.55 | +3 |
| | | Nathan Fazackerley | | 1200m | 1200m | (0:11.33) | (0:10.83) | (0:11.45) | (0:11.62) | (0:11.51) | (0:11.67) | | |
| 6 | 4 | HOOKS | 7 | 67.3 | 0:10.89 | 1:20.79 [6] | 1:09.44 [5] | 0:58.55 [5] | 0:47.29 [4] | 0:35.76 [4] | 0:24.25 [4] | 0:35.76 | +5 |
| | | Micheal Hellyer | | 1000m | 1200m | (0:11.35) | (0:10.89) | (0:11.26) | (0:11.53) | (0:11.51) | (0:11.83) | | |
| 7 | 9 | ALPHA JANE | 2 | 66.8 | 0:10.96 | 1:20.80 [7] | 1:09.26 [6] | 0:58.30 [6] | 0:46.94 [6] | 0:35.25 [7] | 0:23.66 [7] | 0:35.25 | +1 |
| | | Jace McMurray | | 1200m | 1200m | (0:11.54) | (0:10.96) | (0:11.36) | (0:11.69) | (0:11.59) | (0:11.71) | | |
| 8 | 16 | MADAME MOTH | 10 | 66.4 | 0:10.97 | 1:20.91 [8] | 1:09.23 [8] | 0:58.26 [7] | 0:47.05 [7] | 0:35.58 [6] | 0:24.04 [6] | 0:35.58 | +5 |
| | | Brooke Ainsworth | | 1200m | 1200m | (0:11.68) | (0:10.97) | (0:11.21) | (0:11.47) | (0:11.54) | (0:11.81) | | |
| 9 | 13 | STORM DREAMER | 11 | 65.6 | 0:11.08 | 1:20.99 [9] | 1:08.96 [10] | 0:57.88 [10] | 0:46.68 [10] | 0:35.09 [10] | 0:23.54 [10] | 0:35.09 | +8 |
| | | Justin Huxtable | | 1000m | 1200m | (0:12.03) | (0:11.08) | (0:11.20) | (0:11.59) | (0:11.55) | (0:11.68) | | |
| 10 | 21 | HYDROS | 8 | 65.6 | 0:11.14 | 1:21.29 [10] | 1:09.62 [7] | 0:58.48 [8] | 0:47.23 [8] | 0:35.64 [8] | 0:24.02 [8] | 0:35.64 | +6 |
| | | Dale Smith | | 1200m | 1200m | (0:11.67) | (0:11.14) | (0:11.25) | (0:11.59) | (0:11.62) | (0:11.86) | | |

Scratched: Jac The Great (#10), Imperioness (#19), Ready For Vegas (#20), Substance (#7), Italian Virtuoso (#8), General Barca (#15), Ariat (#14), Jediah (#18), Superargo (#22)

Report Created: Sat 21 December 2024 16:44 GMT (Note: Timing is based on position data)

- [] Ranking at each section and finish
- -:--- No data available at this section
- NA No data available

DNF Did not finish

Saddle cloth number

SCN

DNT Did not track



Page 1/17



Race 6: SEVEN RATINGS BAND 0 - 58 Handicap - 1350m

21 December 2024 - 16:11



Track Rating: Good 3, Weather: Fine, Rail Position: +5m Entire

| Sectio Field | | s | | | | Overall 1:20.21 (0:11.07) | 1200m 1:09.14 (0:10.68) | 1000m 0:58.46 (0:11.37) | 800m 0:47.09 (0:11.57) | 600m 0:35.52 (0:11.44) | 400m 0:24.08 (0:11.62) | Last 600m 0:35.52 | |
|-----------------|-----|-----------------|---------|---------------------|--------------------|---------------------------------|-------------------------------|-------------------------------|------------------------------|------------------------------|------------------------------|----------------------|---------------------------|
| Rank | TAI | B Horse/Jockey | Barrier | Top Speed [km/h] | Fastest Section | | | | | | | | Distance Travelled [m] |
| 11 | 6 | MIKKI EIGHT | 5 | 66.2 | 0:11.04 | 1:21.34 [11] | 1:09.21 [12] | 0:58.17 [11] | 0:46.99 [11] | 0:35.32 [11] | 0:23.77 [11] | 0:35.32 | +1 |
| | | Jake Molloy | | 1200m | 1200m | (0:12.13) | (0:11.04) | (0:11.18) | (0:11.67) | (0:11.55) | (0:11.67) | | |
| 12 | 12 | PRETTY RHO | 12 | 66.3 | 0:11.12 | 1:21.53 [12] | 1:09.33 [13] | 0:58.21 [12] | 0:47.01 [12] | 0:35.32 [13] | 0:23.81 [12] | 0:35.32 | +2 |
| | | Dan McGillivray | | 1200m | 1200m | (0:12.20) | (0:11.12) | (0:11.20) | (0:11.69) | (0:11.51) | (0:11.56) | | |
| 13 | 11 | MIXED SPICE | 13 | 65.4 | 0:11.16 | 1:21.79 [13] | 1:09.68 [11] | 0:58.35 [13] | 0:47.19 [13] | 0:35.60 [12] | 0:23.97 [13] | 0:35.60 | +6 |
| | | Matthew Palmer | | 1000m | 1000m | (0:12.11) | (0:11.33) | (0:11.16) | (0:11.59) | (0:11.63) | (0:11.98) | | |

Scratched: Jac The Great (#10), Imperioness (#19), Ready For Vegas (#20), Substance (#7), Italian Virtuoso (#8), General Barca (#15), Ariat (#14), Jediah (#18), Superargo (#22)

Report Created: Sat 21 December 2024 16:44 GMT (Note: Timing is based on position data)

- [] Ranking at each section and finish
- -:--- No data available at this section

NA No data available

SCN Saddle cloth number **DNF** Did not finish

DNT Did not track



Page 2/17



Race 6: SEVEN RATINGS BAND 0 - 58 Handicap - 1350m

21 December 2024 - 16:11



Track Rating: Good 3, Weather: Fine, Rail Position: +5m Entire

| Section Field | | 5 | | | | 200m 0:12.46 (0:12.46) | | | I | _ast 600m 0:35.52 | |
|------------------|-----|--------------------|---------|---------------------|--------------------|------------------------------|---------|--|---|----------------------|---------------------------|
| Rank | TAE | B Horse/Jockey | Barrier | Top Speed [km/h] | Fastest Section | | Margin | | | | Distance Travelled [m] |
| 1 | 3 | SUSPECT | 6 | 67.4 | 0:10.76 | 0:12.33 [2] | 1:20.21 | | | 0:35.36 | |
| | | Anthony Allen | | 1200m | 1200m | (0:12.33) | | | | | |
| 2 | 1 | NAILS AND PRIDE | 9 | 69.4 | 0:10.68 | 0:12.46 [1] | 0.03L | | | 0:35.52 | +0 |
| | | Jai Williams | | 1200m | 1200m | (0:12.46) | | | | | |
| 3 | 5 | JUNGLE FEVER | 3 | 67.0 | 0:10.82 | 0:12.17 [3] | 0.85L | | | 0:35.38 | +1 |
| | | Corey Sutherland | | 1200m | 1200m | (0:12.17) | | | | | |
| 4 | 17 | THE KHAN | 4 | 65.7 | 0:11.08 | 0:11.78 [8] | 2.73L | | | 0:34.86 | +1 |
| | | Michael Cahill | | 1000m | 1200m | (0:11.78) | | | | | |
| 5 | 2 | RECANATI | 1 | 67.5 | 0:10.83 | 0:12.37 [5] | 3.34L | | | 0:35.55 | +3 |
| | | Nathan Fazackerley | | 1200m | 1200m | (0:12.37) | | | | | |
| 6 | 4 | HOOKS | 7 | 67.3 | 0:10.89 | 0:12.42 [4] | 3.41L | | | 0:35.76 | +5 |
| | | Micheal Hellyer | | 1000m | 1200m | (0:12.42) | | | | | |
| 7 | 9 | ALPHA JANE | 2 | 66.8 | 0:10.96 | 0:11.95 [7] | 3.5L | | | 0:35.25 | +1 |
| | | Jace McMurray | | 1200m | 1200m | (0:11.95) | | | | | |
| 8 | 16 | MADAME MOTH | 10 | 66.4 | 0:10.97 | 0:12.23 [6] | 4.16L | | | 0:35.58 | +5 |
| | | Brooke Ainsworth | | 1200m | 1200m | (0:12.23) | | | | | |
| 9 | 13 | STORM DREAMER | 11 | 65.6 | 0:11.08 | 0:11.86 [10] | 4.61L | | | 0:35.09 | +8 |
| | | Justin Huxtable | | 1000m | 1200m | (0:11.86) | | | | | |
| 10 | 21 | HYDROS | 8 | 65.6 | 0:11.14 | 0:12.16 [9] | 6.39L | | | 0:35.64 | +6 |
| | | Dale Smith | | 1200m | 1200m | (0:12.16) | | | | | |

Scratched: Jac The Great (#10), Imperioness (#19), Ready For Vegas (#20), Substance (#7), Italian Virtuoso (#8), General Barca (#15), Ariat (#14), Jediah (#18), Superargo (#22)

Report Created: Sat 21 December 2024 16:44 GMT (Note: Timing is based on position data)

[] Ranking at each section and finish

-:--- No data available at this section

NA No data available

SCN Saddle cloth number DNF Did not finish

DNT Did not track





Race 6: SEVEN RATINGS BAND 0 - 58 Handicap - 1350m

21 December 2024 - 16:11



Track Rating: Good 3, Weather: Fine, Rail Position: +5m Entire

| Sectio Field | | 3 | | | | 200m 0:12.46 (0:12.46) | | | Last 600m 0:35.52 | |
|-----------------|-----|-----------------|---------|---------------------|--------------------|------------------------------|--------|--|----------------------|---------------------------|
| Rank | ТАВ | B Horse/Jockey | Barrier | Top Speed [km/h] | Fastest Section | | Margin | | | Distance Travelled [m] |
| 11 | 6 | MIKKI EIGHT | 5 | 66.2 | 0:11.04 | 0:12.10 [11] | 6.65L | | 0:35.32 | +1 |
| | | Jake Molloy | | 1200m | 1200m | (0:12.10) | | | | |
| 12 | 12 | PRETTY RHO | 12 | 66.3 | 0:11.12 | 0:12.25 [12] | 7.79L | | 0:35.32 | +2 |
| | | Dan McGillivray | | 1200m | 1200m | (0:12.25) | | | | |
| 13 | 11 | MIXED SPICE | 13 | 65.4 | 0:11.16 | 0:11.99 [13] | 9.33L | | 0:35.60 | +6 |
| | | Matthew Palmer | | 1000m | 1000m | (0:11.99) | | | | |

Scratched: Jac The Great (#10), Imperioness (#19), Ready For Vegas (#20), Substance (#7), Italian Virtuoso (#8), General Barca (#15), Ariat (#14), Jediah (#18), Superargo (#22)

Report Created: Sat 21 December 2024 16:44 GMT (Note: Timing is based on position data)

- [] Ranking at each section and finish
- -:--- No data available at this section

NA No data available

SCN Saddle cloth number **DNF** Did not finish

DNT Did not track



Page 4/17

| <u> </u> | |
|----------|--|
| | |

| Horse/Jockey Name | Suspect |
|--------------------------------|-----------------|
| Final Rank | 1 |
| Fastest Section Time (Section) | 0:10.76 (1200m) |
| Fop Speed [km/h] (Section) | 67.4 (1200m) |
| Race State | Finished |

Race 6: SEVEN RATINGS BAND 0 - 58 Handicap - 1350m 21 December 2024 - 16:11

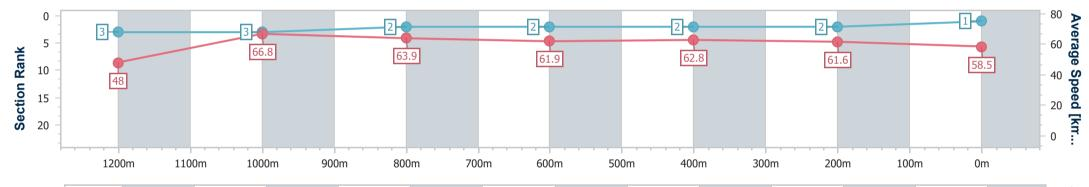


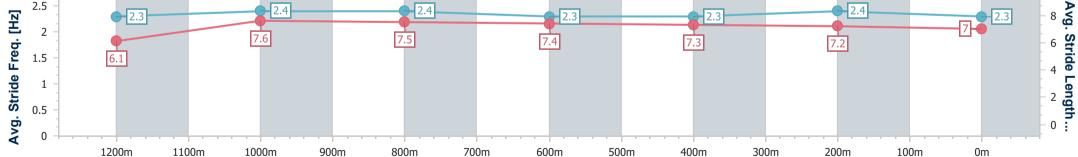
Page 5/17

Track Rating: Good 3, Weather: Fine, Rail Position: +5m Entire

data processed by

| Section | Overall | 1200m | 1000m | 800m | 600m | 400m | 200m |
|------------------------|--------------------------|--------------------------|--------------------------|--------------------------|--------------------------|--------------------------|--------------------------|
| Section Times | 1:20.21 [1] (0:11.28) | 1:08.93 [3] (0:10.76) | 0:58.17 [3] (0:11.24) | 0:46.93 [2] (0:11.57) | 0:35.36 [2] (0:11.38) | 0:23.98 [2] (0:11.65) | 0:12.33 [2] (0:12.33) |
| Average Speed [km/h] | 48.0 | 66.8 | 63.9 | 61.9 | 62.8 | 61.6 | 58.5 |
| Top Speed [km/h] | 67.0 | 67.4 | 67.0 | 62.5 | 63.1 | 62.9 | 60.7 |
| Avg. Dist. to Rail [m] | 2.6 | 0.9 | 0.4 | 1.4 | 1.9 | 1.3 | 4.5 |
| Avg. Stride Freq. [Hz] | 2.3 | 2.4 | 2.4 | 2.3 | 2.3 | 2.4 | 2.3 |
| Avg. Stride Length [m] | 6.1 | 7.6 | 7.5 | 7.4 | 7.3 | 7.2 | 7.0 |





Report Created: Sat 21 December 2024 16:44 GMT+10

[] Ranking at each section and finish

-:--- No data available at this section

NA No data available

| Horse/Jockey Name | Nails And Pride |
|--------------------------------|-----------------|
| Final Rank | 2 |
| Fastest Section Time (Section) | 0:10.68 (1200m) |
| Top Speed [km/h] (Section) | 69.4 (1200m) |
| Race State | Finished |

Race 6: SEVEN RATINGS BAND 0 - 58 Handicap - 1350m

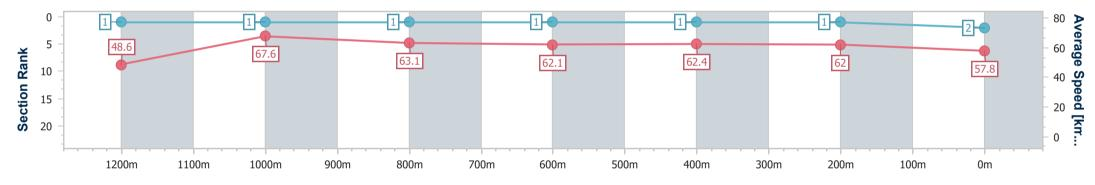


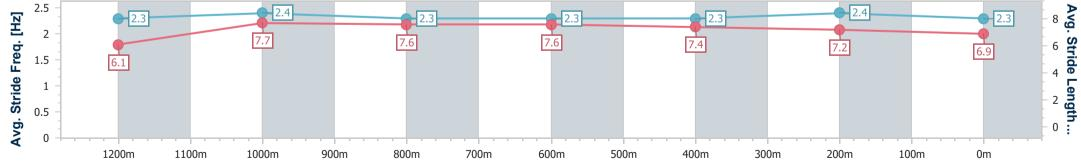
Page 6/17

21 December 2024 - 16:11 Track Rating: Good 3, Weather: Fine, Rail Position: +5m Entire

data processed by

| Section | Overall | 1200m | 1000m | 800m | 600m | 400m | 200m |
|------------------------|--------------------------|--------------------------|--------------------------|--------------------------|--------------------------|--------------------------|--------------------------|
| Section Times | 1:20.21 [2] (0:11.07) | 1:09.14 [1] (0:10.68) | 0:58.46 [1] (0:11.37) | 0:47.09 [1] (0:11.57) | 0:35.52 [1] (0:11.44) | 0:24.08 [1] (0:11.62) | 0:12.46 [1] (0:12.46) |
| Average Speed [km/h] | 48.6 | 67.6 | 63.1 | 62.1 | 62.4 | 62.0 | 57.8 |
| Top Speed [km/h] | 66.8 | 69.4 | 65.7 | 62.3 | 63.5 | 63.2 | 60.4 |
| Avg. Dist. to Rail [m] | 4.9 | 1.5 | 0.5 | 1.6 | 1.5 | 0.7 | 3.2 |
| Avg. Stride Freq. [Hz] | 2.3 | 2.4 | 2.3 | 2.3 | 2.3 | 2.4 | 2.3 |
| Avg. Stride Length [m] | 6.1 | 7.7 | 7.6 | 7.6 | 7.4 | 7.2 | 6.9 |





Report Created: Sat 21 December 2024 16:44 GMT+10

[] Ranking at each section and finish

-:--- No data available at this section

NA No data available

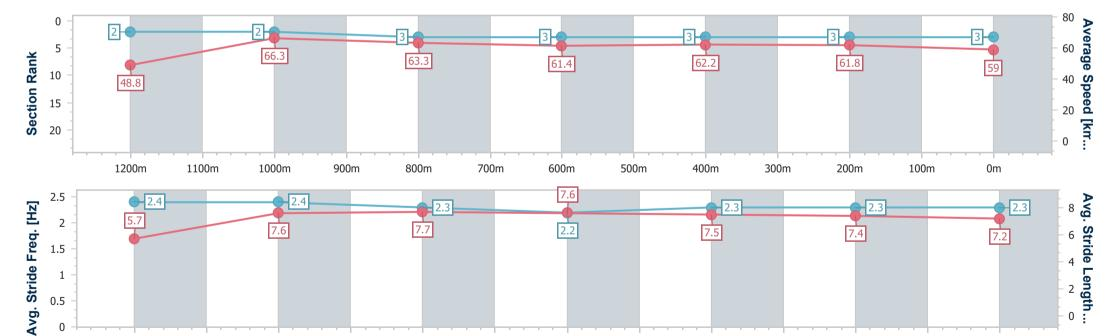
| | Horse/Jockey Name | Jungle Fever |
|--|--------------------------------|-----------------|
| | Final Rank | 3 |
| | Fastest Section Time (Section) | 0:10.82 (1200m) |
| | Top Speed [km/h] (Section) | 67.0 (1200m) |
| | Race State | Finished |

Race 6: SEVEN RATINGS BAND 0 - 58 Handicap - 1350m



21 December 2024 - 16:11 Track Rating: Good 3, Weather: Fine, Rail Position: +5m Entire

| Section | Overall | 1200m | 1000m | 800m | 600m | 400m | 200m | | | |
|------------------------|--------------------------|--------------------------|--------------------------|--------------------------|--------------------------|--------------------------|--------------------------|--|--|--|
| Section Times | 1:20.35 [3] (0:11.12) | 1:09.23 [2] (0:10.82) | 0:58.41 [2] (0:11.40) | 0:47.01 [3] (0:11.63) | 0:35.38 [3] (0:11.49) | 0:23.89 [3] (0:11.72) | 0:12.17 [3] (0:12.17) | | | |
| Average Speed [km/h] | 48.8 | 66.3 | 63.3 | 61.4 | 62.2 | 61.8 | 59.0 | | | |
| Top Speed [km/h] | 66.9 | 67.0 | 65.8 | 62.4 | 62.8 | 63.1 | 61.6 | | | |
| Avg. Dist. to Rail [m] | 1.1 | 0.6 | 0.2 | 1.3 | 1.6 | 2.1 | 6.7 | | | |
| Avg. Stride Freq. [Hz] | 2.4 | 2.4 | 2.3 | 2.2 | 2.3 | 2.3 | 2.3 | | | |
| Avg. Stride Length [m] | 5.7 | 7.6 | 7.7 | 7.6 | 7.5 | 7.4 | 7.2 | | | |



600m

500m

400m

300m

200m

data processed by

100m

0m

Page 7/17

Report Created: Sat 21 December 2024 16:44 GMT+10

1100m

1000m

900m

800m

700m

11 Ranking at each section and finish

1200m

No data available at this section -0----

No data available NA

0

| | Horse/Jockey Name | The Khan |
|--|--------------------------------|-----------------|
| | Final Rank | 4 |
| | Fastest Section Time (Section) | 0:11.08 (1200m) |
| | Top Speed [km/h] (Section) | 65.7 (1000m) |
| | Race State | Finished |

Race 6: SEVEN RATINGS BAND 0 - 58 Handicap - 1350m

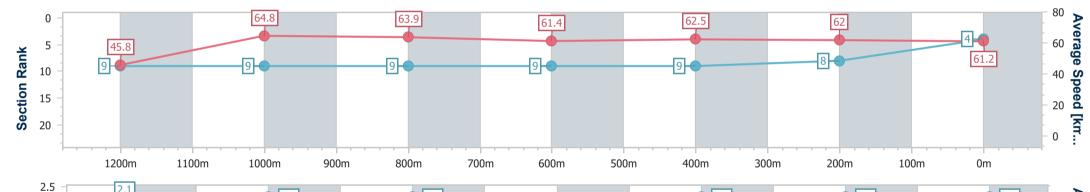


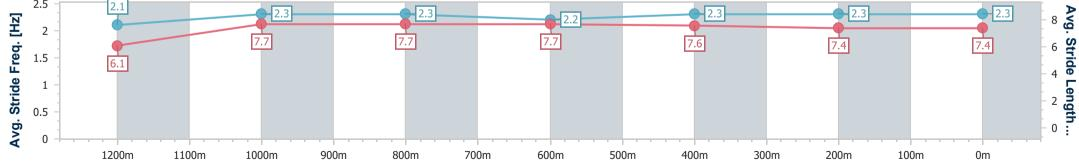
Page 8/17

21 December 2024 - 16:11 Track Rating: Good 3, Weather: Fine, Rail Position: +5m Entire

data processed by

| | Section | Overall | 1200m | 1000m | 800m | 600m | 400m | 200m | | |
|---|------------------------|--------------------------|--------------------------|--------------------------|--------------------------|--------------------------|--------------------------|--------------------------|--|--|
| | Section Times | 1:20.67 [4] (0:11.84) | 1:08.83 [9] (0:11.08) | 0:57.75 [9] (0:11.25) | 0:46.50 [9] (0:11.64) | 0:34.86 [9] (0:11.46) | 0:23.40 [9] (0:11.62) | 0:11.78 [8] (0:11.78) | | |
| 4 | Average Speed [km/h] | 45.8 | 64.8 | 63.9 | 61.4 | 62.5 | 62.0 | 61.2 | | |
| | Top Speed [km/h] | 63.5 | 65.6 | 65.7 | 61.9 | 63.4 | 63.0 | 62.8 | | |
| | Avg. Dist. to Rail [m] | 1.5 | 0.7 | 0.9 | 2.0 | 1.6 | 1.1 | 1.8 | | |
| | Avg. Stride Freq. [Hz] | 2.1 | 2.3 | 2.3 | 2.2 | 2.3 | 2.3 | 2.3 | | |
| | vg. Stride Length [m] | 6.1 | 7.7 | 7.7 | 7.7 | 7.6 | 7.4 | 7.4 | | |





Report Created: Sat 21 December 2024 16:44 GMT+10

[] Ranking at each section and finish

-:--- No data available at this section

NA No data available

| Horse/Jockey Name | Recanati |
|--------------------------------|-----------------|
| Final Rank | 5 |
| Fastest Section Time (Section) | 0:10.83 (1200m) |
| Top Speed [km/h] (Section) | 67.5 (1200m) |
| Race State | Finished |

Ipswich QLD Professional

Race 6: SEVEN RATINGS BAND 0 - 58 Handicap - 1350m

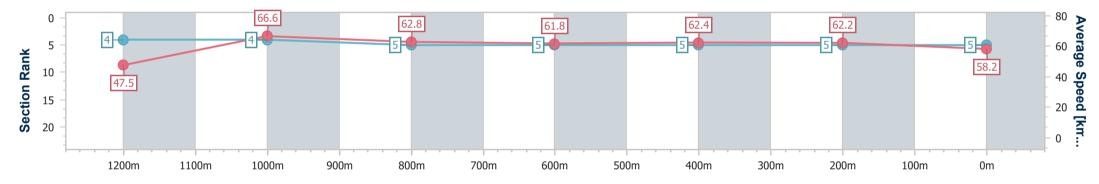


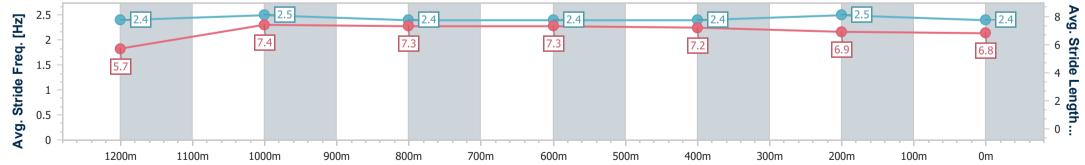
Page 9/17

data processed by

21 December 2024 - 16:11 Track Rating: Good 3, Weather: Fine, Rail Position: +5m Entire

| Section | Overall | 1200m | 1000m | 800m | 600m | 400m | 200m |
|------------------------|--------------------------|--------------------------|--------------------------|--------------------------|--------------------------|--------------------------|--------------------------|
| Section Times | 1:20.78 [5] (0:11.33) | 1:09.45 [4] (0:10.83) | 0:58.62 [4] (0:11.45) | 0:47.17 [5] (0:11.62) | 0:35.55 [5] (0:11.51) | 0:24.04 [5] (0:11.67) | 0:12.37 [5] (0:12.37) |
| Average Speed [km/h] | 47.5 | 66.6 | 62.8 | 61.8 | 62.4 | 62.2 | 58.2 |
| Top Speed [km/h] | 65.1 | 67.5 | 66.0 | 62.5 | 63.1 | 63.5 | 60.8 |
| Avg. Dist. to Rail [m] | 0.9 | 0.5 | 0.5 | 1.3 | 1.1 | 3.5 | 7.2 |
| Avg. Stride Freq. [Hz] | 2.4 | 2.5 | 2.4 | 2.4 | 2.4 | 2.5 | 2.4 |
| Avg. Stride Length [m] | 5.7 | 7.4 | 7.3 | 7.3 | 7.2 | 6.9 | 6.8 |





Report Created: Sat 21 December 2024 16:44 GMT+10

11 Ranking at each section and finish

No data available at this section -0----

No data available NA

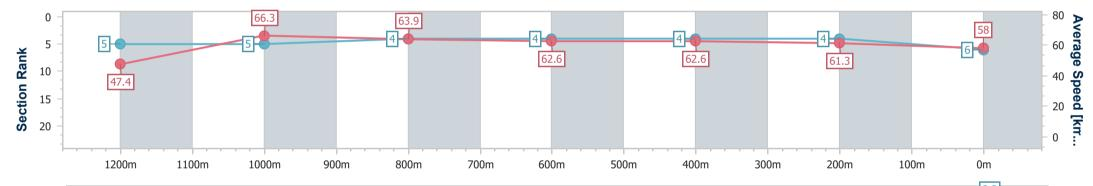
| Horse/Jockey Name | Hooks |
|--------------------------------|-----------------|
| Final Rank | 6 |
| Fastest Section Time (Section) | 0:10.89 (1200m) |
| Top Speed [km/h] (Section) | 67.3 (1000m) |
| Race State | Finished |

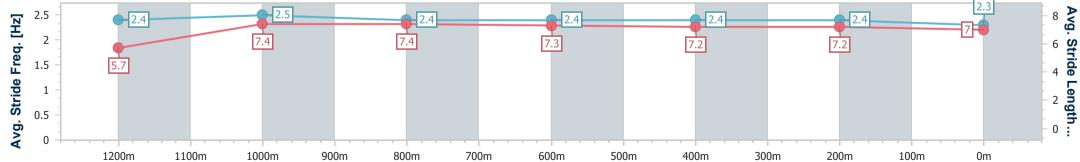
Race 6: SEVEN RATINGS BAND 0 - 58 Handicap - 1350m 21 December 2024 - 16:11



Track Rating: Good 3, Weather: Fine, Rail Position: +5m Entire

| Section | Overall | 1200m | 1000m | 800m | 600m | 400m | 200m | | | |
|------------------------|--------------------------|--------------------------|--------------------------|--------------------------|--------------------------|--------------------------|--------------------------|--|--|--|
| Section Times | 1:20.79 [6] (0:11.35) | 1:09.44 [5] (0:10.89) | 0:58.55 [5] (0:11.26) | 0:47.29 [4] (0:11.53) | 0:35.76 [4] (0:11.51) | 0:24.25 [4] (0:11.83) | 0:12.42 [4] (0:12.42) | | | |
| Average Speed [km/h] | 47.4 | 66.3 | 63.9 | 62.6 | 62.6 | 61.3 | 58.0 | | | |
| Top Speed [km/h] | 65.8 | 67.1 | 67.3 | 63.3 | 63.1 | 62.2 | 59.9 | | | |
| Avg. Dist. to Rail [m] | 4.3 | 1.5 | 0.6 | 0.2 | 0.5 | 2.4 | 5.1 | | | |
| Avg. Stride Freq. [Hz] | 2.4 | 2.5 | 2.4 | 2.4 | 2.4 | 2.4 | 2.3 | | | |
| Avg. Stride Length [m] | 5.7 | 7.4 | 7.4 | 7.3 | 7.2 | 7.2 | 7.0 | | | |





Report Created: Sat 21 December 2024 16:44 GMT+10

[] Ranking at each section and finish

-:--- No data available at this section

NA No data available



Page 10/17

| Hor |
|------|
| Fina |
| Fas |
| Тор |
| Rac |

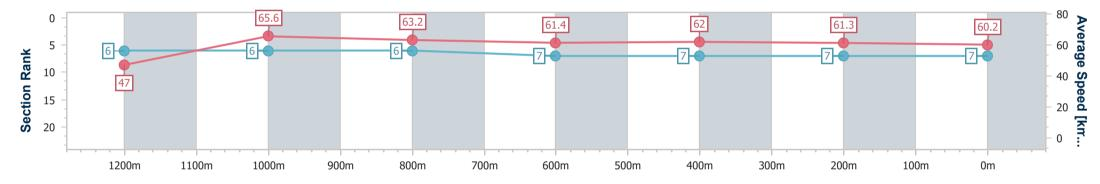
| lorse/Jockey Name | Alpha Jane |
|-------------------------------|-----------------|
| inal Rank | 7 |
| astest Section Time (Section) | 0:10.96 (1200m) |
| op Speed [km/h] (Section) | 66.8 (1200m) |
| Race State | Finished |

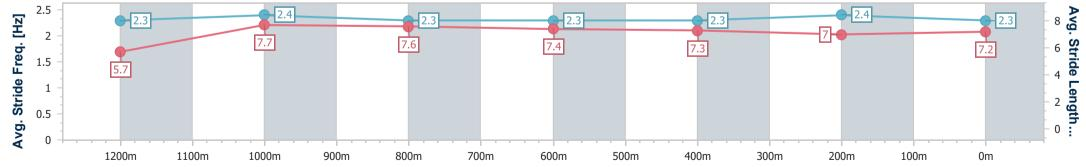
Race 6: SEVEN RATINGS BAND 0 - 58 Handicap - 1350m



21 December 2024 - 16:11 Track Rating: Good 3, Weather: Fine, Rail Position: +5m Entire

| Section | Overall | 1200m | 1000m | 800m | 600m | 400m | 200m |
|------------------------|--------------------------|--------------------------|--------------------------|--------------------------|--------------------------|--------------------------|--------------------------|
| Section Times | 1:20.80 [7] (0:11.54) | 1:09.26 [6] (0:10.96) | 0:58.30 [6] (0:11.36) | 0:46.94 [6] (0:11.69) | 0:35.25 [7] (0:11.59) | 0:23.66 [7] (0:11.71) | 0:11.95 [7] (0:11.95) |
| Average Speed [km/h] | 47.0 | 65.6 | 63.2 | 61.4 | 62.0 | 61.3 | 60.2 |
| Top Speed [km/h] | 64.4 | 66.8 | 65.9 | 62.2 | 63.3 | 62.0 | 61.6 |
| Avg. Dist. to Rail [m] | 0.4 | 0.4 | 0.5 | 1.1 | 0.7 | 0.2 | 0.4 |
| Avg. Stride Freq. [Hz] | 2.3 | 2.4 | 2.3 | 2.3 | 2.3 | 2.4 | 2.3 |
| Avg. Stride Length [m] | 5.7 | 7.7 | 7.6 | 7.4 | 7.3 | 7.0 | 7.2 |





Report Created: Sat 21 December 2024 16:44 GMT+10

[] Ranking at each section and finish

-:--- No data available at this section

NA No data available



Page 11/17

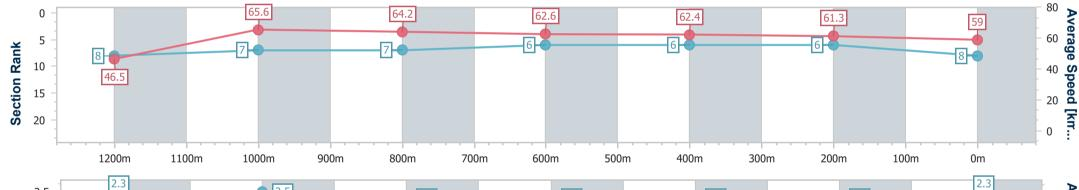
| Horse/Jockey Name | Madame Moth |
|--------------------------------|-----------------|
| Final Rank | 8 |
| Fastest Section Time (Section) | 0:10.97 (1200m) |
| Top Speed [km/h] (Section) | 66.4 (1200m) |
| Race State | Finished |

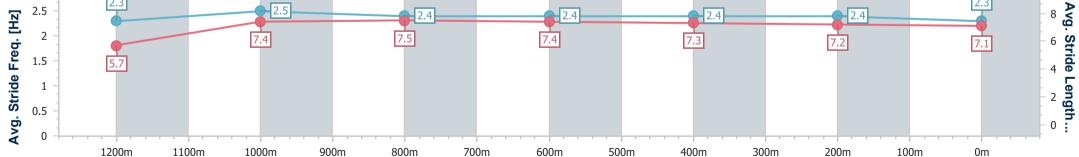
Race 6: SEVEN RATINGS BAND 0 - 58 Handicap - 1350m



21 December 2024 - 16:11 Track Rating: Good 3, Weather: Fine, Rail Position: +5m Entire

| Section | Overall | 1200m | 1000m | 800m | 600m | 400m | 200m | |
|------------------------|--------------------------|--------------------------|--------------------------|--------------------------|--------------------------|--------------------------|--------------------------|--|
| Section Times | 1:20.91 [8] (0:11.68) | 1:09.23 [8] (0:10.97) | 0:58.26 [7] (0:11.21) | 0:47.05 [7] (0:11.47) | 0:35.58 [6] (0:11.54) | 0:24.04 [6] (0:11.81) | 0:12.23 [6] (0:12.23) | |
| Average Speed [km/h] | 46.5 | 65.6 | 64.2 | 62.6 | 62.4 | 61.3 | 59.0 | |
| Top Speed [km/h] | 65.0 | 66.4 | 66.2 | 63.1 | 63.3 | 62.0 | 60.8 | |
| Avg. Dist. to Rail [m] | 6.7 | 1.9 | 0.6 | 1.0 | 1.0 | 2.7 | 6.5 | |
| Avg. Stride Freq. [Hz] | 2.3 | 2.5 | 2.4 | 2.4 | 2.4 | 2.4 | 2.3 | |
| Avg. Stride Length [m] | 5.7 | 7.4 | 7.5 | 7.4 | 7.3 | 7.2 | 7.1 | |





Report Created: Sat 21 December 2024 16:44 GMT+10

[] Ranking at each section and finish

-:--- No data available at this section

NA No data available



Page 12/17

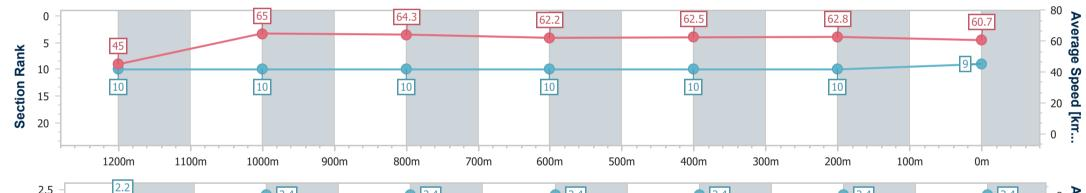
| Horse/Jockey Name | Storm Dreamer | |
|--------------------------------|-----------------|---|
| Final Rank | 9 | 0 |
| Fastest Section Time (Section) | 0:11.08 (1200m) | U |
| Top Speed [km/h] (Section) | 65.6 (1000m) | |
| Race State | Finished | |

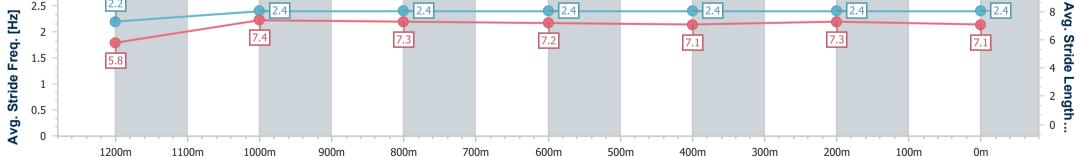
Race 6: SEVEN RATINGS BAND 0 - 58 Handicap - 1350m 21 December 2024 - 16:11



Track Rating: Good 3, Weather: Fine, Rail Position: +5m Entire

| Section | Overall | 1200m | 1000m | 800m | 600m | 400m | 200m | | | |
|------------------------|--------------------------|---------------------------|---------------------------|---------------------------|---------------------------|---------------------------|---------------------------|--|--|--|
| Section Times | 1:20.99 [9] (0:12.03) | 1:08.96 [10] (0:11.08) | 0:57.88 [10] (0:11.20) | 0:46.68 [10] (0:11.59) | 0:35.09 [10] (0:11.55) | 0:23.54 [10] (0:11.68) | 0:11.86 [10] (0:11.86) | | | |
| Average Speed [km/h] | 45.0 | 65.0 | 64.3 | 62.2 | 62.5 | 62.8 | 60.7 | | | |
| Top Speed [km/h] | 64.1 | 65.5 | 65.6 | 62.8 | 63.3 | 64.5 | 62.8 | | | |
| Avg. Dist. to Rail [m] | 4.6 | 1.0 | 0.7 | 0.2 | 0.7 | 5.5 | 5.4 | | | |
| Avg. Stride Freq. [Hz] | 2.2 | 2.4 | 2.4 | 2.4 | 2.4 | 2.4 | 2.4 | | | |
| Avg. Stride Length [m] | 5.8 | 7.4 | 7.3 | 7.2 | 7.1 | 7.3 | 7.1 | | | |





Report Created: Sat 21 December 2024 16:44 GMT+10

[] Ranking at each section and finish

-:--- No data available at this section

NA No data available



Page 13/17

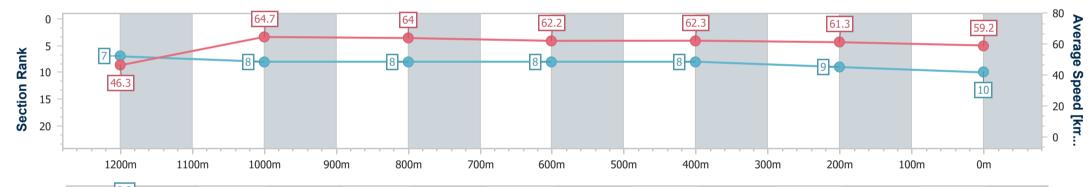
| Horse/Jockey Name | Hydros |
|--------------------------------|-----------------|
| Final Rank | 10 |
| Fastest Section Time (Section) | 0:11.14 (1200m) |
| Top Speed [km/h] (Section) | 65.6 (1200m) |
| Race State | Finished |

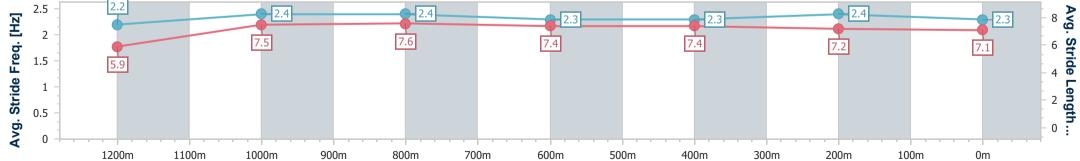
Race 6: SEVEN RATINGS BAND 0 - 58 Handicap - 1350m 21 December 2024 - 16:11



Track Rating: Good 3, Weather: Fine, Rail Position: +5m Entire

| Section | Overall | 1200m | 1000m | 800m | 600m | 400m | 200m | | | |
|------------------------|---------------------------|--------------------------|--------------------------|--------------------------|--------------------------|--------------------------|--------------------------|--|--|--|
| Section Times | 1:21.29 [10] (0:11.67) | 1:09.62 [7] (0:11.14) | 0:58.48 [8] (0:11.25) | 0:47.23 [8] (0:11.59) | 0:35.64 [8] (0:11.62) | 0:24.02 [8] (0:11.86) | 0:12.16 [9] (0:12.16) | | | |
| Average Speed [km/h] | 46.3 | 64.7 | 64.0 | 62.2 | 62.3 | 61.3 | 59.2 | | | |
| Top Speed [km/h] | 63.7 | 65.6 | 65.5 | 63.4 | 63.3 | 62.3 | 61.2 | | | |
| Avg. Dist. to Rail [m] | 4.9 | 0.8 | 0.5 | 0.3 | 0.6 | 3.2 | 3.4 | | | |
| Avg. Stride Freq. [Hz] | 2.2 | 2.4 | 2.4 | 2.3 | 2.3 | 2.4 | 2.3 | | | |
| Avg. Stride Length [m] | 5.9 | 7.5 | 7.6 | 7.4 | 7.4 | 7.2 | 7.1 | | | |





Report Created: Sat 21 December 2024 16:44 GMT+10

[] Ranking at each section and finish

-:--- No data available at this section

NA No data available



Page 14/17

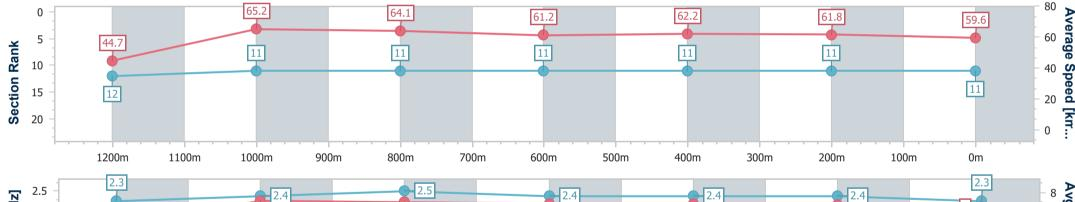
| Horse/Jockey Name | Mikki Eight | |
|--------------------------------|-----------------|---|
| Final Rank | 11 | 0 |
| Fastest Section Time (Section) | 0:11.04 (1200m) | |
| Top Speed [km/h] (Section) | 66.2 (1200m) | |
| Race State | Finished | |

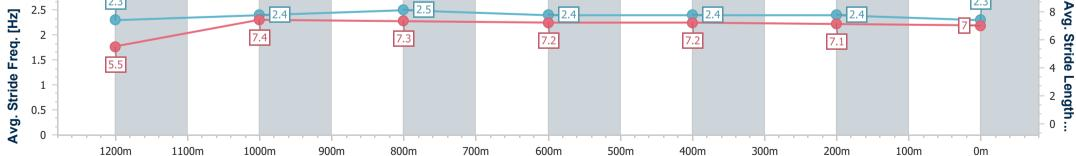
Race 6: SEVEN RATINGS BAND 0 - 58 Handicap - 1350m 21 December 2024 - 16:11



Track Rating: Good 3, Weather: Fine, Rail Position: +5m Entire

| Section | Overall | 1200m | 1000m | 800m | 600m | 400m | 200m | | | |
|------------------------|---------------------------|---------------------------|---------------------------|---------------------------|---------------------------|---------------------------|---------------------------|--|--|--|
| Section Times | 1:21.34 [11] (0:12.13) | 1:09.21 [12] (0:11.04) | 0:58.17 [11] (0:11.18) | 0:46.99 [11] (0:11.67) | 0:35.32 [11] (0:11.55) | 0:23.77 [11] (0:11.67) | 0:12.10 [11] (0:12.10) | | | |
| Average Speed [km/h] | 44.7 | 65.2 | 64.1 | 61.2 | 62.2 | 61.8 | 59.6 | | | |
| Top Speed [km/h] | 63.9 | 66.2 | 66.1 | 62.3 | 62.7 | 62.2 | 61.3 | | | |
| Avg. Dist. to Rail [m] | 2.3 | 0.4 | 0.6 | 1.5 | 0.8 | 0.7 | 1.9 | | | |
| Avg. Stride Freq. [Hz] | 2.3 | 2.4 | 2.5 | 2.4 | 2.4 | 2.4 | 2.3 | | | |
| Avg. Stride Length [m] | 5.5 | 7.4 | 7.3 | 7.2 | 7.2 | 7.1 | 7.0 | | | |





Report Created: Sat 21 December 2024 16:44 GMT+10

[] Ranking at each section and finish

-:--- No data available at this section

NA No data available



Page 15/17

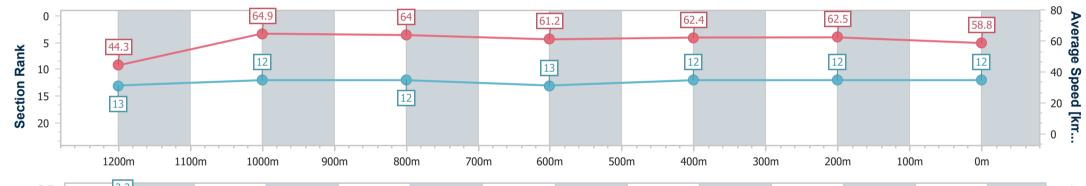
| Horse/Jockey Name | Pretty Rho |
|--------------------------------|-----------------|
| Final Rank | 12 |
| Fastest Section Time (Section) | 0:11.12 (1200m) |
| Top Speed [km/h] (Section) | 66.3 (1200m) |
| Race State | Finished |

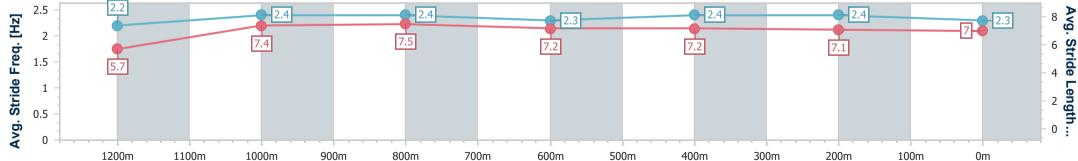
Race 6: SEVEN RATINGS BAND 0 - 58 Handicap - 1350m



21 December 2024 - 16:11 Track Rating: Good 3, Weather: Fine, Rail Position: +5m Entire

| Section | Overall | 1200m | 1000m | 800m | 600m | 400m | 200m | | | |
|------------------------|---------------------------|---------------------------|---------------------------|---------------------------|---------------------------|---------------------------|---------------------------|--|--|--|
| Section Times | 1:21.53 [12] (0:12.20) | 1:09.33 [13] (0:11.12) | 0:58.21 [12] (0:11.20) | 0:47.01 [12] (0:11.69) | 0:35.32 [13] (0:11.51) | 0:23.81 [12] (0:11.56) | 0:12.25 [12] (0:12.25) | | | |
| Average Speed [km/h] | 44.3 | 64.9 | 64.0 | 61.2 | 62.4 | 62.5 | 58.8 | | | |
| Top Speed [km/h] | 63.7 | 66.3 | 65.4 | 63.9 | 63.1 | 63.2 | 61.9 | | | |
| Avg. Dist. to Rail [m] | 5.9 | 1.0 | 0.7 | 1.8 | 1.2 | 2.5 | 5.3 | | | |
| Avg. Stride Freq. [Hz] | 2.2 | 2.4 | 2.4 | 2.3 | 2.4 | 2.4 | 2.3 | | | |
| Avg. Stride Length [m] | 5.7 | 7.4 | 7.5 | 7.2 | 7.2 | 7.1 | 7.0 | | | |





Report Created: Sat 21 December 2024 16:44 GMT+10

[] Ranking at each section and finish

-:--- No data available at this section

NA No data available



Page 16/17

| | Horse/Jockey Name | Mixed Spice | |
|--|--------------------------------|-----------------|------------|
| | Final Rank | 13 | 0 |
| | Fastest Section Time (Section) | 0:11.16 (1000m) | |
| | Top Speed [km/h] (Section) | 65.4 (1000m) | QUEENSLAND |
| | Race State | Finished | |

Race 6: SEVEN RATINGS BAND 0 - 58 Handicap - 1350m 21 December 2024 - 16:11



Track Rating: Good 3, Weather: Fine, Rail Position: +5m Entire

| Section | | Overall | 1200m | 1000m | 800m | 600m | 400m | 200m | | | | | | |
|--|--------|---------------------------|---------------------------|---------------------------|---------------------------|---------------------------|---------------------------|---------------------------|------|------|-------|------|------|---------------------|
| Section Time | es | 1:21.79 [13] (0:12.11) | 1:09.68 [11] (0:11.33) | 0:58.35 [13] (0:11.16) | 0:47.19 [13] (0:11.59) | 0:35.60 [12] (0:11.63) | 0:23.97 [13] (0:11.98) | 0:11.99 [13] (0:11.99) | | | | | | |
| Average Speed [| km/h] | 44.8 | 63.8 | 64.6 | 62.0 | 61.8 | 60.7 | 59.9 | | | | | | |
| Top Speed [km | n/h] | 61.9 | 64.7 | 65.4 | 63.5 | 63.1 | 62.1 | 62.1 | | | | | | |
| Avg. Dist. to Rai | il [m] | 7.6 | 2.4 | 0.8 | 0.5 | 0.6 | 2.6 | 2.8 | | | | | | |
| Avg. Stride Freq | . [Hz] | 2.2 | 2.5 | 2.5 | 2.4 | 2.4 | 2.4 | 2.4 | | | | | | |
| Avg. Stride Leng | th [m] | 5.7 | 7.1 | 7.2 | 7.2 | 7.2 | 7.0 | 6.9 | | | | | | |
| 0 - 5 - 0 10 - 10 - 15 - 20 - 20 - 20 - 20 - 20 - 20 - 20 - 2 | 44.8 | | 63.8 | | 64.6 | | 62 | | 61.8 | | 60.7 | | 59.9 | 40 Speed [kn |
| 1 | 200m | 1100m | 1000m | 900m | 800m | 700m | 600m | 500m | 400m | 300m | 200m | 100m | 0m | |
| Avg. Avg. A | 2.2 | | 7.1 | | 7.2 | | 7.2 | | 7.2 | | 7 2.4 | | 6.9 | 8 6 4 Length |
| | 1200m | 1100m | 1000m | 900m | 800m | 700m | 600m | 500m | 400m | 300m | 200m | 100m | 0m | |

Report Created: Sat 21 December 2024 16:44 GMT+10

[] Ranking at each section and finish

-:--- No data available at this section

NA No data available



Page 17/17



Race 7: BARRIER REEF POOLS BENCHMARK 58 Handicap - 800m

21 December 2024 - 16:49



Track Rating: Good 3, Weather: Fine, Rail Position: +5m Entire

| Secti Field | | s | | | | Overall 0:45.23 (0:13.15) | 600m 0:32.08 (0:10.03) | 400m 0:22.05 (0:10.68) | 200m 0:11.37 (0:11.37) | | Last 600m 0:32.08 | |
|----------------|-------------|--------------------|---------|---------------------|--------------------|---------------------------------|------------------------------|------------------------------|------------------------------|---------|----------------------|---------------------------|
| Rank | α ΤΑ | B Horse/Jockey | Barrier | Top Speed [km/h] | Fastest Section | | | | | Margin | | Distance Travelled [m] |
| 1 | 11 | RUSSIAN PINS | 8 | 73.1 | 0:10.03 | 0:45.23 [1] | 0:32.08 [1] | 0:22.05 [1] | 0:11.37 [1] | 0:45.23 | 0:32.08 | |
| | | Jace McMurray | | 600m | 600m | (0:13.15) | (0:10.03) | (0:10.68) | (0:11.37) | | | |
| 2 | 1 | PALAWA KANI | 4 | 72.2 | 0:10.15 | 0:45.30 [2] | 0:32.09 [2] | 0:21.94 [3] | 0:11.36 [3] | 0.41L | 0:32.09 | +1 |
| | | Corey Sutherland | | Overall | 600m | (0:13.21) | (0:10.15) | (0:10.58) | (0:11.36) | | | |
| 3 | 12 | YEMEAN | 2 | 74.6 | 0:09.93 | 0:45.38 [3] | 0:32.06 [4] | 0:22.13 [2] | 0:11.50 [2] | 0.9L | 0:32.06 | -3 |
| | | Justin Huxtable | | 600m | 600m | (0:13.32) | (0:09.93) | (0:10.63) | (0:11.50) | | | |
| 4 | 5 | IT'S HELLS BELLS | 3 | 72.3 | 0:10.15 | 0:45.56 [4] | 0:32.17 [5] | 0:22.02 [4] | 0:11.30 [4] | 1.95L | 0:32.17 | -2 |
| | | Dan McGillivray | | 600m | 600m | (0:13.39) | (0:10.15) | (0:10.72) | (0:11.30) | | | |
| 5 | 2 | MR BROSE | 11 | 72.0 | 0:10.29 | 0:45.75 [5] | 0:32.34 [6] | 0:22.05 [6] | 0:11.37 [5] | 3.07L | 0:32.34 | +2 |
| | | Jake Molloy | | 600m | 600m | (0:13.41) | (0:10.29) | (0:10.68) | (0:11.37) | | | |
| 6 | 7 | SUNIKI | 5 | 72.2 | 0:10.21 | 0:45.77 [6] | 0:32.11 [9] | 0:21.90 [9] | 0:11.24 [6] | 3.15L | 0:32.11 | -1 |
| | | Micheal Hellyer | | 600m | 600m | (0:13.66) | (0:10.21) | (0:10.66) | (0:11.24) | | | |
| 7 | 3 | FREAKSHAKE | 12 | 71.4 | 0:10.35 | 0:45.98 [7] | 0:32.49 [8] | 0:22.14 [8] | 0:11.23 [9] | 4.42L | 0:32.49 | +3 |
| | | Michael Murphy | | 600m | 600m | (0:13.49) | (0:10.35) | (0:10.91) | (0:11.23) | | | |
| 8 | 8 | THE POWER OF ONE | 7 | 71.9 | 0:10.33 | 0:46.01 [8] | 0:32.54 [7] | 0:22.21 [7] | 0:11.27 [8] | 4.61L | 0:32.54 | -1 |
| | | Jai Williams | | 600m | 600m | (0:13.47) | (0:10.33) | (0:10.94) | (0:11.27) | | | |
| 9 | 16 | I AM THOR | 6 | 71.9 | 0:10.26 | 0:46.05 [9] | 0:32.30 [10] | 0:22.04 [10] | 0:11.27 [10] | 4.85L | 0:32.30 | +2 |
| | | Billie-Rose Andrew | | 600m | 600m | (0:13.75) | (0:10.26) | (0:10.77) | (0:11.27) | | | |
| 10 | 17 | THE BELL JAR | 1 | 71.1 | 0:10.35 | 0:46.06 [10] | 0:32.27 [11] | 0:21.92 [11] | 0:11.22 [11] | 4.86L | 0:32.27 | -2 |
| | | Amy Graham | | 600m | 600m | (0:13.79) | (0:10.35) | (0:10.70) | (0:11.22) | | | |

Scratched: Shinshinto (#6), Kentucky Rose (#13), Needawinna (#14), Miss Gabbiano (#15), Her Expense (#4)

Report Created: Sat 21 December 2024 17:11 GMT (Note: Timing is based on position data)

- [] Ranking at each section and finish
- -:--- No data available at this section

NA No data available

SCN Saddle cloth number

DNF Did not finish

DNT Did not track



Page 1/14



Race 7: BARRIER REEF POOLS BENCHMARK 58 Handicap - 800m

21 December 2024 - 16:49



Track Rating: Good 3, Weather: Fine, Rail Position: +5m Entire

| Secti Field | on Times | 5 | | | | Overall 0:45.23 (0:13.15) | 600m 0:32.08 (0:10.03) | 400m 0:22.05 (0:10.68) | 200m 0:11.37 (0:11.37) | | Last 600m 0:32.08 | |
|----------------|-------------|-------------------|---------|---------------------|--------------------|---------------------------------|------------------------------|------------------------------|------------------------------|--------|----------------------|---------------------------|
| Rank | TAE | B Horse/Jockey | Barrier | Top Speed [km/h] | Fastest Section | | | | | Margin | | Distance Travelled [m] |
| 11 | 9 | VIKING VALOUR | 9 | 70.6 | 0:10.43 | 0:46.38 [11] | 0:32.55 [12] | 0:22.12 [12] | 0:11.33 [12] | 6.77L | 0:32.55 | +0 |
| | | Dale Smith | | 600m | 600m | (0:13.83) | (0:10.43) | (0:10.79) | (0:11.33) | | | |
| 12 | 10 | PRINCESS MARIAN | 10 | 71.3 | 0:10.31 | 0:46.47 [12] | 0:33.23 [3] | 0:22.92 [5] | 0:11.88 [7] | 7.28L | 0:33.23 | +2 |
| | | Hannah Richardson | | 600m | 600m | (0:13.24) | (0:10.31) | (0:11.04) | (0:11.88) | | | |

Scratched: Shinshinto (#6), Kentucky Rose (#13), Needawinna (#14), Miss Gabbiano (#15), Her Expense (#4)

Report Created: Sat 21 December 2024 17:11 GMT (Note: Timing is based on position data)

- [] Ranking at each section and finish
- -:--- No data available at this section

NA No data available

SCNSaddle cloth numberDNFDid not finish

DNT Did not track



Page 2/14

| l. | |
|----|--|

| Horse/Jockey Name | Russian Pins |
|--------------------------------|----------------|
| Final Rank | 1 |
| Fastest Section Time (Section) | 0:10.03 (600m) |
| Top Speed [km/h] (Section) | 73.1 (600m) |
| Race State | Finished |



Ipswich QLD Professional

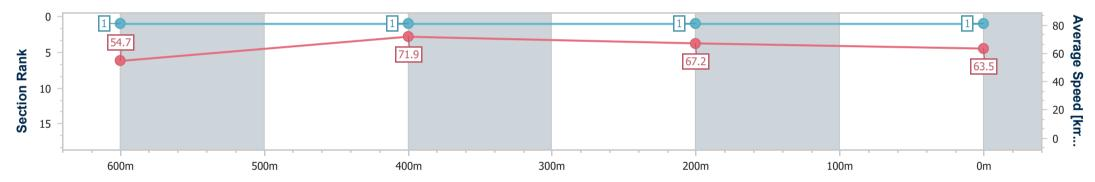
Race 7: BARRIER REEF POOLS BENCHMARK 58 Handicap -800m

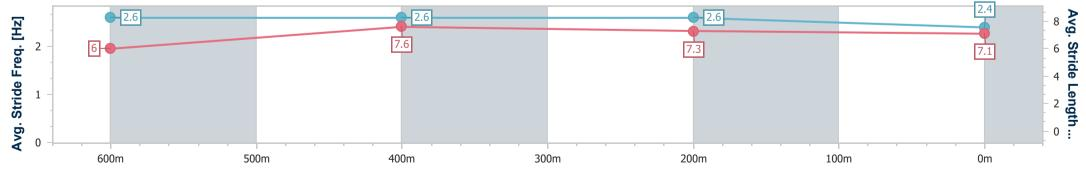




Track Rating: Good 3, Weather: Fine, Rail Position: +5m Entire

| Section | Overall | 600m | 400m | 200m | | | | | |
|------------------------|--------------------------|--------------------------|--------------------------|--------------------------|--|--|--|--|--|
| Section Times | 0:45.23 [1] (0:13.15) | 0:32.08 [1] (0:10.03) | 0:22.05 [1] (0:10.68) | 0:11.37 [1] (0:11.37) | | | | | |
| Average Speed [km/h] | 54.7 | 71.9 | 67.2 | 63.5 | | | | | |
| Top Speed [km/h] | 72.5 | 73.1 | 69.4 | 65.9 | | | | | |
| Avg. Dist. to Rail [m] | 5.8 | 0.5 | 0.5 | 1.0 | | | | | |
| Avg. Stride Freq. [Hz] | 2.6 | 2.6 | 2.6 | 2.4 | | | | | |
| Avg. Stride Length [m] | 6.0 | 7.6 | 7.3 | 7.1 | | | | | |





Report Created: Sat 21 December 2024 17:11 GMT+10

Ranking at each section and finish 11

No data available at this section -0----

NA No data available



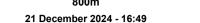
Page 3/14

| Horse/Jockey Name | Palawa Kani |
|--------------------------------|----------------|
| Final Rank | 2 |
| Fastest Section Time (Section) | 0:10.15 (600m) |
| Top Speed [km/h] (Section) | 72.2 (Overall) |
| Race State | Finished |



Ipswich QLD Professional

Race 7: BARRIER REEF POOLS BENCHMARK 58 Handicap -800m



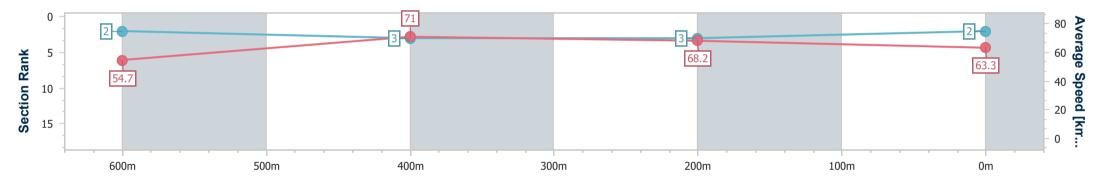


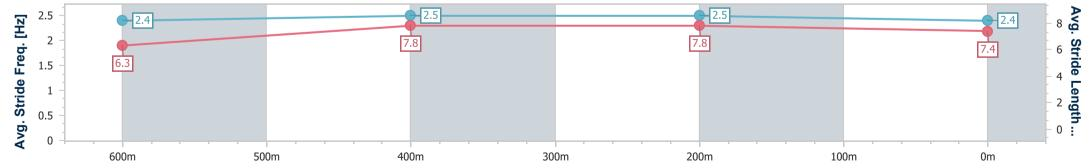
Page 4/14

data processed by

Track Rating: Good 3, Weather: Fine, Rail Position: +5m Entire

| Section | Overall | 600m | 400m | 200m | | | | |
|------------------------|--------------------------|--------------------------|--------------------------|--------------------------|--|--|--|--|
| Section Times | 0:45.30 [2] (0:13.21) | 0:32.09 [2] (0:10.15) | 0:21.94 [3] (0:10.58) | 0:11.36 [3] (0:11.36) | | | | |
| Average Speed [km/h] | 54.7 | 71.0 | 68.2 | 63.3 | | | | |
| Top Speed [km/h] | 72.2 | 71.9 | 69.9 | 66.4 | | | | |
| Avg. Dist. to Rail [m] | 3.3 | 0.5 | 0.9 | 1.9 | | | | |
| Avg. Stride Freq. [Hz] | 2.4 | 2.5 | 2.5 | 2.4 | | | | |
| Avg. Stride Length [m] | 6.3 | 7.8 | 7.8 | 7.4 | | | | |





Report Created: Sat 21 December 2024 17:11 GMT+10

Ranking at each section and finish 11

No data available at this section -0----

NA No data available

Т

| Horse/Jockey Name | Yemean |
|--------------------------------|----------------|
| Final Rank | 3 |
| Fastest Section Time (Section) | 0:09.93 (600m) |
| Top Speed [km/h] (Section) | 74.6 (600m) |
| Race State | Finished |
| | |



Ipswich QLD Professional

Race 7: BARRIER REEF POOLS BENCHMARK 58 Handicap -800m

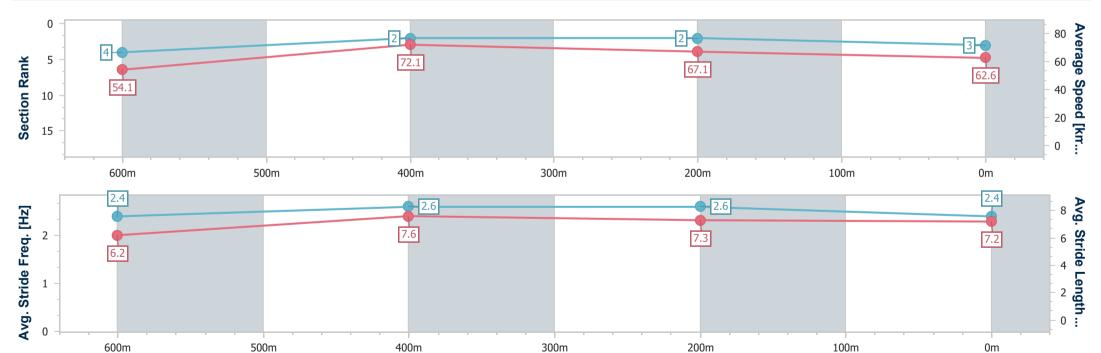


Page 5/14

data processed by

21 December 2024 - 16:49 Track Rating: Good 3, Weather: Fine, Rail Position: +5m Entire

| Section | Overall | 600m | 400m | 200m | | | | | |
|------------------------|--------------------------|--------------------------|--------------------------|--------------------------|--|--|--|--|--|
| Section Times | 0:45.38 [3] (0:13.32) | 0:32.06 [4] (0:09.93) | 0:22.13 [2] (0:10.63) | 0:11.50 [2] (0:11.50) | | | | | |
| Average Speed [km/h] | 54.1 | 72.1 | 67.1 | 62.6 | | | | | |
| Top Speed [km/h] | 73.6 | 74.6 | 69.5 | 66.3 | | | | | |
| Avg. Dist. to Rail [m] | 1.2 | 1.9 | 1.7 | 0.8 | | | | | |
| Avg. Stride Freq. [Hz] | 2.4 | 2.6 | 2.6 | 2.4 | | | | | |
| Avg. Stride Length [m] | 6.2 | 7.6 | 7.3 | 7.2 | | | | | |



Report Created: Sat 21 December 2024 17:11 GMT+10

[] Ranking at each section and finish

-:--.- No data available at this section

NA No data available

| Horse/Jockey Name | It's Hells Bells |
|--------------------------------|------------------|
| Final Rank | 4 |
| Fastest Section Time (Section) | 0:10.15 (600m) |
| Гор Speed [km/h] (Section) | 72.3 (600m) |
| Race State | Finished |
| | |



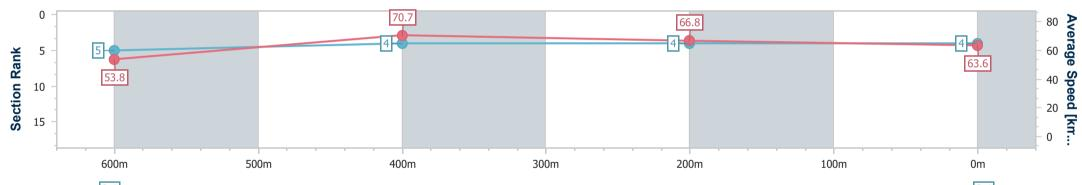
Race 7: BARRIER REEF POOLS BENCHMARK 58 Handicap - 800m

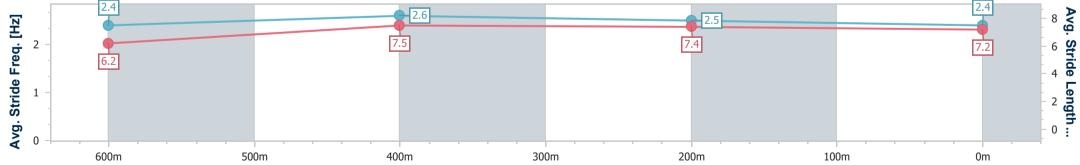
800m 21 December 2024 - 16:49



Track Rating: Good 3, Weather: Fine, Rail Position: +5m Entire

| Section | Overall | 600m | 400m | 200m | | | | |
|------------------------|--------------------------|--------------------------|--------------------------|--------------------------|--|--|--|--|
| Section Times | 0:45.56 [4] (0:13.39) | 0:32.17 [5] (0:10.15) | 0:22.02 [4] (0:10.72) | 0:11.30 [4] (0:11.30) | | | | |
| Average Speed [km/h] | 53.8 | 70.7 | 66.8 | 63.6 | | | | |
| Top Speed [km/h] | 71.9 | 72.3 | 68.5 | 65.9 | | | | |
| Avg. Dist. to Rail [m] | 1.8 | 1.2 | 1.5 | 4.2 | | | | |
| Avg. Stride Freq. [Hz] | 2.4 | 2.6 | 2.5 | 2.4 | | | | |
| Avg. Stride Length [m] | 6.2 | 7.5 | 7.4 | 7.2 | | | | |





Report Created: Sat 21 December 2024 17:11 GMT+10

[] Ranking at each section and finish

-:--- No data available at this section

NA No data available



Page 6/14

| Horse/Jockey Name | Mr Brose |
|--------------------------------|----------------|
| Final Rank | 5 |
| Fastest Section Time (Section) | 0:10.29 (600m) |
| Top Speed [km/h] (Section) | 72.0 (600m) |
| Race State | Finished |
| | |

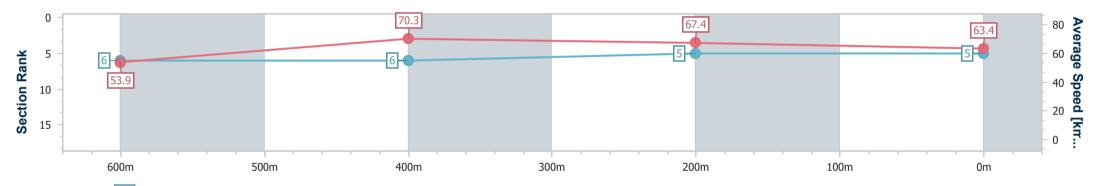


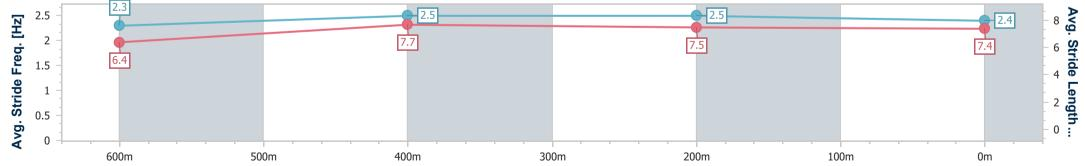
Race 7: BARRIER REEF POOLS BENCHMARK 58 Handicap -800m



21 December 2024 - 16:49 Track Rating: Good 3, Weather: Fine, Rail Position: +5m Entire

| Section | Overall | 600m | 400m | 200m | | | | | |
|------------------------|--------------------------|--------------------------|--------------------------|--------------------------|--|--|--|--|--|
| Section Times | 0:45.75 [5] (0:13.41) | 0:32.34 [6] (0:10.29) | 0:22.05 [6] (0:10.68) | 0:11.37 [5] (0:11.37) | | | | | |
| Average Speed [km/h] | 53.9 | 70.3 | 67.4 | 63.4 | | | | | |
| Top Speed [km/h] | 71.4 | 72.0 | 68.7 | 65.5 | | | | | |
| Avg. Dist. to Rail [m] | 8.1 | 1.7 | 1.8 | 5.5 | | | | | |
| Avg. Stride Freq. [Hz] | 2.3 | 2.5 | 2.5 | 2.4 | | | | | |
| Avg. Stride Length [m] | 6.4 | 7.7 | 7.5 | 7.4 | | | | | |





Report Created: Sat 21 December 2024 17:11 GMT+10

[] Ranking at each section and finish

-:--- No data available at this section

NA No data available



Page 7/14

| 1 | |
|---|--|
| | |

| Horse/Jockey Name | Suniki |
|--------------------------------|----------------|
| Final Rank | 6 |
| Fastest Section Time (Section) | 0:10.21 (600m) |
| Top Speed [km/h] (Section) | 72.2 (600m) |
| Race State | Finished |
| | |

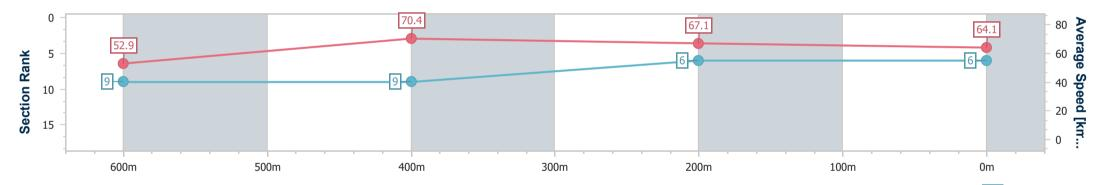


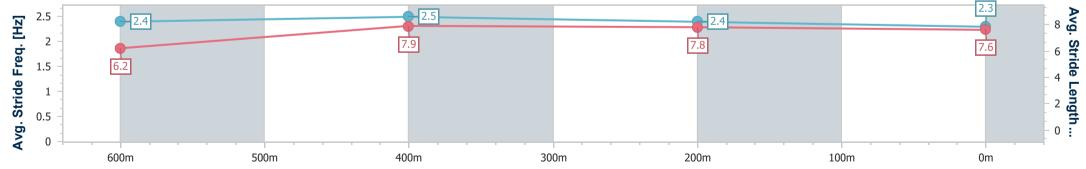
Race 7: BARRIER REEF POOLS BENCHMARK 58 Handicap -800m



21 December 2024 - 16:49 Track Rating: Good 3, Weather: Fine, Rail Position: +5m Entire

| Section | Overall | 600m | 400m | 200m | | | | | |
|------------------------|--------------------------|--------------------------|--------------------------|--------------------------|--|--|--|--|--|
| Section Times | 0:45.77 [6] (0:13.66) | 0:32.11 [9] (0:10.21) | 0:21.90 [9] (0:10.66) | 0:11.24 [6] (0:11.24) | | | | | |
| Average Speed [km/h] | 52.9 | 70.4 | 67.1 | 64.1 | | | | | |
| Top Speed [km/h] | 71.9 | 72.2 | 68.7 | 67.0 | | | | | |
| Avg. Dist. to Rail [m] | 3.9 | 0.3 | 1.5 | 1.2 | | | | | |
| Avg. Stride Freq. [Hz] | 2.4 | 2.5 | 2.4 | 2.3 | | | | | |
| Avg. Stride Length [m] | 6.2 | 7.9 | 7.8 | 7.6 | | | | | |





Report Created: Sat 21 December 2024 17:11 GMT+10

[] Ranking at each section and finish

-:--- No data available at this section

NA No data available



Page 8/14

| Horse/Jockey Name | Freakshake |
|--------------------------------|----------------|
| Final Rank | 7 |
| Fastest Section Time (Section) | 0:10.35 (600m) |
| Top Speed [km/h] (Section) | 71.4 (600m) |
| Race State | Finished |



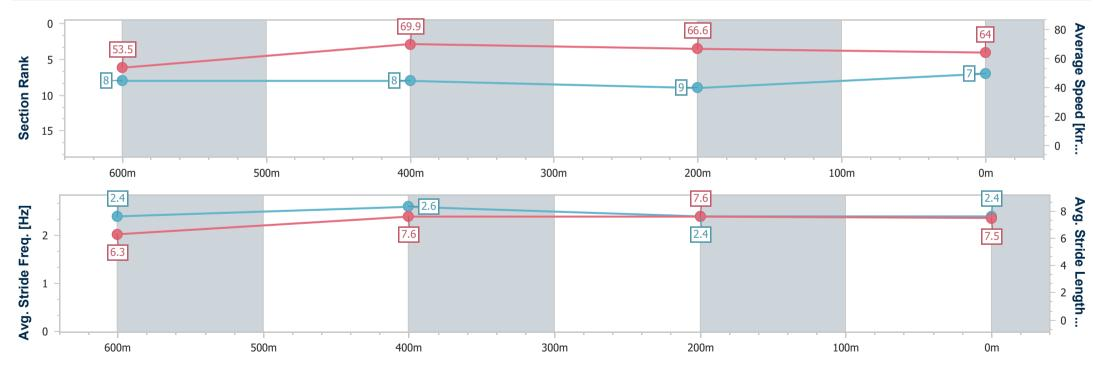
Ipswich QLD Professional

Race 7: BARRIER REEF POOLS BENCHMARK 58 Handicap -800m



Track Rating: Good 3, Weather: Fine, Rail Position: +5m Entire

| Section | Overall | 600m | 400m | 200m | | | | | |
|------------------------|--------------------------|--------------------------|--------------------------|--------------------------|--|--|--|--|--|
| Section Times | 0:45.98 [7] (0:13.49) | 0:32.49 [8] (0:10.35) | 0:22.14 [8] (0:10.91) | 0:11.23 [9] (0:11.23) | | | | | |
| Average Speed [km/h] | 53.5 | 69.9 | 66.6 | 64.0 | | | | | |
| Top Speed [km/h] | 70.9 | 71.4 | 67.8 | 66.7 | | | | | |
| Avg. Dist. to Rail [m] | 9.4 | 2.8 | 2.2 | 5.4 | | | | | |
| Avg. Stride Freq. [Hz] | 2.4 | 2.6 | 2.4 | 2.4 | | | | | |
| Avg. Stride Length [m] | 6.3 | 7.6 | 7.6 | 7.5 | | | | | |



Report Created: Sat 21 December 2024 17:11 GMT+10

Ranking at each section and finish 11

No data available at this section -0----

NA No data available



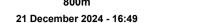
Page 9/14

| Horse/Jockey Name | The Power Of One |
|--------------------------------|------------------|
| Final Rank | 8 |
| Fastest Section Time (Section) | 0:10.33 (600m) |
| Top Speed [km/h] (Section) | 71.9 (600m) |
| Race State | Finished |



Ipswich QLD Professional

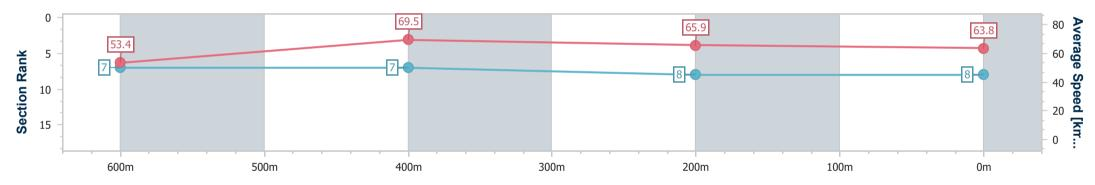
Race 7: BARRIER REEF POOLS BENCHMARK 58 Handicap -800m

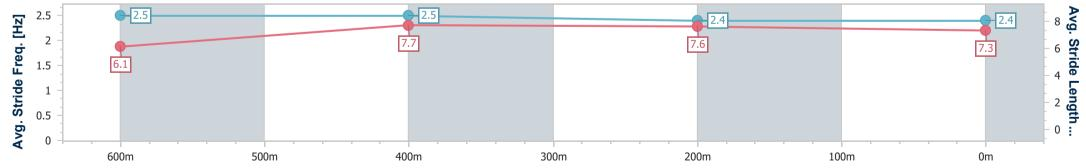




Track Rating: Good 3, Weather: Fine, Rail Position: +5m Entire

| Section | Overall | 600m | 400m | 200m | | | | | |
|------------------------|--------------------------|--------------------------|--------------------------|--------------------------|--|--|--|--|--|
| Section Times | 0:46.01 [8] (0:13.47) | 0:32.54 [7] (0:10.33) | 0:22.21 [7] (0:10.94) | 0:11.27 [8] (0:11.27) | | | | | |
| Average Speed [km/h] | 53.4 | 69.5 | 65.9 | 63.8 | | | | | |
| Top Speed [km/h] | 71.5 | 71.9 | 67.2 | 66.6 | | | | | |
| Avg. Dist. to Rail [m] | 3.9 | 0.5 | 1.0 | 1.8 | | | | | |
| Avg. Stride Freq. [Hz] | 2.5 | 2.5 | 2.4 | 2.4 | | | | | |
| Avg. Stride Length [m] | 6.1 | 7.7 | 7.6 | 7.3 | | | | | |





Report Created: Sat 21 December 2024 17:11 GMT+10

Ranking at each section and finish 11

No data available at this section -0----

NA No data available

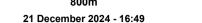


Page 10/14

| Horse/Jockey Name | I Am Thor |
|--------------------------------|----------------|
| Final Rank | 9 |
| Fastest Section Time (Section) | 0:10.26 (600m) |
| Top Speed [km/h] (Section) | 71.9 (600m) |
| Race State | Finished |
| | |



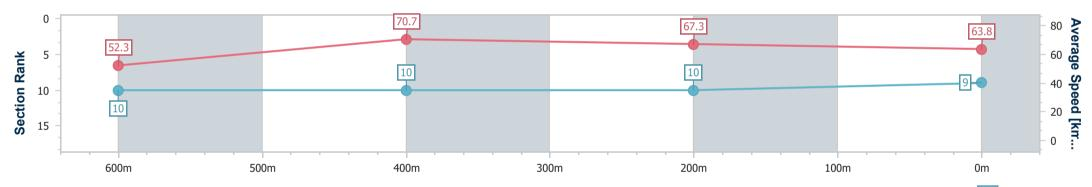
Race 7: BARRIER REEF POOLS BENCHMARK 58 Handicap -800m

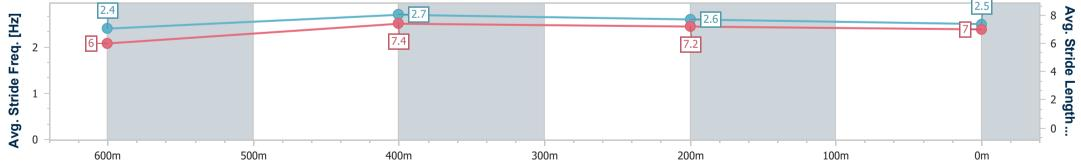




Track Rating: Good 3, Weather: Fine, Rail Position: +5m Entire

| Section | Overall | 600m | 400m | 200m | | | | |
|------------------------|--------------------------|---------------------------|---------------------------|---------------------------|--|--|--|--|
| Section Times | 0:46.05 [9] (0:13.75) | 0:32.30 [10] (0:10.26) | 0:22.04 [10] (0:10.77) | 0:11.27 [10] (0:11.27) | | | | |
| Average Speed [km/h] | 52.3 | 70.7 | 67.3 | 63.8 | | | | |
| Top Speed [km/h] | 71.5 | 71.9 | 69.0 | 66.1 | | | | |
| Avg. Dist. to Rail [m] | 4.6 | 1.4 | 3.4 | 7.0 | | | | |
| Avg. Stride Freq. [Hz] | 2.4 | 2.7 | 2.6 | 2.5 | | | | |
| Avg. Stride Length [m] | 6.0 | 7.4 | 7.2 | 7.0 | | | | |





Report Created: Sat 21 December 2024 17:11 GMT+10

[] Ranking at each section and finish

-:--.- No data available at this section

NA No data available



Page 11/14

| Horse/Jockey Name | The Bell Jar |
|--------------------------------|----------------|
| Final Rank | 10 |
| Fastest Section Time (Section) | 0:10.35 (600m) |
| Top Speed [km/h] (Section) | 71.1 (600m) |
| Race State | Finished |
| | |



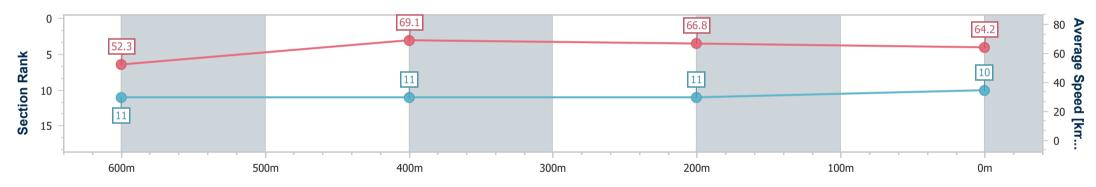
Ipswich QLD Professional Race 7: BARRIER REEF POOLS BENCHMARK 58 Handicap -

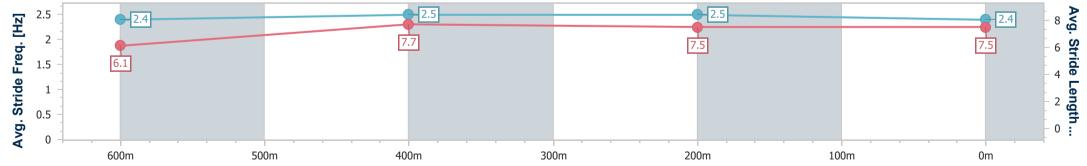
800m



21 December 2024 - 16:49 Track Rating: Good 3, Weather: Fine, Rail Position: +5m Entire

| Section | Overall | 600m | 400m | 200m | | | | | |
|------------------------|---------------------------|---------------------------|---------------------------|---------------------------|--|--|--|--|--|
| Section Times | 0:46.06 [10] (0:13.79) | 0:32.27 [11] (0:10.35) | 0:21.92 [11] (0:10.70) | 0:11.22 [11] (0:11.22) | | | | | |
| Average Speed [km/h] | 52.3 | 69.1 | 66.8 | 64.2 | | | | | |
| Top Speed [km/h] | 70.6 | 71.1 | 68.4 | 66.5 | | | | | |
| Avg. Dist. to Rail [m] | 0.9 | 1.7 | 1.5 | 0.3 | | | | | |
| Avg. Stride Freq. [Hz] | 2.4 | 2.5 | 2.5 | 2.4 | | | | | |
| Avg. Stride Length [m] | 6.1 | 7.7 | 7.5 | 7.5 | | | | | |





Report Created: Sat 21 December 2024 17:11 GMT+10

[] Ranking at each section and finish

-:--- No data available at this section

NA No data available



Page 12/14

| Horse/Jockey Name | Viking Valour |
|--------------------------------|----------------|
| Final Rank | 11 |
| Fastest Section Time (Section) | 0:10.43 (600m) |
| Top Speed [km/h] (Section) | 70.6 (600m) |
| Race State | Finished |



Ipswich QLD Professional

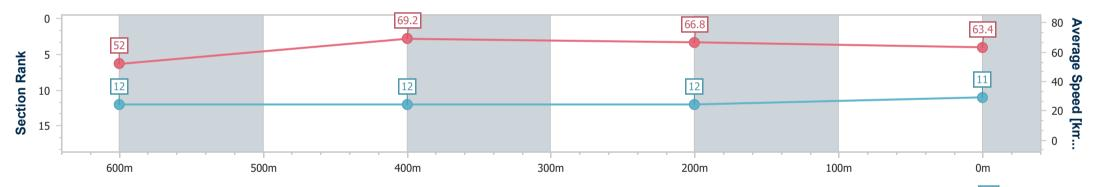
Race 7: BARRIER REEF POOLS BENCHMARK 58 Handicap -800m

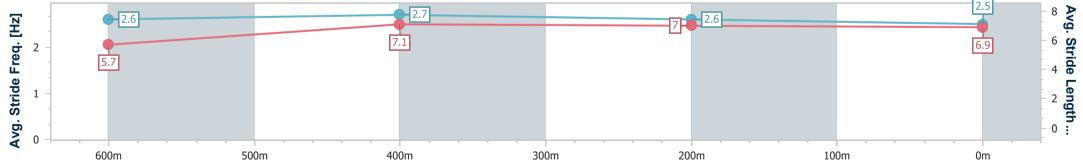




Track Rating: Good 3, Weather: Fine, Rail Position: +5m Entire

| Section | Overall | 600m | 400m | 200m | | | | | |
|------------------------|---------------------------|---------------------------|---------------------------|---------------------------|--|--|--|--|--|
| Section Times | 0:46.38 [11] (0:13.83) | 0:32.55 [12] (0:10.43) | 0:22.12 [12] (0:10.79) | 0:11.33 [12] (0:11.33) | | | | | |
| Average Speed [km/h] | 52.0 | 69.2 | 66.8 | 63.4 | | | | | |
| Top Speed [km/h] | 69.6 | 70.6 | 67.4 | 65.8 | | | | | |
| Avg. Dist. to Rail [m] | 6.0 | 1.2 | 1.5 | 5.4 | | | | | |
| Avg. Stride Freq. [Hz] | 2.6 | 2.7 | 2.6 | 2.5 | | | | | |
| Avg. Stride Length [m] | 5.7 | 7.1 | 7.0 | 6.9 | | | | | |





Report Created: Sat 21 December 2024 17:11 GMT+10

Ranking at each section and finish 11

No data available at this section -0----

NA No data available



Page 13/14

Т

| Horse/Jockey Name | Princess Marian |
|--------------------------------|-----------------|
| Final Rank | 12 |
| Fastest Section Time (Section) | 0:10.31 (600m) |
| Top Speed [km/h] (Section) | 71.3 (600m) |
| Race State | Finished |
| | |



Ipswich QLD Professional

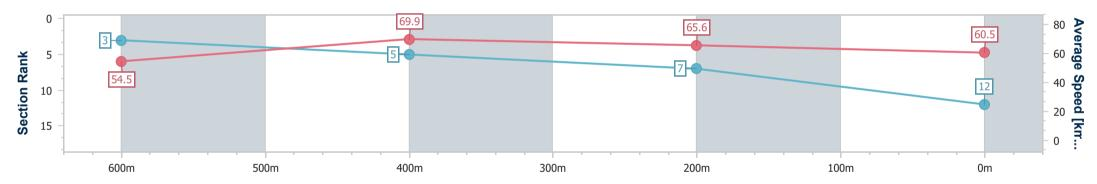
Race 7: BARRIER REEF POOLS BENCHMARK 58 Handicap - 800m

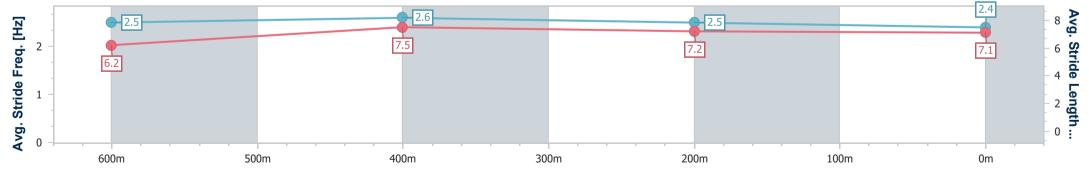




Track Rating: Good 3, Weather: Fine, Rail Position: +5m Entire

| Section | Overall | 600m | 400m | 200m | | | | |
|------------------------|---------------------------|--------------------------|--------------------------|--------------------------|--|--|--|--|
| Section Times | 0:46.47 [12] (0:13.24) | 0:33.23 [3] (0:10.31) | 0:22.92 [5] (0:11.04) | 0:11.88 [7] (0:11.88) | | | | |
| Average Speed [km/h] | 54.5 | 69.9 | 65.6 | 60.5 | | | | |
| Top Speed [km/h] | 71.2 | 71.3 | 67.2 | 64.0 | | | | |
| Avg. Dist. to Rail [m] | 7.1 | 1.2 | 2.1 | 3.7 | | | | |
| Avg. Stride Freq. [Hz] | 2.5 | 2.6 | 2.5 | 2.4 | | | | |
| Avg. Stride Length [m] | 6.2 | 7.5 | 7.2 | 7.1 | | | | |





Report Created: Sat 21 December 2024 17:11 GMT+10

[] Ranking at each section and finish

-:--- No data available at this section

NA No data available



Page 14/14



Ipswich QLD Professional Race 8: MERRY CHRISTMAS FROM ITC TEAM BENCHMARK 65 Handicap - 1100m 21 December 2024 - 17:24



Track Rating: Good 3, Weather: Fine, Rail Position: +5m Entire

| Section Field | | s | | | | Overall 1:03.91 (0:08.54) | 1000m 0:55.37 (0:10.67) | 800m 0:44.70 (0:10.52) | 600m 0:34.18 (0:11.05) | 400m 0:23.13 (0:11.39) | 200m 0:11.74 (0:11.74) | | Last 600m 0:34.18 | |
|------------------|-----|------------------|---------|---------------------|--------------------|---------------------------------|-------------------------------|------------------------------|------------------------------|------------------------------|------------------------------|---------|----------------------|---------------------------|
| Rank | TAE | 3 Horse/Jockey | Barrier | Top Speed [km/h] | Fastest Section | | | | | | | Margin | | Distance Travelled [m] |
| 1 | 2 | KEMI ZABI | 8 | 68.3 | 0:08.72 | 1:03.91 [1] | 0:55.19 [6] | 0:44.29 [8] | 0:33.63 [7] | 0:22.68 [7] | 0:11.50 [4] | 1:03.91 | 0:33.63 | |
| | | Anthony Allen | | 800m | Overall | (0:08.72) | (0:10.90) | (0:10.66) | (0:10.95) | (0:11.18) | (0:11.50) | | | |
| 2 | 1 | ACTION KING | 4 | 70.0 | 0:08.58 | 1:03.93 [2] | 0:55.35 [2] | 0:44.72 [1] | 0:34.20 [1] | 0:23.14 [2] | 0:11.76 [1] | 0.14L | 0:34.20 | -2 |
| | | Michael Cahill | | 800m | Overall | (0:08.58) | (0:10.63) | (0:10.52) | (0:11.06) | (0:11.38) | (0:11.76) | | | |
| 3 | 10 | SUJEED | 1 | 67.9 | 0:08.75 | 1:04.02 [3] | 0:55.27 [7] | 0:44.45 [7] | 0:33.68 [8] | 0:22.68 [8] | 0:11.45 [6] | 0.66L | 0:33.68 | -3 |
| | | Jace McMurray | | 1000m | Overall | (0:08.75) | (0:10.82) | (0:10.77) | (0:11.00) | (0:11.23) | (0:11.45) | | | |
| 4 | 14 | GOOD TIMES AGAIN | 3 | 68.7 | 0:08.65 | 1:04.10 [4] | 0:55.45 [5] | 0:44.79 [3] | 0:34.13 [4] | 0:23.07 [4] | 0:11.63 [5] | 1.1L | 0:34.13 | -2 |
| | | Jai Williams | | 1000m | Overall | (0:08.65) | (0:10.66) | (0:10.66) | (0:11.06) | (0:11.44) | (0:11.63) | | | |
| 5 | 13 | CLAIRVUE MOLLY | 5 | 68.7 | 0:08.75 | 1:04.13 [5] | 0:55.38 [8] | 0:44.58 [6] | 0:33.89 [6] | 0:23.00 [5] | 0:11.78 [3] | 1.3L | 0:33.89 | -4 |
| | | Justin Huxtable | | 1000m | Overall | (0:08.75) | (0:10.80) | (0:10.69) | (0:10.89) | (0:11.22) | (0:11.78) | | | |
| 6 | 5 | SELOUS | 9 | 68.6 | 0:08.92 | 1:04.15 [6] | 0:55.23 [9] | 0:44.43 [9] | 0:33.65 [9] | 0:22.64 [9] | 0:11.53 [7] | 1.4L | 0:33.65 | +3 |
| | | Corey Sutherland | | 1000m | Overall | (0:08.92) | (0:10.80) | (0:10.78) | (0:11.01) | (0:11.11) | (0:11.53) | | | |
| 7 | 11 | SURREAL ASCOT | 2 | 68.8 | 0:08.61 | 1:04.16 [7] | 0:55.55 [3] | 0:44.95 [2] | 0:34.37 [2] | 0:23.38 [1] | 0:11.99 [2] | 1.46L | 0:34.37 | -6 |
| | | Michael Murphy | | 1000m | Overall | (0:08.61) | (0:10.60) | (0:10.58) | (0:10.99) | (0:11.39) | (0:11.99) | | | |
| 8 | 16 | DEPUTIZE | 6 | 68.5 | 0:08.62 | 1:04.69 [8] | 0:56.07 [4] | 0:45.26 [5] | 0:34.64 [5] | 0:23.56 [6] | 0:12.00 [9] | 4.6L | 0:34.64 | +3 |
| | | Micheal Hellyer | | 800m | Overall | (0:08.62) | (0:10.81) | (0:10.62) | (0:11.08) | (0:11.56) | (0:12.00) | | | |
| 9 | 21 | ORSETTO | 7 | 69.2 | 0:08.54 | 1:05.12 [9] | 0:56.58 [1] | 0:45.80 [4] | 0:35.16 [3] | 0:24.10 [3] | 0:12.48 [8] | 7.12L | 0:35.16 | +3 |
| | | Luke Miller | | 800m | Overall | (0:08.54) | (0:10.78) | (0:10.64) | (0:11.06) | (0:11.62) | (0:12.48) | | | |

Scratched: Kwik Az Hell (#15), Miss Moneypenny (#17), Sibelius (#18), Vos Savant (#19), Albanjo (#20), Kwami (#3), Mr Encore (#4), Tokyo Sins (#6), Adalie (#7), Boomster (#8), Helikedempretty (#9), Encrypt

Report Created: Sat 21 December 2024 17:43 GMT (Note: Timing is based on position data)

[] Ranking at each section and finish

-:--- No data available at this section

NA No data available

SCN Saddle cloth number

DNF Did not finish

DNT Did not track



Page 1/10

| Kemi Zabi |
|-------------------|
| 1 |
| 0:08.72 (Overall) |
| 68.3 (800m) |
| Finished |
| |



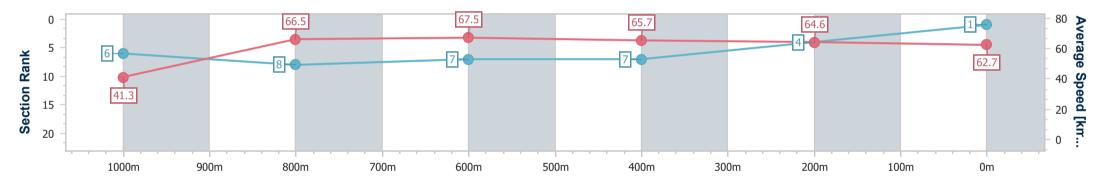
Race 8: MERRY CHRISTMAS FROM ITC TEAM BENCHMARK 65 Handicap - 1100m

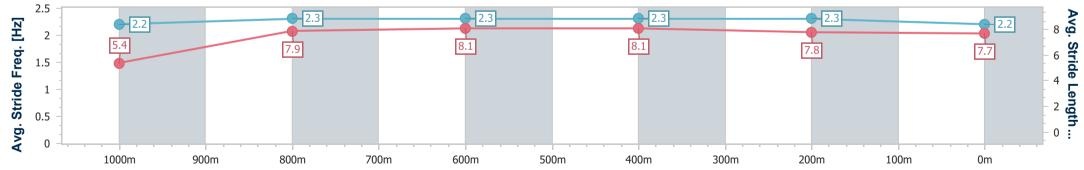


21 December 2024 - 17:24 Track Rating: Good 3, Weather: Fine, Rail Position: +5m Entire

| Section | Overall | 1000m | 800m | 600m | 400m | 200m | | | | |
|------------------------|--------------------------|--------------------------|--------------------------|--------------------------|--------------------------|--------------------------|--|--|--|--|
| Section Times | 1:03.91 [1] (0:08.72) | 0:55.19 [6] (0:10.90) | 0:44.29 [8] (0:10.66) | 0:33.63 [7] (0:10.95) | 0:22.68 [7] (0:11.18) | 0:11.50 [4] (0:11.50) | | | | |
| Average Speed [km/h] | 41.3 | 66.5 | 67.5 | 65.7 | 64.6 | 62.7 | | | | |
| Top Speed [km/h] | 62.7 | 67.6 | 68.3 | 66.7 | 65.5 | 64.0 | | | | |
| Avg. Dist. to Rail [m] | 8.7 | 3.0 | 0.4 | 0.3 | 2.3 | 3.7 | | | | |
| Avg. Stride Freq. [Hz] | 2.2 | 2.3 | 2.3 | 2.3 | 2.3 | 2.2 | | | | |
| Avg. Stride Length [m] | 5.4 | 7.9 | 8.1 | 8.1 | 7.8 | 7.7 | | | | |

RACING





Report Created: Sat 21 December 2024 17:43 GMT+10

[] Ranking at each section and finish

-:--- No data available at this section

NA No data available



Page 2/10

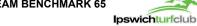
E

Т

| Horse/Jockey Name | Action King |
|--------------------------------|-------------------|
| Final Rank | 2 |
| Fastest Section Time (Section) | 0:08.58 (Overall) |
| Top Speed [km/h] (Section) | 70.0 (800m) |
| Race State | Finished |



Race 8: MERRY CHRISTMAS FROM ITC TEAM BENCHMARK 65 Handicap - 1100m

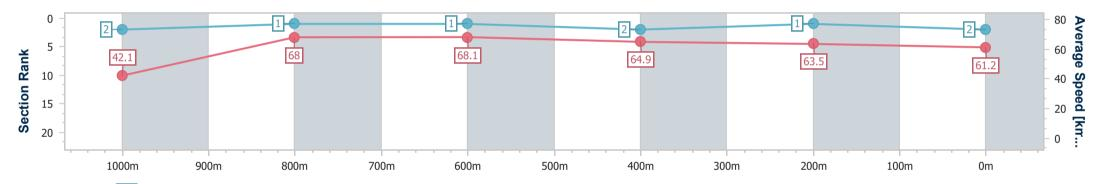


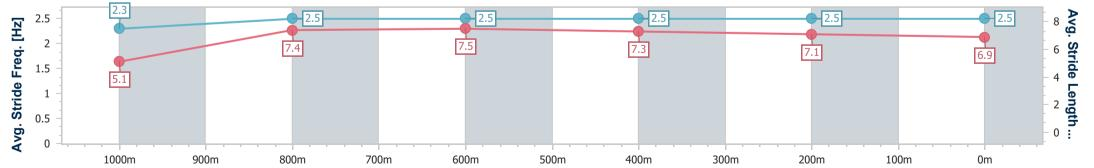
21 December 2024 - 17:24

Track Rating: Good 3, Weather: Fine, Rail Position: +5m Entire

| Section | Overall | 1000m | 800m | 600m | 400m | 200m | | | |
|------------------------|--------------------------|--------------------------|--------------------------|--------------------------|--------------------------|--------------------------|--|--|--|
| Section Times | 1:03.93 [2] (0:08.58) | 0:55.35 [2] (0:10.63) | 0:44.72 [1] (0:10.52) | 0:34.20 [1] (0:11.06) | 0:23.14 [2] (0:11.38) | 0:11.76 [1] (0:11.76) | | | |
| Average Speed [km/h] | 42.1 | 68.0 | 68.1 | 64.9 | 63.5 | 61.2 | | | |
| Top Speed [km/h] | 64.9 | 69.1 | 70.0 | 66.0 | 63.8 | 63.5 | | | |
| Avg. Dist. to Rail [m] | 4.8 | 1.1 | 0.7 | 0.6 | 0.4 | 1.5 | | | |
| Avg. Stride Freq. [Hz] | 2.3 | 2.5 | 2.5 | 2.5 | 2.5 | 2.5 | | | |
| Avg. Stride Length [m] | 5.1 | 7.4 | 7.5 | 7.3 | 7.1 | 6.9 | | | |

RACING





Report Created: Sat 21 December 2024 17:43 GMT+10

[] Ranking at each section and finish

-:--- No data available at this section

NA No data available



Page 3/10

| Sujeed |
|-------------------|
| 3 |
| 0:08.75 (Overall) |
| 67.9 (1000m) |
| Finished |
| |



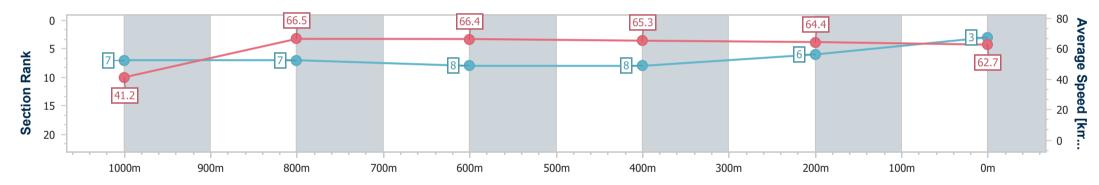
Race 8: MERRY CHRISTMAS FROM ITC TEAM BENCHMARK 65 Handicap - 1100m

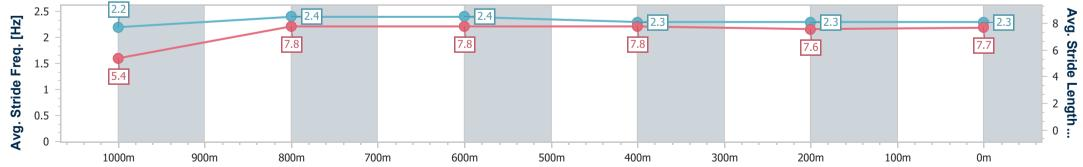


21 December 2024 - 17:24 Track Rating: Good 3, Weather: Fine, Rail Position: +5m Entire

| Section | Overall | 1000m | 800m | 600m | 400m | 200m | | | |
|------------------------|--------------------------|--------------------------|--------------------------|--------------------------|--------------------------|--------------------------|--|--|--|
| Section Times | 1:04.02 [3] (0:08.75) | 0:55.27 [7] (0:10.82) | 0:44.45 [7] (0:10.77) | 0:33.68 [8] (0:11.00) | 0:22.68 [8] (0:11.23) | 0:11.45 [6] (0:11.45) | | | |
| Average Speed [km/h] | 41.2 | 66.5 | 66.4 | 65.3 | 64.4 | 62.7 | | | |
| Top Speed [km/h] | 61.8 | 67.9 | 67.3 | 67.1 | 65.1 | 64.1 | | | |
| Avg. Dist. to Rail [m] | 2.8 | 0.6 | 1.2 | 1.0 | 1.7 | 1.7 | | | |
| Avg. Stride Freq. [Hz] | 2.2 | 2.4 | 2.4 | 2.3 | 2.3 | 2.3 | | | |
| Avg. Stride Length [m] | 5.4 | 7.8 | 7.8 | 7.8 | 7.6 | 7.7 | | | |

RACING





Report Created: Sat 21 December 2024 17:43 GMT+10

[] Ranking at each section and finish

-:--- No data available at this section

NA No data available

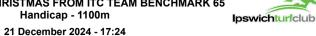


Page 4/10

| Horse/Jockey Name | Good Times Again |
|--------------------------------|-------------------|
| Final Rank | 4 |
| Fastest Section Time (Section) | 0:08.65 (Overall) |
| Top Speed [km/h] (Section) | 68.7 (1000m) |
| Race State | Finished |



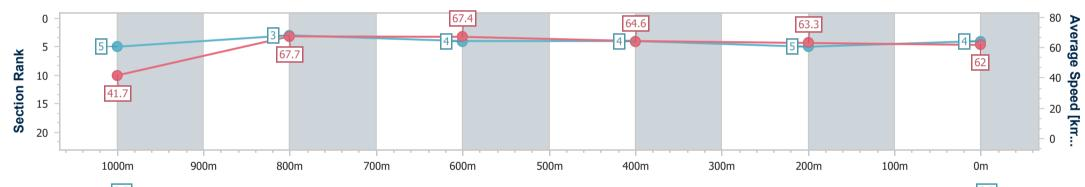
Race 8: MERRY CHRISTMAS FROM ITC TEAM BENCHMARK 65

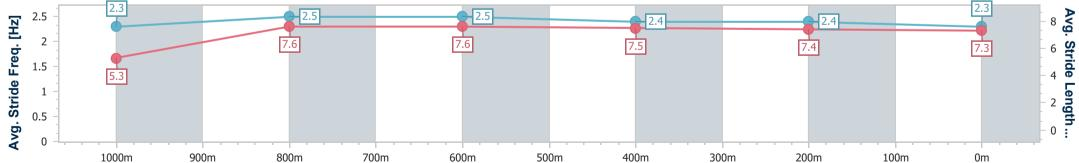


Track Rating: Good 3, Weather: Fine, Rail Position: +5m Entire

| Section | Overall | 1000m | 800m | 600m | 400m | 200m | | | | |
|------------------------|--------------------------|--------------------------|--------------------------|--------------------------|--------------------------|--------------------------|--|--|--|--|
| Section Times | 1:04.10 [4] (0:08.65) | 0:55.45 [5] (0:10.66) | 0:44.79 [3] (0:10.66) | 0:34.13 [4] (0:11.06) | 0:23.07 [4] (0:11.44) | 0:11.63 [5] (0:11.63) | | | | |
| Average Speed [km/h] | 41.7 | 67.7 | 67.4 | 64.6 | 63.3 | 62.0 | | | | |
| Top Speed [km/h] | 64.5 | 68.7 | 68.5 | 66.0 | 64.2 | 64.2 | | | | |
| Avg. Dist. to Rail [m] | 4.3 | 0.5 | 0.5 | 0.7 | 1.7 | 3.3 | | | | |
| Avg. Stride Freq. [Hz] | 2.3 | 2.5 | 2.5 | 2.4 | 2.4 | 2.3 | | | | |
| Avg. Stride Length [m] | 5.3 | 7.6 | 7.6 | 7.5 | 7.4 | 7.3 | | | | |

RACING





Report Created: Sat 21 December 2024 17:43 GMT+10

Ranking at each section and finish []

No data available at this section -0----

No data available NA



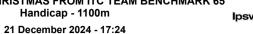
Page 5/10

|--|

| Clairvue Molly |
|-------------------|
| 5 |
| 0:08.75 (Overall) |
| 68.7 (1000m) |
| Finished |
| |



Race 8: MERRY CHRISTMAS FROM ITC TEAM BENCHMARK 65

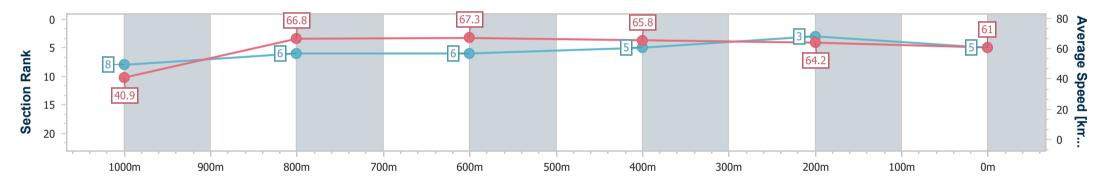


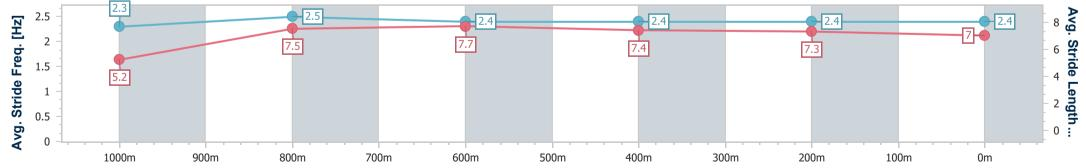


Track Rating: Good 3, Weather: Fine, Rail Position: +5m Entire

| Section | Overall | 1000m | 800m | 600m | 400m | 200m | | | | |
|------------------------|--------------------------|--------------------------|--------------------------|--------------------------|--------------------------|--------------------------|--|--|--|--|
| Section Times | 1:04.13 [5] (0:08.75) | 0:55.38 [8] (0:10.80) | 0:44.58 [6] (0:10.69) | 0:33.89 [6] (0:10.89) | 0:23.00 [5] (0:11.22) | 0:11.78 [3] (0:11.78) | | | | |
| Average Speed [km/h] | 40.9 | 66.8 | 67.3 | 65.8 | 64.2 | 61.0 | | | | |
| Top Speed [km/h] | 61.3 | 68.7 | 68.2 | 67.1 | 64.9 | 62.6 | | | | |
| Avg. Dist. to Rail [m] | 6.7 | 0.8 | 0.4 | 1.5 | 0.6 | 0.7 | | | | |
| Avg. Stride Freq. [Hz] | 2.3 | 2.5 | 2.4 | 2.4 | 2.4 | 2.4 | | | | |
| Avg. Stride Length [m] | 5.2 | 7.5 | 7.7 | 7.4 | 7.3 | 7.0 | | | | |

RACING





Report Created: Sat 21 December 2024 17:43 GMT+10

[] Ranking at each section and finish

-:--- No data available at this section

NA No data available



Page 6/10

| Horse/Jockey Name | Selous |
|--------------------------------|-------------------|
| Final Rank | 6 |
| Fastest Section Time (Section) | 0:08.92 (Overall) |
| Top Speed [km/h] (Section) | 68.6 (1000m) |
| Race State | Finished |



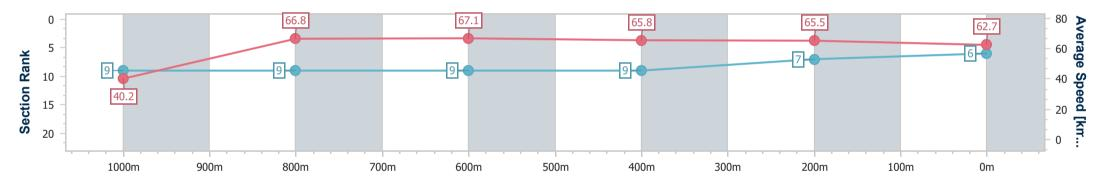
Race 8: MERRY CHRISTMAS FROM ITC TEAM BENCHMARK 65 Handicap - 1100m

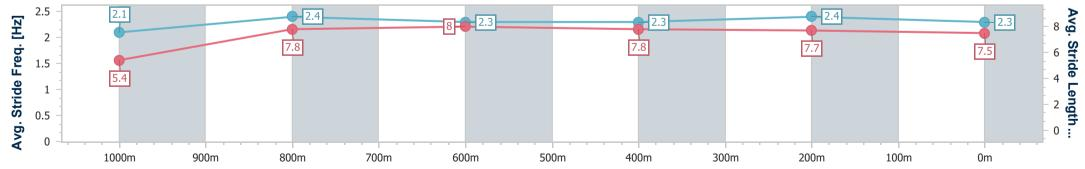


21 December 2024 - 17:24 Track Rating: Good 3, Weather: Fine, Rail Position: +5m Entire

| Section | Overall | 1000m | 800m | 600m | 400m | 200m | | | |
|------------------------|--------------------------|--------------------------|--------------------------|--------------------------|--------------------------|--------------------------|--|--|--|
| Section Times | 1:04.15 [6] (0:08.92) | 0:55.23 [9] (0:10.80) | 0:44.43 [9] (0:10.78) | 0:33.65 [9] (0:11.01) | 0:22.64 [9] (0:11.11) | 0:11.53 [7] (0:11.53) | | | |
| Average Speed [km/h] | 40.2 | 66.8 | 67.1 | 65.8 | 65.5 | 62.7 | | | |
| Top Speed [km/h] | 63.1 | 68.6 | 68.0 | 68.1 | 66.5 | 66.5 | | | |
| Avg. Dist. to Rail [m] | 9.1 | 1.6 | 0.5 | 1.5 | 3.7 | 5.5 | | | |
| Avg. Stride Freq. [Hz] | 2.1 | 2.4 | 2.3 | 2.3 | 2.4 | 2.3 | | | |
| Avg. Stride Length [m] | 5.4 | 7.8 | 8.0 | 7.8 | 7.7 | 7.5 | | | |

RACING





Report Created: Sat 21 December 2024 17:43 GMT+10

[] Ranking at each section and finish

-:--- No data available at this section

NA No data available



Page 7/10

| Horse/Jockey Name | Surreal Ascot |
|--------------------------------|-------------------|
| Final Rank | 7 |
| Fastest Section Time (Section) | 0:08.61 (Overall) |
| Top Speed [km/h] (Section) | 68.8 (1000m) |
| Race State | Finished |



Race 8: MERRY CHRISTMAS FROM ITC TEAM BENCHMARK 65

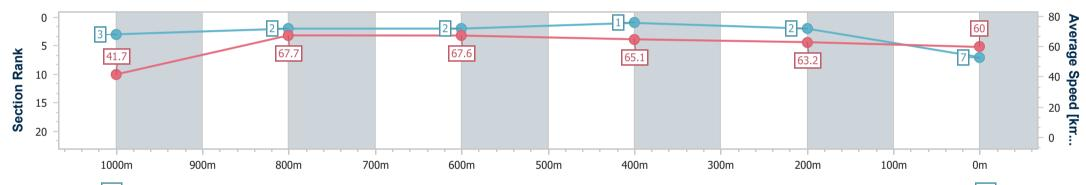


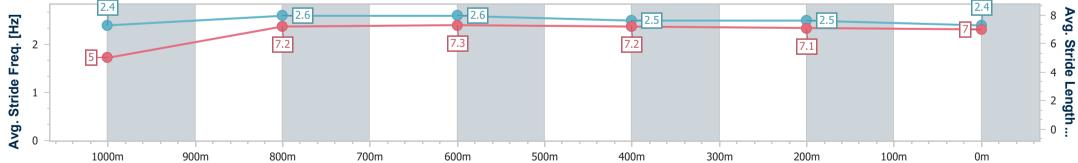
Handicap - 1100m

21 December 2024 - 17:24 Track Rating: Good 3, Weather: Fine, Rail Position: +5m Entire

| Section | Overall | 1000m | 800m | 600m | 400m | 200m | | | | |
|------------------------|--------------------------|--------------------------|--------------------------|--------------------------|--------------------------|--------------------------|--|--|--|--|
| Section Times | 1:04.16 [7] (0:08.61) | 0:55.55 [3] (0:10.60) | 0:44.95 [2] (0:10.58) | 0:34.37 [2] (0:10.99) | 0:23.38 [1] (0:11.39) | 0:11.99 [2] (0:11.99) | | | | |
| Average Speed [km/h] | 41.7 | 67.7 | 67.6 | 65.1 | 63.2 | 60.0 | | | | |
| Top Speed [km/h] | 65.5 | 68.8 | 68.6 | 66.3 | 64.2 | 62.4 | | | | |
| Avg. Dist. to Rail [m] | 2.6 | 1.1 | 2.2 | 1.8 | 0.5 | 0.5 | | | | |
| Avg. Stride Freq. [Hz] | 2.4 | 2.6 | 2.6 | 2.5 | 2.5 | 2.4 | | | | |
| Avg. Stride Length [m] | 5.0 | 7.2 | 7.3 | 7.2 | 7.1 | 7.0 | | | | |

RACING





Report Created: Sat 21 December 2024 17:43 GMT+10

[] Ranking at each section and finish

No data available at this section -0----

No data available NA



Page 8/10

| Horse/Jockey Name | Deputize |
|--------------------------------|-------------------|
| Final Rank | 8 |
| Fastest Section Time (Section) | 0:08.62 (Overall) |
| Top Speed [km/h] (Section) | 68.5 (800m) |
| Race State | Finished |



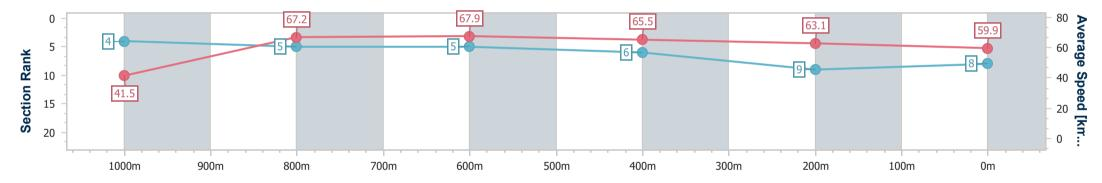
Race 8: MERRY CHRISTMAS FROM ITC TEAM BENCHMARK 65 Handicap - 1100m

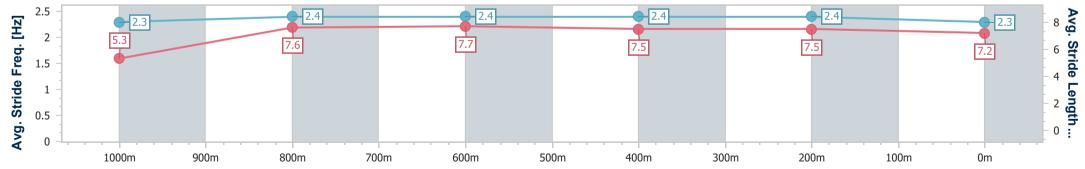


21 December 2024 - 17:24 Track Rating: Good 3, Weather: Fine, Rail Position: +5m Entire

| Section | Overall | 1000m | 800m | 600m | 400m | 200m |
|------------------------|--------------------------|--------------------------|--------------------------|--------------------------|--------------------------|--------------------------|
| Section Times | 1:04.69 [8] (0:08.62) | 0:56.07 [4] (0:10.81) | 0:45.26 [5] (0:10.62) | 0:34.64 [5] (0:11.08) | 0:23.56 [6] (0:11.56) | 0:12.00 [9] (0:12.00) |
| Average Speed [km/h] | 41.5 | 67.2 | 67.9 | 65.5 | 63.1 | 59.9 |
| Top Speed [km/h] | 65.3 | 68.2 | 68.5 | 67.4 | 63.8 | 63.4 |
| Avg. Dist. to Rail [m] | 7.8 | 2.8 | 0.6 | 1.4 | 4.7 | 6.9 |
| Avg. Stride Freq. [Hz] | 2.3 | 2.4 | 2.4 | 2.4 | 2.4 | 2.3 |
| Avg. Stride Length [m] | 5.3 | 7.6 | 7.7 | 7.5 | 7.5 | 7.2 |

RACING





Report Created: Sat 21 December 2024 17:43 GMT+10

[] Ranking at each section and finish

No data available at this section -0----

No data available NA



Page 9/10

| Horse/Jockey Name | Orsetto |
|--------------------------------|-------------------|
| Final Rank | 9 |
| Fastest Section Time (Section) | 0:08.54 (Overall) |
| Гор Speed [km/h] (Section) | 69.2 (800m) |
| Race State | Finished |



Race 8: MERRY CHRISTMAS FROM ITC TEAM BENCHMARK 65

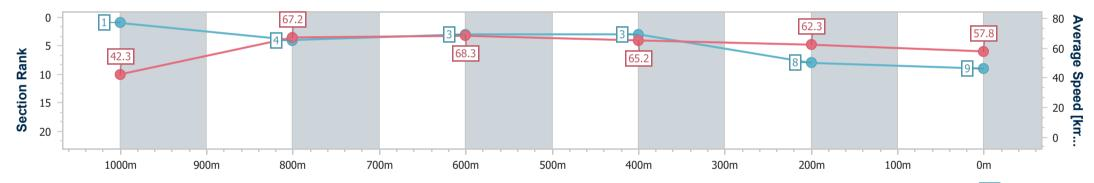


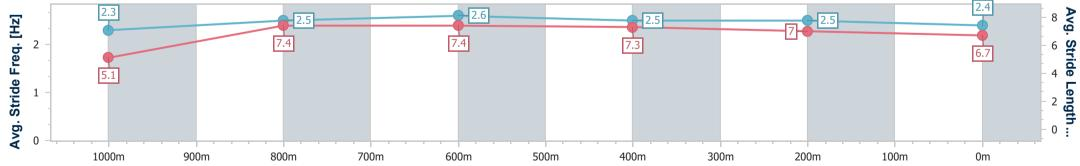
Handicap - 1100m

21 December 2024 - 17:24 Track Rating: Good 3, Weather: Fine, Rail Position: +5m Entire

| Section | Overall | 1000m | 800m | 600m | 400m | 200m | | | | |
|------------------------|--------------------------|--------------------------|--------------------------|--------------------------|--------------------------|--------------------------|--|--|--|--|
| Section Times | 1:05.12 [9] (0:08.54) | 0:56.58 [1] (0:10.78) | 0:45.80 [4] (0:10.64) | 0:35.16 [3] (0:11.06) | 0:24.10 [3] (0:11.62) | 0:12.48 [8] (0:12.48) | | | | |
| Average Speed [km/h] | 42.3 | 67.2 | 68.3 | 65.2 | 62.3 | 57.8 | | | | |
| Top Speed [km/h] | 63.2 | 68.6 | 69.2 | 67.8 | 63.4 | 61.4 | | | | |
| Avg. Dist. to Rail [m] | 7.4 | 3.5 | 1.8 | 0.8 | 3.4 | 6.0 | | | | |
| Avg. Stride Freq. [Hz] | 2.3 | 2.5 | 2.6 | 2.5 | 2.5 | 2.4 | | | | |
| Avg. Stride Length [m] | 5.1 | 7.4 | 7.4 | 7.3 | 7.0 | 6.7 | | | | |

RACING





Report Created: Sat 21 December 2024 17:43 GMT+10

[] Ranking at each section and finish

No data available at this section -0----

No data available NA



Page 10/10