

Race 1: Wedrat Chartered Accountants Class 2 Plate - 1500m

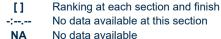
17 December 2024 - 13:33



Track Rating: Good 4, Weather: Fine, Rail Position: +1m 1050m-300m, +0m Remainder

Section Field		s				Overall 1:29.11 (0:08.57)	1400m 1:20.54 (0:11.25)	1200m 1:09.29 (0:11.33)	1000m 0:57.96 (0:11.09)	800m 0:46.87 (0:10.84)	600m 0:36.03 (0:12.16)	400m 0:23.87 (0:11.83)	Last 600m 0:36.03	
Rank	TAE	B Horse/Jockey	Barrier	Top Speed [km/h]	Fastest Section									Distance Travelled [m]
1	1	CANDLELIT	4	65.5	0:08.92	1:29.11 [1]	1:20.19 [3]	1:08.95 [4]	0:57.68 [4]	0:46.30 [4]	0:35.21 [4]	0:23.78 [3]	0:35.21	
		Jackson Murphy		1400m	Overall	(0:08.92)	(0:11.24)	(0:11.27)	(0:11.38)	(0:11.09)	(0:11.43)	(0:11.74)		
2	2	KING'S HALO	5	67.0	0:08.94	1:29.18 [2]	1:20.24 [4]	1:08.88 [6]	0:57.47 [6]	0:46.10 [6]	0:35.13 [5]	0:23.60 [5]	0:35.13	+5
		Ryan Wiggins		800m	Overall	(0:08.94)	(0:11.36)	(0:11.41)	(0:11.37)	(0:10.97)	(0:11.53)	(0:11.71)		
3	6	WONG WAY	3	65.6	0:08.57	1:30.03 [3]	1:21.46 [1]	1:10.21 [1]	0:58.85 [2]	0:47.58 [3]	0:36.46 [3]	0:24.79 [1]	0:36.46	+2
		Wanderson D'Avila		800m	Overall	(0:08.57)	(0:11.25)	(0:11.36)	(0:11.27)	(0:11.12)	(0:11.67)	(0:12.01)		
4	4	MERRY OLD SOUL	6	66.6	0:09.01	1:30.19 [4]	1:21.18 [5]	1:10.12 [3]	0:59.01 [3]	0:47.78 [2]	0:36.68 [2]	0:24.83 [4]	0:36.68	+6
		Isabella Teh		1200m	Overall	(0:09.01)	(0:11.06)	(0:11.11)	(0:11.23)	(0:11.10)	(0:11.85)	(0:12.22)		
5	3	IGNACIO	2	67.5	0:08.72	1:30.29 [5]	1:21.57 [2]	1:10.43 [2]	0:59.14 [1]	0:48.05 [1]	0:37.21 [1]	0:24.98 [2]	0:37.21	+8
		Pietro Romeo		800m	Overall	(0:08.72)	(0:11.14)	(0:11.29)	(0:11.09)	(0:10.84)	(0:12.23)	(0:12.35)		
6	5	OLD SALT	1	66.7	0:09.04	1:31.16 [6]	1:22.12 [6]	1:10.97 [5]	0:59.65 [5]	0:48.24 [5]	0:37.08 [6]	0:25.36 [6]	0:37.08	+1
		Chelsea Jokic		1400m	Overall	(0:09.04)	(0:11.15)	(0:11.32)	(0:11.41)	(0:11.16)	(0:11.72)	(0:12.26)		

Report Created: Tue 17 December 2024 13:55 GMT (Note: Timing is based on position data)



NA

SCN Saddle cloth number Did not finish

DNF DNT Did not track





Race 1: Wedrat Chartered Accountants Class 2 Plate - 1500m

17 December 2024 - 13:33



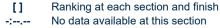
Track Rating: Good 4, Weather: Fine, Rail Position: +1m 1050m-300m, +0m Remainder

 Section
 200m
 Last 600m

 Field Times
 0:12.04 (0:12.04)
 0:36.03

						(0112101)			
Rank	TAE	3 Horse/Jockey	Barrier	Top Speed [km/h]	Fastest Section		Margin		Distance Travelled [m]
1	1	CANDLELIT	4	65.5	0:08.92	0:12.04 [1]	1:29.11	0:35.21	
		Jackson Murphy		1400m	Overall	(0:12.04)			
2	2	KING'S HALO	5	67.0	0:08.94	0:11.89 [3]	0.38L	0:35.13	+5
		Ryan Wiggins		800m	Overall	(0:11.89)			
3	6	WONG WAY	3	65.6	0:08.57	0:12.78 [2]	5.37L	0:36.46	+2
		Wanderson D'Avila		800m	Overall	(0:12.78)			
4	4	MERRY OLD SOUL	6	66.6	0:09.01	0:12.61 [4]	6.33L	0:36.68	+6
		Isabella Teh		1200m	Overall	(0:12.61)			
5	3	IGNACIO	2	67.5	0:08.72	0:12.63 [5]	6.91L	0:37.21	+8
		Pietro Romeo		800m	Overall	(0:12.63)			
6	5	OLD SALT	1	66.7	0:09.04	0:13.10 [6]	12.02L	0:37.08	+1
		Chelsea Jokic		1400m	Overall	(0:13.10)			

Report Created: Tue 17 December 2024 13:55 GMT (Note: Timing is based on position data)



NA

No data available

SCN Saddle cloth number
DNF Did not finish
DNT Did not track





Horse/Jockey Name	Candlelit
Final Rank	1
Fastest Section Time (Section)	0:08.92 (Overall)
Top Speed [km/h] (Section)	65.5 (1400m)
Race State	Finished



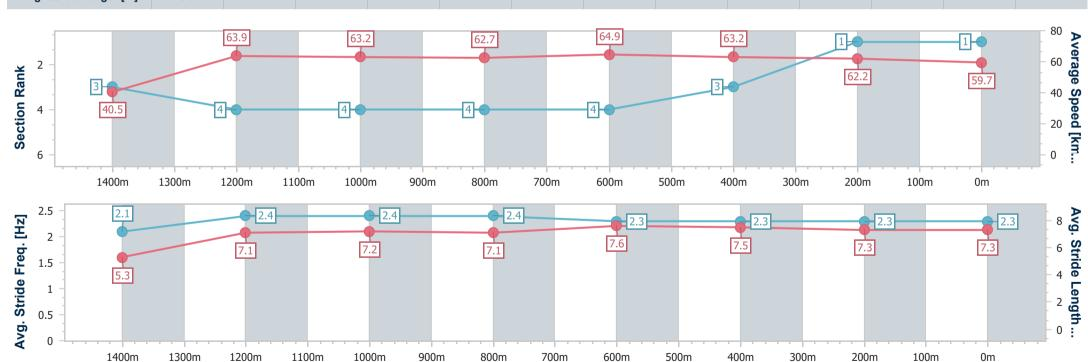
Race 1: Wedrat Chartered Accountants Class 2 Plate - 1500m



17 December 2024 - 13:33

Track Rating: Good 4, Weather: Fine, Rail Position: +1m 1050m-300m, +0m Remainder

Section	Overall	1400m	1200m	1000m	800m	600m	400m	200m			
Section Times	1:29.11 [1] (0:08.92)	1:20.19 [3] (0:11.24)	1:08.95 [4] (0:11.27)	0:57.68 [4] (0:11.38)	0:46.30 [4] (0:11.09)	0:35.21 [4] (0:11.43)	0:23.78 [3] (0:11.74)	0:12.04 [1] (0:12.04)			
Average Speed [km/h]	40.5	63.9	63.2	62.7	64.9	63.2	62.2	59.7			
Top Speed [km/h]	60.4	65.5	64.2	64.7	65.3	64.1	64.0	61.2			
Avg. Dist. to Rail [m]	3.7	1.6	2.9	1.2	0.6	1.0	6.1	7.0			
Avg. Stride Freq. [Hz]	2.1	2.4	2.4	2.4	2.3	2.3	2.3	2.3			
Avg. Stride Length [m]	5.3	7.1	7.2	7.1	7.6	7.5	7.3	7.3			



Report Created: Tue 17 December 2024 13:55 GMT+10

[] Ranking at each section and finish

-:--- No data available at this section

NA No data available



Page 3/8



Horse/Jockey Name	King's Halo
Final Rank	2
Fastest Section Time (Section)	0:08.94 (Overall)
Top Speed [km/h] (Section)	67.0 (800m)
Race State	Finished



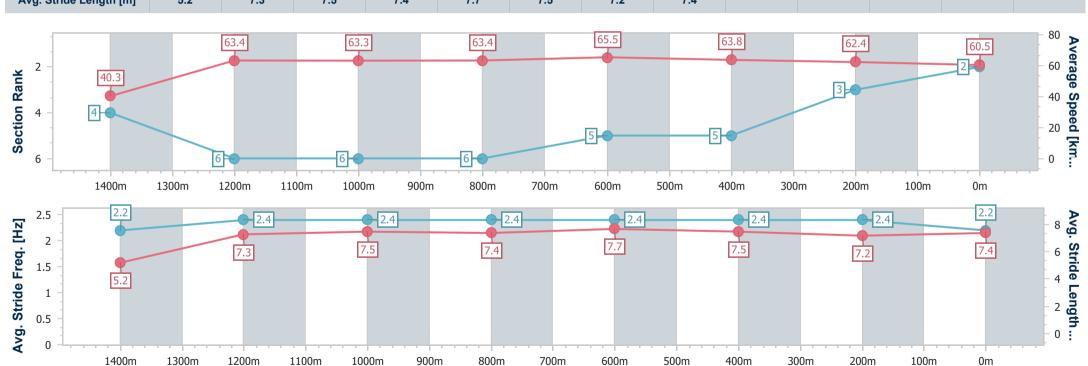
Race 1: Wedrat Chartered Accountants Class 2 Plate - 1500m



17 December 2024 - 13:33

Track Rating: Good 4, Weather: Fine, Rail Position: +1m 1050m-300m, +0m Remainder

Section	Overall	1400m	1200m	1000m	800m	600m	400m	200m			
Section Times	1:29.18 [2] (0:08.94)	1:20.24 [4] (0:11.36)	1:08.88 [6] (0:11.41)	0:57.47 [6] (0:11.37)	0:46.10 [6] (0:10.97)	0:35.13 [5] (0:11.53)	0:23.60 [5] (0:11.71)	0:11.89 [3] (0:11.89)			
Average Speed [km/h]	40.3	63.4	63.3	63.4	65.5	63.8	62.4	60.5			
Top Speed [km/h]	59.9	66.3	65.0	65.6	67.0	65.4	63.6	62.6			
Avg. Dist. to Rail [m]	3.4	0.5	1.0	1.0	1.2	3.0	6.3	6.2			
Avg. Stride Freq. [Hz]	2.2	2.4	2.4	2.4	2.4	2.4	2.4	2.2			
Avg. Stride Length [m]	5.2	7.3	7.5	7.4	7.7	7.5	7.2	7.4			



Report Created: Tue 17 December 2024 13:55 GMT+10

[] Ranking at each section and finish

-:--- No data available at this section

NA No data available



Page 4/8



Horse/Jockey Name	Wong Way
Final Rank	3
Fastest Section Time (Section)	0:08.57 (Overall)
Top Speed [km/h] (Section)	65.6 (800m)
Race State	Finished



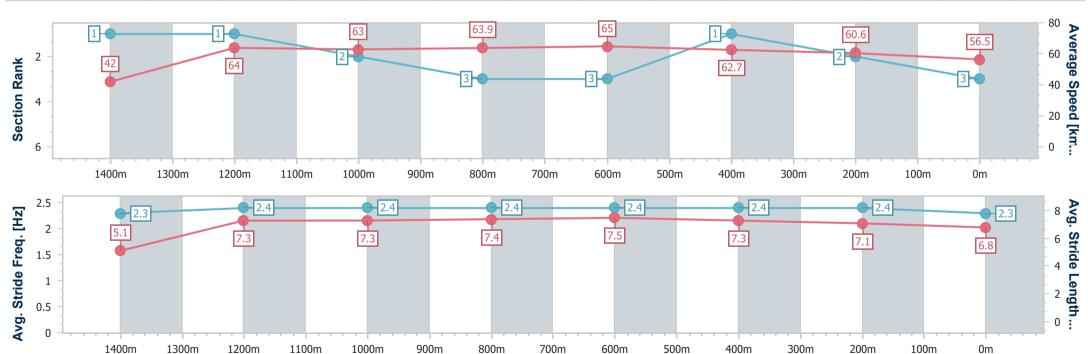
Race 1: Wedrat Chartered Accountants Class 2 Plate - 1500m



17 December 2024 - 13:33

Track Rating: Good 4, Weather: Fine, Rail Position: +1m 1050m-300m, +0m Remainder

Section	Overall	1400m	1200m	1000m	800m	600m	400m	200m			
Section Times	1:30.03 [3] (0:08.57)	1:21.46 [1] (0:11.25)	1:10.21 [1] (0:11.36)	0:58.85 [2] (0:11.27)	0:47.58 [3] (0:11.12)	0:36.46 [3] (0:11.67)	0:24.79 [1] (0:12.01)	0:12.78 [2] (0:12.78)			
Average Speed [km/h]	42.0	64.0	63.0	63.9	65.0	62.7	60.6	56.5			
Top Speed [km/h]	61.2	65.5	64.3	65.6	65.6	64.5	62.4	59.1			
Avg. Dist. to Rail [m]	0.9	1.7	1.8	1.1	2.2	2.6	3.5	2.7			
Avg. Stride Freq. [Hz]	2.3	2.4	2.4	2.4	2.4	2.4	2.4	2.3			
Avg. Stride Length [m]	5.1	7.3	7.3	7.4	7.5	7.3	7.1	6.8			



Report Created: Tue 17 December 2024 13:55 GMT+10

[] Ranking at each section and finish

-:--- No data available at this section

NA No data available





Horse/Jockey Name	Merry Old Soul
Final Rank	4
Fastest Section Time (Section)	0:09.01 (Overall)
Top Speed [km/h] (Section)	66.6 (1200m)
Race State	Finished



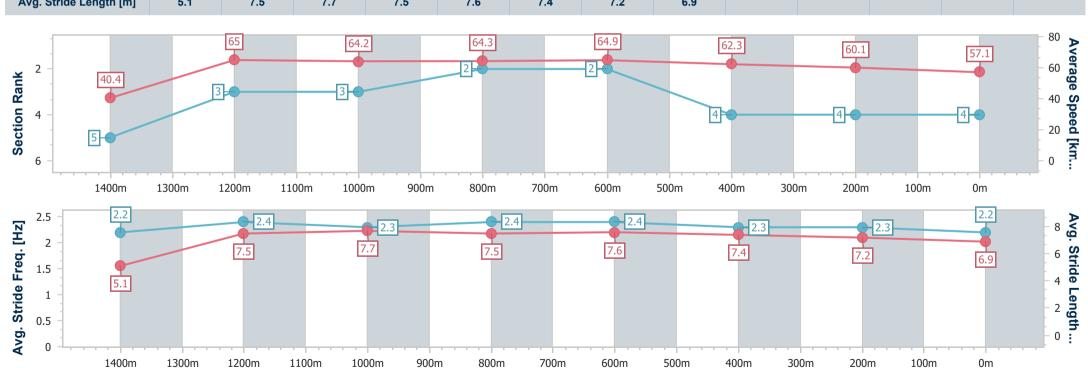
Race 1: Wedrat Chartered Accountants Class 2 Plate - 1500m



17 December 2024 - 13:33

Track Rating: Good 4, Weather: Fine, Rail Position: +1m 1050m-300m, +0m Remainder

Section	Overall	1400m	1200m	1000m	800m	600m	400m	200m			
Section Times	1:30.19 [4] (0:09.01)	1:21.18 [5] (0:11.06)	1:10.12 [3] (0:11.11)	0:59.01 [3] (0:11.23)	0:47.78 [2] (0:11.10)	0:36.68 [2] (0:11.85)	0:24.83 [4] (0:12.22)	0:12.61 [4] (0:12.61)			
Average Speed [km/h]	40.4	65.0	64.2	64.3	64.9	62.3	60.1	57.1			
Top Speed [km/h]	64.1	66.3	66.6	65.2	66.0	64.4	62.4	58.1			
Avg. Dist. to Rail [m]	4.7	1.5	2.5	1.6	2.4	3.7	7.7	6.6			
Avg. Stride Freq. [Hz]	2.2	2.4	2.3	2.4	2.4	2.3	2.3	2.2			
Avg. Stride Length [m]	5.1	7.5	7.7	7.5	7.6	7.4	7.2	6.9			



Report Created: Tue 17 December 2024 13:55 GMT+10

[] Ranking at each section and finish

-:--- No data available at this section

NA No data available



Page 6/8



Horse/Jockey Name	Ignacio
Final Rank	5
Fastest Section Time (Section)	0:08.72 (Overall)
Top Speed [km/h] (Section)	67.5 (800m)
Race State	Finished



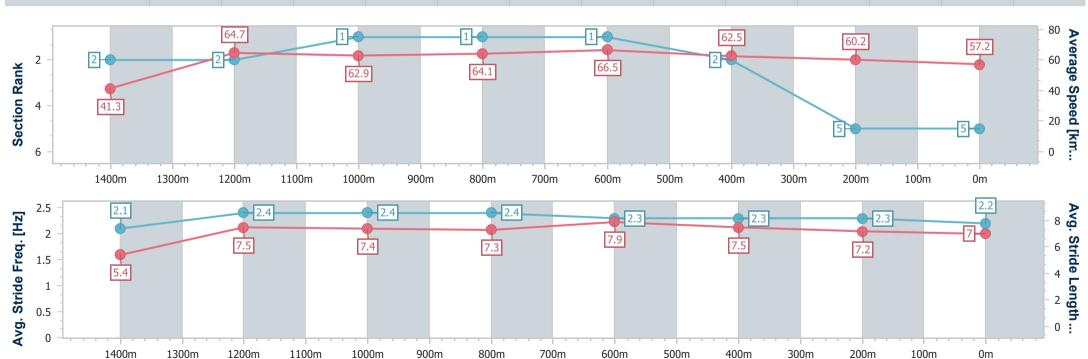
Race 1: Wedrat Chartered Accountants Class 2 Plate - 1500m



17 December 2024 - 13:33

Track Rating: Good 4, Weather: Fine, Rail Position: +1m 1050m-300m, +0m Remainder

Section	Overall	1400m	1200m	1000m	800m	600m	400m	200m			
Section Times	1:30.29 [5] (0:08.72)	1:21.57 [2] (0:11.14)	1:10.43 [2] (0:11.29)	0:59.14 [1] (0:11.09)	0:48.05 [1] (0:10.84)	0:37.21 [1] (0:12.23)	0:24.98 [2] (0:12.35)	0:12.63 [5] (0:12.63)			
Average Speed [km/h]	41.3	64.7	62.9	64.1	66.5	62.5	60.2	57.2			
Top Speed [km/h]	63.6	66.8	66.3	66.8	67.5	66.1	61.7	57.9			
Avg. Dist. to Rail [m]	1.4	3.4	3.3	2.1	2.4	8.7	8.6	5.6			
Avg. Stride Freq. [Hz]	2.1	2.4	2.4	2.4	2.3	2.3	2.3	2.2			
Avg. Stride Length [m]	5.4	7.5	7.4	7.3	7.9	7.5	7.2	7.0			



Report Created: Tue 17 December 2024 13:55 GMT+10

[] Ranking at each section and finish

-:--- No data available at this section

NA No data available



Page 7/8



Horse/Jockey Name	Old Salt
Final Rank	6
Fastest Section Time (Section)	0:09.04 (Overall)
Top Speed [km/h] (Section)	66.7 (1400m)
Race State	Finished



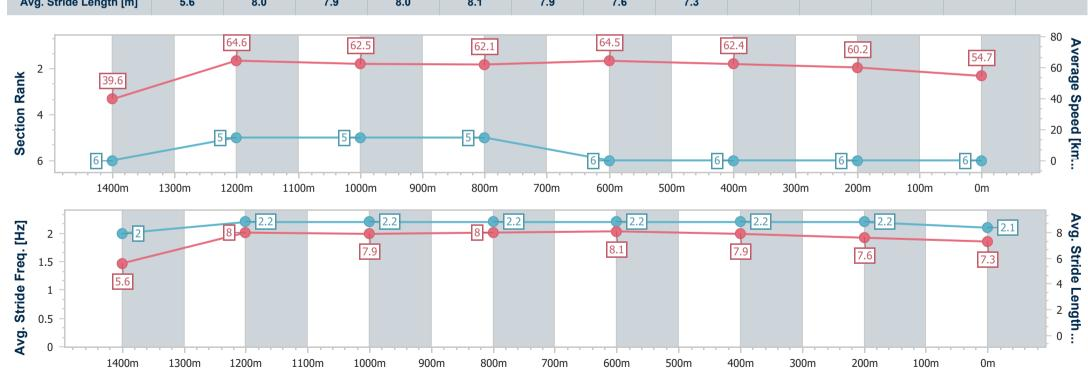
Race 1: Wedrat Chartered Accountants Class 2 Plate - 1500m



17 December 2024 - 13:33

Track Rating: Good 4, Weather: Fine, Rail Position: +1m 1050m-300m, +0m Remainder

Section	Overall	1400m	1200m	1000m	800m	600m	400m	200m			
Section Times	1:31.16 [6] (0:09.04)	1:22.12 [6] (0:11.15)	1:10.97 [5] (0:11.32)	0:59.65 [5] (0:11.41)	0:48.24 [5] (0:11.16)	0:37.08 [6] (0:11.72)	0:25.36 [6] (0:12.26)	0:13.10 [6] (0:13.10)			
Average Speed [km/h]	39.6	64.6	62.5	62.1	64.5	62.4	60.2	54.7			
Top Speed [km/h]	60.2	66.7	65.7	64.6	65.5	64.4	62.1	58.6			
Avg. Dist. to Rail [m]	4.1	5.2	5.5	2.3	0.5	2.5	7.0	8.8			
Avg. Stride Freq. [Hz]	2.0	2.2	2.2	2.2	2.2	2.2	2.2	2.1			
Avg. Stride Length [m]	5.6	8.0	7.9	8.0	8.1	7.9	7.6	7.3			



Report Created: Tue 17 December 2024 13:55 GMT+10

[] Ranking at each section and finish

-:--- No data available at this section

NA No data available



Page 8/8



Race 2: CMT Constructions FNQ QTIS Two-Years-Old Handicap - 950m

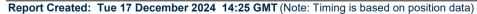
17 December 2024 - 14:09



Track Rating: Good 4, Weather: Fine, Rail Position: +1m 1050m-300m, +0m Remainder

Section Field		ş				Overall 0:55.12 (0:10.27)	800m 0:44.85 (0:10.45)	600m 0:34.40 (0:10.95)	400m 0:23.45 (0:11.43)	200m 0:12.02 (0:12.02)		Last 600m 0:34.40	
Rank	TAB	Horse/Jockey	Barrier	Top Speed [km/h]	Fastest Section						Margin		Distance Travelled [m]
1	2	GOLD CLASSIC	6	70.2	0:10.27	0:55.12 [1]	0:44.85 [1]	0:34.40 [1]	0:23.45 [1]	0:12.02 [1]	0:55.12	0:34.40	
		Ryan Wiggins		800m	Overall	(0:10.27)	(0:10.45)	(0:10.95)	(0:11.43)	(0:12.02)			
2	3	MR OREO	1	69.0	0:10.68	0:55.76 [2]	0:45.02 [4]	0:34.34 [4]	0:23.39 [3]	0:11.89 [3]	3.82L	0:34.34	-2
		Sean Cormack		800m	800m	(0:10.74)	(0:10.68)	(0:10.95)	(0:11.50)	(0:11.89)			
3	6	MISS PIERATA	2	70.5	0:10.40	0:55.93 [3]	0:45.53 [2]	0:35.00 [2]	0:23.95 [2]	0:12.33 [2]	4.81L	0:35.00	+1
		Wanderson D'Avila		800m	Overall	(0:10.40)	(0:10.53)	(0:11.05)	(0:11.62)	(0:12.33)			
4	5	GYMNOSOMATA	5	70.6	0:10.54	0:56.00 [4]	0:44.55 [5]	0:34.01 [5]	0:23.28 [5]	0:11.74 [4]	5.18L	0:34.01	+1
		Jackson Murphy		800m	800m	(0:11.45)	(0:10.54)	(0:10.73)	(0:11.54)	(0:11.74)			
5	7	MUSIC GIRL	4	70.1	0:10.66	0:56.91 [5]	0:46.19 [3]	0:35.53 [3]	0:24.42 [4]	0:12.56 [5]	10.53L	0:35.53	+2
		Lauren Guernier		800m	800m	(0:10.72)	(0:10.66)	(0:11.11)	(0:11.86)	(0:12.56)			
6	4	GEM OF SCOTS	3	67.9	0:11.05	0:57.73 [6]	0:46.03 [6]	0:34.98 [6]	0:23.62 [6]	0:12.01 [6]	15.36L	0:34.98	+0
		Nathan Day		600m	800m	(0:11.70)	(0:11.05)	(0:11.36)	(0:11.61)	(0:12.01)			

Scratched: Bang Stick (#1)





No data available

Did not finish

DNF





Horse/Jockey Name	Gold Classic
Final Rank	1
Fastest Section Time (Section)	0:10.27 (Overall)
Top Speed [km/h] (Section)	70.2 (800m)
Race State	Finished



Race 2: CMT Constructions FNQ QTIS Two-Years-Old Handicap - 950m



17 December 2024 - 14:09

Track Rating: Good 4, Weather: Fine, Rail Position: +1m 1050m-300m, +0m Remainder

Section Section Times	Overall 0:55.12 [1] (0:10.27)	800m 0:44.85 [1] (0:10.45)	600m 0:34.40 [1] (0:10.95)	400m 0:23.45 [1] (0:11.43)	200m 0:12.02 [1] (0:12.02)						
Average Speed [km/h]	52.5	68.9	66.4	63.9	59.8						
Top Speed [km/h]	69.1	70.2	68.2	64.7	63.1						
Avg. Dist. to Rail [m]	2.8	0.9	1.8	5.2	4.4						
Avg. Stride Freq. [Hz]	2.4	2.4	2.3	2.4	2.3			'			
Avg. Stride Length [m]	6.1	8.0	8.0	7.5	7.3						
Section Rank			68.9			66.4		63.9		59.8	80 Average Speed [km
800m	700	0m	600m	50)m	400m	300m	200m	100m	0m	
2.5 2.4 2.6			8 2.4]		8 2.3		7.5	4	7.3	Avg. Stride Length

400m

300m

200m

Report Created: Tue 17 December 2024 14:25 GMT+10

700m

600m

500m

[] Ranking at each section and finish

-:---- No data available at this section

800m

NA No data available



0m



Horse/Jockey Name	Mr Oreo
Final Rank	2
Fastest Section Time (Section)	0:10.68 (800m)
Top Speed [km/h] (Section)	69.0 (800m)
Race State	Finished



Race 2: CMT Constructions FNQ QTIS Two-Years-Old Handicap - 950m



17 December 2024 - 14:09

Track Rating: Good 4, Weather: Fine, Rail Position: +1m 1050m-300m, +0m Remainder

Section Section Times	Overall 0:55.76 [2]	800m 0:45.02 [4]	600m 0:34.34 [4]	400m 0:23.39 [3]	200m 0:11.89 [3]						
Section Times	(0:10.74)	(0:10.68)	(0:10.95)	(0:11.50)	(0:11.89)						
Average Speed [km/h]	50.2	67.5	65.9	63.2	60.4						
Top Speed [km/h]	67.4	69.0	67.9	65.5	62.3						
Avg. Dist. to Rail [m]	2.3	1.8	1.3	5.2	7.0						
Avg. Stride Freq. [Hz]	2.3	2.4	2.4	2.4	2.3						
Avg. Stride Length [m]	6.2	7.7	7.5	7.4	7.2						
Section Rank 4 - 4 - 4 - 4 - 4 - 4 - 4 - 4 - 4 - 4 -			4			65.9		63.2		60.4	80 Average Speed [km
2.5 - 2 - 2 - 2 - 2 - 2 - 2 - 2 - 2 - 2 -		Om	600m	50	Om .	400m 2.4 7.5	300m	200m	100m	0m 2.3 7.2	Avg. Stride Length

400m

300m

200m

Report Created: Tue 17 December 2024 14:25 GMT+10

700m

600m

500m

[] Ranking at each section and finish

:--.- No data available at this section

800m

NA No data available



0m



Horse/Jockey Name	Miss Pierata
Final Rank	3
Fastest Section Time (Section)	0:10.40 (Overall)
Top Speed [km/h] (Section)	70.5 (800m)
Race State	Finished



Race 2: CMT Constructions FNQ QTIS Two-Years-Old Handicap - 950m



17 December 2024 - 14:09

Track Rating: Good 4, Weather: Fine, Rail Position: +1m 1050m-300m +0m Remainder

								300m, +0	m Remainder		
Section	Overall	800m	600m	400m	200m						
Section Times	0:55.93 [3] (0:10.40)	0:45.53 [2] (0:10.53)	0:35.00 [2] (0:11.05)	0:23.95 [2] (0:11.62)	0:12.33 [2] (0:12.33)						
Average Speed [km/h]	51.8	68.4	66.0	62.8	58.4						
Top Speed [km/h]	70.3	70.5	68.5	64.5	59.9						
Avg. Dist. to Rail [m]	0.8	0.7	2.1	5.9	6.3						
Avg. Stride Freq. [Hz]	2.5	2.6	2.6	2.5	2.4						
Avg. Stride Length [m]	5.9	7.2	7.2	7.0	6.7						
2 - 2 - 2 - 51.8 - 51.8			2			2		62.8		3	- 80 A G
800m	700	0m	600m	50	0m	400m	300m	200m	100m	0m	
2.5 2.5 5.9 5.9 1			7.2			7.2		7 2.5		6.7	8 Avg. Stride Length

400m

300m

200m

Report Created: Tue 17 December 2024 14:25 GMT+10

700m

600m

500m

Ranking at each section and finish []

No data available at this section -:----

800m

No data available NA

Avg. Stride Freq.



0m

Page 4/7



Horse/Jockey Name	Gymnosomata
Final Rank	4
Fastest Section Time (Section)	0:10.54 (800m)
Top Speed [km/h] (Section)	70.6 (800m)
Race State	Finished



Race 2: CMT Constructions FNQ QTIS Two-Years-Old Handicap - 950m



17 December 2024 - 14:09

Track Rating: Good 4, Weather: Fine, Rail Position: +1m 1050m-300m, +0m Remainder

Section	Overall	800m	600m	400m	200m						
Section Times	0:56.00 [4] (0:11.45)	0:44.55 [5] (0:10.54)	0:34.01 [5] (0:10.73)	0:23.28 [5] (0:11.54)	0:11.74 [4] (0:11.74)						
Average Speed [km/h]	47.1	68.5	67.7	63.3	61.3						
Top Speed [km/h]	64.8	70.6	69.7	67.0	62.8						
Avg. Dist. to Rail [m]	2.7	0.3	1.6	3.9	1.0						
Avg. Stride Freq. [Hz]	2.3	2.5	2.5	2.5	2.4						
Avg. Stride Length [m]	5.8	7.4	7.3	6.9	7.0						
Section Rank 4 47.1 5			5			5		63.3		61.3	80 Average Speed [km
800m 2.5 2.5 1.5 0.5 0.5	700	0m	600m	50	0m	400m 2.5	300m	200m 2.5 6.9	100m	0m	Avg. Stride Length

400m

300m

200m

Report Created: Tue 17 December 2024 14:25 GMT+10

700m

600m

500m

[] Ranking at each section and finish

-:--- No data available at this section

800m

NA No data available



0m



Horse/Jockey Name	Music Girl
Final Rank	5
Fastest Section Time (Section)	0:10.66 (800m)
Top Speed [km/h] (Section)	70.1 (800m)
Race State	Finished



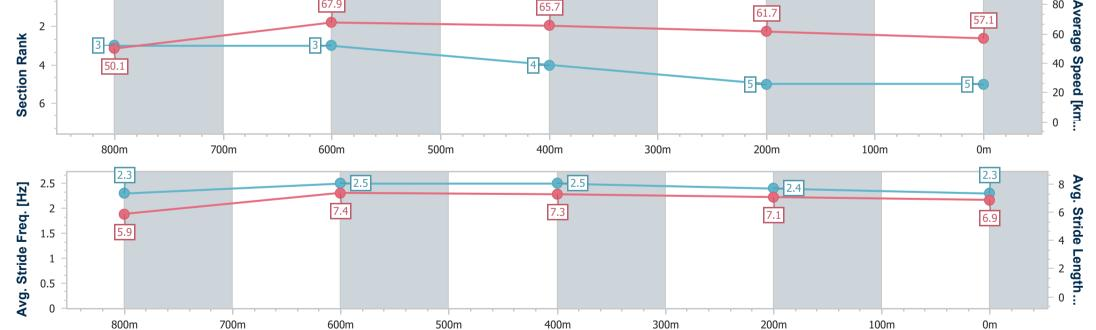
Race 2: CMT Constructions FNQ QTIS Two-Years-Old Handicap - 950m



17 December 2024 - 14:09

Track Rating: Good 4, Weather: Fine, Rail Position: +1m 1050m-300m, +0m Remainder

Section	Overall	800m	600m	400m	200m				
Section Times	0:56.91 [5] (0:10.72)	0:46.19 [3] (0:10.66)	0:35.53 [3] (0:11.11)	0:24.42 [4] (0:11.86)	0:12.56 [5] (0:12.56)				
Average Speed [km/h]	50.1	67.9	65.7	61.7	57.1				
Top Speed [km/h]	70.0	70.1	67.5	64.4	59.7				
Avg. Dist. to Rail [m]	1.0	0.7	2.7	4.9	2.0				
Avg. Stride Freq. [Hz]	2.3	2.5	2.5	2.4	2.3				
Avg. Stride Length [m]	5.9	7.4	7.3	7.1	6.9				



Report Created: Tue 17 December 2024 14:25 GMT+10

[] Ranking at each section and finish

-:--- No data available at this section

NA No data available



Page 6/7



Horse/Jockey Name	Gem Of Scots
Final Rank	6
Fastest Section Time (Section)	0:11.05 (800m)
Top Speed [km/h] (Section)	67.9 (600m)
Race State	Finished



Race 2: CMT Constructions FNQ QTIS Two-Years-Old Handicap - 950m



17 December 2024 - 14:09

Track Rating: Good 4, Weather: Fine, Rail Position: +1m 1050m-300m, +0m Remainder

Section	Overall	800m	600m	400m	200m						
Section Times	0:57.73 [6] (0:11.70)	0:46.03 [6] (0:11.05)	0:34.98 [6] (0:11.36)	0:23.62 [6] (0:11.61)	0:12.01 [6] (0:12.01)						
verage Speed [km/h]	46.3	65.0	64.0	62.5	59.9						
Top Speed [km/h]	64.6	67.8	67.9	63.0	62.4						
Avg. Dist. to Rail [m]	2.8	1.7	1.6	3.8	2.7						
Avg. Stride Freq. [Hz]	2.3	2.5	2.4	2.3	2.3						
vg. Stride Length [m]	5.6	7.3	7.3	7.4	7.3						
2 - 46.3			65			64		62.5		59.9	- 60 - 40 - 20
800m	700	0m	600m	50	0m	400m	300m	200m	100m	0m	_
2.5 2 1.5 1 0.5			7.3			7.3		2.3		7.3	- 8 - 6 - 4 - 2 - 0

400m

300m

200m

Report Created: Tue 17 December 2024 14:25 GMT+10

700m

600m

500m

[] Ranking at each section and finish

:--.- No data available at this section

800m

NA No data available



0m

Page 7/7



Race 3: B&K Dent BM75 Handicap - 950m

17 December 2024 - 14:43



Track Rating: Good 4, Weather: Fine, Rail Position: +1m 1050m-300m, +0m Remainder

Section Field		s				Overall 0:54.03 (0:10.42)	800m 0:43.61 (0:10.35)	600m 0:33.26 (0:10.85)	400m 0:22.41 (0:10.98)	200m 0:11.43 (0:11.43)		Last 600m 0:33.26	
Rank	TAB	Horse/Jockey	Barrier	Top Speed [km/h]	Fastest Section						Margin		Distance Travelled [m]
1	5	ZI WIN	5	71.0	0:10.35	0:54.03 [1]	0:43.61 [1]	0:33.26 [1]	0:22.41 [1]	0:11.43 [1]	0:54.03	0:33.26	
		Chelsea Jokic		800m	800m	(0:10.42)	(0:10.35)	(0:10.85)	(0:10.98)	(0:11.43)			
2	1	FODOR	2	69.6	0:10.47	0:54.08 [2]	0:43.24 [4]	0:32.77 [4]	0:22.03 [4]	0:11.24 [4]	0.31L	0:32.77	-1
		Ryan Wiggins		800m	800m	(0:10.84)	(0:10.47)	(0:10.74)	(0:10.79)	(0:11.24)			
3	4	RIGEL STAR	1	69.3	0:10.44	0:54.17 [3]	0:43.73 [2]	0:33.26 [2]	0:22.33 [3]	0:11.47 [2]	0.86L	0:33.26	-1
		Nathan Day		800m	Overall	(0:10.44)	(0:10.47)	(0:10.93)	(0:10.86)	(0:11.47)			
4	2	MIKADO	4	70.0	0:10.60	0:54.34 [4]	0:43.37 [5]	0:32.77 [5]	0:22.15 [5]	0:11.17 [5]	1.85L	0:32.77	-1
		Adrian Layt		600m	800m	(0:10.97)	(0:10.60)	(0:10.62)	(0:10.98)	(0:11.17)			
5	3	STARZ BARWON	3	69.9	0:10.38	0:54.39 [5]	0:43.73 [3]	0:33.35 [3]	0:22.58 [2]	0:11.59 [3]	2.15L	0:33.35	-1
		Sean Cormack		800m	800m	(0:10.66)	(0:10.38)	(0:10.77)	(0:10.99)	(0:11.59)			

Scratched: Witness Attack (#6)



Page 1/6



Horse/Jockey Name	Zi Win
Final Rank	1
Fastest Section Time (Section)	0:10.35 (800m)
Top Speed [km/h] (Section)	71.0 (800m)
Race State	Finished



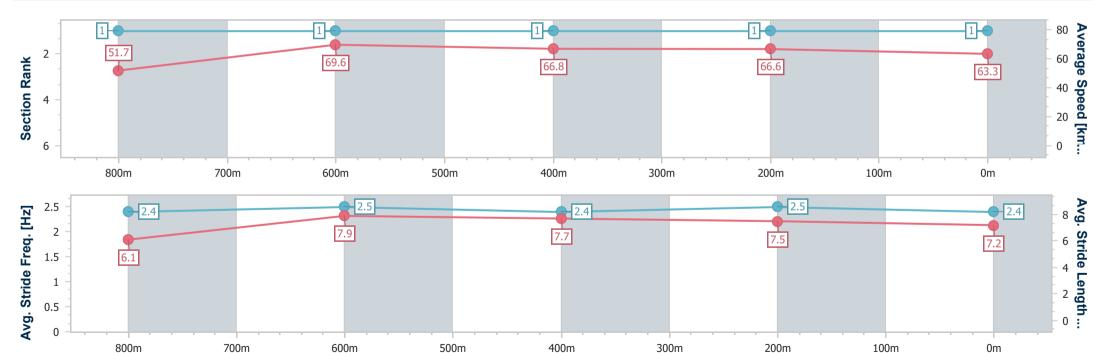
Race 3: B&K Dent BM75 Handicap - 950m



17 December 2024 - 14:43

Track Rating: Good 4, Weather: Fine, Rail Position: +1m 1050m-300m, +0m Remainder

Section	Overall	800m	600m	400m	200m
Section Times	0:54.03 [1] (0:10.42)	0:43.61 [1] (0:10.35)	0:33.26 [1] (0:10.85)	0:22.41 [1] (0:10.98)	0:11.43 [1] (0:11.43)
Average Speed [km/h]	51.7	69.6	66.8	66.6	63.3
Top Speed [km/h]	69.5	71.0	68.1	67.5	64.8
Avg. Dist. to Rail [m]	1.5	1.4	1.7	6.7	7.2
Avg. Stride Freq. [Hz]	2.4	2.5	2.4	2.5	2.4
Avg. Stride Length [m]	6.1	7.9	7.7	7.5	7.2



Report Created: Tue 17 December 2024 15:06 GMT+10

[] Ranking at each section and finish

-:--- No data available at this section

NA No data available





Horse/Jockey Name Fodor Final Rank 2 Fastest Section Time (Section) 0:10.47 (800m) Top Speed [km/h] (Section) 69.6 (800m) Race State Finished



Ladbrokes Cannon Park QLD Professional

Race 3: B&K Dent BM75 Handicap - 950m



17 December 2024 - 14:43

Track Rating: Good 4, Weather: Fine, Rail Position: +1m 1050m-300m, +0m Remainder

Section	Overall	800m	600m	400m	200m							
Section Times	0:54.08 [2] (0:10.84)	0:43.24 [4] (0:10.47)	0:32.77 [4] (0:10.74)	0:22.03 [4] (0:10.79)	0:11.24 [4] (0:11.24)							
Average Speed [km/h]	50.0	68.6	67.7	67.6	64.0							
Top Speed [km/h]	69.0	69.6	68.7	68.4	67.4							
Avg. Dist. to Rail [m]	0.9	0.4	1.1	6.1	8.9							
Avg. Stride Freq. [Hz]	2.3	2.5	2.5	2.5	2.4							
Avg. Stride Length [m]	6.0	7.6	7.5	7.4	7.3							
2 - 50			68.6			4			4		2	- 80 Average vpeed [Km
800m	70	0m	600m	500	0m	400m	30	00m	200m	100m	0m	
2.5 2 - 6 1.5 - 0.5 - 0.5 - 0.5			7.6			7.5			7.4		7.3	8 9 8 17 10 e Length

400m

300m

200m

Report Created: Tue 17 December 2024 15:06 GMT+10

700m

600m

500m

[] Ranking at each section and finish

-:--- No data available at this section

800m

NA No data available



0m



Horse/Jockey Name	Rigel Star
Final Rank	3
Fastest Section Time (Section)	0:10.44 (Overall)
Top Speed [km/h] (Section)	69.3 (800m)
Race State	Finished



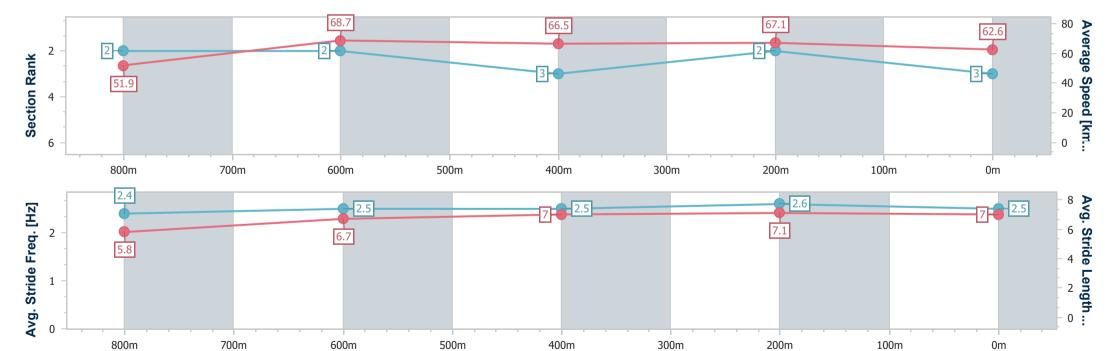
Race 3: B&K Dent BM75 Handicap - 950m



17 December 2024 - 14:43

Track Rating: Good 4, Weather: Fine, Rail Position: +1m 1050m-300m, +0m Remainder

Section		Overall	800m	600m	400m	200m
Section Time	es	0:54.17 [3] (0:10.44)	0:43.73 [2] (0:10.47)	0:33.26 [2] (0:10.93)	0:22.33 [3] (0:10.86)	0:11.47 [2] (0:11.47)
Average Speed	[km/h]	51.9	68.7	66.5	67.1	62.6
Top Speed [kr	m/h]	68.1	69.3	67.8	67.8	66.3
Avg. Dist. to Ra	iil [m]	3.4	1.8	1.9	3.3	5.5
Avg. Stride Fred	ղ. [Hz]	2.4	2.5	2.5	2.6	2.5
Avg. Stride Leng	jth [m]	5.8	6.7	7.0	7.1	7.0



Report Created: Tue 17 December 2024 15:06 GMT+10

[] Ranking at each section and finish

-:--- No data available at this section

NA No data available





Horse/Jockey Name	Mikado
Final Rank	4
Fastest Section Time (Section)	0:10.60 (800m)
Top Speed [km/h] (Section)	70.0 (600m)
Race State	Finished



Race 3: B&K Dent BM75 Handicap - 950m



17 December 2024 - 14:43

Track Rating: Good 4, Weather: Fine, Rail Position: +1m 1050m-300m, +0m Remainder

Section	Overall	800m	600m	400m	200m							
Section Times	0:54.34 [4] (0:10.97)	0:43.37 [5] (0:10.60)	0:32.77 [5] (0:10.62)	0:22.15 [5] (0:10.98)	0:11.17 [5] (0:11.17)							
Average Speed [km/h]	49.3	68.2	68.0	66.5	64.3							
Top Speed [km/h]	68.0	69.8	70.0	67.8	66.0							
Avg. Dist. to Rail [m]	4.5	1.2	1.2	6.4	9.7							
Avg. Stride Freq. [Hz]	2.2	2.4	2.4	2.4	2.4							
Avg. Stride Length [m]	6.4	7.7	7.8	7.6	7.4							
Section Rank 4 - 4 - 5 - 6 - 6 - 6 - 6 - 6 - 6 - 6 - 6 - 6			68.2			5		5	6.5		4	80 Average Speed [km
800m	700	0m	600m	50	0m	400m	300m	1 20	00m	100m	0m	
2.5 2.2 2.2 4 4 5 6.4			7.7]		7.8			7.6		7.4	8 6 4 2 0 0 0 0 0 0 0 0 0 0 0 0 0 0 0 0 0 0

400m

300m

200m

Report Created: Tue 17 December 2024 15:06 GMT+10

700m

600m

500m

[] Ranking at each section and finish

-:--- No data available at this section

800m

NA No data available



0m



Horse/Jockey Name	Starz Barwon
Final Rank	5
Fastest Section Time (Section)	0:10.38 (800m)
Top Speed [km/h] (Section)	69.9 (800m)
Race State	Finished



Race 3: B&K Dent BM75 Handicap - 950m



17 December 2024 - 14:43

Track Rating: Good 4, Weather: Fine, Rail Position: +1m 1050m-300m, +0m Remainder

Section	Overall	800m	600m	400m	200m							
Section Times	0:54.39 [5] (0:10.66)	0:43.73 [3] (0:10.38)	0:33.35 [3] (0:10.77)	0:22.58 [2] (0:10.99)	0:11.59 [3] (0:11.59)							
Average Speed [km/h]	50.8	69.2	67.4	66.3	62.1							
Top Speed [km/h]	68.9	69.9	69.4	67.7	65.1							
Avg. Dist. to Rail [m]	3.3	0.5	1.3	5.5	6.7							
Avg. Stride Freq. [Hz]	2.2	2.3	2.3	2.3	2.3							
Avg. Stride Length [m]	6.6	8.2	8.0	7.9	7.6							
Soction Rank 4 - 4 - 4 - 4 - 4 - 4 - 4 - 4 - 4 - 4	70	0m	69.2 3	500	Om	67.4 2	30	0m	200m	100m	62.1 0m	- 80 Average ope of [Km
2.5 N 2 - D 1.5 - D 6.6			8.2			2.3	3		7.9	255	7.6	8 6 4 F

400m

300m

200m

Report Created: Tue 17 December 2024 15:06 GMT+10

700m

600m

500m

[] Ranking at each section and finish

-:--- No data available at this section

800m

NA No data available



0m



Race 4: KHI Insurance Services Maiden Plate - 950m

17 December 2024 - 15:23



Track Rating: Good 4, Weather: Fine, Rail Position: +1m 1050m-300m, +0m Remainder

Sectio Field 1		5				Overall 0:54.52 (0:10.40)	800m 0:44.12 (0:10.08)	600m 0:34.04 (0:10.89)	400m 0:23.15 (0:11.34)	200m 0:11.81 (0:11.81)		Last 600m 0:34.04	
Rank	TAB	B Horse/Jockey	Barrier	Top Speed [km/h]	Fastest Section						Margin		Distance Travelled [m]
1	4	CORBUSIER	9	72.7	0:10.02	0:54.52 [1]	0:44.06 [2]	0:34.04 [1]	0:23.15 [1]	0:11.81 [1]	0:54.52	0:34.04	
		Sean Cormack		800m	800m	(0:10.46)	(0:10.02)	(0:10.89)	(0:11.34)	(0:11.81)			
2	2	SUPERSTITIONS	2	70.0	0:10.42	0:54.95 [2]	0:44.26 [5]	0:33.84 [6]	0:23.09 [5]	0:11.93 [2]	2.53L	0:33.84	-5
		Tyler Leslight		600m	800m	(0:10.69)	(0:10.42)	(0:10.75)	(0:11.16)	(0:11.93)			
3	1	AIRBORNE HOTDOG	3	71.1	0:10.30	0:54.98 [3]	0:44.28 [6]	0:33.98 [5]	0:23.01 [6]	0:11.73 [4]	2.68L	0:33.98	+1
		Adam Spinks		800m	800m	(0:10.70)	(0:10.30)	(0:10.97)	(0:11.28)	(0:11.73)			
4	3	TARIFF	5	71.7	0:10.22	0:55.27 [4]	0:44.75 [3]	0:34.53 [3]	0:23.72 [2]	0:12.23 [3]	4.4L	0:34.53	-3
		Nathan Day		800m	800m	(0:10.52)	(0:10.22)	(0:10.81)	(0:11.49)	(0:12.23)			
5	8	OHMIKKIUSOFINE	4	71.0	0:10.34	0:55.36 [5]	0:44.76 [4]	0:34.42 [4]	0:23.56 [4]	0:12.03 [5]	4.9L	0:34.42	-4
		Nathan Thomas		800m	800m	(0:10.60)	(0:10.34)	(0:10.86)	(0:11.53)	(0:12.03)			
6	5	ELSPHERE	10	69.8	0:10.56	0:55.41 [6]	0:44.35 [7]	0:33.79 [7]	0:23.11 [7]	0:11.70 [7]	5.2L	0:33.79	+0
		Isabella Teh		600m	800m	(0:11.06)	(0:10.56)	(0:10.68)	(0:11.41)	(0:11.70)			
7	6	JAAKUNA	8	71.1	0:10.24	0:56.22 [7]	0:45.82 [1]	0:35.58 [2]	0:24.61 [3]	0:12.83 [6]	9.99L	0:35.58	-1
		Chelsea Jokic		800m	800m	(0:10.40)	(0:10.24)	(0:10.97)	(0:11.78)	(0:12.83)			

Scratched: Sirene Rouge (#9), Kerry Miss (#7), Sodamcute (#10)

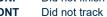
Report Created: Tue 17 December 2024 15:44 GMT (Note: Timing is based on position data)

[] Ranking at each section and finish No data available at this section

No data available

NA

SCN Saddle cloth number Did not finish







Horse/Jockey Name	Corbusier
Final Rank	1
Fastest Section Time (Section)	0:10.02 (800m)
Top Speed [km/h] (Section)	72.7 (800m)
Race State	Finished



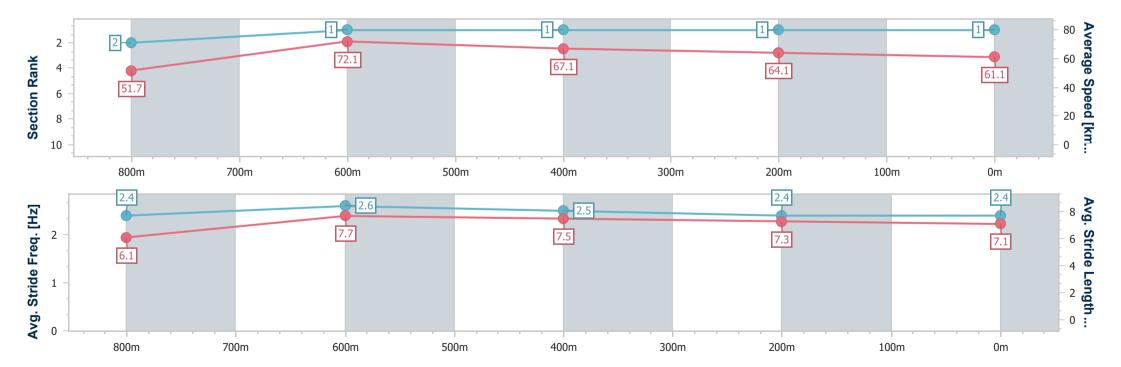
Race 4: KHI Insurance Services Maiden Plate - 950m



17 December 2024 - 15:23

Track Rating: Good 4, Weather: Fine, Rail Position: +1m 1050m-300m, +0m Remainder

Section	Overall	800m	600m	400m	200m
Section Times	0:54.52 [1] (0:10.46)	0:44.06 [2] (0:10.02)	0:34.04 [1] (0:10.89)	0:23.15 [1] (0:11.34)	0:11.81 [1] (0:11.81)
Average Speed [km/h]	51.7	72.1	67.1	64.1	61.1
Top Speed [km/h]	71.2	72.7	71.1	65.9	64.1
Avg. Dist. to Rail [m]	8.7	4.0	2.5	5.3	4.8
Avg. Stride Freq. [Hz]	2.4	2.6	2.5	2.4	2.4
Avg. Stride Length [m]	6.1	7.7	7.5	7.3	7.1



Report Created: Tue 17 December 2024 15:44 GMT+10

[] Ranking at each section and finish

-:--- No data available at this section

NA No data available



Page 2/8



Horse/Jockey Name	Superstitions
Final Rank	2
Fastest Section Time (Section)	0:10.42 (800m)
Top Speed [km/h] (Section)	70.0 (600m)
Race State	Finished



Race 4: KHI Insurance Services Maiden Plate - 950m



17 December 2024 - 15:23

Track Rating: Good 4, Weather: Fine, Rail Position: +1m 1050m-300m, +0m Remainder

Section	Overall	800m	600m	400m	200m							
Section Times	0:54.95 [2] (0:10.69)	0:44.26 [5] (0:10.42)	0:33.84 [6] (0:10.75)	0:23.09 [5] (0:11.16)	0:11.93 [2] (0:11.93)							
Average Speed [kn	n/h] 50.6	69.0	65.7	64.5	60.4							
Top Speed [km/h] 67.6	69.8	70.0	65.8	62.9							
Avg. Dist. to Rail [m] 1.6	3.9	3.3	1.7	2.9							
Avg. Stride Freq. [Hz] 2.4	2.5	2.4	2.4	2.3							
Avg. Stride Length	[m] 5.8	7.1	7.4	7.4	7.2							
Section Rank 8 10 10			69			5			64.5		60.4	- 80 Average Speed [km
800)m	700m	600m	50	00m	400m	30	00m	200m	100m	0m	
<u></u> 2	2.4		7.1			7.4			7.4		7.2	Avg. Stride Length

400m

300m

200m

Report Created: Tue 17 December 2024 15:44 GMT+10

700m

600m

500m

[] Ranking at each section and finish

-:--- No data available at this section

800m

NA No data available



0m



Horse/Jockey Name	Airborne Hotdog
Final Rank	3
Fastest Section Time (Section)	0:10.30 (800m)
Top Speed [km/h] (Section)	71.1 (800m)
Race State	Finished



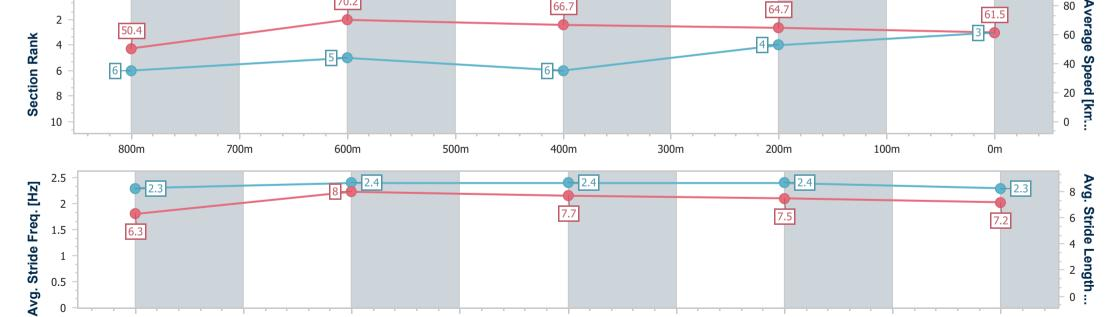
Race 4: KHI Insurance Services Maiden Plate - 950m



17 December 2024 - 15:23

Track Rating: Good 4, Weather: Fine, Rail Position: +1m 1050m-300m, +0m Remainder

Section	Overall	800m	600m	400m	200m				
Section Times	0:54.98 [3] (0:10.70)	0:44.28 [6] (0:10.30)	0:33.98 [5] (0:10.97)	0:23.01 [6] (0:11.28)	0:11.73 [4] (0:11.73)				
Average Speed [km/h]	50.4	70.2	66.7	64.7	61.5				
Top Speed [km/h]	68.8	71.1	69.9	65.4	64.2				
Avg. Dist. to Rail [m]	2.7	2.2	3.1	4.4	4.9				
Avg. Stride Freq. [Hz]	2.3	2.4	2.4	2.4	2.3				
Avg. Stride Length [m]	6.3	8.0	7.7	7.5	7.2				



400m

300m

200m

Report Created: Tue 17 December 2024 15:44 GMT+10

700m

600m

500m

[] Ranking at each section and finish

-:--- No data available at this section

800m

NA No data available



0m



Horse/Jockey Name	Tariff
Final Rank	4
Fastest Section Time (Section)	0:10.22 (800m)
Top Speed [km/h] (Section)	71.7 (800m)
Race State	Finished



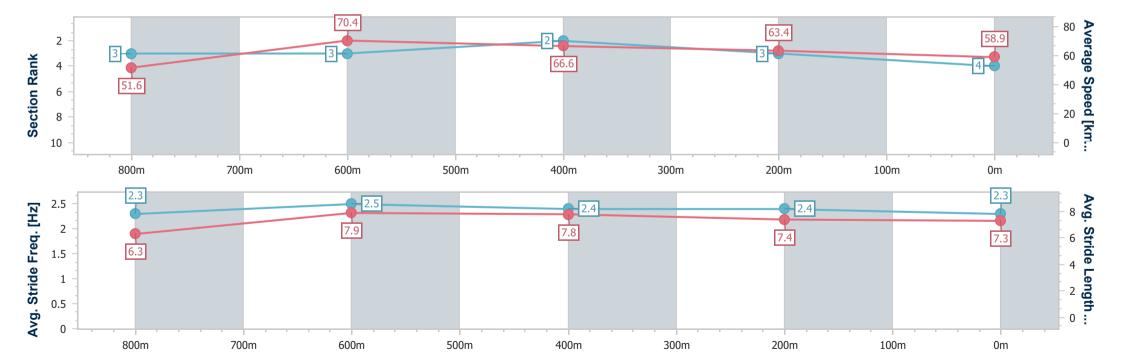
Race 4: KHI Insurance Services Maiden Plate - 950m



17 December 2024 - 15:23

Track Rating: Good 4, Weather: Fine, Rail Position: +1m 1050m-300m, +0m Remainder

Section	Overall	800m	600m	400m	200m
Section Times	0:55.27 [4] (0:10.52)	0:44.75 [3] (0:10.22)	0:34.53 [3] (0:10.81)	0:23.72 [2] (0:11.49)	0:12.23 [3] (0:12.23)
Average Speed [km/h]	51.6	70.4	66.6	63.4	58.9
Top Speed [km/h]	70.2	71.7	70.2	65.1	61.2
Avg. Dist. to Rail [m]	4.9	0.7	0.8	5.5	7.5
Avg. Stride Freq. [Hz]	2.3	2.5	2.4	2.4	2.3
Avg. Stride Length [m]	6.3	7.9	7.8	7.4	7.3



Report Created: Tue 17 December 2024 15:44 GMT+10

[] Ranking at each section and finish

-:--- No data available at this section

NA No data available





Horse/Jockey Name	Ohmikkiusofine
Final Rank	5
Fastest Section Time (Section)	0:10.34 (800m)
Top Speed [km/h] (Section)	71.0 (800m)
Race State	Finished



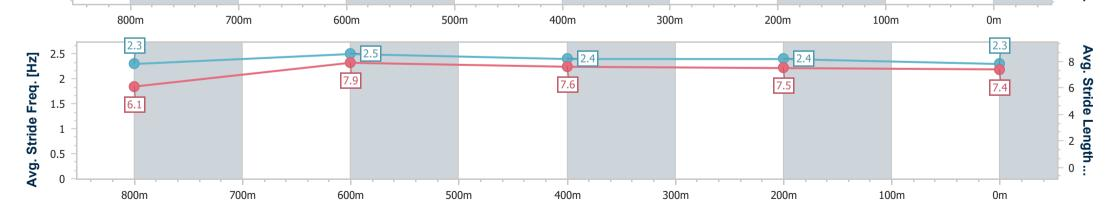
Race 4: KHI Insurance Services Maiden Plate - 950m



17 December 2024 - 15:23

Track Rating: Good 4, Weather: Fine, Rail Position: +1m 1050m-300m, +0m Remainder

								••••	.,		
Section	Overall	800m	600m	400m	200m						
Section Times	0:55.36 [5] (0:10.60)	0:44.76 [4] (0:10.34)	0:34.42 [4] (0:10.86)	0:23.56 [4] (0:11.53)	0:12.03 [5] (0:12.03)						
Average Speed [km/h]	50.9	69.9	66.1	63.5	59.6						
Top Speed [km/h]	68.7	71.0	69.5	64.9	61.8						
Avg. Dist. to Rail [m]	0.6	2.3	1.7	6.0	8.2						
Avg. Stride Freq. [Hz]	2.3	2.5	2.4	2.4	2.3						
Avg. Stride Length [m]	6.1	7.9	7.6	7.5	7.4						
2 - 4 - 4 - 50.9 8 - 50.9 10 - 50.9			69.9			66.1		63.5		59.6	80 Average Speed [km



Report Created: Tue 17 December 2024 15:44 GMT+10

[] Ranking at each section and finish

-:--- No data available at this section

NA No data available





Horse/Jockey Name	Elsphere
Final Rank	6
Fastest Section Time (Section)	0:10.56 (800m)
Top Speed [km/h] (Section)	69.8 (600m)
Race State	Finished



Race 4: KHI Insurance Services Maiden Plate - 950m



17 December 2024 - 15:23

Track Rating: Good 4, Weather: Fine, Rail Position: +1m 1050m-300m, +0m Remainder

Section	Overall	800m	600m	400m	200m							
Section Times	0:55.41 [6] (0:11.06)	0:44.35 [7] (0:10.56)	0:33.79 [7] (0:10.68)	0:23.11 [7] (0:11.41)	0:11.70 [7] (0:11.70)							
Average Speed [km/h]	48.9	68.1	67.9	64.5	61.5							
Top Speed [km/h]	66.8	69.5	69.8	65.8	63.8							
Avg. Dist. to Rail [m]	6.5	1.7	1.7	7.6	11.9							
Avg. Stride Freq. [Hz]	2.2	2.5	2.5	2.5	2.5							
Avg. Stride Length [m]	6.1	6.8	6.9	7.1	6.9							
2 - 48.9 4 - 6 - 7 - 7 - 7 - 7 - 7 - 7 - 7 - 7 - 7			7			7			7		6	80 Average Speed [km
800m	70	00m	600m	50	00m	400m	30	00m	200m	100m	0m	
2.5 - 2.2 2.2			6.8]		6.9]		7.1		6.9	8 6 4 2 0

400m

300m

200m

Report Created: Tue 17 December 2024 15:44 GMT+10

700m

600m

500m

[] Ranking at each section and finish

-:--- No data available at this section

800m

NA No data available



0m



Horse/Jockey Name	Jaakuna
Final Rank	7
Fastest Section Time (Section)	0:10.24 (800m)
Top Speed [km/h] (Section)	71.1 (800m)
Race State	Finished



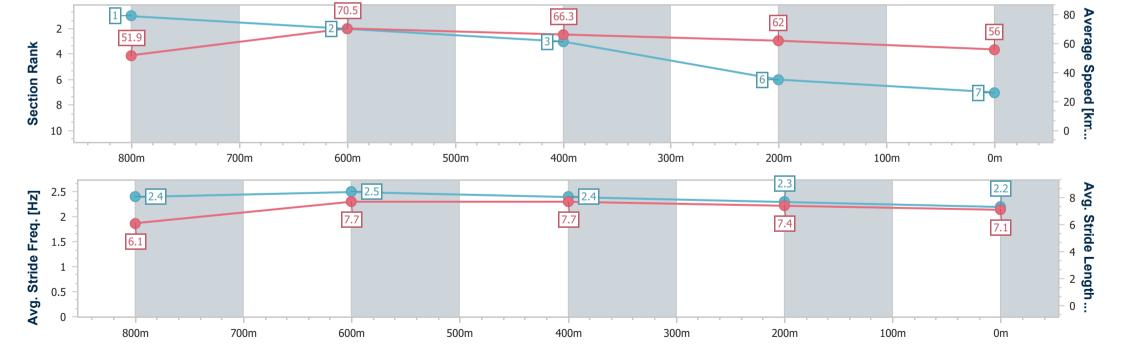
Race 4: KHI Insurance Services Maiden Plate - 950m



17 December 2024 - 15:23

Track Rating: Good 4, Weather: Fine, Rail Position: +1m 1050m-300m, +0m Remainder

Section	Overall	800m	600m	400m	200m
Section Times	0:56.22 [7] (0:10.40)	0:45.82 [1] (0:10.24)	0:35.58 [2] (0:10.97)	0:24.61 [3] (0:11.78)	0:12.83 [6] (0:12.83)
Average Speed [km/h]	51.9	70.5	66.3	62.0	56.0
Top Speed [km/h]	70.7	71.1	68.5	63.6	60.9
Avg. Dist. to Rail [m]	4.5	1.3	1.8	5.4	6.4
Avg. Stride Freq. [Hz]	2.4	2.5	2.4	2.3	2.2
Avg. Stride Length [m]	6.1	7.7	7.7	7.4	7.1



Report Created: Tue 17 December 2024 15:44 GMT+10

[] Ranking at each section and finish

-:--- No data available at this section

NA No data available



Page 8/8



Race 5: Ladbrokes Blackbook QTIS Three-Years-Old Maiden Handicap - 1250m

17 December 2024 - 15:57



Track Rating: Good 4, Weather: Fine, Rail Position: +1m 1050m-300m, +0m Remainder

Sectio Field 1		5				Overall 1:15.65 (0:16.83)	1000m 0:58.82 (0:11.74)	800m 0:47.08 (0:11.71)	600m 0:35.37 (0:11.86)	400m 0:23.51 (0:11.77)	200m 0:11.74 (0:11.74)		Last 600m 0:35.37	
Rank	TAB	B Horse/Jockey	Barrier	Top Speed [km/h]	Fastest Section							Margin		Distance Travelled [m]
1	7	LOVE 'N' VISION	8	65.0	0:11.53	1:15.65 [1]	0:58.59 [4]	0:46.67 [4]	0:35.14 [4]	0:23.36 [2]	0:11.74 [1]	1:15.65	0:35.14	
		Adam Spinks		400m	800m	(0:17.06)	(0:11.92)	(0:11.53)	(0:11.78)	(0:11.62)	(0:11.74)			
2	1	THE HONEY BADGER	7	65.9	0:11.59	1:15.70 [2]	0:58.18 [6]	0:46.57 [5]	0:34.98 [5]	0:23.37 [3]	0:11.77 [3]	0.29L	0:34.98	-8
		Scott Sheargold		Overall	800m	(0:17.52)	(0:11.61)	(0:11.59)	(0:11.61)	(0:11.60)	(0:11.77)			
3	5	MARCH MADNESS	4	66.3	0:11.62	1:15.82 [3]	0:58.87 [2]	0:47.25 [1]	0:35.49 [2]	0:23.68 [1]	0:11.90 [2]	1.04L	0:35.49	-11
		Chelsea Jokic		Overall	1000m	(0:16.95)	(0:11.62)	(0:11.76)	(0:11.81)	(0:11.78)	(0:11.90)			
4	6	SODAMCUTE	3	65.0	0:11.64	1:16.02 [4]	0:59.00 [3]	0:47.23 [3]	0:35.59 [3]	0:23.53 [5]	0:11.82 [5]	2.22L	0:35.59	-2
		Nathan Day		Overall	800m	(0:17.02)	(0:11.77)	(0:11.64)	(0:12.06)	(0:11.71)	(0:11.82)			
5	3	THE COPS	1	67.3	0:11.69	1:16.14 [5]	0:59.31 [1]	0:47.55 [2]	0:35.86 [1]	0:23.81 [3]	0:12.07 [4]	2.93L	0:35.86	-6
		Adrian Layt		Overall	800m	(0:16.83)	(0:11.76)	(0:11.69)	(0:12.05)	(0:11.74)	(0:12.07)			
6	4	SAN TAN TONI	5	66.7	0:11.63	1:16.40 [6]	0:59.18 [5]	0:47.25 [6]	0:35.62 [6]	0:23.90 [6]	0:12.06 [6]	4.42L	0:35.62	-10
		Pietro Romeo		Overall	800m	(0:17.22)	(0:11.93)	(0:11.63)	(0:11.72)	(0:11.84)	(0:12.06)			
7	8	CLUCK	2	65.7	0:11.91	1:18.77 [7]	1:01.08 [7]	0:49.17 [7]	0:37.17 [7]	0:25.06 [7]	0:12.71 [7]	18.4L	0:37.17	-12
		Isabella Teh		Overall	1000m	(0:17.69)	(0:11.91)	(0:12.00)	(0:12.11)	(0:12.35)	(0:12.71)			

Scratched: Chocmint (#2)

Report Created: Tue 17 December 2024 16:14 GMT (Note: Timing is based on position data)

[] Ranking at each section and finish .:-..- No data available at this section

SCN Saddle cloth number
DNF Did not finish

DNF Did not finishDNT Did not track





Horse/Jockey Name	Love 'N' Vision
Final Rank	1
Fastest Section Time (Section)	0:11.53 (800m)
Top Speed [km/h] (Section)	65.0 (400m)
Race State	Finished



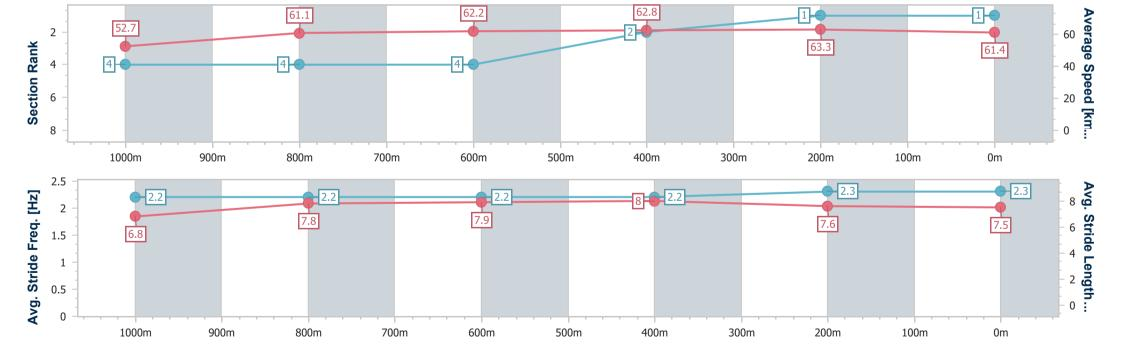
Race 5: Ladbrokes Blackbook QTIS Three-Years-Old Maiden Handicap - 1250m



17 December 2024 - 15:57

Track Rating: Good 4, Weather: Fine, Rail Position: +1m 1050m-300m, +0m Remainder

Section	Overall	1000m	800m	600m	400m	200m		
Section Times	1:15.65 [1] (0:17.06)	0:58.59 [4] (0:11.92)	0:46.67 [4] (0:11.53)	0:35.14 [4] (0:11.78)	0:23.36 [2] (0:11.62)	0:11.74 [1] (0:11.74)		
Average Speed [km/h]	52.7	61.1	62.2	62.8	63.3	61.4		
Top Speed [km/h]	64.9	62.3	63.5	64.0	65.0	63.1		
Avg. Dist. to Rail [m]	3.9	1.4	2.5	3.6	7.3	7.1		
Avg. Stride Freq. [Hz]	2.2	2.2	2.2	2.2	2.3	2.3		
Avg. Stride Length [m]	6.8	7.8	7.9	8.0	7.6	7.5		



Report Created: Tue 17 December 2024 16:14 GMT+10

[] Ranking at each section and finish

-:--- No data available at this section

NA No data available



Page 2/8



Horse/Jockey Name	The Honey Badger
Final Rank	2
Fastest Section Time (Section)	0:11.59 (800m)
Top Speed [km/h] (Section)	65.9 (Overall)
Race State	Finished



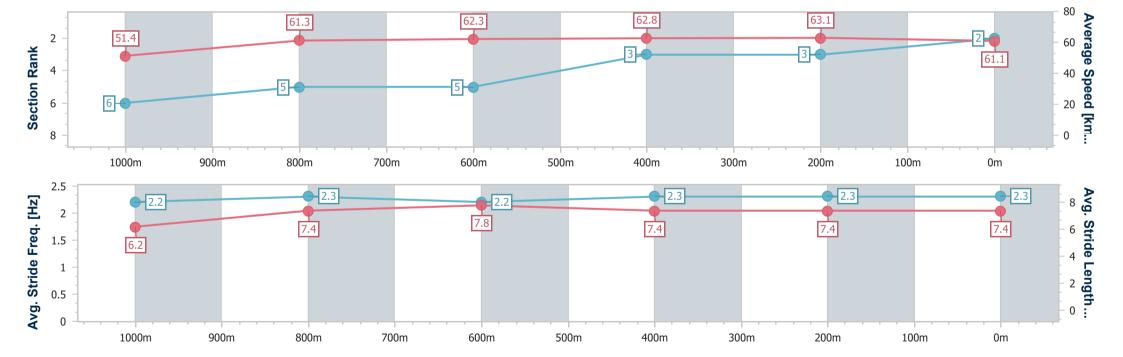
Race 5: Ladbrokes Blackbook QTIS Three-Years-Old Maiden Handicap - 1250m



17 December 2024 - 15:57

Track Rating: Good 4, Weather: Fine, Rail Position: +1m 1050m-300m, +0m Remainder

Section	Overall	1000m	800m	600m	400m	200m			
Section Times	1:15.70 [2] (0:17.52)	0:58.18 [6] (0:11.61)	0:46.57 [5] (0:11.59)	0:34.98 [5] (0:11.61)	0:23.37 [3] (0:11.60)	0:11.77 [3] (0:11.77)			
Average Speed [km/h]	51.4	61.3	62.3	62.8	63.1	61.1			
Top Speed [km/h]	65.9	63.1	63.6	63.7	63.7	62.8			
Avg. Dist. to Rail [m]	3.8	1.7	0.3	1.8	7.2	10.1			
Avg. Stride Freq. [Hz]	2.2	2.3	2.2	2.3	2.3	2.3			
Avg. Stride Length [m]	6.2	7.4	7.8	7.4	7.4	7.4			



Report Created: Tue 17 December 2024 16:14 GMT+10

[] Ranking at each section and finish

-:--- No data available at this section

NA No data available



Page 3/8



Horse/Jockey Name	March Madness
Final Rank	3
Fastest Section Time (Section)	0:11.62 (1000m)
Top Speed [km/h] (Section)	66.3 (Overall)
Race State	Finished



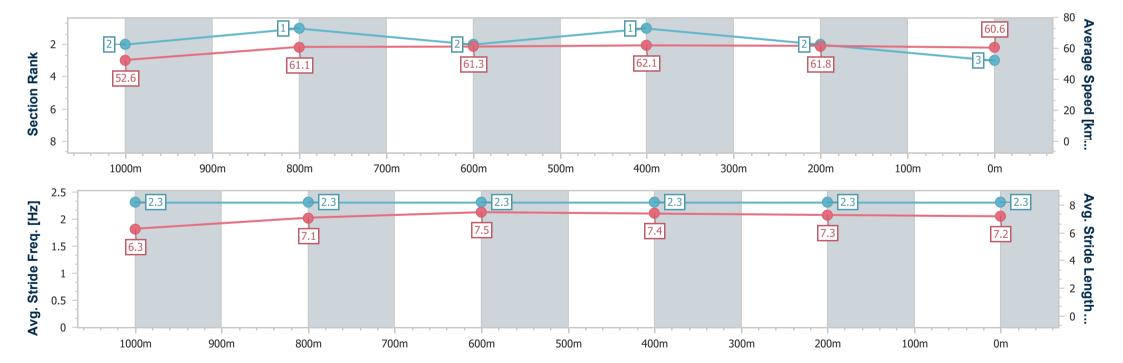
Race 5: Ladbrokes Blackbook QTIS Three-Years-Old Maiden Handicap - 1250m



17 December 2024 - 15:57

Track Rating: Good 4, Weather: Fine, Rail Position: +1m 1050m-300m, +0m Remainder

Section	Overall	1000m	800m	600m	400m	200m
Section Times	1:15.82 [3] (0:16.95)	0:58.87 [2] (0:11.62)	0:47.25 [1] (0:11.76)	0:35.49 [2] (0:11.81)	0:23.68 [1] (0:11.78)	0:11.90 [2] (0:11.90)
Average Speed [km/h]	52.6	61.1	61.3	62.1	61.8	60.6
Top Speed [km/h]	66.3	62.6	62.5	63.1	63.2	61.9
Avg. Dist. to Rail [m]	2.4	1.7	1.5	2.2	5.6	7.5
Avg. Stride Freq. [Hz]	2.3	2.3	2.3	2.3	2.3	2.3
Avg. Stride Length [m]	6.3	7.1	7.5	7.4	7.3	7.2



Report Created: Tue 17 December 2024 16:14 GMT+10

[] Ranking at each section and finish

-:--- No data available at this section

NA No data available





Horse/Jockey Name	Sodamcute
Final Rank	4
Fastest Section Time (Section)	0:11.64 (800m)
Top Speed [km/h] (Section)	65.0 (Overall)
Race State	Finished



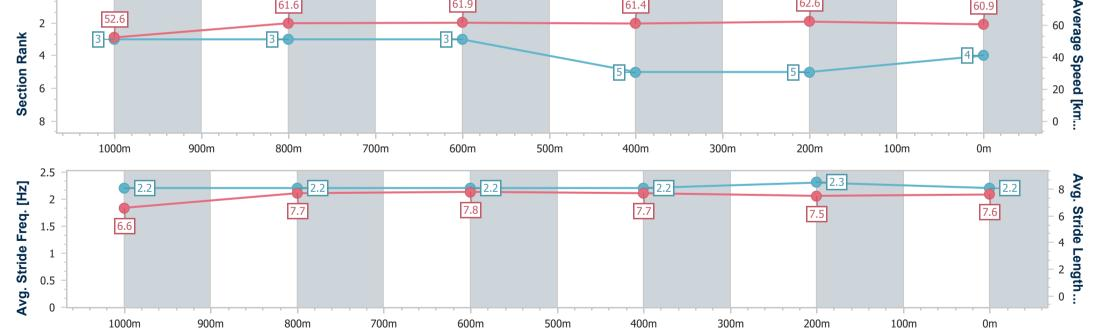
Race 5: Ladbrokes Blackbook QTIS Three-Years-Old Maiden Handicap - 1250m



17 December 2024 - 15:57

Track Rating: Good 4, Weather: Fine, Rail Position: +1m 1050m-300m, +0m Remainder

Section	Overall	1000m	800m	600m	400m	200m				
Section Times	1:16.02 [4] (0:17.02)	0:59.00 [3] (0:11.77)	0:47.23 [3] (0:11.64)	0:35.59 [3] (0:12.06)	0:23.53 [5] (0:11.71)	0:11.82 [5] (0:11.82)				
Average Speed [km/h]	52.6	61.6	61.9	61.4	62.6	60.9				
Top Speed [km/h]	65.0	62.9	63.0	63.2	64.5	62.7				
Avg. Dist. to Rail [m]	1.8	2.3	4.3	4.0	5.8	7.0				
Avg. Stride Freq. [Hz]	2.2	2.2	2.2	2.2	2.3	2.2				
Avg. Stride Length [m]	6.6	7.7	7.8	7.7	7.5	7.6				



Report Created: Tue 17 December 2024 16:14 GMT+10

[] Ranking at each section and finish

-:--- No data available at this section

NA No data available





Horse/Jockey Name	The Cops
Final Rank	5
Fastest Section Time (Section)	0:11.69 (800m)
Top Speed [km/h] (Section)	67.3 (Overall)
Race State	Finished



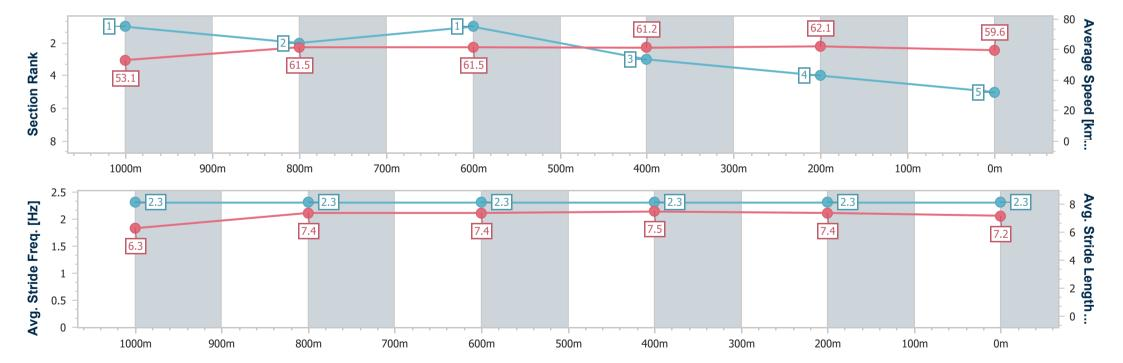
Race 5: Ladbrokes Blackbook QTIS Three-Years-Old Maiden Handicap - 1250m



17 December 2024 - 15:57

Track Rating: Good 4, Weather: Fine, Rail Position: +1m 1050m-300m, +0m Remainder

Section	Overall	1000m	800m	600m	400m	200m				
Section Times	1:16.14 [5] (0:16.83)	0:59.31 [1] (0:11.76)	0:47.55 [2] (0:11.69)	0:35.86 [1] (0:12.05)	0:23.81 [3] (0:11.74)	0:12.07 [4] (0:12.07)				
Average Speed [km/h]	53.1	61.5	61.5	61.2	62.1	59.6				
Top Speed [km/h]	67.3	63.2	62.8	62.3	62.9	61.9				
Avg. Dist. to Rail [m]	2.3	1.2	2.7	3.6	3.3	3.5				
Avg. Stride Freq. [Hz]	2.3	2.3	2.3	2.3	2.3	2.3				
Avg. Stride Length [m]	6.3	7.4	7.4	7.5	7.4	7.2				



Report Created: Tue 17 December 2024 16:14 GMT+10

[] Ranking at each section and finish

-:--- No data available at this section

NA No data available



Page 6/8



Horse/Jockey Name	San Tan Toni
Final Rank	6
Fastest Section Time (Section)	0:11.63 (800m)
Top Speed [km/h] (Section)	66.7 (Overall)
Race State	Finished



Race 5: Ladbrokes Blackbook QTIS Three-Years-Old Maiden Handicap - 1250m



17 December 2024 - 15:57

Track Rating: Good 4, Weather: Fine, Rail Position: +1m 1050m-300m, +0m Remainder

Section	1	Overall	1000m	800m	600m	400m	200m						
Section Tir	mes	1:16.40 [6] (0:17.22)	0:59.18 [5] (0:11.93)	0:47.25 [6] (0:11.63)	0:35.62 [6] (0:11.72)	0:23.90 [6] (0:11.84)	0:12.06 [6] (0:12.06)						
Average Speed	d [km/h]	51.5	59.9	62.0	62.0	62.4	59.6						
Top Speed [I	km/h]	66.7	62.0	63.6	64.0	64.0	62.3						
Avg. Dist. to R	Rail [m]	4.4	1.2	0.5	1.9	8.0	8.2						
Avg. Stride Fre	eq. [Hz]	2.2	2.3	2.2	2.3	2.3	2.3						
Avg. Stride Ler	ngth [m]	6.6	7.2	7.8	7.6	7.4	7.3						
Section Rank			6	_	ļ	6		62		62.4		59.6	Average Speed [km
2.5	1000m	900m	800r	n 7	00m	600m	500m	400m 2.3	300m	200m	100m	0m 2.3 7.3	Avg. Stride L
0.5 - 0.5 -													Length

500m

400m

300m

200m

Report Created: Tue 17 December 2024 16:14 GMT+10

900m

800m

700m

600m

[] Ranking at each section and finish

-:--- No data available at this section

1000m

NA No data available



0m



Horse/Jockey Name	Cluck
Final Rank	7
Fastest Section Time (Section)	0:11.91 (1000m)
Top Speed [km/h] (Section)	65.7 (Overall)
Race State	Finished



Race 5: Ladbrokes Blackbook QTIS Three-Years-Old Maiden Handicap - 1250m



17 December 2024 - 15:57

Track Rating: Good 4, Weather: Fine, Rail Position: +1m 1050m-300m, +0m Remainder

Section	Overall	1000m	800m	600m	400m	200m						
Section Times	1:18.77 [7] (0:17.69)	1:01.08 [7] (0:11.91)	0:49.17 [7] (0:12.00)	0:37.17 [7] (0:12.11)	0:25.06 [7] (0:12.35)	0:12.71 [7] (0:12.71)						
Average Speed [km/h]	49.7	59.0	60.0	60.7	59.0	56.4						
Top Speed [km/h]	65.7	62.2	62.4	63.7	59.8	59.3						
Avg. Dist. to Rail [m]	7.1	3.0	2.5	2.7	3.3	1.8						
Avg. Stride Freq. [Hz]	2.3	2.3	2.3	2.4	2.3	2.3						
Avg. Stride Length [m]	6.1	7.1	7.2	7.2	7.0	6.9						
2 - 49.7 4 - 6 - 7 8 - 1000m	900m	7 800r	m 7	00m	600m	500m	7 400m	300m	200m	100m	7 0m	Average Speed Km
2.5 2 1.5 1 0.5		7	2.3		7.2		7.2		7 2.3		6.9	8 9 6 Stride Length

500m

400m

300m

200m

Report Created: Tue 17 December 2024 16:14 GMT+10

900m

800m

700m

600m

Ranking at each section and finish []

No data available at this section -:----

1000m

No data available NA



0m



Race 6: Greenfield Energy BM75 Handicap - 1400m

17 December 2024 - 16:28



Track Rating: Good 4, Weather: Fine, Rail Position: +1m 1050m-300m, +0m Remainder

Section Field		5				Overall 1:22.57 (0:14.03)	1200m 1:08.54 (0:10.22)	1000m 0:58.32 (0:11.14)	800m 0:47.18 (0:11.50)	600m 0:35.68 (0:11.90)	400m 0:23.78 (0:11.99)	Last 600m 0:35.68	
Rank	TAB	B Horse/Jockey	Barrier	Top Speed [km/h]	Fastest Section								Distance Travelled [m]
1	4	LIDDER VALLEY	4	70.8	0:10.57	1:22.57 [1]	1:07.98 [5]	0:57.41 [7]	0:46.40 [6]	0:35.07 [6]	0:23.32 [5]	0:35.07	
		Sean Cormack		1200m	1200m	(0:14.59)	(0:10.57)	(0:11.01)	(0:11.33)	(0:11.75)	(0:11.55)		
2	7	SPIRIT MEISTER	5	70.4	0:10.27	1:22.98 [2]	1:08.62 [3]	0:58.35 [3]	0:47.27 [2]	0:35.88 [2]	0:24.00 [2]	0:35.88	-1
		Nathan Day		1200m	1200m	(0:14.36)	(0:10.27)	(0:11.08)	(0:11.39)	(0:11.88)	(0:11.88)		
3	3	INCHING CLOSER	3	70.5	0:10.27	1:23.08 [3]	1:08.59 [4]	0:58.32 [4]	0:47.27 [4]	0:35.82 [4]	0:24.08 [3]	0:35.82	-5
		Wanderson D'Avila		1200m	1200m	(0:14.49)	(0:10.27)	(0:11.05)	(0:11.45)	(0:11.74)	(0:11.78)		
4	6	MISS SEATTLE	1	70.7	0:10.35	1:23.08 [4]	1:08.80 [2]	0:58.45 [2]	0:47.27 [3]	0:35.82 [3]	0:23.99 [4]	0:35.82	-4
		Jackson Murphy		Overall	1200m	(0:14.28)	(0:10.35)	(0:11.18)	(0:11.45)	(0:11.83)	(0:11.92)		
5	2	CRYSTAL CHIEF	2	71.6	0:10.22	1:23.25 [5]	1:09.22 [1]	0:59.00 [1]	0:47.86 [1]	0:36.36 [1]	0:24.46 [1]	0:36.36	-3
		Tyler Leslight		Overall	1200m	(0:14.03)	(0:10.22)	(0:11.14)	(0:11.50)	(0:11.90)	(0:12.10)		
6	5	CASTILE	6	71.0	0:10.30	1:23.33 [6]	1:08.49 [7]	0:58.19 [6]	0:47.04 [7]	0:35.65 [7]	0:23.79 [7]	0:35.65	+1
		Chelsea Jokic		1200m	1200m	(0:14.84)	(0:10.30)	(0:11.15)	(0:11.39)	(0:11.86)	(0:11.76)		
7	1	INDICTMENT	7	71.6	0:10.21	1:24.49 [7]	1:09.67 [6]	0:59.46 [5]	0:48.50 [5]	0:37.11 [5]	0:25.20 [6]	0:37.11	-1
		Ryan Wiggins		1200m	1200m	(0:14.82)	(0:10.21)	(0:10.96)	(0:11.39)	(0:11.91)	(0:12.02)		

Report Created: Tue 17 December 2024 16:53 GMT (Note: Timing is based on position data)



Ranking at each section and finish No data available at this section

SCN DNF DNT

N Saddle cloth numberIF Did not finishIT Did not track





Race 6: Greenfield Energy BM75 Handicap - 1400m

17 December 2024 - 16:28



Track Rating: Good 4, Weather: Fine, Rail Position: +1m 1050m-300m, +0m Remainder

Section 200m Last 600m **Field Times** 0:11.79 0:35.68 (0:11.79)

Rank TAB Horse/Jockey Barrier Top Speed [km/h] Fastest Fravelled [m] 1 4 LIDDER VALLEY 4 70.8 0:10.57 0:11.77 [2] 1:22.57 0:35.07 0:35.07 0:00.00							(**************************************				
Sean Cormack 1200m 1200m 1201m (0:11.77)	Rank	TAB	Horse/Jockey	Barrier				Margin			Distance Travelled [m]
2 7 SPIRIT MEISTER Nathan Day 1200m 1200m 1200m (0:12.12 [3] 2.38L 0:35.88 -1 Nathan Day 3 NINCHING CLOSER Wanderson D'Avila 1200m 1200m 1200m (0:12.30 [1] 2.97L 0:35.82 -5 Wanderson D'Avila 1200m 1200m 1200m (0:12.30) 4 6 MISS SEATTLE 1 70.7 0:10.35 0:12.07 [5] 3.02L 0:35.82 -4 Jackson Murphy Overall 1200m (0:12.07) 5 2 CRYSTAL CHIEF 2 71.6 0:10.22 0:12.36 [4] 4.01L 0:36.36 -3 Tyler Leslight Overall 1200m (0:12.36) 6 5 CASTILE 6 71.0 0:01.30 0:12.03 [6] 4.46L Chelsea Jokic 1200m 1200m (0:12.03) 7 1 INDICTMENT 7 7 71.6 0:10.21 0:13.18 [7] 11.27L	1	4	LIDDER VALLEY	4	70.8	0:10.57	0:11.77 [2]	1:22.57	0:3	35.07	
Nathan Day 1200m 1200m (0:12.12) 3 3 INCHING CLOSER Wanderson D'Avila 3 70.5 0:10.27 0:12.30 [1] 0:12.30 [1] 2.97L 0:35.82 -5 0:10.27 0:10.35 0:12.07 [5] 0:10.20 [1] 4 6 MISS SEATTLE Jackson Murphy 1 70.7 0:10.35 0:12.07 [5] 0:10.20 (0:12.07) 3.02L 0:35.82 -4 0:10.20 (0:12.07) 5 2 CRYSTAL CHIEF 2 71.6 0:10.22 0:12.36 [4] 4.01L 0:36.36 -3 0:10.20 (0:12.36) 0:36.36 -3 0:10.20 (0:12.36) 6 5 CASTILE 6 71.0 0:10.30 0:12.03 [6] 4.46L 0:35.65 1:10.20 (0:12.03) 7 1 INDICTMENT 7 71.6 0:10.21 0:13.18 [7] 11.27L 0:37.11 -1			Sean Cormack		1200m	1200m	(0:11.77)				
3 3 INCHING CLOSER Wanderson D'Avila 3 70.5 0:10.27 0:12.30 [1] 2.97L 0:35.82 -5 4 6 MISS SEATTLE Jackson Murphy 1 70.7 0:10.35 0:12.07 [5] 3.02L 0:35.82 -4 5 2 CRYSTAL CHIEF 2 71.6 0:10.22 0:12.36 [4] 4.01L 0:36.36 -3 Tyler Leslight Overall 1200m (0:12.36) 4.46L 0:35.65 +1 Chelsea Jokic 1200m 1200m (0:12.03) 11.27L 0:37.11 -1	2	7	SPIRIT MEISTER	5	70.4	0:10.27	0:12.12 [3]	2.38L	0:3	35.88	-1
Wanderson D'Avila 1200m 1200m (0:12.30) 4 6 MISS SEATTLE Jackson Murphy 1 70.7 Overall Properties (0:12.07) 3.02L 0:35.82 Properties (0:12.07) 5 2 CRYSTAL CHIEF Properties (1.200m) 2 71.6 Overall Properties (1.200m) (0:12.36) Properties (0:12.36) 4.01L 0:36.36 Properties (1.200m) 3.02L 6 Foundation (1.200m) 5 CASTILE Chiese Jokic 6 71.0 Overall Properties (1.200m) 0:10.30 Overall Properties (1.200m) 4.46L 0:35.65 Properties (1.200m) 4.46L 0:35.65 Properties (1.200m) 4.46L 0:37.11 Properties (1.200m) 4.46L 4.46L 4.46L 4.46L 4.46L <t< th=""><th></th><th></th><th>Nathan Day</th><th></th><th>1200m</th><th>1200m</th><th>(0:12.12)</th><th></th><th></th><th></th><th></th></t<>			Nathan Day		1200m	1200m	(0:12.12)				
4 6 MISS SEATTLE Jackson Murphy 1 70.7 0:10.35 0:12.07 [5] 3.02L 0:35.82 -4 5 2 CRYSTAL CHIEF 2 71.6 0:10.22 0:12.36 [4] 4.01L 0:36.36 -3 Tyler Leslight Overall 1200m (0:12.36) 6 5 CASTILE Chelsea Jokic 6 71.0 0:10.30 0:12.03 [6] 4.46L 0:35.65 +1 Chelsea Jokic 1200m 1200m (0:12.03) 11.27L 0:37.11 -1	3	3	INCHING CLOSER	3	70.5	0:10.27	0:12.30 [1]	2.97L	0:3	35.82	-5
Jackson Murphy Overall 1200m (0:12.07) 5 2 CRYSTAL CHIEF 2 71.6 0:10.22 0:12.36 [4] 4.01L 0:36.36 -3 Tyler Leslight Overall 1200m (0:12.36) 4.46L 0:35.65 +1 Chelsea Jokic 1200m 1200m (0:12.03) 4.46L 0:37.11 -1 7 1 INDICTMENT 7 71.6 0:10.21 0:13.18 [7] 11.27L 0:37.11 -1			Wanderson D'Avila		1200m	1200m	(0:12.30)				
5 2 CRYSTAL CHIEF 2 71.6 0:10.22 0:12.36 [4] 4.01L 0:36.36 -3 Tyler Leslight Overall 1200m (0:12.36) 0:12.03 [6] 4.46L 0:35.65 +1 Chelsea Jokic 1200m 1200m (0:12.03) 7 1 INDICTMENT 7 71.6 0:10.21 0:13.18 [7] 11.27L 0:37.11 -1	4	6	MISS SEATTLE	1	70.7	0:10.35	0:12.07 [5]	3.02L	0:3	35.82	-4
Tyler Leslight Overall 1200m (0:12.36) 6			Jackson Murphy		Overall	1200m	(0:12.07)				
6 5 CASTILE 6 71.0 0:10.30 0:12.03 [6] 4.46L 0:35.65 +1 Chelsea Jokic 1200m 1200m (0:12.03) 7 1 INDICTMENT 7 71.6 0:10.21 0:13.18 [7] 11.27L 0:37.11 -1	5	2	CRYSTAL CHIEF	2	71.6	0:10.22	0:12.36 [4]	4.01L	0:3	36.36	-3
Chelsea Jokic 1200m 1200m (0:12.03) 7 1 INDICTMENT 7 71.6 0:10.21 0:13.18 [7] 11.27L 0:37.11 -1			Tyler Leslight		Overall	1200m	(0:12.36)				
7 1 INDICTMENT 7 71.6 0:10.21 0:13.18 [7] 11.27L 0:37.11 -1	6	5	CASTILE	6	71.0	0:10.30	0:12.03 [6]	4.46L	0:3	35.65	+1
			Chelsea Jokic		1200m	1200m	(0:12.03)				
Ryan Wiggins 1200m 1200m (0:13.18)	7	1	INDICTMENT	7	71.6	0:10.21	0:13.18 [7]	11.27L	0:3	37.11	-1
			Ryan Wiggins		1200m	1200m	(0:13.18)				

Report Created: Tue 17 December 2024 16:53 GMT (Note: Timing is based on position data)



NA

Ranking at each section and finish No data available at this section No data available

SCN Saddle cloth number DNF Did not finish DNT Did not track





Horse/Jockey Name	Lidder Valley
Final Rank	1
Fastest Section Time (Section)	0:10.57 (1200m)
Top Speed [km/h] (Section)	70.8 (1200m)
Race State	Finished



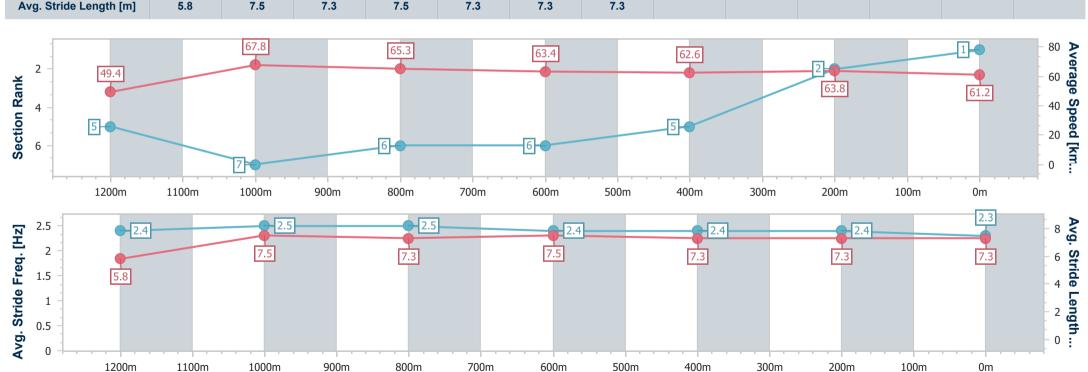
Race 6: Greenfield Energy BM75 Handicap - 1400m



17 December 2024 - 16:28

Track Rating: Good 4, Weather: Fine, Rail Position: +1m 1050m-300m, +0m Remainder

Section	Overall	1200m	1000m	800m	600m	400m	200m	
Section Times	1:22.57 [1] (0:14.59)	1:07.98 [5] (0:10.57)	0:57.41 [7] (0:11.01)	0:46.40 [6] (0:11.33)	0:35.07 [6] (0:11.75)	0:23.32 [5] (0:11.55)	0:11.77 [2] (0:11.77)	
Average Speed [km/h]	49.4	67.8	65.3	63.4	62.6	63.8	61.2	
Top Speed [km/h]	70.7	70.8	65.8	64.7	63.5	64.6	64.0	
Avg. Dist. to Rail [m]	4.3	0.8	0.8	0.2	2.7	9.3	9.7	
Avg. Stride Freq. [Hz]	2.4	2.5	2.5	2.4	2.4	2.4	2.3	
Avg. Stride Length [m]	5.8	7.5	7.3	7.5	7.3	7.3	7.3	



Report Created: Tue 17 December 2024 16:53 GMT+10

[] Ranking at each section and finish

-:--- No data available at this section

NA No data available





Horse/Jockey Name Spirit Meister Final Rank 2 Fastest Section Time (Section) 0:10.27 (1200m) Top Speed [km/h] (Section) 70.4 (1200m) Race State Finished



Ladbrokes Cannon Park QLD Professional

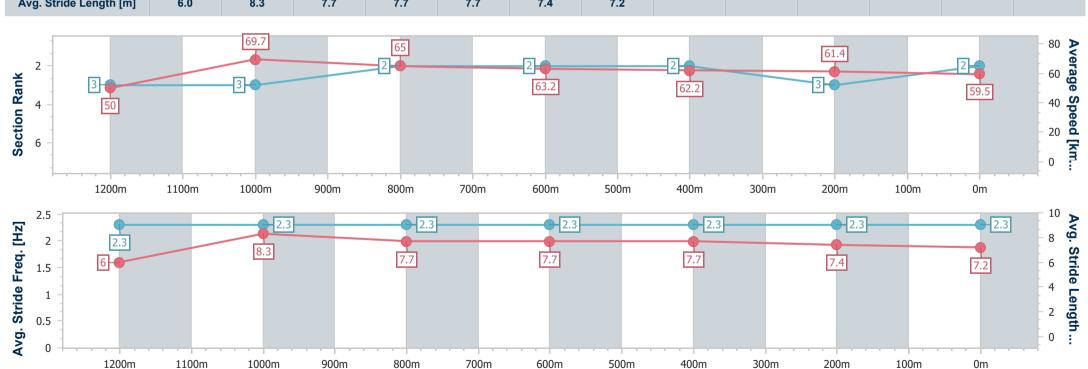
Race 6: Greenfield Energy BM75 Handicap - 1400m



17 December 2024 - 16:28

Track Rating: Good 4, Weather: Fine, Rail Position: +1m 1050m-300m, +0m Remainder

Section	Overall	1200m	1000m	800m	600m	400m	200m
Section Times	1:22.98 [2] (0:14.36)	1:08.62 [3] (0:10.27)	0:58.35 [3] (0:11.08)	0:47.27 [2] (0:11.39)	0:35.88 [2] (0:11.88)	0:24.00 [2] (0:11.88)	0:12.12 [3] (0:12.12)
Average Speed [km/h]	50.0	69.7	65.0	63.2	62.2	61.4	59.5
Top Speed [km/h]	69.7	70.4	68.6	64.3	63.3	62.8	60.7
Avg. Dist. to Rail [m]	3.8	1.4	1.2	3.5	3.9	5.9	6.7
Avg. Stride Freq. [Hz]	2.3	2.3	2.3	2.3	2.3	2.3	2.3
Avg. Stride Length [m]	6.0	8.3	7.7	7.7	7.7	7.4	7.2



Report Created: Tue 17 December 2024 16:53 GMT+10

[] Ranking at each section and finish

-:--- No data available at this section

NA No data available



Page 4/9



Horse/Jockey Name Inching Closer Final Rank 3 Fastest Section Time (Section) 0:10.27 (1200m) Top Speed [km/h] (Section) 70.5 (1200m) Race State Finished



Ladbrokes Cannon Park QLD Professional

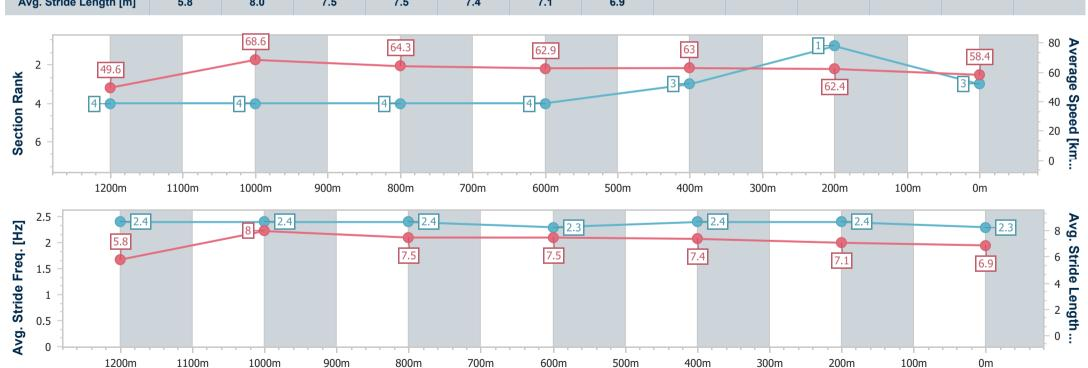
Race 6: Greenfield Energy BM75 Handicap - 1400m



17 December 2024 - 16:28

Track Rating: Good 4, Weather: Fine, Rail Position: +1m 1050m-300m, +0m Remainder

Section	Overall	1200m	1000m	800m	600m	400m	200m
Section Times	1:23.08 [3] (0:14.49)	1:08.59 [4] (0:10.27)	0:58.32 [4] (0:11.05)	0:47.27 [4] (0:11.45)	0:35.82 [4] (0:11.74)	0:24.08 [3] (0:11.78)	0:12.30 [1] (0:12.30)
Average Speed [km/h]	49.6	68.6	64.3	62.9	63.0	62.4	58.4
Top Speed [km/h]	69.6	70.5	67.0	64.1	63.8	64.0	61.4
Avg. Dist. to Rail [m]	6.0	5.2	2.5	2.5	3.9	6.9	9.2
Avg. Stride Freq. [Hz]	2.4	2.4	2.4	2.3	2.4	2.4	2.3
Avg. Stride Length [m]	5.8	8.0	7.5	7.5	7.4	7.1	6.9



Report Created: Tue 17 December 2024 16:53 GMT+10

[] Ranking at each section and finish

-:--- No data available at this section

NA No data available



Page 5/9



Horse/Jockey Name	Miss Seattle
Final Rank	4
Fastest Section Time (Section)	0:10.35 (1200m)
Top Speed [km/h] (Section)	70.7 (Overall)
Race State	Finished



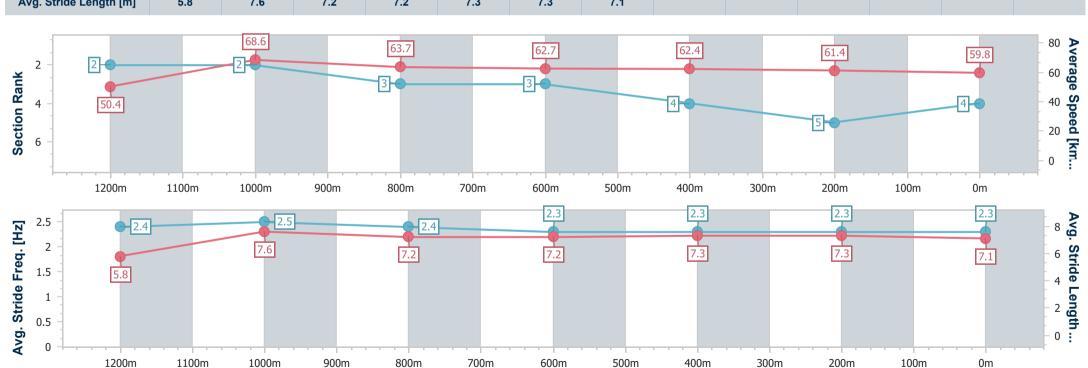
Race 6: Greenfield Energy BM75 Handicap - 1400m



17 December 2024 - 16:28

Track Rating: Good 4, Weather: Fine, Rail Position: +1m 1050m-300m, +0m Remainder

Section	Overall	1200m	1000m	800m	600m	400m	200m	
Section Times	1:23.08 [4] (0:14.28)	1:08.80 [2] (0:10.35)	0:58.45 [2] (0:11.18)	0:47.27 [3] (0:11.45)	0:35.82 [3] (0:11.83)	0:23.99 [4] (0:11.92)	0:12.07 [5] (0:12.07)	
Average Speed [km/h]	50.4	68.6	63.7	62.7	62.4	61.4	59.8	
Top Speed [km/h]	70.7	70.5	66.8	63.2	64.1	63.2	61.7	
Avg. Dist. to Rail [m]	5.4	3.3	1.4	0.7	3.0	6.2	5.9	
Avg. Stride Freq. [Hz]	2.4	2.5	2.4	2.3	2.3	2.3	2.3	
Avg. Stride Length [m]	5.8	7.6	7.2	7.2	7.3	7.3	7.1	



Report Created: Tue 17 December 2024 16:53 GMT+10

[] Ranking at each section and finish

-:--- No data available at this section

NA No data available



Page 6/9



Horse/Jockey Name	Crystal Chief
Final Rank	5
Fastest Section Time (Section)	0:10.22 (1200m)
Top Speed [km/h] (Section)	71.6 (Overall)
Race State	Finished



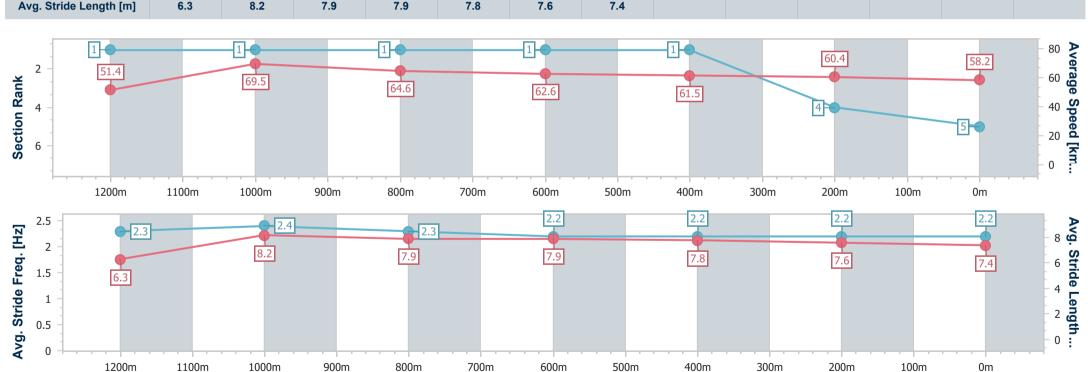
Race 6: Greenfield Energy BM75 Handicap - 1400m



17 December 2024 - 16:28

Track Rating: Good 4, Weather: Fine, Rail Position: +1m 1050m-300m, +0m Remainder

Section	Overall	1200m	1000m	800m	600m	400m	200m
Section Times	1:23.25 [5] (0:14.03)	1:09.22 [1] (0:10.22)	0:59.00 [1] (0:11.14)	0:47.86 [1] (0:11.50)	0:36.36 [1] (0:11.90)	0:24.46 [1] (0:12.10)	0:12.36 [4] (0:12.36)
Average Speed [km/h]	51.4	69.5	64.6	62.6	61.5	60.4	58.2
Top Speed [km/h]	71.6	71.4	66.5	63.5	62.7	61.7	59.7
Avg. Dist. to Rail [m]	4.7	2.7	1.3	1.2	2.5	4.1	2.2
Avg. Stride Freq. [Hz]	2.3	2.4	2.3	2.2	2.2	2.2	2.2
Avg. Stride Length [m]	6.3	8.2	7.9	7.9	7.8	7.6	7.4



Report Created: Tue 17 December 2024 16:53 GMT+10

[] Ranking at each section and finish

-:--- No data available at this section

NA No data available



Page 7/9



Horse/Jockey Name	Castile
Final Rank	6
Fastest Section Time (Section)	0:10.30 (1200m)
Top Speed [km/h] (Section)	71.0 (1200m)
Race State	Finished



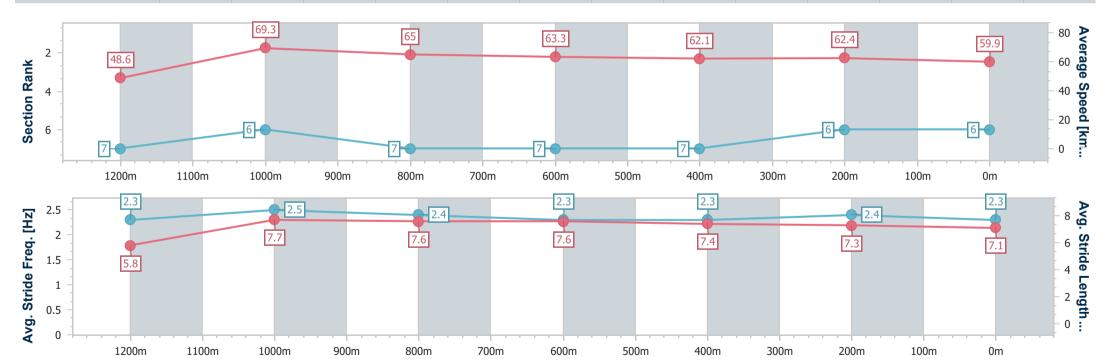
Race 6: Greenfield Energy BM75 Handicap - 1400m



17 December 2024 - 16:28

Track Rating: Good 4, Weather: Fine, Rail Position: +1m 1050m-300m, +0m Remainder

Section	Overall	1200m	1000m	800m	600m	400m	200m
Section Times	1:23.33 [6] (0:14.84)	1:08.49 [7] (0:10.30)	0:58.19 [6] (0:11.15)	0:47.04 [7] (0:11.39)	0:35.65 [7] (0:11.86)	0:23.79 [7] (0:11.76)	0:12.03 [6] (0:12.03)
Average Speed [km/h]	48.6	69.3	65.0	63.3	62.1	62.4	59.9
Top Speed [km/h]	70.3	71.0	67.7	64.6	64.3	63.3	61.5
Avg. Dist. to Rail [m]	4.0	1.7	1.7	1.7	3.2	7.9	9.3
Avg. Stride Freq. [Hz]	2.3	2.5	2.4	2.3	2.3	2.4	2.3
Avg. Stride Length [m]	5.8	7.7	7.6	7.6	7.4	7.3	7.1



Report Created: Tue 17 December 2024 16:53 GMT+10

[] Ranking at each section and finish

-:--- No data available at this section

NA No data available



Page 8/9



Horse/Jockey Name Indictment Final Rank 7 Fastest Section Time (Section) 0:10.21 (1200m) Top Speed [km/h] (Section) 71.6 (1200m) Race State Finished



Ladbrokes Cannon Park QLD Professional

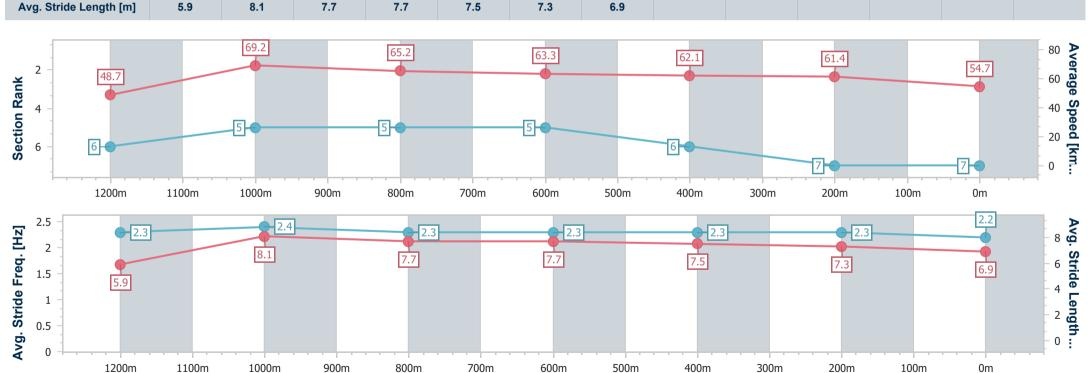
Race 6: Greenfield Energy BM75 Handicap - 1400m



17 December 2024 - 16:28

Track Rating: Good 4, Weather: Fine, Rail Position: +1m 1050m-300m, +0m Remainder

Section	Overall	1200m	1000m	800m	600m	400m	200m	
Section Times	1:24.49 [7] (0:14.82)	1:09.67 [6] (0:10.21)	0:59.46 [5] (0:10.96)	0:48.50 [5] (0:11.39)	0:37.11 [5] (0:11.91)	0:25.20 [6] (0:12.02)	0:13.18 [7] (0:13.18)	
Average Speed [km/h]	48.7	69.2	65.2	63.3	62.1	61.4	54.7	
Top Speed [km/h]	70.9	71.6	66.5	64.1	63.8	62.7	59.9	
Avg. Dist. to Rail [m]	5.9	4.9	1.4	2.6	3.9	11.3	11.9	
Avg. Stride Freq. [Hz]	2.3	2.4	2.3	2.3	2.3	2.3	2.2	
Avg. Stride Length [m]	5.9	8.1	7.7	7.7	7.5	7.3	6.9	



Report Created: Tue 17 December 2024 16:53 GMT+10

[] Ranking at each section and finish

-:--- No data available at this section

NA No data available





Race 7: Powerhouse Property BM58 Handicap - 1250m

17 December 2024 - 17:05



Track Rating: Good 4, Weather: Fine, Rail Position: +1m 1050m-300m, +0m Remainder

Section Field		5				Overall 1:13.79 (0:15.88)	1000m 0:57.91 (0:10.83)	800m 0:47.08 (0:11.22)	600m 0:35.86 (0:11.68)	400m 0:24.18 (0:11.74)	200m 0:12.44 (0:12.44)		Last 600m 0:35.86	
Rank	TAB	Horse/Jockey	Barrier	Top Speed [km/h]	Fastest Section							Margin		Distance Travelled [m]
1	5	I'LLTELLYOUSO	13	71.5	0:10.87	1:13.79 [1]	0:57.91 [1]	0:47.04 [2]	0:35.86 [1]	0:24.18 [1]	0:12.44 [1]	1:13.79	0:35.86	
		Ryan Wiggins		Overall	1000m	(0:15.88)	(0:10.87)	(0:11.18)	(0:11.68)	(0:11.74)	(0:12.44)			
2	11	ELLIE'S DREAM	5	69.3	0:10.90	1:14.01 [2]	0:57.63 [8]	0:46.73 [8]	0:35.53 [8]	0:23.83 [7]	0:11.99 [6]	1.3L	0:35.53	+12
		Sean Cormack		Overall	1000m	(0:16.38)	(0:10.90)	(0:11.20)	(0:11.70)	(0:11.84)	(0:11.99)			
3	6	LORD POWER	3	70.3	0:10.74	1:14.03 [3]	0:57.99 [2]	0:47.25 [3]	0:36.03 [3]	0:24.35 [2]	0:12.45 [2]	1.39L	0:36.03	+3
		Pietro Romeo		Overall	1000m	(0:16.04)	(0:10.74)	(0:11.22)	(0:11.68)	(0:11.90)	(0:12.45)			
4	3	MY ARTIE	9	71.3	0:10.49	1:14.14 [4]	0:57.92 [5]	0:47.43 [1]	0:36.20 [2]	0:24.39 [3]	0:12.47 [3]	2.03L	0:36.20	+8
		Nathan Day		Overall	1000m	(0:16.22)	(0:10.49)	(0:11.23)	(0:11.81)	(0:11.92)	(0:12.47)			
5	7	WANDERLEI	4	69.7	0:10.69	1:14.21 [5]	0:57.82 [9]	0:47.13 [6]	0:36.02 [5]	0:24.28 [5]	0:12.34 [4]	2.45L	0:36.02	+1
		Adrian Layt		Overall	1000m	(0:16.39)	(0:10.69)	(0:11.11)	(0:11.74)	(0:11.94)	(0:12.34)			
6	13	MASTER ORR	10	68.6	0:10.94	1:14.27 [6]	0:57.58 [11]	0:46.64 [11]	0:35.54 [10]	0:23.89 [9]	0:12.07 [9]	2.82L	0:35.54	+8
		Wanderson D'Avila		Overall	1000m	(0:16.69)	(0:10.94)	(0:11.10)	(0:11.65)	(0:11.82)	(0:12.07)			
7	4	OVER THE FALLS	12	68.7	0:10.88	1:14.42 [7]	0:57.75 [10]	0:46.87 [10]	0:35.63 [11]	0:24.02 [11]	0:12.36 [7]	3.7L	0:35.63	+11
		Adam Spinks		Overall	1000m	(0:16.67)	(0:10.88)	(0:11.24)	(0:11.61)	(0:11.66)	(0:12.36)			
8	9	CALL ME HILTON	14	66.5	0:10.98	1:14.63 [8]	0:57.66 [12]	0:46.68 [12]	0:35.47 [12]	0:23.89 [12]	0:12.22 [12]	4.93L	0:35.47	+10
		Isabella Teh		Overall	1000m	(0:16.97)	(0:10.98)	(0:11.21)	(0:11.58)	(0:11.67)	(0:12.22)			
9	10	COURTING SARA	8	69.0	0:10.82	1:14.72 [9]	0:58.39 [7]	0:47.57 [7]	0:36.36 [7]	0:24.46 [8]	0:12.38 [10]	5.46L	0:36.36	+15
		Nathan Thomas		Overall	1000m	(0:16.33)	(0:10.82)	(0:11.21)	(0:11.90)	(0:12.08)	(0:12.38)			
10	1	DEVIL'S INN	1	70.8	0:10.84	1:14.75 [10]	0:58.66 [3]	0:47.82 [4]	0:36.62 [4]	0:24.85 [4]	0:12.81 [5]	5.67L	0:36.62	+1
		Jeffrey Felix		Overall	1000m	(0:16.09)	(0:10.84)	(0:11.20)	(0:11.77)	(0:12.04)	(0:12.81)			

Scratched: Deluxe Legend (#2), Hyde Park (#14)

Report Created: Tue 17 December 2024 17:22 GMT (Note: Timing is based on position data)

[] Ranking at each section and finish .:-..- No data available at this section

NA No data available

SCN Saddle cloth number
DNF Did not finish
DNT Did not track

data processed by TRIPLESDATA



Race 7: Powerhouse Property BM58 Handicap - 1250m

17 December 2024 - 17:05



Track Rating: Good 4, Weather: Fine, Rail Position: +1m 1050m-300m, +0m Remainder

Section Field		s				Overall 1:13.79 (0:15.88)	1000m 0:57.91 (0:10.83)	800m 0:47.08 (0:11.22)	600m 0:35.86 (0:11.68)	400m 0:24.18 (0:11.74)	200m 0:12.44 (0:12.44)		Last 600m 0:35.86	
Rank	TA	B Horse/Jockey	Barrier	Top Speed [km/h]	Fastest Section							Margin		Distance Travelled [m]
11	12	ISLA GIRL	7	67.5	0:11.11	1:15.09 [11]	0:58.90 [4]	0:47.79 [9]	0:36.57 [9]	0:24.70 [10]	0:12.72 [11]	7.62L	0:36.57	+16
		Jackson Murphy		Overall	1000m	(0:16.19)	(0:11.11)	(0:11.22)	(0:11.87)	(0:11.98)	(0:12.72)			
12	8	KOBAYASTAR	6	68.4	0:10.68	1:15.27 [12]	0:58.97 [6]	0:48.29 [5]	0:37.01 [6]	0:25.22 [6]	0:13.13 [8]	8.73L	0:37.01	+9
		Chelsea Jokic		1000m	1000m	(0:16.30)	(0:10.68)	(0:11.28)	(0:11.79)	(0:12.09)	(0:13.13)			

Scratched: Deluxe Legend (#2), Hyde Park (#14)

Report Created: Tue 17 December 2024 17:22 GMT (Note: Timing is based on position data)

[] Ranking at each section and finish No data available at this section No data available NA

SCN Saddle cloth number DNF Did not finish DNT Did not track





Horse/Jockey Name	l'Iltellyouso
Final Rank	1
Fastest Section Time (Section)	0:10.87 (1000m)
Top Speed [km/h] (Section)	71.5 (Overall)
Race State	Finished



400m

300m

200m

Ladbrokes Cannon Park QLD Professional

Race 7: Powerhouse Property BM58 Handicap - 1250m



17 December 2024 - 17:05

Track Rating: Good 4, Weather: Fine, Rail Position: +1m 1050m-300m, +0m Remainder

Section	Overall	1000m	800m	600m	400m	200m				
Section Times	1:13.79 [1] (0:15.88)	0:57.91 [1] (0:10.87)	0:47.04 [2] (0:11.18)	0:35.86 [1] (0:11.68)	0:24.18 [1] (0:11.74)	0:12.44 [1] (0:12.44)				
Average Speed [km/h]	56.2	65.5	64.2	61.4	61.9	57.7				
Top Speed [km/h]	71.5	69.3	66.0	63.4	63.6	60.7				
Avg. Dist. to Rail [m]	4.1	1.3	1.2	1.7	3.5	3.2				
Avg. Stride Freq. [Hz]	2.5	2.5	2.4	2.4	2.4	2.4				
Avg. Stride Length [m]	6.2	7.4	7.3	7.3	7.0	6.7				
3 - 6 - 56.2 9 - 12 - 15 - 1000m	900m	65.		700m	64.2	500m	61.4 400m	61.9 300m 200m	100m 0m	- 80 - 60 - 40 - 20 - 0
2.5 - 2.5 2 1.5 - 6.2		7	.4		7.3		7.3	7 2.4	6.7	4 - 8 - 6 - 4 - 2 - 0

500m

Report Created: Tue 17 December 2024 17:22 GMT+10

900m

800m

700m

600m

[] Ranking at each section and finish

-:--- No data available at this section

1000m

NA No data available



0m



Horse/Jockey Name	Ellie's Dream
Final Rank	2
Fastest Section Time (Section)	0:10.90 (1000m)
Top Speed [km/h] (Section)	69.3 (Overall)
Race State	Finished



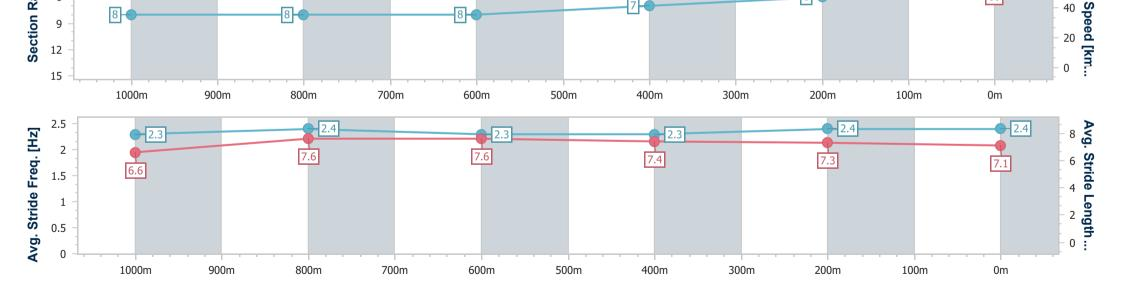
Race 7: Powerhouse Property BM58 Handicap - 1250m



17 December 2024 - 17:05

Track Rating: Good 4, Weather: Fine, Rail Position: +1m 1050m-300m, +0m Remainder

Section	Overall	1000m	800m	600m	400m	200m					
Section Times	1:14.01 [2] (0:16.38)	0:57.63 [8] (0:10.90)	0:46.73 [8] (0:11.20)	0:35.53 [8] (0:11.70)	0:23.83 [7] (0:11.84)	0:11.99 [6] (0:11.99)					
Average Speed [km/h]	54.6	66.7	64.3	62.9	61.8	60.0					
Top Speed [km/h]	69.3	68.1	65.1	64.5	62.8	62.8					
Avg. Dist. to Rail [m]	2.5	1.8	4.1	3.1	5.7	4.3					
Avg. Stride Freq. [Hz]	2.3	2.4	2.3	2.3	2.4	2.4					
Avg. Stride Length [m]	6.6	7.6	7.6	7.4	7.3	7.1					
3 - 54.6		66.	7		64.3		62.9		61.8	2 60	- 80 Average 60 and 60 s



Report Created: Tue 17 December 2024 17:22 GMT+10

[] Ranking at each section and finish

-:--- No data available at this section

NA No data available



Page 4/14



Horse/Jockey Name	Lord Power
Final Rank	3
Fastest Section Time (Section)	0:10.74 (1000m)
Top Speed [km/h] (Section)	70.3 (Overall)
Race State	Finished



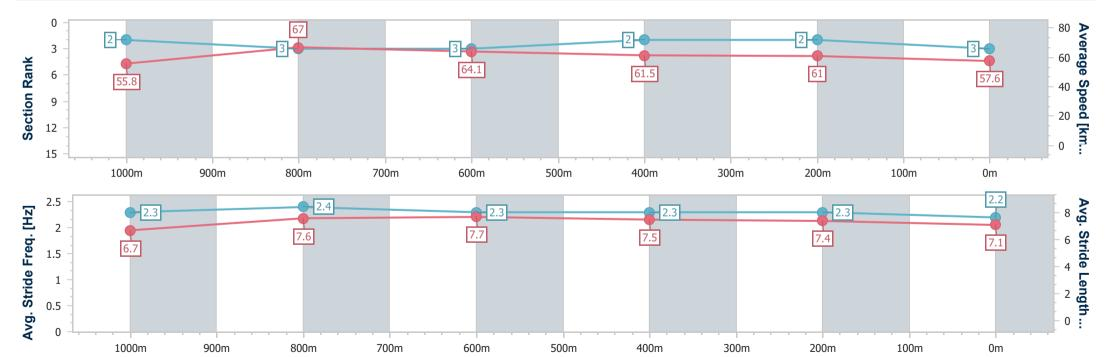
Race 7: Powerhouse Property BM58 Handicap - 1250m



17 December 2024 - 17:05

Track Rating: Good 4, Weather: Fine, Rail Position: +1m 1050m-300m, +0m Remainder

Section	Overall	1000m	800m	600m	400m	200m			
Section Times	1:14.03 [3] (0:16.04)	0:57.99 [2] (0:10.74)	0:47.25 [3] (0:11.22)	0:36.03 [3] (0:11.68)	0:24.35 [2] (0:11.90)	0:12.45 [2] (0:12.45)			
Average Speed [km/h]	55.8	67.0	64.1	61.5	61.0	57.6			
Top Speed [km/h]	70.3	68.4	64.8	63.0	61.6	61.2			
Avg. Dist. to Rail [m]	2.5	1.1	1.1	1.1	3.7	4.8			
Avg. Stride Freq. [Hz]	2.3	2.4	2.3	2.3	2.3	2.2			
Avg. Stride Length [m]	6.7	7.6	7.7	7.5	7.4	7.1			



Report Created: Tue 17 December 2024 17:22 GMT+10

[] Ranking at each section and finish

-:--- No data available at this section

NA No data available





Horse/Jockey Name	My Artie
Final Rank	4
Fastest Section Time (Section)	0:10.49 (1000m)
Top Speed [km/h] (Section)	71.3 (Overall)
Race State	Finished



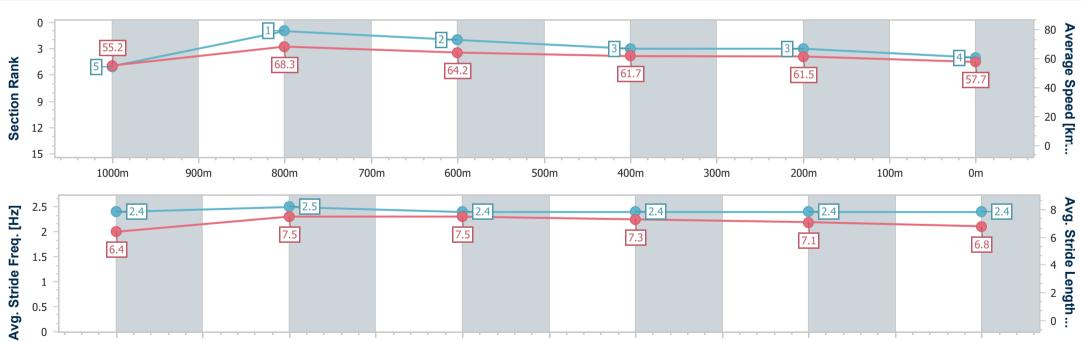
Race 7: Powerhouse Property BM58 Handicap - 1250m



17 December 2024 - 17:05

Track Rating: Good 4, Weather: Fine, Rail Position: +1m 1050m-300m, +0m Remainder

Section	Overall	1000m	800m	600m	400m	200m
Section Times	1:14.14 [4] (0:16.22)	0:57.92 [5] (0:10.49)	0:47.43 [1] (0:11.23)	0:36.20 [2] (0:11.81)	0:24.39 [3] (0:11.92)	0:12.47 [3] (0:12.47)
Average Speed [km/h]	55.2	68.3	64.2	61.7	61.5	57.7
Top Speed [km/h]	71.3	70.4	65.4	63.2	62.4	60.1
Avg. Dist. to Rail [m]	2.6	1.2	1.9	2.2	6.7	7.5
Avg. Stride Freq. [Hz]	2.4	2.5	2.4	2.4	2.4	2.4
Avg. Stride Length [m]	6.4	7.5	7.5	7.3	7.1	6.8



500m

400m

300m

200m

Report Created: Tue 17 December 2024 17:22 GMT+10

900m

800m

700m

600m

[] Ranking at each section and finish

No data available at this section -0----

1000m

No data available NA

0



0m

100m

Page 6/14



Horse/Jockey Name	Wanderlei
Final Rank	5
Fastest Section Time (Section)	0:10.69 (1000m)
Top Speed [km/h] (Section)	69.7 (Overall)
Race State	Finished



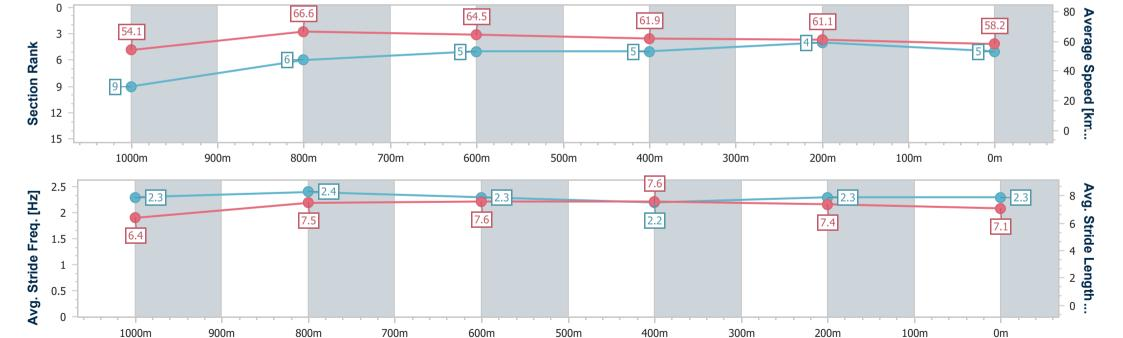
Race 7: Powerhouse Property BM58 Handicap - 1250m



17 December 2024 - 17:05

Track Rating: Good 4, Weather: Fine, Rail Position: +1m 1050m-300m, +0m Remainder

Section	Overall	1000m	800m	600m	400m	200m
Section Times	1:14.21 [5] (0:16.39)	0:57.82 [9] (0:10.69)	0:47.13 [6] (0:11.11)	0:36.02 [5] (0:11.74)	0:24.28 [5] (0:11.94)	0:12.34 [4] (0:12.34)
Average Speed [km/h]	54.1	66.6	64.5	61.9	61.1	58.2
Top Speed [km/h]	69.7	67.3	65.4	63.6	61.8	60.5
Avg. Dist. to Rail [m]	3.6	2.2	0.9	1.1	5.9	7.1
Avg. Stride Freq. [Hz]	2.3	2.4	2.3	2.2	2.3	2.3
Avg. Stride Length [m]	6.4	7.5	7.6	7.6	7.4	7.1



Report Created: Tue 17 December 2024 17:22 GMT+10

[] Ranking at each section and finish

-:--- No data available at this section

NA No data available



Page 7/14



Horse/Jockey Name	Master Orr
Final Rank	6
Fastest Section Time (Section)	0:10.94 (1000m)
Top Speed [km/h] (Section)	68.6 (Overall)
Paca State	Finished



Race 7: Powerhouse Property BM58 Handicap - 1250m



17 December 2024 - 17:05

Track Rating: Good 4, Weather: Fine, Rail Position: +1m 1050m-300m, +0m Remainder

Section	Overall	1000m	800m	600m	400m	200m						
Section Times	1:14.27 [6] (0:16.69)	0:57.58 [11] (0:10.94)	0:46.64 [11] (0:11.10)	0:35.54 [10] (0:11.65)	0:23.89 [9] (0:11.82)	0:12.07 [9] (0:12.07)						
Average Speed [km/h]	53.4	66.0	64.9	62.5	61.9	59.7						
Top Speed [km/h]	68.6	67.2	67.1	64.8	63.4	62.9						
Avg. Dist. to Rail [m]	3.2	0.9	0.8	1.9	6.1	4.2						
Avg. Stride Freq. [Hz]	2.2	2.3	2.2	2.2	2.2	2.2						
Avg. Stride Length [m]	7.0	8.0	8.1	7.9	7.8	7.6						
0 3 53.4 Yes 12 1000m	900m	11		700m	600m	500m	9 400m	300m	61.9 9	100m	59.7 6	80 Average Speed [km
2.5	300111			700111	000111	300111	400111	300111	200111	100111	OIII	
2.3 Stride Fred. [Hz] 2.5 0.5 - 0.5		8	2.3		2.2		7.9		7.8		7.6	Avg. Stride Length

500m

400m

300m

200m

Report Created: Tue 17 December 2024 17:22 GMT+10

900m

800m

700m

600m

[] Ranking at each section and finish

-:--- No data available at this section

1000m

NA No data available



0m



Horse/Jockey Name	Over The Falls
Final Rank	7
Fastest Section Time (Section)	0:10.88 (1000m)
Top Speed [km/h] (Section)	68.7 (Overall)
Race State	Finished



Race 7: Powerhouse Property BM58 Handicap - 1250m



17 December 2024 - 17:05

Track Rating: Good 4, Weather: Fine, Rail Position: +1m 1050m-300m, +0m Remainder

Section	on	Overall	1000m	800m	600m	400m	200m						
Section T	imes	1:14.42 [7] (0:16.67)	0:57.75 [10] (0:10.88)	0:46.87 [10] (0:11.24)	0:35.63 [11] (0:11.61)	0:24.02 [11] (0:11.66)	0:12.36 [7] (0:12.36)						
Average Spec	ed [km/h]	54.1	65.7	64.2	63.0	63.3	58.0						
Top Speed	[km/h]	68.7	67.7	65.2	64.3	64.3	60.4						
Avg. Dist. to	Rail [m]	3.2	8.0	1.2	2.7	7.9	8.4						
Avg. Stride F	req. [Hz]	2.5	2.5	2.4	2.4	2.4	2.3						
Avg. Stride Lo	ength [m]	6.2	7.3	7.5	7.3	7.2	7.0						
Section Rank 3	54.1		10			11		63		7		7	80 Average Speed [km
	1000m	900m	800)m	700m	600m	500m	400m	300m	200m	100m	0m	
2.5 - 1.5 - 1.5 - 0.5 -	6.2		7	2.5		7.5		7.3		7.2		7	8 6 4 2 0

500m

400m

300m

200m

Report Created: Tue 17 December 2024 17:22 GMT+10

900m

800m

700m

600m

[] Ranking at each section and finish

-:--- No data available at this section

1000m

NA No data available



0m

100m

Page 9/14



Horse/Jockey Name	Call Me Hilton
Final Rank	8
Fastest Section Time (Section)	0:10.98 (1000m)
Top Speed [km/h] (Section)	66.5 (Overall)
Race State	Finished



Race 7: Powerhouse Property BM58 Handicap - 1250m



17 December 2024 - 17:05

Track Rating: Good 4, Weather: Fine, Rail Position: +1m 1050m-300m, +0m Remainder

Section	Overall	1000m	800m	600m	400m	200m						
Section Times	1:14.63 [8] (0:16.97)	0:57.66 [12] (0:10.98)	0:46.68 [12] (0:11.21)	0:35.47 [12] (0:11.58)	0:23.89 [12] (0:11.67)	0:12.22 [12] (0:12.22)						
Average Speed [km/h]	53.6	65.2	64.2	62.7	62.5	58.9						
Top Speed [km/h]	66.5	66.1	65.6	63.5	63.5	61.1						
Avg. Dist. to Rail [m]	8.2	1.3	0.6	1.1	5.9	5.9						
Avg. Stride Freq. [Hz]	2.2	2.3	2.3	2.2	2.3	2.2						
Avg. Stride Length [m]	6.5	7.2	7.7	7.4	7.6	7.4						
0		12			12		62.7	200	62.5		58.9	80 Average Speed [km
2.5 Print 2 1.5 0.5 0.5 0.5 0.5 0.5 0.5 0.5 0.5 0.5 0	900m		2.3	700m	600m	500m	400m 2.2 7.4	300m	200m 2.3 7.6	100m	0m 2.2 7.4	Avg. Stride Length

500m

400m

300m

200m

Report Created: Tue 17 December 2024 17:22 GMT+10

900m

800m

700m

600m

[] Ranking at each section and finish

-:--- No data available at this section

1000m

NA No data available



0m



Horse/Jockey Name	Courting Sara
Final Rank	9
Fastest Section Time (Section)	0:10.82 (1000m)
Top Speed [km/h] (Section)	69.0 (Overall)
Race State	Finished



Race 7: Powerhouse Property BM58 Handicap - 1250m



17 December 2024 - 17:05

Track Rating: Good 4, Weather: Fine, Rail Position: +1m 1050m-300m, +0m Remainder

Section Section Times	Overall 1:14.72 [9] (0:16.33)	1000m 0:58.39 [7] (0:10.82)	800m 0:47.57 [7] (0:11.21)	600m 0:36.36 [7] (0:11.90)	400m 0:24.46 [8] (0:12.08)	200m 0:12.38 [10] (0:12.38)						
Average Speed [km/h]	55.2	66.9	64.2	62.2	60.7	58.1						
Top Speed [km/h]	69.0	67.3	67.6	63.3	62.1	60.5						
Avg. Dist. to Rail [m]	2.4	2.1	4.6	3.9	7.4	7.8						
Avg. Stride Freq. [Hz]	2.4	2.5	2.4	2.4	2.4	2.3						
Avg. Stride Length [m]	6.5	7.5	7.4	7.3	7.0	6.9						
0 3 555.2 9 12 15		7			7	500	62.2	200	60.7	100	58.1	- 80 Average - 40 Open - 20 Company - 0 ::
1000m	900m	800	m	700m	600m	500m	400m	300m	200m	100m	0m	
2.5 2 1.5 0.5	1	7	2.5		7.4		7.3		7 2.4		6.9	8 8 9 9 9 9 9 9 9 9 9 9 9 9 9 9 9 9 9 9

500m

400m

300m

200m

Report Created: Tue 17 December 2024 17:22 GMT+10

900m

800m

700m

600m

[] Ranking at each section and finish

-:--- No data available at this section

1000m

NA No data available



0m



Horse/Jockey Name	Devil's Inn
Final Rank	10
Fastest Section Time (Section)	0:10.84 (1000m)
Top Speed [km/h] (Section)	70.8 (Overall)
Race State	Finished



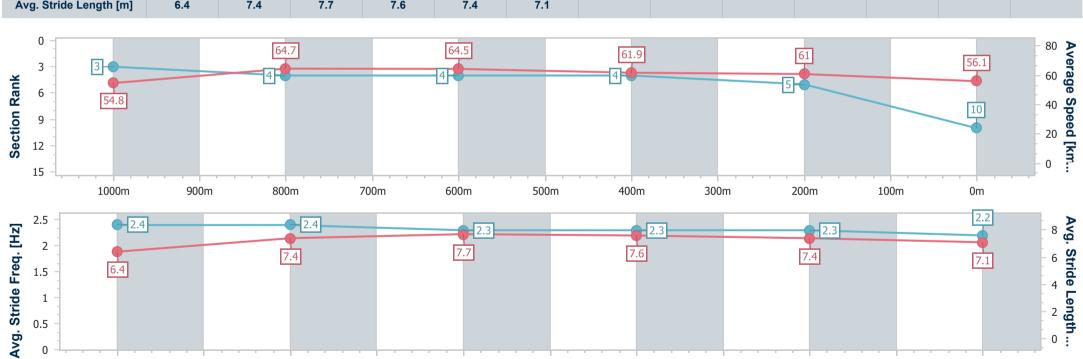
Race 7: Powerhouse Property BM58 Handicap - 1250m



17 December 2024 - 17:05

Track Rating: Good 4, Weather: Fine, Rail Position: +1m 1050m-300m, +0m Remainder

Section	Overall	1000m	800m	600m	400m	200m			
Section Times	1:14.75 [10] (0:16.09)	0:58.66 [3] (0:10.84)	0:47.82 [4] (0:11.20)	0:36.62 [4] (0:11.77)	0:24.85 [4] (0:12.04)	0:12.81 [5] (0:12.81)			
Average Speed [km/h]	54.8	64.7	64.5	61.9	61.0	56.1			
Top Speed [km/h]	70.8	67.1	65.0	64.2	62.2	59.4			
Avg. Dist. to Rail [m]	5.2	3.3	1.3	2.3	7.1	7.9			
Avg. Stride Freq. [Hz]	2.4	2.4	2.3	2.3	2.3	2.2			
Avg. Stride Length [m]	6.4	7.4	7.7	7.6	7.4	7.1			



500m

400m

300m

200m

Report Created: Tue 17 December 2024 17:22 GMT+10

900m

800m

700m

600m

[] Ranking at each section and finish

-:--- No data available at this section

1000m

NA No data available



0m

100m

Page 12/14



Horse/Jockey Name	Isla Girl
Final Rank	11
Fastest Section Time (Section)	0:11.11 (1000m)
Top Speed [km/h] (Section)	67.5 (Overall)
Race State	Finished



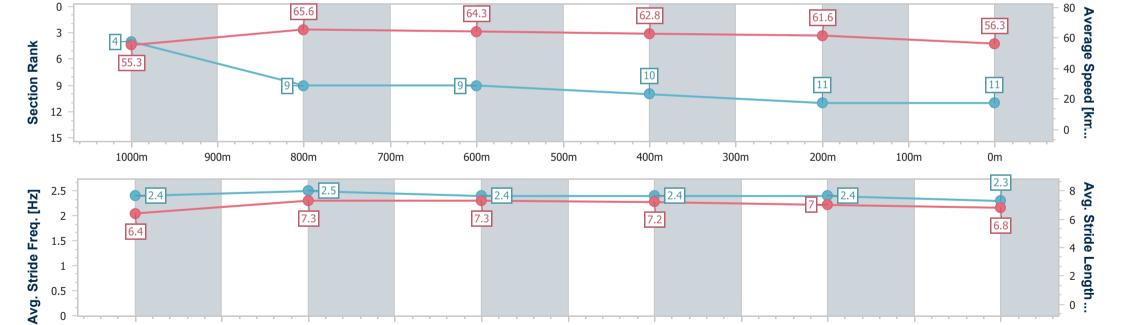
Race 7: Powerhouse Property BM58 Handicap - 1250m



17 December 2024 - 17:05

Track Rating: Good 4, Weather: Fine, Rail Position: +1m 1050m-300m, +0m Remainder

Section	Overall	1000m	800m	600m	400m	200m
Section Times	1:15.09 [11] (0:16.19)	0:58.90 [4] (0:11.11)	0:47.79 [9] (0:11.22)	0:36.57 [9] (0:11.87)	0:24.70 [10] (0:11.98)	0:12.72 [11] (0:12.72)
Average Speed [km/h]	55.3	65.6	64.3	62.8	61.6	56.3
Top Speed [km/h]	67.5	66.2	64.5	63.4	63.3	59.4
Avg. Dist. to Rail [m]	1.8	2.9	5.9	5.4	8.9	12.0
Avg. Stride Freq. [Hz]	2.4	2.5	2.4	2.4	2.4	2.3
Avg. Stride Length [m]	6.4	7.3	7.3	7.2	7.0	6.8



500m

400m

300m

200m

Report Created: Tue 17 December 2024 17:22 GMT+10

900m

800m

700m

600m

[] Ranking at each section and finish

-:--- No data available at this section

1000m

NA No data available



0m



Horse/Jockey Name	Kobayastar
Final Rank	12
Fastest Section Time (Section)	0:10.68 (1000m)
Top Speed [km/h] (Section)	68.4 (1000m)
Race State	Finished



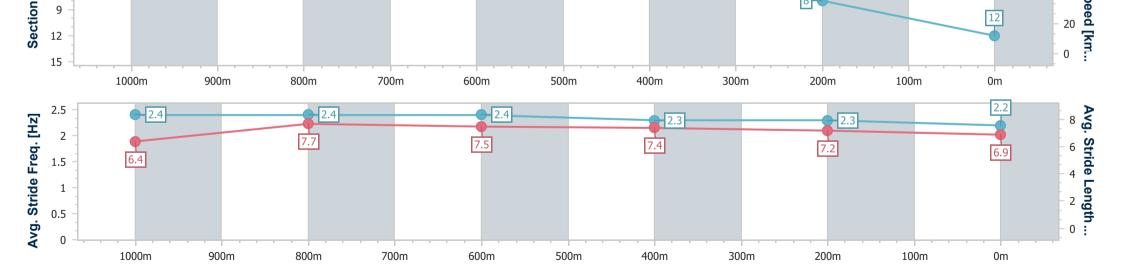
Race 7: Powerhouse Property BM58 Handicap - 1250m



17 December 2024 - 17:05

Track Rating: Good 4, Weather: Fine, Rail Position: +1m 1050m-300m, +0m Remainder

Section	Overall	1000m	800m	600m	400m	200m					
Section Times	1:15.27 [12] (0:16.30)	0:58.97 [6] (0:10.68)	0:48.29 [5] (0:11.28)	0:37.01 [6] (0:11.79)	0:25.22 [6] (0:12.09)	0:13.13 [8] (0:13.13)					
Average Speed [km/h]	54.9	67.2	63.8	62.1	60.7	54.9					
Top Speed [km/h]	68.2	68.4	65.8	62.8	62.2	58.7					
Avg. Dist. to Rail [m]	1.8	1.1	2.2	2.8	7.4	7.4					
Avg. Stride Freq. [Hz]	2.4	2.4	2.4	2.3	2.3	2.2					
Avg. Stride Length [m]	6.4	7.7	7.5	7.4	7.2	6.9					
0 3 54.9 6 6		5	2		63.8		62.1	8	60.7	54.9	80 Average Spe



Report Created: Tue 17 December 2024 17:22 GMT+10

[] Ranking at each section and finish

-:--- No data available at this section

NA No data available

