

Race 1: ALL STRATA PROJECTS Maiden Plate - 1900m



14 December 2024 - 13:04

Track Rating: Synthetic, Weather: Overcast, Rail Position: True

Section Field		s				Overall 1:59.51 (0:08.37)	1800m 1:51.14 (0:11.81)	1600m 1:39.33 (0:12.95)	1400m 1:26.38 (0:13.48)	1200m 1:12.90 (0:13.15)	1000m 0:59.75 (0:12.84)	800m 0:46.91 (0:12.08)	Last 600m 0:34.83	
Rank	TAB	Horse/Jockey	Barrier	Top Speed [km/h]	Fastest Section									Distance Travelled [m]
1	6	ARGUABLE	1	65.5	0:08.45	1:59.51 [1]	1:51.06 [2]	1:39.10 [2]	1:26.24 [2]	1:12.74 [2]	0:59.59 [2]	0:46.64 [2]	0:34.68	
		Anthony Allen		400m	Overall	(0:08.45)	(0:11.96)	(0:12.86)	(0:13.50)	(0:13.15)	(0:12.95)	(0:11.96)		
2	2	FRANKEL MOON	3	63.6	0:08.57	1:59.59 [2]	1:51.02 [3]	1:39.02 [3]	1:26.08 [3]	1:12.55 [3]	0:59.44 [3]	0:46.64 [3]	0:34.77	-3
		Jace McMurray		400m	Overall	(0:08.57)	(0:12.00)	(0:12.94)	(0:13.53)	(0:13.11)	(0:12.80)	(0:11.87)		
3	4	LIVIN'DADREAM	6	63.4	0:08.37	1:59.90 [3]	1:51.53 [1]	1:39.72 [1]	1:26.77 [1]	1:13.29 [1]	1:00.14 [1]	0:47.30 [1]	0:35.22	-5
		Micheal Hellyer		1800m	Overall	(0:08.37)	(0:11.81)	(0:12.95)	(0:13.48)	(0:13.15)	(0:12.84)	(0:12.08)		
4	1	BOURNE	4	64.1	0:08.76	2:02.45 [4]	1:53.69 [4]	1:41.79 [4]	1:28.79 [4]	1:15.34 [4]	1:02.17 [4]	0:49.34 [4]	0:37.36	-1
		Paul Hammersley		800m	Overall	(0:08.76)	(0:11.90)	(0:13.00)	(0:13.45)	(0:13.17)	(0:12.83)	(0:11.98)		

Scratched: Love 'N' Games (#5), Gold Coast Millo (#7), Boom Diggity (#3)



NA





Race 1: ALL STRATA PROJECTS Maiden Plate - 1900m



14 December 2024 - 13:04

Track Rating: Synthetic, Weather: Overcast, Rail Position: True

Section Field		s				600m 0:34.83 (0:11.53)	400m 0:23.30 (0:11.39)	200m 0:11.91 (0:11.91)		Last 600m 0:34.83	
Rank	TAE	B Horse/Jockey	Barrier	Top Speed [km/h]	Fastest Section				Margin		Distance Travelled [m]
1	6	ARGUABLE	1	65.5	0:08.45	0:34.68 [3]	0:23.22 [2]	0:11.91 [1]	1:59.51	0:34.68	
		Anthony Allen		400m	Overall	(0:11.46)	(0:11.31)	(0:11.91)			
2	2	FRANKEL MOON	3	63.6	0:08.57	0:34.77 [2]	0:23.06 [3]	0:11.65 [3]	0.5L	0:34.77	-3
		Jace McMurray		400m	Overall	(0:11.71)	(0:11.41)	(0:11.65)			
3	4	LIVIN'DADREAM	6	63.4	0:08.37	0:35.22 [1]	0:23.69 [1]	0:12.07 [2]	2.3L	0:35.22	-5
		Micheal Hellyer		1800m	Overall	(0:11.53)	(0:11.62)	(0:12.07)			
4	1	BOURNE	4	64.1	0:08.76	0:37.36 [4]	0:25.58 [4]	0:13.62 [4]	17.3L	0:37.36	-1
		Paul Hammersley		800m	Overall	(0:11.78)	(0:11.96)	(0:13.62)			

Scratched: Love 'N' Games (#5), Gold Coast Millo (#7), Boom Diggity (#3)



NA



Horse/Jockey Name	Arguable
Final Rank	1
Fastest Section Time (Section)	0:08.45 (Overall)
Top Speed [km/h] (Section)	65.5 (400m)
Race State	Finished



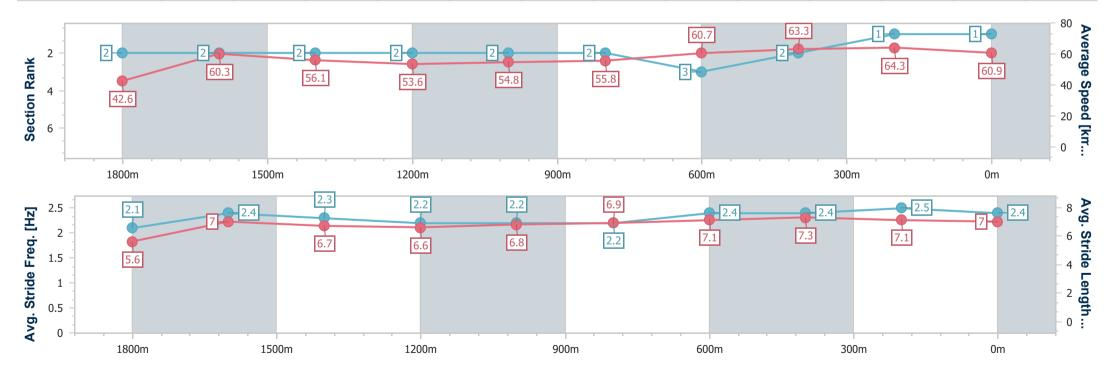
Race 1: ALL STRATA PROJECTS Maiden Plate - 1900m



14 December 2024 - 13:04

Track Rating: Synthetic, Weather: Overcast, Rail Position: True

Section	Overall	1800m	1600m	1400m	1200m	1000m	800m	600m	400m	200m		
Section Times	1:59.51 [1] (0:08.45)	1:51.06 [2] (0:11.96)	1:39.10 [2] (0:12.86)	1:26.24 [2] (0:13.50)	1:12.74 [2] (0:13.15)	0:59.59 [2] (0:12.95)	0:46.64 [2] (0:11.96)	0:34.68 [3] (0:11.46)	0:23.22 [2] (0:11.31)	0:11.91 [1] (0:11.91)		
Average Speed [km/h]	42.6	60.3	56.1	53.6	54.8	55.8	60.7	63.3	64.3	60.9		
Top Speed [km/h]	59.9	61.7	58.3	54.9	55.4	58.0	62.8	65.0	65.5	63.0		
Avg. Dist. to Rail [m]	0.6	0.4	1.6	0.8	1.9	1.7	1.8	1.9	2.7	4.0		
Avg. Stride Freq. [Hz]	2.1	2.4	2.3	2.2	2.2	2.2	2.4	2.4	2.5	2.4		
Avg. Stride Length [m]	5.6	7.0	6.7	6.6	6.8	6.9	7.1	7.3	7.1	7.0		



Report Created: Sat 14 December 2024 13:24 GMT+10

[] Ranking at each section and finish

-:--- No data available at this section





Horse/Jockey Name	Frankel Moon
Final Rank	2
Fastest Section Time (Section)	0:08.57 (Overall)
Top Speed [km/h] (Section)	63.6 (400m)
Race State	Finished



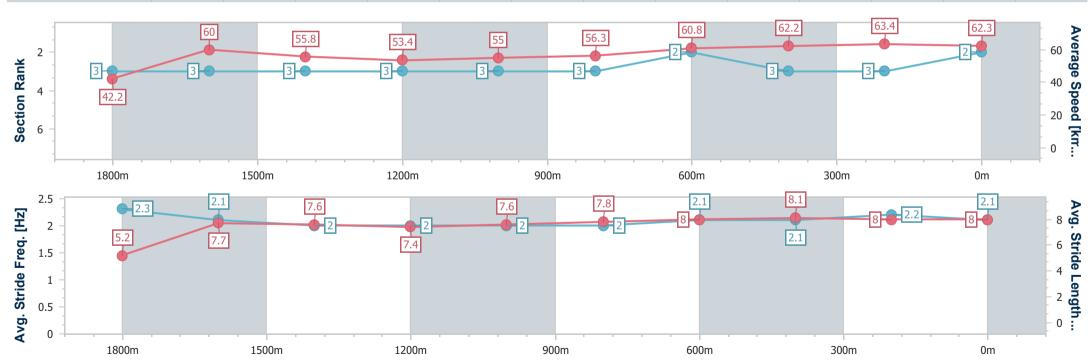
Race 1: ALL STRATA PROJECTS Maiden Plate - 1900m



14 December 2024 - 13:04

Track Rating: Synthetic, Weather: Overcast, Rail Position: True

Section	Overall	1800m	1600m	1400m	1200m	1000m	800m	600m	400m	200m		
Section Times	1:59.59 [2] (0:08.57)	1:51.02 [3] (0:12.00)	1:39.02 [3] (0:12.94)	1:26.08 [3] (0:13.53)	1:12.55 [3] (0:13.11)	0:59.44 [3] (0:12.80)	0:46.64 [3] (0:11.87)	0:34.77 [2] (0:11.71)	0:23.06 [3] (0:11.41)	0:11.65 [3] (0:11.65)		
Average Speed [km/h]	42.2	60.0	55.8	53.4	55.0	56.3	60.8	62.2	63.4	62.3		
Top Speed [km/h]	58.3	60.8	58.1	55.4	55.6	59.5	62.5	63.5	63.6	63.2		
Avg. Dist. to Rail [m]	2.0	1.2	1.1	0.4	1.2	0.8	0.9	1.8	2.6	5.0		
Avg. Stride Freq. [Hz]	2.3	2.1	2.0	2.0	2.0	2.0	2.1	2.1	2.2	2.1		
Avg. Stride Length [m]	5.2	7.7	7.6	7.4	7.6	7.8	8.0	8.1	8.0	8.0		



Report Created: Sat 14 December 2024 13:24 GMT+10

[] Ranking at each section and finish

-:--- No data available at this section





Horse/Jockey Name Livin'dadream Final Rank 3 Fastest Section Time (Section) Top Speed [km/h] (Section) 63.4 (1800m) Race State Finished



Aquis Park Gold Coast Poly QLD Professional

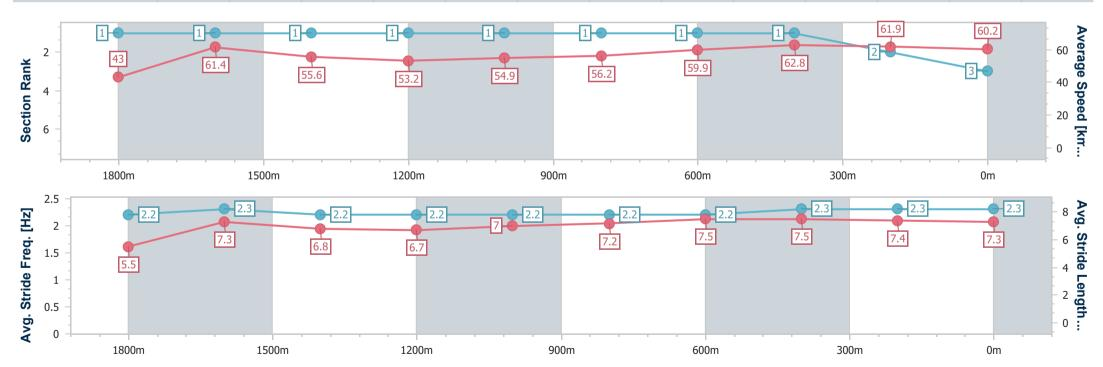
Race 1: ALL STRATA PROJECTS Maiden Plate - 1900m



14 December 2024 - 13:04

Track Rating: Synthetic, Weather: Overcast, Rail Position: True

Section	Overall	1800m	1600m	1400m	1200m	1000m	800m	600m	400m	200m		
Section Times	1:59.90 [3] (0:08.37)	1:51.53 [1] (0:11.81)	1:39.72 [1] (0:12.95)	1:26.77 [1] (0:13.48)	1:13.29 [1] (0:13.15)	1:00.14 [1] (0:12.84)	0:47.30 [1] (0:12.08)	0:35.22 [1] (0:11.53)	0:23.69 [1] (0:11.62)	0:12.07 [2] (0:12.07)		
Average Speed [km/h]	43.0	61.4	55.6	53.2	54.9	56.2	59.9	62.8	61.9	60.2		
Top Speed [km/h]	60.6	63.4	57.2	54.6	55.4	58.5	61.6	63.2	62.8	62.6		
Avg. Dist. to Rail [m]	4.5	2.6	0.4	0.4	1.0	0.9	0.8	1.2	1.5	2.4		
Avg. Stride Freq. [Hz]	2.2	2.3	2.2	2.2	2.2	2.2	2.2	2.3	2.3	2.3		
Avg. Stride Length [m]	5.5	7.3	6.8	6.7	7.0	7.2	7.5	7.5	7.4	7.3		



Report Created: Sat 14 December 2024 13:24 GMT+10

[] Ranking at each section and finish

-:--- No data available at this section





Horse/Jockey Name	Bourne
Final Rank	4
Fastest Section Time (Section)	0:08.76 (Overall)
Top Speed [km/h] (Section)	64.1 (800m)
Race State	Finished



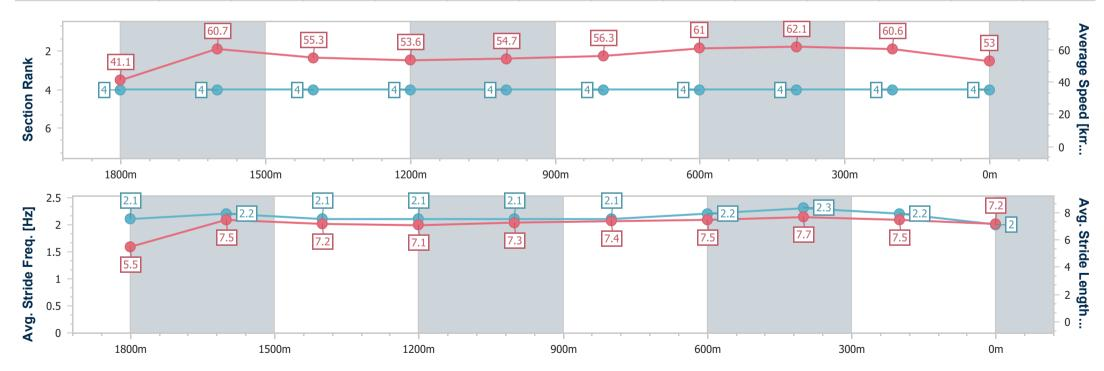
Race 1: ALL STRATA PROJECTS Maiden Plate - 1900m



14 December 2024 - 13:04

Track Rating: Synthetic, Weather: Overcast, Rail Position: True

Section	Overall	1800m	1600m	1400m	1200m	1000m	800m	600m	400m	200m		
Section Times	2:02.45 [4] (0:08.76)	1:53.69 [4] (0:11.90)	1:41.79 [4] (0:13.00)	1:28.79 [4] (0:13.45)	1:15.34 [4] (0:13.17)	1:02.17 [4] (0:12.83)	0:49.34 [4] (0:11.98)	0:37.36 [4] (0:11.78)	0:25.58 [4] (0:11.96)	0:13.62 [4] (0:13.62)		
Average Speed [km/h]	41.1	60.7	55.3	53.6	54.7	56.3	61.0	62.1	60.6	53.0		
Top Speed [km/h]	57.9	61.8	57.2	54.7	55.4	59.7	64.1	63.8	61.9	61.2		
Avg. Dist. to Rail [m]	2.2	0.7	0.6	0.5	2.0	1.8	2.5	3.3	2.2	3.4		
Avg. Stride Freq. [Hz]	2.1	2.2	2.1	2.1	2.1	2.1	2.2	2.3	2.2	2.0		
Avg. Stride Length [m]	5.5	7.5	7.2	7.1	7.3	7.4	7.5	7.7	7.5	7.2		



Report Created: Sat 14 December 2024 13:24 GMT+10

[] Ranking at each section and finish

-:--- No data available at this section





Race 2: JP FLYING BENCHMARK 58 Handicap - 2000m



14 December 2024 - 13:39

Track Rating: Synthetic, Weather: Overcast, Rail Position: True

Section Field		5				Overall 2:02.84 (0:13.84)	1800m 1:49.00 (0:11.33)	1600m 1:37.67 (0:12.00)	1400m 1:25.67 (0:12.25)	1200m 1:13.42 (0:12.15)	1000m 1:01.27 (0:12.45)	800m 0:48.82 (0:12.53)	Last 600m 0:36.29	
Rank	TAE	3 Horse/Jockey	Barrier	Top Speed [km/h]	Fastest Section									Distance Travelled [m]
1	1	CHERBOURG	2	64.9	0:11.34	2:02.84 [1]	1:48.79 [4]	1:37.45 [3]	1:25.36 [5]	1:13.10 [4]	1:00.93 [4]	0:48.56 [4]	0:36.10	
		Fiona Sandkuhl		1800m	1800m	(0:14.05)	(0:11.34)	(0:12.09)	(0:12.26)	(0:12.17)	(0:12.37)	(0:12.46)		
2	3	EL ASTEROID	8	66.1	0:11.39	2:03.18 [2]	1:49.34 [1]	1:37.95 [2]	1:25.98 [2]	1:13.72 [2]	1:01.44 [3]	0:48.93 [3]	0:36.40	+11
		Rikki Jamieson		Overall	1800m	(0:13.84)	(0:11.39)	(0:11.97)	(0:12.26)	(0:12.28)	(0:12.51)	(0:12.53)		
3	2	TOROVISTA	3	65.5	0:11.31	2:03.52 [3]	1:49.66 [2]	1:38.35 [1]	1:26.35 [1]	1:14.10 [1]	1:01.94 [2]	0:49.50 [1]	0:36.97	+3
		Corey Sutherland		1800m	1800m	(0:13.86)	(0:11.31)	(0:12.00)	(0:12.25)	(0:12.16)	(0:12.44)	(0:12.53)		
4	6	HIT 'EM UP	7	64.3	0:11.57	2:03.64 [4]	1:49.02 [8]	1:37.45 [8]	1:25.59 [8]	1:13.32 [8]	1:01.14 [8]	0:48.66 [8]	0:36.36	+11
		Matthew Palmer		Overall	1800m	(0:14.62)	(0:11.57)	(0:11.86)	(0:12.27)	(0:12.18)	(0:12.48)	(0:12.30)		
5	8	RUDIMENTARY	4	63.8	0:11.58	2:03.74 [5]	1:49.59 [5]	1:38.01 [5]	1:25.97 [6]	1:13.62 [7]	1:01.35 [7]	0:48.87 [7]	0:36.55	+8
		Micheal Hellyer		1800m	1800m	(0:14.15)	(0:11.58)	(0:12.04)	(0:12.35)	(0:12.27)	(0:12.48)	(0:12.32)		
6	7	VANCITY	1	64.3	0:11.36	2:04.84 [6]	1:50.42 [6]	1:39.06 [6]	1:27.03 [7]	1:14.81 [6]	1:02.68 [6]	0:50.28 [6]	0:37.81	+5
		Jason Taylor		1800m	1800m	(0:14.42)	(0:11.36)	(0:12.03)	(0:12.22)	(0:12.13)	(0:12.40)	(0:12.47)		
7	5	TIME TO TESTIFY	5	65.0	0:11.37	2:05.62 [7]	1:51.19 [7]	1:39.82 [7]	1:28.23 [3]	1:16.15 [3]	1:04.05 [1]	0:51.52 [2]	0:39.01	+12
		Dale Smith		1800m	1800m	(0:14.43)	(0:11.37)	(0:11.59)	(0:12.08)	(0:12.10)	(0:12.53)	(0:12.51)		
8	4	MEANASENKO	6	64.8	0:11.46	2:05.77 [8]	1:51.77 [3]	1:40.31 [4]	1:28.36 [4]	1:16.01 [5]	1:03.76 [5]	0:51.26 [5]	0:38.92	+12
		Jace McMurray		Overall	1800m	(0:14.00)	(0:11.46)	(0:11.95)	(0:12.35)	(0:12.25)	(0:12.50)	(0:12.34)		

Report Created: Sat 14 December 2024 13:53 GMT (Note: Timing is based on position data)

[] Ranking at each section and finish No data available at this section No data available

NA

SCN Saddle cloth number Did not finish

DNF DNT Did not track



Page 1/10



Race 2: JP FLYING BENCHMARK 58 Handicap - 2000m



14 December 2024 - 13:39

Track Rating: Synthetic, Weather: Overcast, Rail Position: True

Section Field		s				600m 0:36.29 (0:12.27)	400m 0:24.02 (0:11.96)	200m 0:12.06 (0:12.06)		Last 600r 0:36.29	1
Rank	TAE	3 Horse/Jockey	Barrier	Top Speed [km/h]	Fastest Section				Margin		Distance Travelled [m]
1	1	CHERBOURG	2	64.9	0:11.34	0:36.10 [3]	0:23.88 [3]	0:12.00 [2]	2:02.84	0:36.10	
		Fiona Sandkuhl		1800m	1800m	(0:12.22)	(0:11.88)	(0:12.00)			
2	3	EL ASTEROID	8	66.1	0:11.39	0:36.40 [4]	0:24.32 [2]	0:12.40 [1]	2L	0:36.40	+11
		Rikki Jamieson		Overall	1800m	(0:12.08)	(0:11.92)	(0:12.40)			
3	2	TOROVISTA	3	65.5	0:11.31	0:36.97 [1]	0:24.70 [1]	0:12.49 [3]	4L	0:36.97	+3
		Corey Sutherland		1800m	1800m	(0:12.27)	(0:12.21)	(0:12.49)			
4	6	HIT 'EM UP	7	64.3	0:11.57	0:36.36 [8]	0:24.01 [8]	0:11.86 [5]	4.5L	0:36.36	+11
		Matthew Palmer		Overall	1800m	(0:12.35)	(0:12.15)	(0:11.86)			
5	8	RUDIMENTARY	4	63.8	0:11.58	0:36.55 [7]	0:24.31 [7]	0:11.99 [4]	5L	0:36.55	+8
		Micheal Hellyer		1800m	1800m	(0:12.24)	(0:12.32)	(0:11.99)			
6	7	VANCITY	1	64.3	0:11.36	0:37.81 [6]	0:25.42 [6]	0:12.81 [6]	11.5L	0:37.81	+5
		Jason Taylor		1800m	1800m	(0:12.39)	(0:12.61)	(0:12.81)			
7	5	TIME TO TESTIFY	5	65.0	0:11.37	0:39.01 [2]	0:26.42 [4]	0:13.56 [7]	16L	0:39.01	+12
		Dale Smith		1800m	1800m	(0:12.59)	(0:12.86)	(0:13.56)			
8	4	MEANASENKO	6	64.8	0:11.46	0:38.92 [5]	0:26.43 [5]	0:13.66 [8]	16.8L	0:38.92	+12
		Jace McMurray		Overall	1800m	(0:12.49)	(0:12.77)	(0:13.66)			

Report Created: Sat 14 December 2024 13:53 GMT (Note: Timing is based on position data)

[] Ranking at each section and finish No data available at this section

NA

No data available

SCN Saddle cloth number DNF Did not finish DNT Did not track





Horse/Jockey Name Cherbourg Final Rank 1 Fastest Section Time (Section) 0:11.34 (1800m) Top Speed [km/h] (Section) 64.9 (1800m) Race State Finished



Aquis Park Gold Coast Poly QLD Professional

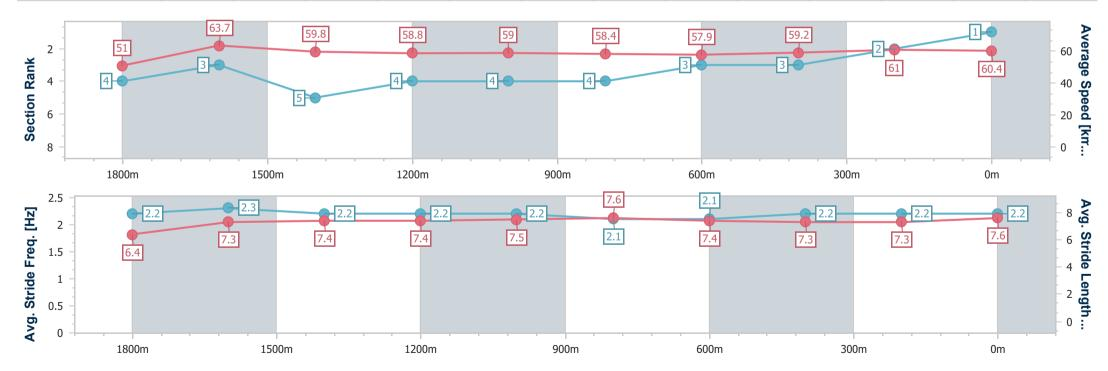
Race 2: JP FLYING BENCHMARK 58 Handicap - 2000m



14 December 2024 - 13:39

Track Rating: Synthetic, Weather: Overcast, Rail Position: True

Section	Overall	1800m	1600m	1400m	1200m	1000m	800m	600m	400m	200m		
Section Times	2:02.84 [1] (0:14.05)	1:48.79 [4] (0:11.34)	1:37.45 [3] (0:12.09)	1:25.36 [5] (0:12.26)	1:13.10 [4] (0:12.17)	1:00.93 [4] (0:12.37)	0:48.56 [4] (0:12.46)	0:36.10 [3] (0:12.22)	0:23.88 [3] (0:11.88)	0:12.00 [2] (0:12.00)		
Average Speed [km/h]	51.0	63.7	59.8	58.8	59.0	58.4	57.9	59.2	61.0	60.4		
Top Speed [km/h]	63.7	64.9	60.8	60.4	60.0	59.0	58.9	60.5	62.1	61.7		
Avg. Dist. to Rail [m]	1.3	0.7	0.8	0.3	0.6	0.8	0.6	1.0	4.0	7.1		
Avg. Stride Freq. [Hz]	2.2	2.3	2.2	2.2	2.2	2.1	2.1	2.2	2.2	2.2		
Avg. Stride Length [m]	6.4	7.3	7.4	7.4	7.5	7.6	7.4	7.3	7.3	7.6		



Report Created: Sat 14 December 2024 13:53 GMT+10

[] Ranking at each section and finish

-:--- No data available at this section

NA No data available



Page 3/10



Horse/Jockey Name El Asteroid Final Rank 2 Fastest Section Time (Section) 0:11.39 (1800m) Top Speed [km/h] (Section) 66.1 (Overall) Race State Finished



Aquis Park Gold Coast Poly QLD Professional

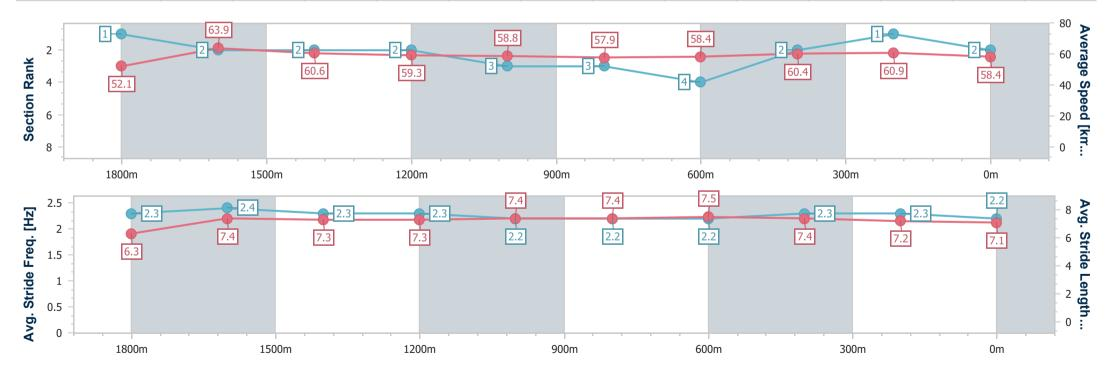
Race 2: JP FLYING BENCHMARK 58 Handicap - 2000m



14 December 2024 - 13:39

Track Rating: Synthetic, Weather: Overcast, Rail Position: True

Section	Overall	1800m	1600m	1400m	1200m	1000m	800m	600m	400m	200m		
Section Times	2:03.18 [2] (0:13.84)	1:49.34 [1] (0:11.39)	1:37.95 [2] (0:11.97)	1:25.98 [2] (0:12.26)	1:13.72 [2] (0:12.28)	1:01.44 [3] (0:12.51)	0:48.93 [3] (0:12.53)	0:36.40 [4] (0:12.08)	0:24.32 [2] (0:11.92)	0:12.40 [1] (0:12.40)		
Average Speed [km/h]	52.1	63.9	60.6	59.3	58.8	57.9	58.4	60.4	60.9	58.4		
Top Speed [km/h]	66.1	65.1	62.0	59.7	59.5	58.6	59.4	61.5	62.5	59.5		
Avg. Dist. to Rail [m]	6.8	2.4	2.4	1.6	2.4	2.5	2.6	3.4	1.9	1.8		
Avg. Stride Freq. [Hz]	2.3	2.4	2.3	2.3	2.2	2.2	2.2	2.3	2.3	2.2		
Avg. Stride Length [m]	6.3	7.4	7.3	7.3	7.4	7.4	7.5	7.4	7.2	7.1		



Report Created: Sat 14 December 2024 13:53 GMT+10

[] Ranking at each section and finish

-:--- No data available at this section

NA No data available



Page 4/10



Horse/Jockey Name Final Rank Fastest Section Time (Section) Top Speed [km/h] (Section) Race State Torovista 3 6:11.31 (1800m) 6:5.5 (1800m) Finished



Aquis Park Gold Coast Poly QLD Professional

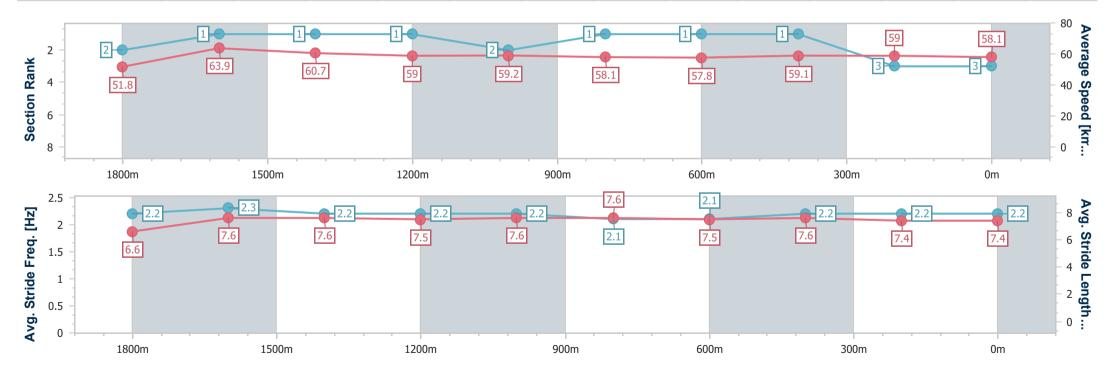
Race 2: JP FLYING BENCHMARK 58 Handicap - 2000m



14 December 2024 - 13:39

Track Rating: Synthetic, Weather: Overcast, Rail Position: True

Section	Overall	1800m	1600m	1400m	1200m	1000m	800m	600m	400m	200m		
Section Times	2:03.52 [3] (0:13.86)	1:49.66 [2] (0:11.31)	1:38.35 [1] (0:12.00)	1:26.35 [1] (0:12.25)	1:14.10 [1] (0:12.16)	1:01.94 [2] (0:12.44)	0:49.50 [1] (0:12.53)	0:36.97 [1] (0:12.27)	0:24.70 [1] (0:12.21)	0:12.49 [3] (0:12.49)		
Average Speed [km/h]	51.8	63.9	60.7	59.0	59.2	58.1	57.8	59.1	59.0	58.1		
Top Speed [km/h]	64.8	65.5	61.2	59.9	60.3	59.1	58.5	59.8	60.0	58.8		
Avg. Dist. to Rail [m]	2.3	1.2	1.7	0.7	1.0	1.6	1.4	1.0	0.8	0.8		
Avg. Stride Freq. [Hz]	2.2	2.3	2.2	2.2	2.2	2.1	2.1	2.2	2.2	2.2		
Avg. Stride Length [m]	6.6	7.6	7.6	7.5	7.6	7.6	7.5	7.6	7.4	7.4		



Report Created: Sat 14 December 2024 13:53 GMT+10

[] Ranking at each section and finish

-:--- No data available at this section





Horse/Jockey Name Final Rank Fastest Section Time (Section) Top Speed [km/h] (Section) Race State Hit 'Em Up 64.3 (Overall) Finished



Aquis Park Gold Coast Poly QLD Professional

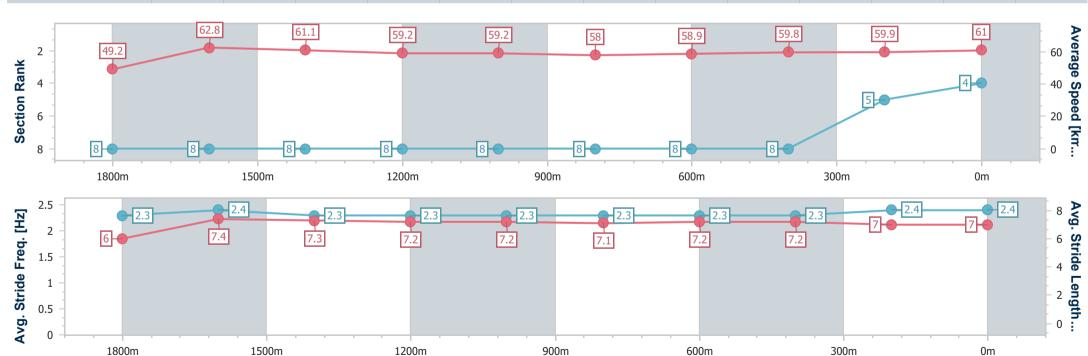
Race 2: JP FLYING BENCHMARK 58 Handicap - 2000m



14 December 2024 - 13:39

Track Rating: Synthetic, Weather: Overcast, Rail Position: True

Section	Overall	1800m	1600m	1400m	1200m	1000m	800m	600m	400m	200m		
Section Times	2:03.64 [4] (0:14.62)	1:49.02 [8] (0:11.57)	1:37.45 [8] (0:11.86)	1:25.59 [8] (0:12.27)	1:13.32 [8] (0:12.18)	1:01.14 [8] (0:12.48)	0:48.66 [8] (0:12.30)	0:36.36 [8] (0:12.35)	0:24.01 [8] (0:12.15)	0:11.86 [5] (0:11.86)		
Average Speed [km/h]	49.2	62.8	61.1	59.2	59.2	58.0	58.9	59.8	59.9	61.0		
Top Speed [km/h]	64.3	63.1	62.2	61.9	60.2	59.3	60.4	60.4	62.0	62.5		
Avg. Dist. to Rail [m]	5.7	2.5	2.2	1.5	2.1	1.9	2.0	4.1	6.4	7.0		
Avg. Stride Freq. [Hz]	2.3	2.4	2.3	2.3	2.3	2.3	2.3	2.3	2.4	2.4		
Avg. Stride Length [m]	6.0	7.4	7.3	7.2	7.2	7.1	7.2	7.2	7.0	7.0		



Report Created: Sat 14 December 2024 13:53 GMT+10

[] Ranking at each section and finish

-:--- No data available at this section

NA No data available



Page 6/10



Horse/Jockey Name Rudimentary Final Rank 5 Fastest Section Time (Section) 0:11.58 (1800m) Top Speed [km/h] (Section) 63.8 (1800m) Race State Finished



Aquis Park Gold Coast Poly QLD Professional

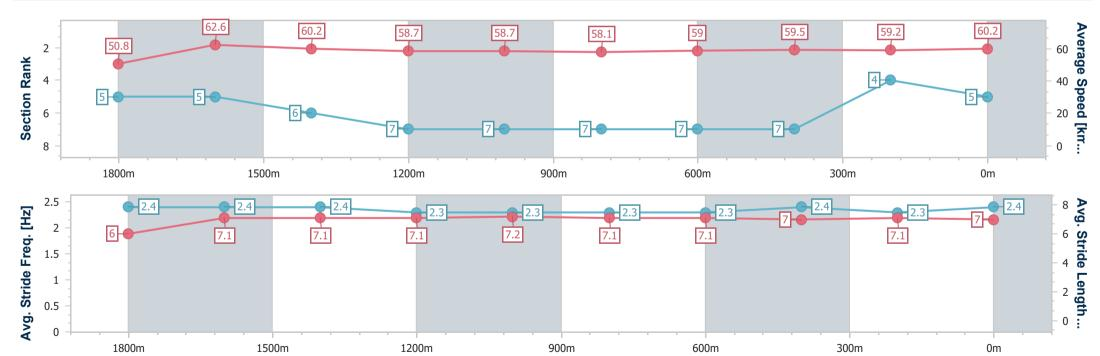
Race 2: JP FLYING BENCHMARK 58 Handicap - 2000m



14 December 2024 - 13:39

Track Rating: Synthetic, Weather: Overcast, Rail Position: True

Section	Overall	1800m	1600m	1400m	1200m	1000m	800m	600m	400m	200m		
Section Times	2:03.74 [5] (0:14.15)	1:49.59 [5] (0:11.58)	1:38.01 [5] (0:12.04)	1:25.97 [6] (0:12.35)	1:13.62 [7] (0:12.27)	1:01.35 [7] (0:12.48)	0:48.87 [7] (0:12.32)	0:36.55 [7] (0:12.24)	0:24.31 [7] (0:12.32)	0:11.99 [4] (0:11.99)		
Average Speed [km/h]	50.8	62.6	60.2	58.7	58.7	58.1	59.0	59.5	59.2	60.2		
Top Speed [km/h]	63.7	63.8	61.4	60.6	59.4	59.2	60.1	60.3	60.8	61.3		
Avg. Dist. to Rail [m]	3.2	2.0	2.4	0.9	1.8	2.2	1.9	2.8	4.8	6.3		
Avg. Stride Freq. [Hz]	2.4	2.4	2.4	2.3	2.3	2.3	2.3	2.4	2.3	2.4		
Avg. Stride Length [m]	6.0	7.1	7.1	7.1	7.2	7.1	7.1	7.0	7.1	7.0		



Report Created: Sat 14 December 2024 13:53 GMT+10

[] Ranking at each section and finish

-:--- No data available at this section





Horse/Jockey Name Vancity Final Rank 6 Fastest Section Time (Section) 0:11.36 (1800m) Top Speed [km/h] (Section) 64.3 (1800m) Race State Finished



Aquis Park Gold Coast Poly QLD Professional

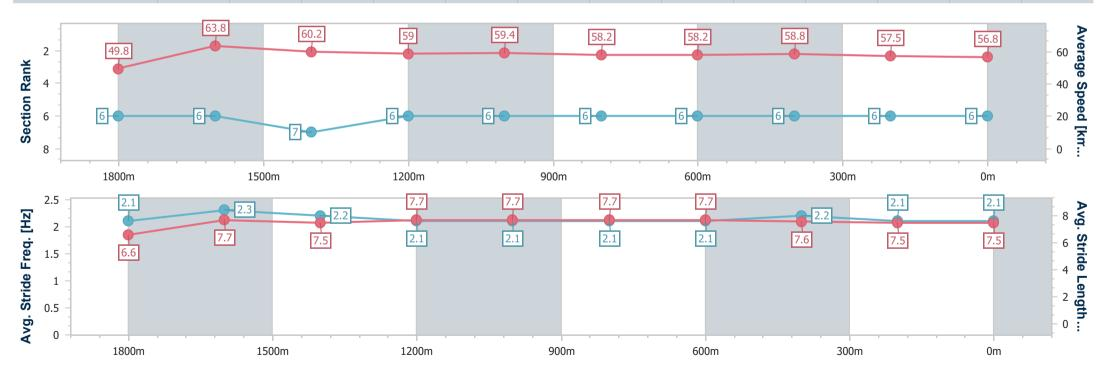
Race 2: JP FLYING BENCHMARK 58 Handicap - 2000m



14 December 2024 - 13:39

Track Rating: Synthetic, Weather: Overcast, Rail Position: True

Section	Overall	1800m	1600m	1400m	1200m	1000m	800m	600m	400m	200m		
Section Times	2:04.84 [6] (0:14.42)	1:50.42 [6] (0:11.36)	1:39.06 [6] (0:12.03)	1:27.03 [7] (0:12.22)	1:14.81 [6] (0:12.13)	1:02.68 [6] (0:12.40)	0:50.28 [6] (0:12.47)	0:37.81 [6] (0:12.39)	0:25.42 [6] (0:12.61)	0:12.81 [6] (0:12.81)		
Average Speed [km/h]	49.8	63.8	60.2	59.0	59.4	58.2	58.2	58.8	57.5	56.8		
Top Speed [km/h]	63.5	64.3	61.2	60.5	60.3	59.1	59.4	60.7	59.0	58.3		
Avg. Dist. to Rail [m]	1.5	1.0	1.2	0.5	1.1	1.3	1.5	2.7	4.2	6.7		
Avg. Stride Freq. [Hz]	2.1	2.3	2.2	2.1	2.1	2.1	2.1	2.2	2.1	2.1		
Avg. Stride Length [m]	6.6	7.7	7.5	7.7	7.7	7.7	7.7	7.6	7.5	7.5		



Report Created: Sat 14 December 2024 13:53 GMT+10

[] Ranking at each section and finish

-:--- No data available at this section

NA No data available



Page 8/10



Horse/Jockey Name Time To Testify Final Rank 7 Fastest Section Time (Section) Top Speed [km/h] (Section) Race State Time To Testify 6 0:11.37 (1800m) Finished



Aquis Park Gold Coast Poly QLD Professional

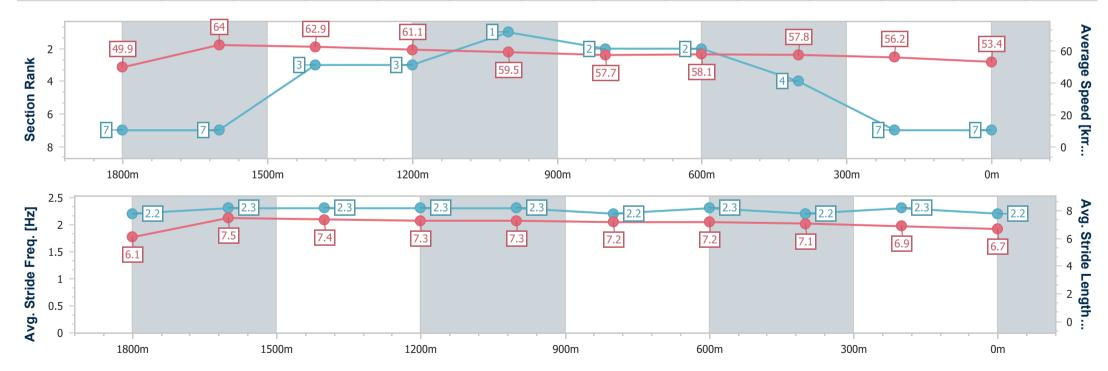
Race 2: JP FLYING BENCHMARK 58 Handicap - 2000m



14 December 2024 - 13:39

Track Rating: Synthetic, Weather: Overcast, Rail Position: True

Section	Overall	1800m	1600m	1400m	1200m	1000m	800m	600m	400m	200m		
Section Times	2:05.62 [7] (0:14.43)	1:51.19 [7] (0:11.37)	1:39.82 [7] (0:11.59)	1:28.23 [3] (0:12.08)	1:16.15 [3] (0:12.10)	1:04.05 [1] (0:12.53)	0:51.52 [2] (0:12.51)	0:39.01 [2] (0:12.59)	0:26.42 [4] (0:12.86)	0:13.56 [7] (0:13.56)		
Average Speed [km/h]	49.9	64.0	62.9	61.1	59.5	57.7	58.1	57.8	56.2	53.4		
Top Speed [km/h]	63.4	65.0	64.0	63.1	60.4	58.8	58.5	60.4	56.6	55.7		
Avg. Dist. to Rail [m]	4.0	2.9	3.6	3.1	2.9	2.2	1.6	2.0	2.5	3.8		
Avg. Stride Freq. [Hz]	2.2	2.3	2.3	2.3	2.3	2.2	2.3	2.2	2.3	2.2		
Avg. Stride Length [m]	6.1	7.5	7.4	7.3	7.3	7.2	7.2	7.1	6.9	6.7		



Report Created: Sat 14 December 2024 13:53 GMT+10

[] Ranking at each section and finish

-:--- No data available at this section

NA No data available



Page 9/10



Horse/Jockey Name Final Rank Fastest Section Time (Section) Top Speed [km/h] (Section) Race State Meanasenko 8 0:11.46 (1800m) 64.8 (Overall) Finished



Aquis Park Gold Coast Poly QLD Professional

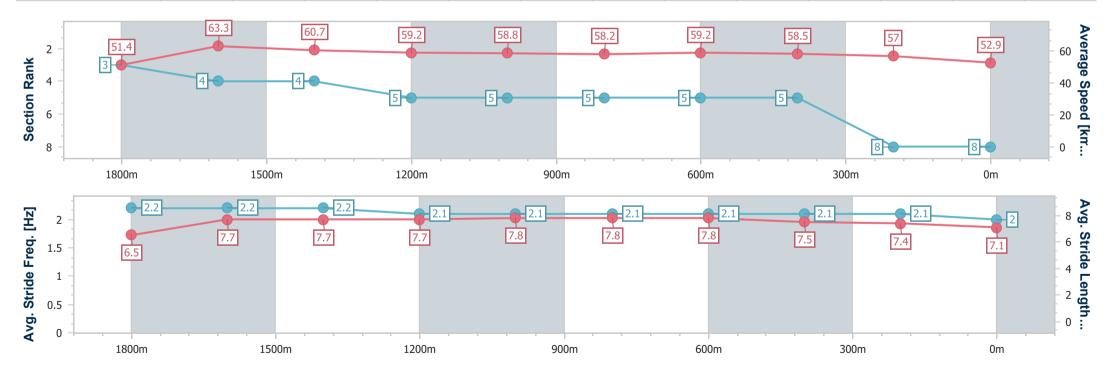
Race 2: JP FLYING BENCHMARK 58 Handicap - 2000m



14 December 2024 - 13:39

Track Rating: Synthetic, Weather: Overcast, Rail Position: True

Section	Overall	1800m	1600m	1400m	1200m	1000m	800m	600m	400m	200m		
Section Times	2:05.77 [8] (0:14.00)	1:51.77 [3] (0:11.46)	1:40.31 [4] (0:11.95)	1:28.36 [4] (0:12.35)	1:16.01 [5] (0:12.25)	1:03.76 [5] (0:12.50)	0:51.26 [5] (0:12.34)	0:38.92 [5] (0:12.49)	0:26.43 [5] (0:12.77)	0:13.66 [8] (0:13.66)		
Average Speed [km/h]	51.4	63.3	60.7	59.2	58.8	58.2	59.2	58.5	57.0	52.9		
Top Speed [km/h]	64.8	64.7	62.3	61.2	59.8	58.6	61.4	61.4	58.5	57.3		
Avg. Dist. to Rail [m]	5.1	2.6	2.5	2.0	2.1	2.4	2.4	3.8	4.2	5.2		
Avg. Stride Freq. [Hz]	2.2	2.2	2.2	2.1	2.1	2.1	2.1	2.1	2.1	2.0		
Avg. Stride Length [m]	6.5	7.7	7.7	7.7	7.8	7.8	7.8	7.5	7.4	7.1		



Report Created: Sat 14 December 2024 13:53 GMT+10

[] Ranking at each section and finish

-:--- No data available at this section

NA No data available



Page 10/10



Race 3: AMALGAMATED WINDOWS BENCHMARK 58 Handicap - 1540m



14 December 2024 - 14:14

Track Rating: Synthetic, Weather: Overcast, Rail Position: True

Field Ti	mes					Overall 1:32.52 (0:10.29)	1400m 1:22.23 (0:11.29)	1200m 1:10.94 (0:11.58)	1000m 0:59.36 (0:11.92)	800m 0:47.44 (0:11.98)	600m 0:35.46 (0:11.85)	400m 0:23.61 (0:11.87)	Last 600m 0:35.46	
Rank	TAB	Horse/Jockey	Barrier	Top Speed [km/h]	Fastest Section									Distance Travelled [m]
1	7	THE WELLIAN	1	64.3	0:10.59	1:32.52 [1]	1:21.93 [5]	1:10.49 [3]	0:58.99 [3]	0:47.12 [3]	0:35.15 [3]	0:23.38 [3]	0:35.15	
		Micheal Hellyer		1200m	Overall	(0:10.59)	(0:11.44)	(0:11.50)	(0:11.87)	(0:11.97)	(0:11.77)	(0:11.64)		
2	5	STEP ON FIRE	4	64.2	0:10.56	1:32.94 [2]	1:22.38 [4]	1:10.81 [4]	0:59.31 [4]	0:47.41 [4]	0:35.46 [4]	0:23.74 [4]	0:35.46	+5
		Dale Smith		1400m	Overall	(0:10.56)	(0:11.57)	(0:11.50)	(0:11.90)	(0:11.95)	(0:11.72)	(0:11.59)		
3	1	NEOCLASSICISM	8	64.9	0:10.70	1:33.21 [3]	1:22.51 [6]	1:10.80 [6]	0:59.35 [6]	0:47.49 [6]	0:35.43 [6]	0:23.92 [5]	0:35.43	+7
		Jace McMurray		600m	Overall	(0:10.70)	(0:11.71)	(0:11.45)	(0:11.86)	(0:12.06)	(0:11.51)	(0:11.71)		
4	3	FAST DA	9	64.5	0:10.49	1:33.48 [4]	1:22.99 [3]	1:11.27 [5]	0:59.68 [5]	0:47.80 [5]	0:35.77 [5]	0:24.14 [6]	0:35.77	+11
		Paul Hammersley		400m	Overall	(0:10.49)	(0:11.72)	(0:11.59)	(0:11.88)	(0:12.03)	(0:11.63)	(0:11.70)		
5	8	PROMETIO MAS	6	64.2	0:10.34	1:33.61 [5]	1:23.27 [2]	1:11.76 [2]	1:00.21 [2]	0:48.30 [2]	0:36.30 [2]	0:24.64 [2]	0:36.30	+3
		Rikki Jamieson		1200m	Overall	(0:10.34)	(0:11.51)	(0:11.55)	(0:11.91)	(0:12.00)	(0:11.66)	(0:11.94)		
6	4	MAC MONTY	3	64.0	0:10.91	1:33.73 [6]	1:22.82 [7]	1:11.19 [7]	0:59.80 [7]	0:47.89 [7]	0:35.95 [7]	0:24.24 [7]	0:35.95	-2
		Corey Sutherland		1200m	Overall	(0:10.91)	(0:11.63)	(0:11.39)	(0:11.91)	(0:11.94)	(0:11.71)	(0:11.71)		
7	2	WATERMELON	5	63.5	0:10.97	1:34.13 [7]	1:23.16 [8]	1:11.37 [8]	0:59.89 [8]	0:48.09 [8]	0:36.09 [8]	0:24.49 [8]	0:36.09	+2
		Fiona Sandkuhl		1400m	Overall	(0:10.97)	(0:11.79)	(0:11.48)	(0:11.80)	(0:12.00)	(0:11.60)	(0:11.71)		
8	6	COCO JEWEL	2	64.6	0:10.29	1:34.51 [8]	1:24.22 [1]	1:12.93 [1]	1:01.35 [1]	0:49.43 [1]	0:37.45 [1]	0:25.60 [1]	0:37.45	-3
		Nozi Tomizawa		1400m	Overall	(0:10.29)	(0:11.29)	(0:11.58)	(0:11.92)	(0:11.98)	(0:11.85)	(0:12.21)		
9	9	SIR BEVERIDGE	7	64.4	0:11.13	1:34.57 [9]	1:23.44 [9]	1:11.29 [9]	0:59.91 [9]	0:48.26 [9]	0:36.29 [9]	0:24.66 [9]	0:36.29	-1
		Sariah Champkin		1200m	Overall	(0:11.13)	(0:12.15)	(0:11.38)	(0:11.65)	(0:11.97)	(0:11.63)	(0:12.07)		

Report Created: Sat 14 December 2024 14:33 GMT (Note: Timing is based on position data)

[] Ranking at each section and finish .:-..- No data available at this section

NA

No data available at this sec No data available SCN Saddle cloth number
DNF Did not finish
DNT Did not track





Race 3: AMALGAMATED WINDOWS BENCHMARK 58 Handicap - 1540m



14 December 2024 - 14:14

Track Rating: Synthetic, Weather: Overcast, Rail Position: True

 Section
 200m
 Last 600m

 Field Times
 0:11.74
 0:35.46

						(0:11.74)				
Rank	TAB	Horse/Jockey	Barrier	Top Speed [km/h]	Fastest Section		Margin			Distance Travelled [m]
1	7	THE WELLIAN	1	64.3	0:10.59	0:11.74 [1]	1:32.52		0:35.15	
		Micheal Hellyer		1200m	Overall	(0:11.74)				
2	5	STEP ON FIRE	4	64.2	0:10.56	0:12.15 [2]	2.5L	(0:35.46	+5
		Dale Smith		1400m	Overall	(0:12.15)				
3	1	NEOCLASSICISM	8	64.9	0:10.70	0:12.21 [4]	4L		0:35.43	+7
		Jace McMurray		600m	Overall	(0:12.21)				
4	3	FAST DA	9	64.5	0:10.49	0:12.44 [5]	5.5L	(0:35.77	+11
		Paul Hammersley		400m	Overall	(0:12.44)				
5	8	PROMETIO MAS	6	64.2	0:10.34	0:12.70 [3]	6.3L		0:36.30	+3
		Rikki Jamieson		1200m	Overall	(0:12.70)				
6	4	MAC MONTY	3	64.0	0:10.91	0:12.53 [7]	6.8L	(0:35.95	-2
		Corey Sutherland		1200m	Overall	(0:12.53)				
7	2	WATERMELON	5	63.5	0:10.97	0:12.78 [8]	9.1L		0:36.09	+2
		Fiona Sandkuhl		1400m	Overall	(0:12.78)				
8	6	COCO JEWEL	2	64.6	0:10.29	0:13.39 [6]	11.1L	(0:37.45	-3
		Nozi Tomizawa		1400m	Overall	(0:13.39)				
9	9	SIR BEVERIDGE	7	64.4	0:11.13	0:12.59 [9]	11.4L		0:36.29	-1
		Sariah Champkin		1200m	Overall	(0:12.59)				

Report Created: Sat 14 December 2024 14:33 GMT (Note: Timing is based on position data)

[] Ranking at each section and finish .:-..- No data available at this section

No data available

NA

at this section

SCN Saddle cloth number
DNF Did not finish
DNT Did not track





Horse/Jockey Name The Wellian **Final Rank** 0:10.59 (Overall) **Fastest Section Time (Section)** Top Speed [km/h] (Section) 64.3 (1200m) Race State Finished



Aguis Park Gold Coast Poly QLD Professional

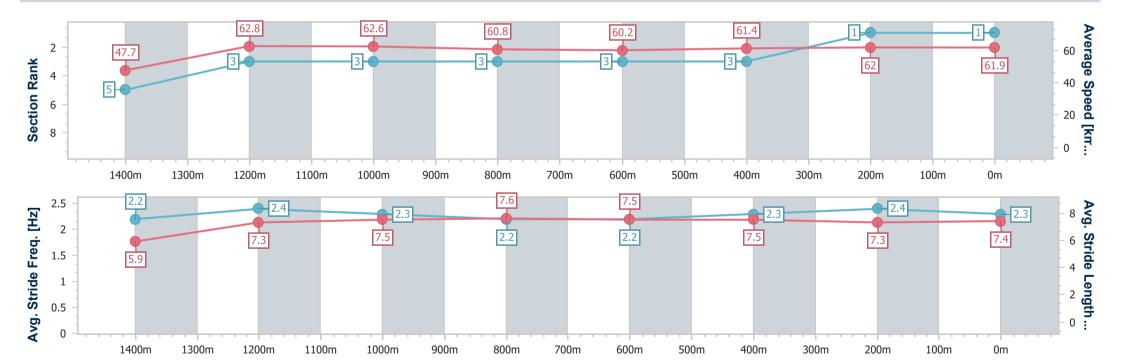
Race 3: AMALGAMATED WINDOWS BENCHMARK 58 Handicap AQUIS PARK - 1540m



14 December 2024 - 14:14

Track Rating: Synthetic, Weather: Overcast, Rail Position: True

Section	Overall	1400m	1200m	1000m	800m	600m	400m	200m			
Section Times	1:32.52 [1] (0:10.59)	1:21.93 [5] (0:11.44)	1:10.49 [3] (0:11.50)	0:58.99 [3] (0:11.87)	0:47.12 [3] (0:11.97)	0:35.15 [3] (0:11.77)	0:23.38 [3] (0:11.64)	0:11.74 [1] (0:11.74)			
Average Speed [km/h]	47.7	62.8	62.6	60.8	60.2	61.4	62.0	61.9			
Top Speed [km/h]	62.8	64.1	64.3	61.3	61.4	62.4	63.2	62.3			
Avg. Dist. to Rail [m]	2.3	0.5	0.2	0.2	0.3	0.4	3.3	3.5			
Avg. Stride Freq. [Hz]	2.2	2.4	2.3	2.2	2.2	2.3	2.4	2.3			
Avg. Stride Length [m]	5.9	7.3	7.5	7.6	7.5	7.5	7.3	7.4			



Report Created: Sat 14 December 2024 14:33 GMT+10

[] Ranking at each section and finish

No data available at this section -:----

NA No data available



Page 3/11



Horse/Jockey Name Step On Fire **Final Rank** 2 0:10.56 (Overall) **Fastest Section Time (Section)** Top Speed [km/h] (Section) 64.2 (1400m) Race State Finished



Aguis Park Gold Coast Poly QLD Professional

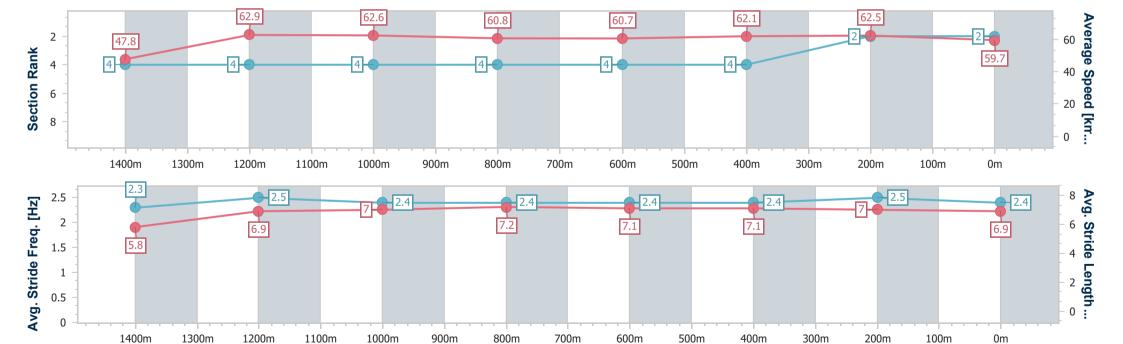
Race 3: AMALGAMATED WINDOWS BENCHMARK 58 Handicap AQUIS PARK - 1540m



14 December 2024 - 14:14

Track Rating: Synthetic, Weather: Overcast, Rail Position: True

Section	Overall	1400m	1200m	1000m	800m	600m	400m	200m			
Section Times	1:32.94 [2] (0:10.56)	1:22.38 [4] (0:11.57)	1:10.81 [4] (0:11.50)	0:59.31 [4] (0:11.90)	0:47.41 [4] (0:11.95)	0:35.46 [4] (0:11.72)	0:23.74 [4] (0:11.59)	0:12.15 [2] (0:12.15)			
Average Speed [km/h]	47.8	62.9	62.6	60.8	60.7	62.1	62.5	59.7			
Top Speed [km/h]	61.5	64.2	63.8	61.4	62.0	62.6	62.8	61.8			
Avg. Dist. to Rail [m]	4.2	1.0	2.1	1.8	1.6	2.2	4.6	5.3			
Avg. Stride Freq. [Hz]	2.3	2.5	2.4	2.4	2.4	2.4	2.5	2.4			
Avg. Stride Length [m]	5.8	6.9	7.0	7.2	7.1	7.1	7.0	6.9			



Report Created: Sat 14 December 2024 14:33 GMT+10

[] Ranking at each section and finish

No data available at this section -:----

NA No data available



Page 4/11



Horse/Jockey Name	Neoclassicism
Final Rank	3
Fastest Section Time (Section)	0:10.70 (Overall)
Top Speed [km/h] (Section)	64.9 (600m)
Race State	Finished



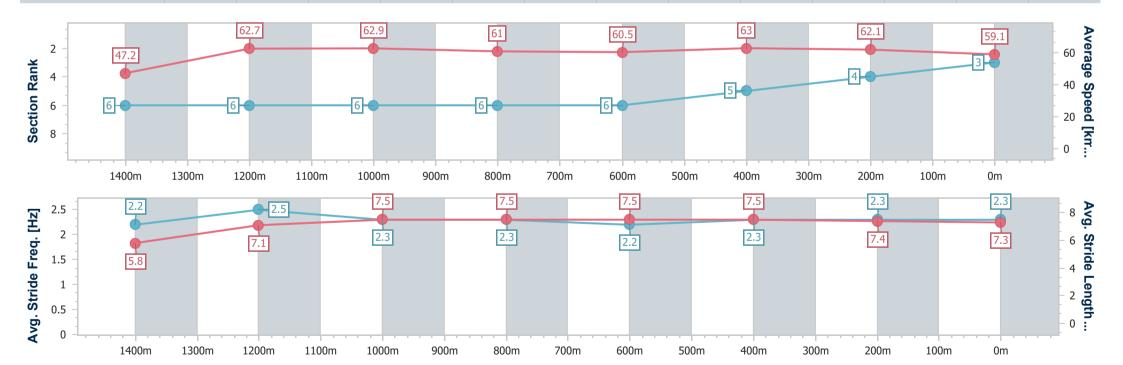
Race 3: AMALGAMATED WINDOWS BENCHMARK 58 Handicap AQUIS PARK - 1540m



14 December 2024 - 14:14

Track Rating: Synthetic, Weather: Overcast, Rail Position: True

Section	Overall	1400m	1200m	1000m	800m	600m	400m	200m			
Section Times	1:33.21 [3] (0:10.70)	1:22.51 [6] (0:11.71)	1:10.80 [6] (0:11.45)	0:59.35 [6] (0:11.86)	0:47.49 [6] (0:12.06)	0:35.43 [6] (0:11.51)	0:23.92 [5] (0:11.71)	0:12.21 [4] (0:12.21)			
Average Speed [km/h]	47.2	62.7	62.9	61.0	60.5	63.0	62.1	59.1			
Top Speed [km/h]	61.6	63.9	64.1	61.6	63.1	64.9	62.9	61.5			
Avg. Dist. to Rail [m]	8.0	2.1	2.6	2.5	1.6	2.1	5.8	7.7			
Avg. Stride Freq. [Hz]	2.2	2.5	2.3	2.3	2.2	2.3	2.3	2.3			
Avg. Stride Length [m]	5.8	7.1	7.5	7.5	7.5	7.5	7.4	7.3			



Report Created: Sat 14 December 2024 14:33 GMT+10

[] Ranking at each section and finish

No data available at this section -0----

NA No data available



Page 5/11



Horse/Jockey Name	Fast Da
Final Rank	4
Fastest Section Time (Section)	0:10.49 (Overall)
Top Speed [km/h] (Section)	64.5 (400m)
Race State	Finished



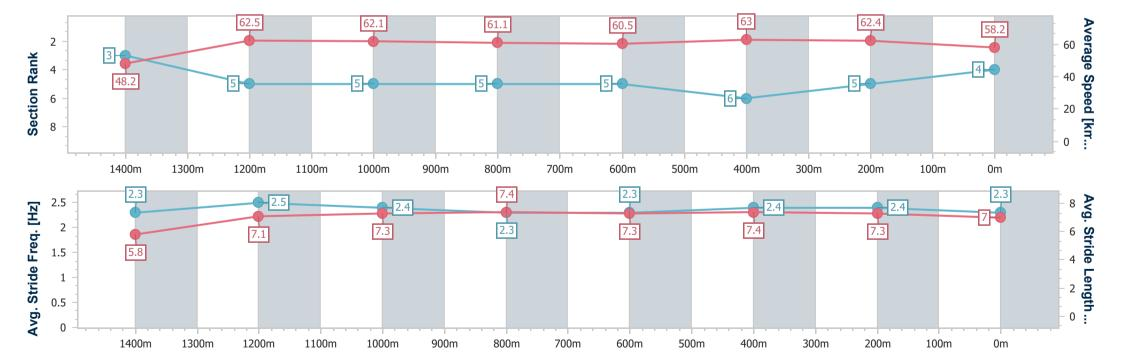
Race 3: AMALGAMATED WINDOWS BENCHMARK 58 Handicap AQUIS PARK - 1540m



14 December 2024 - 14:14

Track Rating: Synthetic, Weather: Overcast, Rail Position: True

Section	Overall	1400m	1200m	1000m	800m	600m	400m	200m			
Section Times	1:33.48 [4] (0:10.49)	1:22.99 [3] (0:11.72)	1:11.27 [5] (0:11.59)	0:59.68 [5] (0:11.88)	0:47.80 [5] (0:12.03)	0:35.77 [5] (0:11.63)	0:24.14 [6] (0:11.70)	0:12.44 [5] (0:12.44)			
Average Speed [km/h]	48.2	62.5	62.1	61.1	60.5	63.0	62.4	58.2			
Top Speed [km/h]	61.6	63.6	63.1	61.8	61.7	64.0	64.5	60.8			
Avg. Dist. to Rail [m]	8.0	2.6	2.5	2.7	2.3	3.1	7.5	8.1			
Avg. Stride Freq. [Hz]	2.3	2.5	2.4	2.3	2.3	2.4	2.4	2.3			
Avg. Stride Length [m]	5.8	7.1	7.3	7.4	7.3	7.4	7.3	7.0			



Report Created: Sat 14 December 2024 14:33 GMT+10

[] Ranking at each section and finish

No data available at this section -0----

NA No data available



Page 6/11



Horse/Jockey Name **Prometio Mas Final Rank** 5 0:10.34 (Overall) **Fastest Section Time (Section)** Top Speed [km/h] (Section) 64.2 (1200m) Race State Finished



Aguis Park Gold Coast Poly QLD Professional

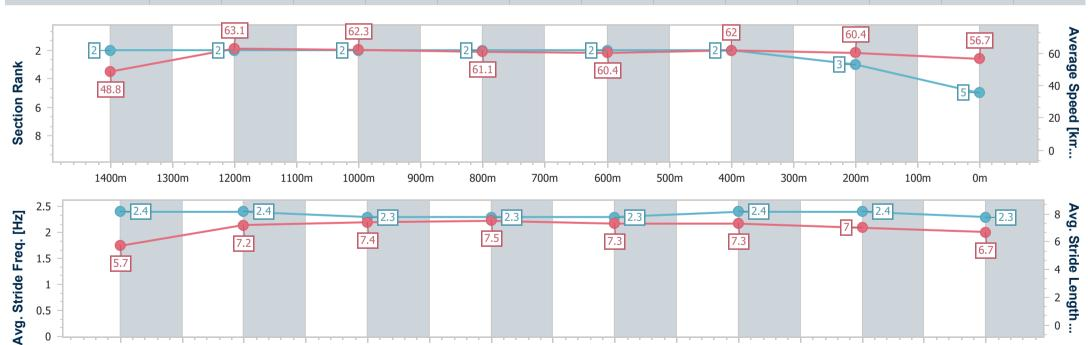
Race 3: AMALGAMATED WINDOWS BENCHMARK 58 Handicap AQUIS PARK - 1540m



14 December 2024 - 14:14

Track Rating: Synthetic, Weather: Overcast, Rail Position: True

Section	Overall	1400m	1200m	1000m	800m	600m	400m	200m			
Section Times	1:33.61 [5] (0:10.34)	1:23.27 [2] (0:11.51)	1:11.76 [2] (0:11.55)	1:00.21 [2] (0:11.91)	0:48.30 [2] (0:12.00)	0:36.30 [2] (0:11.66)	0:24.64 [2] (0:11.94)	0:12.70 [3] (0:12.70)			
Average Speed [km/h]	48.8	63.1	62.3	61.1	60.4	62.0	60.4	56.7			
Top Speed [km/h]	62.4	64.1	64.2	61.4	61.9	62.4	61.5	59.1			
Avg. Dist. to Rail [m]	5.8	1.4	2.5	2.8	1.9	0.7	1.8	3.4			
Avg. Stride Freq. [Hz]	2.4	2.4	2.3	2.3	2.3	2.4	2.4	2.3			
Avg. Stride Length [m]	5.7	7.2	7.4	7.5	7.3	7.3	7.0	6.7			



700m

600m

500m

400m

Report Created: Sat 14 December 2024 14:33 GMT+10

1300m

1200m

1100m

1000m

900m

800m

[] Ranking at each section and finish

No data available at this section -:----

1400m

NA No data available



100m

0m

Page 7/11

200m

300m



Horse/Jockey Name **Mac Monty Final Rank** 6 0:10.91 (Overall) **Fastest Section Time (Section)** Top Speed [km/h] (Section) 64.0 (1200m) Race State Finished



Aguis Park Gold Coast Poly QLD Professional

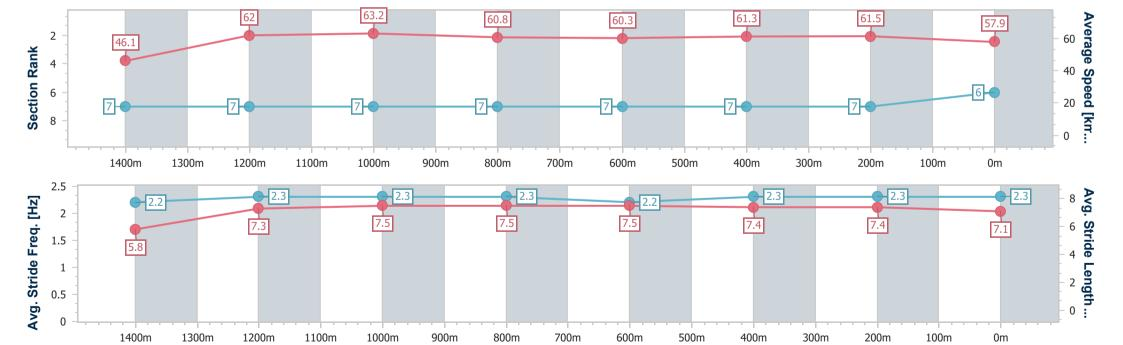
Race 3: AMALGAMATED WINDOWS BENCHMARK 58 Handicap AQUIS PARK - 1540m



14 December 2024 - 14:14

Track Rating: Synthetic, Weather: Overcast, Rail Position: True

Section	Overall	1400m	1200m	1000m	800m	600m	400m	200m			
Section Times	1:33.73 [6] (0:10.91)	1:22.82 [7] (0:11.63)	1:11.19 [7] (0:11.39)	0:59.80 [7] (0:11.91)	0:47.89 [7] (0:11.94)	0:35.95 [7] (0:11.71)	0:24.24 [7] (0:11.71)	0:12.53 [7] (0:12.53)			
Average Speed [km/h]	46.1	62.0	63.2	60.8	60.3	61.3	61.5	57.9			
Top Speed [km/h]	61.6	63.5	64.0	61.4	61.8	63.6	63.0	61.4			
Avg. Dist. to Rail [m]	3.3	0.4	1.7	2.0	0.4	0.1	2.1	4.9			
Avg. Stride Freq. [Hz]	2.2	2.3	2.3	2.3	2.2	2.3	2.3	2.3			
Avg. Stride Length [m]	5.8	7.3	7.5	7.5	7.5	7.4	7.4	7.1			



Report Created: Sat 14 December 2024 14:33 GMT+10

[] Ranking at each section and finish

No data available at this section -:----

NA No data available



Page 8/11



Horse/Jockey Name	Watermelon
Final Rank	7
Fastest Section Time (Section)	0:10.97 (Overall)
Top Speed [km/h] (Section)	63.5 (1400m)
Race State	Finished



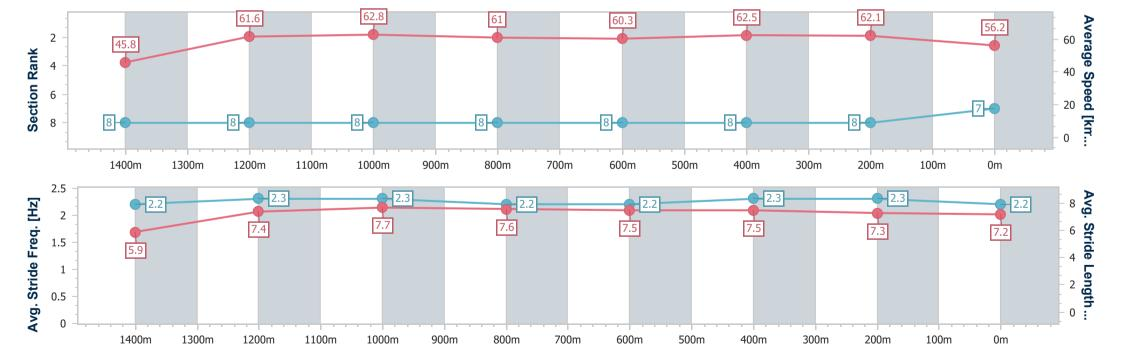
Race 3: AMALGAMATED WINDOWS BENCHMARK 58 Handicap AQUIS PARK - 1540m



14 December 2024 - 14:14

Track Rating: Synthetic, Weather: Overcast, Rail Position: True

Section	Overall	1400m	1200m	1000m	800m	600m	400m	200m			
Section Times	1:34.13 [7] (0:10.97)	1:23.16 [8] (0:11.79)	1:11.37 [8] (0:11.48)	0:59.89 [8] (0:11.80)	0:48.09 [8] (0:12.00)	0:36.09 [8] (0:11.60)	0:24.49 [8] (0:11.71)	0:12.78 [8] (0:12.78)			
Average Speed [km/h]	45.8	61.6	62.8	61.0	60.3	62.5	62.1	56.2			
Top Speed [km/h]	61.1	63.5	63.2	62.7	61.4	63.3	62.6	60.3			
Avg. Dist. to Rail [m]	5.0	0.9	0.9	0.4	1.0	1.4	4.3	6.0			
Avg. Stride Freq. [Hz]	2.2	2.3	2.3	2.2	2.2	2.3	2.3	2.2			
Avg. Stride Length [m]	5.9	7.4	7.7	7.6	7.5	7.5	7.3	7.2			



Report Created: Sat 14 December 2024 14:33 GMT+10

[] Ranking at each section and finish

No data available at this section -0----

NA No data available



Page 9/11



Horse/Jockey Name Coco Jewel **Final Rank** 0:10.29 (Overall) **Fastest Section Time (Section)** Top Speed [km/h] (Section) 64.6 (1400m) Race State Finished



Aguis Park Gold Coast Poly QLD Professional

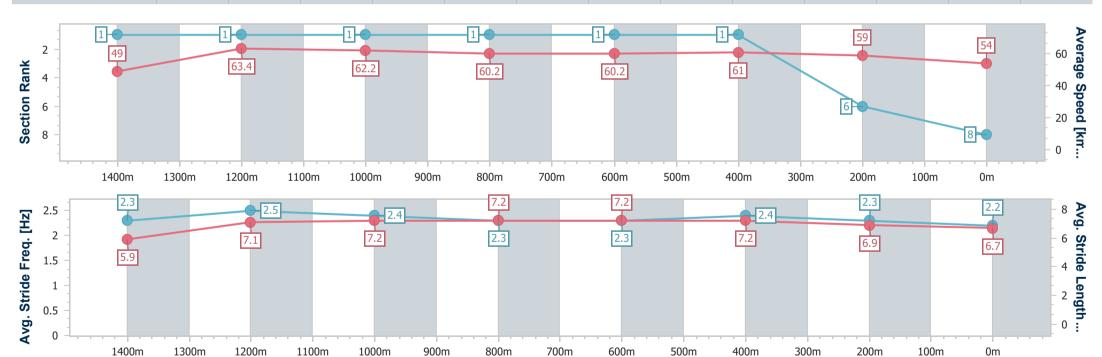
Race 3: AMALGAMATED WINDOWS BENCHMARK 58 Handicap AQUIS PARK - 1540m



14 December 2024 - 14:14

Track Rating: Synthetic, Weather: Overcast, Rail Position: True

Section	Overall	1400m	1200m	1000m	800m	600m	400m	200m			
Section Times	1:34.51 [8] (0:10.29)	1:24.22 [1] (0:11.29)	1:12.93 [1] (0:11.58)	1:01.35 [1] (0:11.92)	0:49.43 [1] (0:11.98)	0:37.45 [1] (0:11.85)	0:25.60 [1] (0:12.21)	0:13.39 [6] (0:13.39)			
Average Speed [km/h]	49.0	63.4	62.2	60.2	60.2	61.0	59.0	54.0			
Top Speed [km/h]	64.6	64.6	64.1	60.9	61.5	62.5	61.6	56.6			
Avg. Dist. to Rail [m]	3.3	0.7	0.3	0.5	0.5	0.9	1.1	1.7			
Avg. Stride Freq. [Hz]	2.3	2.5	2.4	2.3	2.3	2.4	2.3	2.2			
Avg. Stride Length [m]	5.9	7.1	7.2	7.2	7.2	7.2	6.9	6.7			



Report Created: Sat 14 December 2024 14:33 GMT+10

[] Ranking at each section and finish

No data available at this section -:----

NA No data available



Page 10/11



Horse/Jockey Name Sir Beveridge **Final Rank** 9 0:11.13 (Overall) **Fastest Section Time (Section)** Top Speed [km/h] (Section) 64.4 (1200m) Race State Finished



Aguis Park Gold Coast Poly QLD Professional

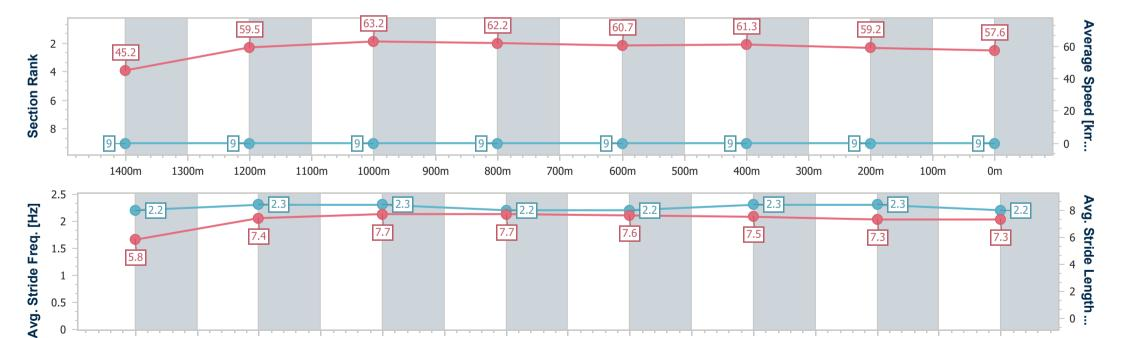
Race 3: AMALGAMATED WINDOWS BENCHMARK 58 Handicap AQUIS PARK - 1540m



14 December 2024 - 14:14

Track Rating: Synthetic, Weather: Overcast, Rail Position: True

Section	Overall	1400m	1200m	1000m	800m	600m	400m	200m			
Section Times	1:34.57 [9] (0:11.13)	1:23.44 [9] (0:12.15)	1:11.29 [9] (0:11.38)	0:59.91 [9] (0:11.65)	0:48.26 [9] (0:11.97)	0:36.29 [9] (0:11.63)	0:24.66 [9] (0:12.07)	0:12.59 [9] (0:12.59)			
Average Speed [km/h]	45.2	59.5	63.2	62.2	60.7	61.3	59.2	57.6			
Top Speed [km/h]	58.3	61.6	64.4	63.5	61.4	62.2	61.7	59.2			
Avg. Dist. to Rail [m]	6.5	0.8	0.8	2.0	1.5	1.6	1.5	2.7			
Avg. Stride Freq. [Hz]	2.2	2.3	2.3	2.2	2.2	2.3	2.3	2.2			
Avg. Stride Length [m]	5.8	7.4	7.7	7.7	7.6	7.5	7.3	7.3			



700m

600m

500m

400m

Report Created: Sat 14 December 2024 14:33 GMT+10

1300m

1200m

1100m

1000m

900m

800m

[] Ranking at each section and finish

No data available at this section -:----

1400m

NA No data available



100m

0m

Page 11/11

200m

300m



Aquis Park Gold Coast Poly QLD Professional Race 4: AMALGAMATED BUILDING REFURBISHMENT BENCHMARK 55





14 December 2024 - 14:54

Track Rating: Synthetic, Weather: Overcast, Rail Position: True

Section Field		5				Overall 1:00.57 (0:04.98)	1000m 0:55.59 (0:11.03)	800m 0:44.56 (0:10.98)	600m 0:33.58 (0:10.86)	400m 0:22.72 (0:10.97)	200m 0:11.75 (0:11.75)		Last 600m 0:33.58	
Rank	TAB	B Horse/Jockey	Barrier	Top Speed [km/h]	Fastest Section							Margin		Distance Travelled [m]
1	1	I AM VOODOO	8	68.2	0:05.02	1:00.57 [1]	0:55.55 [2]	0:44.56 [1]	0:33.49 [3]	0:22.65 [2]	0:11.75 [1]	1:00.57	0:33.49	
		Corey Sutherland		600m	Overall	(0:05.02)	(0:10.99)	(0:11.07)	(0:10.84)	(0:10.90)	(0:11.75)			
2	7	ROCK LOBSTER	4	68.0	0:05.05	1:00.68 [2]	0:55.63 [4]	0:44.41 [4]	0:33.51 [4]	0:22.54 [4]	0:11.53 [4]	0.5L	0:33.51	-2
		Dale Smith		1000m	Overall	(0:05.05)	(0:11.22)	(0:10.90)	(0:10.97)	(0:11.01)	(0:11.53)			
3	5	VELVET	5	67.5	0:04.98	1:00.77 [3]	0:55.79 [1]	0:44.72 [2]	0:33.78 [1]	0:22.82 [3]	0:11.72 [3]	0.9L	0:33.78	-1
		Sariah Champkin		600m	Overall	(0:04.98)	(0:11.07)	(0:10.94)	(0:10.96)	(0:11.10)	(0:11.72)			
4	2	HER EXPENSE	1	67.5	0:05.04	1:00.83 [4]	0:55.79 [3]	0:44.60 [3]	0:33.80 [2]	0:22.98 [1]	0:11.85 [2]	1.2L	0:33.80	-9
		Jace McMurray		800m	Overall	(0:05.04)	(0:11.19)	(0:10.80)	(0:10.82)	(0:11.13)	(0:11.85)			

Scratched: Sunshine Highway (#4), Prometio Mas (#8), Madame Pearl's (#3), Torque About Magic (#6)

Report Created: Sat 14 December 2024 15:11 GMT (Note: Timing is based on position data)

[] Ranking at each section and finish:---- No data available at this sectionNo data available

SCN Saddle cloth number
DNF Did not finish
DNT Did not track





Horse/Jockey Name	I Am Voodoo
Final Rank	1
Fastest Section Time (Section)	0:05.02 (Overall)
Top Speed [km/h] (Section)	68.2 (600m)
Race State	Finished



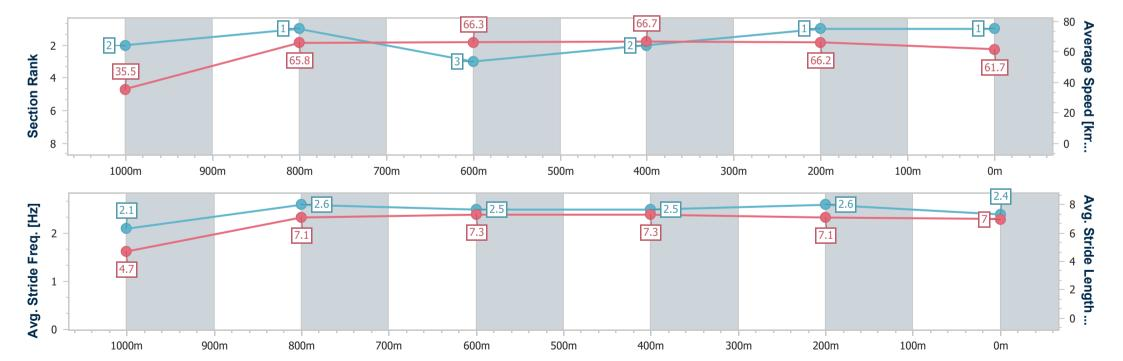
Race 4: AMALGAMATED BUILDING REFURBISHMENT BENCHMARK 55 Handicap - 1050m



14 December 2024 - 14:54

Track Rating: Synthetic, Weather: Overcast, Rail Position: True

		4000			400	
Section	Overall	1000m	800m	600m	400m	200m
Section Times	1:00.57 [1] (0:05.02)	0:55.55 [2] (0:10.99)	0:44.56 [1] (0:11.07)	0:33.49 [3] (0:10.84)	0:22.65 [2] (0:10.90)	0:11.75 [1] (0:11.75)
Average Speed [km/h]	35.5	65.8	66.3	66.7	66.2	61.7
Top Speed [km/h]	57.3	68.2	67.3	68.2	67.8	64.3
Avg. Dist. to Rail [m]	4.3	2.0	2.8	1.9	1.7	5.1
Avg. Stride Freq. [Hz]	2.1	2.6	2.5	2.5	2.6	2.4
Avg. Stride Length [m]	4.7	7.1	7.3	7.3	7.1	7.0



Report Created: Sat 14 December 2024 15:11 GMT+10

[] Ranking at each section and finish

-:--- No data available at this section

NA No data available



Page 2/5



Horse/Jockey Name	Rock Lobster
Final Rank	2
Fastest Section Time (Section)	0:05.05 (Overall)
Top Speed [km/h] (Section)	68.0 (1000m)
Race State	Finished

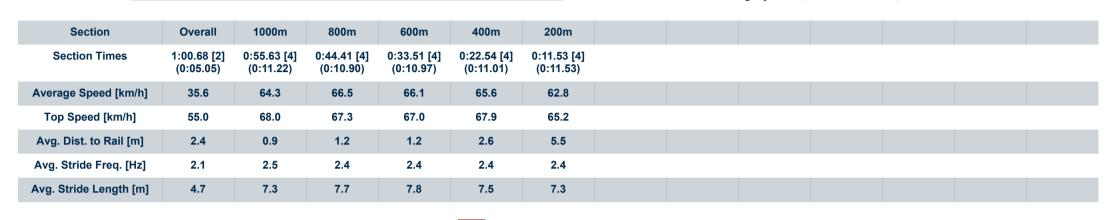


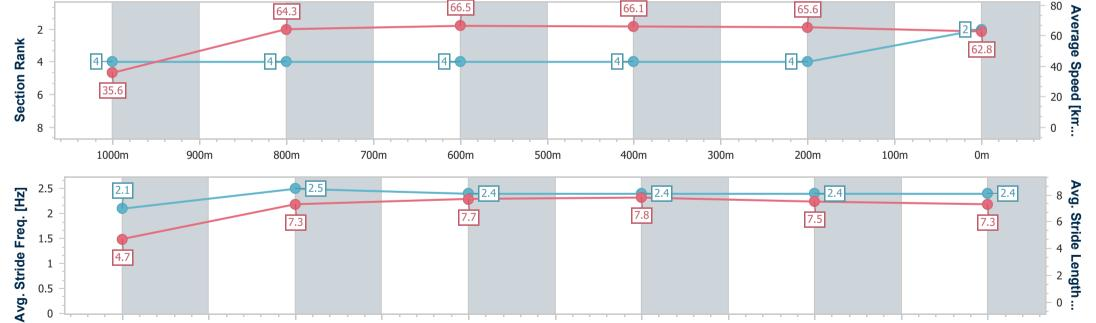
Race 4: AMALGAMATED BUILDING REFURBISHMENT BENCHMARK 55 Handicap - 1050m



14 December 2024 - 14:54

Track Rating: Synthetic, Weather: Overcast, Rail Position: True





500m

400m

300m

200m

Report Created: Sat 14 December 2024 15:11 GMT+10

900m

800m

700m

600m

[] Ranking at each section and finish

-:--- No data available at this section

1000m

NA No data available



0m

100m



Horse/Jockey Name	Velvet
Final Rank	3
Fastest Section Time (Section)	0:04.98 (Overall)
Top Speed [km/h] (Section)	67.5 (600m)
Race State	Finished



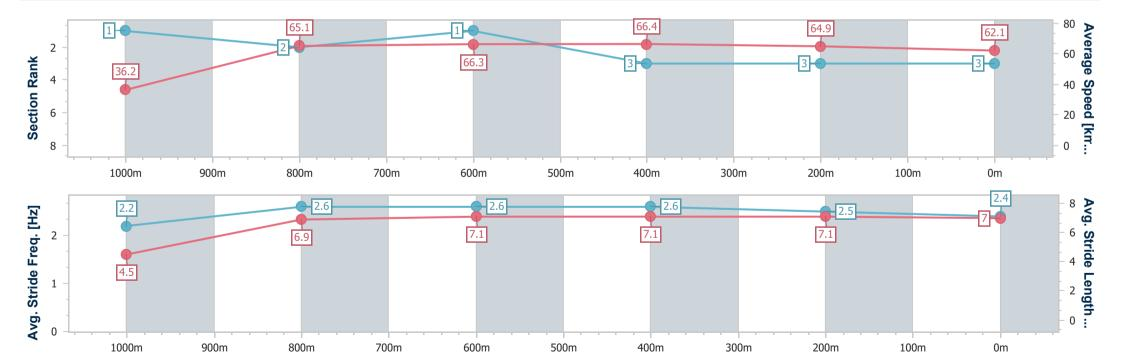
Race 4: AMALGAMATED BUILDING REFURBISHMENT BENCHMARK 55 Handicap - 1050m



14 December 2024 - 14:54

Track Rating: Synthetic, Weather: Overcast, Rail Position: True

Section	Overall	1000m	800m	600m	400m	200m
Section Times	1:00.77 [3] (0:04.98)	0:55.79 [1] (0:11.07)	0:44.72 [2] (0:10.94)	0:33.78 [1] (0:10.96)	0:22.82 [3] (0:11.10)	0:11.72 [3] (0:11.72)
Average Speed [km/h]	36.2	65.1	66.3	66.4	64.9	62.1
Top Speed [km/h]	57.9	67.0	67.5	67.5	66.2	63.6
Avg. Dist. to Rail [m]	3.0	0.8	1.5	2.8	1.3	4.9
Avg. Stride Freq. [Hz]	2.2	2.6	2.6	2.6	2.5	2.4
Avg. Stride Length [m]	4.5	6.9	7.1	7.1	7.1	7.0



Report Created: Sat 14 December 2024 15:11 GMT+10

[] Ranking at each section and finish

-:--- No data available at this section





Horse/Jockey Name	Her Expense
Final Rank	4
Fastest Section Time (Section)	0:05.04 (Overall)
Top Speed [km/h] (Section)	67.5 (800m)
Race State	Finished



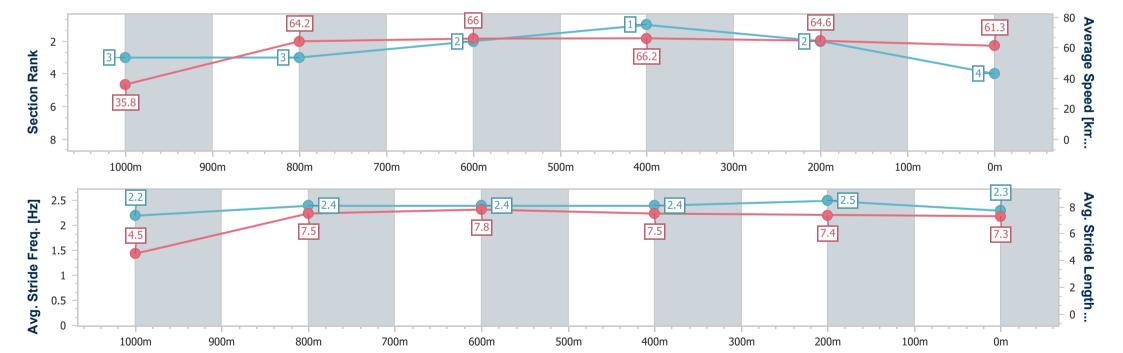
Race 4: AMALGAMATED BUILDING REFURBISHMENT BENCHMARK 55 Handicap - 1050m



14 December 2024 - 14:54

Track Rating: Synthetic, Weather: Overcast, Rail Position: True

Section	Overall	1000m	800m	600m	400m	200m			
Section Times	1:00.83 [4] (0:05.04)	0:55.79 [3] (0:11.19)	0:44.60 [3] (0:10.80)	0:33.80 [2] (0:10.82)	0:22.98 [1] (0:11.13)	0:11.85 [2] (0:11.85)			
Average Speed [km/h]	35.8	64.2	66.0	66.2	64.6	61.3			
Top Speed [km/h]	55.5	67.0	67.5	67.5	65.8	63.0			
Avg. Dist. to Rail [m]	0.8	0.8	1.5	0.6	0.7	3.4			
Avg. Stride Freq. [Hz]	2.2	2.4	2.4	2.4	2.5	2.3			
Avg. Stride Length [m]	4.5	7.5	7.8	7.5	7.4	7.3			



Report Created: Sat 14 December 2024 15:11 GMT+10

[] Ranking at each section and finish

-:--- No data available at this section





Race 5: AMALGAMATED PAINTING BENCHMARK 62 Handicap - 1200m



14 December 2024 - 15:30

Track Rating: Synthetic, Weather: Overcast, Rail Position: True

Section Field		5				Overall 1:09.62 (0:13.46)	1000m 0:56.16 (0:10.77)	800m 0:45.39 (0:11.21)	600m 0:34.18 (0:11.33)	400m 0:22.85 (0:11.41)	200m 0:11.44 (0:11.44)		Last 600m 0:34.18	
Rank	TAB	B Horse/Jockey	Barrier	Top Speed [km/h]	Fastest Section							Margin		Distance Travelled [m]
1	4	LIETUVA	9	68.1	0:10.90	1:09.62 [1]	0:55.92 [4]	0:45.02 [5]	0:33.79 [5]	0:22.68 [3]	0:11.44 [1]	1:09.62	0:33.79	
		Kirk Matheson		1000m	1000m	(0:13.70)	(0:10.90)	(0:11.23)	(0:11.11)	(0:11.24)	(0:11.44)			
2	1	MY DOG DIESEL	8	67.9	0:10.81	1:10.21 [2]	0:56.71 [2]	0:45.90 [3]	0:34.59 [3]	0:23.35 [2]	0:11.99 [2]	3.3L	0:34.59	-1
		Sariah Champkin		1000m	1000m	(0:13.50)	(0:10.81)	(0:11.31)	(0:11.24)	(0:11.36)	(0:11.99)			
3	6	HAMILTON BROWN	5	68.3	0:10.75	1:10.50 [3]	0:56.75 [5]	0:46.00 [4]	0:34.72 [4]	0:23.27 [5]	0:11.75 [4]	4.8L	0:34.72	-9
		Matthew Palmer		1000m	1000m	(0:13.75)	(0:10.75)	(0:11.28)	(0:11.45)	(0:11.52)	(0:11.75)			
4	3	I STOLE IT	1	68.8	0:10.73	1:10.65 [4]	0:57.10 [3]	0:46.37 [2]	0:35.21 [1]	0:23.88 [1]	0:12.29 [3]	5.6L	0:35.21	-8
		Corey Sutherland		1000m	1000m	(0:13.55)	(0:10.73)	(0:11.16)	(0:11.33)	(0:11.59)	(0:12.29)			
5	8	MADAME PEARL'S	3	68.8	0:10.77	1:11.73 [5]	0:58.27 [1]	0:47.50 [1]	0:36.27 [2]	0:24.57 [4]	0:12.64 [5]	11.9L	0:36.27	-3
		Dale Smith		1000m	1000m	(0:13.46)	(0:10.77)	(0:11.23)	(0:11.70)	(0:11.93)	(0:12.64)			

Scratched: Backseat Promise (#10), Jungle Fever (#7), Neoclassicism (#2), Pangaea (#5), Sunshine Highway (#9)

Report Created: Sat 14 December 2024 15:45 GMT (Note: Timing is based on position data)

[] Ranking at each section and finish:---- No data available at this sectionNo data available

SCN Saddle cloth number
DNF Did not finish
DNT Did not track





Horse/Jockey Name	Lietuva
Final Rank	1
Fastest Section Time (Section)	0:10.90 (1000m)
Top Speed [km/h] (Section)	68.1 (1000m)
Race State	Finished



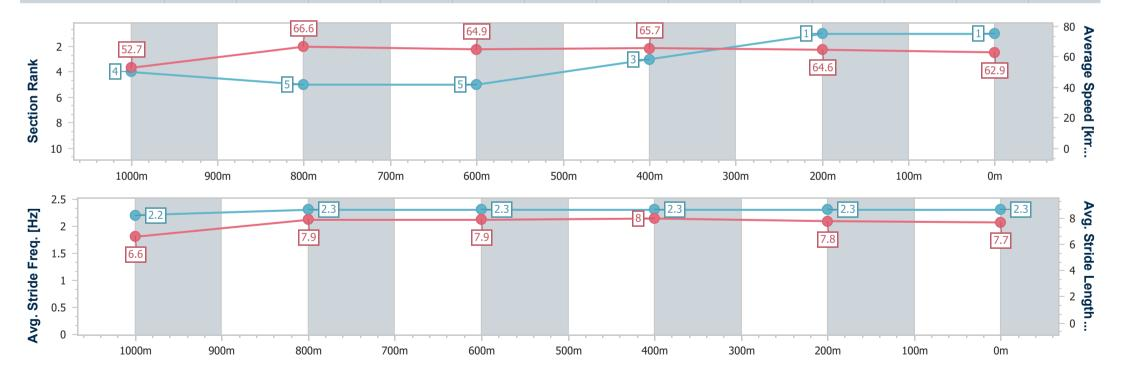
Race 5: AMALGAMATED PAINTING BENCHMARK 62 Handicap AQUIS PARK



14 December 2024 - 15:30

Track Rating: Synthetic, Weather: Overcast, Rail Position: True

Section	Overall	1000m	800m	600m	400m	200m				
Section Times	1:09.62 [1] (0:13.70)	0:55.92 [4] (0:10.90)	0:45.02 [5] (0:11.23)	0:33.79 [5] (0:11.11)	0:22.68 [3] (0:11.24)	0:11.44 [1] (0:11.44)				
Average Speed [km/h]	52.7	66.6	64.9	65.7	64.6	62.9				
Top Speed [km/h]	66.1	68.1	65.7	67.8	65.2	64.5				
Avg. Dist. to Rail [m]	4.7	2.5	2.0	3.3	4.7	7.0				
Avg. Stride Freq. [Hz]	2.2	2.3	2.3	2.3	2.3	2.3				
Avg. Stride Length [m]	6.6	7.9	7.9	8.0	7.8	7.7				I



Report Created: Sat 14 December 2024 15:45 GMT+10

[] Ranking at each section and finish

No data available at this section -0----

No data available NA





Horse/Jockey Name	My Dog Diesel
Final Rank	2
Fastest Section Time (Section)	0:10.81 (1000m)
Top Speed [km/h] (Section)	67.9 (1000m)
Race State	Finished



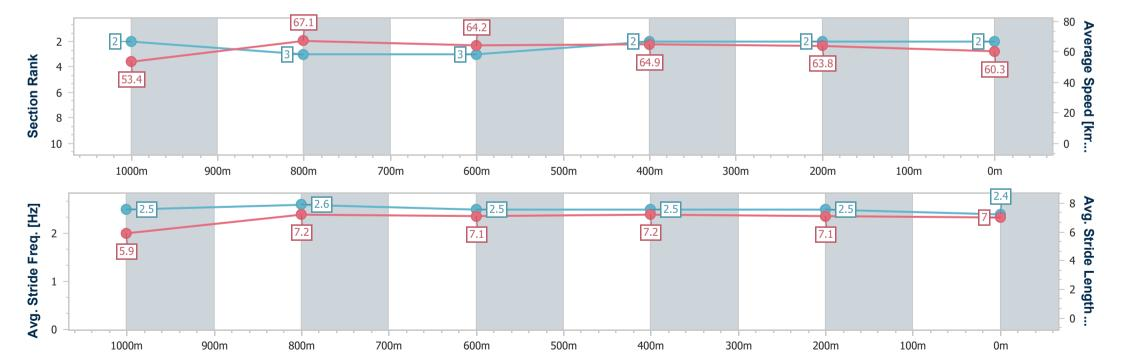
Race 5: AMALGAMATED PAINTING BENCHMARK 62 Handicap AQUIS PARK



14 December 2024 - 15:30

Track Rating: Synthetic, Weather: Overcast, Rail Position: True

Section	Overall	1000m	800m	600m	400m	200m			
Section Times	1:10.21 [2] (0:13.50)	0:56.71 [2] (0:10.81)	0:45.90 [3] (0:11.31)	0:34.59 [3] (0:11.24)	0:23.35 [2] (0:11.36)	0:11.99 [2] (0:11.99)			
Average Speed [km/h]	53.4	67.1	64.2	64.9	63.8	60.3			
Top Speed [km/h]	66.5	67.9	66.0	65.7	64.7	62.7			
Avg. Dist. to Rail [m]	3.4	2.1	2.1	2.8	2.4	4.7			
Avg. Stride Freq. [Hz]	2.5	2.6	2.5	2.5	2.5	2.4			
Avg. Stride Length [m]	5.9	7.2	7.1	7.2	7.1	7.0			



Report Created: Sat 14 December 2024 15:45 GMT+10

[] Ranking at each section and finish

No data available at this section -0----

No data available NA



Page 3/6



Horse/Jockey Name	Hamilton Brown
Final Rank	3
Fastest Section Time (Section)	0:10.75 (1000m)
Top Speed [km/h] (Section)	68.3 (1000m)
Race State	Finished



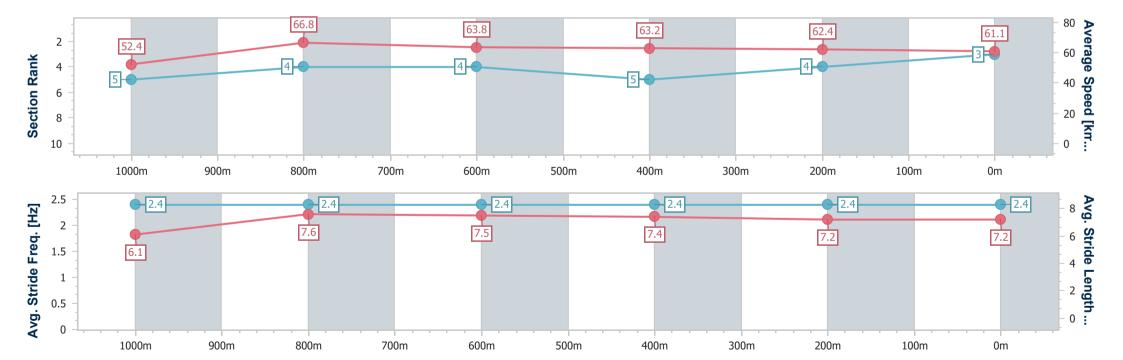
Race 5: AMALGAMATED PAINTING BENCHMARK 62 Handicap AQUIS PARK - 1200m



14 December 2024 - 15:30

Track Rating: Synthetic, Weather: Overcast, Rail Position: True

Section	Overall	1000m	800m	600m	400m	200m
Section Times	1:10.50 [3] (0:13.75)	0:56.75 [5] (0:10.75)	0:46.00 [4] (0:11.28)	0:34.72 [4] (0:11.45)	0:23.27 [5] (0:11.52)	0:11.75 [4] (0:11.75)
Average Speed [km/h]	52.4	66.8	63.8	63.2	62.4	61.1
Top Speed [km/h]	68.2	68.3	65.2	65.3	64.7	63.8
Avg. Dist. to Rail [m]	2.5	0.5	0.6	0.4	1.6	4.4
Avg. Stride Freq. [Hz]	2.4	2.4	2.4	2.4	2.4	2.4
Avg. Stride Length [m]	6.1	7.6	7.5	7.4	7.2	7.2



Report Created: Sat 14 December 2024 15:45 GMT+10

[] Ranking at each section and finish

No data available at this section -0----

No data available NA



Page 4/6



Horse/Jockey Name	I Stole It
Final Rank	4
Fastest Section Time (Section)	0:10.73 (1000m)
Top Speed [km/h] (Section)	68.8 (1000m)
Race State	Finished



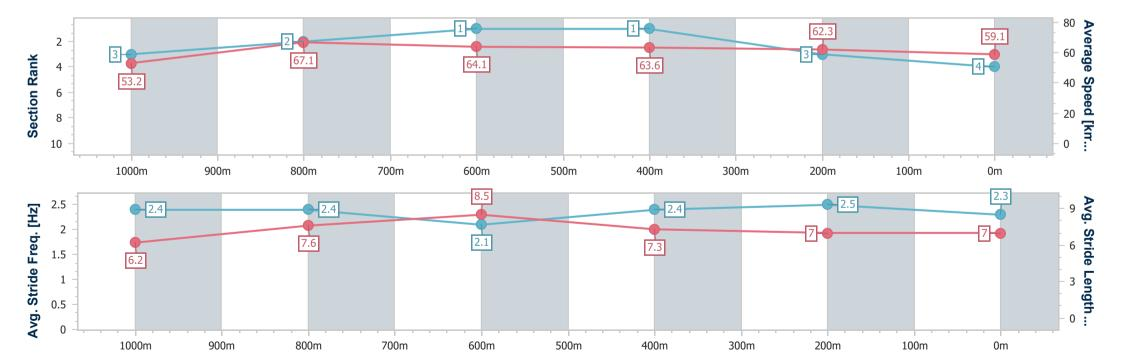
Race 5: AMALGAMATED PAINTING BENCHMARK 62 Handicap AQUIS PARK - 1200m



14 December 2024 - 15:30

Track Rating: Synthetic, Weather: Overcast, Rail Position: True

Section	Overall	1000m	800m	600m	400m	200m
Section Times	1:10.65 [4] (0:13.55)	0:57.10 [3] (0:10.73)	0:46.37 [2] (0:11.16)	0:35.21 [1] (0:11.33)	0:23.88 [1] (0:11.59)	0:12.29 [3] (0:12.29)
Average Speed [km/h]	53.2	67.1	64.1	63.6	62.3	59.1
Top Speed [km/h]	67.2	68.8	65.7	64.6	63.4	61.6
Avg. Dist. to Rail [m]	0.7	0.3	0.7	0.3	1.4	3.2
Avg. Stride Freq. [Hz]	2.4	2.4	2.1	2.4	2.5	2.3
Avg. Stride Length [m]	6.2	7.6	8.5	7.3	7.0	7.0



Report Created: Sat 14 December 2024 15:45 GMT+10

[] Ranking at each section and finish

No data available at this section -0----

No data available NA





Horse/Jockey Name	Madame Pearl's	
Final Rank	5	
Fastest Section Time (Section)	0:10.77 (1000m)	
Top Speed [km/h] (Section)	68.8 (1000m)	
Paca Stata	Finished	



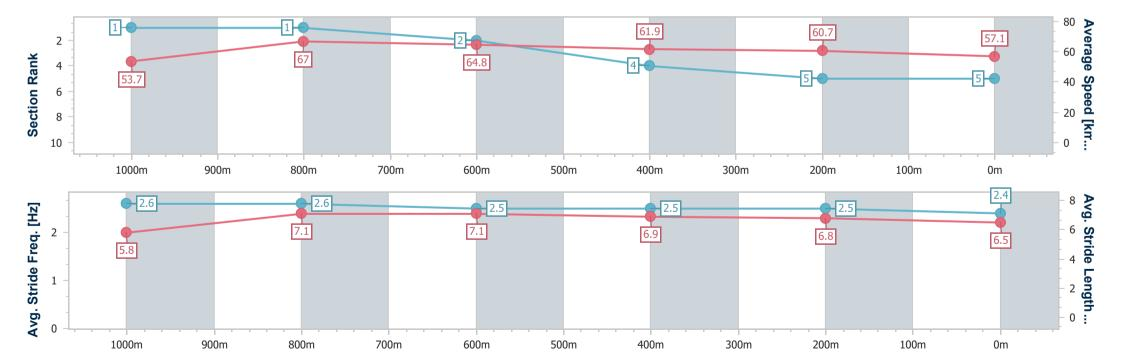
Race 5: AMALGAMATED PAINTING BENCHMARK 62 Handicap AQUIS PARK - 1200m



14 December 2024 - 15:30

Track Rating: Synthetic, Weather: Overcast, Rail Position: True

Castion	Overell	4000m	900m	600m	400m	200
Section	Overall	1000m	800m	600m	400m	200m
Section Times	1:11.73 [5] (0:13.46)	0:58.27 [1] (0:10.77)	0:47.50 [1] (0:11.23)	0:36.27 [2] (0:11.70)	0:24.57 [4] (0:11.93)	0:12.64 [5] (0:12.64)
Average Speed [km/h]	53.7	67.0	64.8	61.9	60.7	57.1
Top Speed [km/h]	68.3	68.8	65.3	63.7	61.2	60.6
Avg. Dist. to Rail [m]	2.1	1.6	1.5	1.8	2.9	3.2
Avg. Stride Freq. [Hz]	2.6	2.6	2.5	2.5	2.5	2.4
Avg. Stride Length [m]	5.8	7.1	7.1	6.9	6.8	6.5



Report Created: Sat 14 December 2024 15:45 GMT+10

[] Ranking at each section and finish

No data available at this section -0----

No data available NA



Page 6/6