



Track Rating: Soft 5, Weather: Overcast, Rail Position: True

Section Field		5				Overall 0:56.77 (0:12.82)	800m 0:43.95 (0:10.21)	600m 0:33.74 (0:10.82)	400m 0:22.92 (0:11.38)	200m 0:11.54 (0:11.54)		Last 600m 0:33.74	
Rank	TAE	B Horse/Jockey	Barrier	Top Speed [km/h]	Fastest Section						Margin		Distance Travelled [m]
1	11	MIMMY'S SECRET	10	72.0	0:10.27	0:56.77 [1]	0:43.45 [9]	0:33.18 [8]	0:22.36 [8]	0:11.30 [6]	0:56.77	0:33.18	
		Adam Sewell		800m	800m	(0:13.32)	(0:10.27)	(0:10.82)	(0:11.06)	(0:11.30)			
2	8	CATMISS	11	71.6	0:10.36	0:56.91 [2]	0:43.72 [7]	0:33.36 [7]	0:22.71 [5]	0:11.68 [1]	0.81L	0:33.36	-4
		Nathan Day		800m	800m	(0:13.19)	(0:10.36)	(0:10.65)	(0:11.03)	(0:11.68)			
3	3	HEZA ROMEO	2	72.0	0:10.31	0:57.05 [3]	0:44.05 [5]	0:33.74 [6]	0:22.93 [4]	0:11.79 [3]	1.67L	0:33.74	-3
		Adrian Layt		800m	800m	(0:13.00)	(0:10.31)	(0:10.81)	(0:11.14)	(0:11.79)			
4	2	CODENAME ULTRA	12	72.5	0:10.23	0:57.31 [4]	0:44.38 [4]	0:34.15 [3]	0:23.33 [3]	0:11.88 [5]	3.2L	0:34.15	+1
		Tasha Chambers		800m	800m	(0:12.93)	(0:10.23)	(0:10.82)	(0:11.45)	(0:11.88)			
5	5	MYTHBUSTA	7	70.9	0:10.34	0:57.37 [5]	0:44.05 [8]	0:33.71 [9]	0:22.97 [7]	0:11.90 [7]	3.51L	0:33.71	-8
		Ashley Butler		800m	800m	(0:13.32)	(0:10.34)	(0:10.74)	(0:11.07)	(0:11.90)			
6	1	CHOCMINT	9	72.0	0:10.24	0:57.39 [6]	0:44.55 [2]	0:34.31 [2]	0:23.43 [2]	0:12.07 [4]	3.64L	0:34.31	-1
		Jackson Murphy		Overall	800m	(0:12.84)	(0:10.24)	(0:10.88)	(0:11.36)	(0:12.07)			
7	15	WEBS	5	71.3	0:10.49	0:57.47 [7]	0:43.97 [11]	0:33.48 [13]	0:22.78 [11]	0:11.62 [10]	4.11L	0:33.48	-2
		Wanderson D'Avila		800m	800m	(0:13.50)	(0:10.49)	(0:10.70)	(0:11.16)	(0:11.62)			
8	4	MR GRUMBLER	4	71.8	0:10.43	0:57.58 [8]	0:44.20 [10]	0:33.77 [10]	0:22.83 [13]	0:11.80 [9]	4.76L	0:33.77	-5
		Tyler Leslight		800m	800m	(0:13.38)	(0:10.43)	(0:10.94)	(0:11.03)	(0:11.80)			
9	6	SAN TAN TONI	3	72.5	0:10.36	0:57.76 [9]	0:44.15 [13]	0:33.79 [12]	0:23.02 [12]	0:11.68 [12]	5.82L	0:33.79	-6
		Pietro Romeo		Overall	800m	(0:13.61)	(0:10.36)	(0:10.77)	(0:11.34)	(0:11.68)			
10	9	CRIMSON DECIPHER	8	72.0	0:10.21	0:57.94 [10]	0:45.12 [1]	0:34.91 [1]	0:24.09 [1]	0:12.71 [2]	6.87L	0:34.91	-5
		Raul Silvera Olivera		Overall	800m	(0:12.82)	(0:10.21)	(0:10.82)	(0:11.38)	(0:12.71)			

Scratched: Hold My Halo (#10), The Judging Saint (#17), Sodamcute (#14), Zelezny (#7)

Report Created: Fri 13 December 2024 14:39 GMT (Note: Timing is based on position data)

- [] Ranking at each section and finish
- -:--- No data available at this section
- NA No data available

- SCN Saddle cloth number
- **DNF** Did not finish
- **DNT** Did not track



Page 1/15





Track Rating: Soft 5, Weather: Overcast, Rail Position: True

Secti Field	on Times	5				Overall 0:56.77 (0:12.82)	800m 0:43.95 (0:10.21)	600m 0:33.74 (0:10.82)	400m 0:22.92 (0:11.38)	200m 0:11.54 (0:11.54)		Last 600m 0:33.74	
Rank	ТАВ	B Horse/Jockey	Barrier	Top Speed [km/h]	Fastest Section						Margin		Distance Travelled [m]
11	12	SAINT ANNS	6	71.4	0:10.32	0:58.09 [11]	0:44.49 [12]	0:34.17 [11]	0:23.46 [10]	0:12.17 [11]	7.74L	0:34.17	-8
		Denicious Smith		800m	800m	(0:13.60)	(0:10.32)	(0:10.71)	(0:11.29)	(0:12.17)			
12	16	WORTHY PRINCESS	1	72.0	0:10.21	0:58.68 [12]	0:45.67 [6]	0:35.46 [4]	0:24.43 [6]	0:12.95 [8]	11.22L	0:35.46	-5
		Nathan Thomas		800m	800m	(0:13.01)	(0:10.21)	(0:11.03)	(0:11.48)	(0:12.95)			
13	13	SOCIAL CHANGE	13	72.4	0:10.40	0:58.71 [13]	0:45.81 [3]	0:35.41 [5]	0:24.24 [9]	0:12.60 [13]	11.39L	0:35.41	+3
		Warwick Satherley		800m	800m	(0:12.90)	(0:10.40)	(0:11.17)	(0:11.64)	(0:12.60)			

Scratched: Hold My Halo (#10), The Judging Saint (#17), Sodamcute (#14), Zelezny (#7)

Report Created: Fri 13 December 2024 14:39 GMT (Note: Timing is based on position data)

- [] Ranking at each section and finish
- -:--- No data available at this section

NA No data available

SCN Saddle cloth number DNF Did not finish

DNT Did not track



Page 2/15

1	

Horse/Jockey Name	Mimmy's Secret
Final Rank	1
Fastest Section Time (Section)	0:10.27 (800m)
Top Speed [km/h] (Section)	72.0 (800m)
Race State	Finished





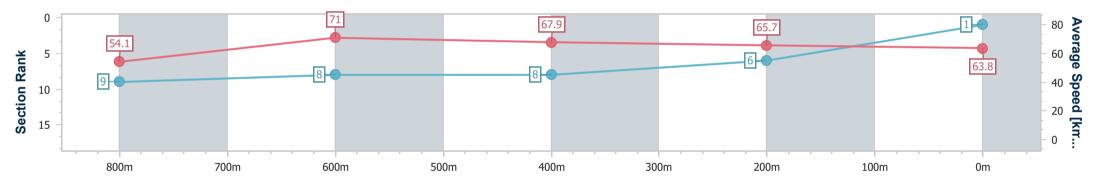
Page 3/15

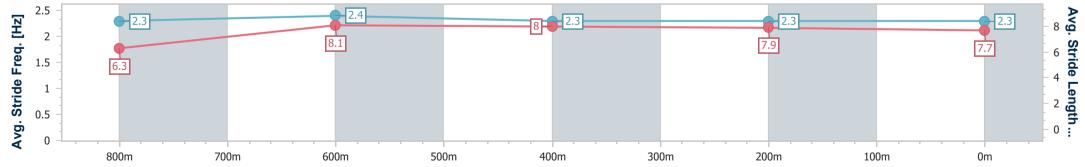
TRIPLESDATA

Track Rating: Soft 5, Weather: Overcast, Rail Position: True

data processed by

Section	Overall	800m	600m	400m	200m				
Section Times	0:56.77 [1] (0:13.32)	0:43.45 [9] (0:10.27)	0:33.18 [8] (0:10.82)	0:22.36 [8] (0:11.06)	0:11.30 [6] (0:11.30)				
Average Speed [km/h]	54.1	71.0	67.9	65.7	63.8				
Top Speed [km/h]	69.3	72.0	69.9	66.5	65.3				
Avg. Dist. to Rail [m]	9.9	3.2	4.3	6.3	5.9				
Avg. Stride Freq. [Hz]	2.3	2.4	2.3	2.3	2.3				
Avg. Stride Length [m]	6.3	8.1	8.0	7.9	7.7				





Report Created: Fri 13 December 2024 14:39 GMT+10

[] Ranking at each section and finish

-:--- No data available at this section

Catmiss
2
0:10.36 (800m)
71.6 (800m)
Finished





Page 4/15

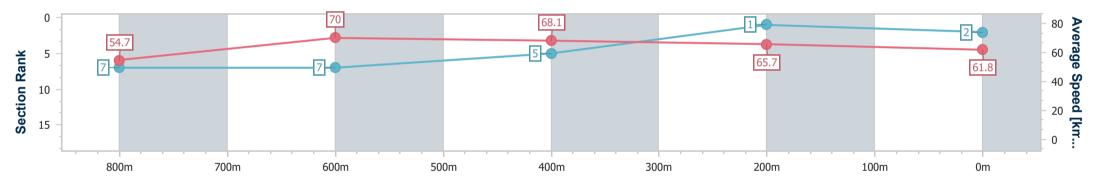
TRIPLESDATA

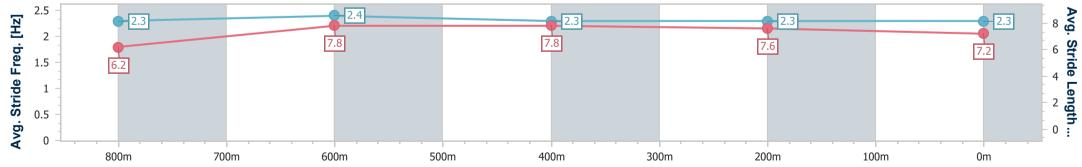
Track Rating: Soft 5, Weather: Overcast, Rail Position: True

data processed by

Section	Overall	800m	600m	400m	200m				
Section Times	0:56.91 [2] (0:13.19)	0:43.72 [7] (0:10.36)	0:33.36 [7] (0:10.65)	0:22.71 [5] (0:11.03)	0:11.68 [1] (0:11.68)				
Average Speed [km/h]	54.7	70.0	68.1	65.7	61.8				
Top Speed [km/h]	71.4	71.6	70.3	67.3	64.0				
Avg. Dist. to Rail [m]	11.9	2.5	1.6	4.7	2.7				
Avg. Stride Freq. [Hz]	2.3	2.4	2.3	2.3	2.3				
Avg. Stride Length [m]	6.2	7.8	7.8	7.6	7.2				

RACING





Report Created: Fri 13 December 2024 14:39 GMT+10

[] Ranking at each section and finish

-:--- No data available at this section

Horse/Jockey Name	Heza Romeo
Final Rank	3
Fastest Section Time (Section)	0:10.31 (800m)
Top Speed [km/h] (Section)	72.0 (800m)
Race State	Finished





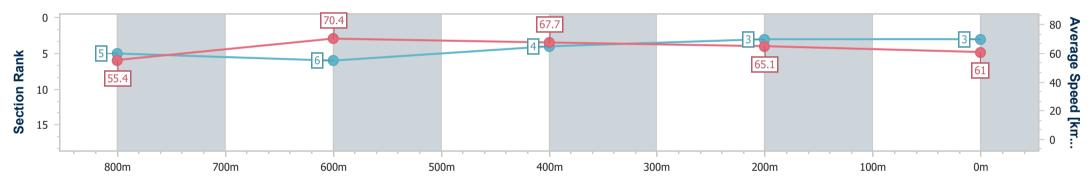
Page 5/15

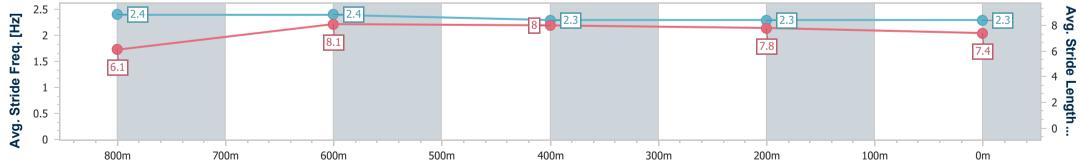
TRIPLESDATA

Track Rating: Soft 5, Weather: Overcast, Rail Position: True

data processed by

Section	Overall	800m	600m	400m	200m				
Section Times	0:57.05 [3] (0:13.00)	0:44.05 [5] (0:10.31)	0:33.74 [6] (0:10.81)	0:22.93 [4] (0:11.14)	0:11.79 [3] (0:11.79)				
Average Speed [km/h]	55.4	70.4	67.7	65.1	61.0				
Top Speed [km/h]	71.7	72.0	68.8	67.1	63.3				
Avg. Dist. to Rail [m]	5.1	2.5	3.1	2.9	1.9				
Avg. Stride Freq. [Hz]	2.4	2.4	2.3	2.3	2.3				
Avg. Stride Length [m]	6.1	8.1	8.0	7.8	7.4				





Report Created: Fri 13 December 2024 14:39 GMT+10

[] Ranking at each section and finish

-:--- No data available at this section

Horse/Jockey Name	Codename Ultra
Final Rank	4
Fastest Section Time (Section)	0:10.23 (800m)
Top Speed [km/h] (Section)	72.5 (800m)
Race State	Finished

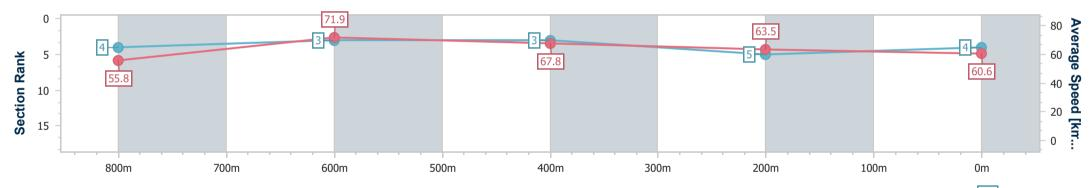


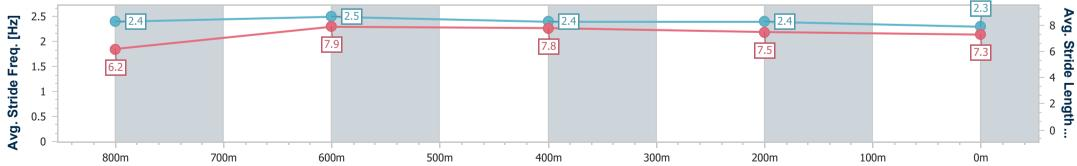


Track Rating: Soft 5, Weather: Overcast, Rail Position: True

Section	Overall	800m	600m	400m	200m				
Section Times	0:57.31 [4] (0:12.93)	0:44.38 [4] (0:10.23)	0:34.15 [3] (0:10.82)	0:23.33 [3] (0:11.45)	0:11.88 [5] (0:11.88)				
Average Speed [km/h]	55.8	71.9	67.8	63.5	60.6				
Top Speed [km/h]	71.6	72.5	71.5	65.0	62.7				
Avg. Dist. to Rail [m]	13.2	5.5	4.3	5.3	5.2				
Avg. Stride Freq. [Hz]	2.4	2.5	2.4	2.4	2.3				
Avg. Stride Length [m]	6.2	7.9	7.8	7.5	7.3				

RACING





Report Created: Fri 13 December 2024 14:39 GMT+10

Ranking at each section and finish []

No data available at this section -0----

NA No data available



Page 6/15

Horse/Jockey Name	Mythbusta
Final Rank	5
Fastest Section Time (Section)	0:10.34 (800m)
Top Speed [km/h] (Section)	70.9 (800m)
Race State	Finished





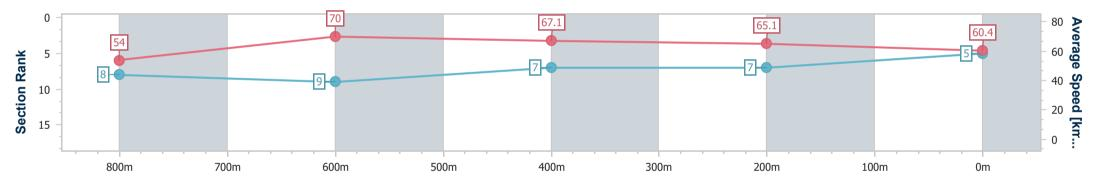
Page 7/15

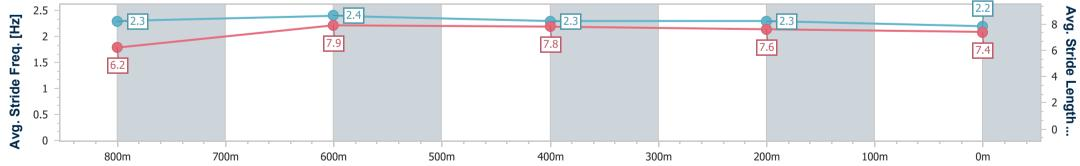
TRIPLESDATA

Track Rating: Soft 5, Weather: Overcast, Rail Position: True

data processed by

Section	Overall	800m	600m	400m	200m				
Section Times	0:57.37 [5] (0:13.32)	0:44.05 [8] (0:10.34)	0:33.71 [9] (0:10.74)	0:22.97 [7] (0:11.07)	0:11.90 [7] (0:11.90)				
Average Speed [km/h]	54.0	70.0	67.1	65.1	60.4				
Top Speed [km/h]	70.3	70.9	69.0	65.9	63.2				
Avg. Dist. to Rail [m]	9.0	1.6	0.7	0.9	0.4				
Avg. Stride Freq. [Hz]	2.3	2.4	2.3	2.3	2.2				
Avg. Stride Length [m]	6.2	7.9	7.8	7.6	7.4				





Report Created: Fri 13 December 2024 14:39 GMT+10

[] Ranking at each section and finish

-:--- No data available at this section

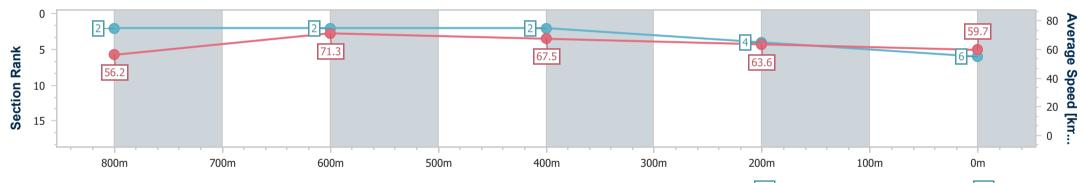
Horse/Jockey Name	Chocmint
Final Rank	6
Fastest Section Time (Section)	0:10.24 (800m)
Top Speed [km/h] (Section)	72.0 (Overall)
Race State	Finished

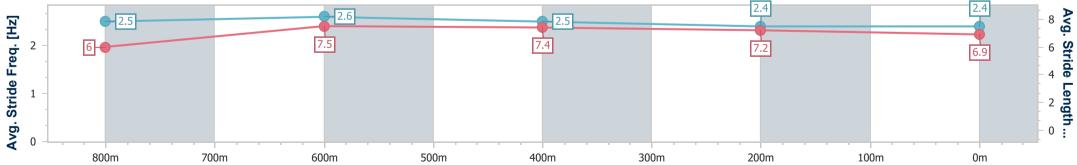




Track Rating: Soft 5, Weather: Overcast, Rail Position: True

	Section	Overall	800m	600m	400m	200m
S	ection Times	0:57.39 [6] (0:12.84)	0:44.55 [2] (0:10.24)	0:34.31 [2] (0:10.88)	0:23.43 [2] (0:11.36)	0:12.07 [4] (0:12.07)
Avera	ige Speed [km/h]	56.2	71.3	67.5	63.6	59.7
Тор	o Speed [km/h]	72.0	72.0	70.3	65.5	62.6
Avg.	Dist. to Rail [m]	11.0	4.2	3.9	2.7	1.7
Avg.	Stride Freq. [Hz]	2.5	2.6	2.5	2.4	2.4
Avg. S	Stride Length [m]	6.0	7.5	7.4	7.2	6.9





Report Created: Fri 13 December 2024 14:39 GMT+10

[] Ranking at each section and finish

-:--- No data available at this section

NA No data available



Page 8/15

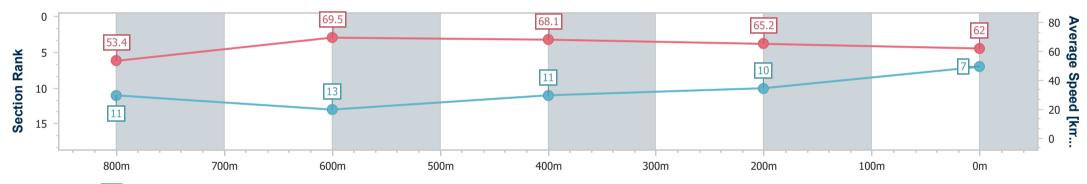
Webs
7
0:10.49 (800m)
71.3 (800m)
Finished

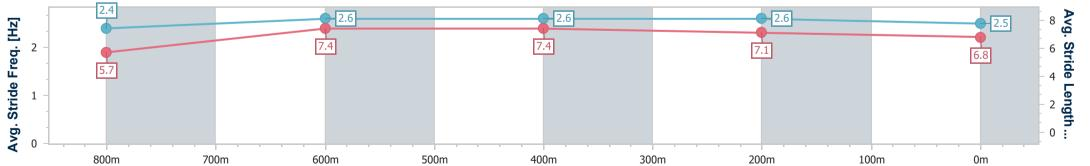




Track Rating: Soft 5, Weather: Overcast, Rail Position: True

Section	Overall	800m	600m	400m	200m				
Section Times	0:57.47 [7] (0:13.50)	0:43.97 [11] (0:10.49)	0:33.48 [13] (0:10.70)	0:22.78 [11] (0:11.16)	0:11.62 [10] (0:11.62)				
Average Speed [km/h]	53.4	69.5	68.1	65.2	62.0				
Top Speed [km/h]	69.8	71.3	70.1	68.6	64.7				
Avg. Dist. to Rail [m]	8.1	3.2	2.9	6.3	6.8				
Avg. Stride Freq. [Hz]	2.4	2.6	2.6	2.6	2.5				
Avg. Stride Length [m]	5.7	7.4	7.4	7.1	6.8				





Report Created: Fri 13 December 2024 14:39 GMT+10

[] Ranking at each section and finish

-:--- No data available at this section

NA No data available



Page 9/15

Horse/Jockey Name	Mr Grumbler
Final Rank	8
Fastest Section Time (Section)	0:10.43 (800m)
Top Speed [km/h] (Section)	71.8 (800m)
Race State	Finished



Townsville QLD Professional **Race 6: COHEN CONSTRUCTIONS QTIS Three-Year-Old** Maiden Plate - 1000m 13 December 2024 - 14:16

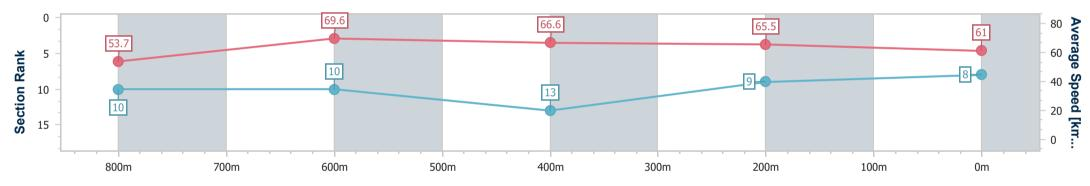


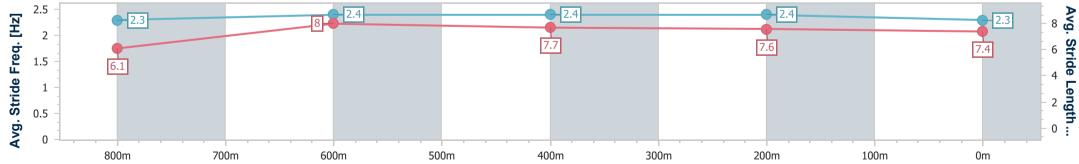
Page 10/15

Track Rating: Soft 5, Weather: Overcast, Rail Position: True

data processed by

Section	Overall	800m	600m	400m	200m				
Section Times	0:57.58 [8] (0:13.38)	0:44.20 [10] (0:10.43)	0:33.77 [10] (0:10.94)	0:22.83 [13] (0:11.03)	0:11.80 [9] (0:11.80)				
Average Speed [km/h]	53.7	69.6	66.6	65.5	61.0				
Top Speed [km/h]	71.6	71.8	69.1	67.9	63.7				
Avg. Dist. to Rail [m]	6.3	1.8	2.5	2.1	3.7				
Avg. Stride Freq. [Hz]	2.3	2.4	2.4	2.4	2.3				
Avg. Stride Length [m]	6.1	8.0	7.7	7.6	7.4				





Report Created: Fri 13 December 2024 14:39 GMT+10

[] Ranking at each section and finish

No data available at this section -0----

No data available NA

Horse/Jockey Name	San Tan Toni
Final Rank	9
Fastest Section Time (Section)	0:10.36 (800m)
Top Speed [km/h] (Section)	72.5 (Overall)
Race State	Finished





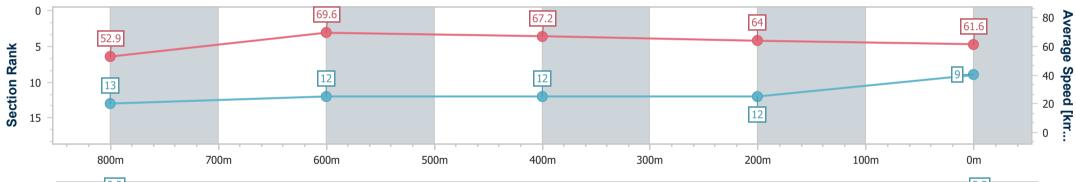
Page 11/15

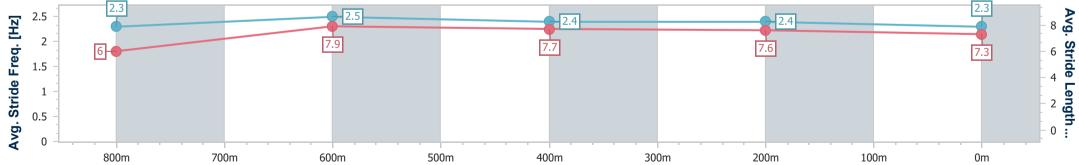
Track Rating: Soft 5, Weather: Overcast, Rail Position: True

data processed by

Section	Overall	800m	600m	400m	200m				
Section Times	0:57.76 [9] (0:13.61)	0:44.15 [13] (0:10.36)	0:33.79 [12] (0:10.77)	0:23.02 [12] (0:11.34)	0:11.68 [12] (0:11.68)				
Average Speed [km/h]	52.9	69.6	67.2	64.0	61.6				
Top Speed [km/h]	72.5	72.5	69.0	65.6	63.6				
Avg. Dist. to Rail [m]	3.9	0.6	1.2	4.0	4.4				
Avg. Stride Freq. [Hz]	2.3	2.5	2.4	2.4	2.3				
Avg. Stride Length [m]	6.0	7.9	7.7	7.6	7.3				

RACING





Report Created: Fri 13 December 2024 14:39 GMT+10

[] Ranking at each section and finish

-:--- No data available at this section

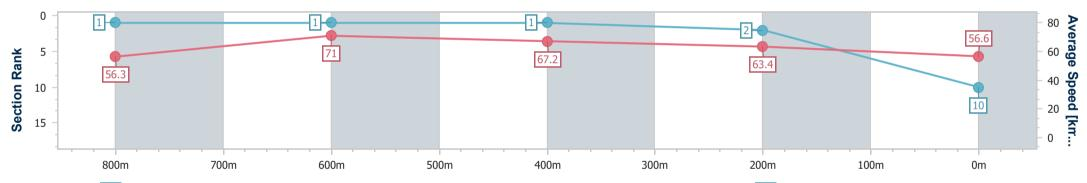
Horse/Jockey Name	Crimson Decipher
Final Rank	10
Fastest Section Time (Section)	0:10.21 (800m)
Top Speed [km/h] (Section)	72.0 (Overall)
Race State	Finished

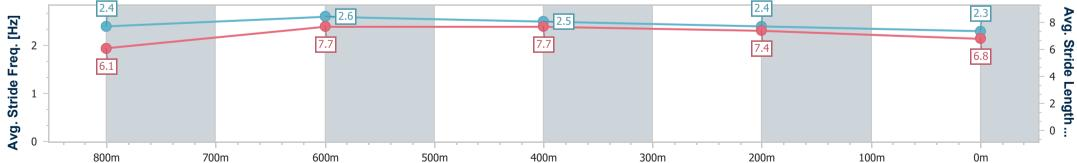




Track Rating: Soft 5, Weather: Overcast, Rail Position: True

Section	Overall	800m	600m	400m	200m				
Section Times	0:57.94 [10] (0:12.82)	0:45.12 [1] (0:10.21)	0:34.91 [1] (0:10.82)	0:24.09 [1] (0:11.38)	0:12.71 [2] (0:12.71)				
Average Speed [km/h]	56.3	71.0	67.2	63.4	56.6				
Top Speed [km/h]	72.0	72.0	69.1	67.3	61.2				
Avg. Dist. to Rail [m]	10.0	2.4	1.8	1.9	2.3				
Avg. Stride Freq. [Hz]	2.4	2.6	2.5	2.4	2.3				
Avg. Stride Length [m]	6.1	7.7	7.7	7.4	6.8				





Report Created: Fri 13 December 2024 14:39 GMT+10

[] Ranking at each section and finish

-:--- No data available at this section

NA No data available



Page 12/15

Horse/Jockey Name	Saint Anns
Final Rank	11
Fastest Section Time (Section)	0:10.32 (800m)
Top Speed [km/h] (Section)	71.4 (800m)
Race State	Finished

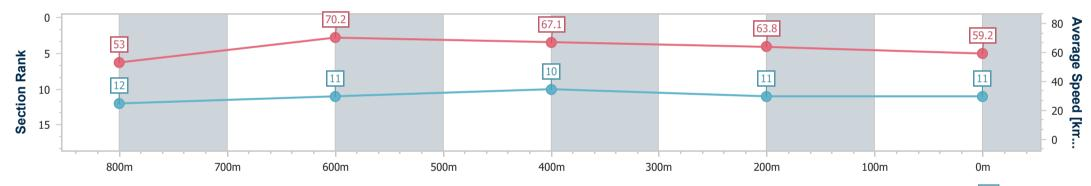


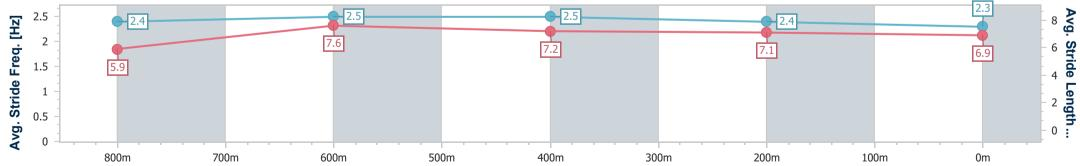


Track Rating: Soft 5, Weather: Overcast, Rail Position: True

Section	Overall	800m	600m	400m	200m				
Section Times	0:58.09 [11] (0:13.60)	0:44.49 [12] (0:10.32)	0:34.17 [11] (0:10.71)	0:23.46 [10] (0:11.29)	0:12.17 [11] (0:12.17)				
Average Speed [km/h]	53.0	70.2	67.1	63.8	59.2				
Top Speed [km/h]	70.7	71.4	69.6	65.5	61.6				
Avg. Dist. to Rail [m]	7.1	1.9	0.3	1.5	3.4				
Avg. Stride Freq. [Hz]	2.4	2.5	2.5	2.4	2.3				
Avg. Stride Length [m]	5.9	7.6	7.2	7.1	6.9				

RACING





Report Created: Fri 13 December 2024 14:39 GMT+10

Ranking at each section and finish []

No data available at this section -0----

NA No data available



Page 13/15

Horse/Jockey Name	Worthy Princess
Final Rank	12
Fastest Section Time (Section)	0:10.21 (800m)
Top Speed [km/h] (Section)	72.0 (800m)
Race State	Finished

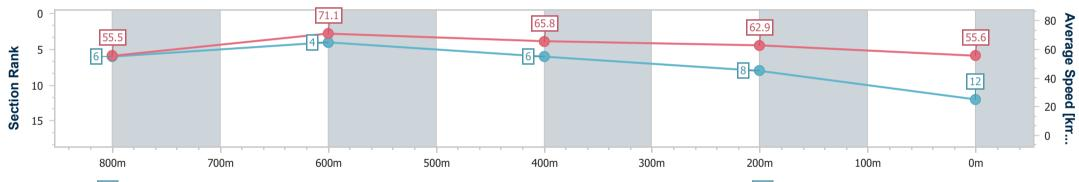


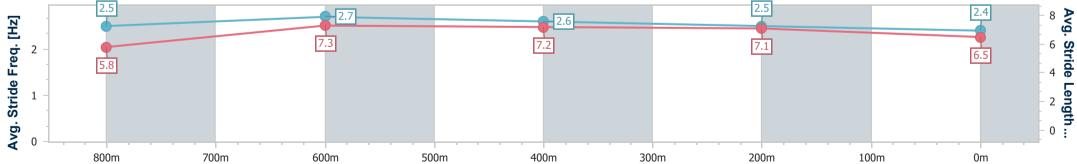


Track Rating: Soft 5, Weather: Overcast, Rail Position: True

Section	Overall	800m	600m	400m	200m				
Section Times	0:58.68 [12] (0:13.01)	0:45.67 [6] (0:10.21)	0:35.46 [4] (0:11.03)	0:24.43 [6] (0:11.48)	0:12.95 [8] (0:12.95)				
Average Speed [km/h]	55.5	71.1	65.8	62.9	55.6				
Top Speed [km/h]	68.4	72.0	68.4	65.0	59.7				
Avg. Dist. to Rail [m]	3.4	3.0	1.9	1.0	1.1				
Avg. Stride Freq. [Hz]	2.5	2.7	2.6	2.5	2.4				
Avg. Stride Length [m]	5.8	7.3	7.2	7.1	6.5				

RACING





Report Created: Fri 13 December 2024 14:39 GMT+10

Ranking at each section and finish []

No data available at this section -0----

No data available NA



Page 14/15

Horse/Jockey Name	Social Change
Final Rank	13
Fastest Section Time (Section)	0:10.40 (800m)
Top Speed [km/h] (Section)	72.4 (800m)
Race State	Finished



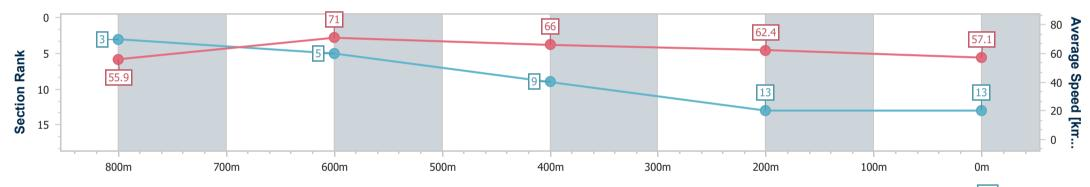


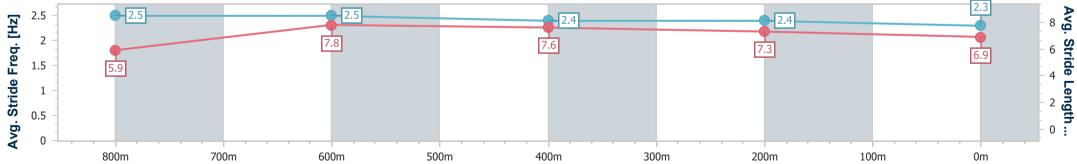
Page 15/15

Track Rating: Soft 5, Weather: Overcast, Rail Position: True

data processed by

Section	Overall	800m	600m	400m	200m
Section Times	0:58.71 [13] (0:12.90)	0:45.81 [3] (0:10.40)	0:35.41 [5] (0:11.17)	0:24.24 [9] (0:11.64)	0:12.60 [13] (0:12.60)
Average Speed [km/h]	55.9	71.0	66.0	62.4	57.1
Top Speed [km/h]	72.0	72.4	69.9	63.9	60.9
Avg. Dist. to Rail [m]	14.0	6.3	5.0	5.4	6.1
Avg. Stride Freq. [Hz]	2.5	2.5	2.4	2.4	2.3
Avg. Stride Length [m]	5.9	7.8	7.6	7.3	6.9





Report Created: Fri 13 December 2024 14:39 GMT+10

[] Ranking at each section and finish

-:--- No data available at this section