

Race 1: BARRIER REEF POOLS Maiden Handicap - 1350m

11 December 2024 - 13:38



Track Rating: Heavy 10, Weather: Overcast, Rail Position: +8m Entire

Sectio Field		5				Overall 1:22.41 (0:11.53)	1200m 1:10.88 (0:11.81)	1000m 0:59.07 (0:12.11)	800m 0:46.96 (0:11.97)	600m 0:34.99 (0:11.41)	400m 0:23.58 (0:11.56)	Last 600m 0:34.99	
Rank	TAE	B Horse/Jockey	Barrier	Top Speed [km/h]	Fastest Section								Distance Travelled [m]
1	2	SOBUTE	4	63.7	0:11.45	1:22.41 [1]	1:10.41 [5]	0:58.55 [5]	0:46.45 [5]	0:34.96 [2]	0:23.51 [2]	0:34.96	
		Cejay Graham		800m	600m	(0:12.00)	(0:11.86)	(0:12.10)	(0:11.49)	(0:11.45)	(0:11.49)		
2	7	SHE'S GOT LYRICS	2	65.0	0:11.31	1:22.49 [2]	1:10.84 [3]	0:58.84 [3]	0:46.78 [3]	0:34.73 [5]	0:23.42 [4]	0:34.73	+4
		Emily Lang		600m	600m	(0:11.65)	(0:12.00)	(0:12.06)	(0:12.05)	(0:11.31)	(0:11.51)		
3	1	SILVIO DANTE	6	64.7	0:11.36	1:22.68 [3]	1:10.67 [6]	0:58.74 [6]	0:46.66 [6]	0:34.62 [6]	0:23.26 [6]	0:34.62	+1
		Taylor Marshall		600m	600m	(0:12.01)	(0:11.93)	(0:12.08)	(0:12.04)	(0:11.36)	(0:11.51)		
4	4	LET'SGO HUGO	3	63.5	0:11.51	1:22.83 [4]	1:11.30 [1]	0:59.47 [2]	0:47.38 [1]	0:35.37 [3]	0:23.86 [3]	0:35.37	-4
		Cody Collis		600m	600m	(0:11.53)	(0:11.83)	(0:12.09)	(0:12.01)	(0:11.51)	(0:11.65)		
5	10	DARE I SAY	1	63.9	0:11.39	1:22.99 [5]	1:11.28 [4]	0:59.32 [4]	0:47.26 [4]	0:35.26 [4]	0:23.87 [5]	0:35.26	-3
		Dale Smith		600m	600m	(0:11.71)	(0:11.96)	(0:12.06)	(0:12.00)	(0:11.39)	(0:11.79)		
6	11	FREYA'S MAGIC	5	63.9	0:11.41	1:23.04 [6]	1:11.45 [2]	0:59.70 [1]	0:47.54 [2]	0:35.62 [1]	0:24.21 [1]	0:35.62	-2
		Nozi Tomizawa		600m	600m	(0:11.59)	(0:11.75)	(0:12.16)	(0:11.92)	(0:11.41)	(0:11.65)		

Scratched: Asinglepromise (#9), Kellisa (#12), In No Doubt (#3), Shadow Cruiser (#5), Alecia (#8), Mister Tudor (#6)

Report Created: Wed 11 December 2024 13:55 GM (Note: Timing is based on position data)

- [] Ranking at each section and finish
- -:--- No data available at this section

NA No data available

SCN Saddle cloth number DNF Did not finish

DNT Did not track



Page 1/8



Race 1: BARRIER REEF POOLS Maiden Handicap - 1350m

11 December 2024 - 13:38



Track Rating: Heavy 10, Weather: Overcast, Rail Position: +8m Entire

Section Field		s				200m 0:12.02 (0:12.02)			Last 600m 0:34.99	
Rank	TAI	3 Horse/Jockey	Barrier	· Top Speed [km/h]	Fastest Section		Margin			Distance Travelled [m]
1	2	SOBUTE	4	63.7	0:11.45	0:12.02 [1]	1:22.41		0:34.96	
		Cejay Graham		800m	600m	(0:12.02)				
2	7	SHE'S GOT LYRICS	2	65.0	0:11.31	0:11.91 [3]	0.45L		0:34.73	+4
		Emily Lang		600m	600m	(0:11.91)				
3	1	SILVIO DANTE	6	64.7	0:11.36	0:11.75 [6]	1.54L		0:34.62	+1
		Taylor Marshall		600m	600m	(0:11.75)				
4	4	LET'SGO HUGO	3	63.5	0:11.51	0:12.21 [4]	2.43L		0:35.37	-4
		Cody Collis		600m	600m	(0:12.21)				
5	10	DARE I SAY	1	63.9	0:11.39	0:12.08 [5]	3.4L		0:35.26	-3
		Dale Smith		600m	600m	(0:12.08)				
6	11	FREYA'S MAGIC	5	63.9	0:11.41	0:12.56 [2]	3.67L		0:35.62	-2
		Nozi Tomizawa		600m	600m	(0:12.56)				

Scratched: Asinglepromise (#9), Kellisa (#12), In No Doubt (#3), Shadow Cruiser (#5), Alecia (#8), Mister Tudor (#6)

Report Created: Wed 11 December 2024 13:55 GM (Note: Timing is based on position data)

- [] Ranking at each section and finish
- -:--- No data available at this section

NA No data available

SCN Saddle cloth number **DNF** Did not finish

DNT Did not track



Page 2/8

|--|

Sobute
1
0:11.45 (600m)
63.7 (800m)
Finished

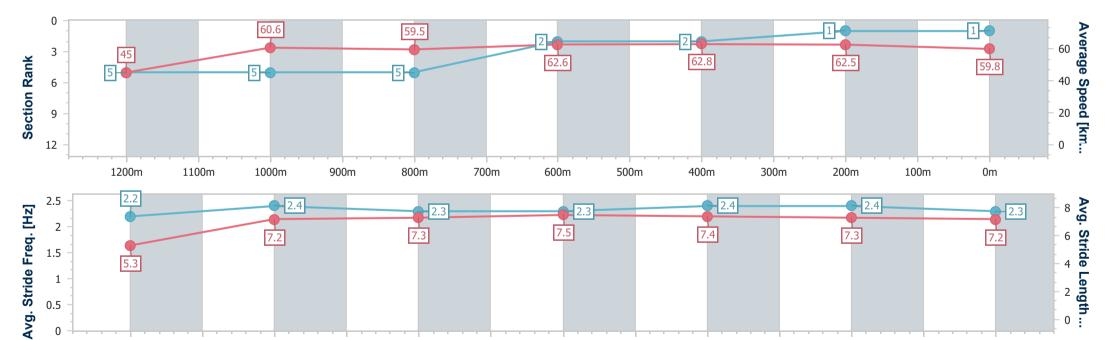
Race 1: BARRIER REEF POOLS Maiden Handicap - 1350m



11 December 2024 - 13:38 Track Rating: Heavy 10, Weather: Overcast, Rail Position: +8m Entire

Section	Overall	1200m	1000m	800m	600m	400m	200m			
Section Times	1:22.41 [1] (0:12.00)	1:10.41 [5] (0:11.86)	0:58.55 [5] (0:12.10)	0:46.45 [5] (0:11.49)	0:34.96 [2] (0:11.45)	0:23.51 [2] (0:11.49)	0:12.02 [1] (0:12.02)			
Average Speed [km/h]	45.0	60.6	59.5	62.6	62.8	62.5	59.8			
Top Speed [km/h]	60.8	62.8	60.5	63.7	63.6	63.3	62.2			
Avg. Dist. to Rail [m]	1.7	0.4	0.4	0.3	0.5	0.6	0.6			
Avg. Stride Freq. [Hz]	2.2	2.4	2.3	2.3	2.4	2.4	2.3			
Avg. Stride Length [m]	5.3	7.2	7.3	7.5	7.4	7.3	7.2			

RACING



600m

500m

400m

300m

200m

data processed by

100m

0m

Page 3/8

700m

800m

Report Created: Wed 11 December 2024 13:55 GMT+10

1100m

1000m

900m

[] Ranking at each section and finish

1200m

-:--- No data available at this section

	Horse/Jockey Name	She's Got Lyrics
	Final Rank	2
	Fastest Section Time (Section)	0:11.31 (600m)
	Top Speed [km/h] (Section)	65.0 (600m)
	Race State	Finished

Race 1: BARRIER REEF POOLS Maiden Handicap - 1350m



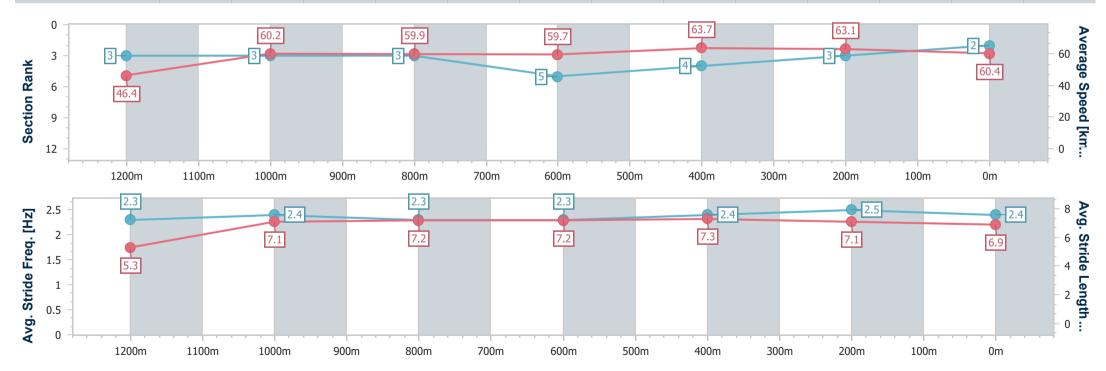
Page 4/8

11 December 2024 - 13:38 Track Rating: Heavy 10, Weather: Overcast, Rail Position: +8m Entire

data processed by

Section	Overall	1200m	1000m	800m	600m	400m	200m			
Section Times	1:22.49 [2] (0:11.65)	1:10.84 [3] (0:12.00)	0:58.84 [3] (0:12.06)	0:46.78 [3] (0:12.05)	0:34.73 [5] (0:11.31)	0:23.42 [4] (0:11.51)	0:11.91 [3] (0:11.91)			
Average Speed [km/h]	46.4	60.2	59.9	59.7	63.7	63.1	60.4			
Top Speed [km/h]	62.0	62.0	61.0	63.1	65.0	63.7	62.5			
Avg. Dist. to Rail [m]	0.7	1.3	0.5	0.3	0.7	1.5	2.8			
Avg. Stride Freq. [Hz]	2.3	2.4	2.3	2.3	2.4	2.5	2.4			
Avg. Stride Length [m]	5.3	7.1	7.2	7.2	7.3	7.1	6.9			

RACING



Report Created: Wed 11 December 2024 13:55 GMT+10

[] Ranking at each section and finish

-:--- No data available at this section

E

Т

Silvio Dante
3
0:11.36 (600m)
64.7 (600m)
Finished

Ipswich QLD Professional

Race 1: BARRIER REEF POOLS Maiden Handicap - 1350m



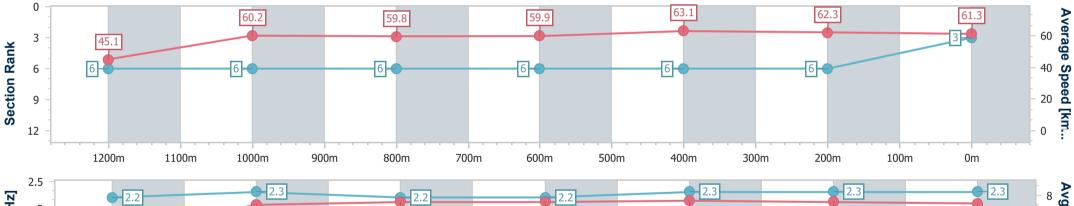
Page 5/8

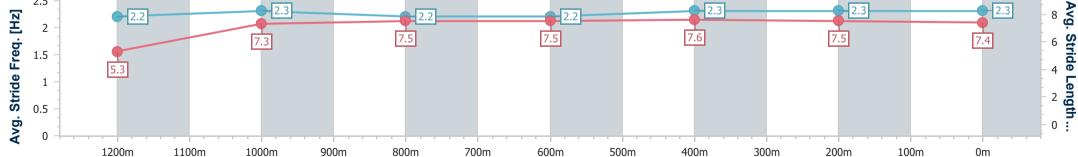
11 December 2024 - 13:38 Track Rating: Heavy 10, Weather: Overcast, Rail Position: +8m Entire

data processed by

Section	Overall	1200m	1000m	800m	600m	400m	200m
Section Times	1:22.68 [3] (0:12.01)	1:10.67 [6] (0:11.93)	0:58.74 [6] (0:12.08)	0:46.66 [6] (0:12.04)	0:34.62 [6] (0:11.36)	0:23.26 [6] (0:11.51)	0:11.75 [6] (0:11.75)
Average Speed [km/h]	45.1	60.2	59.8	59.9	63.1	62.3	61.3
Top Speed [km/h]	61.0	62.3	61.0	61.9	64.7	63.3	62.7
Avg. Dist. to Rail [m]	2.7	0.5	0.6	0.9	1.0	1.4	4.3
Avg. Stride Freq. [Hz]	2.2	2.3	2.2	2.2	2.3	2.3	2.3
Avg. Stride Length [m]	5.3	7.3	7.5	7.5	7.6	7.5	7.4

RACING





Report Created: Wed 11 December 2024 13:55 GMT+10

[] Ranking at each section and finish

-:--- No data available at this section

Horse/Jockey Name
Final Rank
Fastest Section Time (Se
Top Speed [km/h] (Section
Race State

orse/Jockey Name	Let'sgo Hugo
nal Rank	4
stest Section Time (Section)	0:11.51 (600m)
p Speed [km/h] (Section)	63.5 (600m)
ice State	Finished

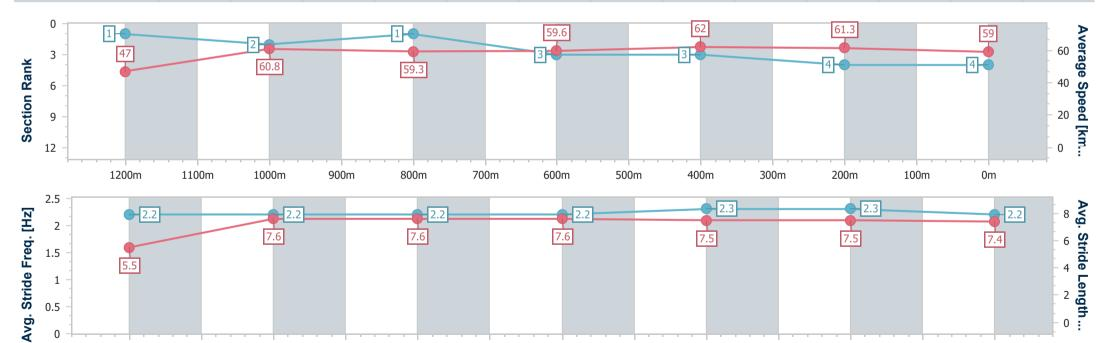
Race 1: BARRIER REEF POOLS Maiden Handicap - 1350m 11 December 2024 - 13:38



Track Rating: Heavy 10, Weather: Overcast, Rail Position: +8m Entire

Section	Overall	1200m	1000m	800m	600m	400m	200m			
Section Times	1:22.83 [4] (0:11.53)	1:11.30 [1] (0:11.83)	0:59.47 [2] (0:12.09)	0:47.38 [1] (0:12.01)	0:35.37 [3] (0:11.51)	0:23.86 [3] (0:11.65)	0:12.21 [4] (0:12.21)			
Average Speed [km/h]	47.0	60.8	59.3	59.6	62.0	61.3	59.0			
Top Speed [km/h]	62.7	62.5	60.8	61.8	63.5	62.0	60.8			
Avg. Dist. to Rail [m]	2.0	0.4	0.7	1.9	2.2	0.9	0.7			
Avg. Stride Freq. [Hz]	2.2	2.2	2.2	2.2	2.3	2.3	2.2			
Avg. Stride Length [m]	5.5	7.6	7.6	7.6	7.5	7.5	7.4			

RACING



600m

500m

400m

300m

200m

data processed by

100m

0m

Page 6/8

700m

800m

Report Created: Wed 11 December 2024 13:55 GMT+10

1100m

1000m

900m

[] Ranking at each section and finish

1200m

-:--- No data available at this section

Horse/Jockey Name	Dare I Say
Final Rank	5
Fastest Section Time (Section)	0:11.39 (600m)
Top Speed [km/h] (Section)	63.9 (600m)
Race State	Finished

Ipswich QLD Professional

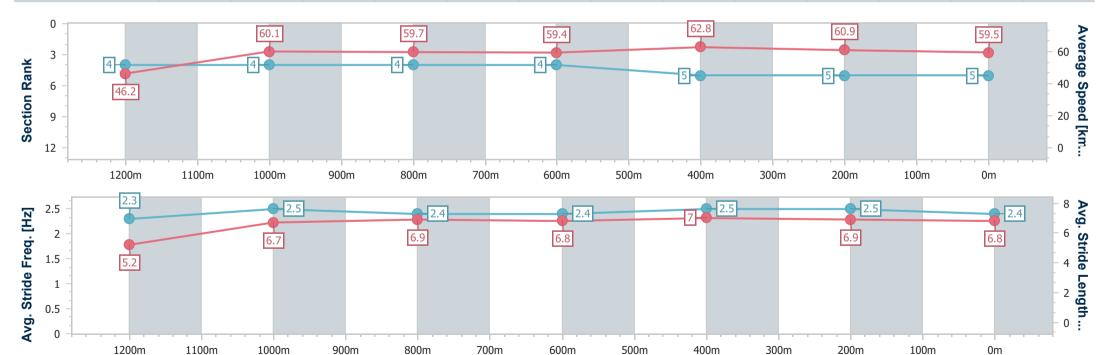
Race 1: BARRIER REEF POOLS Maiden Handicap - 1350m 11 December 2024 - 13:38



Track Rating: Heavy 10, Weather: Overcast, Rail Position: +8m Entire

Section	Overall	1200m	1000m	800m	600m	400m	200m	
Section Times	1:22.99 [5] (0:11.71)	1:11.28 [4] (0:11.96)	0:59.32 [4] (0:12.06)	0:47.26 [4] (0:12.00)	0:35.26 [4] (0:11.39)	0:23.87 [5] (0:11.79)	0:12.08 [5] (0:12.08)	
Average Speed [km/h]	46.2	60.1	59.7	59.4	62.8	60.9	59.5	
Top Speed [km/h]	61.9	61.9	61.1	62.1	63.9	61.6	61.1	
Avg. Dist. to Rail [m]	1.3	0.6	0.9	1.9	1.3	1.2	3.4	
Avg. Stride Freq. [Hz]	2.3	2.5	2.4	2.4	2.5	2.5	2.4	
Avg. Stride Length [m]	5.2	6.7	6.9	6.8	7.0	6.9	6.8	

RACING



Report Created: Wed 11 December 2024 13:55 GMT+10

[] Ranking at each section and finish

No data available at this section $\{a_i^*\}_{i=1,\dots,n-1}$

No data available NA



Page 7/8

Но
Fi
Fa
Тс
Ra

Horse/Jockey Name	Freya's Magic
Final Rank	6
Fastest Section Time (Section)	0:11.41 (600m)
Top Speed [km/h] (Section)	63.9 (600m)
Race State	Finished

Race 1: BARRIER REEF POOLS Maiden Handicap - 1350m



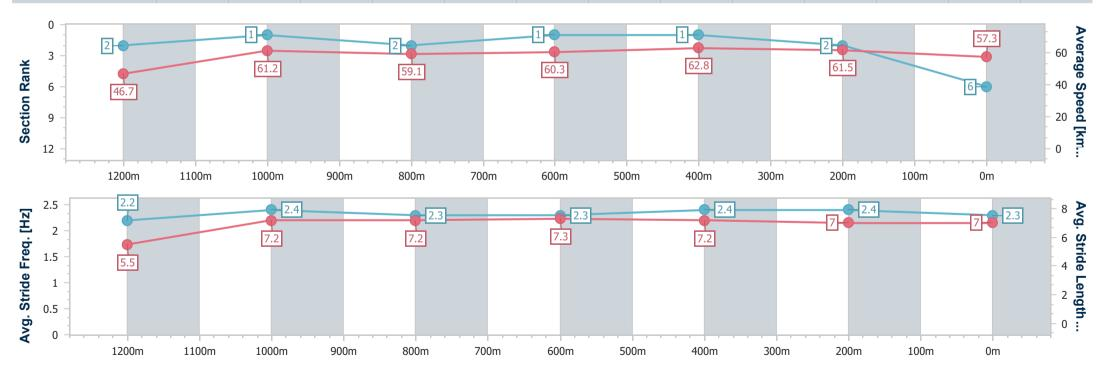
Page 8/8

11 December 2024 - 13:38 Track Rating: Heavy 10, Weather: Overcast, Rail Position: +8m Entire

data processed by

Section	Overall	1200m	1000m	800m	600m	400m	200m
Section Times	1:23.04 [6] (0:11.59)	1:11.45 [2] (0:11.75)	0:59.70 [1] (0:12.16)	0:47.54 [2] (0:11.92)	0:35.62 [1] (0:11.41)	0:24.21 [1] (0:11.65)	0:12.56 [2] (0:12.56)
Average Speed [km/h]	46.7	61.2	59.1	60.3	62.8	61.5	57.3
Top Speed [km/h]	63.0	63.2	60.3	63.8	63.9	62.5	59.9
Avg. Dist. to Rail [m]	2.8	0.7	0.2	0.9	0.9	1.2	0.5
Avg. Stride Freq. [Hz]	2.2	2.4	2.3	2.3	2.4	2.4	2.3
Avg. Stride Length [m]	5.5	7.2	7.2	7.3	7.2	7.0	7.0

RACING



Report Created: Wed 11 December 2024 13:55 GMT+10

[] Ranking at each section and finish

-:--- No data available at this section



Race 2: GORDON'S GIN Class 4 Handicap - 1700m

11 December 2024 - 14:13



Track Rating: Heavy 10, Weather: Overcast, Rail Position: +8m Entire

Section Field		25				Overall 1:45.69 (0:09.26)	1600m 1:36.43 (0:12.33)	1400m 1:24.10 (0:12.36)	1200m 1:11.74 (0:12.51)	1000m 0:59.23 (0:12.28)	800m 0:46.95 (0:11.76)	600m 0:35.19 (0:11.37)	Last 600m 0:35.19	
Rank	ТА	B Horse/Jockey	Barrier	Top Speed [km/h]	Fastest Section									Distance Travelled [m]
1	4	DISNEY CASTLE	1	64.8	0:09.26	1:45.69 [1]	1:36.43 [1]	1:24.00 [2]	1:11.51 [3]	0:58.93 [3]	0:46.62 [4]	0:34.77 [4]	0:34.77	
		Bailey Wheeler		600m	Overall	(0:09.26)	(0:12.43)	(0:12.49)	(0:12.58)	(0:12.31)	(0:11.85)	(0:11.30)		
2	5	WANDA'S OUTLAW	2	63.9	0:09.34	1:45.71 [2]	1:36.37 [3]	1:23.87 [3]	1:11.64 [2]	0:59.09 [2]	0:46.84 [2]	0:35.11 [2]	0:35.11	+4
		Ron Stewart		600m	Overall	(0:09.34)	(0:12.50)	(0:12.23)	(0:12.55)	(0:12.25)	(0:11.73)	(0:11.35)		
3	7	TWISTED MISTRESS	3	64.2	0:09.33	1:45.72 [3]	1:36.39 [2]	1:24.13 [1]	1:11.77 [1]	0:59.26 [1]	0:46.98 [1]	0:35.22 [1]	0:35.22	+0
		Jason Taylor		600m	Overall	(0:09.33)	(0:12.26)	(0:12.36)	(0:12.51)	(0:12.28)	(0:11.76)	(0:11.37)		
4	6	SECRET SHEEMA	4	62.9	0:09.54	1:46.48 [4]	1:36.94 [4]	1:24.53 [4]	1:12.08 [4]	0:59.46 [4]	0:47.41 [3]	0:35.64 [3]	0:35.64	+2
		Cody Collis		600m	Overall	(0:09.54)	(0:12.41)	(0:12.45)	(0:12.62)	(0:12.05)	(0:11.77)	(0:11.62)		

Scratched: Sian Star (#1), Tambourine Man (#2), Adelad (#3)

Report Created: Wed 11 December 2024 14:34 GM (Note: Timing is based on position data)

- [] Ranking at each section and finish
- -:--- No data available at this section

NA No data available

SCN Saddle cloth number DNF Did not finish

DNT Did not track



Page 1/6



Race 2: GORDON'S GIN Class 4 Handicap - 1700m

11 December 2024 - 14:13



Track Rating: Heavy 10, Weather: Overcast, Rail Position: +8m Entire

Section Field		es				400m 0:23.82 (0:11.66)	200m 0:12.16 (0:12.16)		Last 600 0:35.19	
Rank	TA	B Horse/Jockey	Barrier	Top Speed [km/h]	Fastest Section			Margin		Distance Travelled [m]
1	4	DISNEY CASTLE	1	64.8	0:09.26	0:23.47 [3]	0:11.78 [3]	1:45.69	0:34.77	
		Bailey Wheeler		600m	Overall	(0:11.69)	(0:11.78)			
2	5	WANDA'S OUTLAW	2	63.9	0:09.34	0:23.76 [2]	0:12.00 [2]	0.12L	0:35.11	+4
		Ron Stewart		600m	Overall	(0:11.76)	(0:12.00)			
3	7	TWISTED MISTRESS	3	64.2	0:09.33	0:23.85 [1]	0:12.19 [1]	0.18L	0:35.22	+0
		Jason Taylor		600m	Overall	(0:11.66)	(0:12.19)			
4	e	SECRET SHEEMA	4	62.9	0:09.54	0:24.02 [4]	0:12.08 [4]	4.68L	0:35.64	+2
		Cody Collis		600m	Overall	(0:11.94)	(0:12.08)			

Scratched: Sian Star (#1), Tambourine Man (#2), Adelad (#3)

Report Created: Wed 11 December 2024 14:34 GM (Note: Timing is based on position data)

[] Ranking at each section and finish

-:--- No data available at this section

NA No data available

SCN Saddle cloth number DNF Did not finish

DNT Did not track



Horse/Jockey Name	Disney Castle
Final Rank	1
Fastest Section Time (Section)	0:09.26 (Overall)
Top Speed [km/h] (Section)	64.8 (600m)
Race State	Finished

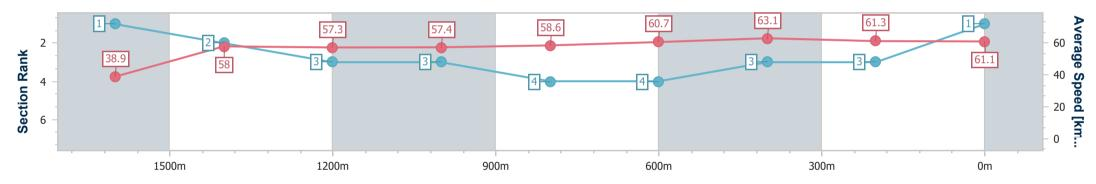
Ipswich QLD Professional

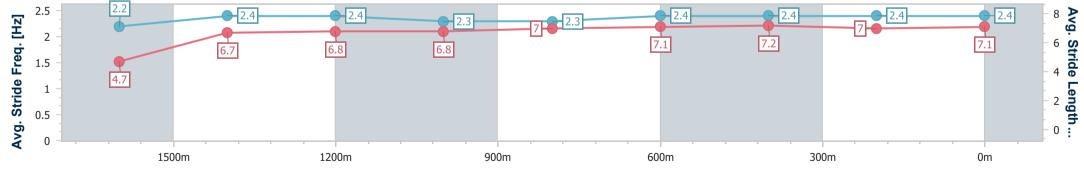
Race 2: GORDON'S GIN Class 4 Handicap - 1700m



11 December 2024 - 14:13 Track Rating: Heavy 10, Weather: Overcast, Rail Position: +8m Entire

Section	Overall	1600m	1400m	1200m	1000m	800m	600m	400m	200m		
Section Times	1:45.69 [1] (0:09.26)	1:36.43 [1] (0:12.43)	1:24.00 [2] (0:12.49)	1:11.51 [3] (0:12.58)	0:58.93 [3] (0:12.31)	0:46.62 [4] (0:11.85)	0:34.77 [4] (0:11.30)	0:23.47 [3] (0:11.69)	0:11.78 [3] (0:11.78)		
Average Speed [km/h]	38.9	58.0	57.3	57.4	58.6	60.7	63.1	61.3	61.1		
Top Speed [km/h]	55.3	59.0	58.1	58.3	59.7	62.3	64.8	62.8	62.7		
Avg. Dist. to Rail [m]	3.6	0.8	0.7	0.4	0.6	0.2	1.6	1.6	2.2		
Avg. Stride Freq. [Hz]	2.2	2.4	2.4	2.3	2.3	2.4	2.4	2.4	2.4		
Avg. Stride Length [m]	4.7	6.7	6.8	6.8	7.0	7.1	7.2	7.0	7.1		





Report Created: Wed 11 December 2024 14:34 GMT+10

Ranking at each section and finish []

No data available at this section $\{a_i^*\}_{i=1,\dots,n-1}$

No data available NA



Page 3/6

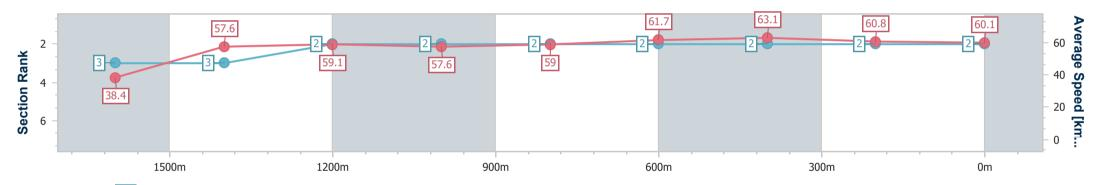
Horse/Jockey Name	Wanda's Outlaw
Final Rank	2
Fastest Section Time (Section)	0:09.34 (Overall)
Top Speed [km/h] (Section)	63.9 (600m)
Race State	Finished

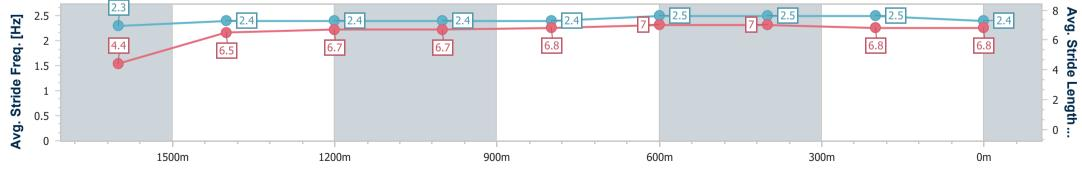
Race 2: GORDON'S GIN Class 4 Handicap - 1700m



11 December 2024 - 14:13 Track Rating: Heavy 10, Weather: Overcast, Rail Position: +8m Entire

Section	Overall	1600m	1400m	1200m	1000m	800m	600m	400m	200m		
Section Times	1:45.71 [2] (0:09.34)	1:36.37 [3] (0:12.50)	1:23.87 [3] (0:12.23)	1:11.64 [2] (0:12.55)	0:59.09 [2] (0:12.25)	0:46.84 [2] (0:11.73)	0:35.11 [2] (0:11.35)	0:23.76 [2] (0:11.76)	0:12.00 [2] (0:12.00)		
Average Speed [km/h]	38.4	57.6	59.1	57.6	59.0	61.7	63.1	60.8	60.1		
Top Speed [km/h]	54.7	58.7	60.5	58.2	60.0	63.0	63.9	61.9	61.0		
Avg. Dist. to Rail [m]	4.8	0.5	0.6	1.0	1.1	0.7	1.2	1.3	1.4		
Avg. Stride Freq. [Hz]	2.3	2.4	2.4	2.4	2.4	2.5	2.5	2.5	2.4		
Avg. Stride Length [m]	4.4	6.5	6.7	6.7	6.8	7.0	7.0	6.8	6.8		





Report Created: Wed 11 December 2024 14:34 GMT+10

[] Ranking at each section and finish

-:--- No data available at this section

NA No data available



Page 4/6

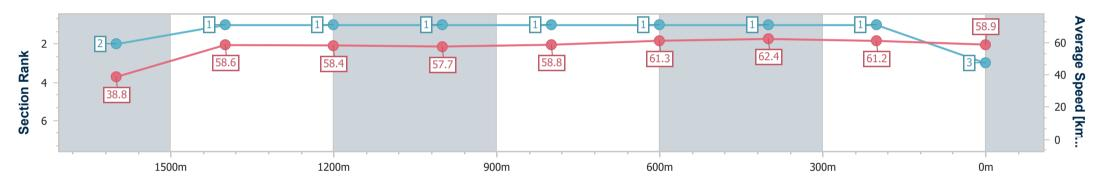
Horse/Jockey Name	Twisted Mistress
Final Rank	3
Fastest Section Time (Section)	0:09.33 (Overall)
Top Speed [km/h] (Section)	64.2 (600m)
Race State	Finished

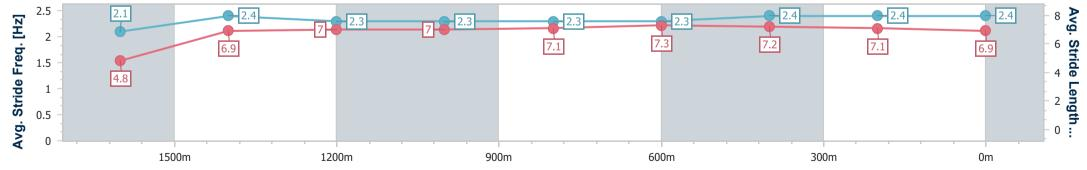
Race 2: GORDON'S GIN Class 4 Handicap - 1700m



11 December 2024 - 14:13 Track Rating: Heavy 10, Weather: Overcast, Rail Position: +8m Entire

Section	Overall	1600m	1400m	1200m	1000m	800m	600m	400m	200m		
Section Times	1:45.72 [3] (0:09.33)	1:36.39 [2] (0:12.26)	1:24.13 [1] (0:12.36)	1:11.77 [1] (0:12.51)	0:59.26 [1] (0:12.28)	0:46.98 [1] (0:11.76)	0:35.22 [1] (0:11.37)	0:23.85 [1] (0:11.66)	0:12.19 [1] (0:12.19)		
Average Speed [km/h]	38.8	58.6	58.4	57.7	58.8	61.3	62.4	61.2	58.9		
Top Speed [km/h]	55.5	60.8	60.6	58.1	60.2	62.6	64.2	62.5	61.1		
Avg. Dist. to Rail [m]	6.1	1.9	0.4	0.6	1.4	0.5	2.2	2.5	0.9		
Avg. Stride Freq. [Hz]	2.1	2.4	2.3	2.3	2.3	2.3	2.4	2.4	2.4		
Avg. Stride Length [m]	4.8	6.9	7.0	7.0	7.1	7.3	7.2	7.1	6.9		





Report Created: Wed 11 December 2024 14:34 GMT+10

[] Ranking at each section and finish

-:--- No data available at this section

NA No data available



Page 5/6

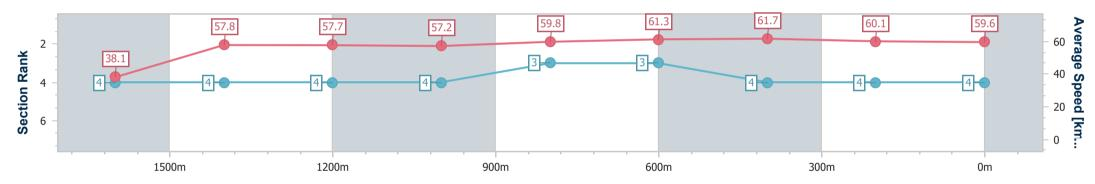
Horse/Jockey Name	Secret Sheema
Final Rank	4
Fastest Section Time (Section)	0:09.54 (Overall)
Top Speed [km/h] (Section)	62.9 (600m)
Race State	Finished

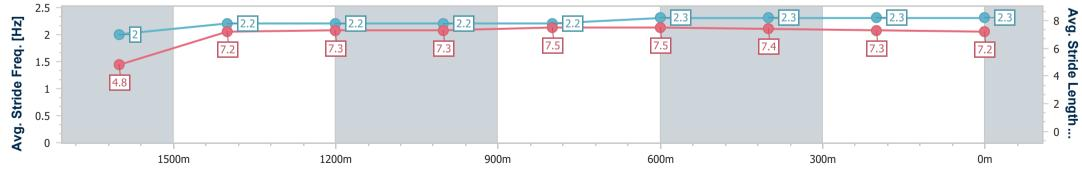
Race 2: GORDON'S GIN Class 4 Handicap - 1700m



11 December 2024 - 14:13 Track Rating: Heavy 10, Weather: Overcast, Rail Position: +8m Entire

Section	Overall	1600m	1400m	1200m	1000m	800m	600m	400m	200m		
Section Times	1:46.48 [4] (0:09.54)	1:36.94 [4] (0:12.41)	1:24.53 [4] (0:12.45)	1:12.08 [4] (0:12.62)	0:59.46 [4] (0:12.05)	0:47.41 [3] (0:11.77)	0:35.64 [3] (0:11.62)	0:24.02 [4] (0:11.94)	0:12.08 [4] (0:12.08)		
Average Speed [km/h]	38.1	57.8	57.7	57.2	59.8	61.3	61.7	60.1	59.6		
Top Speed [km/h]	54.7	58.9	58.3	57.6	61.1	62.2	62.9	61.0	60.7		
Avg. Dist. to Rail [m]	6.7	0.8	0.6	0.1	0.5	0.3	0.7	0.9	0.7		
Avg. Stride Freq. [Hz]	2.0	2.2	2.2	2.2	2.2	2.3	2.3	2.3	2.3		
Avg. Stride Length [m]	4.8	7.2	7.3	7.3	7.5	7.5	7.4	7.3	7.2		





Report Created: Wed 11 December 2024 14:34 GMT+10

[] Ranking at each section and finish

-:--- No data available at this section

NA No data available



Page 6/6



Race 3: TAB Class 1 Handicap - 1700m

11 December 2024 - 14:48



Track Rating: Heavy 10, Weather: Overcast, Rail Position: +8m Entire

Secti Field	on Times					Overall 1:46.89 (0:08.73)	1600m 1:38.16 (0:12.97)	1400m 1:25.19 (0:12.81)	1200m 1:12.38 (0:13.05)	1000m 0:59.33 (0:12.87)	800m 0:46.46 (0:11.42)	600m 0:35.04 (0:11.35)	Last 600m 0:35.04	
Rank	TAB	Horse/Jockey	Barrier	Top Speed [km/h]	Fastest Section									Distance Travelled [m]
1	6	TORIE'S ROSE	4	64.4	0:09.69	1:46.89 [1]	1:37.20 [5]	1:24.52 [5]	1:11.71 [5]	0:58.74 [5]	0:46.46 [1]	0:35.00 [2]	0:35.00	
		Robbie Dolan		600m	Overall	(0:09.69)	(0:12.68)	(0:12.81)	(0:12.97)	(0:12.28)	(0:11.46)	(0:11.31)		
2	9	LYNCHED	2	64.8	0:09.19	1:47.17 [2]	1:37.98 [3]	1:25.11 [4]	1:12.30 [3]	0:59.25 [4]	0:46.37 [5]	0:34.93 [5]	0:34.93	-2
		Karl Zechner		600m	Overall	(0:09.19)	(0:12.87)	(0:12.81)	(0:13.05)	(0:12.88)	(0:11.44)	(0:11.32)		
3	3	ARCHERS REIGN	1	64.6	0:08.73	1:47.45 [3]	1:38.72 [1]	1:25.75 [1]	1:12.94 [1]	0:59.89 [1]	0:46.89 [2]	0:35.33 [4]	0:35.33	-6
		Yvette Lewis		800m	Overall	(0:08.73)	(0:12.97)	(0:12.81)	(0:13.05)	(0:13.00)	(0:11.56)	(0:11.40)		
4	2	AUTUMN MISS	3	64.8	0:09.07	1:47.54 [4]	1:38.47 [2]	1:25.75 [2]	1:12.90 [2]	0:59.85 [2]	0:46.94 [3]	0:35.50 [3]	0:35.50	+0
		Bailey Wheeler		800m	Overall	(0:09.07)	(0:12.72)	(0:12.85)	(0:13.05)	(0:12.91)	(0:11.44)	(0:11.36)		
5	10	ROMANTIC THOUGHTS	5	65.3	0:09.31	1:48.09 [5]	1:38.78 [4]	1:26.04 [3]	1:13.21 [4]	1:00.20 [3]	0:47.48 [4]	0:36.24 [1]	0:36.24	+2
		Taylor Marshall		800m	Overall	(0:09.31)	(0:12.74)	(0:12.83)	(0:13.01)	(0:12.72)	(0:11.24)	(0:11.44)		

Scratched: Sunbeam Legend (#5), Make Haste (#7), Hello In There (#8), Ichiban (#1), Dark Thinker (#4)

Report Created: Wed 11 December 2024 15:07 GM (Note: Timing is based on position data)

- [] Ranking at each section and finish
- -:--- No data available at this section

NA No data available

SCNSaddle cloth numberDNFDid not finish

DNT Did not track



Page 1/7



Race 3: TAB Class 1 Handicap - 1700m

11 December 2024 - 14:48



Track Rating: Heavy 10, Weather: Overcast, Rail Position: +8m Entire

Sect Field	ion d Time	s				400m 0:23.69 (0:11.78)	200m 0:11.91 (0:11.91)			Last 600m 0:35.04	
Ran	k TA	B Horse/Jockey	Barrier	Top Speed [km/h]	Fastest Section			Margin			Distance Travelled [m]
1	6	TORIE'S ROSE	4	64.4	0:09.69	0:23.69 [1]	0:11.91 [1]	1:46.89		0:35.00	
		Robbie Dolan		600m	Overall	(0:11.78)	(0:11.91)				
2	9	LYNCHED	2	64.8	0:09.19	0:23.61 [5]	0:12.06 [3]	1.64L		0:34.93	-2
		Karl Zechner		600m	Overall	(0:11.55)	(0:12.06)				
3	3	ARCHERS REIGN	1	64.6	0:08.73	0:23.93 [4]	0:12.36 [2]	3.27L		0:35.33	-6
		Yvette Lewis		800m	Overall	(0:11.57)	(0:12.36)				
4	2	AUTUMN MISS	3	64.8	0:09.07	0:24.14 [3]	0:12.33 [4]	3.78L		0:35.50	+0
		Bailey Wheeler		800m	Overall	(0:11.81)	(0:12.33)				
5	10	ROMANTIC THOUGHTS	5	65.3	0:09.31	0:24.80 [2]	0:12.79 [5]	7.07L		0:36.24	+2
		Taylor Marshall		800m	Overall	(0:12.01)	(0:12.79)				

Scratched: Sunbeam Legend (#5), Make Haste (#7), Hello In There (#8), Ichiban (#1), Dark Thinker (#4)

Report Created: Wed 11 December 2024 15:07 GM (Note: Timing is based on position data)

- [] Ranking at each section and finish
- -:--- No data available at this section

NA No data available

SCN Saddle cloth number **DNF** Did not finish

DNT Did not track



Page 2/7

Horse/Jockey Name	Torie's Rose
Final Rank	1
Fastest Section Time (Section)	0:09.69 (Overall)
Top Speed [km/h] (Section)	64.4 (600m)
Race State	Finished

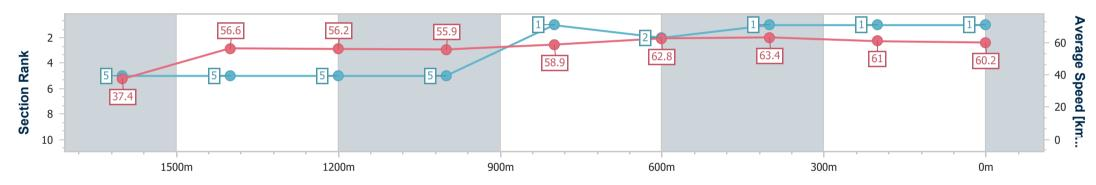
Ipswich QLD Professional

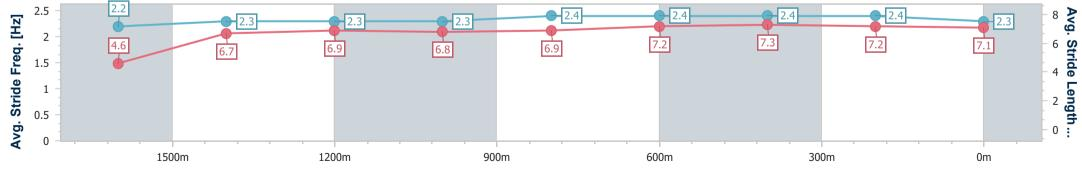
Race 3: TAB Class 1 Handicap - 1700m



11 December 2024 - 14:48 Track Rating: Heavy 10, Weather: Overcast, Rail Position: +8m Entire

Section	Overall	1600m	1400m	1200m	1000m	800m	600m	400m	200m		
Section Times	1:46.89 [1] (0:09.69)	1:37.20 [5] (0:12.68)	1:24.52 [5] (0:12.81)	1:11.71 [5] (0:12.97)	0:58.74 [5] (0:12.28)	0:46.46 [1] (0:11.46)	0:35.00 [2] (0:11.31)	0:23.69 [1] (0:11.78)	0:11.91 [1] (0:11.91)		
Average Speed [km/h]	37.4	56.6	56.2	55.9	58.9	62.8	63.4	61.0	60.2		
Top Speed [km/h]	56.7	59.1	57.2	57.1	62.5	64.4	64.4	62.1	61.1		
Avg. Dist. to Rail [m]	6.6	0.6	0.2	0.8	1.9	0.6	1.4	0.4	1.9		
Avg. Stride Freq. [Hz]	2.2	2.3	2.3	2.3	2.4	2.4	2.4	2.4	2.3		
Avg. Stride Length [m]	4.6	6.7	6.9	6.8	6.9	7.2	7.3	7.2	7.1		





Report Created: Wed 11 December 2024 15:07 GMT+10

Ranking at each section and finish 11

No data available at this section -0----

No data available NA



Page 3/7

Horse/Jockey Name	Lynched
Final Rank	2
Fastest Section Time (Section)	0:09.19 (Overall)
Top Speed [km/h] (Section)	64.8 (600m)
Race State	Finished

Ipswich QLD Professional

Race 3: TAB Class 1 Handicap - 1700m

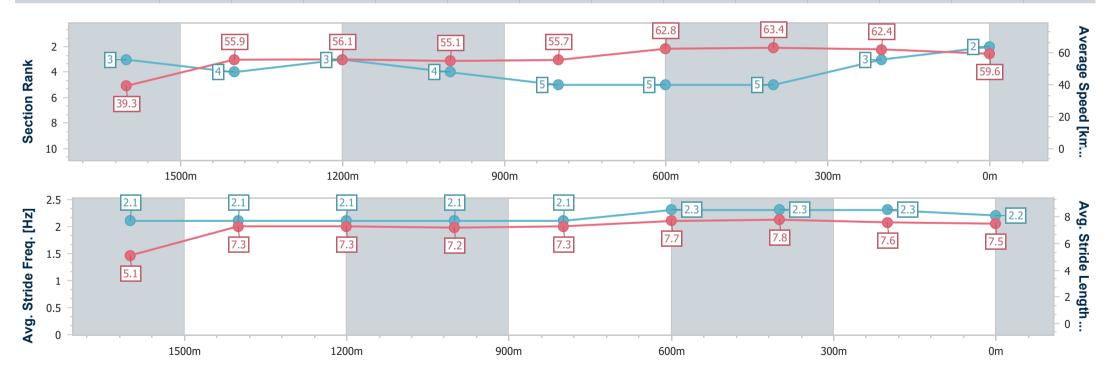


Page 4/7

11 December 2024 - 14:48 Track Rating: Heavy 10, Weather: Overcast, Rail Position: +8m Entire

data processed by

Section	Overall	1600m	1400m	1200m	1000m	800m	600m	400m	200m		
Section Times	1:47.17 [2] (0:09.19)	1:37.98 [3] (0:12.87)	1:25.11 [4] (0:12.81)	1:12.30 [3] (0:13.05)	0:59.25 [4] (0:12.88)	0:46.37 [5] (0:11.44)	0:34.93 [5] (0:11.32)	0:23.61 [5] (0:11.55)	0:12.06 [3] (0:12.06)		
Average Speed [km/h]	39.3	55.9	56.1	55.1	55.7	62.8	63.4	62.4	59.6		
Top Speed [km/h]	57.8	57.9	56.2	56.1	59.8	64.7	64.8	63.8	64.2		
Avg. Dist. to Rail [m]	5.0	0.9	0.8	0.5	0.3	0.6	0.8	1.2	3.2		
Avg. Stride Freq. [Hz]	2.1	2.1	2.1	2.1	2.1	2.3	2.3	2.3	2.2		
Avg. Stride Length [m]	5.1	7.3	7.3	7.2	7.3	7.7	7.8	7.6	7.5		



Report Created: Wed 11 December 2024 15:07 GMT+10

Ranking at each section and finish 11

No data available at this section -0----

No data available NA

Horse/Jockey Name	Archers Reign
Final Rank	3
Fastest Section Time (Section)	0:08.73 (Overall)
Top Speed [km/h] (Section)	64.6 (800m)
Race State	Finished

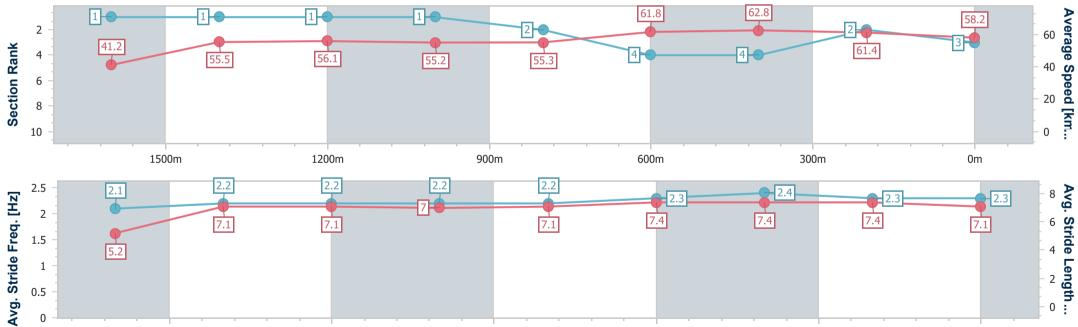
Ipswich QLD Professional

Race 3: TAB Class 1 Handicap - 1700m



11 December 2024 - 14:48 Track Rating: Heavy 10, Weather: Overcast, Rail Position: +8m Entire

Section	Overall	1600m	1400m	1200m	1000m	800m	600m	400m	200m		
Section Times	1:47.45 [3] (0:08.73)	1:38.72 [1] (0:12.97)	1:25.75 [1] (0:12.81)	1:12.94 [1] (0:13.05)	0:59.89 [1] (0:13.00)	0:46.89 [2] (0:11.56)	0:35.33 [4] (0:11.40)	0:23.93 [4] (0:11.57)	0:12.36 [2] (0:12.36)		
Average Speed [km/h]	41.2	55.5	56.1	55.2	55.3	61.8	62.8	61.4	58.2		
Top Speed [km/h]	57.1	56.8	56.5	55.6	57.8	64.6	64.2	62.0	60.6		
Avg. Dist. to Rail [m]	4.0	1.0	0.9	0.3	0.3	1.5	2.1	2.3	1.3		
Avg. Stride Freq. [Hz]	2.1	2.2	2.2	2.2	2.2	2.3	2.4	2.3	2.3		
Avg. Stride Length [m]	5.2	7.1	7.1	7.0	7.1	7.4	7.4	7.4	7.1		



0.5 0 1500m 1200m 900m 600m 300m 0m

Report Created: Wed 11 December 2024 15:07 GMT+10

Ranking at each section and finish 11

No data available at this section -0----

No data available NA



Page 5/7

Horse/Jockey Name	Autumn Miss
Final Rank	4
Fastest Section Time (Section)	0:09.07 (Overall)
Top Speed [km/h] (Section)	64.8 (800m)
Race State	Finished

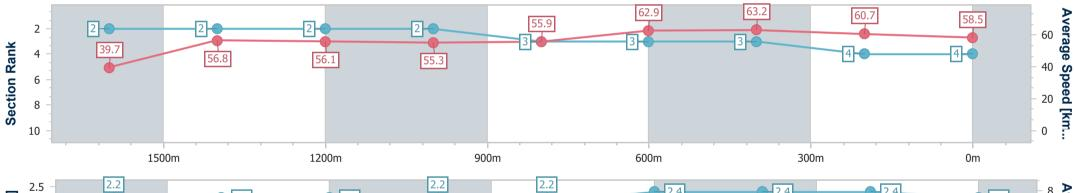
Ipswich QLD Professional

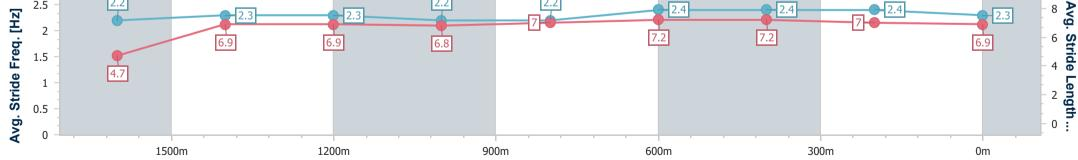
Race 3: TAB Class 1 Handicap - 1700m



11 December 2024 - 14:48 Track Rating: Heavy 10, Weather: Overcast, Rail Position: +8m Entire

Section	Overall	1600m	1400m	1200m	1000m	800m	600m	400m	200m		
Section Times	1:47.54 [4] (0:09.07)	1:38.47 [2] (0:12.72)	1:25.75 [2] (0:12.85)	1:12.90 [2] (0:13.05)	0:59.85 [2] (0:12.91)	0:46.94 [3] (0:11.44)	0:35.50 [3] (0:11.36)	0:24.14 [3] (0:11.81)	0:12.33 [4] (0:12.33)		
Average Speed [km/h]	39.7	56.8	56.1	55.3	55.9	62.9	63.2	60.7	58.5		
Top Speed [km/h]	56.2	59.5	56.5	56.1	58.5	64.8	64.5	62.1	60.3		
Avg. Dist. to Rail [m]	6.5	0.8	0.3	0.8	0.8	0.4	0.5	0.9	3.0		
Avg. Stride Freq. [Hz]	2.2	2.3	2.3	2.2	2.2	2.4	2.4	2.4	2.3		
Avg. Stride Length [m]	4.7	6.9	6.9	6.8	7.0	7.2	7.2	7.0	6.9		





Report Created: Wed 11 December 2024 15:07 GMT+10

Ranking at each section and finish 11

No data available at this section -0----

No data available NA



Page 6/7

Horse/Jockey Name	Romantic Thoughts
Final Rank	5
Fastest Section Time (Section)	0:09.31 (Overall)
Top Speed [km/h] (Section)	65.3 (800m)
Race State	Finished

Ipswich QLD Professional

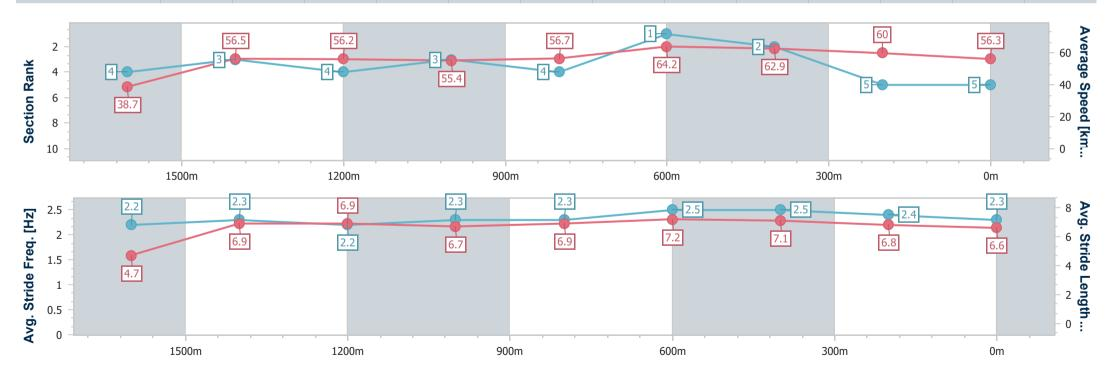
Race 3: TAB Class 1 Handicap - 1700m



11 December 2024 - 14:48 Track Rating: Heavy 10, Weather: Overcast, Rail Position: +8m Entire

Section	Overall	1600m	1400m	1200m	1000m	800m	600m	400m	200m		
Section Times	1:48.09 [5] (0:09.31)	1:38.78 [4] (0:12.74)	1:26.04 [3] (0:12.83)	1:13.21 [4] (0:13.01)	1:00.20 [3] (0:12.72)	0:47.48 [4] (0:11.24)	0:36.24 [1] (0:11.44)	0:24.80 [2] (0:12.01)	0:12.79 [5] (0:12.79)		
Average Speed [km/h]	38.7	56.5	56.2	55.4	56.7	64.2	62.9	60.0	56.3		
Top Speed [km/h]	57.3	57.9	56.6	56.5	61.5	65.3	65.0	61.9	60.7		
Avg. Dist. to Rail [m]	7.1	0.5	0.2	0.7	0.8	0.5	0.3	1.3	4.2		
Avg. Stride Freq. [Hz]	2.2	2.3	2.2	2.3	2.3	2.5	2.5	2.4	2.3		
Avg. Stride Length [m]	4.7	6.9	6.9	6.7	6.9	7.2	7.1	6.8	6.6		

RACING



Report Created: Wed 11 December 2024 15:07 GMT+10

Ranking at each section and finish 11

No data available at this section -0----

No data available NA



Page 7/7



Ipswich QLD Professional Race 4: TAE AEROSPACE QTIS Three-Year-Old Fillies Maiden Plate -1200m 11 December 2024 - 15:23



Track Rating: Heavy 10, Weather: Overcast, Rail Position: +8m Entire

Secti Field		S				Overall 1:11.74 (0:13.81)	1000m 0:57.93 (0:10.95)	800m 0:46.98 (0:11.72)	600m 0:35.26 (0:11.92)	400m 0:23.34 (0:11.63)	200m 0:11.71 (0:11.71)		Last 600m 0:35.26	
Rank	TAI	3 Horse/Jockey	Barrier	Top Speed [km/h]	Fastest Section							Margin		Distance Travelled [m]
1	12	VIENNA WHO	3	66.3	0:11.12	1:11.74 [1]	0:57.76 [3]	0:46.64 [4]	0:34.91 [4]	0:23.07 [4]	0:11.71 [1]	1:11.74	0:34.91	
		Justin Huxtable		Overall	1000m	(0:13.98)	(0:11.12)	(0:11.73)	(0:11.84)	(0:11.36)	(0:11.71)			
2	14	PETITE PALACE	2	66.6	0:11.09	1:12.18 [2]	0:58.19 [4]	0:47.10 [3]	0:35.41 [3]	0:23.56 [3]	0:11.81 [4]	2.62L	0:35.41	-4
		Rikki Jamieson		Overall	1000m	(0:13.99)	(0:11.09)	(0:11.69)	(0:11.85)	(0:11.75)	(0:11.81)			
3	6	HEY CHARDONNAY	10	65.9	0:11.07	1:12.20 [3]	0:58.00 [6]	0:46.93 [5]	0:35.27 [5]	0:23.41 [5]	0:11.84 [3]	2.73L	0:35.27	+3
		Mark Du Plessis		1000m	1000m	(0:14.20)	(0:11.07)	(0:11.66)	(0:11.86)	(0:11.57)	(0:11.84)			
4	7	LADY NIKSTER	5	65.1	0:11.26	1:12.21 [4]	0:57.89 [8]	0:46.63 [8]	0:35.07 [8]	0:23.33 [7]	0:11.82 [5]	2.8L	0:35.07	+0
		Andrew Mallyon		1000m	1000m	(0:14.32)	(0:11.26)	(0:11.56)	(0:11.74)	(0:11.51)	(0:11.82)			
5	10	QUEENSTAR	7	68.6	0:10.95	1:12.58 [5]	0:58.77 [1]	0:47.82 [1]	0:36.10 [1]	0:24.18 [1]	0:12.33 [2]	4.93L	0:36.10	-3
		Cejay Graham		Overall	1000m	(0:13.81)	(0:10.95)	(0:11.72)	(0:11.92)	(0:11.85)	(0:12.33)			
6	9	MISS MERCY	4	65.8	0:11.11	1:12.65 [6]	0:58.40 [7]	0:47.29 [7]	0:35.61 [6]	0:23.85 [6]	0:12.25 [6]	5.39L	0:35.61	-3
		Kyle Wilson-Taylor		Overall	1000m	(0:14.25)	(0:11.11)	(0:11.68)	(0:11.76)	(0:11.60)	(0:12.25)			
7	8	LOVE 'N' ROCKETS	1	66.6	0:11.22	1:12.81 [7]	0:58.68 [5]	0:47.46 [6]	0:35.77 [6]	0:23.87 [8]	0:12.12 [8]	6.3L	0:35.77	-4
		Angela Jones		Overall	1000m	(0:14.13)	(0:11.22)	(0:11.69)	(0:11.90)	(0:11.75)	(0:12.12)			
8	5	GAELIC SPIRIT	6	65.8	0:11.40	1:13.20 [8]	0:58.75 [9]	0:47.35 [9]	0:35.79 [10]	0:24.01 [9]	0:12.16 [9]	8.63L	0:35.79	-2
		Cody Collis		1000m	1000m	(0:14.45)	(0:11.40)	(0:11.56)	(0:11.78)	(0:11.85)	(0:12.16)			
9	11	SHAMROCK'S SECRET	9	68.6	0:10.90	1:13.32 [9]	0:59.37 [2]	0:48.47 [2]	0:36.73 [2]	0:24.77 [2]	0:12.76 [7]	9.31L	0:36.73	+0
		Emily Lang		1000m	1000m	(0:13.95)	(0:10.90)	(0:11.74)	(0:11.96)	(0:12.01)	(0:12.76)			
10	17	ΤΑΡΑΤΙ	8	66.1	0:11.35	1:13.69 [10]	0:59.13 [10]	0:47.78 [10]	0:36.29 [9]	0:24.42 [10]	0:12.38 [10]	11.48L	0:36.29	+2
		Jason Taylor		1000m	1000m	(0:14.56)	(0:11.35)	(0:11.49)	(0:11.87)	(0:12.04)	(0:12.38)			

Scratched: Brutal Lass (#3), Autumngirl (#1), Becca (#2), Forcefilly (#4), Missing Boundaries (#15), Gagnante Enchere (#16), Billilicious (#13)

Report Created: Wed 11 December 2024 15:42 GM (Note: Timing is based on position data)

- [] Ranking at each section and finish
- -:--- No data available at this section
- **NA** No data available

- SCN Saddle cloth number DNF Did not finish
- DNT Did not track



|--|

Horse/Jockey Name	Vienna Who
Final Rank	1
Fastest Section Time (Section)	0:11.12 (1000m)
Top Speed [km/h] (Section)	66.3 (Overall)
Race State	Finished



Race 4: TAE AEROSPACE QTIS Three-Year-Old Fillies Maiden Plate - 1200m 11 December 2024 - 15:23



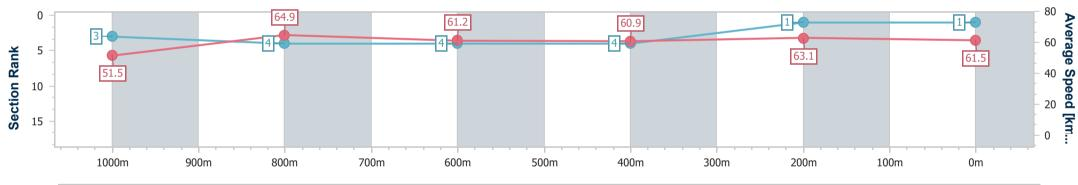
Page 2/11

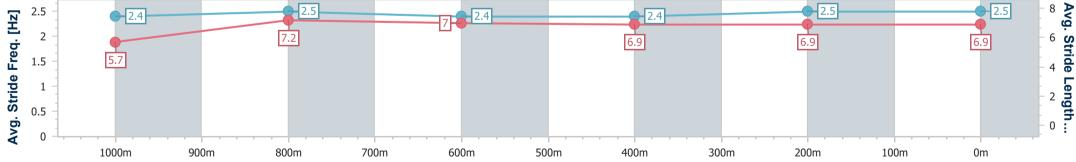
Track Rating: Heavy 10, Weather: Overcast, Rail Position: +8m Entire

data processed by

Section	Overall	1000m	800m	600m	400m	200m				
Section Times	1:11.74 [1] (0:13.98)	0:57.76 [3] (0:11.12)	0:46.64 [4] (0:11.73)	0:34.91 [4] (0:11.84)	0:23.07 [4] (0:11.36)	0:11.71 [1] (0:11.71)				
Average Speed [km/h]	51.5	64.9	61.2	60.9	63.1	61.5				
Top Speed [km/h]	66.3	66.1	62.8	62.8	65.0	62.7				
Avg. Dist. to Rail [m]	2.9	0.2	0.4	0.2	0.9	2.9				
Avg. Stride Freq. [Hz]	2.4	2.5	2.4	2.4	2.5	2.5				
Avg. Stride Length [m]	5.7	7.2	7.0	6.9	6.9	6.9				

RACING





Report Created: Wed 11 December 2024 15:42 GMT+10

Ranking at each section and finish []

No data available at this section $\{a_i^*\}_{i=1,\dots,n-1}$

No data available NA

Horse/Jockey Name	Petite Palace
Final Rank	2
Fastest Section Time (Section)	0:11.09 (1000m)
Top Speed [km/h] (Section)	66.6 (Overall)
Race State	Finished



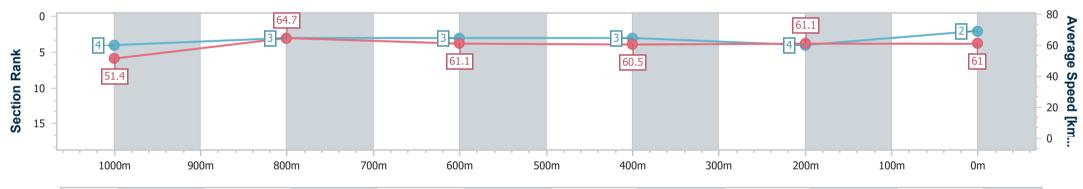
Race 4: TAE AEROSPACE QTIS Three-Year-Old Fillies Maiden Plate - 1200m 11 December 2024 - 15:23

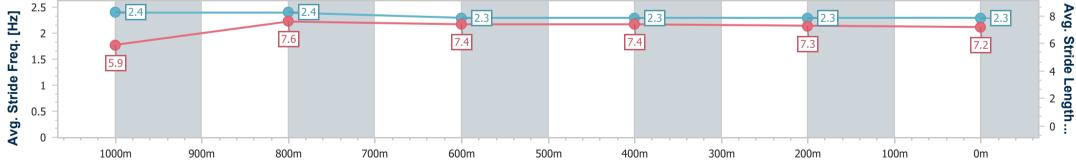


Track Rating: Heavy 10, Weather: Overcast, Rail Position: +8m Entire

Section	Overall	1000m	800m	600m	400m	200m				
Section Times	1:12.18 [2] (0:13.99)	0:58.19 [4] (0:11.09)	0:47.10 [3] (0:11.69)	0:35.41 [3] (0:11.85)	0:23.56 [3] (0:11.75)	0:11.81 [4] (0:11.81)				
Average Speed [km/h]	51.4	64.7	61.1	60.5	61.1	61.0				
Top Speed [km/h]	66.6	66.4	62.7	61.2	61.8	62.3				
Avg. Dist. to Rail [m]	2.1	1.2	1.6	1.2	1.1	1.0				
Avg. Stride Freq. [Hz]	2.4	2.4	2.3	2.3	2.3	2.3				
Avg. Stride Length [m]	5.9	7.6	7.4	7.4	7.3	7.2				

RACING





Report Created: Wed 11 December 2024 15:42 GMT+10

[] Ranking at each section and finish

-:--- No data available at this section

NA No data available



Page 3/11

Horse/Jockey Name	Hey Chardonnay
Final Rank	3
Fastest Section Time (Section)	0:11.07 (1000m)
Top Speed [km/h] (Section)	65.9 (1000m)
Race State	Finished



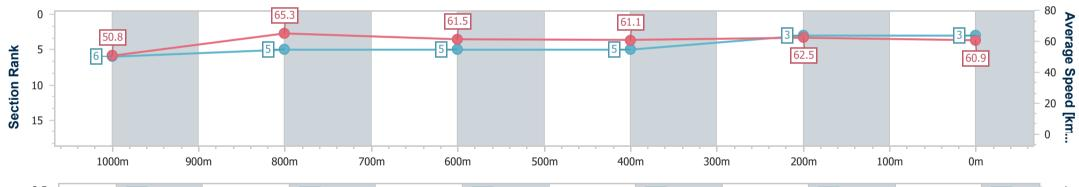
Race 4: TAE AEROSPACE QTIS Three-Year-Old Fillies Maiden Plate - 1200m 11 December 2024 - 15:23

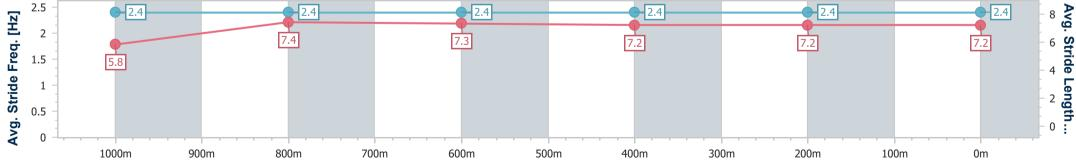


Track Rating: Heavy 10, Weather: Overcast, Rail Position: +8m Entire

Section	Overall	1000m	800m	600m	400m	200m				
Section Times	1:12.20 [3] (0:14.20)	0:58.00 [6] (0:11.07)	0:46.93 [5] (0:11.66)	0:35.27 [5] (0:11.86)	0:23.41 [5] (0:11.57)	0:11.84 [3] (0:11.84)				
Average Speed [km/h]	50.8	65.3	61.5	61.1	62.5	60.9				
Top Speed [km/h]	65.3	65.9	64.6	62.0	63.2	63.2				
Avg. Dist. to Rail [m]	9.1	1.2	0.2	0.5	2.5	4.3				
Avg. Stride Freq. [Hz]	2.4	2.4	2.4	2.4	2.4	2.4				
Avg. Stride Length [m]	5.8	7.4	7.3	7.2	7.2	7.2				

RACING





Report Created: Wed 11 December 2024 15:42 GMT+10

[] Ranking at each section and finish

No data available at this section $\{a_i^*\}_{i=1,\dots,n-1}$

No data available NA



Page 4/11

E

Horse/Jockey Name	Lady Nikster
Final Rank	4
Fastest Section Time (Section)	0:11.26 (1000m)
Top Speed [km/h] (Section)	65.1 (1000m)
Race State	Finished

Ipswich QLD Professional

Race 4: TAE AEROSPACE QTIS Three-Year-Old Fillies Maiden Plate - 1200m 11 December 2024 - 15:23



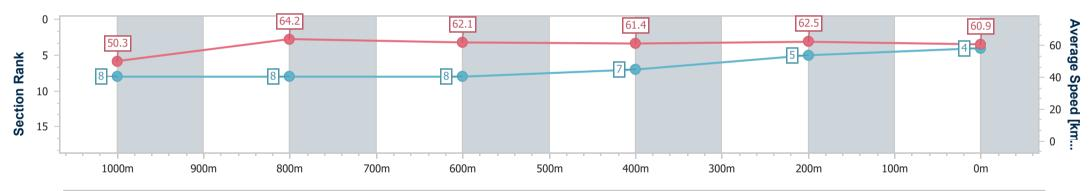
Page 5/11

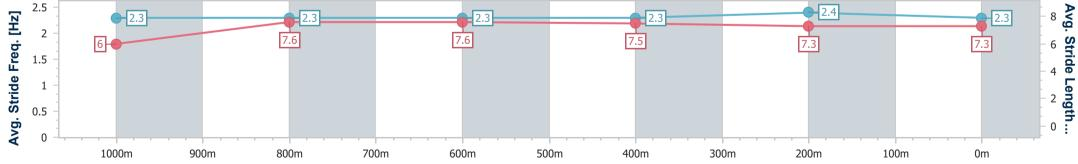
data processed by

Track Rating: Heavy 10, Weather: Overcast, Rail Position: +8m Entire

Section	Overall	1000m	800m	600m	400m	200m				
Section Times	1:12.21 [4] (0:14.32)	0:57.89 [8] (0:11.26)	0:46.63 [8] (0:11.56)	0:35.07 [8] (0:11.74)	0:23.33 [7] (0:11.51)	0:11.82 [5] (0:11.82)				
Average Speed [km/h]	50.3	64.2	62.1	61.4	62.5	60.9				
Top Speed [km/h]	65.1	65.1	64.2	62.8	62.9	62.4				
Avg. Dist. to Rail [m]	5.5	0.7	0.2	0.3	0.9	2.6				
Avg. Stride Freq. [Hz]	2.3	2.3	2.3	2.3	2.4	2.3				
Avg. Stride Length [m]	6.0	7.6	7.6	7.5	7.3	7.3				

RACING





Report Created: Wed 11 December 2024 15:42 GMT+10

[] Ranking at each section and finish

-:--- No data available at this section

Horse/Jockey Name	Queenstar
Final Rank	5
Fastest Section Time (Section)	0:10.95 (1000m)
Top Speed [km/h] (Section)	68.6 (Overall)
Race State	Finished



Race 4: TAE AEROSPACE QTIS Three-Year-Old Fillies Maiden Plate - 1200m

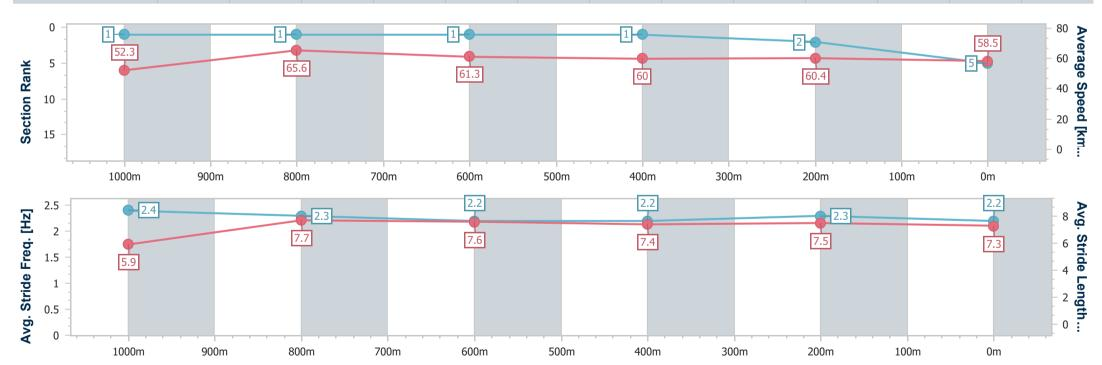


Page 6/11

data processed by

11 December 2024 - 15:23 Track Rating: Heavy 10, Weather: Overcast, Rail Position: +8m Entire

Section	Overall	1000m	800m	600m	400m	200m				
Section Times	1:12.58 [5] (0:13.81)	0:58.77 [1] (0:10.95)	0:47.82 [1] (0:11.72)	0:36.10 [1] (0:11.92)	0:24.18 [1] (0:11.85)	0:12.33 [2] (0:12.33)				
Average Speed [km/h]	52.3	65.6	61.3	60.0	60.4	58.5				
Top Speed [km/h]	68.6	67.7	63.5	60.4	61.0	60.4				
Avg. Dist. to Rail [m]	6.4	0.6	1.0	1.3	1.4	0.4				
Avg. Stride Freq. [Hz]	2.4	2.3	2.2	2.2	2.3	2.2				
Avg. Stride Length [m]	5.9	7.7	7.6	7.4	7.5	7.3				



Report Created: Wed 11 December 2024 15:42 GMT+10

[] Ranking at each section and finish

-:--- No data available at this section

Horse/Jockey Name	Miss Mercy
Final Rank	6
Fastest Section Time (Section)	0:11.11 (1000m)
Top Speed [km/h] (Section)	65.8 (Overall)
Race State	Finished

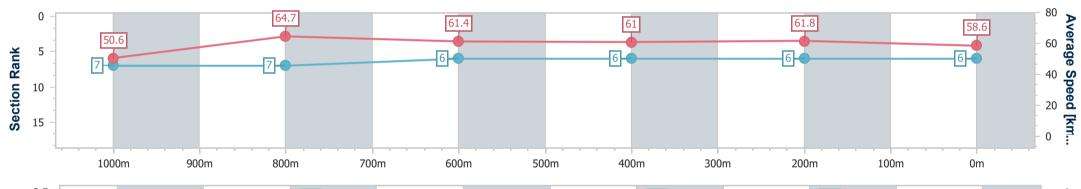
Race 4: TAE AEROSPACE QTIS Three-Year-Old Fillies Maiden Plate - 1200m 11 December 2024 - 15:23

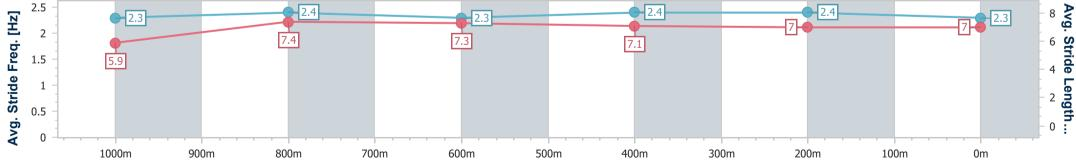


Track Rating: Heavy 10, Weather: Overcast, Rail Position: +8m Entire

Section	Overall	1000m	800m	600m	400m	200m				
Section Times	1:12.65 [6] (0:14.25)	0:58.40 [7] (0:11.11)	0:47.29 [7] (0:11.68)	0:35.61 [6] (0:11.76)	0:23.85 [6] (0:11.60)	0:12.25 [6] (0:12.25)				
Average Speed [km/h]	50.6	64.7	61.4	61.0	61.8	58.6				
Top Speed [km/h]	65.8	65.8	63.9	62.1	62.6	60.8				
Avg. Dist. to Rail [m]	4.1	0.3	1.0	1.2	0.8	1.9				
Avg. Stride Freq. [Hz]	2.3	2.4	2.3	2.4	2.4	2.3				
Avg. Stride Length [m]	5.9	7.4	7.3	7.1	7.0	7.0				

RACING





Report Created: Wed 11 December 2024 15:42 GMT+10

[] Ranking at each section and finish

-:--- No data available at this section

NA No data available



Page 7/11

Horse/Jockey Name	Love 'N' Rockets
Final Rank	7
Fastest Section Time (Section)	0:11.22 (1000m)
Top Speed [km/h] (Section)	66.6 (Overall)
Race State	Finished



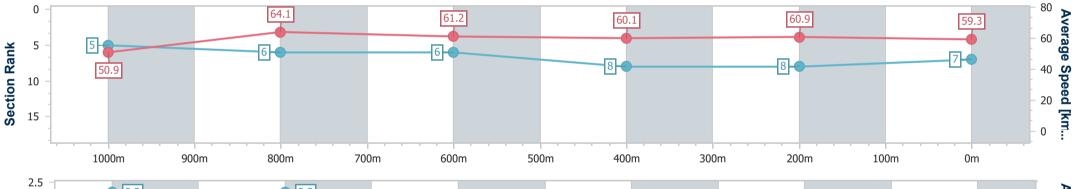
Race 4: TAE AEROSPACE QTIS Three-Year-Old Fillies Maiden Plate - 1200m

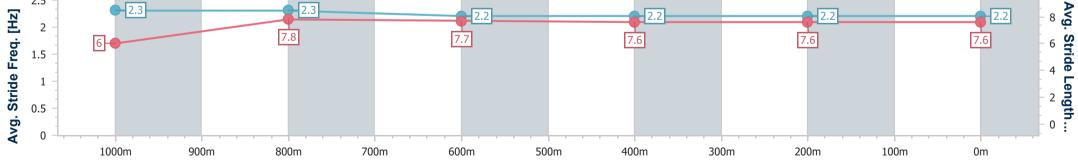


11 December 2024 - 15:23 Track Rating: Heavy 10, Weather: Overcast, Rail Position: +8m Entire

Section	Overall	1000m	800m	600m	400m	200m				
Section Times	1:12.81 [7] (0:14.13)	0:58.68 [5] (0:11.22)	0:47.46 [6] (0:11.69)	0:35.77 [6] (0:11.90)	0:23.87 [8] (0:11.75)	0:12.12 [8] (0:12.12)				
Average Speed [km/h]	50.9	64.1	61.2	60.1	60.9	59.3				
Top Speed [km/h]	66.6	66.4	62.6	60.9	61.3	60.9				
Avg. Dist. to Rail [m]	1.6	0.6	1.4	1.4	1.4	1.1				
Avg. Stride Freq. [Hz]	2.3	2.3	2.2	2.2	2.2	2.2				
Avg. Stride Length [m]	6.0	7.8	7.7	7.6	7.6	7.6				

RACING





Report Created: Wed 11 December 2024 15:42 GMT+10

[] Ranking at each section and finish

-:--- No data available at this section

NA No data available



Page 8/11

Horse/Jockey Name	Gaelic Spirit
Final Rank	8
Fastest Section Time (Section)	0:11.40 (1000m)
Top Speed [km/h] (Section)	65.8 (1000m)
Race State	Finished



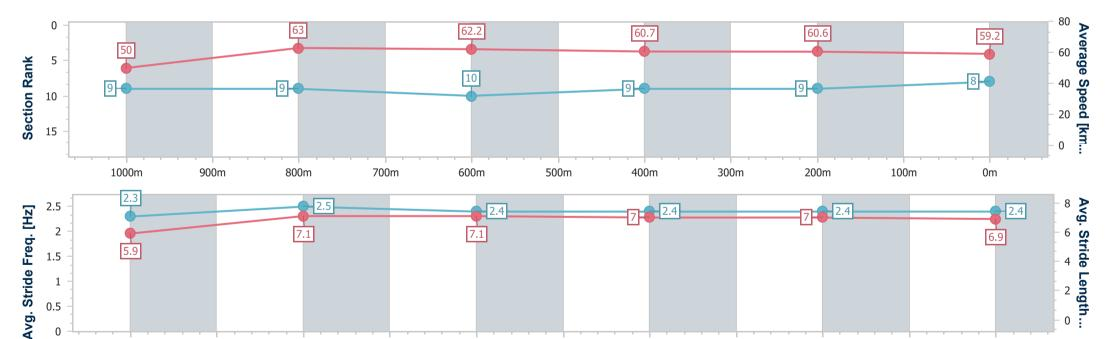
Race 4: TAE AEROSPACE QTIS Three-Year-Old Fillies Maiden Plate - 1200m 11 December 2024 - 15:23



Track Rating: Heavy 10, Weather: Overcast, Rail Position: +8m Entire

Section	Overall	1000m	800m	600m	400m	200m				
Section Times	1:13.20 [8] (0:14.45)	0:58.75 [9] (0:11.40)	0:47.35 [9] (0:11.56)	0:35.79 [10] (0:11.78)	0:24.01 [9] (0:11.85)	0:12.16 [9] (0:12.16)				
Average Speed [km/h]	50.0	63.0	62.2	60.7	60.6	59.2				
Top Speed [km/h]	65.7	65.8	63.5	61.8	61.1	60.7				
Avg. Dist. to Rail [m]	4.4	0.2	1.0	1.4	1.3	2.3				
Avg. Stride Freq. [Hz]	2.3	2.5	2.4	2.4	2.4	2.4				
Avg. Stride Length [m]	5.9	7.1	7.1	7.0	7.0	6.9				

RACING



500m

400m

300m

200m

data processed by

100m

0m

Page 9/11

Report Created: Wed 11 December 2024 15:42 GMT+10

900m

800m

700m

600m

[] Ranking at each section and finish

1000m

No data available at this section -0----

No data available NA

0

E

Т

Horse/Jockey Name	Shamrock's Secret
Final Rank	9
Fastest Section Time (Section)	0:10.90 (1000m)
Top Speed [km/h] (Section)	68.6 (1000m)
Race State	Finished



Race 4: TAE AEROSPACE QTIS Three-Year-Old Fillies Maiden Plate - 1200m 11 December 2024 - 15:23



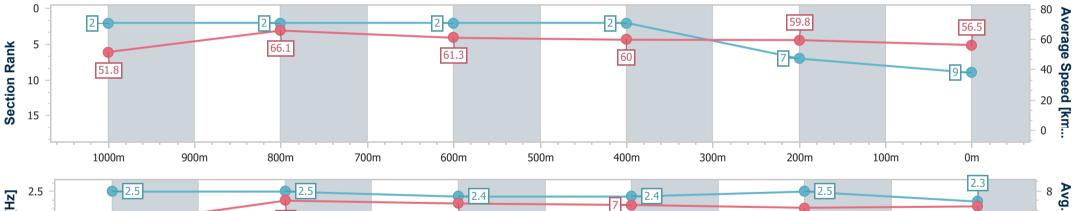
Page 10/11

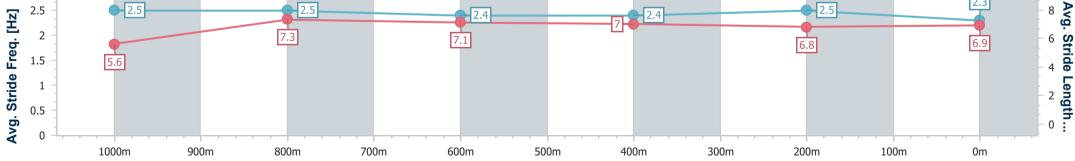
data processed by

Track Rating: Heavy 10, Weather: Overcast, Rail Position: +8m Entire

Section	Overall	1000m	800m	600m	400m	200m				
Section Times	1:13.32 [9] (0:13.95)	0:59.37 [2] (0:10.90)	0:48.47 [2] (0:11.74)	0:36.73 [2] (0:11.96)	0:24.77 [2] (0:12.01)	0:12.76 [7] (0:12.76)				
Average Speed [km/h]	51.8	66.1	61.3	60.0	59.8	56.5				
Top Speed [km/h]	67.9	68.6	62.4	60.8	60.6	57.7				
Avg. Dist. to Rail [m]	8.0	0.9	0.3	0.4	1.0	1.3				
Avg. Stride Freq. [Hz]	2.5	2.5	2.4	2.4	2.5	2.3				
Avg. Stride Length [m]	5.6	7.3	7.1	7.0	6.8	6.9				

RACING





Report Created: Wed 11 December 2024 15:42 GMT+10

[] Ranking at each section and finish

-:--- No data available at this section

Horse/Jockey Name	Tapati
Final Rank	10
Fastest Section Time (Section)	0:11.35 (1000m)
Top Speed [km/h] (Section)	66.1 (1000m)
Race State	Finished

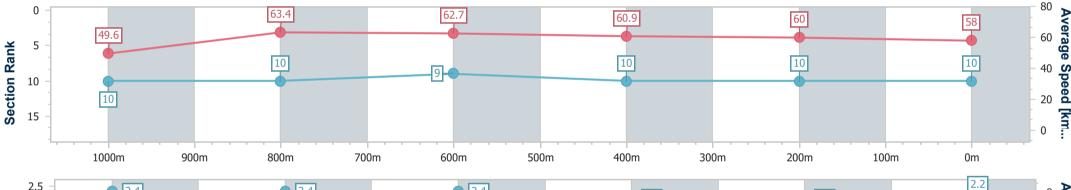


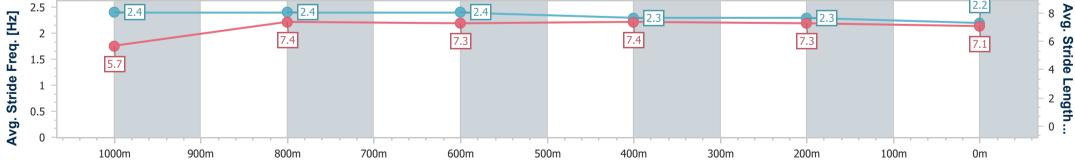
Race 4: TAE AEROSPACE QTIS Three-Year-Old Fillies Maiden Plate - 1200m 11 December 2024 - 15:23



Track Rating: Heavy 10, Weather: Overcast, Rail Position: +8m Entire

Section	Overall	1000m	800m	600m	400m	200m				
Section Times	1:13.69 [10] (0:14.56)	0:59.13 [10] (0:11.35)	0:47.78 [10] (0:11.49)	0:36.29 [9] (0:11.87)	0:24.42 [10] (0:12.04)	0:12.38 [10] (0:12.38)				
Average Speed [km/h]	49.6	63.4	62.7	60.9	60.0	58.0				
Top Speed [km/h]	65.9	66.1	65.4	61.7	61.7	59.3				
Avg. Dist. to Rail [m]	6.3	0.2	0.2	0.5	1.5	3.1				
Avg. Stride Freq. [Hz]	2.4	2.4	2.4	2.3	2.3	2.2				
Avg. Stride Length [m]	5.7	7.4	7.3	7.4	7.3	7.1				





Report Created: Wed 11 December 2024 15:42 GMT+10

[] Ranking at each section and finish

-:--- No data available at this section

NA No data available



Page 11/11



Race 5: IMPERIAL RACING BENCHMARK 65 Handicap - 1350m

11 December 2024 - 15:58



Track Rating: Heavy 9, Weather: Overcast, Rail Position: +8m Entire

Sectio Field						Overall 1:21.88 (0:11.40)	1200m 1:10.48 (0:11.75)	1000m 0:58.73 (0:11.89)	800m 0:46.84 (0:11.87)	600m 0:34.97 (0:11.48)	400m 0:23.49 (0:11.39)	Last 600m 0:34.97	
Rank	TAB	Horse/Jockey	Barrier	Top Speed [km/h]	Fastest Section								Distance Travelled [m]
1	3	ELECTED	2	63.7	0:11.39	1:21.88 [1]	1:10.48 [1]	0:58.73 [1]	0:46.84 [1]	0:34.97 [1]	0:23.49 [1]	0:34.97	
		Chris Whiteley		600m	400m	(0:11.40)	(0:11.75)	(0:11.89)	(0:11.87)	(0:11.48)	(0:11.39)		
2	4	GOSPEL GIRL	1	63.8	0:11.39	1:21.90 [2]	1:10.30 [2]	0:58.57 [2]	0:46.69 [2]	0:34.78 [2]	0:23.39 [3]	0:34.78	+2
		Angela Jones		600m	600m	(0:11.60)	(0:11.73)	(0:11.88)	(0:11.91)	(0:11.39)	(0:11.45)		
3	2	BONDED AFFAIR	3	63.6	0:11.45	1:21.91 [3]	1:10.06 [3]	0:58.40 [3]	0:46.58 [3]	0:34.70 [3]	0:23.24 [4]	0:34.70	-3
		Cody Collis		600m	400m	(0:11.85)	(0:11.66)	(0:11.82)	(0:11.88)	(0:11.46)	(0:11.45)		
4	10	ARAMINTA	4	65.6	0:11.19	1:21.97 [4]	1:10.11 [4]	0:58.37 [4]	0:46.50 [4]	0:34.66 [4]	0:23.47 [2]	0:34.66	+3
		Cejay Graham		600m	600m	(0:11.86)	(0:11.74)	(0:11.87)	(0:11.84)	(0:11.19)	(0:11.42)		

Scratched: Mychyna (#9), Miss Uchitel (#11), Just Flying (#5), Treasurer (#6), Disselation (#1), West Cork (#7), Lietuva (#8)

Report Created: Wed 11 December 2024 17:03 GM (Note: Timing is based on position data)

- [] Ranking at each section and finish
- -:--- No data available at this section

NA No data available

SCN Saddle cloth number DNF Did not finish

DNT Did not track



Page 1/6



Race 5: IMPERIAL RACING BENCHMARK 65 Handicap - 1350m

11 December 2024 - 15:58



Track Rating: Heavy 9, Weather: Overcast, Rail Position: +8m Entire

Sectio Field		5				200m 0:12.10 (0:12.10)			Last 600m 0:34.97	
Rank	TAB	B Horse/Jockey	Barrier	Top Speed [km/h]	Fastest Section		Margin			Distance Travelled [m]
1	3	ELECTED	2	63.7	0:11.39	0:12.10 [1]	1:21.88		0:34.97	
		Chris Whiteley		600m	400m	(0:12.10)				
2	4	GOSPEL GIRL	1	63.8	0:11.39	0:11.94 [3]	0.12L		0:34.78	+2
		Angela Jones		600m	600m	(0:11.94)				
3	2	BONDED AFFAIR	3	63.6	0:11.45	0:11.79 [4]	0.17L		0:34.70	-3
		Cody Collis		600m	400m	(0:11.79)				
4	10	ARAMINTA	4	65.6	0:11.19	0:12.05 [2]	0.53L		0:34.66	+3
		Cejay Graham		600m	600m	(0:12.05)				

Scratched: Mychyna (#9), Miss Uchitel (#11), Just Flying (#5), Treasurer (#6), Disselation (#1), West Cork (#7), Lietuva (#8)

Report Created: Wed 11 December 2024 17:03 GM (Note: Timing is based on position data)

- [] Ranking at each section and finish
- -:--- No data available at this section

NA No data available

SCNSaddle cloth numberDNFDid not finish

DNT Did not track



Page 2/6

Horse/Jockey Name	Elected
Final Rank	1
Fastest Section Time (Section)	0:11.39 (400m)
Top Speed [km/h] (Section)	63.7 (600m)
Race State	Finished

Race 5: IMPERIAL RACING BENCHMARK 65 Handicap - 1350m



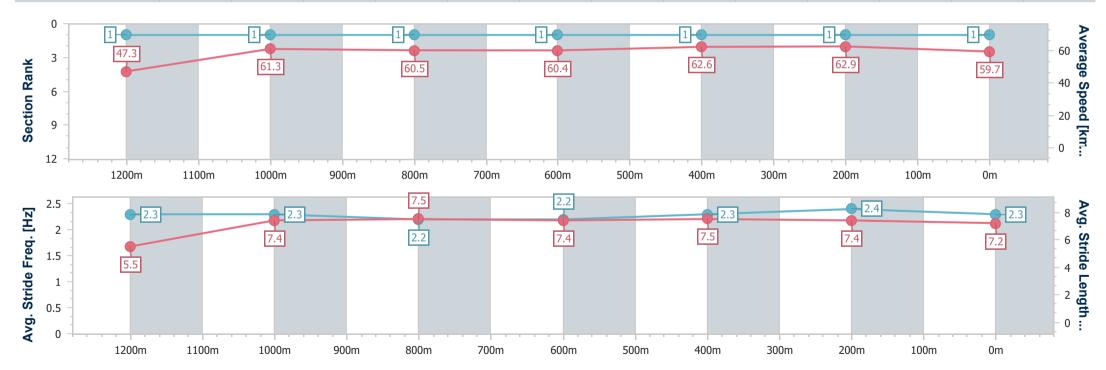
Page 3/6

11 December 2024 - 15:58 Track Rating: Heavy 9, Weather: Overcast, Rail Position: +8m Entire

data processed by

Section	Overall	1200m	1000m	800m	600m	400m	200m
Section Times	1:21.88 [1] (0:11.40)	1:10.48 [1] (0:11.75)	0:58.73 [1] (0:11.89)	0:46.84 [1] (0:11.87)	0:34.97 [1] (0:11.48)	0:23.49 [1] (0:11.39)	0:12.10 [1] (0:12.10)
Average Speed [km/h]	47.3	61.3	60.5	60.4	62.6	62.9	59.7
Top Speed [km/h]	62.8	62.2	60.9	61.6	63.7	63.6	61.2
Avg. Dist. to Rail [m]	0.5	0.5	0.3	0.7	1.0	1.1	0.2
Avg. Stride Freq. [Hz]	2.3	2.3	2.2	2.2	2.3	2.4	2.3
Avg. Stride Length [m]	5.5	7.4	7.5	7.4	7.5	7.4	7.2

RACING



Report Created: Wed 11 December 2024 17:03 GMT+10

[] Ranking at each section and finish

-:--- No data available at this section

Horse/Jockey Name	Gospel Girl
Final Rank	2
Fastest Section Time (Section)	0:11.39 (600m)
Top Speed [km/h] (Section)	63.8 (600m)
Race State	Finished

Ipswich QLD Professional

Race 5: IMPERIAL RACING BENCHMARK 65 Handicap - 1350m



Page 4/6

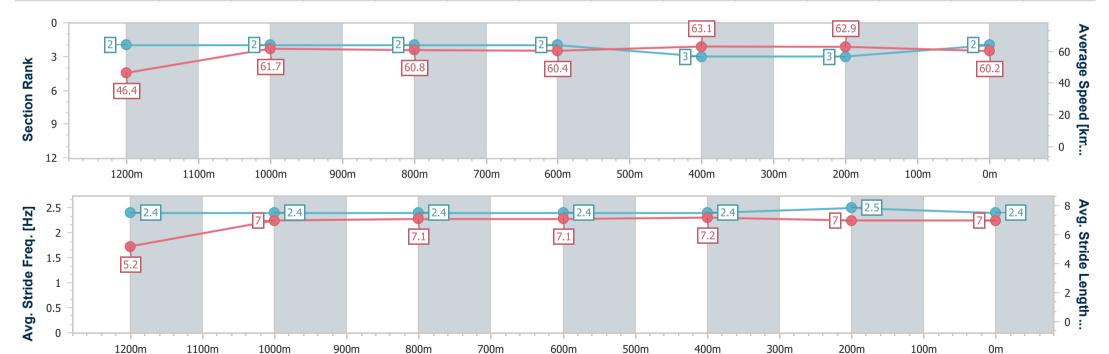
TRIPLESDATA

11 December 2024 - 15:58 Track Rating: Heavy 9, Weather: Overcast, Rail Position: +8m Entire

data processed by

Section	Overall	1200m	1000m	800m	600m	400m	200m			
Section Times	1:21.90 [2] (0:11.60)	1:10.30 [2] (0:11.73)	0:58.57 [2] (0:11.88)	0:46.69 [2] (0:11.91)	0:34.78 [2] (0:11.39)	0:23.39 [3] (0:11.45)	0:11.94 [3] (0:11.94)			
Average Speed [km/h]	46.4	61.7	60.8	60.4	63.1	62.9	60.2			
Top Speed [km/h]	60.8	63.2	61.5	61.8	63.8	63.8	62.1			
Avg. Dist. to Rail [m]	1.1	1.4	0.8	0.3	0.3	0.2	1.7			
Avg. Stride Freq. [Hz]	2.4	2.4	2.4	2.4	2.4	2.5	2.4			
Avg. Stride Length [m]	5.2	7.0	7.1	7.1	7.2	7.0	7.0			

RACING



Report Created: Wed 11 December 2024 17:03 GMT+10

[] Ranking at each section and finish

No data available at this section $\{a_i^*\}_{i=1,\dots,n-1}$

No data available NA

E

Т

Horse/Jockey Name Bonded Affair		
	Bonded Affair	Horse/Jockey Name
Final Rank 3	3	Final Rank
Fastest Section Time (Section) 0:11.45 (400m)	ı) 0:11.45 (400m)	Fastest Section Time (Section)
Top Speed [km/h] (Section) 63.6 (600m)	63.6 (600m)	Top Speed [km/h] (Section)
Race State Finished	Finished	Race State

Ipswich QLD Professional

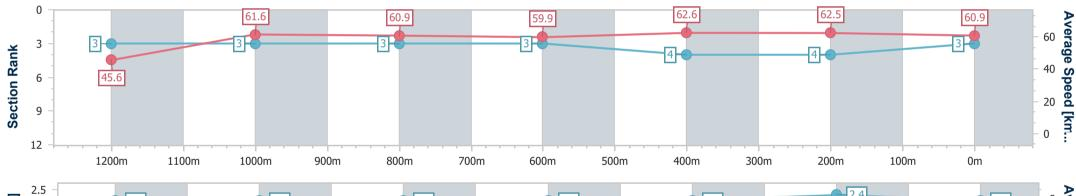
Race 5: IMPERIAL RACING BENCHMARK 65 Handicap - 1350m

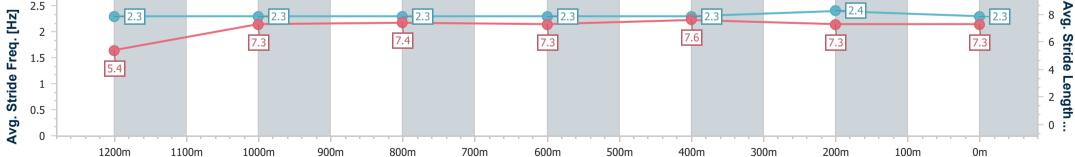


11 December 2024 - 15:58 Track Rating: Heavy 9, Weather: Overcast, Rail Position: +8m Entire

Section	Overall	1200m	1000m	800m	600m	400m	200m			
Section Times	1:21.91 [3] (0:11.85)	1:10.06 [3] (0:11.66)	0:58.40 [3] (0:11.82)	0:46.58 [3] (0:11.88)	0:34.70 [3] (0:11.46)	0:23.24 [4] (0:11.45)	0:11.79 [4] (0:11.79)			
Average Speed [km/h]	45.6	61.6	60.9	59.9	62.6	62.5	60.9			
Top Speed [km/h]	62.2	62.3	61.1	60.9	63.6	63.4	62.8			
Avg. Dist. to Rail [m]	1.4	1.0	1.5	2.1	2.0	1.1	0.7			
Avg. Stride Freq. [Hz]	2.3	2.3	2.3	2.3	2.3	2.4	2.3			
Avg. Stride Length [m]	5.4	7.3	7.4	7.3	7.6	7.3	7.3			

RACING





Report Created: Wed 11 December 2024 17:03 GMT+10

[] Ranking at each section and finish

-:--- No data available at this section

NA No data available

Page 5/6

Horse/Jockey Name	Araminta
Final Rank	4
Fastest Section Time (Section)	0:11.19 (600m)
Top Speed [km/h] (Section)	65.6 (600m)
Race State	Finished

Ipswich QLD Professional

Race 5: IMPERIAL RACING BENCHMARK 65 Handicap - 1350m



Page 6/6

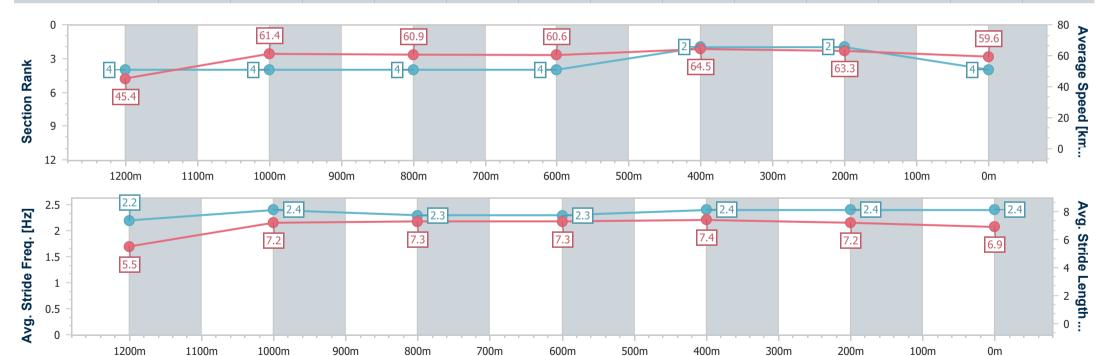
TRIPLESDATA

11 December 2024 - 15:58 Track Rating: Heavy 9, Weather: Overcast, Rail Position: +8m Entire

data processed by

Section	Overall	1200m	1000m	800m	600m	400m	200m
Section Times	1:21.97 [4] (0:11.86)	1:10.11 [4] (0:11.74)	0:58.37 [4] (0:11.87)	0:46.50 [4] (0:11.84)	0:34.66 [4] (0:11.19)	0:23.47 [2] (0:11.42)	0:12.05 [2] (0:12.05)
Average Speed [km/h]	45.4	61.4	60.9	60.6	64.5	63.3	59.6
Top Speed [km/h]	62.7	62.1	61.7	62.6	65.6	64.1	62.2
Avg. Dist. to Rail [m]	1.7	1.3	0.4	0.2	0.6	0.9	3.1
Avg. Stride Freq. [Hz]	2.2	2.4	2.3	2.3	2.4	2.4	2.4
Avg. Stride Length [m]	5.5	7.2	7.3	7.3	7.4	7.2	6.9

RACING



Report Created: Wed 11 December 2024 17:03 GMT+10

[] Ranking at each section and finish

No data available at this section $\{a_i^*\}_{i=1,\dots,n-1}$

No data available NA



Race 6: GREAT NORTHERN BENCHMARK 68 Handicap - 1100m

11 December 2024 - 16:33



Track Rating: Heavy 9, Weather: Overcast, Rail Position: +8m Entire

Sectio Field		i				Overall 1:03.97 (0:08.35)	1000m 0:55.62 (0:10.41)	800m 0:45.21 (0:10.63)	600m 0:34.58 (0:11.06)	400m 0:23.52 (0:11.64)	200m 0:11.88 (0:11.88)		Last 600m 0:34.58	
Rank	TAB	Horse/Jockey	Barrier	Top Speed [km/h]	Fastest Section							Margin		Distance Travelled [m]
1	10	ADIELLA	2	68.7	0:08.58	1:03.97 [1]	0:55.39 [5]	0:44.80 [5]	0:34.25 [5]	0:23.24 [5]	0:11.88 [1]	1:03.97	0:34.25	
		Justin Stanley		1000m	Overall	(0:08.58)	(0:10.59)	(0:10.55)	(0:11.01)	(0:11.36)	(0:11.88)			
2	8	SULTRY SIREN	3	69.7	0:08.39	1:04.21 [2]	0:55.82 [2]	0:45.18 [4]	0:34.67 [3]	0:23.57 [4]	0:12.07 [3]	1.46L	0:34.67	+4
		Bailey Wheeler		1000m	Overall	(0:08.39)	(0:10.64)	(0:10.51)	(0:11.10)	(0:11.50)	(0:12.07)			
3	5	THE FIXER	7	70.4	0:08.50	1:04.24 [3]	0:55.74 [4]	0:45.25 [3]	0:34.70 [4]	0:23.63 [3]	0:11.95 [4]	1.64L	0:34.70	+8
		Robbie Dolan		1000m	Overall	(0:08.50)	(0:10.49)	(0:10.55)	(0:11.07)	(0:11.68)	(0:11.95)			
4	16	HIDDEN MELODY	1	69.8	0:08.43	1:04.52 [4]	0:56.09 [3]	0:45.68 [2]	0:35.08 [2]	0:24.07 [1]	0:12.39 [2]	3.25L	0:35.08	+0
		Emily Lang		1000m	Overall	(0:08.43)	(0:10.41)	(0:10.60)	(0:11.01)	(0:11.68)	(0:12.39)			
5	7	CAN'T GETWHATIWANT	5	69.5	0:08.75	1:04.63 [5]	0:55.88 [6]	0:45.12 [7]	0:34.69 [7]	0:23.82 [6]	0:12.22 [5]	3.91L	0:34.69	+6
		Angela Jones		1000m	Overall	(0:08.75)	(0:10.76)	(0:10.43)	(0:10.87)	(0:11.60)	(0:12.22)			
6	4	ISLAND MAGIC	4	69.6	0:08.93	1:05.58 [6]	0:56.65 [7]	0:46.14 [6]	0:35.68 [6]	0:24.72 [7]	0:13.02 [6]	9.51L	0:35.68	+4
		Kyle Wilson-Taylor		1000m	Overall	(0:08.93)	(0:10.51)	(0:10.46)	(0:10.96)	(0:11.70)	(0:13.02)			
7	17	TOP BIRD	6	70.7	0:08.35	1:05.65 [7]	0:57.30 [1]	0:46.89 [1]	0:36.26 [1]	0:25.07 [2]	0:13.06 [7]	9.92L	0:36.26	+6
		Nozi Tomizawa		1000m	Overall	(0:08.35)	(0:10.41)	(0:10.63)	(0:11.19)	(0:12.01)	(0:13.06)			

Scratched: Kwami (#14), Tellez (#9), Phoenix Global (#15), Bohemian Lad (#1), Surreal Ascot (#12), Artie Beatsome (#13), Femme Fatale (#6), Tokyo Sins (#11), Zourata (#2), Diaco (#3)

Report Created: Wed 11 December 2024 17:02 GM (Note: Timing is based on position data)

[] Ranking at each section and finish

-:--- No data available at this section

NA No data available

SCN Saddle cloth number DNF Did not finish

DNT Did not track



Page 1/8

Horse/Jockey Name	Adiella
Final Rank	1
Fastest Section Time (Section)	0:08.58 (Overall)
Top Speed [km/h] (Section)	68.7 (1000m)
Race State	Finished

Race 6: GREAT NORTHERN BENCHMARK 68 Handicap -1100m 11 December 2024 - 16:33



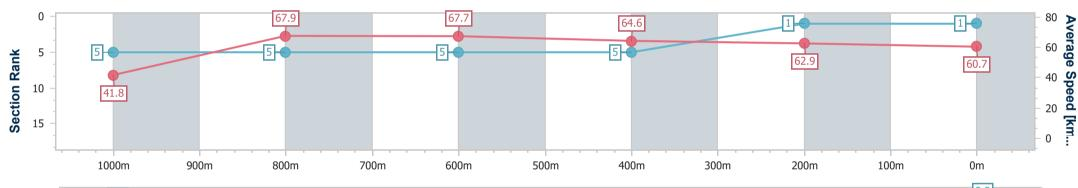
Page 2/8

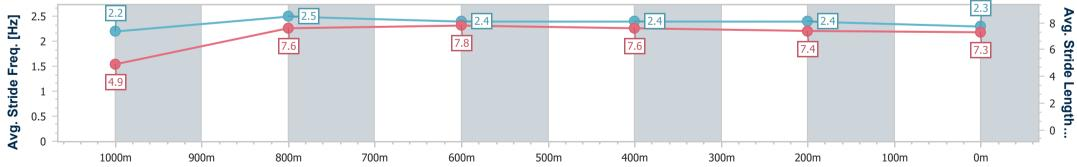
data processed by

Track Rating: Heavy 9, Weather: Overcast, Rail Position: +8m Entire

Section	Overall	1000m	800m	600m	400m	200m				
Section Times	1:03.97 [1] (0:08.58)	0:55.39 [5] (0:10.59)	0:44.80 [5] (0:10.55)	0:34.25 [5] (0:11.01)	0:23.24 [5] (0:11.36)	0:11.88 [1] (0:11.88)				
Average Speed [km/h]	41.8	67.9	67.7	64.6	62.9	60.7				
Top Speed [km/h]	64.8	68.7	68.7	66.6	63.8	63.6				
Avg. Dist. to Rail [m]	3.3	0.8	2.2	2.3	1.7	1.4				
Avg. Stride Freq. [Hz]	2.2	2.5	2.4	2.4	2.4	2.3				
Avg. Stride Length [m]	4.9	7.6	7.8	7.6	7.4	7.3				

RACING





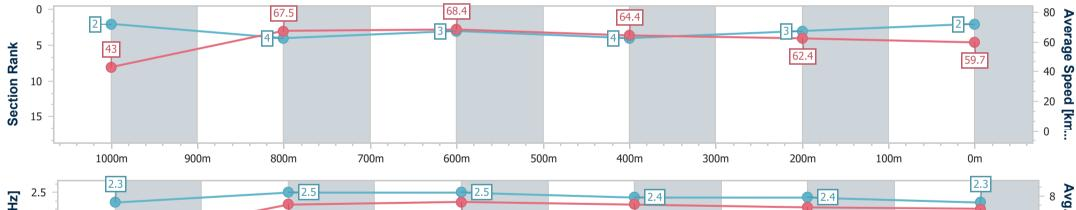
Report Created: Wed 11 December 2024 17:02 GMT+10

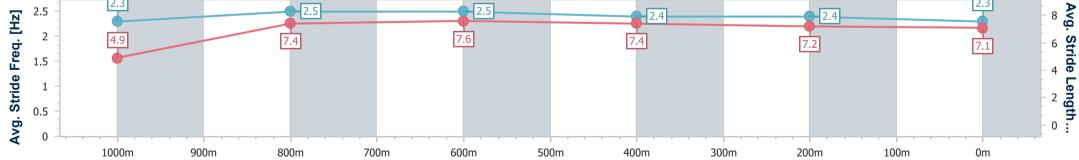
[] Ranking at each section and finish

-:--- No data available at this section

Horse/Jockey Name Final Rank Fastest Section Time (Section) Top Speed [km/h] (Section)	Sultry Siren 2 0:08.39 (Overall) 69.7 (1000m)	RACING	Ipswich QLD Professional Race 6: GREAT NORTHERN BENCHMARK 68 Handicap - 1100m 11 December 2024 - 16:33	Ipswichturfclub
Race State	Finished		Track Rating: Heavy 9, Weather: Overcast, Rail Position: +8m Entire	

Section	Overall	1000m	800m	600m	400m	200m			
Section Times	1:04.21 [2] (0:08.39)	0:55.82 [2] (0:10.64)	0:45.18 [4] (0:10.51)	0:34.67 [3] (0:11.10)	0:23.57 [4] (0:11.50)	0:12.07 [3] (0:12.07)			
Average Speed [km/h]	43.0	67.5	68.4	64.4	62.4	59.7			
Top Speed [km/h]	64.0	69.7	69.6	66.1	63.2	62.2			
Avg. Dist. to Rail [m]	4.9	0.4	1.1	1.0	1.0	1.0			
Avg. Stride Freq. [Hz]	2.3	2.5	2.5	2.4	2.4	2.3			
Avg. Stride Length [m]	4.9	7.4	7.6	7.4	7.2	7.1			





Report Created: Wed 11 December 2024 17:02 GMT+10

[] Ranking at each section and finish

-:--- No data available at this section

NA No data available



Page 3/8

1	

Horse/Jockey Name	The Fixer
Final Rank	3
Fastest Section Time (Section)	0:08.50 (Overall)
Top Speed [km/h] (Section)	70.4 (1000m)
Race State	Finished

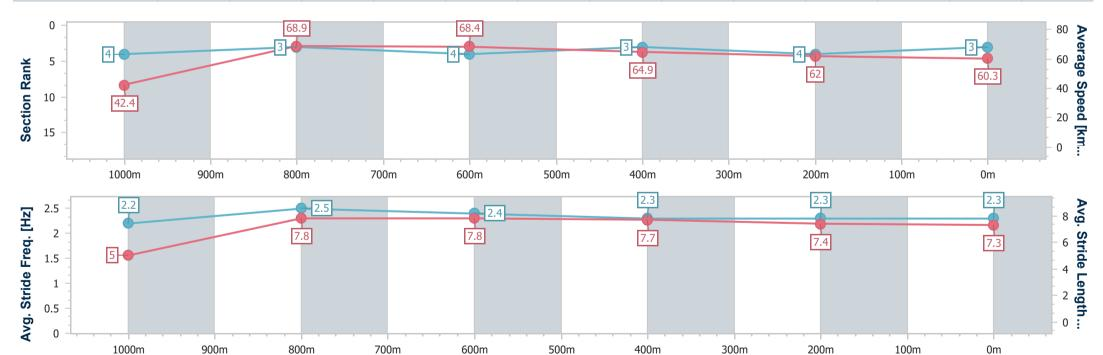
Race 6: GREAT NORTHERN BENCHMARK 68 Handicap -1100m 11 December 2024 - 16:33



Track Rating: Heavy 9, Weather: Overcast, Rail Position: +8m Entire

Section	Overall	1000m	800m	600m	400m	200m			
Section Times	1:04.24 [3] (0:08.50)	0:55.74 [4] (0:10.49)	0:45.25 [3] (0:10.55)	0:34.70 [4] (0:11.07)	0:23.63 [3] (0:11.68)	0:11.95 [4] (0:11.95)			
Average Speed [km/h]	42.4	68.9	68.4	64.9	62.0	60.3			
Top Speed [km/h]	65.1	70.4	70.1	66.9	64.0	62.3			
Avg. Dist. to Rail [m]	9.5	2.2	0.6	0.4	1.1	1.3			
Avg. Stride Freq. [Hz]	2.2	2.5	2.4	2.3	2.3	2.3			
Avg. Stride Length [m]	5.0	7.8	7.8	7.7	7.4	7.3			

RACING



500m

400m

300m

200m

100m

data processed by

0m

Page 4/8

Report Created: Wed 11 December 2024 17:02 GMT+10

800m

700m

600m

[] Ranking at each section and finish

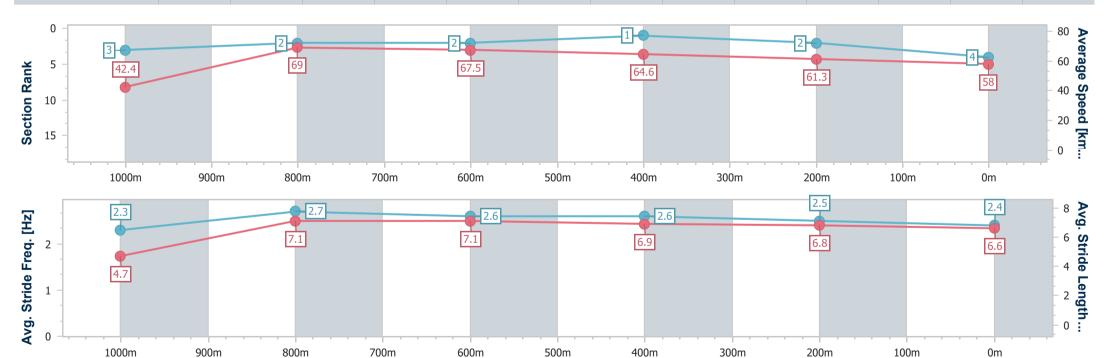
1000m

No data available at this section -0----

No data available NA

Horse/Jockey Name	Hidden Melody			
Final Rank	4	0	Ipswich QLD Professional	
Fastest Section Time (Section)	0:08.43 (Overall)		Race 6: GREAT NORTHERN BENCHMARK 68 Handicap - 1100m	
Top Speed [km/h] (Section)	69.8 (1000m)		11 December 2024 - 16:33	lpswichturfclub
Race State	Finished		Track Rating: Heavy 9, Weather: Overcast, Rail Position: +8m	
			Entire	

Section	Overall	1000m	800m	600m	400m	200m				
Section Times	1:04.52 [4] (0:08.43)	0:56.09 [3] (0:10.41)	0:45.68 [2] (0:10.60)	0:35.08 [2] (0:11.01)	0:24.07 [1] (0:11.68)	0:12.39 [2] (0:12.39)				
Average Speed [km/h]	42.4	69.0	67.5	64.6	61.3	58.0				
Top Speed [km/h]	66.4	69.8	68.9	66.8	63.2	60.5				
Avg. Dist. to Rail [m]	2.0	1.3	2.5	2.3	1.3	0.3				
Avg. Stride Freq. [Hz]	2.3	2.7	2.6	2.6	2.5	2.4				
Avg. Stride Length [m]	4.7	7.1	7.1	6.9	6.8	6.6				



Page 5/8

data processed by

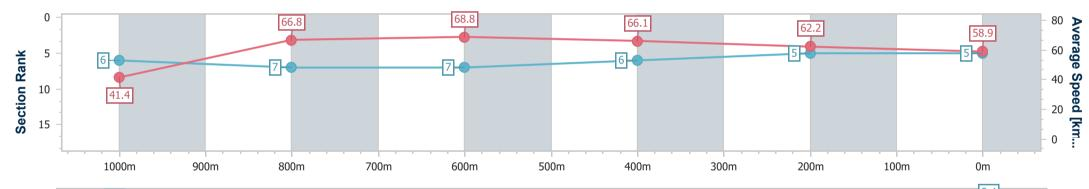
Report Created: Wed 11 December 2024 17:02 GMT+10

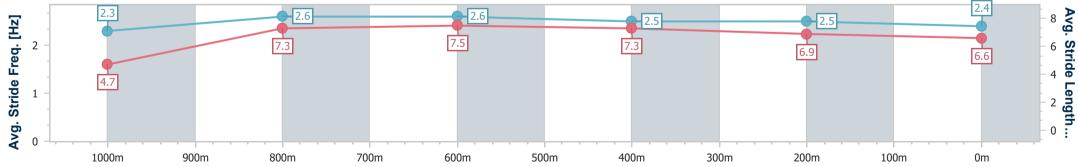
[] Ranking at each section and finish

-:--- No data available at this section

Horse/Jockey Name	Can't Getwhatiwant			
Final Rank	5	0	Ipswich QLD Professional	
Fastest Section Time (Section)	0:08.75 (Overall)	DACING	Race 6: GREAT NORTHERN BENCHMARK 68 Handicap - 1100m	Ipswichturfclub
Top Speed [km/h] (Section)	69.5 (1000m)		11 December 2024 - 16:33	ipswichlunclub
Race State	Finished		Track Rating: Heavy 9, Weather: Overcast, Rail Position: +8m	
			Entire	

Section	Overall	1000m	800m	600m	400m	200m				
Section Times	1:04.63 [5] (0:08.75)	0:55.88 [6] (0:10.76)	0:45.12 [7] (0:10.43)	0:34.69 [7] (0:10.87)	0:23.82 [6] (0:11.60)	0:12.22 [5] (0:12.22)				
Average Speed [km/h]	41.4	66.8	68.8	66.1	62.2	58.9				
Top Speed [km/h]	62.0	69.5	69.3	68.1	63.2	60.6				
Avg. Dist. to Rail [m]	5.8	0.5	1.0	0.7	1.3	2.6				
Avg. Stride Freq. [Hz]	2.3	2.6	2.6	2.5	2.5	2.4				
Avg. Stride Length [m]	4.7	7.3	7.5	7.3	6.9	6.6				





Report Created: Wed 11 December 2024 17:02 GMT+10

[] Ranking at each section and finish

-:--- No data available at this section

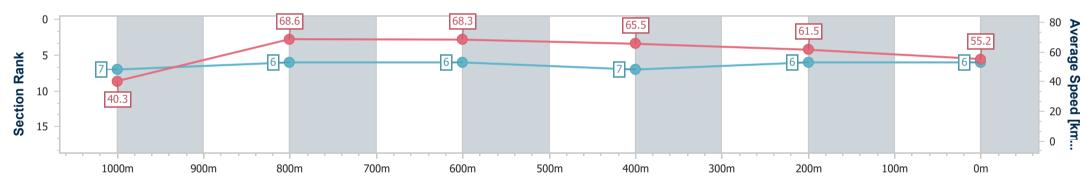
NA No data available

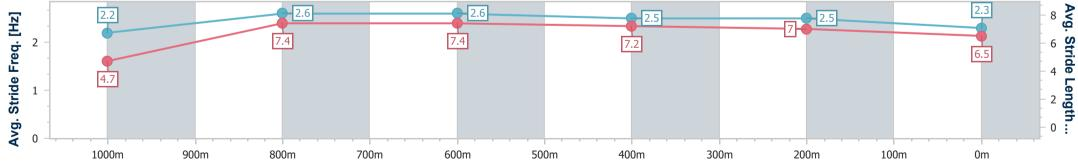


Page 6/8

Horse/Jockey Name	Island Magic		
Final Rank	6	0	Ipswich QLD Professional
Fastest Section Time (Section)	0:08.93 (Overall)		Race 6: GREAT NORTHERN BENCHMARK 68 Handicap - 1100m
Top Speed [km/h] (Section)	69.6 (1000m)		11 December 2024 - 16:33
Race State	Finished		Track Rating: Heavy 9, Weather: Overcast, Rail Position: +8m
			Entire

Section	Overall	1000m	800m	600m	400m	200m				
Section Times	1:05.58 [6] (0:08.93)	0:56.65 [7] (0:10.51)	0:46.14 [6] (0:10.46)	0:35.68 [6] (0:10.96)	0:24.72 [7] (0:11.70)	0:13.02 [6] (0:13.02)				
Average Speed [km/h]	40.3	68.6	68.3	65.5	61.5	55.2				
Top Speed [km/h]	64.0	69.6	69.6	67.0	63.4	59.1				
Avg. Dist. to Rail [m]	5.3	0.4	1.2	1.3	0.6	1.1				
Avg. Stride Freq. [Hz]	2.2	2.6	2.6	2.5	2.5	2.3				
Avg. Stride Length [m]	4.7	7.4	7.4	7.2	7.0	6.5				





Report Created: Wed 11 December 2024 17:02 GMT+10

[] Ranking at each section and finish

-:--.- No data available at this section

NA No data available



Page 7/8

Ipswichturfclub

Horse/Jockey Name	Top Bird
Final Rank	7
Fastest Section Time (Section)	0:08.35 (Overall)
Top Speed [km/h] (Section)	70.7 (1000m)
Race State	Finished



Race 6: GREAT NORTHERN BENCHMARK 68 Handicap -1100m 11 December 2024 - 16:33

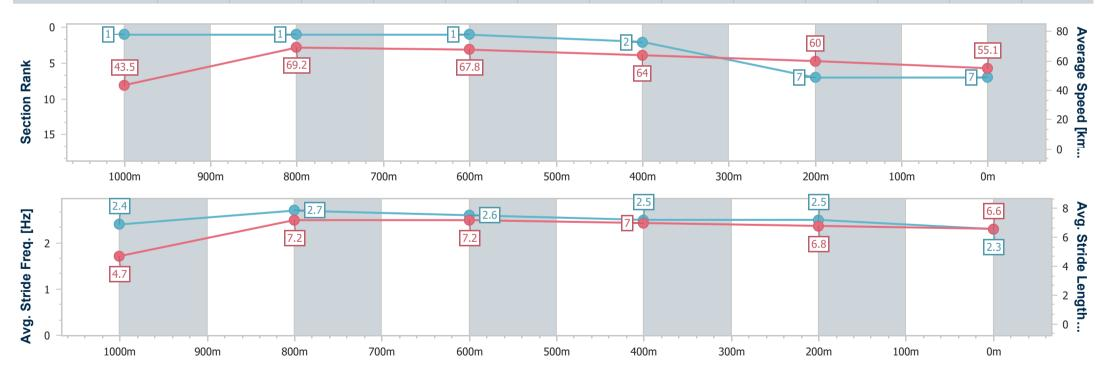


Page 8/8

data processed by

Track Rating: Heavy 9, Weather: Overcast, Rail Position: +8m Entire

Section	Overall	1000m	800m	600m	400m	200m				
Section Times	1:05.65 [7] (0:08.35)	0:57.30 [1] (0:10.41)	0:46.89 [1] (0:10.63)	0:36.26 [1] (0:11.19)	0:25.07 [2] (0:12.01)	0:13.06 [7] (0:13.06)				
Average Speed [km/h]	43.5	69.2	67.8	64.0	60.0	55.1				
Top Speed [km/h]	65.0	70.7	69.6	65.4	62.3	58.9				
Avg. Dist. to Rail [m]	8.0	1.4	0.2	0.5	0.7	2.4				
Avg. Stride Freq. [Hz]	2.4	2.7	2.6	2.5	2.5	2.3				
Avg. Stride Length [m]	4.7	7.2	7.2	7.0	6.8	6.6				



Report Created: Wed 11 December 2024 17:02 GMT+10

[] Ranking at each section and finish

-:--- No data available at this section