

Race 1: Cairns Car Brokers Maiden Plate - 1250m

22 November 2024 - 12:56



Track Rating: Soft 5, Weather: Overcast, Rail Position: True

Sectio Field		\$				Overall 1:14.68 (0:16.57)	1000m 0:58.11 (0:11.55)	800m 0:46.56 (0:11.74)	600m 0:34.82 (0:11.47)	400m 0:23.35 (0:11.76)	200m 0:11.59 (0:11.59)		Last 600m 0:34.82	
Rank	TAE	Horse/Jockey	Barrier	Top Speed [km/h]	Fastest Section							Margin		Distance Travelled [m]
1	1	ALFAVITA	6	67.0	0:11.19	1:14.68 [1]	0:57.73 [6]	0:45.91 [7]	0:34.01 [7]	0:22.82 [6]	0:11.59 [1]	1:14.68	0:34.01	
		Micheal McDonald		400m	600m	(0:16.95)	(0:11.82)	(0:11.90)	(0:11.19)	(0:11.23)	(0:11.59)			
2	2	LOOMING ONE	5	66.3	0:11.57	1:14.75 [2]	0:58.18 [1]	0:46.61 [2]	0:34.89 [1]	0:23.32 [3]	0:11.66 [2]	0.39L	0:34.89	-2
		Lacey Morrison		1000m	1000m	(0:16.57)	(0:11.57)	(0:11.72)	(0:11.57)	(0:11.66)	(0:11.66)			
3	7	BRAMBLE	3	66.8	0:11.38	1:15.02 [3]	0:58.42 [2]	0:46.90 [1]	0:35.07 [2]	0:23.69 [1]	0:11.81 [4]	1.96L	0:35.07	-5
		Nathan Thomas		Overall	600m	(0:16.60)	(0:11.52)	(0:11.83)	(0:11.38)	(0:11.88)	(0:11.81)			
4	4	KAMMERZELL HOUSE	2	65.9	0:11.47	1:15.25 [4]	0:58.47 [5]	0:46.81 [5]	0:35.00 [4]	0:23.53 [4]	0:11.90 [5]	3.36L	0:35.00	-1
		Adam Sewell		Overall	600m	(0:16.78)	(0:11.66)	(0:11.81)	(0:11.47)	(0:11.63)	(0:11.90)			
5	6	ARTURETTA	7	66.5	0:11.44	1:15.45 [5]	0:58.78 [4]	0:47.05 [3]	0:35.49 [3]	0:24.03 [2]	0:12.26 [3]	4.55L	0:35.47	+1
		Isabella Teh		Overall	600m	(0:16.67)	(0:11.73)	(0:11.55)	(0:11.44)	(0:11.77)	(0:12.26)			
6	5	MISHANI BURN	1	65.4	0:11.40	1:15.53 [6]	0:58.89 [3]	0:47.10 [4]	0:35.13 [5]	0:23.73 [5]	0:12.13 [6]	4.99L	0:35.13	-5
		Nathan Day		Overall	600m	(0:16.64)	(0:11.79)	(0:11.97)	(0:11.40)	(0:11.60)	(0:12.13)			
7	3	AYE MARIO	4	65.7	0:11.70	1:16.54 [7]	0:59.52 [7]	0:47.82 [6]	0:35.88 [6]	0:24.06 [7]	0:12.25 [7]	10.92L	0:35.88	-6
		Pietro Romeo		1000m	1000m	(0:17.02)	(0:11.70)	(0:11.94)	(0:11.82)	(0:11.81)	(0:12.25)			

Report Created: Fri 22 November 2024 13:29 GMT (Note: Timing is based on position data)

[] Ranking at each section and finish

-:--- No data available at this section

NA No data available

SCN Saddle cloth number

DNF Did not finish

DNT Did not track



Page 1/8

Horse/Jockey Name	Alfavita
Final Rank	1
Fastest Section Time (Section)	0:11.19 (600m)
Top Speed [km/h] (Section)	67.0 (400m)
Race State	Finished

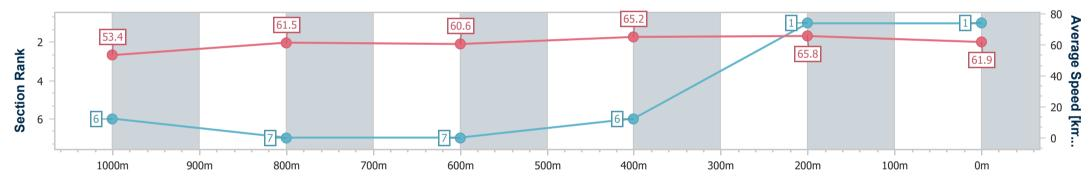
Ladbrokes Cannon Park QLD Professional

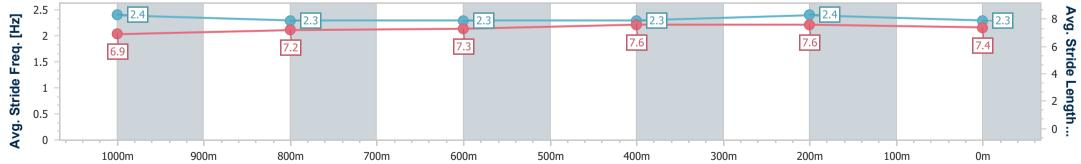
Race 1: Cairns Car Brokers Maiden Plate - 1250m



22 November 2024 - 12:56 Track Rating: Soft 5, Weather: Overcast, Rail Position: True

Section	Overall	1000m	800m	600m	400m	200m				
Section Times	1:14.68 [1] (0:16.95)	0:57.73 [6] (0:11.82)	0:45.91 [7] (0:11.90)	0:34.01 [7] (0:11.19)	0:22.82 [6] (0:11.23)	0:11.59 [1] (0:11.59)				
Average Speed [km/h]	53.4	61.5	60.6	65.2	65.8	61.9				
Top Speed [km/h]	65.8	65.8	65.9	66.6	67.0	65.7				
Avg. Dist. to Rail [m]	4.6	1.2	2.0	2.8	8.2	5.8				
Avg. Stride Freq. [Hz]	2.4	2.3	2.3	2.3	2.4	2.3				
Avg. Stride Length [m]	6.9	7.2	7.3	7.6	7.6	7.4				





Report Created: Fri 22 November 2024 13:29 GMT+10

Ranking at each section and finish 11

No data available at this section -0----

No data available NA



Page 2/8

E

Т

Horse/Jockey Name	Looming One
Final Rank	2
Fastest Section Time (Section)	0:11.57 (1000m)
Гор Speed [km/h] (Section)	66.3 (1000m)
Race State	Finished

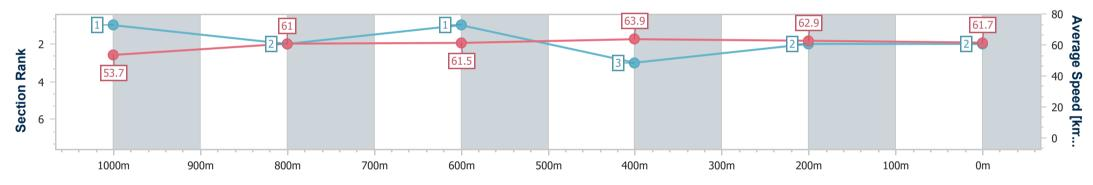
Ladbrokes Cannon Park QLD Professional

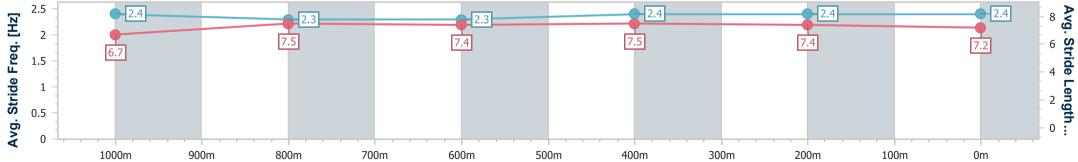
Race 1: Cairns Car Brokers Maiden Plate - 1250m



22 November 2024 - 12:56 Track Rating: Soft 5, Weather: Overcast, Rail Position: True

Section	Overall	1000m	800m	600m	400m	200m				
Section Times	1:14.75 [2] (0:16.57)	0:58.18 [1] (0:11.57)	0:46.61 [2] (0:11.72)	0:34.89 [1] (0:11.57)	0:23.32 [3] (0:11.66)	0:11.66 [2] (0:11.66)				
Average Speed [km/h]	53.7	61.0	61.5	63.9	62.9	61.7				
Top Speed [km/h]	65.5	66.3	64.4	65.7	64.7	62.7				
Avg. Dist. to Rail [m]	3.7	2.6	2.3	4.3	3.2	5.1				
Avg. Stride Freq. [Hz]	2.4	2.3	2.3	2.4	2.4	2.4				
Avg. Stride Length [m]	6.7	7.5	7.4	7.5	7.4	7.2				





Report Created: Fri 22 November 2024 13:29 GMT+10

[] Ranking at each section and finish

-:--- No data available at this section

NA No data available



Page 3/8

Horse/Jockey Name	Bramble
Final Rank	3
Fastest Section Time (Section)	0:11.38 (600m)
Top Speed [km/h] (Section)	66.8 (Overall)
Race State	Finished

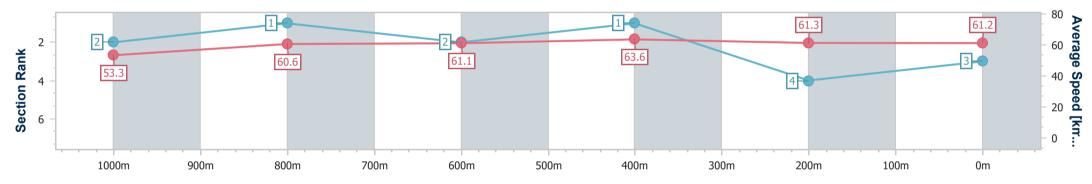
Ladbrokes Cannon Park QLD Professional

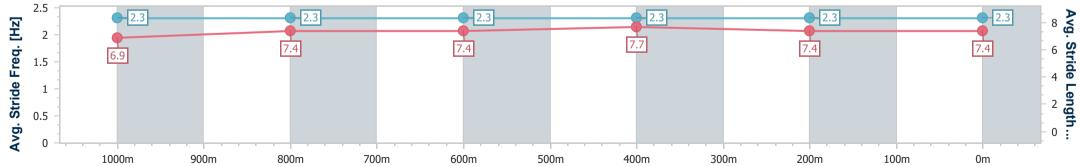
Race 1: Cairns Car Brokers Maiden Plate - 1250m



22 November 2024 - 12:56 Track Rating: Soft 5, Weather: Overcast, Rail Position: True

Section	Overall	1000m	800m	600m	400m	200m			
Section Times	1:15.02 [3] (0:16.60)	0:58.42 [2] (0:11.52)	0:46.90 [1] (0:11.83)	0:35.07 [2] (0:11.38)	0:23.69 [1] (0:11.88)	0:11.81 [4] (0:11.81)			
Average Speed [km/h]	53.3	60.6	61.1	63.6	61.3	61.2			
Top Speed [km/h]	66.8	64.4	64.9	66.4	62.8	63.1			
Avg. Dist. to Rail [m]	3.0	3.9	0.6	1.4	4.0	2.8			
Avg. Stride Freq. [Hz]	2.3	2.3	2.3	2.3	2.3	2.3			
Avg. Stride Length [m]	6.9	7.4	7.4	7.7	7.4	7.4			





Report Created: Fri 22 November 2024 13:29 GMT+10

Ranking at each section and finish 11

No data available at this section -0----

No data available NA



Page 4/8

Horse/Jockey Name	Kammerzell House	
Final Rank	4	0
Fastest Section Time (Section)	0:11.47 (600m)	
Top Speed [km/h] (Section)	65.9 (Overall)	
Race State	Finished	

Race 1: Cairns Car Brokers Maiden Plate - 1250m



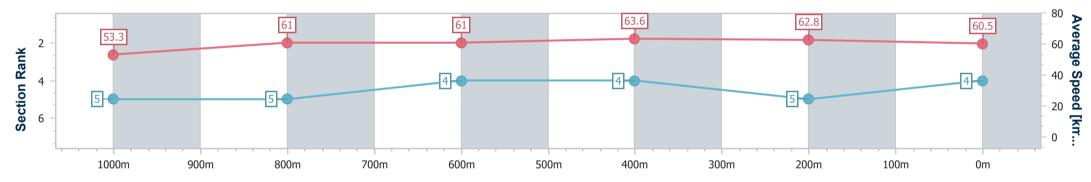
Page 5/8

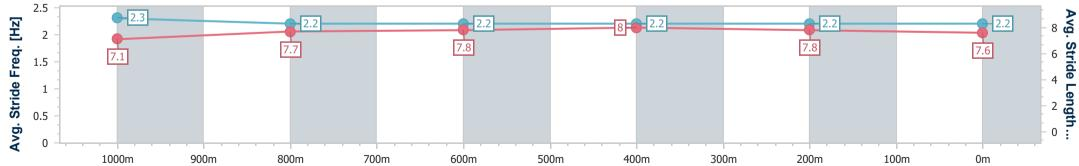
TRIPLESDATA

data processed by

22 November 2024 - 12:56 Track Rating: Soft 5, Weather: Overcast, Rail Position: True

Section	Overall	1000m	800m	600m	400m	200m				
Section Times	1:15.25 [4] (0:16.78)	0:58.47 [5] (0:11.66)	0:46.81 [5] (0:11.81)	0:35.00 [4] (0:11.47)	0:23.53 [4] (0:11.63)	0:11.90 [5] (0:11.90)				
Average Speed [km/h]	53.3	61.0	61.0	63.6	62.8	60.5				
Top Speed [km/h]	65.9	64.7	64.4	65.5	64.0	61.6				
Avg. Dist. to Rail [m]	1.2	1.8	1.7	2.0	6.4	6.9				
Avg. Stride Freq. [Hz]	2.3	2.2	2.2	2.2	2.2	2.2				
Avg. Stride Length [m]	7.1	7.7	7.8	8.0	7.8	7.6				





Report Created: Fri 22 November 2024 13:29 GMT+10

[] Ranking at each section and finish

-:--- No data available at this section

Horse/Jockey Name	Arturetta
Final Rank	5
Fastest Section Time (Section)	0:11.44 (600m)
Top Speed [km/h] (Section)	66.5 (Overall)
Race State	Finished

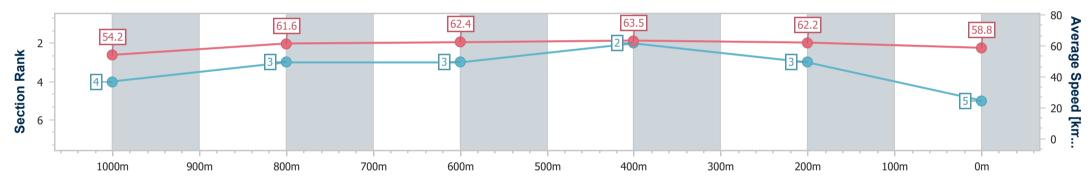
Ladbrokes Cannon Park QLD Professional

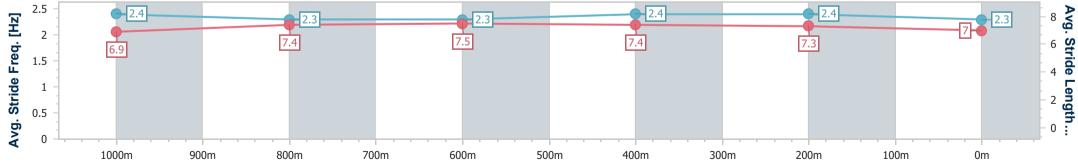
Race 1: Cairns Car Brokers Maiden Plate - 1250m



22 November 2024 - 12:56 Track Rating: Soft 5, Weather: Overcast, Rail Position: True

Section	Overall	1000m	800m	600m	400m	200m				
Section Times	1:15.45 [5] (0:16.67)	0:58.78 [4] (0:11.73)	0:47.05 [3] (0:11.55)	0:35.49 [3] (0:11.44)	0:24.03 [2] (0:11.77)	0:12.26 [3] (0:12.26)				
Average Speed [km/h]	54.2	61.6	62.4	63.5	62.2	58.8				
Top Speed [km/h]	66.5	63.8	64.3	65.6	62.7	61.3				
Avg. Dist. to Rail [m]	4.1	0.8	1.9	2.4	5.4	5.6				
Avg. Stride Freq. [Hz]	2.4	2.3	2.3	2.4	2.4	2.3				
Avg. Stride Length [m]	6.9	7.4	7.5	7.4	7.3	7.0				





Report Created: Fri 22 November 2024 13:29 GMT+10

Ranking at each section and finish 11

No data available at this section -0----

No data available NA



Page 6/8

Horse/Jockey Name	Mishani Burn
Final Rank	6
Fastest Section Time (Section)	0:11.40 (600m)
Top Speed [km/h] (Section)	65.4 (Overall)
Race State	Finished

Race 1: Cairns Car Brokers Maiden Plate - 1250m

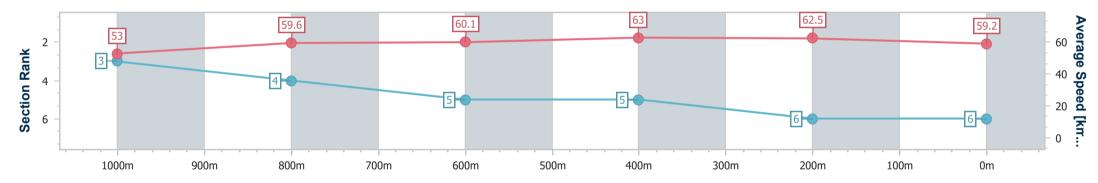


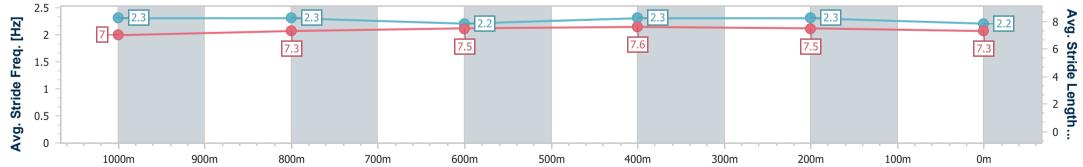
Page 7/8

data processed by

22 November 2024 - 12:56 Track Rating: Soft 5, Weather: Overcast, Rail Position: True

Section	Overall	1000m	800m	600m	400m	200m				
Section Times	1:15.53 [6] (0:16.64)	0:58.89 [3] (0:11.79)	0:47.10 [4] (0:11.97)	0:35.13 [5] (0:11.40)	0:23.73 [5] (0:11.60)	0:12.13 [6] (0:12.13)				
Average Speed [km/h]	53.0	59.6	60.1	63.0	62.5	59.2				
Top Speed [km/h]	65.4	63.4	63.5	63.7	64.0	61.1				
Avg. Dist. to Rail [m]	5.8	3.3	0.3	0.6	2.8	2.2				
Avg. Stride Freq. [Hz]	2.3	2.3	2.2	2.3	2.3	2.2				
Avg. Stride Length [m]	7.0	7.3	7.5	7.6	7.5	7.3				





Report Created: Fri 22 November 2024 13:29 GMT+10

[] Ranking at each section and finish

-:--- No data available at this section

Horse/Jockey Name	Aye Mario
Final Rank	7
Fastest Section Time (Section)	0:11.70 (1000m)
Top Speed [km/h] (Section)	65.7 (1000m)
Race State	Finished

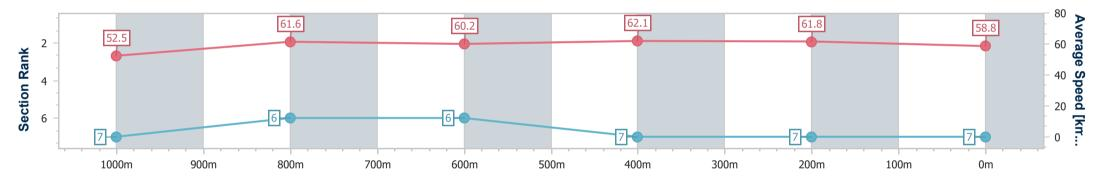
Race 1: Cairns Car Brokers Maiden Plate - 1250m

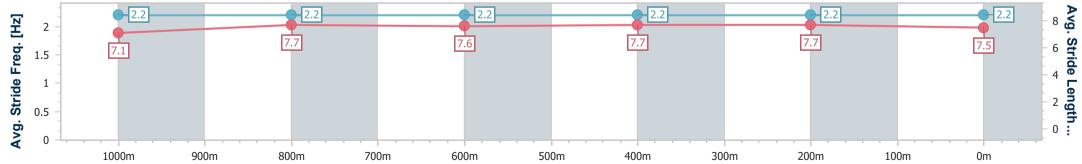


22 November 2024 - 12:56 Track Rating: Soft 5, Weather: Overcast, Rail Position: True

Section	Overall	1000m	800m	600m	400m	200m				
Section Times	1:16.54 [7] (0:17.02)	0:59.52 [7] (0:11.70)	0:47.82 [6] (0:11.94)	0:35.88 [6] (0:11.82)	0:24.06 [7] (0:11.81)	0:12.25 [7] (0:12.25)				
Average Speed [km/h]	52.5	61.6	60.2	62.1	61.8	58.8				
Top Speed [km/h]	65.6	65.7	64.1	64.0	62.7	61.7				
Avg. Dist. to Rail [m]	1.6	1.6	3.0	2.9	5.0	5.4				
Avg. Stride Freq. [Hz]	2.2	2.2	2.2	2.2	2.2	2.2				
Avg. Stride Length [m]	7.1	7.7	7.6	7.7	7.7	7.5				

RACING





Report Created: Fri 22 November 2024 13:29 GMT+10

[] Ranking at each section and finish

-:--- No data available at this section

NA No data available



Page 8/8



Race 2: My Village Bakehouse QTIS Three-Years-Old Maiden Handicap -950m 22 November 2024 - 13:31



Track Rating: Soft 5, Weather: Overcast, Rail Position: True

Section Field		5				Overall 0:54.75 (0:10.46)	800m 0:44.29 (0:10.30)	600m 0:33.99 (0:10.70)	400m 0:23.29 (0:11.28)	200m 0:12.01 (0:12.01)		Last 600m 0:33.99	
Rank	TAB	B Horse/Jockey	Barrier	Top Speed [km/h]	Fastest Section						Margin		Distance Travelled [m]
1	4	KICKAGOAL KENNY	1	71.2	0:10.30	0:54.75 [1]	0:44.29 [1]	0:33.99 [1]	0:23.29 [1]	0:12.01 [1]	0:54.75	0:33.99	
		Nathan Day		800m	800m	(0:10.46)	(0:10.30)	(0:10.70)	(0:11.28)	(0:12.01)			
2	3	SKOGAFOSS	3	70.7	0:10.35	0:54.76 [2]	0:44.01 [4]	0:33.66 [4]	0:22.81 [4]	0:11.71 [4]	0.04L	0:33.66	+4
		Jackson Murphy		800m	800m	(0:10.75)	(0:10.35)	(0:10.85)	(0:11.10)	(0:11.71)			
3	1	CORBUSIER	4	71.3	0:10.26	0:54.84 [3]	0:44.33 [2]	0:34.07 [2]	0:23.15 [2]	0:11.97 [2]	0.54L	0:34.07	+4
		Sean Cormack		800m	800m	(0:10.51)	(0:10.26)	(0:10.92)	(0:11.18)	(0:11.97)			
4	2	GOLDEN OCTAVIAN	2	71.3	0:10.31	0:55.04 [4]	0:44.38 [3]	0:34.07 [3]	0:23.24 [3]	0:12.10 [3]	1.69L	0:34.07	+2
		Ryan Wiggins		800m	800m	(0:10.66)	(0:10.31)	(0:10.83)	(0:11.14)	(0:12.10)			
5	5	TRUSTING STAR	5	69.2	0:10.61	0:55.54 [5]	0:44.64 [5]	0:34.03 [6]	0:23.22 [6]	0:11.91 [6]	4.65L	0:34.03	+0
		Isabella Teh		800m	800m	(0:10.90)	(0:10.61)	(0:10.81)	(0:11.31)	(0:11.91)			
6	6	LOVE 'N' VISION	6	70.6	0:10.42	0:55.65 [6]	0:44.57 [6]	0:34.15 [5]	0:23.36 [5]	0:12.06 [5]	5.33L	0:34.15	+4
		Amanda Thomson		600m	800m	(0:11.08)	(0:10.42)	(0:10.79)	(0:11.30)	(0:12.06)			

Report Created: Fri 22 November 2024 13:57 GMT (Note: Timing is based on position data)

- [] Ranking at each section and finish
- -:--- No data available at this section

NA No data available

SCN Saddle cloth number

DNF Did not finish

DNT Did not track



Page 1/7

1	

Horse/Jockey Name	Kickagoal Kenny
Final Rank	1
Fastest Section Time (Section)	0:10.30 (800m)
Top Speed [km/h] (Section)	71.2 (800m)
Race State	Finished

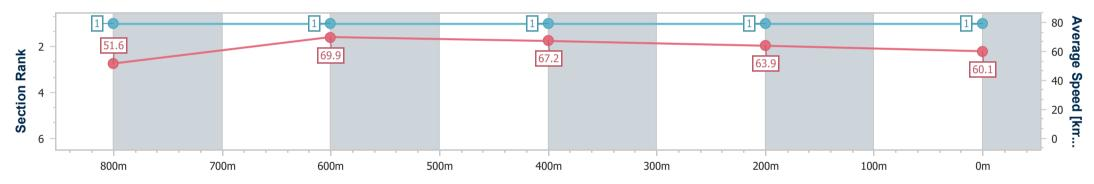


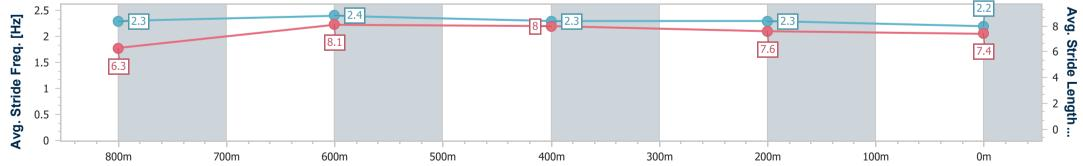
Ladbrokes Cannon Park QLD Professional Race 2: My Village Bakehouse QTIS Three-Years-Old Maiden Handicap - 950m 22 November 2024 - 13:31



Track Rating: Soft 5, Weather: Overcast, Rail Position: True

Sec	tion	Overall	800m	600m	400m	200m
Section	n Times	0:54.75 [1] (0:10.46)	0:44.29 [1] (0:10.30)	0:33.99 [1] (0:10.70)	0:23.29 [1] (0:11.28)	0:12.01 [1] (0:12.01)
Average Sp	beed [km/h]	51.6	69.9	67.2	63.9	60.1
Top Spee	ed [km/h]	70.1	71.2	69.1	65.4	63.5
Avg. Dist.	to Rail [m]	1.3	1.6	0.6	2.2	3.8
Avg. Stride	Freq. [Hz]	2.3	2.4	2.3	2.3	2.2
Avg. Stride	Length [m]	6.3	8.1	8.0	7.6	7.4





Report Created: Fri 22 November 2024 13:57 GMT+10

[] Ranking at each section and finish

No data available at this section -0----

No data available NA



Page 2/7

1	

Horse/Jockey Name	Skogafoss
Final Rank	2
Fastest Section Time (Section)	0:10.35 (800m)
Top Speed [km/h] (Section)	70.7 (800m)
Race State	Finished

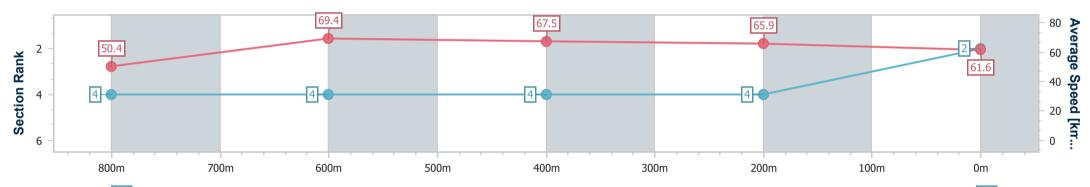


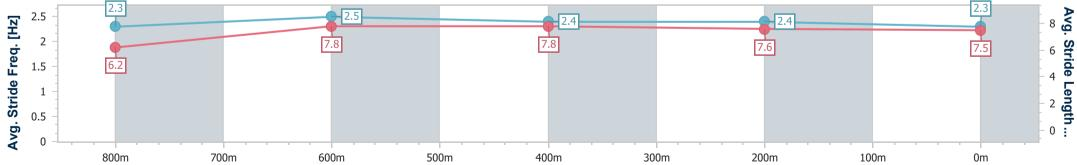
Ladbrokes Cannon Park QLD Professional Race 2: My Village Bakehouse QTIS Three-Years-Old Maiden Handicap - 950m 22 November 2024 - 13:31



Track Rating: Soft 5, Weather: Overcast, Rail Position: True

Section	Overall	800m	600m	400m	200m			
Section Times	0:54.76 [2] (0:10.75)	0:44.01 [4] (0:10.35)	0:33.66 [4] (0:10.85)	0:22.81 [4] (0:11.10)	0:11.71 [4] (0:11.71)			
Average Speed [km/h]	50.4	69.4	67.5	65.9	61.6			
Top Speed [km/h]	68.5	70.7	70.1	66.9	64.2			
Avg. Dist. to Rail [m]	0.7	1.3	2.3	6.2	9.1			
Avg. Stride Freq. [Hz]	2.3	2.5	2.4	2.4	2.3			
Avg. Stride Length [m]	6.2	7.8	7.8	7.6	7.5			





Report Created: Fri 22 November 2024 13:57 GMT+10

[] Ranking at each section and finish

No data available at this section -0----

No data available NA



Page 3/7

Т

Corbusier
3
0:10.26 (800m)
71.3 (800m)
Finished



Ladbrokes Cannon Park QLD Professional Race 2: My Village Bakehouse QTIS Three-Years-Old Maiden Handicap - 950m 22 November 2024 - 13:31

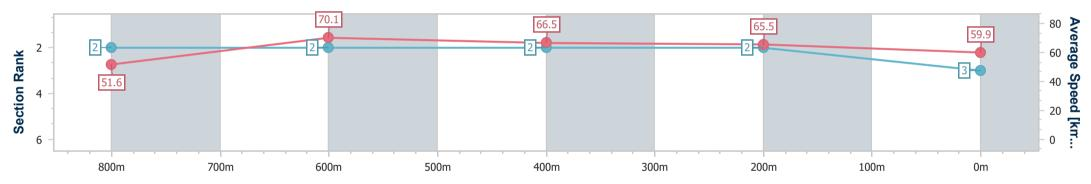


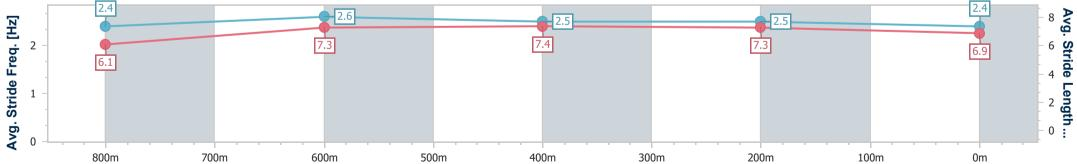
Page 4/7

data processed by

Track Rating: Soft 5, Weather: Overcast, Rail Position: True

Section	Overall	800m	600m	400m	200m				
Section Times	0:54.84 [3] (0:10.51)	0:44.33 [2] (0:10.26)	0:34.07 [2] (0:10.92)	0:23.15 [2] (0:11.18)	0:11.97 [2] (0:11.97)				
Average Speed [km/h]	51.6	70.1	66.5	65.5	59.9				
Top Speed [km/h]	69.7	71.3	68.8	67.0	63.8				
Avg. Dist. to Rail [m]	3.3	0.6	1.7	5.5	7.3				
Avg. Stride Freq. [Hz]	2.4	2.6	2.5	2.5	2.4				
Avg. Stride Length [m]	6.1	7.3	7.4	7.3	6.9				





Report Created: Fri 22 November 2024 13:57 GMT+10

[] Ranking at each section and finish

-:--- No data available at this section

Horse/Jockey Name	Golden Octavian
Final Rank	4
Fastest Section Time (Section)	0:10.31 (800m)
Top Speed [km/h] (Section)	71.3 (800m)
Race State	Finished

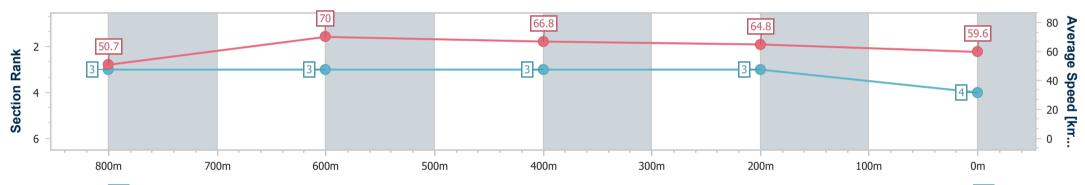


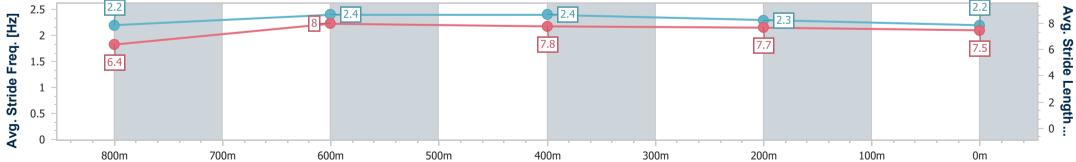
Ladbrokes Cannon Park QLD Professional Race 2: My Village Bakehouse QTIS Three-Years-Old Maiden Handicap - 950m 22 November 2024 - 13:31



Track Rating: Soft 5, Weather: Overcast, Rail Position: True

Section	Overall	800m	600m	400m	200m				
Section Times	0:55.04 [4] (0:10.66)	0:44.38 [3] (0:10.31)	0:34.07 [3] (0:10.83)	0:23.24 [3] (0:11.14)	0:12.10 [3] (0:12.10)				
Average Speed [km/h]	50.7	70.0	66.8	64.8	59.6				
Top Speed [km/h]	68.7	71.3	70.0	66.4	63.0				
Avg. Dist. to Rail [m]	3.1	0.8	0.9	3.1	4.4				
Avg. Stride Freq. [Hz]	2.2	2.4	2.4	2.3	2.2				
Avg. Stride Length [m]	6.4	8.0	7.8	7.7	7.5				





Report Created: Fri 22 November 2024 13:57 GMT+10

[] Ranking at each section and finish

No data available at this section -0----

No data available NA



Page 5/7

Horse/Jockey Name	Trusting Star
Final Rank	5
Fastest Section Time (Section)	0:10.61 (800m)
Top Speed [km/h] (Section)	69.2 (800m)
Race State	Finished

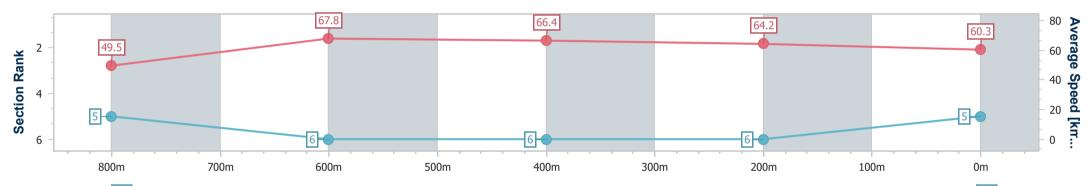


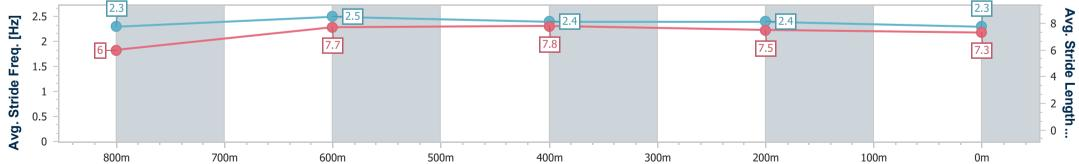
Ladbrokes Cannon Park QLD Professional Race 2: My Village Bakehouse QTIS Three-Years-Old Maiden Handicap - 950m 22 November 2024 - 13:31



Track Rating: Soft 5, Weather: Overcast, Rail Position: True

Section	Overall	800m	600m	400m	200m				
Section Times	0:55.54 [5] (0:10.90)	0:44.64 [5] (0:10.61)	0:34.03 [6] (0:10.81)	0:23.22 [6] (0:11.31)	0:11.91 [6] (0:11.91)				
Average Speed [km/h]	49.5	67.8	66.4	64.2	60.3				
Top Speed [km/h]	66.9	69.2	68.8	66.0	62.9				
Avg. Dist. to Rail [m]	4.9	1.1	1.7	4.2	6.5				
Avg. Stride Freq. [Hz]	2.3	2.5	2.4	2.4	2.3				
Avg. Stride Length [m]	6.0	7.7	7.8	7.5	7.3				





Report Created: Fri 22 November 2024 13:57 GMT+10

[] Ranking at each section and finish

No data available at this section -0----

No data available NA



Page 6/7

Horse/Jockey Name	Love 'N' Vision
Final Rank	6
Fastest Section Time (Section)	0:10.42 (800m)
Top Speed [km/h] (Section)	70.6 (600m)
Race State	Finished



Ladbrokes Cannon Park QLD Professional Race 2: My Village Bakehouse QTIS Three-Years-Old Maiden Handicap - 950m 22 November 2024 - 13:31

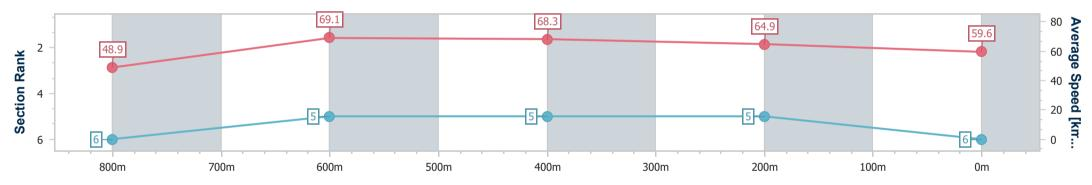


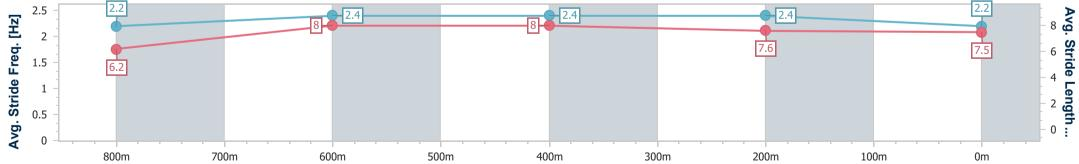
Page 7/7

data processed by

Track Rating: Soft 5, Weather: Overcast, Rail Position: True

Section	Overall	800m	600m	400m	200m
Section Times	0:55.65 [6] (0:11.08)	0:44.57 [6] (0:10.42)	0:34.15 [5] (0:10.79)	0:23.36 [5] (0:11.30)	0:12.06 [5] (0:12.06)
Average Speed [km/h]	48.9	69.1	68.3	64.9	59.6
Top Speed [km/h]	67.6	70.4	70.6	67.3	62.5
Avg. Dist. to Rail [m]	8.0	3.8	4.0	7.1	9.4
Avg. Stride Freq. [Hz]	2.2	2.4	2.4	2.4	2.2
Avg. Stride Length [m]	6.2	8.0	8.0	7.6	7.5





Report Created: Fri 22 November 2024 13:57 GMT+10

[] Ranking at each section and finish

No data available at this section -0----

No data available NA



Race 3: David Galloway-Penney – Champions In Real Estate OPEN Handicap - 950m 22 November 2024 - 14:06



Track Rating: Soft 5, Weather: Overcast, Rail Position: True

Sectio Field						Overall 0:54.07 (0:10.20)	800m 0:43.87 (0:10.29)	600m 0:33.58 (0:10.82)	400m 0:22.76 (0:10.98)	200m 0:11.78 (0:11.78)		Last 600m 0:33.58	
Rank	TAB	Horse/Jockey	Barrier	Top Speed [km/h]	Fastest Section						Margin		Distance Travelled [m]
1	7	BAKERSFIELD	8	71.8	0:10.24	0:54.07 [1]	0:43.83 [2]	0:33.58 [1]	0:22.76 [1]	0:11.78 [1]	0:54.07	0:33.58	
		Sean Cormack		800m	Overall	(0:10.24)	(0:10.25)	(0:10.82)	(0:10.98)	(0:11.78)			
2	1	BOLD TYPE	7	70.2	0:10.48	0:54.27 [2]	0:43.63 [5]	0:33.15 [5]	0:22.52 [4]	0:11.59 [3]	1.17L	0:33.15	+5
		Ryan Wiggins		800m	800m	(0:10.64)	(0:10.48)	(0:10.63)	(0:10.93)	(0:11.59)			
3	3	BLUE KENTUCKY MOON	5	69.7	0:10.20	0:54.41 [3]	0:44.21 [1]	0:33.72 [2]	0:22.91 [2]	0:11.84 [2]	1.97L	0:33.72	+0
		Lacey Morrison		Overall	Overall	(0:10.20)	(0:10.49)	(0:10.81)	(0:11.07)	(0:11.84)			
4	6	ZI WIN	3	68.9	0:10.41	0:54.45 [4]	0:44.04 [4]	0:33.47 [4]	0:22.81 [3]	0:11.67 [4]	2.22L	0:33.47	+0
		Jackson Murphy		800m	Overall	(0:10.41)	(0:10.57)	(0:10.66)	(0:11.14)	(0:11.67)			
5	5	FODOR	2	69.1	0:10.51	0:54.74 [5]	0:44.06 [6]	0:33.55 [6]	0:22.88 [5]	0:11.74 [5]	3.92L	0:33.55	-2
		Nathan Thomas		800m	800m	(0:10.68)	(0:10.51)	(0:10.67)	(0:11.14)	(0:11.74)			
6	8	TAORMINA RHYTHM	6	68.7	0:10.25	0:55.68 [6]	0:45.43 [3]	0:34.87 [3]	0:23.72 [6]	0:12.13 [6]	9.47L	0:34.87	+3
		Michael Murphy		Overall	Overall	(0:10.25)	(0:10.56)	(0:11.15)	(0:11.59)	(0:12.13)			
7	4	INDICTMENT	4	66.5	0:10.76	0:56.53 [7]	0:45.77 [7]	0:34.88 [7]	0:23.58 [7]	0:11.64 [7]	14.49L	0:34.88	+2
		Nathan Day		800m	Overall	(0:10.76)	(0:10.89)	(0:11.30)	(0:11.94)	(0:11.64)			

Scratched: Battle Cry (#2)

Report Created: Fri 22 November 2024 14:32 GMT (Note: Timing is based on position data)

[] Ranking at each section and finish

-:--.- No data available at this section

NA No data available

SCN Saddle cloth number

DNF Did not finish

DNT Did not track



Page 1/8

Horse/Jockey Name	Bakersfield
Final Rank	1
Fastest Section Time (Section)	0:10.24 (Overall)
Top Speed [km/h] (Section)	71.8 (800m)
Race State	Finished



Ladbrokes Cannon Park QLD Professional Race 3: David Galloway-Penney – Champions In Real Estate OPEN Handicap - 950m 22 November 2024 - 14:06



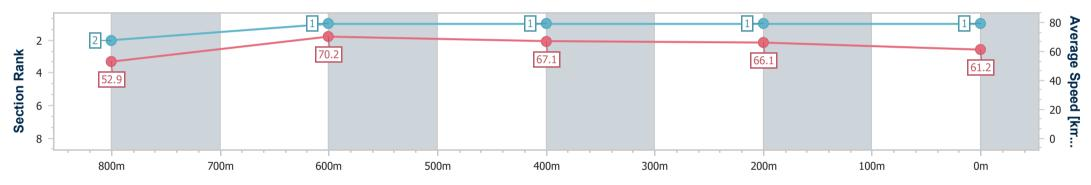
Page 2/8

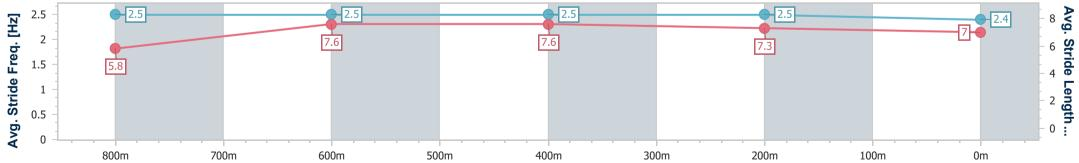
TRIPLESDATA

Track Rating: Soft 5, Weather: Overcast, Rail Position: True

data processed by

Section	Overall	800m	600m	400m	200m				
Section Times	0:54.07 [1] (0:10.24)	0:43.83 [2] (0:10.25)	0:33.58 [1] (0:10.82)	0:22.76 [1] (0:10.98)	0:11.78 [1] (0:11.78)				
Average Speed [km/h]	52.9	70.2	67.1	66.1	61.2				
Top Speed [km/h]	71.6	71.8	68.6	66.5	64.3				
Avg. Dist. to Rail [m]	8.7	3.8	1.6	2.4	3.6				
Avg. Stride Freq. [Hz]	2.5	2.5	2.5	2.5	2.4				
Avg. Stride Length [m]	5.8	7.6	7.6	7.3	7.0				





Report Created: Fri 22 November 2024 14:32 GMT+10

[] Ranking at each section and finish

No data available at this section -0----

No data available NA

1	

Bold Type
2
0:10.48 (800m)
70.2 (800m)
Finished

Ladbrokes Cannon Park QLD Professional Race 3: David Galloway-Penney – Champions In Real Estate **OPEN Handicap - 950m** 22 November 2024 - 14:06



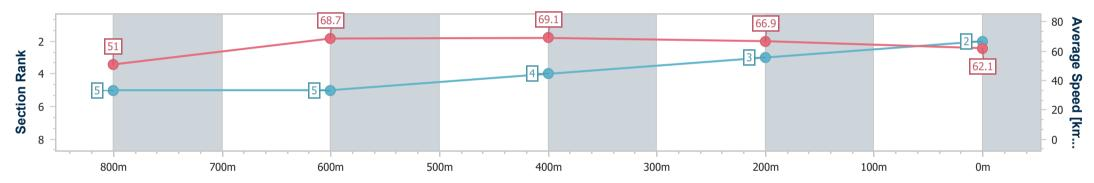
Page 3/8

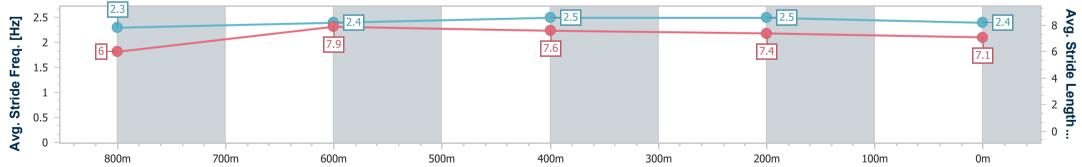
TRIPLESDATA

data processed by

Track Rating: Soft 5, Weather: Overcast, Rail Position: True

Section	Overall	800m	600m	400m	200m				
Section Times	0:54.27 [2] (0:10.64)	0:43.63 [5] (0:10.48)	0:33.15 [5] (0:10.63)	0:22.52 [4] (0:10.93)	0:11.59 [3] (0:11.59)				
Average Speed [km/h]	51.0	68.7	69.1	66.9	62.1				
Top Speed [km/h]	68.4	70.2	70.1	67.9	66.3				
Avg. Dist. to Rail [m]	4.6	1.1	3.4	4.9	4.1				
Avg. Stride Freq. [Hz]	2.3	2.4	2.5	2.5	2.4				
Avg. Stride Length [m]	6.0	7.9	7.6	7.4	7.1				





Report Created: Fri 22 November 2024 14:32 GMT+10

[] Ranking at each section and finish

No data available at this section -0----

No data available NA

Horse/Jockey Name	Blue Kentucky Moon
Final Rank	3
Fastest Section Time (Section)	0:10.20 (Overall)
Top Speed [km/h] (Section)	69.7 (Overall)
Race State	Finished



Ladbrokes Cannon Park QLD Professional Race 3: David Galloway-Penney – Champions In Real Estate OPEN Handicap - 950m 22 November 2024 - 14:06



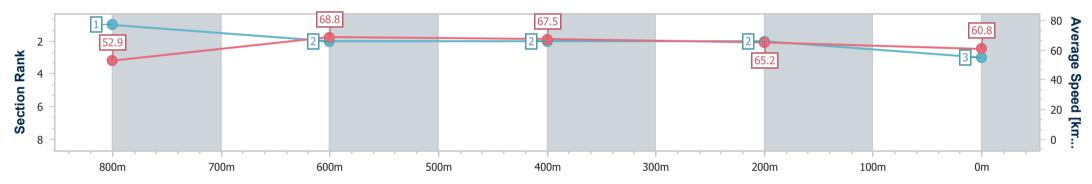
Page 4/8

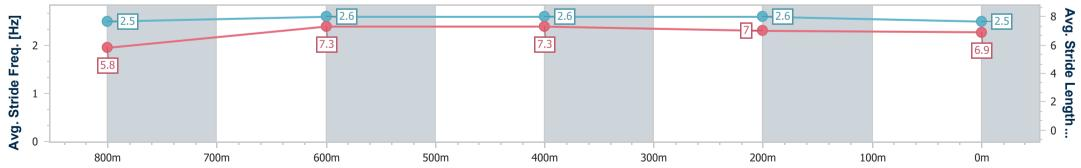
TRIPLESDATA

Track Rating: Soft 5, Weather: Overcast, Rail Position: True

data processed by

Section	Overall	800m	600m	400m	200m
Section Times	0:54.41 [3] (0:10.20)	0:44.21 [1] (0:10.49)	0:33.72 [2] (0:10.81)	0:22.91 [2] (0:11.07)	0:11.84 [2] (0:11.84)
Average Speed [km/h]	52.9	68.8	67.5	65.2	60.8
Top Speed [km/h]	69.7	69.5	68.8	66.3	64.7
Avg. Dist. to Rail [m]	5.7	3.0	2.2	2.3	1.9
Avg. Stride Freq. [Hz]	2.5	2.6	2.6	2.6	2.5
Avg. Stride Length [m]	5.8	7.3	7.3	7.0	6.9





Report Created: Fri 22 November 2024 14:32 GMT+10

[] Ranking at each section and finish

-:--- No data available at this section

Horse/Jockey Name	Zi Win
Final Rank	4
Fastest Section Time (Section)	0:10.41 (Overall)
Top Speed [km/h] (Section)	68.9 (800m)
Race State	Finished



Ladbrokes Cannon Park QLD Professional Race 3: David Galloway-Penney – Champions In Real Estate **OPEN Handicap - 950m** 22 November 2024 - 14:06



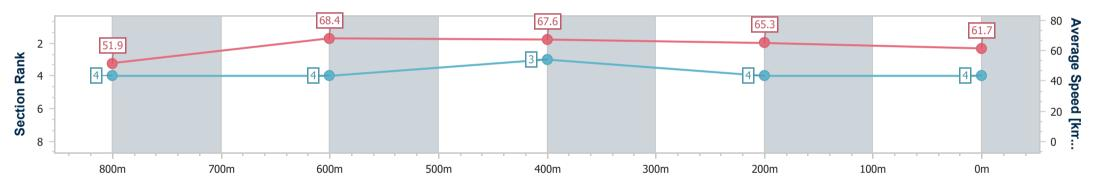
Page 5/8

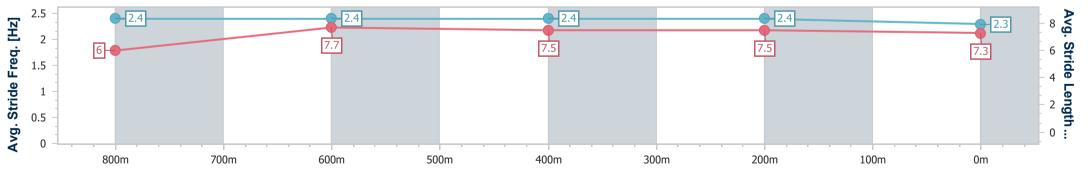
TRIPLESDATA

data processed by

Track Rating: Soft 5, Weather: Overcast, Rail Position: True

Section	Overall	800m	600m	400m	200m				
Section Times	0:54.45 [4] (0:10.41)	0:44.04 [4] (0:10.57)	0:33.47 [4] (0:10.66)	0:22.81 [3] (0:11.14)	0:11.67 [4] (0:11.67)				
Average Speed [km/h]	51.9	68.4	67.6	65.3	61.7				
Top Speed [km/h]	67.3	68.9	68.8	66.4	63.6				
Avg. Dist. to Rail [m]	1.7	1.0	0.8	5.3	8.4				
Avg. Stride Freq. [Hz]	2.4	2.4	2.4	2.4	2.3				
Avg. Stride Length [m]	6.0	7.7	7.5	7.5	7.3				





Report Created: Fri 22 November 2024 14:32 GMT+10

[] Ranking at each section and finish

No data available at this section -0----

No data available NA

'	

Т

Fodor
5
0:10.51 (800m)
69.1 (800m)
Finished



Ladbrokes Cannon Park QLD Professional Race 3: David Galloway-Penney – Champions In Real Estate OPEN Handicap - 950m 22 November 2024 - 14:06

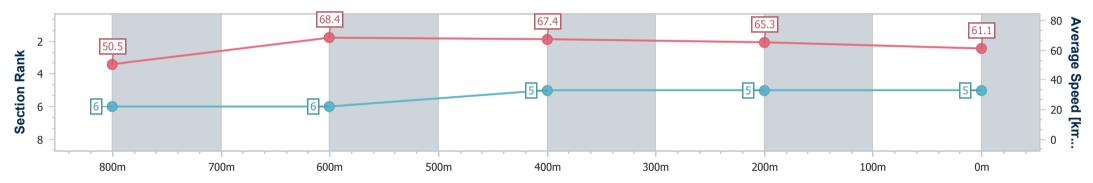


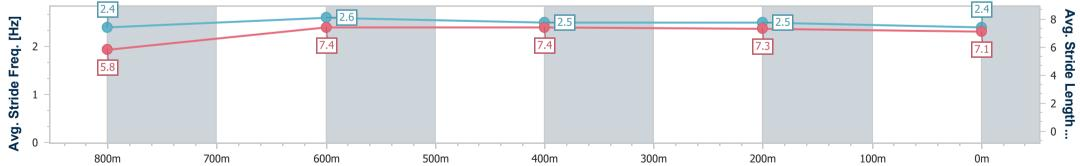
Page 6/8

data processed by

Track Rating: Soft 5, Weather: Overcast, Rail Position: True

Section	Overall	800m	600m	400m	200m
Section Times	0:54.74 [5] (0:10.68)	0:44.06 [6] (0:10.51)	0:33.55 [6] (0:10.67)	0:22.88 [5] (0:11.14)	0:11.74 [5] (0:11.74)
Average Speed [km/h]	50.5	68.4	67.4	65.3	61.1
Top Speed [km/h]	68.2	69.1	69.0	65.9	64.4
Avg. Dist. to Rail [m]	1.2	1.3	1.4	4.8	6.3
Avg. Stride Freq. [Hz]	2.4	2.6	2.5	2.5	2.4
Avg. Stride Length [m]	5.8	7.4	7.4	7.3	7.1





Report Created: Fri 22 November 2024 14:32 GMT+10

[] Ranking at each section and finish

-:--- No data available at this section

Horse/Jockey Name	Taormina Rhythm
Final Rank	6
Fastest Section Time (Section)	0:10.25 (Overall)
Top Speed [km/h] (Section)	68.7 (Overall)
Race State	Finished

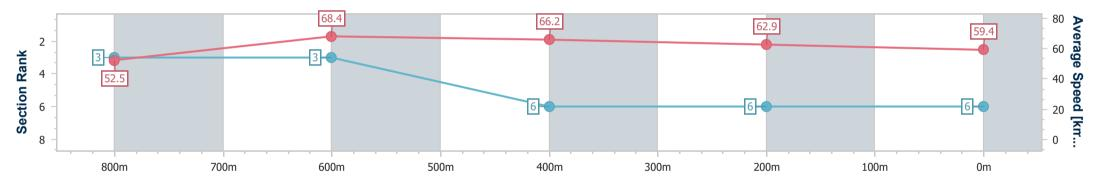


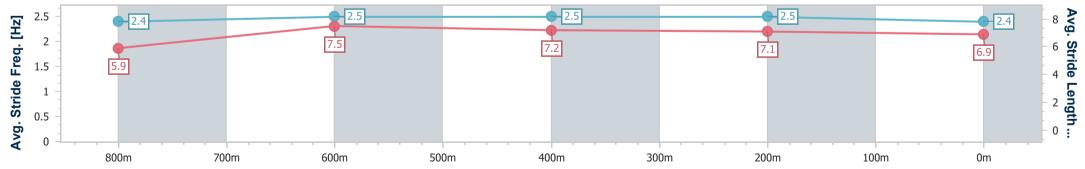
Ladbrokes Cannon Park QLD Professional Race 3: David Galloway-Penney – Champions In Real Estate OPEN Handicap - 950m 22 November 2024 - 14:06



Track Rating: Soft 5, Weather: Overcast, Rail Position: True

Section	Overall	800m	600m	400m	200m				
Section Times	0:55.68 [6] (0:10.25)	0:45.43 [3] (0:10.56)	0:34.87 [3] (0:11.15)	0:23.72 [6] (0:11.59)	0:12.13 [6] (0:12.13)				
Average Speed [km/h]	52.5	68.4	66.2	62.9	59.4				
Top Speed [km/h]	68.7	68.6	68.3	65.2	62.9				
Avg. Dist. to Rail [m]	5.3	1.6	3.9	5.8	6.0				
Avg. Stride Freq. [Hz]	2.4	2.5	2.5	2.5	2.4				
Avg. Stride Length [m]	5.9	7.5	7.2	7.1	6.9				





Report Created: Fri 22 November 2024 14:32 GMT+10

[] Ranking at each section and finish

No data available at this section -0----

No data available NA



Page 7/8

'	

Horse/Jockey Name	Indictment
Final Rank	7
Fastest Section Time (Section)	0:10.76 (Overall)
Top Speed [km/h] (Section)	66.5 (800m)
Race State	Finished



Ladbrokes Cannon Park QLD Professional Race 3: David Galloway-Penney – Champions In Real Estate **OPEN Handicap - 950m** 22 November 2024 - 14:06



Page 8/8

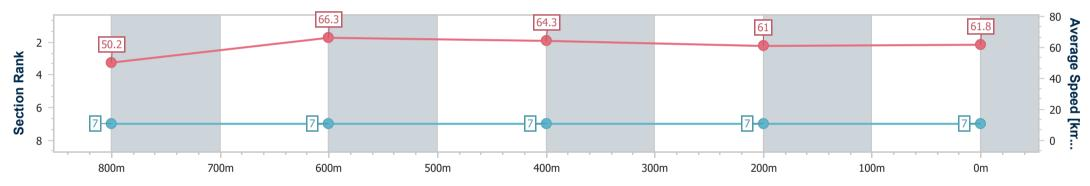
TRIPLESDATA

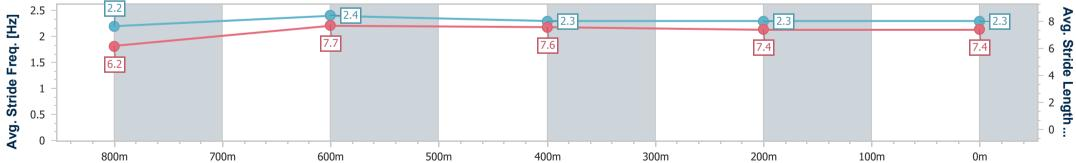
Track Rating: Soft 5, Weather: Overcast, Rail Position: True

data processed by

(711)

Section	Overall	800m	600m	400m	200m
Section Times	0:56.53 [7] (0:10.76)	0:45.77 [7] (0:10.89)	0:34.88 [7] (0:11.30)	0:23.58 [7] (0:11.94)	0:11.64 [7] (0:11.64)
Average Speed [km/h]	50.2	66.3	64.3	61.0	61.8
Top Speed [km/h]	66.1	66.5	65.5	63.2	63.7
Avg. Dist. to Rail [m]	4.0	2.7	1.9	5.2	8.1
Avg. Stride Freq. [Hz]	2.2	2.4	2.3	2.3	2.3
Avg. Stride Length [m]	6.2	7.7	7.6	7.4	7.4





Report Created: Fri 22 November 2024 14:32 GMT+10

[] Ranking at each section and finish

No data available at this section -0----

No data available NA



Race 4: Preston Law BENCHMARK 65 Handicap - 1400m

22 November 2024 - 14:43



Track Rating: Soft 5, Weather: Overcast, Rail Position: True

Sectio Field						Overall 1:24.42 (0:14.36)	1200m 1:10.06 (0:11.17)	1000m 0:58.89 (0:11.90)	800m 0:46.99 (0:12.07)	600m 0:34.92 (0:12.13)	400m 0:22.79 (0:11.25)	Last 600m 0:34.92	
Rank	TAB	Horse/Jockey	Barrier	Top Speed [km/h]	Fastest Section								Distance Travelled [m]
1	2	LIDDER VALLEY	4	66.5	0:11.22	1:24.42 [1]	1:09.62 [5]	0:58.55 [5]	0:46.47 [5]	0:34.47 [5]	0:22.79 [1]	0:34.47	
		Sean Cormack		Overall	1200m	(0:14.80)	(0:11.22)	(0:12.08)	(0:12.00)	(0:11.68)	(0:11.25)		
2	5	BRAVE AGENDA	1	68.0	0:11.17	1:24.96 [2]	1:10.60 [1]	0:59.43 [1]	0:47.40 [2]	0:35.28 [2]	0:23.10 [4]	0:35.28	-6
		Adam Sewell		Overall	1200m	(0:14.36)	(0:11.17)	(0:12.03)	(0:12.12)	(0:12.18)	(0:11.54)		
3	4	SEALION	2	66.4	0:11.17	1:25.13 [3]	1:10.62 [2]	0:59.45 [3]	0:47.45 [3]	0:35.41 [3]	0:23.38 [3]	0:35.41	-3
		Nathan Thomas		Overall	1200m	(0:14.51)	(0:11.17)	(0:12.00)	(0:12.04)	(0:12.03)	(0:11.45)		
4	1	BOLD FEELING	7	67.5	0:10.86	1:25.54 [4]	1:10.79 [4]	0:59.93 [2]	0:48.11 [1]	0:36.04 [1]	0:23.80 [2]	0:36.04	-4
		Nathan Day		1200m	1200m	(0:14.75)	(0:10.86)	(0:11.82)	(0:12.07)	(0:12.24)	(0:11.56)		
5	3	ALWAYS WRITTEN OFF	3	65.5	0:11.18	1:26.15 [5]	1:11.46 [3]	1:00.28 [4]	0:48.32 [4]	0:36.23 [4]	0:24.07 [6]	0:36.23	-4
		Scott Sheargold		Overall	1200m	(0:14.69)	(0:11.18)	(0:11.96)	(0:12.09)	(0:12.16)	(0:11.78)		
6	7	FERUS	6	68.2	0:11.18	1:26.21 [6]	1:11.41 [6]	1:00.23 [6]	0:48.16 [6]	0:36.12 [6]	0:24.16 [5]	0:36.12	-3
		Pietro Romeo		Overall	1200m	(0:14.80)	(0:11.18)	(0:12.07)	(0:12.04)	(0:11.96)	(0:11.68)		

Scratched: Mirror Illusion (#6)

Report Created: Fri 22 November 2024 15:42 GMT (Note: Timing is based on position data)

- [] Ranking at each section and finish
- No data available at this section -0-----

No data available NA

SCN Saddle cloth number DNF Did not finish

DNT

Did not track



Page 1/8



Race 4: Preston Law BENCHMARK 65 Handicap - 1400m

22 November 2024 - 14:43



Track Rating: Soft 5, Weather: Overcast, Rail Position: True

Sectio Field						200m 0:11.54 (0:11.54)			Last 600m 0:34.92	
Rank	TAB	Horse/Jockey	Barrier	Top Speed [km/h]	Fastest Section		Margin			Distance Travelled [m]
1	2	LIDDER VALLEY	4	66.5	0:11.22	0:11.54 [1]	1:24.42		0:34.47	
		Sean Cormack		Overall	1200m	(0:11.54)				
2	5	BRAVE AGENDA	1	68.0	0:11.17	0:11.56 [4]	3.18L		0:35.28	-6
		Adam Sewell		Overall	1200m	(0:11.56)				
3	4	SEALION	2	66.4	0:11.17	0:11.93 [2]	4.14L		0:35.41	-3
		Nathan Thomas		Overall	1200m	(0:11.93)				
4	1	BOLD FEELING	7	67.5	0:10.86	0:12.24 [3]	6.58L		0:36.04	-4
		Nathan Day		1200m	1200m	(0:12.24)				
5	3	ALWAYS WRITTEN OFF	3	65.5	0:11.18	0:12.29 [6]	10.15L		0:36.23	-4
		Scott Sheargold		Overall	1200m	(0:12.29)				
6	7	FERUS	6	68.2	0:11.18	0:12.48 [5]	10.5L		0:36.12	-3
		Pietro Romeo		Overall	1200m	(0:12.48)				

Scratched: Mirror Illusion (#6)

Report Created: Fri 22 November 2024 15:42 GMT (Note: Timing is based on position data)

- [] Ranking at each section and finish
- -:--- No data available at this section

NA No data available

SCN Saddle cloth number DNF Did not finish

DNT Did not track



Page 2/8

Horse/Jockey Name	Lidder Valley
Final Rank	1
Fastest Section Time (Section)	0:11.22 (1200m)
Top Speed [km/h] (Section)	66.5 (Overall)
Race State	Finished

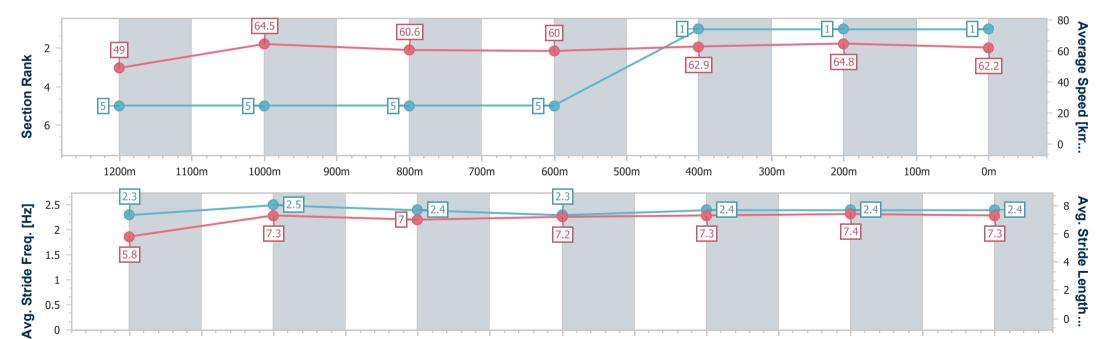
Ladbrokes Cannon Park QLD Professional

Race 4: Preston Law BENCHMARK 65 Handicap - 1400m



22 November 2024 - 14:43 Track Rating: Soft 5, Weather: Overcast, Rail Position: True

Section	Overall	1200m	1000m	800m	600m	400m	200m
Section Times	1:24.42 [1] (0:14.80)	1:09.62 [5] (0:11.22)	0:58.55 [5] (0:12.08)	0:46.47 [5] (0:12.00)	0:34.47 [5] (0:11.68)	0:22.79 [1] (0:11.25)	0:11.54 [1] (0:11.54)
Average Speed [km/h]	49.0	64.5	60.6	60.0	62.9	64.8	62.2
Top Speed [km/h]	66.5	66.1	64.0	61.2	65.1	66.1	64.5
Avg. Dist. to Rail [m]	2.3	0.9	3.3	2.9	2.7	5.6	5.5
Avg. Stride Freq. [Hz]	2.3	2.5	2.4	2.3	2.4	2.4	2.4
Avg. Stride Length [m]	5.8	7.3	7.0	7.2	7.3	7.4	7.3



600m

500m

400m

300m

200m

Report Created: Fri 22 November 2024 15:42 GMT+10

1100m

1000m

900m

800m

700m

[] Ranking at each section and finish

No data available at this section -0----

1200m

No data available NA

0.5 0



0m

Page 3/8

100m

Horse/Jockey Name	Brave Agenda
Final Rank	2
Fastest Section Time (Section)	0:11.17 (1200m)
Top Speed [km/h] (Section)	68.0 (Overall)
Race State	Finished

Ladbrokes Cannon Park QLD Professional

Race 4: Preston Law BENCHMARK 65 Handicap - 1400m



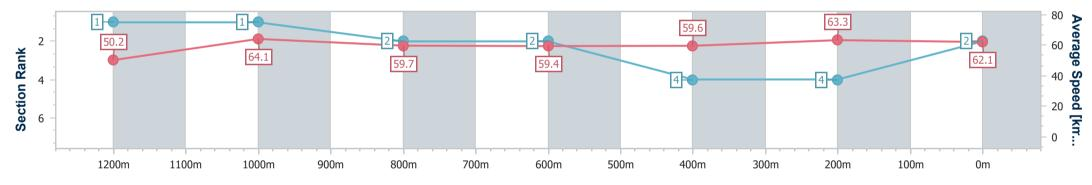
Page 4/8

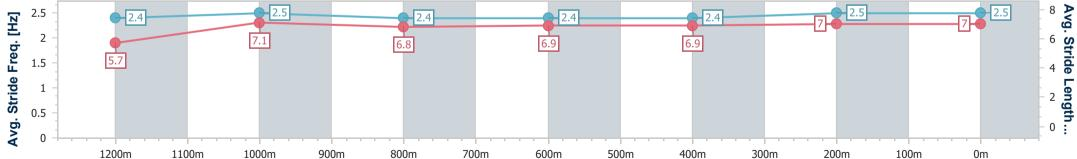
22 November 2024 - 14:43 Track Rating: Soft 5, Weather: Overcast, Rail Position: True

data processed by

Section	Overall	1200m	1000m	800m	600m	400m	200m	
Section Times	1:24.96 [2] (0:14.36)	1:10.60 [1] (0:11.17)	0:59.43 [1] (0:12.03)	0:47.40 [2] (0:12.12)	0:35.28 [2] (0:12.18)	0:23.10 [4] (0:11.54)	0:11.56 [4] (0:11.56)	
Average Speed [km/h]	50.2	64.1	59.7	59.4	59.6	63.3	62.1	
Top Speed [km/h]	68.0	66.7	62.7	60.0	62.4	64.9	64.7	
Avg. Dist. to Rail [m]	4.5	2.3	0.9	0.7	1.3	5.0	6.2	
Avg. Stride Freq. [Hz]	2.4	2.5	2.4	2.4	2.4	2.5	2.5	
Avg. Stride Length [m]	5.7	7.1	6.8	6.9	6.9	7.0	7.0	

RACING





Report Created: Fri 22 November 2024 15:42 GMT+10

[] Ranking at each section and finish

No data available at this section -0----

No data available NA

Horse/Jockey Name	Sealion
Final Rank	3
Fastest Section Time (Section)	0:11.17 (1200m)
Top Speed [km/h] (Section)	66.4 (Overall)
Race State	Finished

Ladbrokes Cannon Park QLD Professional

Race 4: Preston Law BENCHMARK 65 Handicap - 1400m



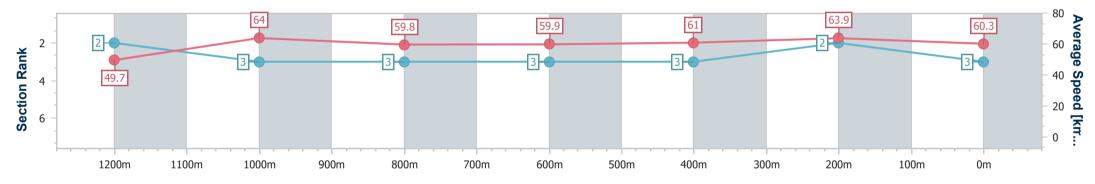
Page 5/8

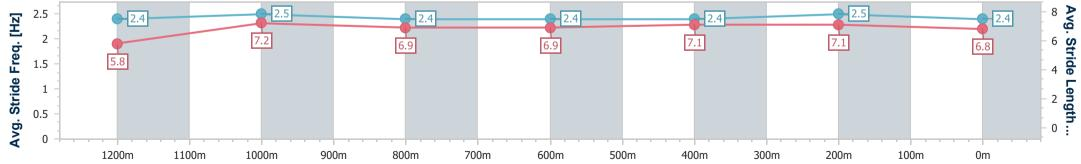
data processed by

22 November 2024 - 14:43 Track Rating: Soft 5, Weather: Overcast, Rail Position: True

Section	Overall	1200m	1000m	800m	600m	400m	200m			
Section Times	1:25.13 [3] (0:14.51)	1:10.62 [2] (0:11.17)	0:59.45 [3] (0:12.00)	0:47.45 [3] (0:12.04)	0:35.41 [3] (0:12.03)	0:23.38 [3] (0:11.45)	0:11.93 [2] (0:11.93)			
Average Speed [km/h]	49.7	64.0	59.8	59.9	61.0	63.9	60.3			
Top Speed [km/h]	66.4	65.7	62.9	61.2	64.6	64.7	63.6			
Avg. Dist. to Rail [m]	3.1	2.0	1.2	1.7	3.0	4.9	5.6			
Avg. Stride Freq. [Hz]	2.4	2.5	2.4	2.4	2.4	2.5	2.4			
Avg. Stride Length [m]	5.8	7.2	6.9	6.9	7.1	7.1	6.8			

RACING





Report Created: Fri 22 November 2024 15:42 GMT+10

[] Ranking at each section and finish

No data available at this section -0----

No data available NA

Horse/Jockey Name	Bold Feeling
Final Rank	4
Fastest Section Time (Section)	0:10.86 (1200m)
Top Speed [km/h] (Section)	67.5 (1200m)
Race State	Finished

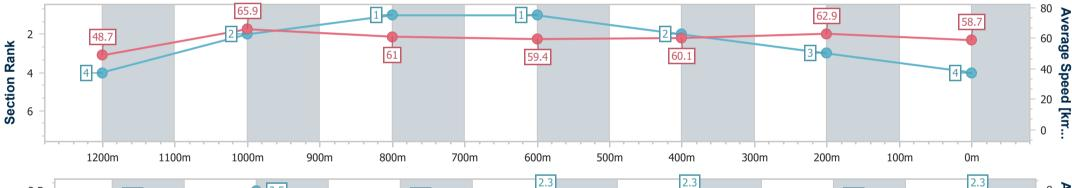
Race 4: Preston Law BENCHMARK 65 Handicap - 1400m

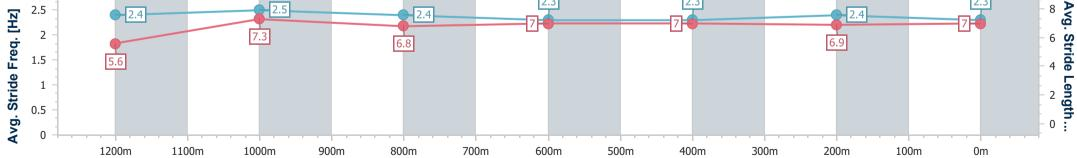


22 November 2024 - 14:43 Track Rating: Soft 5, Weather: Overcast, Rail Position: True

Section	Overall	1200m	1000m	800m	600m	400m	200m			
Section Times	1:25.54 [4] (0:14.75)	1:10.79 [4] (0:10.86)	0:59.93 [2] (0:11.82)	0:48.11 [1] (0:12.07)	0:36.04 [1] (0:12.24)	0:23.80 [2] (0:11.56)	0:12.24 [3] (0:12.24)			
Average Speed [km/h]	48.7	65.9	61.0	59.4	60.1	62.9	58.7			
Top Speed [km/h]	65.9	67.5	62.9	62.0	63.3	64.0	61.5			
Avg. Dist. to Rail [m]	3.5	1.6	1.3	1.7	2.3	4.0	4.4			
Avg. Stride Freq. [Hz]	2.4	2.5	2.4	2.3	2.3	2.4	2.3			
Avg. Stride Length [m]	5.6	7.3	6.8	7.0	7.0	6.9	7.0			

RACING





Report Created: Fri 22 November 2024 15:42 GMT+10

[] Ranking at each section and finish

-:--- No data available at this section

NA No data available



Page 6/8

Horse/Jockey Name	Always Written Off
Final Rank	5
Fastest Section Time (Section)	0:11.18 (1200m)
Top Speed [km/h] (Section)	65.5 (Overall)
Race State	Finished



Race 4: Preston Law BENCHMARK 65 Handicap - 1400m



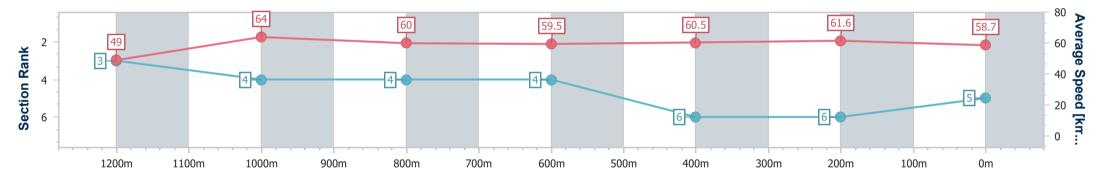
Page 7/8

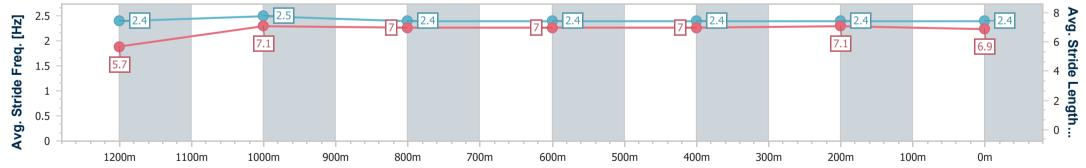
data processed by

22 November 2024 - 14:43 Track Rating: Soft 5, Weather: Overcast, Rail Position: True

Section	Overall	1200m	1000m	800m	600m	400m	200m			
Section Times	1:26.15 [5] (0:14.69)	1:11.46 [3] (0:11.18)	1:00.28 [4] (0:11.96)	0:48.32 [4] (0:12.09)	0:36.23 [4] (0:12.16)	0:24.07 [6] (0:11.78)	0:12.29 [6] (0:12.29)			
Average Speed [km/h]	49.0	64.0	60.0	59.5	60.5	61.6	58.7			
Top Speed [km/h]	65.5	65.4	63.8	60.9	62.2	63.1	61.8			
Avg. Dist. to Rail [m]	3.1	2.1	0.9	1.9	3.0	3.1	2.6			
Avg. Stride Freq. [Hz]	2.4	2.5	2.4	2.4	2.4	2.4	2.4			
Avg. Stride Length [m]	5.7	7.1	7.0	7.0	7.0	7.1	6.9			

RACING





Report Created: Fri 22 November 2024 15:42 GMT+10

[] Ranking at each section and finish

-:--- No data available at this section

Horse/Jockey Name	Ferus
Final Rank	6
Fastest Section Time (Section)	0:11.18 (1200m)
Top Speed [km/h] (Section)	68.2 (Overall)
Race State	Finished

Race 4: Preston Law BENCHMARK 65 Handicap - 1400m

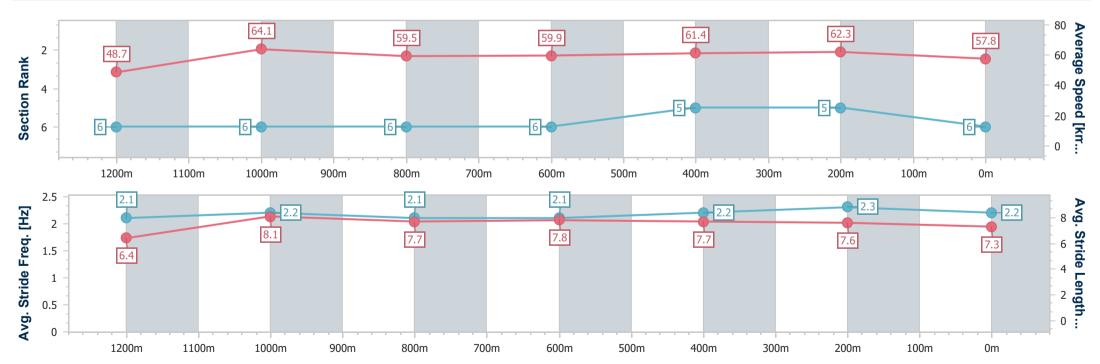


Page 8/8

data processed by

22 November 2024 - 14:43 Track Rating: Soft 5, Weather: Overcast, Rail Position: True

Section	Overall	1200m	1000m	800m	600m	400m	200m			
Section Times	1:26.21 [6] (0:14.80)	1:11.41 [6] (0:11.18)	1:00.23 [6] (0:12.07)	0:48.16 [6] (0:12.04)	0:36.12 [6] (0:11.96)	0:24.16 [5] (0:11.68)	0:12.48 [5] (0:12.48)			
Average Speed [km/h]	48.7	64.1	59.5	59.9	61.4	62.3	57.8			
Top Speed [km/h]	68.2	67.0	64.2	60.6	63.1	64.4	60.0			
Avg. Dist. to Rail [m]	3.9	2.6	1.1	2.2	3.2	5.6	6.8			
Avg. Stride Freq. [Hz]	2.1	2.2	2.1	2.1	2.2	2.3	2.2			
Avg. Stride Length [m]	6.4	8.1	7.7	7.8	7.7	7.6	7.3			



Report Created: Fri 22 November 2024 15:42 GMT+10

[] Ranking at each section and finish

-:--- No data available at this section



Race 5: Ladbroke It! Class 1 Plate - 1400m

22 November 2024 - 15:23



Track Rating: Soft 5, Weather: Overcast, Rail Position: True

Section Field		5				Overall 1:22.22 (0:14.00)	1200m 1:08.22 (0:10.30)	1000m 0:57.92 (0:11.01)	800m 0:46.91 (0:11.29)	600m 0:35.62 (0:11.41)	400m 0:24.21 (0:11.67)	Last 600m 0:35.62	
Rank	TAE	3 Horse/Jockey	Barrier	Top Speed [km/h]	Fastest Section								Distance Travelled [m]
1	2	IRRESISTIBLE FORCE	1	69.5	0:10.30	1:22.22 [1]	1:08.22 [1]	0:57.92 [1]	0:46.91 [1]	0:35.62 [1]	0:24.21 [1]	0:35.62	
		Ryan Wiggins		1200m	1200m	(0:14.00)	(0:10.30)	(0:11.01)	(0:11.29)	(0:11.41)	(0:11.67)		
2	8	EUROMANTIC	8	69.2	0:10.66	1:23.02 [2]	1:08.35 [6]	0:57.69 [7]	0:46.50 [6]	0:35.40 [6]	0:24.01 [5]	0:35.40	+2
		Jackson Murphy		1200m	1200m	(0:14.67)	(0:10.66)	(0:11.19)	(0:11.10)	(0:11.39)	(0:11.87)		
3	6	BELLA BIANCA	7	69.8	0:10.51	1:23.03 [3]	1:08.88 [2]	0:58.37 [2]	0:47.42 [2]	0:36.06 [2]	0:24.30 [2]	0:36.06	-1
		Lacey Morrison		1200m	1200m	(0:14.15)	(0:10.51)	(0:10.95)	(0:11.36)	(0:11.76)	(0:11.74)		
4	7	BRADSHAW	9	69.6	0:10.52	1:23.40 [4]	1:08.42 [8]	0:57.90 [8]	0:46.66 [8]	0:35.55 [7]	0:24.04 [7]	0:35.55	+3
		Sean Cormack		1200m	1200m	(0:14.98)	(0:10.52)	(0:11.24)	(0:11.11)	(0:11.51)	(0:11.81)		
5	1	IGNACIO	2	69.6	0:10.56	1:23.95 [5]	1:09.61 [4]	0:59.05 [4]	0:47.92 [4]	0:36.57 [4]	0:24.96 [4]	0:36.57	-5
		Nathan Day		1200m	1200m	(0:14.34)	(0:10.56)	(0:11.13)	(0:11.35)	(0:11.61)	(0:11.91)		
6	9	JAZZ WORTHY	5	68.1	0:10.71	1:24.87 [6]	1:10.46 [5]	0:59.75 [5]	0:48.57 [5]	0:37.41 [5]	0:25.84 [6]	0:37.41	+3
		Adam Sewell		1200m	1200m	(0:14.41)	(0:10.71)	(0:11.18)	(0:11.16)	(0:11.57)	(0:12.13)		
7	4	OAKFIELD PANTHER	4	69.7	0:10.46	1:24.90 [7]	1:10.59 [3]	1:00.13 [3]	0:49.02 [3]	0:37.78 [3]	0:25.95 [3]	0:37.78	+0
		Pietro Romeo		Overall	1200m	(0:14.31)	(0:10.46)	(0:11.11)	(0:11.24)	(0:11.83)	(0:12.38)		
8	3	MERRY OLD SOUL	3	68.8	0:10.61	1:25.45 [8]	1:10.77 [7]	1:00.16 [6]	0:48.88 [7]	0:37.40 [8]	0:25.34 [8]	0:37.40	-8
		Jenna Edwards		1200m	1200m	(0:14.68)	(0:10.61)	(0:11.28)	(0:11.48)	(0:12.06)	(0:12.40)		

Scratched: Run Rampant (#5)

Report Created: Fri 22 November 2024 15:52 GMT (Note: Timing is based on position data)

[] Ranking at each section and finish

-:--- No data available at this section

NA No data available

SCN Saddle cloth number DNF Did not finish

INF Did not linis

DNT Did not track



Page 1/10



Race 5: Ladbroke It! Class 1 Plate - 1400m

22 November 2024 - 15:23



Track Rating: Soft 5, Weather: Overcast, Rail Position: True

Sectio Field		S				200m 0:12.54 (0:12.54)		Last 600r 0:35.62	л
Rank	TAE	3 Horse/Jockey	Barrier	Top Speed [km/h]	Fastest Section		Margin		Distance Travelled [m]
1	2	IRRESISTIBLE FORCE	1	69.5	0:10.30	0:12.54 [1]	1:22.22	0:35.62	
		Ryan Wiggins		1200m	1200m	(0:12.54)			
2	8	EUROMANTIC	8	69.2	0:10.66	0:12.14 [3]	4.72L	0:35.40	+2
		Jackson Murphy		1200m	1200m	(0:12.14)			
3	6	BELLA BIANCA	7	69.8	0:10.51	0:12.56 [2]	4.77L	0:36.06	-1
		Lacey Morrison		1200m	1200m	(0:12.56)			
4	7	BRADSHAW	9	69.6	0:10.52	0:12.23 [6]	6.94L	0:35.55	+3
		Sean Cormack		1200m	1200m	(0:12.23)			
5	1	IGNACIO	2	69.6	0:10.56	0:13.05 [4]	10.2L	0:36.57	-5
		Nathan Day		1200m	1200m	(0:13.05)			
6	9	JAZZ WORTHY	5	68.1	0:10.71	0:13.71 [5]	15.62L	0:37.41	+3
		Adam Sewell		1200m	1200m	(0:13.71)			
7	4	OAKFIELD PANTHER	4	69.7	0:10.46	0:13.57 [7]	15.79L	0:37.78	+0
		Pietro Romeo		Overall	1200m	(0:13.57)			
8	3	MERRY OLD SOUL	3	68.8	0:10.61	0:12.94 [8]	18.99L	0:37.40	-8
		Jenna Edwards		1200m	1200m	(0:12.94)			

Scratched: Run Rampant (#5)

Report Created: Fri 22 November 2024 15:52 GMT (Note: Timing is based on position data)

- [] Ranking at each section and finish
- -:--- No data available at this section

NA No data available

SCN Saddle cloth number DNF Did not finish

NT Did not fins

DNT Did not track



Page 2/10

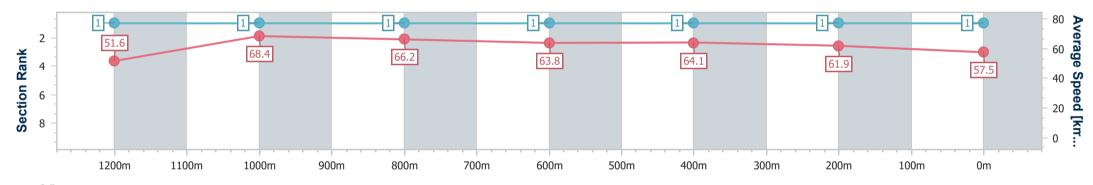
Horse/Jockey Name	Irresistible Force
Final Rank	1
Fastest Section Time (Section)	0:10.30 (1200m)
Top Speed [km/h] (Section)	69.5 (1200m)
Race State	Finished

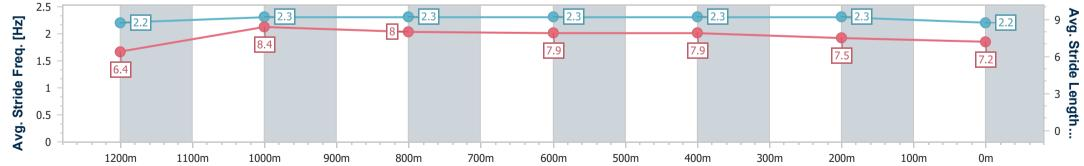
Race 5: Ladbroke It! Class 1 Plate - 1400m



22 November 2024 - 15:23 Track Rating: Soft 5, Weather: Overcast, Rail Position: True

Section	Overall	1200m	1000m	800m	600m	400m	200m			
Section Times	1:22.22 [1] (0:14.00)	1:08.22 [1] (0:10.30)	0:57.92 [1] (0:11.01)	0:46.91 [1] (0:11.29)	0:35.62 [1] (0:11.41)	0:24.21 [1] (0:11.67)	0:12.54 [1] (0:12.54)			
Average Speed [km/h]	51.6	68.4	66.2	63.8	64.1	61.9	57.5			
Top Speed [km/h]	67.3	69.5	68.6	65.0	65.0	63.6	60.6			
Avg. Dist. to Rail [m]	5.5	1.8	2.9	4.9	2.8	2.6	2.3			
Avg. Stride Freq. [Hz]	2.2	2.3	2.3	2.3	2.3	2.3	2.2			
Avg. Stride Length [m]	6.4	8.4	8.0	7.9	7.9	7.5	7.2			





Report Created: Fri 22 November 2024 15:52 GMT+10

[] Ranking at each section and finish

-:--- No data available at this section

NA No data available



Page 3/10

Horse/Jockey Name	Euromantic
Final Rank	2
Fastest Section Time (Section)	0:10.66 (1200m)
Top Speed [km/h] (Section)	69.2 (1200m)
Race State	Finished

Ladbrokes Cannon Park QLD Professional

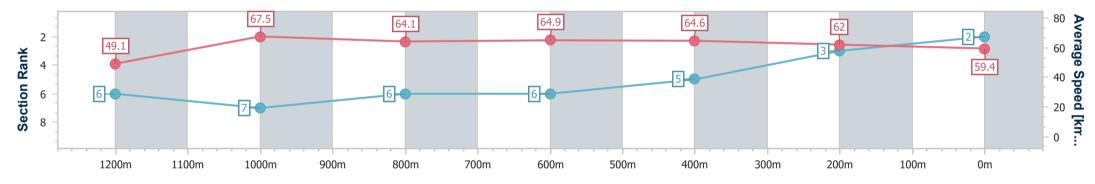
Race 5: Ladbroke It! Class 1 Plate - 1400m

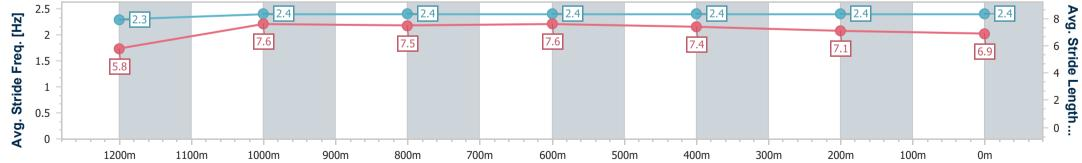


22 November 2024 - 15:23 Track Rating: Soft 5, Weather: Overcast, Rail Position: True

Section	Overall	1200m	1000m	800m	600m	400m	200m			
Section Times	1:23.02 [2] (0:14.67)	1:08.35 [6] (0:10.66)	0:57.69 [7] (0:11.19)	0:46.50 [6] (0:11.10)	0:35.40 [6] (0:11.39)	0:24.01 [5] (0:11.87)	0:12.14 [3] (0:12.14)			
Average Speed [km/h]	49.1	67.5	64.1	64.9	64.6	62.0	59.4			
Top Speed [km/h]	65.9	69.2	65.7	67.7	65.7	64.7	60.9			
Avg. Dist. to Rail [m]	5.6	0.4	0.5	0.9	2.7	7.7	7.4			
Avg. Stride Freq. [Hz]	2.3	2.4	2.4	2.4	2.4	2.4	2.4			
Avg. Stride Length [m]	5.8	7.6	7.5	7.6	7.4	7.1	6.9			

RACING





Report Created: Fri 22 November 2024 15:52 GMT+10

Ranking at each section and finish 11

No data available at this section -0----

No data available NA



Page 4/10

Horse/Jockey Name	Bella Bianca
Final Rank	3
Fastest Section Time (Section)	0:10.51 (1200m)
Top Speed [km/h] (Section)	69.8 (1200m)
Race State	Finished

Race 5: Ladbroke It! Class 1 Plate - 1400m



Page 5/10

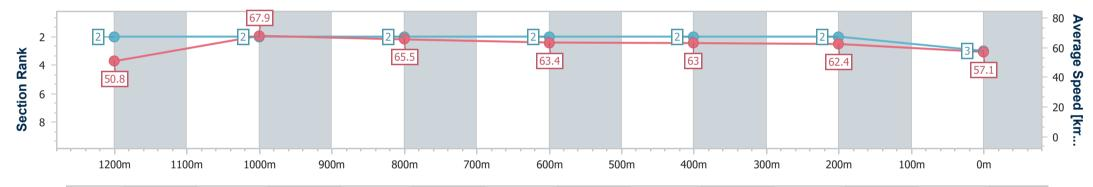
TRIPLESDATA

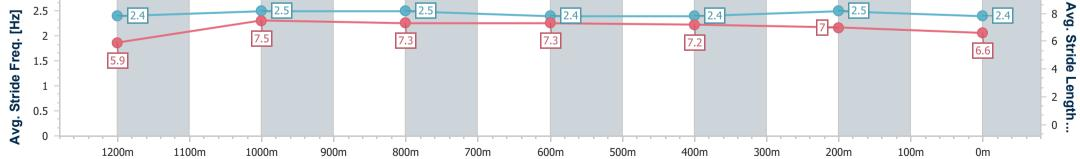
22 November 2024 - 15:23 Track Rating: Soft 5, Weather: Overcast, Rail Position: True

data processed by

Section	Overall	1200m	1000m	800m	600m	400m	200m			
Section Times	1:23.03 [3] (0:14.15)	1:08.88 [2] (0:10.51)	0:58.37 [2] (0:10.95)	0:47.42 [2] (0:11.36)	0:36.06 [2] (0:11.76)	0:24.30 [2] (0:11.74)	0:12.56 [2] (0:12.56)			
Average Speed [km/h]	50.8	67.9	65.5	63.4	63.0	62.4	57.1			
Top Speed [km/h]	69.8	69.8	67.9	65.0	64.5	63.3	60.7			
Avg. Dist. to Rail [m]	4.1	2.0	2.7	4.2	4.2	5.5	6.2			
Avg. Stride Freq. [Hz]	2.4	2.5	2.5	2.4	2.4	2.5	2.4			
Avg. Stride Length [m]	5.9	7.5	7.3	7.3	7.2	7.0	6.6			

RACING





Report Created: Fri 22 November 2024 15:52 GMT+10

[] Ranking at each section and finish

-:--- No data available at this section

	Horse/Jockey Name	Bradshaw						
	Final Rank	4						
	Fastest Section Time (Section)	0:10.52 (1200m)						
	Top Speed [km/h] (Section)	69.6 (1200m)						
	Race State	Finished						

Race 5: Ladbroke It! Class 1 Plate - 1400m

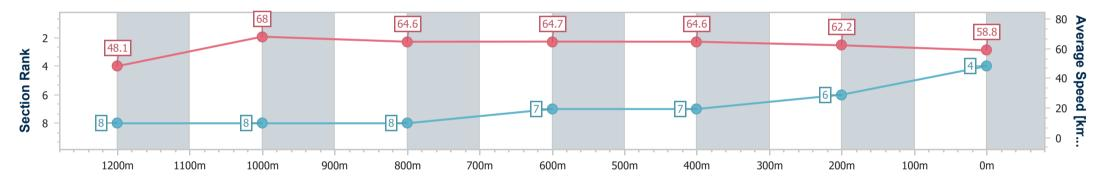


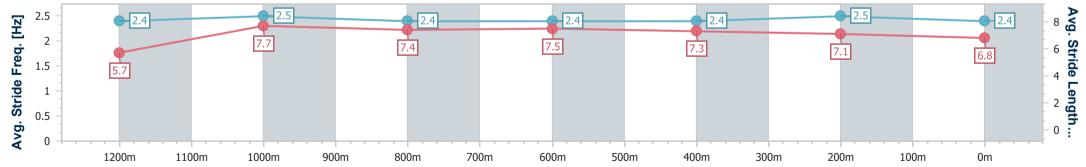
Page 6/10

data processed by

22 November 2024 - 15:23 Track Rating: Soft 5, Weather: Overcast, Rail Position: True

Section	Overall	1200m	1000m	800m	600m	400m	200m
Section Times	1:23.40 [4] (0:14.98)	1:08.42 [8] (0:10.52)	0:57.90 [8] (0:11.24)	0:46.66 [8] (0:11.11)	0:35.55 [7] (0:11.51)	0:24.04 [7] (0:11.81)	0:12.23 [6] (0:12.23)
Average Speed [km/h]	48.1	68.0	64.6	64.7	64.6	62.2	58.8
Top Speed [km/h]	68.3	69.6	67.9	65.7	65.8	63.4	62.6
Avg. Dist. to Rail [m]	5.3	1.2	1.7	3.6	4.3	8.9	10.0
Avg. Stride Freq. [Hz]	2.4	2.5	2.4	2.4	2.4	2.5	2.4
Avg. Stride Length [m]	5.7	7.7	7.4	7.5	7.3	7.1	6.8





Report Created: Fri 22 November 2024 15:52 GMT+10

[] Ranking at each section and finish

-:--- No data available at this section

Horse/Jockey Name	Ignacio
Final Rank	5
Fastest Section Time (Section)	0:10.56 (1200m)
Top Speed [km/h] (Section)	69.6 (1200m)
Race State	Finished

Ladbrokes Cannon Park QLD Professional

Race 5: Ladbroke It! Class 1 Plate - 1400m



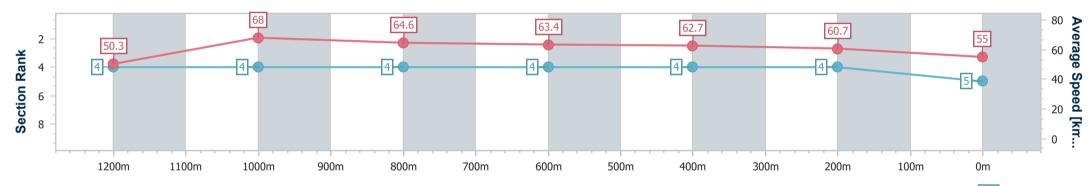
Page 7/10

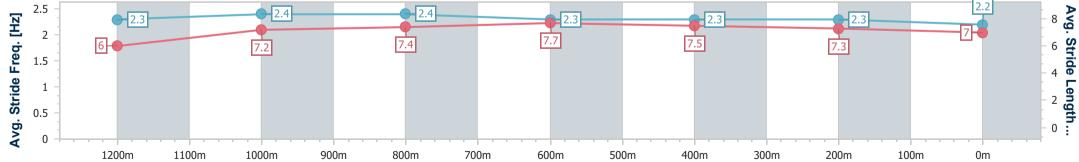
data processed by

22 November 2024 - 15:23 Track Rating: Soft 5, Weather: Overcast, Rail Position: True

Section	Overall	1200m	1000m	800m	600m	400m	200m			
Section Times	1:23.95 [5] (0:14.34)	1:09.61 [4] (0:10.56)	0:59.05 [4] (0:11.13)	0:47.92 [4] (0:11.35)	0:36.57 [4] (0:11.61)	0:24.96 [4] (0:11.91)	0:13.05 [4] (0:13.05)			
Average Speed [km/h]	50.3	68.0	64.6	63.4	62.7	60.7	55.0			
Top Speed [km/h]	69.3	69.6	66.4	64.2	63.5	62.4	58.5			
Avg. Dist. to Rail [m]	3.2	0.3	0.6	1.6	1.3	2.4	4.6			
Avg. Stride Freq. [Hz]	2.3	2.4	2.4	2.3	2.3	2.3	2.2			
Avg. Stride Length [m]	6.0	7.2	7.4	7.7	7.5	7.3	7.0			

RACING





Report Created: Fri 22 November 2024 15:52 GMT+10

11 Ranking at each section and finish

No data available at this section -0----

No data available NA

	Horse/Jockey Name	Jazz Worthy
	Final Rank	6
	Fastest Section Time (Section)	0:10.71 (1200m)
	Top Speed [km/h] (Section)	68.1 (1200m)
	Race State	Finished

Race 5: Ladbroke It! Class 1 Plate - 1400m

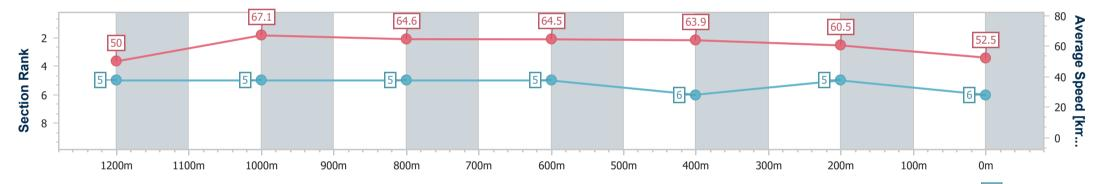


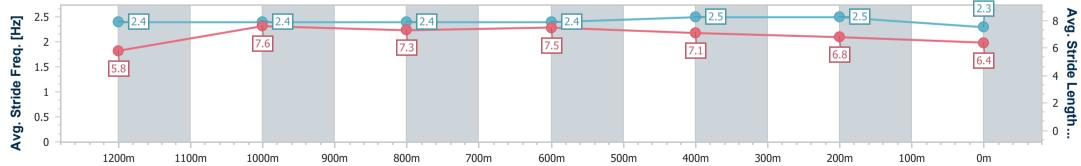
Page 8/10

data processed by

22 November 2024 - 15:23 Track Rating: Soft 5, Weather: Overcast, Rail Position: True

Section	Overall	1200m	1000m	800m	600m	400m	200m			
Section Times	1:24.87 [6] (0:14.41)	1:10.46 [5] (0:10.71)	0:59.75 [5] (0:11.18)	0:48.57 [5] (0:11.16)	0:37.41 [5] (0:11.57)	0:25.84 [6] (0:12.13)	0:13.71 [5] (0:13.71)			
Average Speed [km/h]	50.0	67.1	64.6	64.5	63.9	60.5	52.5			
Top Speed [km/h]	67.7	68.1	66.0	65.6	66.2	62.9	57.9			
Avg. Dist. to Rail [m]	5.5	0.9	1.7	4.1	4.2	5.7	5.5			
Avg. Stride Freq. [Hz]	2.4	2.4	2.4	2.4	2.5	2.5	2.3			
Avg. Stride Length [m]	5.8	7.6	7.3	7.5	7.1	6.8	6.4			





Report Created: Fri 22 November 2024 15:52 GMT+10

[] Ranking at each section and finish

-:--- No data available at this section

	Horse/Jockey Name	Oakfield Panther
	Final Rank	7
	Fastest Section Time (Section)	0:10.46 (1200m)
$\overline{\Lambda}$	Top Speed [km/h] (Section)	69.7 (Overall)
	Race State	Finished

Race 5: Ladbroke It! Class 1 Plate - 1400m



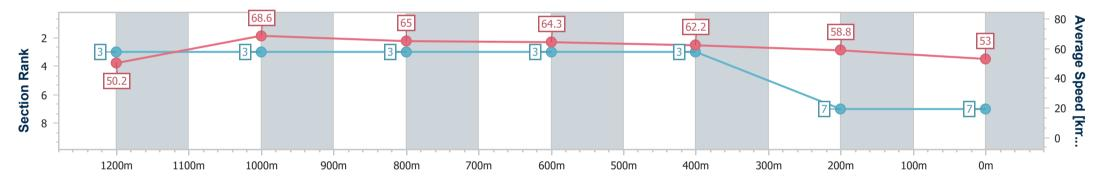
Page 9/10

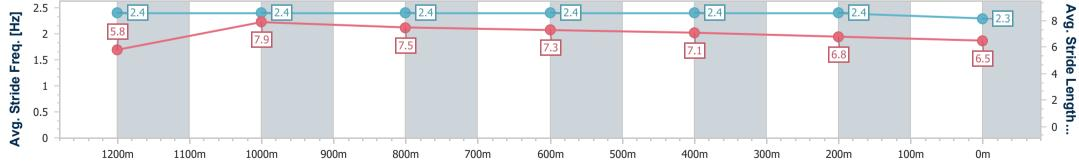
22 November 2024 - 15:23 Track Rating: Soft 5, Weather: Overcast, Rail Position: True

data processed by

Section	Overall	1200m	1000m	800m	600m	400m	200m			
Section Times	1:24.90 [7] (0:14.31)	1:10.59 [3] (0:10.46)	1:00.13 [3] (0:11.11)	0:49.02 [3] (0:11.24)	0:37.78 [3] (0:11.83)	0:25.95 [3] (0:12.38)	0:13.57 [7] (0:13.57)			
Average Speed [km/h]	50.2	68.6	65.0	64.3	62.2	58.8	53.0			
Top Speed [km/h]	69.7	69.6	67.0	65.3	63.0	60.8	56.4			
Avg. Dist. to Rail [m]	4.1	1.6	1.8	3.6	3.6	5.3	4.1			
Avg. Stride Freq. [Hz]	2.4	2.4	2.4	2.4	2.4	2.4	2.3			
Avg. Stride Length [m]	5.8	7.9	7.5	7.3	7.1	6.8	6.5			

RACING





Report Created: Fri 22 November 2024 15:52 GMT+10

[] Ranking at each section and finish

-:--- No data available at this section

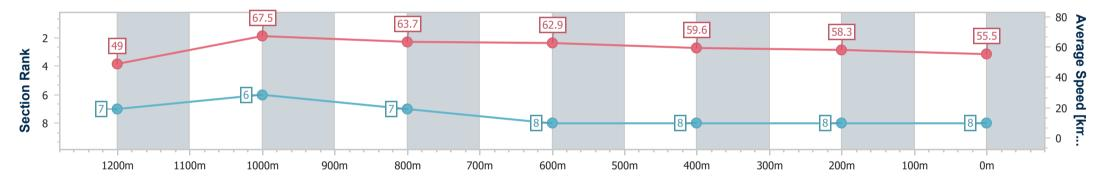
Horse/Jockey Name	Merry Old Soul
Final Rank	8
Fastest Section Time (Section)	0:10.61 (1200m)
Top Speed [km/h] (Section)	68.8 (1200m)
Race State	Finished

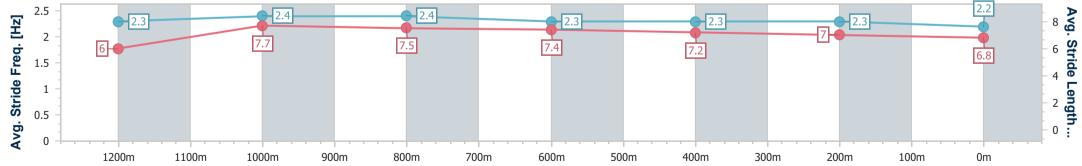
Race 5: Ladbroke It! Class 1 Plate - 1400m



22 November 2024 - 15:23 Track Rating: Soft 5, Weather: Overcast, Rail Position: True

Section	Overall	1200m	1000m	800m	600m	400m	200m
Section Times	1:25.45 [8] (0:14.68)	1:10.77 [7] (0:10.61)	1:00.16 [6] (0:11.28)	0:48.88 [7] (0:11.48)	0:37.40 [8] (0:12.06)	0:25.34 [8] (0:12.40)	0:12.94 [8] (0:12.94)
Average Speed [km/h]	49.0	67.5	63.7	62.9	59.6	58.3	55.5
Top Speed [km/h]	67.1	68.8	65.9	63.2	62.1	59.2	56.8
Avg. Dist. to Rail [m]	4.2	1.3	1.2	1.3	0.8	2.5	1.6
Avg. Stride Freq. [Hz]	2.3	2.4	2.4	2.3	2.3	2.3	2.2
Avg. Stride Length [m]	6.0	7.7	7.5	7.4	7.2	7.0	6.8





Report Created: Fri 22 November 2024 15:52 GMT+10

[] Ranking at each section and finish

-:--- No data available at this section

NA No data available



Page 10/10



Race 6: ZenBook Cairns BENCHMARK 70 Handicap - 1250m

22 November 2024 - 16:03



Track Rating: Soft 5, Weather: Overcast, Rail Position: True

Sectio Field		5				Overall 1:12.49 (0:15.49)	1000m 0:57.00 (0:10.52)	800m 0:46.48 (0:11.03)	600m 0:35.45 (0:11.62)	400m 0:23.83 (0:11.66)	200m 0:12.17 (0:12.17)		Last 600m 0:35.45	
Rank	TAE	3 Horse/Jockey	Barrier	Top Speed [km/h]	Fastest Section							Margin		Distance Travelled [m]
1	3	ROUGH CUT JEWEL	5	68.4	0:10.53	1:12.49 [1]	0:56.77 [3]	0:46.24 [3]	0:35.20 [3]	0:23.76 [3]	0:12.15 [2]	1:12.49	0:35.20	
		Lacey Morrison		1000m	1000m	(0:15.72)	(0:10.53)	(0:11.04)	(0:11.44)	(0:11.61)	(0:12.15)			
2	7	DELUXE LEGEND	7	70.0	0:10.60	1:12.52 [2]	0:57.03 [1]	0:46.43 [2]	0:35.41 [2]	0:23.86 [1]	0:12.20 [1]	0.18L	0:35.41	+2
		Scott Sheargold		1000m	1000m	(0:15.49)	(0:10.60)	(0:11.02)	(0:11.55)	(0:11.66)	(0:12.20)			
3	4	SPIRIT MEISTER	3	68.5	0:10.53	1:12.71 [3]	0:56.77 [5]	0:46.24 [5]	0:35.13 [5]	0:23.65 [5]	0:12.06 [4]	1.29L	0:35.13	+0
		Nathan Day		Overall	1000m	(0:15.94)	(0:10.53)	(0:11.11)	(0:11.48)	(0:11.59)	(0:12.06)			
4	6	BURNS TO EMBRACE	6	69.1	0:10.75	1:12.86 [4]	0:56.73 [6]	0:45.98 [6]	0:34.96 [6]	0:23.62 [6]	0:12.19 [5]	2.17L	0:34.96	+4
		Sean Cormack		1000m	1000m	(0:16.13)	(0:10.75)	(0:11.02)	(0:11.34)	(0:11.43)	(0:12.19)			
5	5	COUNTER COMMAND	1	69.5	0:10.50	1:13.44 [5]	0:57.93 [2]	0:47.43 [1]	0:36.40 [1]	0:24.74 [2]	0:12.84 [3]	5.58L	0:36.40	-5
		Jackson Murphy		1000m	1000m	(0:15.51)	(0:10.50)	(0:11.03)	(0:11.66)	(0:11.90)	(0:12.84)			
6	1	INCHING CLOSER	2	69.7	0:10.37	1:13.45 [6]	0:57.52 [4]	0:47.15 [4]	0:36.07 [4]	0:24.60 [4]	0:12.63 [6]	5.68L	0:36.07	-6
		Mel Campbell		Overall	1000m	(0:15.93)	(0:10.37)	(0:11.08)	(0:11.47)	(0:11.97)	(0:12.63)			
7	2	LOVE ON SUNDAY	4	67.5	0:10.75	1:16.00 [7]	0:59.71 [7]	0:48.96 [7]	0:37.92 [7]	0:26.40 [7]	0:13.96 [7]	20.68L	0:37.92	-3
		Ryan Wiggins		Overall	1000m	(0:16.29)	(0:10.75)	(0:11.04)	(0:11.52)	(0:12.44)	(0:13.96)			

Report Created: Fri 22 November 2024 16:59 GMT (Note: Timing is based on position data)

[] Ranking at each section and finish

-:--- No data available at this section

NA No data available

SCN Saddle cloth number

DNF Did not finish

DNT Did not track



Page 1/8

Horse/Jockey Name	Rough Cut Jewel
Final Rank	1
Fastest Section Time (Section)	0:10.53 (1000m)
Top Speed [km/h] (Section)	68.4 (1000m)
Race State	Finished



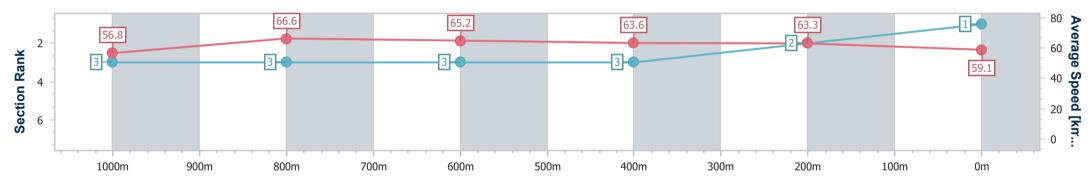
Race 6: ZenBook Cairns BENCHMARK 70 Handicap - 1250m

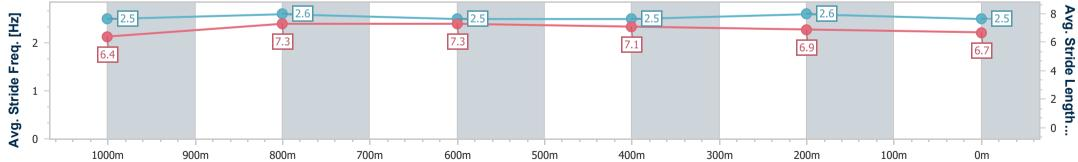


22 November 2024 - 16:03 Track Rating: Soft 5, Weather: Overcast, Rail Position: True

Section	Overall	1000m	800m	600m	400m	200m				
Section Times	1:12.49 [1] (0:15.72)	0:56.77 [3] (0:10.53)	0:46.24 [3] (0:11.04)	0:35.20 [3] (0:11.44)	0:23.76 [3] (0:11.61)	0:12.15 [2] (0:12.15)				
Average Speed [km/h]	56.8	66.6	65.2	63.6	63.3	59.1				
Top Speed [km/h]	66.6	68.4	66.0	65.3	63.8	62.0				
Avg. Dist. to Rail [m]	3.0	1.4	0.5	2.1	6.6	8.5				
Avg. Stride Freq. [Hz]	2.5	2.6	2.5	2.5	2.6	2.5				
Avg. Stride Length [m]	6.4	7.3	7.3	7.1	6.9	6.7				

RACING





Report Created: Fri 22 November 2024 16:59 GMT+10

[] Ranking at each section and finish

-:--- No data available at this section

NA No data available



Page 2/8

Horse/Jockey Name	Deluxe Legend
Final Rank	2
Fastest Section Time (Section)	0:10.60 (1000m)
Fop Speed [km/h] (Section)	70.0 (1000m)
Race State	Finished



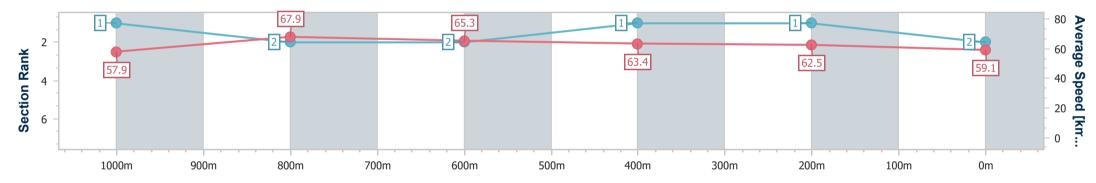
Race 6: ZenBook Cairns BENCHMARK 70 Handicap - 1250m

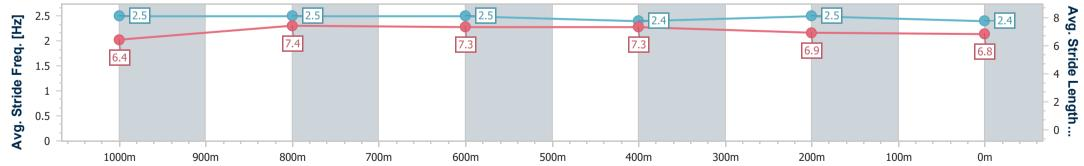


22 November 2024 - 16:03 Track Rating: Soft 5, Weather: Overcast, Rail Position: True

Section	Overall	1000m	800m	600m	400m	200m			
Section Times	1:12.52 [2] (0:15.49)	0:57.03 [1] (0:10.60)	0:46.43 [2] (0:11.02)	0:35.41 [2] (0:11.55)	0:23.86 [1] (0:11.66)	0:12.20 [1] (0:12.20)			
Average Speed [km/h]	57.9	67.9	65.3	63.4	62.5	59.1			
Top Speed [km/h]	68.4	70.0	66.5	65.5	65.9	61.6			
Avg. Dist. to Rail [m]	2.5	1.7	1.3	2.0	5.6	5.4			
Avg. Stride Freq. [Hz]	2.5	2.5	2.5	2.4	2.5	2.4			
Avg. Stride Length [m]	6.4	7.4	7.3	7.3	6.9	6.8			

RACING





Report Created: Fri 22 November 2024 16:59 GMT+10

[] Ranking at each section and finish

-:--- No data available at this section

NA No data available



Page 3/8

Horse/Jockey Name	Spirit Meister
Final Rank	3
Fastest Section Time (Section)	0:10.53 (1000m)
Fop Speed [km/h] (Section)	68.5 (Overall)
Race State	Finished



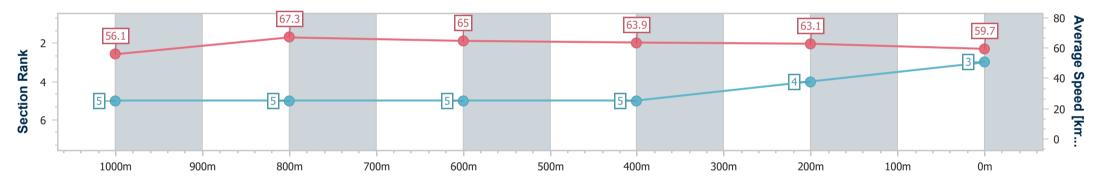
Race 6: ZenBook Cairns BENCHMARK 70 Handicap - 1250m

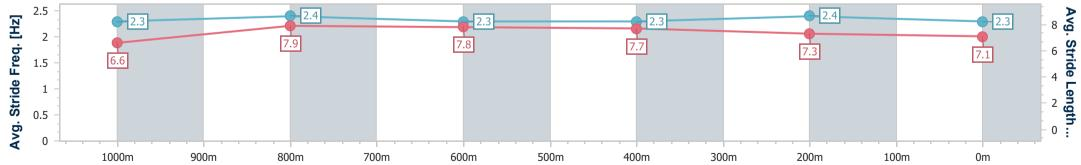


22 November 2024 - 16:03 Track Rating: Soft 5, Weather: Overcast, Rail Position: True

Section	Overall	1000m	800m	600m	400m	200m			
Section Times	1:12.71 [3] (0:15.94)	0:56.77 [5] (0:10.53)	0:46.24 [5] (0:11.11)	0:35.13 [5] (0:11.48)	0:23.65 [5] (0:11.59)	0:12.06 [4] (0:12.06)			
Average Speed [km/h]	56.1	67.3	65.0	63.9	63.1	59.7			
Top Speed [km/h]	68.5	68.4	67.6	65.1	64.2	62.7			
Avg. Dist. to Rail [m]	1.7	1.6	1.1	2.4	7.0	7.6			
Avg. Stride Freq. [Hz]	2.3	2.4	2.3	2.3	2.4	2.3			
Avg. Stride Length [m]	6.6	7.9	7.8	7.7	7.3	7.1			

RACING





Report Created: Fri 22 November 2024 16:59 GMT+10

[] Ranking at each section and finish

-:--.- No data available at this section

NA No data available



Page 4/8

	Horse/Jockey Name	Burns To Embrace
	Final Rank	4
	Fastest Section Time (Section)	0:10.75 (1000m)
	Top Speed [km/h] (Section)	69.1 (1000m)
	Race State	Finished

Race 6: ZenBook Cairns BENCHMARK 70 Handicap - 1250m



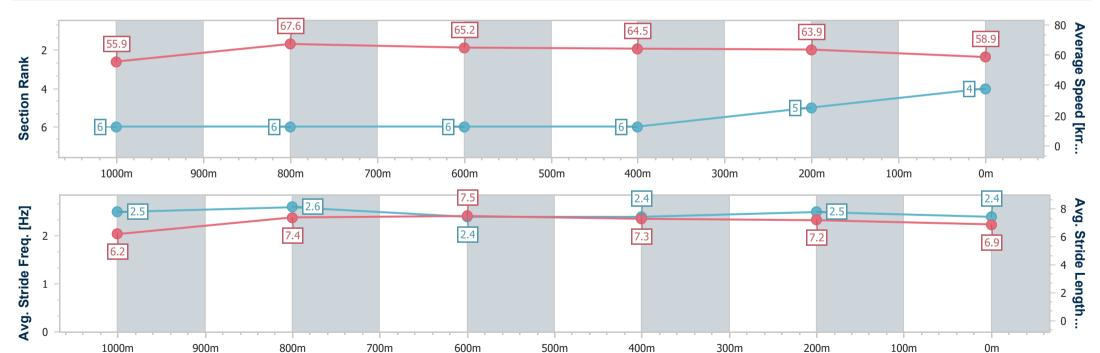
Page 5/8

data processed by

22 November 2024 - 16:03 Track Rating: Soft 5, Weather: Overcast, Rail Position: True

Section	Overall	1000m	800m	600m	400m	200m			
Section Times	1:12.86 [4] (0:16.13)	0:56.73 [6] (0:10.75)	0:45.98 [6] (0:11.02)	0:34.96 [6] (0:11.34)	0:23.62 [6] (0:11.43)	0:12.19 [5] (0:12.19)			
Average Speed [km/h]	55.9	67.6	65.2	64.5	63.9	58.9			
Top Speed [km/h]	68.4	69.1	68.4	65.7	64.9	62.8			
Avg. Dist. to Rail [m]	1.8	1.1	1.7	2.1	4.6	4.4			
Avg. Stride Freq. [Hz]	2.5	2.6	2.4	2.4	2.5	2.4			
Avg. Stride Length [m]	6.2	7.4	7.5	7.3	7.2	6.9			

RACING QUEENSLAND



Report Created: Fri 22 November 2024 16:59 GMT+10

[] Ranking at each section and finish

-:--- No data available at this section

Horse/Jockey Name	Counter Command
Final Rank	5
Fastest Section Time (Section)	0:10.50 (1000m)
Top Speed [km/h] (Section)	69.5 (1000m)
Race State	Finished



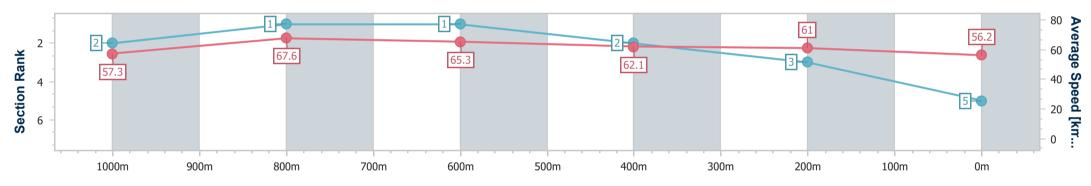
Race 6: ZenBook Cairns BENCHMARK 70 Handicap - 1250m

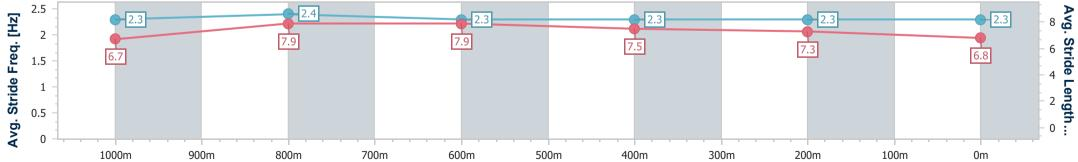


22 November 2024 - 16:03 Track Rating: Soft 5, Weather: Overcast, Rail Position: True

Section	Overall	1000m	800m	600m	400m	200m			
Section Times	1:13.44 [5] (0:15.51)	0:57.93 [2] (0:10.50)	0:47.43 [1] (0:11.03)	0:36.40 [1] (0:11.66)	0:24.74 [2] (0:11.90)	0:12.84 [3] (0:12.84)			
Average Speed [km/h]	57.3	67.6	65.3	62.1	61.0	56.2			
Top Speed [km/h]	67.0	69.5	66.9	64.3	62.2	59.2			
Avg. Dist. to Rail [m]	2.8	2.2	0.2	1.4	2.5	3.5			
Avg. Stride Freq. [Hz]	2.3	2.4	2.3	2.3	2.3	2.3			
Avg. Stride Length [m]	6.7	7.9	7.9	7.5	7.3	6.8			

RACING





Report Created: Fri 22 November 2024 16:59 GMT+10

[] Ranking at each section and finish

No data available at this section -0----

No data available NA



Page 6/8

E

Т

Horse/Jockey Name	Inching Closer
Final Rank	6
Fastest Section Time (Section)	0:10.37 (1000m)
Fop Speed [km/h] (Section)	69.7 (Overall)
Race State	Finished

Ladbrokes Cannon Park QLD Professional

Race 6: ZenBook Cairns BENCHMARK 70 Handicap - 1250m

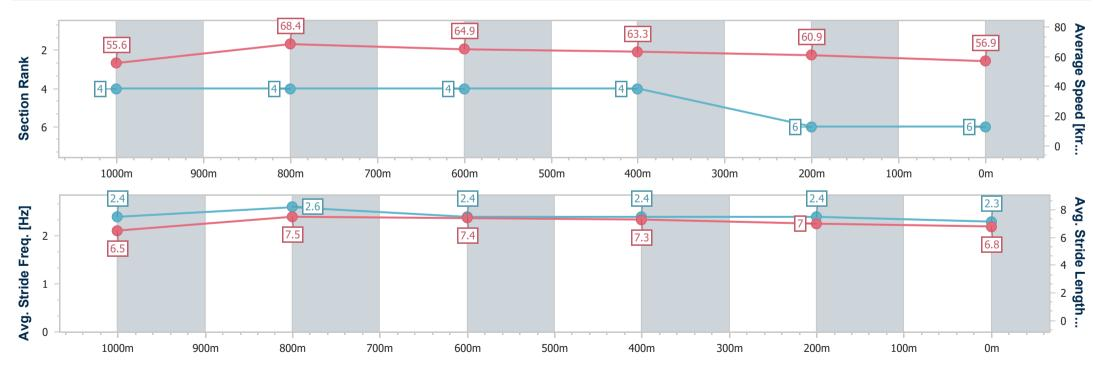


Page 7/8

data processed by

22 November 2024 - 16:03 Track Rating: Soft 5, Weather: Overcast, Rail Position: True

Section	Overall	1000m	800m	600m	400m	200m				
Section Times	1:13.45 [6] (0:15.93)	0:57.52 [4] (0:10.37)	0:47.15 [4] (0:11.08)	0:36.07 [4] (0:11.47)	0:24.60 [4] (0:11.97)	0:12.63 [6] (0:12.63)				
Average Speed [km/h]	55.6	68.4	64.9	63.3	60.9	56.9				
Top Speed [km/h]	69.7	69.6	69.2	65.1	63.4	59.8				
Avg. Dist. to Rail [m]	4.3	2.9	1.6	1.4	5.4	6.7				
Avg. Stride Freq. [Hz]	2.4	2.6	2.4	2.4	2.4	2.3				
Avg. Stride Length [m]	6.5	7.5	7.4	7.3	7.0	6.8				



Report Created: Fri 22 November 2024 16:59 GMT+10

[] Ranking at each section and finish

-:--- No data available at this section

Horse/Jockey Name	Love On Sunday
Final Rank	7
Fastest Section Time (Section)	0:10.75 (1000m)
Top Speed [km/h] (Section)	67.5 (Overall)
Race State	Finished



Race 6: ZenBook Cairns BENCHMARK 70 Handicap - 1250m

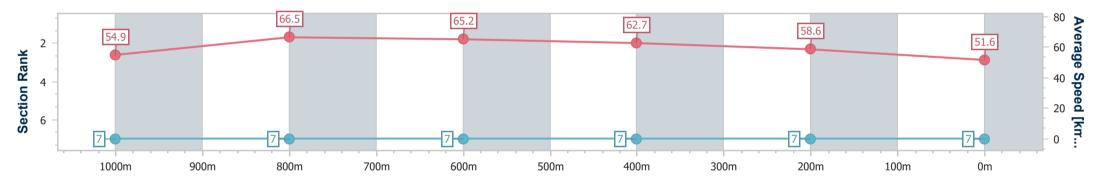


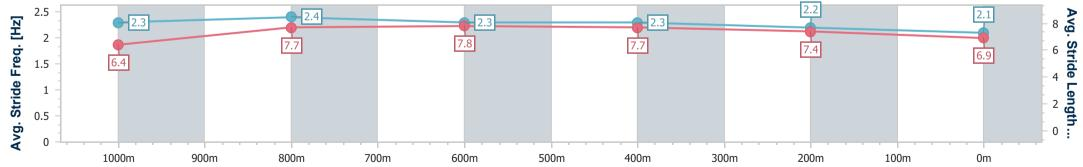
Page 8/8

data processed by

22 November 2024 - 16:03 Track Rating: Soft 5, Weather: Overcast, Rail Position: True

Section	Overall	1000m	800m	600m	400m	200m			
Section Times	1:16.00 [7] (0:16.29)	0:59.71 [7] (0:10.75)	0:48.96 [7] (0:11.04)	0:37.92 [7] (0:11.52)	0:26.40 [7] (0:12.44)	0:13.96 [7] (0:13.96)			
Average Speed [km/h]	54.9	66.5	65.2	62.7	58.6	51.6			
Top Speed [km/h]	67.5	67.4	66.9	65.1	61.5	55.1			
Avg. Dist. to Rail [m]	1.5	1.4	0.7	1.3	5.1	6.3			
Avg. Stride Freq. [Hz]	2.3	2.4	2.3	2.3	2.2	2.1			
Avg. Stride Length [m]	6.4	7.7	7.8	7.7	7.4	6.9			





Report Created: Fri 22 November 2024 16:59 GMT+10

[] Ranking at each section and finish

No data available at this section -0----

No data available NA



Race 7: Niesar Painting Class 2 Handicap - 1250m

22 November 2024 - 16:43



Track Rating: Soft 5, Weather: Overcast, Rail Position: True

Secti Field		s				Overall 1:13.01 (0:15.46)	1000m 0:57.55 (0:10.56)	800m 0:46.99 (0:10.97)	600m 0:36.02 (0:11.44)	400m 0:24.58 (0:12.20)	200m 0:12.38 (0:12.38)		Last 600m 0:36.02	
Rank	ТА	3 Horse/Jockey	Barrier	Top Speed [km/h]	Fastest Section							Margin		Distance Travelled [m]
1	6	SUPER ART	4	70.4	0:10.52	1:13.01 [1]	0:56.98 [7]	0:46.46 [6]	0:35.55 [6]	0:23.91 [5]	0:12.17 [2]	1:13.01	0:35.55	
		Lacey Morrison		Overall	1000m	(0:16.03)	(0:10.52)	(0:10.91)	(0:11.64)	(0:11.74)	(0:12.17)			
2	3	KING'S HALO	7	70.4	0:10.63	1:13.16 [2]	0:56.96 [9]	0:46.33 [9]	0:35.32 [9]	0:23.82 [8]	0:12.26 [5]	0.86L	0:35.32	+4
		Ryan Wiggins		1000m	1000m	(0:16.20)	(0:10.63)	(0:11.01)	(0:11.50)	(0:11.56)	(0:12.26)			
3	1	CANDLELIT	1	70.5	0:10.32	1:13.43 [3]	0:57.50 [5]	0:47.18 [3]	0:36.32 [2]	0:24.96 [2]	0:12.80 [1]	2.49L	0:36.32	-10
		Jackson Murphy		1000m	1000m	(0:15.93)	(0:10.32)	(0:10.86)	(0:11.36)	(0:12.16)	(0:12.80)			
4	11	ZORAYDAH	9	69.1	0:10.85	1:13.58 [4]	0:57.40 [8]	0:46.55 [11]	0:35.48 [12]	0:23.96 [12]	0:12.23 [8]	3.34L	0:35.48	+5
		Adam Sewell		Overall	1000m	(0:16.18)	(0:10.85)	(0:11.07)	(0:11.52)	(0:11.73)	(0:12.23)			
5	10	SHE'S REWARDING	2	70.2	0:10.61	1:13.64 [5]	0:57.77 [4]	0:47.16 [5]	0:36.22 [5]	0:24.76 [3]	0:12.74 [4]	3.69L	0:36.22	-7
		Pietro Romeo		Overall	1000m	(0:15.87)	(0:10.61)	(0:10.94)	(0:11.46)	(0:12.02)	(0:12.74)			
6	8	THE HOME TEAM	15	69.4	0:10.51	1:13.84 [6]	0:57.26 [12]	0:46.75 [12]	0:35.93 [10]	0:24.50 [8]	0:12.53 [7]	4.89L	0:35.93	+3
		Michael Murphy		1000m	1000m	(0:16.58)	(0:10.51)	(0:10.82)	(0:11.43)	(0:11.97)	(0:12.53)			
7	13	ELLIE'S DREAM	8	69.7	0:10.57	1:14.10 [7]	0:58.10 [6]	0:47.53 [7]	0:36.39 [8]	0:24.72 [10]	0:12.66 [9]	6.44L	0:36.39	+5
		Scott Sheargold		Overall	1000m	(0:16.00)	(0:10.57)	(0:11.14)	(0:11.67)	(0:12.06)	(0:12.66)			
8	7	JOURNO	6	69.9	0:10.49	1:14.14 [8]	0:57.91 [10]	0:47.42 [8]	0:36.60 [7]	0:24.89 [7]	0:12.93 [6]	6.66L	0:36.60	+2
		Sean Cormack		Overall	1000m	(0:16.23)	(0:10.49)	(0:10.82)	(0:11.71)	(0:11.96)	(0:12.93)			
9	4	CALM IS POWER	11	69.6	0:10.53	1:14.83 [9]	0:58.44 [11]	0:47.91 [10]	0:36.85 [11]	0:25.44 [11]	0:13.39 [10]	10.72L	0:36.85	-1
		Nathan Thomas		1000m	1000m	(0:16.39)	(0:10.53)	(0:11.06)	(0:11.41)	(0:12.05)	(0:13.39)			
10	5	INDICATIVE	3	70.5	0:10.65	1:15.22 [10]	0:59.58 [3]	0:48.93 [4]	0:37.90 [4]	0:26.02 [6]	0:13.75 [11]	13L	0:37.90	+4
		Isabella Teh		Overall	1000m	(0:15.64)	(0:10.65)	(0:11.03)	(0:11.88)	(0:12.27)	(0:13.75)			

Scratched: Puss Boots (#9), Swahili Mai (#15), Master Orr (#14)

Report Created: Fri 22 November 2024 17:03 GMT (Note: Timing is based on position data)

- [] Ranking at each section and finish
- -:--- No data available at this section

NA No data available

- SCN Saddle cloth number
- **DNF** Did not finish

DNT Did not track



Page 1/14



Race 7: Niesar Painting Class 2 Handicap - 1250m

22 November 2024 - 16:43



Track Rating: Soft 5, Weather: Overcast, Rail Position: True

Section Field		5				Overall 1:13.01 (0:15.46)	1000m 0:57.55 (0:10.56)	800m 0:46.99 (0:10.97)	600m 0:36.02 (0:11.44)	400m 0:24.58 (0:12.20)	200m 0:12.38 (0:12.38)		Last 600m 0:36.02	
Rank	TAE	3 Horse/Jockey	Barrier	Top Speed [km/h]	Fastest Section							Margin		Distance Travelled [m]
11	2	LISTENTOZOU	14	69.5	0:10.52	1:15.46 [11]	0:59.88 [2]	0:49.36 [2]	0:38.29 [3]	0:26.55 [4]	0:13.95 [12]	14.39L	0:38.29	+1
		Nathan Day		1000m	1000m	(0:15.58)	(0:10.52)	(0:11.07)	(0:11.74)	(0:12.60)	(0:13.95)			
12	12	FLYING ARTIST	13	69.1	0:10.56	1:15.56 [12]	1:00.10 [1]	0:49.54 [1]	0:38.57 [1]	0:27.13 [1]	0:14.68 [3]	15L	0:38.57	-5
		Tyler Leslight		1000m	1000m	(0:15.46)	(0:10.56)	(0:10.97)	(0:11.44)	(0:12.45)	(0:14.68)			

Scratched: Puss Boots (#9), Swahili Mai (#15), Master Orr (#14)

Report Created: Fri 22 November 2024 17:03 GMT (Note: Timing is based on position data)

- [] Ranking at each section and finish
- -:--- No data available at this section

NA No data available

SCN Saddle cloth number DNF Did not finish

DNT Did not track



Page 2/14

1	

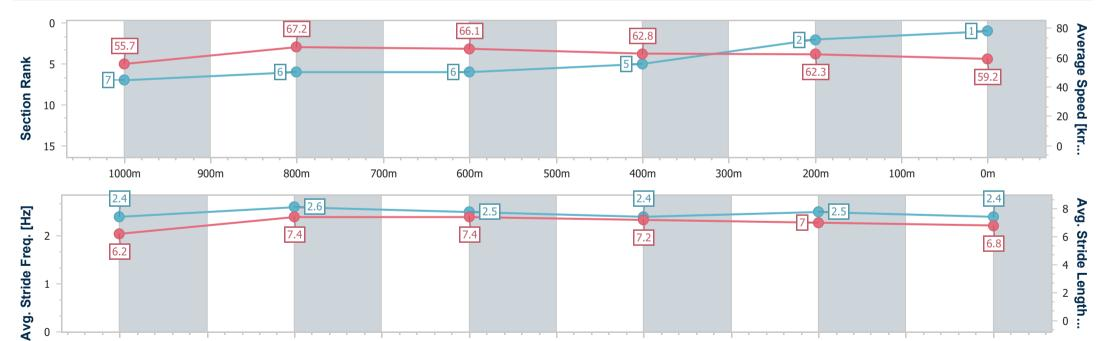
Horse/Jockey Name	Super Art
Final Rank	1
Fastest Section Time (Section)	0:10.52 (1000m)
Top Speed [km/h] (Section)	70.4 (Overall)
Race State	Finished

Race 7: Niesar Painting Class 2 Handicap - 1250m



22 November 2024 - 16:43 Track Rating: Soft 5, Weather: Overcast, Rail Position: True

Section	Overall	1000m	800m	600m	400m	200m			
Section Times	1:13.01 [1] (0:16.03)	0:56.98 [7] (0:10.52)	0:46.46 [6] (0:10.91)	0:35.55 [6] (0:11.64)	0:23.91 [5] (0:11.74)	0:12.17 [2] (0:12.17)			
Average Speed [km/h]	55.7	67.2	66.1	62.8	62.3	59.2			
Top Speed [km/h]	70.4	70.3	66.8	64.7	63.2	61.1			
Avg. Dist. to Rail [m]	3.1	2.8	2.0	2.7	5.5	6.4			
Avg. Stride Freq. [Hz]	2.4	2.6	2.5	2.4	2.5	2.4			
Avg. Stride Length [m]	6.2	7.4	7.4	7.2	7.0	6.8			



500m

400m

300m

200m

100m

data processed by

0m

Page 3/14

Report Created: Fri 22 November 2024 17:03 GMT+10

900m

800m

700m

600m

[] Ranking at each section and finish

-:--- No data available at this section

NA No data available

1000m

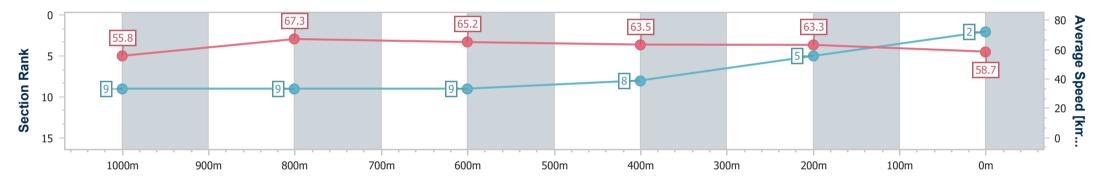
Horse/Jockey Name	King's Halo
Final Rank	2
Fastest Section Time (Section)	0:10.63 (1000m)
Top Speed [km/h] (Section)	70.4 (1000m)
Race State	Finished

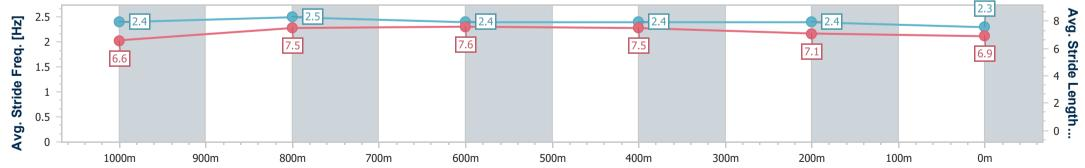
Race 7: Niesar Painting Class 2 Handicap - 1250m



22 November 2024 - 16:43 Track Rating: Soft 5, Weather: Overcast, Rail Position: True

Section	Overall	1000m	800m	600m	400m	200m			
Section Times	1:13.16 [2] (0:16.20)	0:56.96 [9] (0:10.63)	0:46.33 [9] (0:11.01)	0:35.32 [9] (0:11.50)	0:23.82 [8] (0:11.56)	0:12.26 [5] (0:12.26)			
Average Speed [km/h]	55.8	67.3	65.2	63.5	63.3	58.7			
Top Speed [km/h]	67.5	70.4	66.7	65.1	64.6	62.1			
Avg. Dist. to Rail [m]	2.8	0.9	0.9	1.8	5.1	6.5			
Avg. Stride Freq. [Hz]	2.4	2.5	2.4	2.4	2.4	2.3			
Avg. Stride Length [m]	6.6	7.5	7.6	7.5	7.1	6.9			





Report Created: Fri 22 November 2024 17:03 GMT+10

[] Ranking at each section and finish

-:--- No data available at this section

NA No data available



Page 4/14

Horse/Jockey Name	Candlelit
Final Rank	3
Fastest Section Time (Section)	0:10.32 (1000m)
Top Speed [km/h] (Section)	70.5 (1000m)
Race State	Finished

Ladbrokes Cannon Park QLD Professional

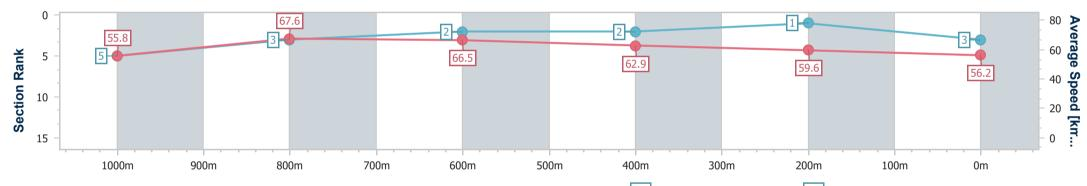
Race 7: Niesar Painting Class 2 Handicap - 1250m

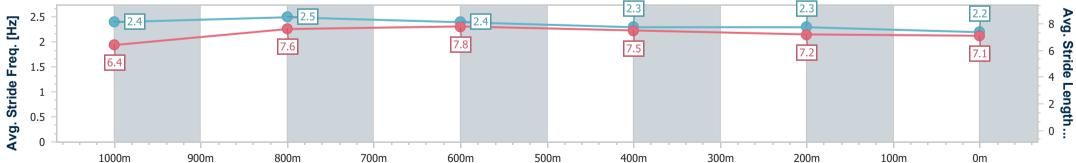


22 November 2024 - 16:43 Track Rating: Soft 5, Weather: Overcast, Rail Position: True

Section	Overall	1000m	800m	600m	400m	200m				
Section Times	1:13.43 [3] (0:15.93)	0:57.50 [5] (0:10.32)	0:47.18 [3] (0:10.86)	0:36.32 [2] (0:11.36)	0:24.96 [2] (0:12.16)	0:12.80 [1] (0:12.80)				
Average Speed [km/h]	55.8	67.6	66.5	62.9	59.6	56.2				
Top Speed [km/h]	69.5	70.5	68.0	65.4	61.1	57.5				
Avg. Dist. to Rail [m]	1.4	4.5	1.4	1.1	3.0	4.2				
Avg. Stride Freq. [Hz]	2.4	2.5	2.4	2.3	2.3	2.2				
Avg. Stride Length [m]	6.4	7.6	7.8	7.5	7.2	7.1				

RACING





Report Created: Fri 22 November 2024 17:03 GMT+10

Ranking at each section and finish 11

No data available at this section -0----

No data available NA



Page 5/14

Horse/Jockey Name	Zoraydah
Final Rank	4
Fastest Section Time (Section)	0:10.85 (1000m)
Top Speed [km/h] (Section)	69.1 (Overall)
Race State	Finished

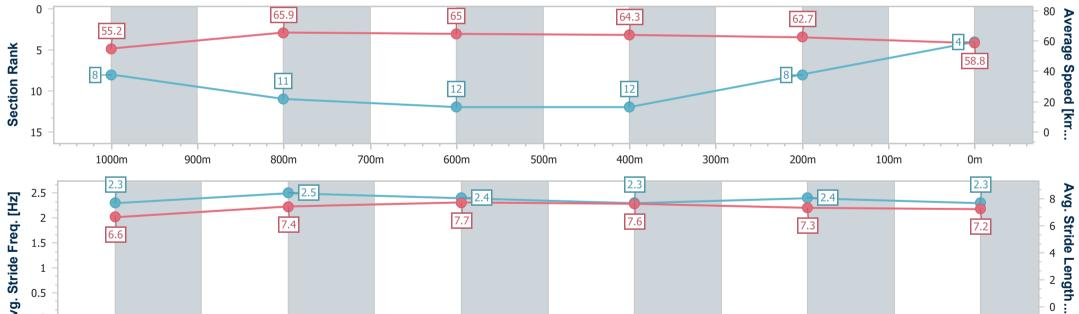
Ladbrokes Cannon Park QLD Professional

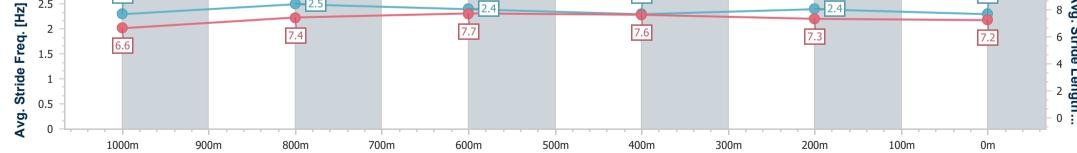
Race 7: Niesar Painting Class 2 Handicap - 1250m



22 November 2024 - 16:43 Track Rating: Soft 5, Weather: Overcast, Rail Position: True

Section	Overall	1000m	800m	600m	400m	200m				
Section Times	1:13.58 [4] (0:16.18)	0:57.40 [8] (0:10.85)	0:46.55 [11] (0:11.07)	0:35.48 [12] (0:11.52)	0:23.96 [12] (0:11.73)	0:12.23 [8] (0:12.23)				
Average Speed [km/h]	55.2	65.9	65.0	64.3	62.7	58.8				
Top Speed [km/h]	69.1	68.9	66.7	65.6	64.2	61.4				
Avg. Dist. to Rail [m]	2.7	2.1	2.8	3.5	9.4	9.4				
Avg. Stride Freq. [Hz]	2.3	2.5	2.4	2.3	2.4	2.3				
Avg. Stride Length [m]	6.6	7.4	7.7	7.6	7.3	7.2				





Report Created: Fri 22 November 2024 17:03 GMT+10

Ranking at each section and finish 11

No data available at this section -0----

NA No data available



Page 6/14

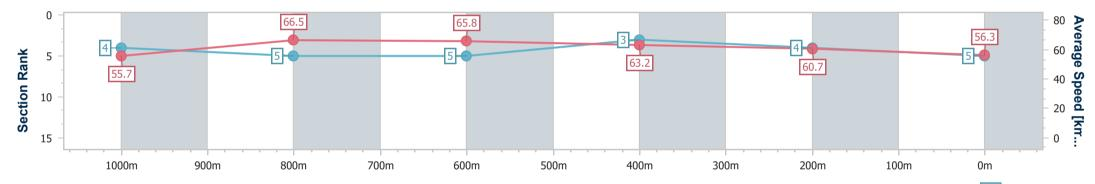
Horse/Jockey Name	She's Rewarding
Final Rank	5
Fastest Section Time (Section)	0:10.61 (1000m)
Top Speed [km/h] (Section)	70.2 (Overall)
Race State	Finished

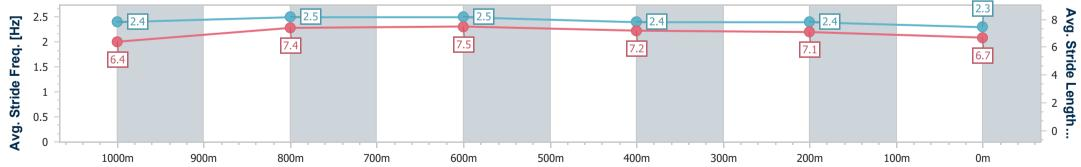
Race 7: Niesar Painting Class 2 Handicap - 1250m



22 November 2024 - 16:43 Track Rating: Soft 5, Weather: Overcast, Rail Position: True

Section	Overall	1000m	800m	600m	400m	200m				
Section Times	1:13.64 [5] (0:15.87)	0:57.77 [4] (0:10.61)	0:47.16 [5] (0:10.94)	0:36.22 [5] (0:11.46)	0:24.76 [3] (0:12.02)	0:12.74 [4] (0:12.74)				
Average Speed [km/h]	55.7	66.5	65.8	63.2	60.7	56.3				
Top Speed [km/h]	70.2	68.9	67.0	64.9	62.1	59.8				
Avg. Dist. to Rail [m]	5.0	2.5	0.5	1.2	4.6	6.5				
Avg. Stride Freq. [Hz]	2.4	2.5	2.5	2.4	2.4	2.3				
Avg. Stride Length [m]	6.4	7.4	7.5	7.2	7.1	6.7				





Report Created: Fri 22 November 2024 17:03 GMT+10

[] Ranking at each section and finish

-:--- No data available at this section

NA No data available



Page 7/14

Horse/Jockey Name	The Home Team
Final Rank	6
Fastest Section Time (Section)	0:10.51 (1000m)
Top Speed [km/h] (Section)	69.4 (1000m)
Race State	Finished

Race 7: Niesar Painting Class 2 Handicap - 1250m



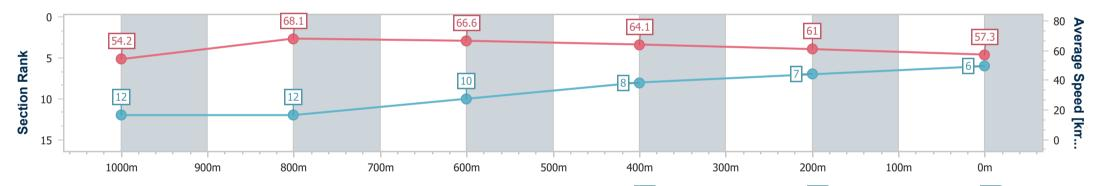
Page 8/14

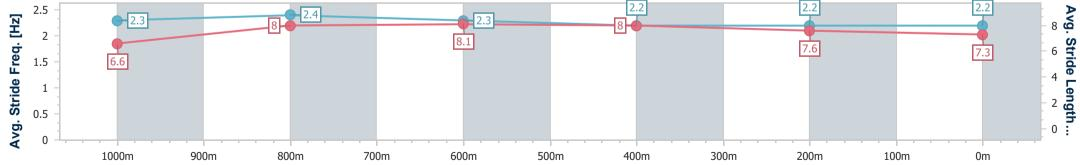
data processed by

22 November 2024 - 16:43 Track Rating: Soft 5, Weather: Overcast, Rail Position: True

Section	Overall	1000m	800m	600m	400m	200m				
Section Times	1:13.84 [6] (0:16.58)	0:57.26 [12] (0:10.51)	0:46.75 [12] (0:10.82)	0:35.93 [10] (0:11.43)	0:24.50 [8] (0:11.97)	0:12.53 [7] (0:12.53)				
Average Speed [km/h]	54.2	68.1	66.6	64.1	61.0	57.3				
Top Speed [km/h]	68.7	69.4	67.5	66.9	62.3	59.6				
Avg. Dist. to Rail [m]	3.6	1.1	1.3	2.7	3.3	6.3				
Avg. Stride Freq. [Hz]	2.3	2.4	2.3	2.2	2.2	2.2				
Avg. Stride Length [m]	6.6	8.0	8.1	8.0	7.6	7.3				

RACING GUEENSLAND





Report Created: Fri 22 November 2024 17:03 GMT+10

[] Ranking at each section and finish

-:--- No data available at this section

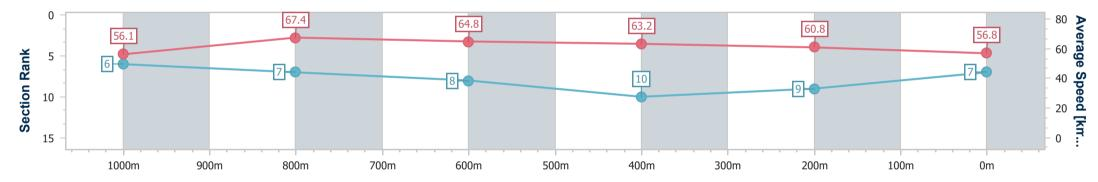
Horse/Jockey Name	Ellie's Dream
Final Rank	7
Fastest Section Time (Section)	0:10.57 (1000m)
Top Speed [km/h] (Section)	69.7 (Overall)
Race State	Finished

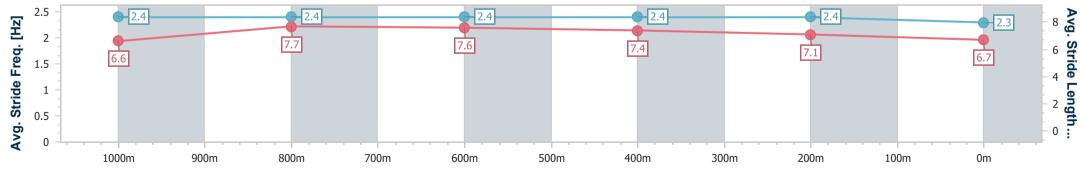
Race 7: Niesar Painting Class 2 Handicap - 1250m



22 November 2024 - 16:43 Track Rating: Soft 5, Weather: Overcast, Rail Position: True

Section	Overall	1000m	800m	600m	400m	200m				
Section Times	1:14.10 [7] (0:16.00)	0:58.10 [6] (0:10.57)	0:47.53 [7] (0:11.14)	0:36.39 [8] (0:11.67)	0:24.72 [10] (0:12.06)	0:12.66 [9] (0:12.66)				
Average Speed [km/h]	56.1	67.4	64.8	63.2	60.8	56.8				
Top Speed [km/h]	69.7	69.4	66.4	64.4	61.6	59.8				
Avg. Dist. to Rail [m]	2.5	1.9	3.3	3.8	7.4	8.6				
Avg. Stride Freq. [Hz]	2.4	2.4	2.4	2.4	2.4	2.3				
Avg. Stride Length [m]	6.6	7.7	7.6	7.4	7.1	6.7				





Report Created: Fri 22 November 2024 17:03 GMT+10

[] Ranking at each section and finish

-:--- No data available at this section

NA No data available



Page 9/14

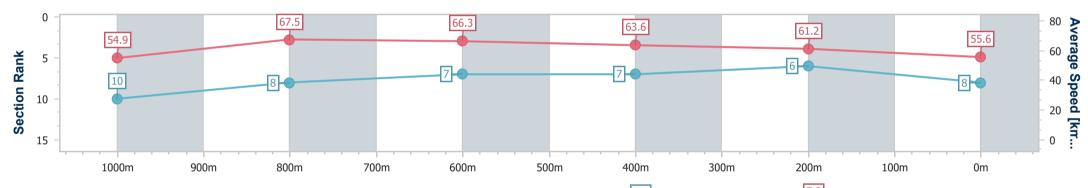
Horse/Jockey Name	Journo
Final Rank	8
Fastest Section Time (Section)	0:10.49 (1000m)
Top Speed [km/h] (Section)	69.9 (Overall)
Race State	Finished

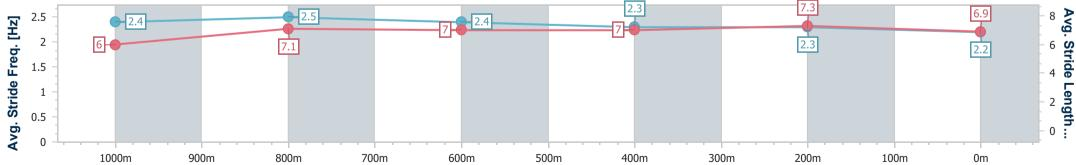
Race 7: Niesar Painting Class 2 Handicap - 1250m



22 November 2024 - 16:43 Track Rating: Soft 5, Weather: Overcast, Rail Position: True

Section	Overall	1000m	800m	600m	400m	200m				
Section Times	1:14.14 [8] (0:16.23)	0:57.91 [10] (0:10.49)	0:47.42 [8] (0:10.82)	0:36.60 [7] (0:11.71)	0:24.89 [7] (0:11.96)	0:12.93 [6] (0:12.93)				
Average Speed [km/h]	54.9	67.5	66.3	63.6	61.2	55.6				
Top Speed [km/h]	69.9	69.6	68.2	65.2	62.6	58.4				
Avg. Dist. to Rail [m]	2.3	2.4	2.6	4.4	5.4	6.3				
Avg. Stride Freq. [Hz]	2.4	2.5	2.4	2.3	2.3	2.2				
Avg. Stride Length [m]	6.0	7.1	7.0	7.0	7.3	6.9				





Report Created: Fri 22 November 2024 17:03 GMT+10

[] Ranking at each section and finish

-:--- No data available at this section

NA No data available



Page 10/14

Horse/Jockey Name	Calm Is Power
Final Rank	9
Fastest Section Time (Section)	0:10.53 (1000m)
Top Speed [km/h] (Section)	69.6 (1000m)
Race State	Finished

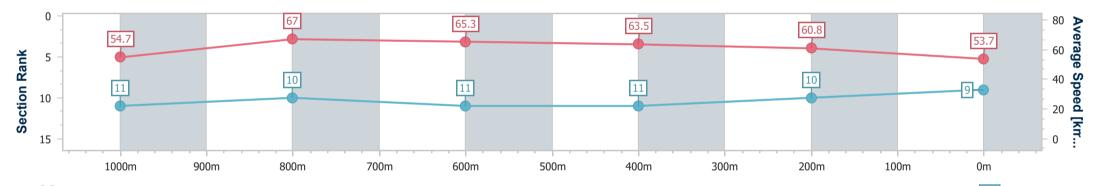
Ladbrokes Cannon Park QLD Professional

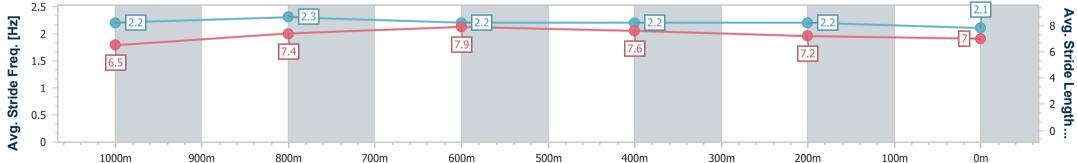
Race 7: Niesar Painting Class 2 Handicap - 1250m



22 November 2024 - 16:43 Track Rating: Soft 5, Weather: Overcast, Rail Position: True

Section	Overall	1000m	800m	600m	400m	200m				
Section Times	1:14.83 [9] (0:16.39)	0:58.44 [11] (0:10.53)	0:47.91 [10] (0:11.06)	0:36.85 [11] (0:11.41)	0:25.44 [11] (0:12.05)	0:13.39 [10] (0:13.39)				
Average Speed [km/h]	54.7	67.0	65.3	63.5	60.8	53.7				
Top Speed [km/h]	69.2	69.6	66.1	65.3	62.9	59.1				
Avg. Dist. to Rail [m]	3.2	2.7	0.7	1.6	7.4	9.1				
Avg. Stride Freq. [Hz]	2.2	2.3	2.2	2.2	2.2	2.1				
Avg. Stride Length [m]	6.5	7.4	7.9	7.6	7.2	7.0				





Report Created: Fri 22 November 2024 17:03 GMT+10

Ranking at each section and finish 11

No data available at this section -0----

NA No data available



Page 11/14

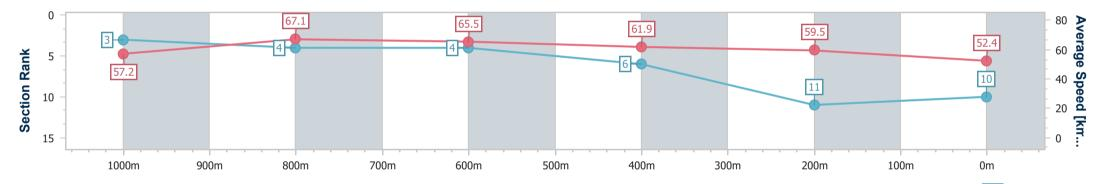
Horse/Jockey Name	Indicative
Final Rank	10
Fastest Section Time (Section)	0:10.65 (1000m)
Top Speed [km/h] (Section)	70.5 (Overall)
Race State	Finished

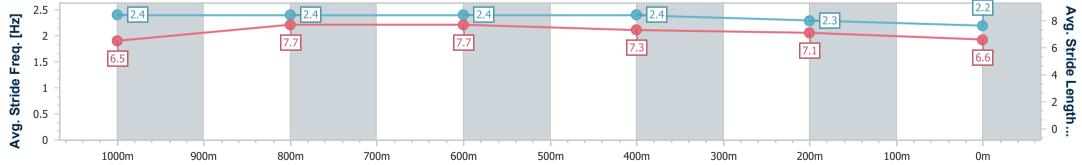
Race 7: Niesar Painting Class 2 Handicap - 1250m



22 November 2024 - 16:43 Track Rating: Soft 5, Weather: Overcast, Rail Position: True

Section	Overall	1000m	800m	600m	400m	200m				
Section Times	1:15.22 [10] (0:15.64)	0:59.58 [3] (0:10.65)	0:48.93 [4] (0:11.03)	0:37.90 [4] (0:11.88)	0:26.02 [6] (0:12.27)	0:13.75 [11] (0:13.75)				
Average Speed [km/h]	57.2	67.1	65.5	61.9	59.5	52.4				
Top Speed [km/h]	70.5	69.5	66.8	65.1	61.1	56.6				
Avg. Dist. to Rail [m]	2.7	2.1	2.8	3.4	5.6	5.8				
Avg. Stride Freq. [Hz]	2.4	2.4	2.4	2.4	2.3	2.2				
Avg. Stride Length [m]	6.5	7.7	7.7	7.3	7.1	6.6				





Report Created: Fri 22 November 2024 17:03 GMT+10

[] Ranking at each section and finish

-:--- No data available at this section

NA No data available



Page 12/14

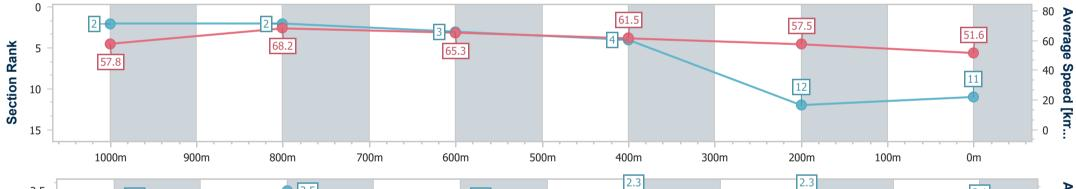
Horse/Jockey Name	Listentozou
Final Rank	11
Fastest Section Time (Section)	0:10.52 (1000m)
Top Speed [km/h] (Section)	69.5 (1000m)
Race State	Finished

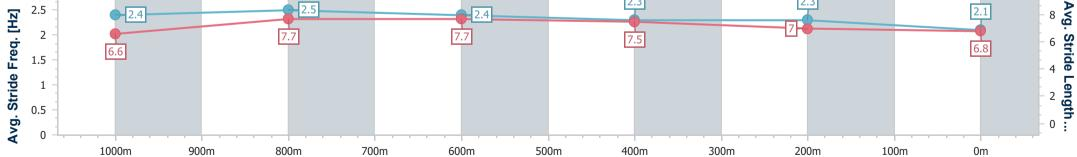
Race 7: Niesar Painting Class 2 Handicap - 1250m



22 November 2024 - 16:43 Track Rating: Soft 5, Weather: Overcast, Rail Position: True

Section	Overall	1000m	800m	600m	400m	200m				
Section Times	1:15.46 [11] (0:15.58)	0:59.88 [2] (0:10.52)	0:49.36 [2] (0:11.07)	0:38.29 [3] (0:11.74)	0:26.55 [4] (0:12.60)	0:13.95 [12] (0:13.95)				
Average Speed [km/h]	57.8	68.2	65.3	61.5	57.5	51.6				
Top Speed [km/h]	65.2	69.5	66.5	63.9	60.4	55.0				
Avg. Dist. to Rail [m]	4.0	1.1	1.6	0.9	3.0	4.6				
Avg. Stride Freq. [Hz]	2.4	2.5	2.4	2.3	2.3	2.1				
Avg. Stride Length [m]	6.6	7.7	7.7	7.5	7.0	6.8				





Report Created: Fri 22 November 2024 17:03 GMT+10

[] Ranking at each section and finish

-:--.- No data available at this section

NA No data available



Page 13/14

	Horse/Jockey Name	Flying Artist
	Final Rank	12
	Fastest Section Time (Section)	0:10.56 (1000m)
	Top Speed [km/h] (Section)	69.1 (1000m)
	Race State	Finished

Race 7: Niesar Painting Class 2 Handicap - 1250m



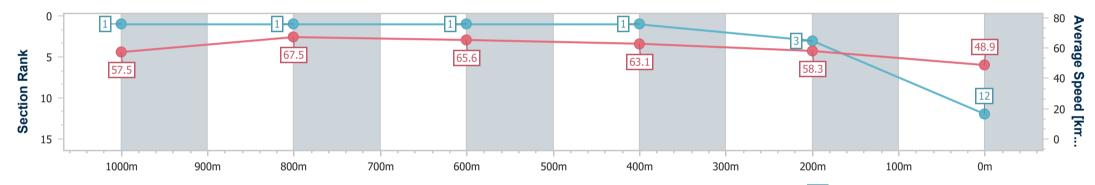
Page 14/14

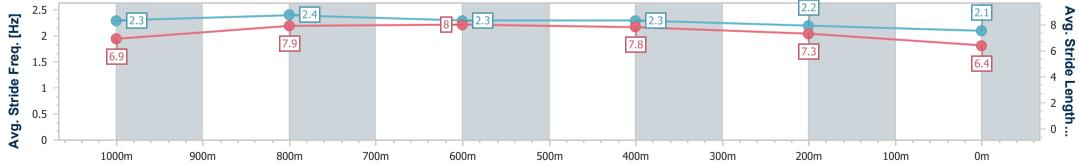
TRIPLESDATA

22 November 2024 - 16:43 Track Rating: Soft 5, Weather: Overcast, Rail Position: True

data processed by

Section	Overall	1000m	800m	600m	400m	200m				
Section Times	1:15.56 [12] (0:15.46)	1:00.10 [1] (0:10.56)	0:49.54 [1] (0:10.97)	0:38.57 [1] (0:11.44)	0:27.13 [1] (0:12.45)	0:14.68 [3] (0:14.68)				
Average Speed [km/h]	57.5	67.5	65.6	63.1	58.3	48.9				
Top Speed [km/h]	68.4	69.1	67.4	65.1	61.7	53.9				
Avg. Dist. to Rail [m]	4.4	2.0	0.4	1.1	3.0	1.2				
Avg. Stride Freq. [Hz]	2.3	2.4	2.3	2.3	2.2	2.1				
Avg. Stride Length [m]	6.9	7.9	8.0	7.8	7.3	6.4				





Report Created: Fri 22 November 2024 17:03 GMT+10

[] Ranking at each section and finish

-:--- No data available at this section



Race 8: Orrcon Steel BENCHMARK 55 Handicap - 950m

22 November 2024 - 17:30



Track Rating: Soft 5, Weather: Overcast, Rail Position: True

Section Field		S				Overall 0:54.53 (0:10.19)	800m 0:44.34 (0:10.23)	600m 0:34.11 (0:10.75)	400m 0:23.36 (0:11.24)	200m 0:12.12 (0:12.12)		Last 600m 0:34.11	
Rank	TAI	3 Horse/Jockey	Barrier	Top Speed [km/h]	Fastest Section						Margin		Distance Travelled [m]
1	11	OUT OF SIGHT	9	71.6	0:10.19	0:54.53 [1]	0:44.34 [1]	0:34.11 [1]	0:23.27 [2]	0:11.86 [2]	0:54.53	0:34.11	
		Jackson Murphy		800m	Overall	(0:10.19)	(0:10.23)	(0:10.84)	(0:11.41)	(0:11.86)			
2	2	MUTAFIQ	7	72.2	0:10.14	0:54.54 [2]	0:43.93 [5]	0:33.79 [4]	0:22.99 [4]	0:11.81 [3]	0.05L	0:33.79	+1
		Masayuki Abe		800m	800m	(0:10.61)	(0:10.14)	(0:10.80)	(0:11.18)	(0:11.81)			
3	1	SATURDAY VIBES	6	72.0	0:10.20	0:54.79 [3]	0:44.55 [2]	0:34.35 [2]	0:23.62 [1]	0:12.38 [1]	1.54L	0:34.35	-1
		Ryan Wiggins		800m	800m	(0:10.24)	(0:10.20)	(0:10.73)	(0:11.24)	(0:12.38)			
4	6	BEAN WARRIOR	4	70.5	0:10.28	0:54.91 [4]	0:44.58 [3]	0:34.30 [3]	0:23.37 [3]	0:12.09 [4]	2.24L	0:34.30	-1
		Jenna Edwards		800m	800m	(0:10.33)	(0:10.28)	(0:10.93)	(0:11.28)	(0:12.09)			
5	3	TARGETED	12	72.0	0:10.16	0:55.17 [5]	0:44.44 [6]	0:34.28 [6]	0:23.41 [5]	0:12.12 [5]	3.8L	0:34.28	-1
		Lacey Morrison		800m	800m	(0:10.73)	(0:10.16)	(0:10.87)	(0:11.29)	(0:12.12)			
6	7	COURTING SARA	1	69.7	0:10.52	0:55.21 [6]	0:44.44 [7]	0:33.92 [9]	0:23.35 [6]	0:12.10 [6]	4L	0:33.92	-5
		Sean Cormack		600m	800m	(0:10.77)	(0:10.52)	(0:10.57)	(0:11.25)	(0:12.10)			
7	10	FIND MY CALM	2	70.6	0:10.57	0:55.24 [7]	0:44.16 [10]	0:33.59 [10]	0:22.83 [10]	0:11.71 [8]	4.2L	0:33.59	+0
		Nathan Day		600m	800m	(0:11.08)	(0:10.57)	(0:10.76)	(0:11.12)	(0:11.71)			
8	5	HERNE HILL	8	71.6	0:10.23	0:55.39 [8]	0:44.42 [8]	0:34.19 [7]	0:23.50 [7]	0:11.95 [7]	5.05L	0:34.19	+2
		Michael Murphy		800m	800m	(0:10.97)	(0:10.23)	(0:10.69)	(0:11.55)	(0:11.95)			
9	12	GROVERS PREDICTION	11	70.7	0:10.30	0:55.59 [9]	0:44.61 [9]	0:34.31 [8]	0:23.48 [9]	0:11.87 [10]	6.25L	0:34.31	+3
		Pietro Romeo		600m	800m	(0:10.98)	(0:10.30)	(0:10.83)	(0:11.61)	(0:11.87)			
10	13	MASTER ORR	13	70.6	0:10.26	0:56.93 [10]	0:46.36 [4]	0:36.10 [5]	0:25.03 [8]	0:13.30 [9]	14.13L	0:36.10	+7
		Adam Sewell		800m	800m	(0:10.57)	(0:10.26)	(0:11.07)	(0:11.73)	(0:13.30)			

Scratched: The Wallet (#8), Dystopian (#4), Kitema (#9)

Report Created: Fri 22 November 2024 18:15 GMT (Note: Timing is based on position data)

- [] Ranking at each section and finish
- -:--- No data available at this section
- NA No data available

- SCN Saddle cloth number DNF Did not finish
- **DNT** Did not track



Page 1/11

'	

Т

Out Of Sight
1
0:10.19 (Overall)
71.6 (800m)
Finished

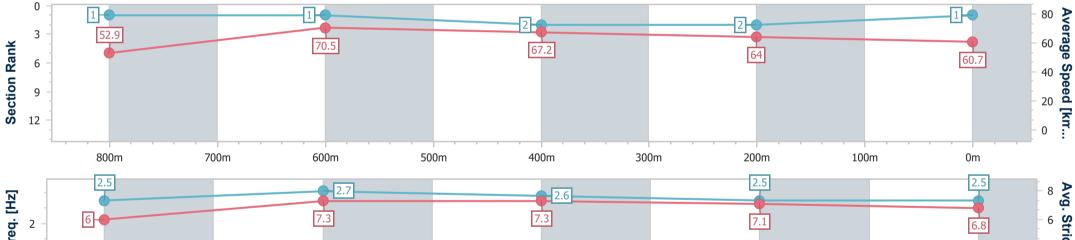
Ladbrokes Cannon Park QLD Professional

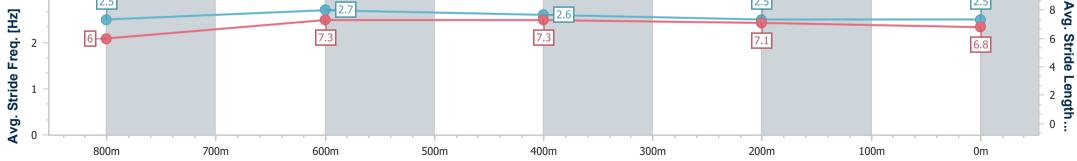
Race 8: Orrcon Steel BENCHMARK 55 Handicap - 950m 22 November 2024 - 17:30



Track Rating: Soft 5, Weather: Overcast, Rail Position: True

Section	Overall	800m	600m	400m	200m
Section Times	0:54.53 [1] (0:10.19)	0:44.34 [1] (0:10.23)	0:34.11 [1] (0:10.84)	0:23.27 [2] (0:11.41)	0:11.86 [2] (0:11.86)
Average Speed [km/h]	52.9	70.5	67.2	64.0	60.7
Top Speed [km/h]	70.5	71.6	68.4	64.8	63.7
Avg. Dist. to Rail [m]	8.8	1.0	1.4	6.0	6.6
Avg. Stride Freq. [Hz]	2.5	2.7	2.6	2.5	2.5
Avg. Stride Length [m]	6.0	7.3	7.3	7.1	6.8





Report Created: Fri 22 November 2024 18:15 GMT+10

[] Ranking at each section and finish

-:--- No data available at this section

NA No data available



Page 2/11

Mutafiq
2
0:10.14 (800m)
72.2 (800m)
Finished

Race 8: Orrcon Steel BENCHMARK 55 Handicap - 950m 22 November 2024 - 17:30



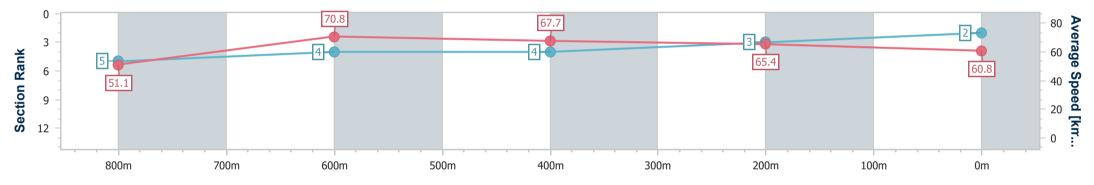
Page 3/11

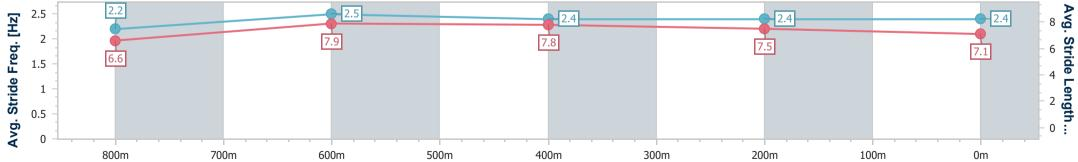
TRIPLESDATA

data processed by

Track Rating: Soft 5, Weather: Overcast, Rail Position: True

Section	Overall	800m	600m	400m	200m				
Section Times	0:54.54 [2] (0:10.61)	0:43.93 [5] (0:10.14)	0:33.79 [4] (0:10.80)	0:22.99 [4] (0:11.18)	0:11.81 [3] (0:11.81)				
Average Speed [km/h]	51.1	70.8	67.7	65.4	60.8				
Top Speed [km/h]	67.8	72.2	71.3	65.6	64.5				
Avg. Dist. to Rail [m]	7.0	1.1	2.4	5.7	8.6				
Avg. Stride Freq. [Hz]	2.2	2.5	2.4	2.4	2.4				
Avg. Stride Length [m]	6.6	7.9	7.8	7.5	7.1				





Report Created: Fri 22 November 2024 18:15 GMT+10

[] Ranking at each section and finish

-:--- No data available at this section

Saturday Vibes
3
0:10.20 (800m)
72.0 (800m)
Finished

Race 8: Orrcon Steel BENCHMARK 55 Handicap - 950m 22 November 2024 - 17:30



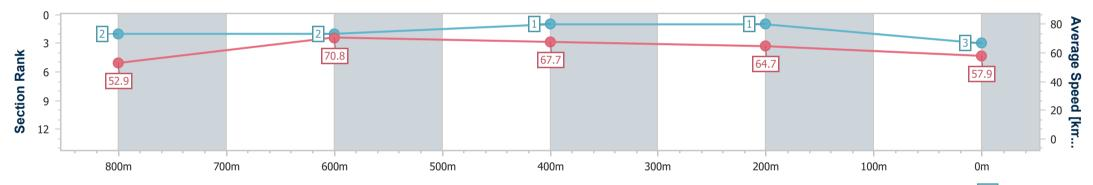
Page 4/11

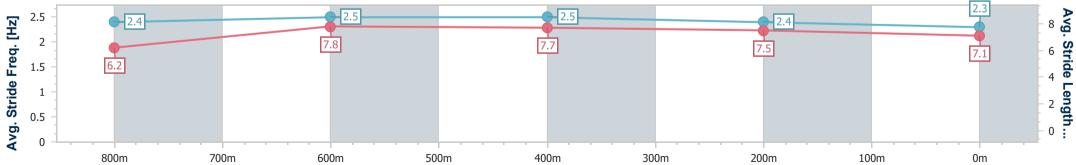
TRIPLESDATA

data processed by

Track Rating: Soft 5, Weather: Overcast, Rail Position: True

Section	Overall	800m	600m	400m	200m				
Section Times	0:54.79 [3] (0:10.24)	0:44.55 [2] (0:10.20)	0:34.35 [2] (0:10.73)	0:23.62 [1] (0:11.24)	0:12.38 [1] (0:12.38)				
Average Speed [km/h]	52.9	70.8	67.7	64.7	57.9				
Top Speed [km/h]	71.3	72.0	69.5	66.7	61.4				
Avg. Dist. to Rail [m]	5.1	0.7	1.6	3.9	3.7				
Avg. Stride Freq. [Hz]	2.4	2.5	2.5	2.4	2.3				
Avg. Stride Length [m]	6.2	7.8	7.7	7.5	7.1				





Report Created: Fri 22 November 2024 18:15 GMT+10

[] Ranking at each section and finish

-:--- No data available at this section

E

Т

Bean Warrior
4
0:10.28 (800m)
70.5 (800m)
Finished

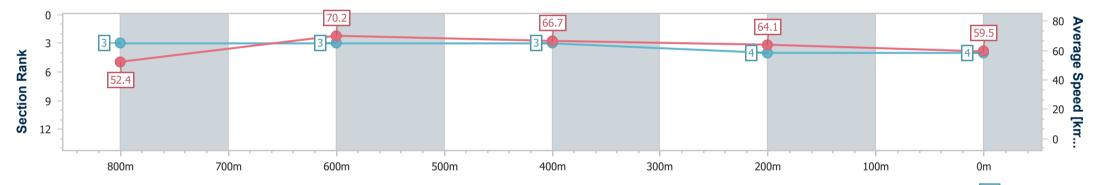
Ladbrokes Cannon Park QLD Professional

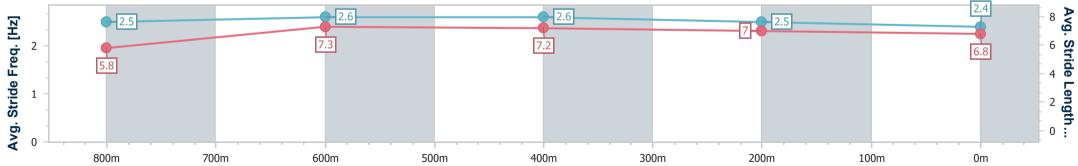
Race 8: Orrcon Steel BENCHMARK 55 Handicap - 950m 22 November 2024 - 17:30



Track Rating: Soft 5, Weather: Overcast, Rail Position: True

Section	Overall	800m	600m	400m	200m
Section Times	0:54.91 [4] (0:10.33)	0:44.58 [3] (0:10.28)	0:34.30 [3] (0:10.93)	0:23.37 [3] (0:11.28)	0:12.09 [4] (0:12.09)
Average Speed [km/h]	52.4	70.2	66.7	64.1	59.5
Top Speed [km/h]	70.4	70.5	69.5	65.2	63.4
Avg. Dist. to Rail [m]	2.6	0.4	2.0	2.9	4.7
Avg. Stride Freq. [Hz]	2.5	2.6	2.6	2.5	2.4
Avg. Stride Length [m]	5.8	7.3	7.2	7.0	6.8





Report Created: Fri 22 November 2024 18:15 GMT+10

[] Ranking at each section and finish

-:--- No data available at this section

NA No data available



Page 5/11

'	

E

Т

Targeted
5
0:10.16 (800m)
72.0 (800m)
Finished

Ladbrokes Cannon Park QLD Professional

Race 8: Orrcon Steel BENCHMARK 55 Handicap - 950m 22 November 2024 - 17:30

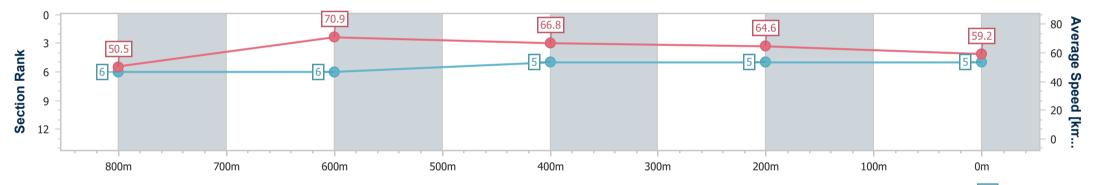


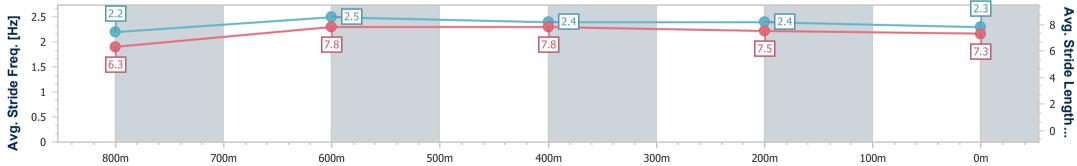
Page 6/11

data processed by

Track Rating: Soft 5, Weather: Overcast, Rail Position: True

Section	Overall	800m	600m	400m	200m
Section Times	0:55.17 [5] (0:10.73)	0:44.44 [6] (0:10.16)	0:34.28 [6] (0:10.87)	0:23.41 [5] (0:11.29)	0:12.12 [5] (0:12.12)
Average Speed [km/h]	50.5	70.9	66.8	64.6	59.2
Top Speed [km/h]	70.8	72.0	70.1	66.1	63.8
Avg. Dist. to Rail [m]	8.2	2.0	1.4	4.9	6.0
Avg. Stride Freq. [Hz]	2.2	2.5	2.4	2.4	2.3
Avg. Stride Length [m]	6.3	7.8	7.8	7.5	7.3





Report Created: Fri 22 November 2024 18:15 GMT+10

[] Ranking at each section and finish

-:--- No data available at this section

Horse/Jockey Name	Courting Sara
Final Rank	6
Fastest Section Time (Section)	0:10.52 (800m)
Top Speed [km/h] (Section)	69.7 (600m)
Race State	Finished

Race 8: Orrcon Steel BENCHMARK 55 Handicap - 950m 22 November 2024 - 17:30

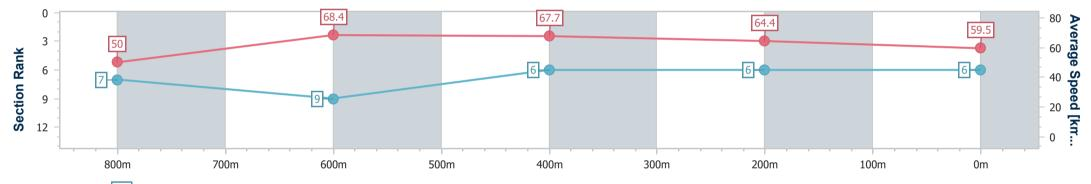


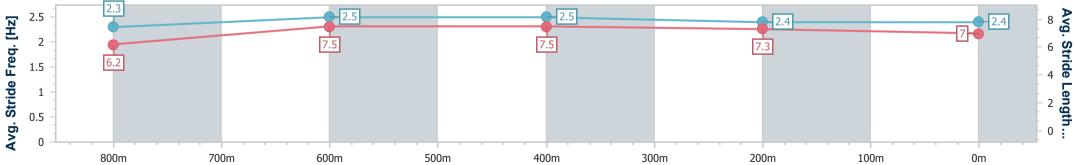
Page 7/11

data processed by

Track Rating: Soft 5, Weather: Overcast, Rail Position: True

Section	Overall	800m	600m	400m	200m
Section Times	0:55.21 [6] (0:10.77)	0:44.44 [7] (0:10.52)	0:33.92 [9] (0:10.57)	0:23.35 [6] (0:11.25)	0:12.10 [6] (0:12.10)
Average Speed [km/h]	50.0	68.4	67.7	64.4	59.5
Top Speed [km/h]	67.3	69.6	69.7	65.5	62.0
Avg. Dist. to Rail [m]	1.1	2.8	1.7	4.1	5.8
Avg. Stride Freq. [Hz]	2.3	2.5	2.5	2.4	2.4
Avg. Stride Length [m]	6.2	7.5	7.5	7.3	7.0





Report Created: Fri 22 November 2024 18:15 GMT+10

[] Ranking at each section and finish

-:--- No data available at this section

E

Т

Find My Calm
7
0:10.57 (800m)
70.6 (600m)
Finished

Ladbrokes Cannon Park QLD Professional

Race 8: Orrcon Steel BENCHMARK 55 Handicap - 950m

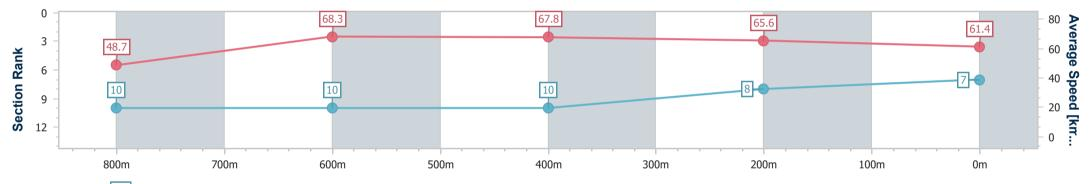


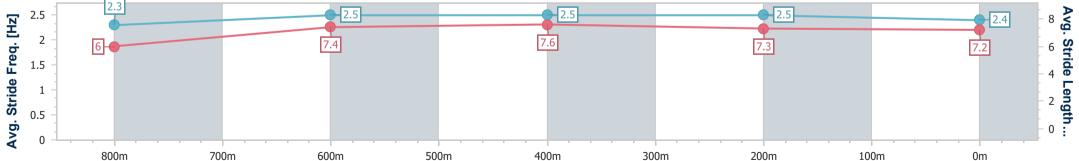
Page 8/11

data processed by

22 November 2024 - 17:30 Track Rating: Soft 5, Weather: Overcast, Rail Position: True

Section	Overall	800m	600m	400m	200m				
Section Times	0:55.24 [7] (0:11.08)	0:44.16 [10] (0:10.57)	0:33.59 [10] (0:10.76)	0:22.83 [10] (0:11.12)	0:11.71 [8] (0:11.71)				
Average Speed [km/h]	48.7	68.3	67.8	65.6	61.4				
Top Speed [km/h]	65.2	70.6	70.6	66.6	64.1				
Avg. Dist. to Rail [m]	3.0	1.8	2.2	5.3	3.6				
Avg. Stride Freq. [Hz]	2.3	2.5	2.5	2.5	2.4				
Avg. Stride Length [m]	6.0	7.4	7.6	7.3	7.2				





Report Created: Fri 22 November 2024 18:15 GMT+10

[] Ranking at each section and finish

-:--- No data available at this section

5	

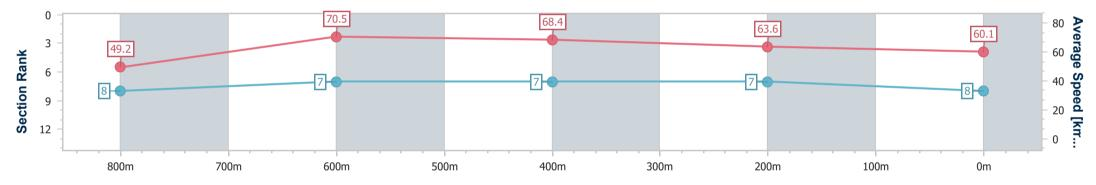
Horse/Jockey Name	Herne Hill
Final Rank	8
Fastest Section Time (Section)	0:10.23 (800m)
Top Speed [km/h] (Section)	71.6 (800m)
Race State	Finished

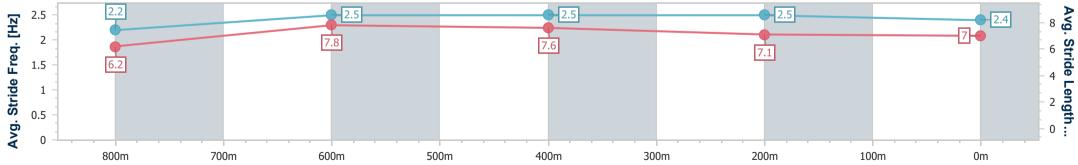
Race 8: Orrcon Steel BENCHMARK 55 Handicap - 950m 22 November 2024 - 17:30



Track Rating: Soft 5, Weather: Overcast, Rail Position: True

Section	Overall	800m	600m	400m	200m			
Section Times	0:55.39 [8] (0:10.97)	0:44.42 [8] (0:10.23)	0:34.19 [7] (0:10.69)	0:23.50 [7] (0:11.55)	0:11.95 [7] (0:11.95)			
Average Speed [km/h]	49.2	70.5	68.4	63.6	60.1			
Top Speed [km/h]	68.2	71.6	71.0	64.8	63.3			
Avg. Dist. to Rail [m]	3.8	0.4	2.4	8.0	9.1			
Avg. Stride Freq. [Hz]	2.2	2.5	2.5	2.5	2.4			
Avg. Stride Length [m]	6.2	7.8	7.6	7.1	7.0			





Report Created: Fri 22 November 2024 18:15 GMT+10

[] Ranking at each section and finish

-:--- No data available at this section

NA No data available



Page 9/11

E

Т

Horse/Jockey Name	Grovers Prediction
Final Rank	9
Fastest Section Time (Section)	0:10.30 (800m)
Гор Speed [km/h] (Section)	70.7 (600m)
Race State	Finished

Ladbrokes Cannon Park QLD Professional

Race 8: Orrcon Steel BENCHMARK 55 Handicap - 950m 22 November 2024 - 17:30



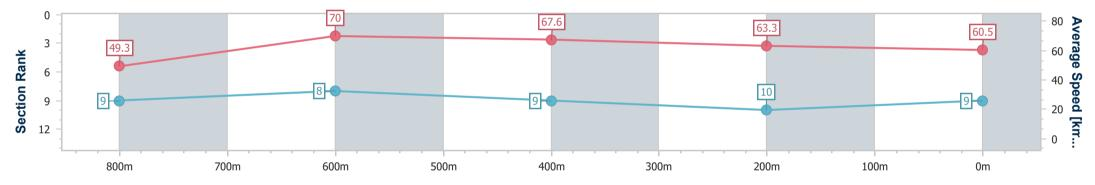
Page 10/11

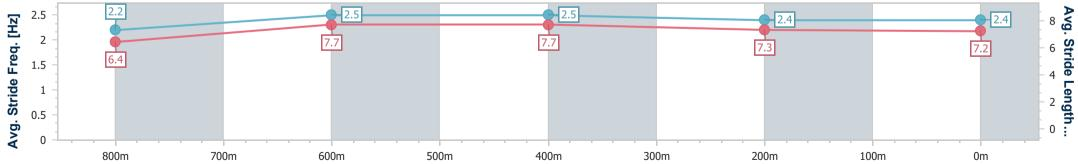
TRIPLESDATA

data processed by

Track Rating: Soft 5, Weather: Overcast, Rail Position: True

Section	Overall	800m	600m	400m	200m				
Section Times	0:55.59 [9] (0:10.98)	0:44.61 [9] (0:10.30)	0:34.31 [8] (0:10.83)	0:23.48 [9] (0:11.61)	0:11.87 [10] (0:11.87)				
Average Speed [km/h]	49.3	70.0	67.6	63.3	60.5				
Top Speed [km/h]	68.7	70.7	70.7	64.3	63.0				
Avg. Dist. to Rail [m]	7.7	3.7	3.2	6.6	8.1				
Avg. Stride Freq. [Hz]	2.2	2.5	2.5	2.4	2.4				
Avg. Stride Length [m]	6.4	7.7	7.7	7.3	7.2				





Report Created: Fri 22 November 2024 18:15 GMT+10

[] Ranking at each section and finish

-:--- No data available at this section

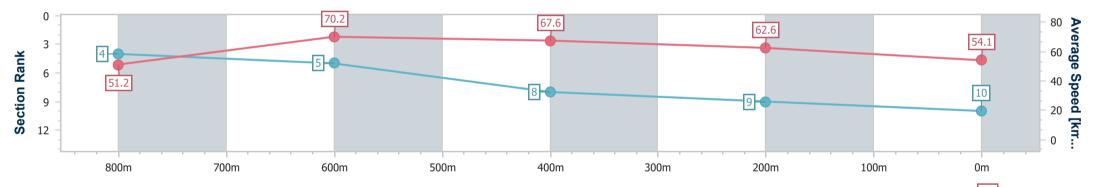
Horse/Jockey Name	Master Orr
Final Rank	10
Fastest Section Time (Section)	0:10.26 (800m)
Top Speed [km/h] (Section)	70.6 (800m)
Race State	Finished

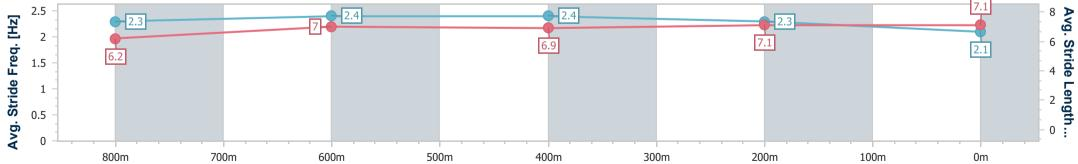
Race 8: Orrcon Steel BENCHMARK 55 Handicap - 950m



22 November 2024 - 17:30 Track Rating: Soft 5, Weather: Overcast, Rail Position: True

Section	Overall	800m	600m	400m	200m				
Section Times	0:56.93 [10] (0:10.57)	0:46.36 [4] (0:10.26)	0:36.10 [5] (0:11.07)	0:25.03 [8] (0:11.73)	0:13.30 [9] (0:13.30)				
Average Speed [km/h]	51.2	70.2	67.6	62.6	54.1				
Top Speed [km/h]	68.5	70.6	70.5	65.2	59.6				
Avg. Dist. to Rail [m]	11.4	6.4	6.5	7.5	8.0				
Avg. Stride Freq. [Hz]	2.3	2.4	2.4	2.3	2.1	· · · · · · · · · · · · · · · · · · ·			
Avg. Stride Length [m]	6.2	7.0	6.9	7.1	7.1				





Report Created: Fri 22 November 2024 18:15 GMT+10

[] Ranking at each section and finish

-:--- No data available at this section

NA No data available



Page 11/11