

Race 4: GREAT NORTHERN BREWING CO QTIS Three-Year-Old Handicap - 1000m

17 November 2024 - 14:51



Track Rating: Good 4, Weather: Fine, Rail Position: +4m 1000m-0m, +0m Remainder

Section Field		s				Overall 0:56.82 (0:12.76)	800m 0:44.06 (0:10.20)	600m 0:33.86 (0:10.84)	400m 0:23.02 (0:11.12)	200m 0:11.90 (0:11.90)		Last 600m 0:33.86	
Rank	TAB	B Horse/Jockey	Barrier	Top Speed [km/h]	Fastest Section						Margin		Distance Travelled [m]
1	1	HEAD HONCHO	6	73.7	0:10.04	0:56.82 [1]	0:43.78 [5]	0:33.74 [3]	0:23.02 [1]	0:11.90 [1]	0:56.82	0:33.74	
		Micheal McDonald		800m	800m	(0:13.04)	(0:10.04)	(0:10.72)	(0:11.12)	(0:11.90)			
2	3	OBLIGATED	7	73.1	0:10.11	0:56.83 [2]	0:43.68 [7]	0:33.57 [6]	0:22.82 [5]	0:11.70 [3]	0.07L	0:33.57	+1
		Nathan Day		800m	800m	(0:13.15)	(0:10.11)	(0:10.75)	(0:11.12)	(0:11.70)			
3	11	ROCKY BLONDE	1	73.4	0:10.20	0:57.08 [3]	0:44.32 [1]	0:34.12 [1]	0:23.26 [2]	0:11.96 [2]	1.53L	0:34.12	-4
		Adam Sewell		800m	800m	(0:12.76)	(0:10.20)	(0:10.86)	(0:11.30)	(0:11.96)			
4	6	COSMIC ATOM	5	72.6	0:10.13	0:57.09 [4]	0:43.87 [8]	0:33.74 [7]	0:23.04 [6]	0:11.92 [5]	1.59L	0:33.74	-3
		Lacey Morrison		800m	800m	(0:13.22)	(0:10.13)	(0:10.70)	(0:11.12)	(0:11.92)			
5	10	ALLEZ PARIS	2	73.2	0:10.24	0:57.11 [5]	0:44.29 [2]	0:34.05 [2]	0:23.17 [3]	0:11.97 [4]	1.73L	0:34.05	+0
		Isabella Teh		800m	800m	(0:12.82)	(0:10.24)	(0:10.88)	(0:11.20)	(0:11.97)			
6	5	SMART MISSION	10	72.5	0:10.15	0:57.16 [6]	0:43.72 [11]	0:33.57 [11]	0:22.84 [11]	0:11.62 [9]	2L	0:33.57	-1
		Graham Kliese		800m	800m	(0:13.44)	(0:10.15)	(0:10.73)	(0:11.22)	(0:11.62)			
7	2	TIME TO PROPHET	4	73.8	0:10.11	0:57.18 [7]	0:43.88 [10]	0:33.77 [9]	0:22.98 [7]	0:11.85 [7]	2.1L	0:33.77	-4
		Ashley Butler		Overall	800m	(0:13.30)	(0:10.11)	(0:10.79)	(0:11.13)	(0:11.85)			
8	4	FRASER'S RIDGE	8	72.3	0:10.26	0:57.30 [8]	0:44.00 [9]	0:33.74 [10]	0:23.03 [9]	0:11.88 [8]	2.82L	0:33.74	+2
		Michael Murphy		800m	800m	(0:13.30)	(0:10.26)	(0:10.71)	(0:11.15)	(0:11.88)			
9	7	I'LLTELLYOUSO	3	73.3	0:10.12	0:57.38 [9]	0:44.31 [6]	0:34.19 [5]	0:23.40 [4]	0:12.11 [6]	3.29L	0:34.19	-3
		Nathan Thomas		800m	800m	(0:13.07)	(0:10.12)	(0:10.79)	(0:11.29)	(0:12.11)			
10	9	ITHINKBETTA	11	71.7	0:10.45	0:58.10 [10]	0:45.19 [3]	0:34.74 [8]	0:23.81 [10]	0:12.42 [10]	7.55L	0:34.74	+6
		Jackson Murphy		800m	800m	(0:12.91)	(0:10.45)	(0:10.93)	(0:11.39)	(0:12.42)			

Report Created: Sun 17 November 2024 15:22 GM (Note: Timing is based on position data)

[] Ranking at each section and finish

NA

No data available at this section
No data available

SCN Saddle cloth number
DNF Did not finish
DNT Did not track





Race 4: GREAT NORTHERN BREWING CO QTIS Three-Year-Old Handicap - 1000m

17 November 2024 - 14:51



Track Rating: Good 4, Weather: Fine, Rail Position: +4m 1000m-0m, +0m Remainder

Section Field		5				Overall 0:56.82 (0:12.76)	800m 0:44.06 (0:10.20)	600m 0:33.86 (0:10.84)	400m 0:23.02 (0:11.12)	200m 0:11.90 (0:11.90)		Last 600m 0:33.86	
Rank	TAI	B Horse/Jockey	Barrier	Top Speed [km/h]	Fastest Section						Margin		Distance Travelled [m]
11	8	HAND GRENADE	9	72.7	0:10.23	0:58.35 [11]	0:45.41 [4]	0:35.18 [4]	0:24.13 [8]	0:12.39 [11]	8.99L	0:35.18	+3
		Pietro Romeo		800m	800m	(0:12.94)	(0:10.23)	(0:11.05)	(0:11.74)	(0:12.39)			





NA

Ranking at each section and finish No data available at this section No data available SCN Saddle cloth number
DNF Did not finish
DNT Did not track





Horse/Jockey Name Final Rank Fastest Section Time (Section) Top Speed [km/h] (Section) Race State Head Honcho 0:10.04 (800m) 73.7 (800m) Finished



Townsville QLD Professional

Race 4: GREAT NORTHERN BREWING CO QTIS Three-Year-Old Handicap - 1000m



17 November 2024 - 14:51

Track Rating: Good 4, Weather: Fine, Rail Position: +4m 1000m-0m, +0m Remainder

Section	Overall	800m	600m	400m	200m						
Section Times	0:56.82 [1] (0:13.04)	0:43.78 [5] (0:10.04)	0:33.74 [3] (0:10.72)	0:23.02 [1] (0:11.12)	0:11.90 [1] (0:11.90)						
verage Speed [km/h]	55.3	72.3	68.1	65.3	60.5						
Top Speed [km/h]	72.4	73.7	69.4	66.4	64.1						
vg. Dist. to Rail [m]	5.2	2.2	2.9	5.6	5.6						
vg. Stride Freq. [Hz]	2.3	2.4	2.4	2.3	2.2						
vg. Stride Length [m]	6.7	8.3	8.0	7.8	7.7						
6 - 5 - 12						68.1		65.3		60.5	80 60 80 Ekm
800m 2.5 2 1.5 6.7 1 0.5		00m	600m		00m	400m	300m	200m 2.3 7.8	100m	2.2 7.7	Avg. Stride Length

400m

300m

200m

Report Created: Sun 17 November 2024 15:22 GMT+10

700m

600m

500m

[] Ranking at each section and finish

-:--- No data available at this section

800m

NA No data available



0m

Page 3/13



Horse/Jockey Name Obligated Final Rank 2 Fastest Section Time (Section) Top Speed [km/h] (Section) Race State Obligated 7 2 73.1 (800m) Finished



Townsville QLD Professional

Race 4: GREAT NORTHERN BREWING CO QTIS Three-Year-Old Handicap - 1000m



17 November 2024 - 14:51

Track Rating: Good 4, Weather: Fine, Rail Position: +4m 1000m-0m, +0m Remainder

Section	Overall	800m	600m	400m	200m								
Section Times	0:56.83 [2] (0:13.15)	0:43.68 [7] (0:10.11)	0:33.57 [6] (0:10.75)	0:22.82 [5] (0:11.12)	0:11.70 [3] (0:11.70)								
Average Speed [km/h]	54.8	72.0	68.0	65.4	61.6								
Top Speed [km/h]	70.1	73.1	69.3	66.7	64.5								
Avg. Dist. to Rail [m]	5.9	2.8	3.5	5.6	6.0								
Avg. Stride Freq. [Hz]	2.4	2.6	2.4	2.5	2.4								
Avg. Stride Length [m]	6.2	7.9	7.7	7.4	7.2								
3 - 54.8 6 - 7 9 - 12			6			5			65.4			61.6	Average Speed [km
800m	70	00m	600m	50	00m	400m	30	00m	200m	10	0m	0m	
2.4			7.9			7.7			7.4			7.2	Avg. Stride Length

400m

300m

200m

Report Created: Sun 17 November 2024 15:22 GMT+10

700m

600m

500m

[] Ranking at each section and finish

-:--- No data available at this section

800m

NA No data available



0m

Page 4/13



Horse/Jockey Name Rocky Blonde Final Rank 3 Fastest Section Time (Section) 0:10.20 (800m) Top Speed [km/h] (Section) 73.4 (800m) Race State Finished



Townsville QLD Professional

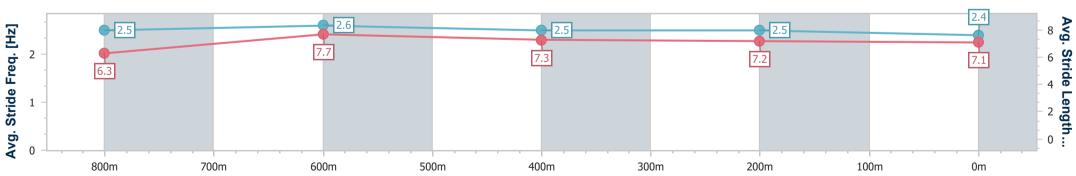
Race 4: GREAT NORTHERN BREWING CO QTIS Three-Year-Old Handicap - 1000m



17 November 2024 - 14:51

Track Rating: Good 4, Weather: Fine, Rail Position: +4m 1000m-0m, +0m Remainder

									+01	n Remainder		
Section	Overall	800m	600m	400m	200m							
Section Times	0:57.08 [3] (0:12.76)	0:44.32 [1] (0:10.20)	0:34.12 [1] (0:10.86)	0:23.26 [2] (0:11.30)	0:11.96 [2] (0:11.96)							
verage Speed [km/h]	56.4	70.7	66.9	64.1	60.2							
Top Speed [km/h]	73.0	73.4	68.7	65.3	63.4							
vg. Dist. to Rail [m]	1.2	0.4	1.9	4.0	4.2							
vg. Stride Freq. [Hz]	2.5	2.6	2.5	2.5	2.4							
g. Stride Length [m]	6.3	7.7	7.3	7.2	7.1							
0 1 56.4			70.7			66.9			64.1		60.2	- 80 - 60 - 40 - 20 - 0
800m	70	00m	600m	50)0m	400m	30	0m	200m	100m	o Om	
											2.4	



Report Created: Sun 17 November 2024 15:22 GMT+10

[] Ranking at each section and finish

-:--- No data available at this section

NA No data available



Page 5/13



Horse/Jockey Name	Cosmic Atom
Final Rank	4
Fastest Section Time (Section)	0:10.13 (800m)
Top Speed [km/h] (Section)	72.6 (800m)
Race State	Finished



Race 4: GREAT NORTHERN BREWING CO QTIS Three-Year-Old Handicap - 1000m



17 November 2024 - 14:51

Track Rating: Good 4, Weather: Fine, Rail Position: +4m 1000m-0m, +0m Remainder

200m

									. 011	T TO THAT I GOT			
Section	Overall	800m	600m	400m	200m								
Section Times	0:57.09 [4] (0:13.22)	0:43.87 [8] (0:10.13)	0:33.74 [7] (0:10.70)	0:23.04 [6] (0:11.12)	0:11.92 [5] (0:11.92)								
verage Speed [km/h]	54.5	71.5	67.8	65.1	60.4								
Top Speed [km/h]	70.1	72.6	70.3	66.6	63.9								
vg. Dist. to Rail [m]	4.1	1.9	1.2	4.4	5.5								
vg. Stride Freq. [Hz]	2.4	2.6	2.4	2.4	2.3								
/g. Stride Length [m]	6.0	7.6	7.5	7.2	6.9								
3 -			7			6						4	- 80 - 60 - 40 - 20
800m	70	00m	600m	50	00m	400m	300m	:	200m	100)m	0m	
2.4			2.6			2.4			2.4			2.3	8
1 - 6			7.6			7.5			7.2			6.9	- 6 - 4 - 2 - 0

400m

300m

Report Created: Sun 17 November 2024 15:22 GMT+10

700m

600m

500m

[] Ranking at each section and finish

-:--- No data available at this section

800m

NA No data available



0m

Page 6/13



Horse/Jockey Name Allez Paris Final Rank 5 Fastest Section Time (Section) Top Speed [km/h] (Section) Race State Allez Paris 7 5 73.2 (800m) Finished



Townsville QLD Professional

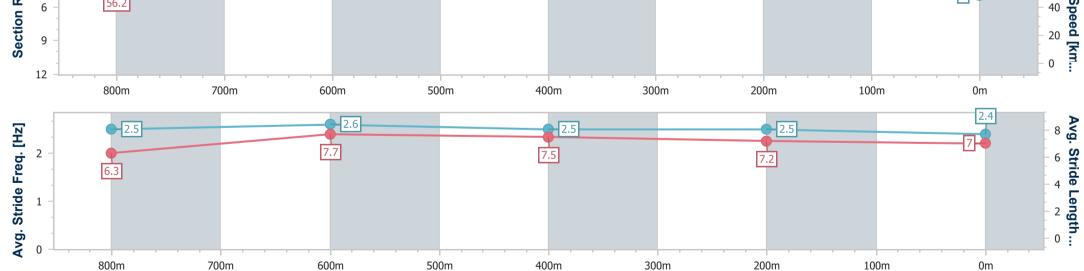
Race 4: GREAT NORTHERN BREWING CO QTIS Three-Year-Old Handicap - 1000m



17 November 2024 - 14:51

Track Rating: Good 4, Weather: Fine, Rail Position: +4m 1000m-0m, +0m Remainder

			'					+	·0m Remainder		
Section	Overall	800m	600m	400m	200m						
Section Times	0:57.11 [5] (0:12.82)	0:44.29 [2] (0:10.24)	0:34.05 [2] (0:10.88)	0:23.17 [3] (0:11.20)	0:11.97 [4] (0:11.97)						
Average Speed [km/h]	56.2	70.8	67.2	64.9	60.2						
Top Speed [km/h]	73.2	73.2	70.5	67.1	63.4						
Avg. Dist. to Rail [m]	2.6	2.0	3.0	5.1	4.8						
Avg. Stride Freq. [Hz]	2.5	2.6	2.5	2.5	2.4						
Avg. Stride Length [m]	6.3	7.7	7.5	7.2	7.0						
3 - 2 - 56.2 - 56.2			70.8			67.2		64.9		60.2	80 Average Spee



Report Created: Sun 17 November 2024 15:22 GMT+10

[] Ranking at each section and finish

-:--- No data available at this section

NA No data available



Page 7/13



Horse/Jockey Name	Smart Mission
Final Rank	6
Fastest Section Time (Section)	0:10.15 (800m)
Top Speed [km/h] (Section)	72.5 (800m)
Race State	Finished



Race 4: GREAT NORTHERN BREWING CO QTIS Three-Year-Old Handicap - 1000m



17 November 2024 - 14:51

Track Rating: Good 4, Weather: Fine, Rail Position: +4m 1000m-0m, +0m Remainder

Sec	ction	Overall	800m	600m	400m	200m							
Section	on Times	0:57.16 [6] (0:13.44)	0:43.72 [11] (0:10.15)	0:33.57 [11] (0:10.73)	0:22.84 [11] (0:11.22)	0:11.62 [9] (0:11.62)							
Average S	Speed [km/h]	53.6	71.3	68.0	64.8	62.0							
Top Spe	eed [km/h]	70.5	72.5	69.7	66.0	65.1							
Avg. Dist.	. to Rail [m]	7.3	1.3	2.9	5.8	7.7							
Avg. Stride	le Freq. [Hz]	2.3	2.5	2.4	2.3	2.3							
Avg. Stride	e Length [m]	6.3	7.9	7.9	7.6	7.2							
% Coction Rank	53.6			71.3			11			9		6	80 Average Speed [km
	800m	70	00m	600m	50	0m	400m	30	0m	200m	100m	0m	
Avg. Stride Freq. [Hz] 2.5 1.5 0.5 0.7	6.3			7.9			7.9			7.6		7.2	Avg. Stride Length

400m

300m

200m

Report Created: Sun 17 November 2024 15:22 GMT+10

700m

600m

500m

[] Ranking at each section and finish

-:--- No data available at this section

800m

NA No data available



0m



Horse/Jockey Name Time To Prophet Final Rank 7 Fastest Section Time (Section) Top Speed [km/h] (Section) Race State Time To Prophet 7 Finished



Townsville QLD Professional

Race 4: GREAT NORTHERN BREWING CO QTIS Three-Year-Old Handicap - 1000m



17 November 2024 - 14:51

Track Rating: Good 4, Weather: Fine, Rail Position: +4m 1000m-0m, +0m Remainder

Section	Overall	800m	600m	400m	200m						
Section Times	0:57.18 [7] (0:13.30)	0:43.88 [10] (0:10.11)	0:33.77 [9] (0:10.79)	0:22.98 [7] (0:11.13)	0:11.85 [7] (0:11.85)						
verage Speed [km/h]	54.2	71.3	67.1	65.1	61.0						
Top Speed [km/h]	73.8	73.7	68.7	66.1	63.6						
Avg. Dist. to Rail [m]	2.1	0.6	1.2	4.7	6.1						
vg. Stride Freq. [Hz]	2.3	2.5	2.4	2.4	2.4						
vg. Stride Length [m]	6.7	8.0	7.8	7.5	7.1						
3 - 54.2 6 9 10 12 800m	71	00m	71.3 9	50	00m	67.1 7	300m	7 200m	100m	7 0m	Average Speed [km
2.5 - 2.3 2 - 1.5 - 6.7 1 - 0.5 - 0			8 2.5			7.8		7.5		7.1	Avg. Stride Length

400m

300m

200m

Report Created: Sun 17 November 2024 15:22 GMT+10

700m

600m

500m

[] Ranking at each section and finish

-:--- No data available at this section

800m

NA No data available



0m



Horse/Jockey Name	Fraser's Ridge
Final Rank	8
Fastest Section Time (Section)	0:10.26 (800m)
Top Speed [km/h] (Section)	72.3 (800m)
Race State	Finished



Race 4: GREAT NORTHERN BREWING CO QTIS Three-Year-Old Handicap - 1000m



17 November 2024 - 14:51

Track Rating: Good 4, Weather: Fine, Rail Position: +4m 1000m-0m, +0m Remainder

Section	Overall	800m	600m	400m	200m						
Section Times	0:57.30 [8] (0:13.30)	0:44.00 [9] (0:10.26)	0:33.74 [10] (0:10.71)	0:23.03 [9] (0:11.15)	0:11.88 [8] (0:11.88)						
Average Speed [km/h]	54.1	71.1	68.5	65.2	60.7						
Top Speed [km/h]	69.9	72.3	71.4	68.0	63.7		'		'		
Avg. Dist. to Rail [m]	6.2	3.4	4.1	6.3	7.4						
Avg. Stride Freq. [Hz]	2.3	2.5	2.4	2.4	2.3		·		·		
Avg. Stride Length [m]	6.4	7.9	7.8	7.6	7.4						
3 - 54.1 6 - 9 - 9 - 9 - 12 - 800m	70	00m	71.1 10 600m		00m	9 400m	300m	65.2 200m	100m	60.7 0m	80 Speed [km
2.5 2 1.5 0.5 0			7.9		Olli	7.8	300111	7.6	100111	2.3	Avg. Stride Length

400m

300m

200m

Report Created: Sun 17 November 2024 15:22 GMT+10

700m

600m

500m

[] Ranking at each section and finish

-:--- No data available at this section

800m

NA No data available



0m



Horse/Jockey Name l'Iltellyouso Final Rank 9 Fastest Section Time (Section) 0:10.12 (800m) Top Speed [km/h] (Section) 73.3 (800m) Race State Finished



Townsville QLD Professional

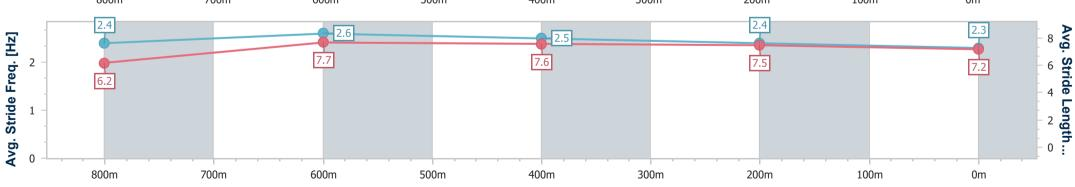
Race 4: GREAT NORTHERN BREWING CO QTIS Three-Year-Old Handicap - 1000m



17 November 2024 - 14:51

Track Rating: Good 4, Weather: Fine, Rail Position: +4m 1000m-0m, +0m Remainder

									+0	m Remainder			
Section	Overall	800m	600m	400m	200m								
Section Times	0:57.38 [9] (0:13.07)	0:44.31 [6] (0:10.12)	0:34.19 [5] (0:10.79)	0:23.40 [4] (0:11.29)	0:12.11 [6] (0:12.11)								
verage Speed [km/h]	55.0	71.2	67.4	64.4	59.5								
Top Speed [km/h]	72.4	73.3	69.0	65.8	64.0								
vg. Dist. to Rail [m]	2.1	0.6	2.1	5.1	5.0								
vg. Stride Freq. [Hz]	2.4	2.6	2.5	2.4	2.3								
/g. Stride Length [m]	6.2	7.7	7.6	7.5	7.2								
0 3 6 6 9 12			71.2			67.4			64.4			59.5	- 80 - 60 - 40 - 20
800m	70	00m	600m	50	00m	400m	30	0m	200m	100	0m	0m	
2.4			2.6			2.5	1		2.4			2.3	



Report Created: Sun 17 November 2024 15:22 GMT+10

[] Ranking at each section and finish

-:--- No data available at this section

NA No data available



Page 11/13



Horse/Jockey Name	Ithinkbetta
Final Rank	10
Fastest Section Time (Section)	0:10.45 (800m)
Top Speed [km/h] (Section)	71.7 (800m)
Race State	Finished



Race 4: GREAT NORTHERN BREWING CO QTIS Three-Year-Old Handicap - 1000m



17 November 2024 - 14:51

Track Rating: Good 4, Weather: Fine, Rail Position: +4m 1000m-0m, +0m Remainder

Section	Overall	800m	600m	400m	200m						
Section Times	0:58.10 [10] (0:12.91)	0:45.19 [3] (0:10.45)	0:34.74 [8] (0:10.93)	0:23.81 [10] (0:11.39)	0:12.42 [10] (0:12.42)						
verage Speed [km/h]	55.8	70.3	68.0	63.9	58.1						
Top Speed [km/h]	71.6	71.7	70.0	67.4	61.8						
Avg. Dist. to Rail [m]	9.4	5.5	6.3	7.6	7.3						
Avg. Stride Freq. [Hz]	2.4	2.5	2.5	2.4	2.2						
vg. Stride Length [m]	6.4	7.9	7.6	7.6	7.3						
3 - 3 - 55.8 - 9 - 12 - 12			8			10		10		10	- 60 - 40 - 20 - 0
800m	70	00m	600m	50	00m	400m	300m	200m	100m	0m	
2.5 - 2.4 2 - 1.5 - 6.4 1 - 0.5 - 0	1		7.9			7.6		7.6		7.3	- 8 - 6 - 4 - 2 - 0

400m

300m

200m

Report Created: Sun 17 November 2024 15:22 GMT+10

700m

600m

500m

[] Ranking at each section and finish

-:--- No data available at this section

800m

NA No data available



0m



Horse/Jockey Name Hand Grenade Final Rank 11 Fastest Section Time (Section) 0:10.23 (800m) Top Speed [km/h] (Section) 72.7 (800m) Race State Finished



Townsville QLD Professional

Race 4: GREAT NORTHERN BREWING CO QTIS Three-Year-Old Handicap - 1000m



17 November 2024 - 14:51

Track Rating: Good 4, Weather: Fine, Rail Position: +4m 1000m-0m, +0m Remainder

									tomamuo.		
Section	Overall	800m	600m	400m	200m						
Section Times	0:58.35 [11] (0:12.94)	0:45.41 [4] (0:10.23)	0:35.18 [4] (0:11.05)	0:24.13 [8] (0:11.74)	0:12.39 [11] (0:12.39)						
Average Speed [km/h]	55.7	71.1	66.8	62.2	58.1						
Top Speed [km/h]	72.4	72.7	69.7	64.2	62.8		,				
Avg. Dist. to Rail [m]	6.6	2.6	5.2	7.0	4.4						
Avg. Stride Freq. [Hz]	2.6	2.7	2.6	2.4	2.4						
Avg. Stride Length [m]	6.0	7.3	7.2	7.1	6.9						
3 - 555.7 4 - 555.7 9 - 9 - 12 - 800m	70	00m	71.1 4		00m	400m	300m	11	100m	58.1	80 Average Speed [km
2.6 Pred Fred Fred		70111	7.3	ال	00111	7.2	300111	7.1 2.4	100111	0m 2.4 6.9	Avg. Stride Length

400m

300m

200m

Report Created: Sun 17 November 2024 15:22 GMT+10

700m

600m

500m

[] Ranking at each section and finish

-:--- No data available at this section

800m

NA No data available



0m

Page 13/13