

Race 4: Join as an RJC Member OPEN Handicap - 1200m

08 November 2024 - 14:53



## Track Rating: Good 4, Weather: Fine, Rail Position: +2.5m Entire

Sectio Field		s				Overall 1:10.14 (0:12.68)	1000m 0:57.46 (0:11.21)	800m 0:46.25 (0:11.56)	600m 0:34.69 (0:10.83)	400m 0:23.86 (0:11.08)	200m 0:12.78 (0:12.78)		Last 600m 0:34.69	
Rank	TAE	3 Horse/Jockey	Barrier	Top Speed [km/h]	Fastest Section							Margin		Distance Travelled [m]
1	6	JANEAN	6	66.6	0:10.98	1:10.14 [1]	0:57.46 [1]	0:46.25 [1]	0:34.69 [1]	0:23.71 [2]	0:12.36 [2]	1:10.14	0:34.69	
		Justin Stanley		600m	600m	(0:12.68)	(0:11.21)	(0:11.56)	(0:10.98)	(0:11.35)	(0:12.36)			
2	3	STAMPE	1	66.9	0:11.06	1:10.28 [2]	0:57.14 [3]	0:45.79 [4]	0:34.40 [4]	0:23.34 [5]	0:12.12 [5]	0.84L	0:34.40	+3
		Paul Hamblin		600m	600m	(0:13.14)	(0:11.35)	(0:11.39)	(0:11.06)	(0:11.22)	(0:12.12)			
3	1	TIGER LEGEND	5	67.6	0:10.76	1:10.29 [3]	0:57.36 [2]	0:46.16 [2]	0:34.77 [2]	0:24.01 [1]	0:12.93 [1]	0.91L	0:34.77	+3
		Ashley Butler		400m	600m	(0:12.93)	(0:11.20)	(0:11.39)	(0:10.76)	(0:11.08)	(0:12.93)			
4	8	CALM SEEKER	2	67.0	0:10.97	1:10.38 [4]	0:57.10 [4]	0:45.97 [3]	0:34.57 [3]	0:23.60 [3]	0:12.29 [3]	1.46L	0:34.57	+7
		Olivia Kendal		600m	600m	(0:13.28)	(0:11.13)	(0:11.40)	(0:10.97)	(0:11.31)	(0:12.29)			
5	4	BRAD	3	68.6	0:10.89	1:10.53 [5]	0:57.02 [6]	0:45.89 [5]	0:34.51 [5]	0:23.62 [4]	0:12.43 [4]	2.3L	0:34.51	+2
		Tahlia Fenlon		600m	600m	(0:13.51)	(0:11.13)	(0:11.38)	(0:10.89)	(0:11.19)	(0:12.43)			
6	2	MONTENEGRO MAN	4	66.4	0:11.01	1:10.60 [6]	0:57.10 [5]	0:45.77 [6]	0:34.35 [6]	0:23.34 [6]	0:12.17 [6]	2.7L	0:34.35	+8
		McKenzie Apel		600m	600m	(0:13.50)	(0:11.33)	(0:11.42)	(0:11.01)	(0:11.17)	(0:12.17)			

Scratched: Fastconi (#5), Fanaar (#7)

Report Created: Fri 8 November 2024 15:26 GMT+ (Note: Timing is based on position data)

- [] Ranking at each section and finish
- -:--- No data available at this section

NA No data available

SCN Saddle cloth number DNF Did not finish

**DNT** Did not track



Page 1/7

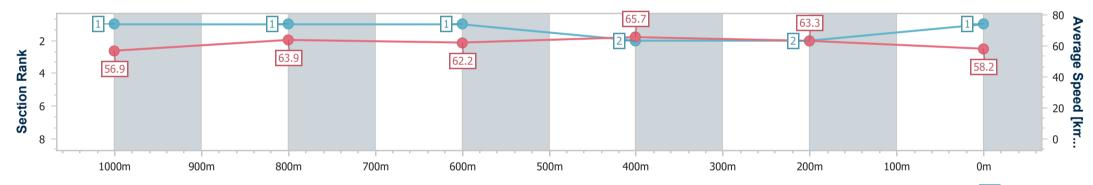
Horse/Jockey Name	Janean	
Final Rank	1	
Fastest Section Time (Section)	0:10.98 (600m)	Ũ
Top Speed [km/h] (Section)	66.6 (600m)	RACING
Race State	Finished	QUEENSLAND

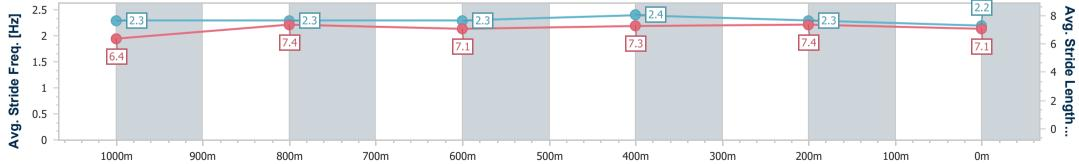
Race 4: Join as an RJC Member OPEN Handicap - 1200m



08 November 2024 - 14:53 Track Rating: Good 4, Weather: Fine, Rail Position: +2.5m Entire

	Section	Overall	1000m	800m	600m	400m	200m			
	Section Times	1:10.14 [1] (0:12.68)	0:57.46 [1] (0:11.21)	0:46.25 [1] (0:11.56)	0:34.69 [1] (0:10.98)	0:23.71 [2] (0:11.35)	0:12.36 [2] (0:12.36)			
A	verage Speed [km/h]	56.9	63.9	62.2	65.7	63.3	58.2			
	Top Speed [km/h]	65.4	65.6	63.5	66.6	65.9	60.8			
	Avg. Dist. to Rail [m]	3.7	1.0	0.7	0.5	0.7	0.7			
	vg. Stride Freq. [Hz]	2.3	2.3	2.3	2.4	2.3	2.2			
A	vg. Stride Length [m]	6.4	7.4	7.1	7.3	7.4	7.1			





Report Created: Fri 8 November 2024 15:26 GMT+10

[] Ranking at each section and finish

-:--- No data available at this section

NA No data available



Page 2/7

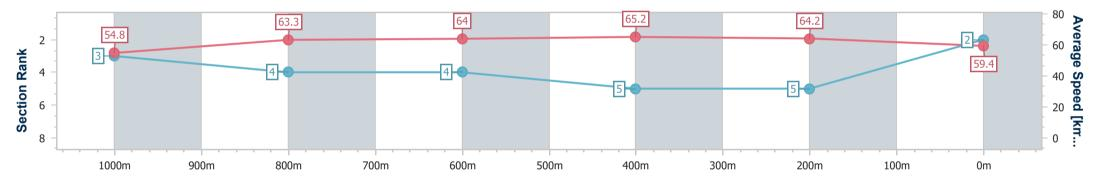
Horse/Jockey Name	Stampe	
Final Rank	2	
Fastest Section Time (Section)	0:11.06 (600m)	Ũ
Top Speed [km/h] (Section)	66.9 (600m)	RACING
Race State	Finished	QUEENSLAND

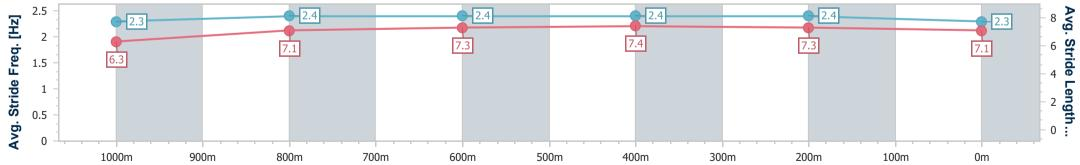
Race 4: Join as an RJC Member OPEN Handicap - 1200m



08 November 2024 - 14:53 Track Rating: Good 4, Weather: Fine, Rail Position: +2.5m Entire

Section	Overall	1000m	800m	600m	400m	200m			
Section Times	1:10.28 [2] (0:13.14)	0:57.14 [3] (0:11.35)	0:45.79 [4] (0:11.39)	0:34.40 [4] (0:11.06)	0:23.34 [5] (0:11.22)	0:12.12 [5] (0:12.12)			
Average Speed [km/h]	54.8	63.3	64.0	65.2	64.2	59.4			
Top Speed [km/h]	63.9	64.2	65.1	66.9	66.6	61.9			
Avg. Dist. to Rail [m]	0.8	0.5	1.7	3.1	3.1	3.9			
Avg. Stride Freq. [Hz]	2.3	2.4	2.4	2.4	2.4	2.3			
Avg. Stride Length [m]	6.3	7.1	7.3	7.4	7.3	7.1			





Report Created: Fri 8 November 2024 15:26 GMT+10

[] Ranking at each section and finish

-:--- No data available at this section

NA No data available



Page 3/7

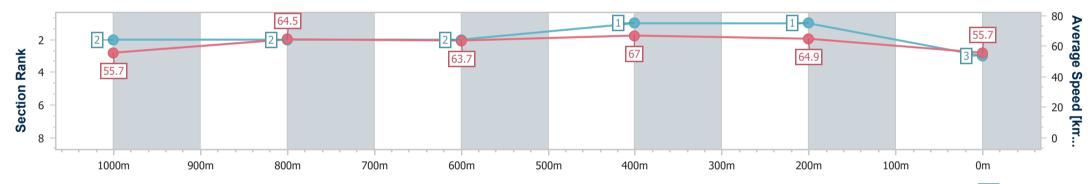
Horse/Jockey Name	Tiger Legend	
Final Rank	3	$\sim$
Fastest Section Time (Section)	0:10.76 (600m)	Ũ
Top Speed [km/h] (Section)	67.6 (400m)	RACING
Race State	Finished	QUEENSLAND

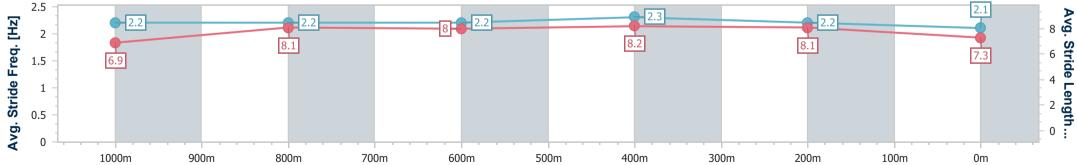
Race 4: Join as an RJC Member OPEN Handicap - 1200m



08 November 2024 - 14:53 Track Rating: Good 4, Weather: Fine, Rail Position: +2.5m Entire

Section	Overall	1000m	800m	600m	400m	200m		
Section Times	1:10.29 [3] (0:12.93)	0:57.36 [2] (0:11.20)	0:46.16 [2] (0:11.39)	0:34.77 [2] (0:10.76)	0:24.01 [1] (0:11.08)	0:12.93 [1] (0:12.93)		
Average Speed [km/h]	55.7	64.5	63.7	67.0	64.9	55.7		
Top Speed [km/h]	65.7	66.0	64.9	67.5	67.6	63.4		
Avg. Dist. to Rail [m]	3.2	0.7	1.3	2.3	1.5	0.5		
Avg. Stride Freq. [Hz]	2.2	2.2	2.2	2.3	2.2	2.1		
Avg. Stride Length [m]	6.9	8.1	8.0	8.2	8.1	7.3		





Report Created: Fri 8 November 2024 15:26 GMT+10

[] Ranking at each section and finish

-:--- No data available at this section

NA No data available



Page 4/7

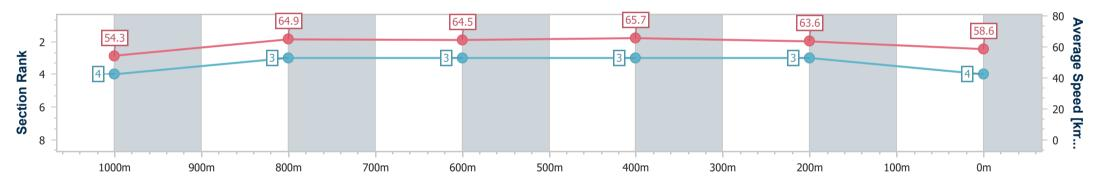
Horse/Jockey Name	Calm Seeker	
Final Rank	4	$\sim$
Fastest Section Time (Section)	0:10.97 (600m)	Ũ
Top Speed [km/h] (Section)	67.0 (600m)	RACING
Race State	Finished	QUEENSLAND

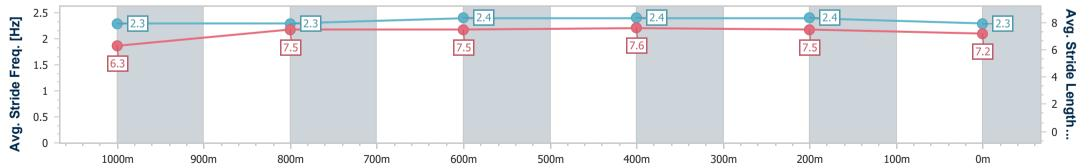
Race 4: Join as an RJC Member OPEN Handicap - 1200m



08 November 2024 - 14:53 Track Rating: Good 4, Weather: Fine, Rail Position: +2.5m Entire

Section	Overall	1000m	800m	600m	400m	200m
Section Times	1:10.38 [4] (0:13.28)	0:57.10 [4] (0:11.13)	0:45.97 [3] (0:11.40)	0:34.57 [3] (0:10.97)	0:23.60 [3] (0:11.31)	0:12.29 [3] (0:12.29)
Average Speed [km/h]	54.3	64.9	64.5	65.7	63.6	58.6
Top Speed [km/h]	63.6	65.6	66.0	67.0	65.9	62.5
Avg. Dist. to Rail [m]	1.2	0.9	2.7	2.8	2.9	4.0
Avg. Stride Freq. [Hz]	2.3	2.3	2.4	2.4	2.4	2.3
Avg. Stride Length [m]	6.3	7.5	7.5	7.6	7.5	7.2





Report Created: Fri 8 November 2024 15:26 GMT+10

[] Ranking at each section and finish

-:--- No data available at this section

NA No data available



Page 5/7

Horse/Jockey Name	Brad	
Final Rank	5	
Fastest Section Time (Section)	0:10.89 (600m)	Ũ
Top Speed [km/h] (Section)	68.6 (600m)	RACING
Race State	Finished	QUEENSLAND

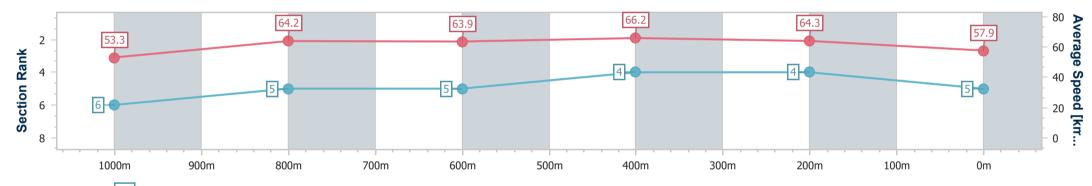
**Rockhampton QLD Professional** 

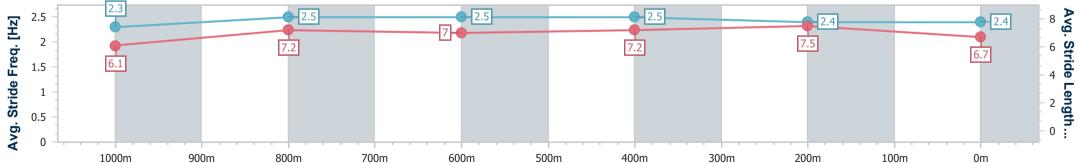
Race 4: Join as an RJC Member OPEN Handicap - 1200m



08 November 2024 - 14:53 Track Rating: Good 4, Weather: Fine, Rail Position: +2.5m Entire

Section	Overall	1000m	800m	600m	400m	200m
Section Times	1:10.53 [5] (0:13.51)	0:57.02 [6] (0:11.13)	0:45.89 [5] (0:11.38)	0:34.51 [5] (0:10.89)	0:23.62 [4] (0:11.19)	0:12.43 [4] (0:12.43)
Average Speed [km/h]	53.3	64.2	63.9	66.2	64.3	57.9
Top Speed [km/h]	64.4	65.1	64.8	68.6	66.5	61.3
Avg. Dist. to Rail [m]	1.9	1.4	1.4	2.8	4.1	5.5
Avg. Stride Freq. [Hz]	2.3	2.5	2.5	2.5	2.4	2.4
Avg. Stride Length [m]	6.1	7.2	7.0	7.2	7.5	6.7





Report Created: Fri 8 November 2024 15:26 GMT+10

Ranking at each section and finish 11

No data available at this section -0----

No data available NA



Page 6/7

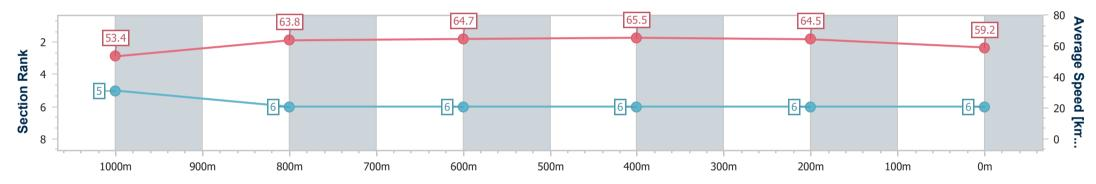
Horse/Jockey Name	Montenegro Man	
Final Rank	6	$\sim$
Fastest Section Time (Section)	0:11.01 (600m)	Ũ
Top Speed [km/h] (Section)	66.4 (600m)	RACING
Race State	Finished	QUEENSLAND

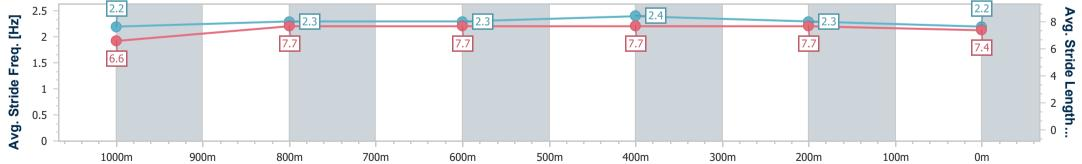
Race 4: Join as an RJC Member OPEN Handicap - 1200m



08 November 2024 - 14:53 Track Rating: Good 4, Weather: Fine, Rail Position: +2.5m Entire

Section	Overall	1000m	800m	600m	400m	200m
Section Times	1:10.60 [6] (0:13.50)	0:57.10 [5] (0:11.33)	0:45.77 [6] (0:11.42)	0:34.35 [6] (0:11.01)	0:23.34 [6] (0:11.17)	0:12.17 [6] (0:12.17)
Average Speed [km/h]	53.4	63.8	64.7	65.5	64.5	59.2
Top Speed [km/h]	63.9	64.4	65.6	66.4	65.6	62.7
Avg. Dist. to Rail [m]	3.1	0.8	3.2	5.2	3.1	6.5
Avg. Stride Freq. [Hz]	2.2	2.3	2.3	2.4	2.3	2.2
Avg. Stride Length [m]	6.6	7.7	7.7	7.7	7.7	7.4





Report Created: Fri 8 November 2024 15:26 GMT+10

[] Ranking at each section and finish

-:--- No data available at this section

NA No data available



Page 7/7