

Race 4: Mamselle Corday BM65 Handicap - 1300m

29 October 2024 - 15:35



## Track Rating: Soft 5, Weather: Fine, Rail Position: +7.5m Entire

Sectio Field		i				Overall 1:16.56 (0:08.00)	1200m 1:08.56 (0:11.12)	1000m 0:57.44 (0:11.27)	800m 0:46.17 (0:11.47)	600m 0:34.70 (0:11.22)	400m 0:23.48 (0:11.37)	Last 600m 0:34.70	
Rank	TAB	Horse/Jockey	Barrier	Top Speed [km/h]	Fastest Section								Distance Travelled [m]
1	8	I PROMISE YOU	8	65.7	0:08.00	1:16.56 [1]	1:08.56 [1]	0:57.44 [1]	0:46.17 [1]	0:34.70 [1]	0:23.48 [1]	0:34.70	
		Olivia Kendal		1200m	Overall	(0:08.00)	(0:11.12)	(0:11.27)	(0:11.47)	(0:11.22)	(0:11.37)		
2	9	SPIRIT OF GIVING	7	66.8	0:08.50	1:16.89 [2]	1:08.39 [8]	0:56.96 [8]	0:45.73 [8]	0:34.14 [8]	0:23.09 [8]	0:34.14	+0
		Adam Sewell		600m	Overall	(0:08.50)	(0:11.43)	(0:11.23)	(0:11.59)	(0:11.05)	(0:11.10)		
3	5	ALL THE SHOPS	5	66.0	0:08.24	1:17.07 [3]	1:08.83 [5]	0:57.70 [3]	0:46.39 [4]	0:34.74 [5]	0:23.54 [5]	0:34.74	+0
		Jackson Murphy		1200m	Overall	(0:08.24)	(0:11.13)	(0:11.31)	(0:11.65)	(0:11.20)	(0:11.30)		
4	2	LAST DITCH EFFORT	1	65.5	0:08.18	1:17.15 [4]	1:08.97 [3]	0:57.57 [6]	0:46.37 [6]	0:34.90 [4]	0:23.76 [2]	0:34.90	-4
		Justin Stanley		600m	Overall	(0:08.18)	(0:11.40)	(0:11.20)	(0:11.47)	(0:11.14)	(0:11.36)		
5	7	SENNAPROST	3	65.9	0:08.11	1:17.40 [5]	1:09.29 [2]	0:58.18 [2]	0:46.83 [2]	0:35.33 [2]	0:23.97 [3]	0:35.33	-3
		McKenzie Apel		1200m	Overall	(0:08.11)	(0:11.11)	(0:11.35)	(0:11.50)	(0:11.36)	(0:11.43)		
6	3	SRINI	4	65.9	0:08.45	1:17.44 [6]	1:08.99 [7]	0:57.56 [7]	0:46.35 [7]	0:34.80 [7]	0:23.72 [7]	0:34.80	-2
		Sean Cormack		600m	Overall	(0:08.45)	(0:11.43)	(0:11.21)	(0:11.55)	(0:11.08)	(0:11.31)		
7	6	JUNGLE BEAT	6	66.4	0:08.25	1:18.05 [7]	1:09.80 [6]	0:58.67 [4]	0:47.30 [5]	0:35.49 [6]	0:24.38 [6]	0:35.49	+6
		Raul Silvera Olivera		1200m	Overall	(0:08.25)	(0:11.13)	(0:11.37)	(0:11.81)	(0:11.11)	(0:11.47)		
8	4	SPIN DOCTOR	2	64.6	0:08.18	1:18.22 [8]	1:10.04 [4]	0:58.72 [5]	0:47.57 [3]	0:35.99 [3]	0:24.71 [4]	0:35.99	-5
		Nikki Olzard		600m	Overall	(0:08.18)	(0:11.32)	(0:11.15)	(0:11.58)	(0:11.28)	(0:11.78)		

Scratched: Sergeant Hulka (#1)

Report Created: Tue 29 October 2024 16:22 GMT+ (Note: Timing is based on position data)

- [] Ranking at each section and finish
- -:--- No data available at this section

NA No data available

SCN Saddle cloth number

**DNF** Did not finish

**DNT** Did not track



Page 1/10



Race 4: Mamselle Corday BM65 Handicap - 1300m

29 October 2024 - 15:35



## Track Rating: Soft 5, Weather: Fine, Rail Position: +7.5m Entire

Sectio Field		i				200m 0:12.11 (0:12.11)			Last 600m 0:34.70	
Rank	ТАВ	Horse/Jockey	Barrier	Top Speed [km/h]	Fastest Section		Margin			Distance Travelled [m]
1	8	I PROMISE YOU	8	65.7	0:08.00	0:12.11 [1]	1:16.56		0:34.70	
		Olivia Kendal		1200m	Overall	(0:12.11)				
2	9	SPIRIT OF GIVING	7	66.8	0:08.50	0:11.99 [5]	1.91L		0:34.14	+0
		Adam Sewell		600m	Overall	(0:11.99)				
3	5	ALL THE SHOPS	5	66.0	0:08.24	0:12.24 [3]	2.96L		0:34.74	+0
		Jackson Murphy		1200m	Overall	(0:12.24)				
4	2	LAST DITCH EFFORT	1	65.5	0:08.18	0:12.40 [2]	3.43L		0:34.90	-4
		Justin Stanley		600m	Overall	(0:12.40)				
5	7	SENNAPROST	3	65.9	0:08.11	0:12.54 [4]	4.92L		0:35.33	-3
		McKenzie Apel		1200m	Overall	(0:12.54)				
6	3	SRINI	4	65.9	0:08.45	0:12.41 [6]	5.13L		0:34.80	-2
		Sean Cormack		600m	Overall	(0:12.41)				
7	6	JUNGLE BEAT	6	66.4	0:08.25	0:12.91 [7]	8.73L		0:35.49	+6
		Raul Silvera Olivera		1200m	Overall	(0:12.91)				
8	4	SPIN DOCTOR	2	64.6	0:08.18	0:12.93 [8]	9.76L		0:35.99	-5
		Nikki Olzard		600m	Overall	(0:12.93)				

Scratched: Sergeant Hulka (#1)

Report Created: Tue 29 October 2024 16:22 GMT+ (Note: Timing is based on position data)

- [] Ranking at each section and finish
- -:--- No data available at this section

NA No data available

SCN Saddle cloth number DNF Did not finish

NT Did not traal

**DNT** Did not track



Page 2/10

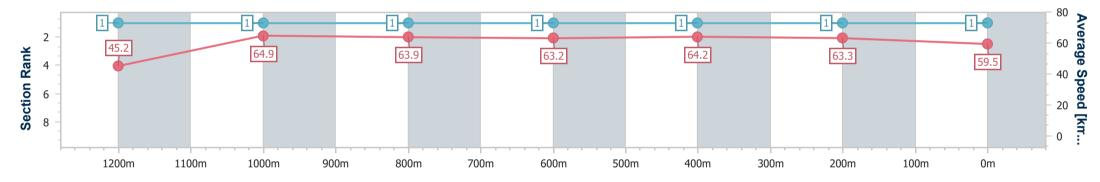
Horse/Jockey Name	I Promise You	
Final Rank	1	
Fastest Section Time (Section)	0:08.00 (Overall)	Ũ
Top Speed [km/h] (Section)	65.7 (1200m)	RACING
Race State	Finished	QUEENSLAND

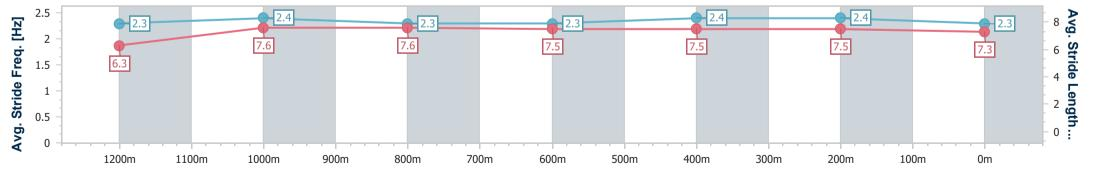
Race 4: Mamselle Corday BM65 Handicap - 1300m 29 October 2024 - 15:35



Track Rating: Soft 5, Weather: Fine, Rail Position: +7.5m Entire

Section	Overall	1200m	1000m	800m	600m	400m	200m
Section Times	1:16.56 [1] (0:08.00)	1:08.56 [1] (0:11.12)	0:57.44 [1] (0:11.27)	0:46.17 [1] (0:11.47)	0:34.70 [1] (0:11.22)	0:23.48 [1] (0:11.37)	0:12.11 [1] (0:12.11)
Average Speed [km/h]	45.2	64.9	63.9	63.2	64.2	63.3	59.5
Top Speed [km/h]	62.0	65.7	65.7	63.9	65.4	64.4	62.2
Avg. Dist. to Rail [m]	7.0	2.0	0.4	0.9	1.1	0.5	0.3
Avg. Stride Freq. [Hz]	2.3	2.4	2.3	2.3	2.4	2.4	2.3
Avg. Stride Length [m]	6.3	7.6	7.6	7.5	7.5	7.5	7.3





Report Created: Tue 29 October 2024 16:22 GMT+10

[] Ranking at each section and finish

-:--- No data available at this section

NA No data available



Page 3/10

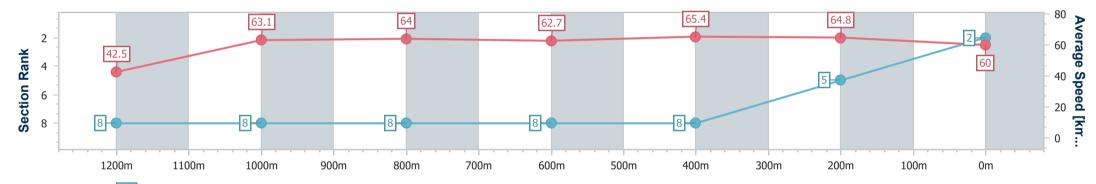
Horse/Jockey Name	Spirit Of Giving
Final Rank	2
Fastest Section Time (Section)	0:08.50 (Overall)
Top Speed [km/h] (Section)	66.8 (600m)
Race State	Finished

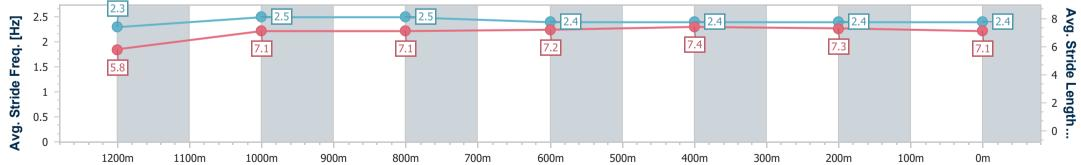
Race 4: Mamselle Corday BM65 Handicap - 1300m



29 October 2024 - 15:35 Track Rating: Soft 5, Weather: Fine, Rail Position: +7.5m Entire

	Section	Overall	1200m	1000m	800m	600m	400m	200m		
	Section Times	1:16.89 [2] (0:08.50)	1:08.39 [8] (0:11.43)	0:56.96 [8] (0:11.23)	0:45.73 [8] (0:11.59)	0:34.14 [8] (0:11.05)	0:23.09 [8] (0:11.10)	0:11.99 [5] (0:11.99)		
Ave	erage Speed [km/h]	42.5	63.1	64.0	62.7	65.4	64.8	60.0		
т	op Speed [km/h]	57.8	65.0	65.2	65.0	66.8	66.3	62.4		
Av	g. Dist. to Rail [m]	5.9	0.6	0.3	1.3	3.8	3.7	3.5		
Av	g. Stride Freq. [Hz]	2.3	2.5	2.5	2.4	2.4	2.4	2.4		
Avg	g. Stride Length [m]	5.8	7.1	7.1	7.2	7.4	7.3	7.1		





Report Created: Tue 29 October 2024 16:22 GMT+10

[] Ranking at each section and finish

-:--- No data available at this section

NA No data available



Page 4/10

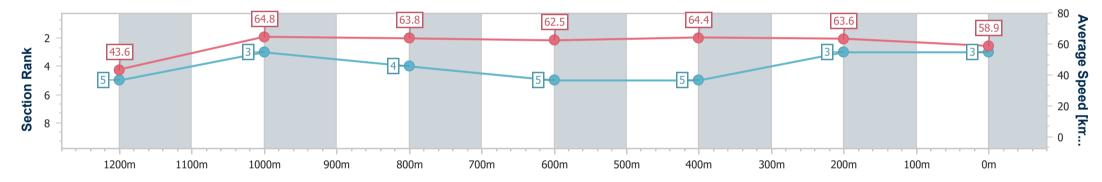
Horse/Jockey Name	All The Shops	
Final Rank	3	
Fastest Section Time (Section)	0:08.24 (Overall)	Ú
Top Speed [km/h] (Section)	66.0 (1200m)	RACING
Race State	Finished	QUEENSLAND

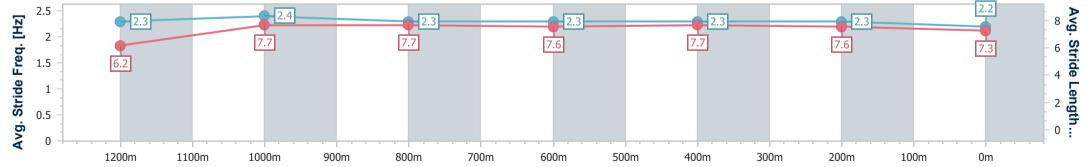
Race 4: Mamselle Corday BM65 Handicap - 1300m



29 October 2024 - 15:35 Track Rating: Soft 5, Weather: Fine, Rail Position: +7.5m Entire

Section	Overall	1200m	1000m	800m	600m	400m	200m
Section Times	1:17.07 [3] (0:08.24)	1:08.83 [5] (0:11.13)	0:57.70 [3] (0:11.31)	0:46.39 [4] (0:11.65)	0:34.74 [5] (0:11.20)	0:23.54 [5] (0:11.30)	0:12.24 [3] (0:12.24)
Average Speed [km/h]	43.6	64.8	63.8	62.5	64.4	63.6	58.9
Top Speed [km/h]	62.1	66.0	65.5	63.4	65.5	65.5	62.2
Avg. Dist. to Rail [m]	3.6	0.5	0.7	1.7	3.0	3.7	4.5
Avg. Stride Freq. [Hz]	2.3	2.4	2.3	2.3	2.3	2.3	2.2
Avg. Stride Length [m]	6.2	7.7	7.7	7.6	7.7	7.6	7.3





Report Created: Tue 29 October 2024 16:22 GMT+10

[] Ranking at each section and finish

-:--- No data available at this section

**NA** No data available



Page 5/10

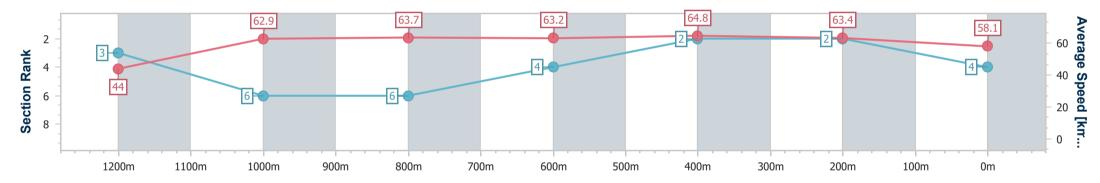
	Horse/Jockey Name	Last Ditch Effort	
	Final Rank	4	$\cap$
	Fastest Section Time (Section)	0:08.18 (Overall)	Ŭ
· •	Top Speed [km/h] (Section)	65.5 (600m)	RACING
	Race State	Finished	QUEENSLAND

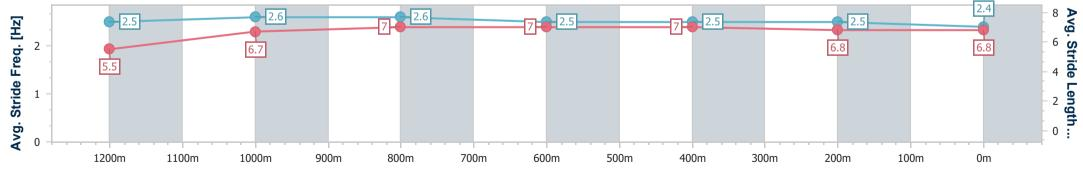
Race 4: Mamselle Corday BM65 Handicap - 1300m



29 October 2024 - 15:35 Track Rating: Soft 5, Weather: Fine, Rail Position: +7.5m Entire

Section	Overall	1200m	1000m	800m	600m	400m	200m
Section Times	1:17.15 [4] (0:08.18)	1:08.97 [3] (0:11.40)	0:57.57 [6] (0:11.20)	0:46.37 [6] (0:11.47)	0:34.90 [4] (0:11.14)	0:23.76 [2] (0:11.36)	0:12.40 [2] (0:12.40)
Average Speed [km/h]	44.0	62.9	63.7	63.2	64.8	63.4	58.1
Top Speed [km/h]	60.1	65.1	65.2	65.5	65.5	65.2	60.8
Avg. Dist. to Rail [m]	2.0	2.7	1.9	1.3	2.4	2.5	2.6
Avg. Stride Freq. [Hz]	2.5	2.6	2.6	2.5	2.5	2.5	2.4
Avg. Stride Length [m]	5.5	6.7	7.0	7.0	7.0	6.8	6.8





Report Created: Tue 29 October 2024 16:22 GMT+10

[] Ranking at each section and finish

-:--- No data available at this section

NA No data available



Page 6/10

Horse/Jockey Name	Sennaprost	
Final Rank	5	
Fastest Section Time (Section)	0:08.11 (Overall)	Ú
Top Speed [km/h] (Section)	65.9 (1200m)	RACING
Race State	Finished	QUEENSLAND

Race 4: Mamselle Corday BM65 Handicap - 1300m



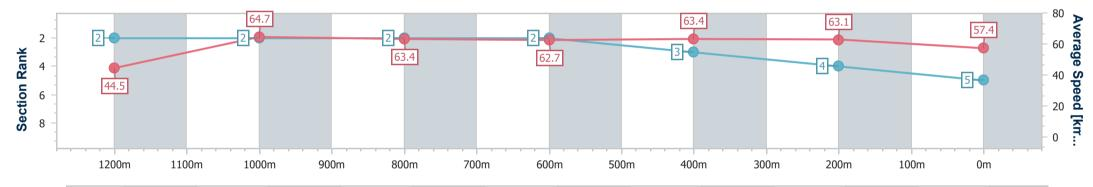
Page 7/10

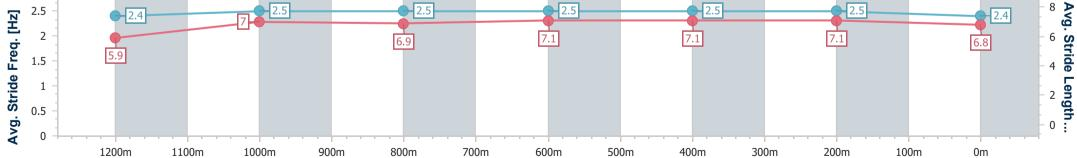
TRIPLESDATA

29 October 2024 - 15:35 Track Rating: Soft 5, Weather: Fine, Rail Position: +7.5m Entire

data processed by

Section	Overall	1200m	1000m	800m	600m	400m	200m
Section Times	1:17.40 [5] (0:08.11)	1:09.29 [2] (0:11.11)	0:58.18 [2] (0:11.35)	0:46.83 [2] (0:11.50)	0:35.33 [2] (0:11.36)	0:23.97 [3] (0:11.43)	0:12.54 [4] (0:12.54)
Average Speed [km/h]	44.5	64.7	63.4	62.7	63.4	63.1	57.4
Top Speed [km/h]	61.9	65.9	65.1	63.4	64.4	64.4	60.3
Avg. Dist. to Rail [m]	2.0	0.8	0.8	0.3	1.0	2.5	3.0
Avg. Stride Freq. [Hz]	2.4	2.5	2.5	2.5	2.5	2.5	2.4
Avg. Stride Length [m]	5.9	7.0	6.9	7.1	7.1	7.1	6.8





Report Created: Tue 29 October 2024 16:22 GMT+10

[] Ranking at each section and finish

-:--- No data available at this section

NA No data available

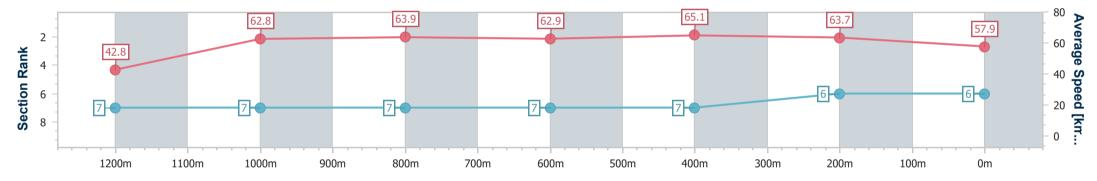
Horse/Jockey Name	Srini	
Final Rank	6	
Fastest Section Time (Section)	0:08.45 (Overall)	Ũ
Top Speed [km/h] (Section)	65.9 (600m)	RACING
Race State	Finished	QUEENSLAND

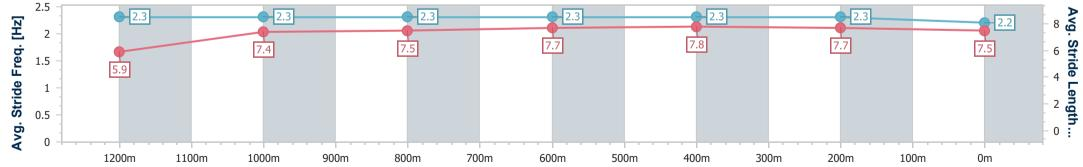
Race 4: Mamselle Corday BM65 Handicap - 1300m 29 October 2024 - 15:35



Track Rating: Soft 5, Weather: Fine, Rail Position: +7.5m Entire

Section	Overall	1200m	1000m	800m	600m	400m	200m
Section Times	1:17.44 [6] (0:08.45)	1:08.99 [7] (0:11.43)	0:57.56 [7] (0:11.21)	0:46.35 [7] (0:11.55)	0:34.80 [7] (0:11.08)	0:23.72 [7] (0:11.31)	0:12.41 [6] (0:12.41)
Average Speed [km/h]	42.8	62.8	63.9	62.9	65.1	63.7	57.9
Top Speed [km/h]	61.2	64.3	64.6	64.1	65.9	65.5	61.8
Avg. Dist. to Rail [m]	2.6	1.1	0.8	1.2	2.2	2.6	1.6
Avg. Stride Freq. [Hz]	2.3	2.3	2.3	2.3	2.3	2.3	2.2
Avg. Stride Length [m]	5.9	7.4	7.5	7.7	7.8	7.7	7.5





Report Created: Tue 29 October 2024 16:22 GMT+10

[] Ranking at each section and finish

-:--- No data available at this section

NA No data available



Page 8/10

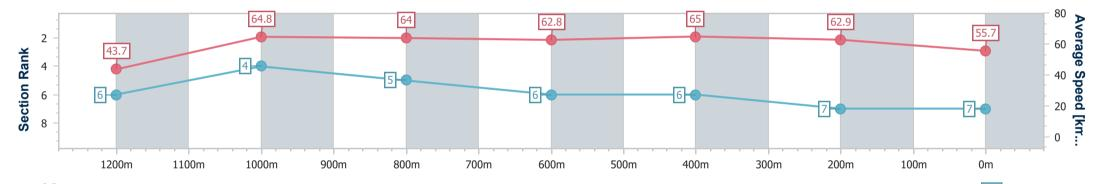
Horse/Jockey Name	Jungle Beat	
Final Rank	7	
Fastest Section Time (Section)	0:08.25 (Overall)	Ũ
Top Speed [km/h] (Section)	66.4 (1200m)	RACING
Race State	Finished	QUEENSLAND

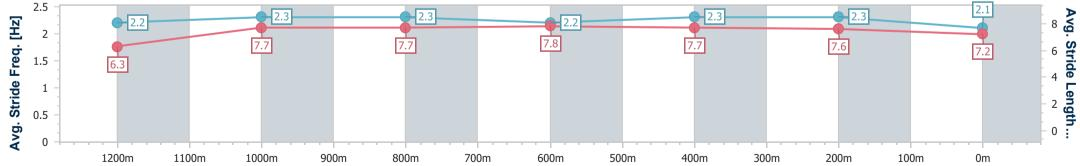
Race 4: Mamselle Corday BM65 Handicap - 1300m



29 October 2024 - 15:35 Track Rating: Soft 5, Weather: Fine, Rail Position: +7.5m Entire

Section	Overall	1200m	1000m	800m	600m	400m	200m
Section Times	1:18.05 [7] (0:08.25)	1:09.80 [6] (0:11.13)	0:58.67 [4] (0:11.37)	0:47.30 [5] (0:11.81)	0:35.49 [6] (0:11.11)	0:24.38 [6] (0:11.47)	0:12.91 [7] (0:12.91)
Average Speed [km/h]	43.7	64.8	64.0	62.8	65.0	62.9	55.7
Top Speed [km/h]	61.0	66.4	66.3	63.6	65.9	65.6	59.8
Avg. Dist. to Rail [m]	4.7	1.1	1.6	3.9	4.9	5.4	5.0
Avg. Stride Freq. [Hz]	2.2	2.3	2.3	2.2	2.3	2.3	2.1
Avg. Stride Length [m]	6.3	7.7	7.7	7.8	7.7	7.6	7.2





Report Created: Tue 29 October 2024 16:22 GMT+10

[] Ranking at each section and finish

-:--- No data available at this section

NA No data available



Page 9/10

Hor
Fina
Fas
Тор
Rac

 Spin Doctor

 nal Rank
 8

 astest Section Time (Section)
 0:08.18 (Overall)

 op Speed [km/h] (Section)
 64.6 (600m)

 ace State
 Finished

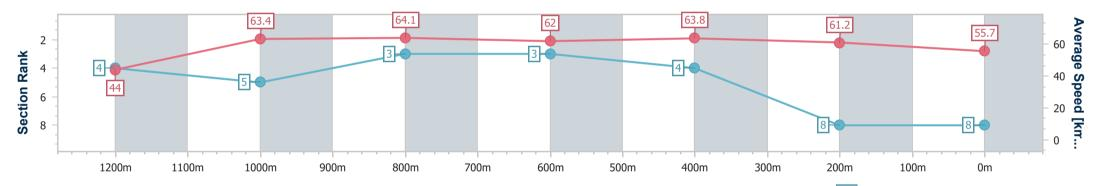
**Rockhampton QLD Professional** 

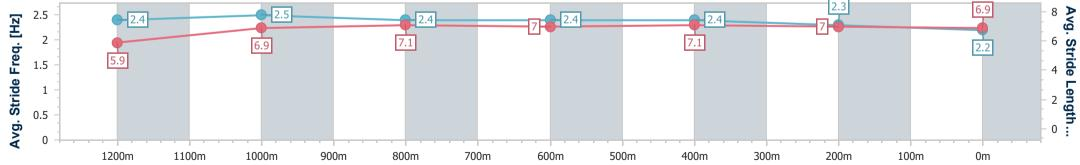
Race 4: Mamselle Corday BM65 Handicap - 1300m



29 October 2024 - 15:35 Track Rating: Soft 5, Weather: Fine, Rail Position: +7.5m Entire

Section	Overall	1200m	1000m	800m	600m	400m	200m
Section Times	1:18.22 [8] (0:08.18)	1:10.04 [4] (0:11.32)	0:58.72 [5] (0:11.15)	0:47.57 [3] (0:11.58)	0:35.99 [3] (0:11.28)	0:24.71 [4] (0:11.78)	0:12.93 [8] (0:12.93)
Average Speed [km/h]	44.0	63.4	64.1	62.0	63.8	61.2	55.7
Top Speed [km/h]	60.7	64.5	64.6	62.4	64.6	63.6	59.2
Avg. Dist. to Rail [m]	0.9	1.2	1.2	0.7	1.2	0.5	1.8
Avg. Stride Freq. [Hz]	2.4	2.5	2.4	2.4	2.4	2.3	2.2
Avg. Stride Length [m]	5.9	6.9	7.1	7.0	7.1	7.0	6.9





Report Created: Tue 29 October 2024 16:22 GMT+10

[] Ranking at each section and finish

-:--- No data available at this section

NA No data available



Page 10/10