

Ipswich QLD Professional

Race 1: TAB Maiden Plate - 2180m





Track Rating: Good 4, Weather: Fine, Rail Position: +6m Entire

Section Field						Overall 2:16.53 (0:13.40)	2000m 2:03.13 (0:11.17)	1800m 1:51.96 (0:12.04)	1600m 1:39.92 (0:12.64)	1400m 1:27.28 (0:13.11)	1200m 1:14.17 (0:12.73)	1000m 1:01.44 (0:12.50)	Last 600m 0:36.81	
Rank	TAB	Horse/Jockey	Barrier	Top Speed [km/h]	Fastest Section									Distance Travelled [m]
1	5	MAJESTIC ANGEL	6	63.4	0:11.56	2:16.53 [1]	2:02.38 [6]	1:50.82 [6]	1:38.68 [7]	1:25.97 [7]	1:13.24 [7]	1:00.46 [7]	0:36.20	
		Rikki Jamieson		2000m	2000m	(0:14.15)	(0:11.56)	(0:12.14)	(0:12.71)	(0:12.73)	(0:12.78)	(0:12.10)		
2	1	NOT A SINGLE DRINK	7	64.4	0:11.42	2:16.63 [2]	2:02.60 [5]	1:51.18 [5]	1:39.05 [5]	1:26.37 [6]	1:13.52 [6]	1:00.81 [6]	0:36.69	+0
		Noel Callow		2000m	2000m	(0:14.03)	(0:11.42)	(0:12.13)	(0:12.68)	(0:12.85)	(0:12.71)	(0:12.07)		
3	4	LADY MATILDA	5	63.4	0:11.48	2:17.08 [3]	2:02.80 [7]	1:51.32 [7]	1:39.49 [6]	1:26.89 [5]	1:14.04 [5]	1:01.29 [5]	0:37.09	-7
		Nathan Thomas		2000m	2000m	(0:14.28)	(0:11.48)	(0:11.83)	(0:12.60)	(0:12.85)	(0:12.75)	(0:12.05)		
4	2	SMELTER	1	64.2	0:11.37	2:17.38 [4]	2:03.60 [4]	1:52.23 [4]	1:40.22 [4]	1:27.64 [4]	1:14.65 [4]	1:01.98 [3]	0:37.56	-2
		Michael Cahill		2000m	2000m	(0:13.78)	(0:11.37)	(0:12.01)	(0:12.58)	(0:12.99)	(0:12.67)	(0:12.19)		
5	3	THE MANIPULATOR	2	65.6	0:11.12	2:17.46 [5]	2:03.78 [3]	1:52.66 [2]	1:40.62 [2]	1:27.96 [2]	1:14.98 [2]	1:02.30 [2]	0:37.74	-3
		Melea Castle		2000m	2000m	(0:13.68)	(0:11.12)	(0:12.04)	(0:12.66)	(0:12.98)	(0:12.68)	(0:12.43)		
6	6	MISTY GOLD	3	64.2	0:11.34	2:21.09 [6]	2:07.59 [2]	1:56.25 [3]	1:44.00 [3]	1:31.37 [3]	1:18.40 [3]	1:05.67 [4]	0:40.63	-4
		Noriyuki Masuda		2000m	2000m	(0:13.50)	(0:11.34)	(0:12.25)	(0:12.63)	(0:12.97)	(0:12.73)	(0:12.48)		
7	7	THAT KISS	4	66.9	0:11.17	2:21.91 [7]	2:08.51 [1]	1:57.34 [1]	1:45.30 [1]	1:32.66 [1]	1:19.55 [1]	1:06.82 [1]	0:41.61	-7
		Shania Willis		Overall	2000m	(0:13.40)	(0:11.17)	(0:12.04)	(0:12.64)	(0:13.11)	(0:12.73)	(0:12.58)		

Report Created: Thu 24 October 2024 15:18 GMT+ (Note: Timing is based on position data)

[] Ranking at each section and finish .:-..- No data available at this section

No data available

NA

section

SCN Saddle cloth number
DNF Did not finish
DNT Did not track





Ipswich QLD Professional

Race 1: TAB Maiden Plate - 2180m





Track Rating: Good 4, Weather: Fine, Rail Position: +6m Entire

Sectio Field 1		s				800m 0:48.94 (0:12.13)	600m 0:36.81 (0:12.28)	400m 0:24.53 (0:12.37)	200m 0:12.16 (0:12.16)		Last 600m 0:36.81	
Rank	TAB	Horse/Jockey	Barrier	Top Speed [km/h]	Fastest Section					Margin		Distance Travelled [m]
1	5	MAJESTIC ANGEL	6	63.4	0:11.56	0:48.36 [7]	0:36.20 [6]	0:24.20 [5]	0:12.16 [1]	2:16.53	0:36.20	
		Rikki Jamieson		2000m	2000m	(0:12.16)	(0:12.00)	(0:12.04)	(0:12.16)			
2	1	NOT A SINGLE DRINK	7	64.4	0:11.42	0:48.74 [5]	0:36.69 [3]	0:24.53 [3]	0:12.18 [2]	0.55L	0:36.69	+0
		Noel Callow		2000m	2000m	(0:12.05)	(0:12.16)	(0:12.35)	(0:12.18)			
3	4	LADY MATILDA	5	63.4	0:11.48	0:49.24 [4]	0:37.09 [4]	0:24.85 [4]	0:12.32 [5]	3.19L	0:37.09	-7
		Nathan Thomas		2000m	2000m	(0:12.15)	(0:12.24)	(0:12.53)	(0:12.32)			
4	2	SMELTER	1	64.2	0:11.37	0:49.79 [2]	0:37.56 [2]	0:25.29 [2]	0:12.78 [4]	4.97L	0:37.56	-2
		Michael Cahill		2000m	2000m	(0:12.23)	(0:12.27)	(0:12.51)	(0:12.78)			
5	3	THE MANIPULATOR	2	65.6	0:11.12	0:49.87 [1]	0:37.74 [1]	0:25.46 [1]	0:12.90 [3]	5.44L	0:37.74	-3
		Melea Castle		2000m	2000m	(0:12.13)	(0:12.28)	(0:12.56)	(0:12.90)			
6	6	MISTY GOLD	3	64.2	0:11.34	0:53.19 [6]	0:40.63 [7]	0:27.77 [7]	0:14.24 [6]	26.8L	0:40.63	-4
		Noriyuki Masuda		2000m	2000m	(0:12.56)	(0:12.86)	(0:13.53)	(0:14.24)			
7	7	THAT KISS	4	66.9	0:11.17	0:54.24 [3]	0:41.61 [5]	0:28.61 [6]	0:14.69 [7]	31.64L	0:41.61	-7
		Shania Willis		Overall	2000m	(0:12.63)	(0:13.00)	(0:13.92)	(0:14.69)			

Report Created: Thu 24 October 2024 15:18 GMT+ (Note: Timing is based on position data)



NA

Ranking at each section and finish No data available at this section

No data available

SCN DNF DNT

Saddle cloth number Did not finish Did not track





Horse/Jockey Name Majestic Angel Final Rank 1 Fastest Section Time (Section) 0:11.56 (2000m) Top Speed [km/h] (Section) 63.4 (2000m) Race State Finished



Ipswich QLD Professional

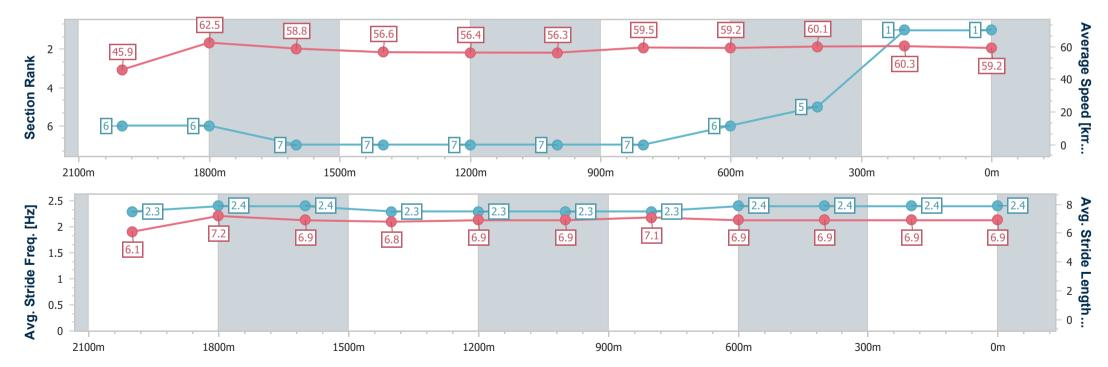
Race 1: TAB Maiden Plate - 2180m



24 October 2024 - 13:45

Track Rating: Good 4, Weather: Fine, Rail Position: +6m Entire

Section	Overall	2000m	1800m	1600m	1400m	1200m	1000m	800m	600m	400m	200m	
Section Times	2:16.53 [1] (0:14.15)	2:02.38 [6] (0:11.56)	1:50.82 [6] (0:12.14)	1:38.68 [7] (0:12.71)	1:25.97 [7] (0:12.73)	1:13.24 [7] (0:12.78)	1:00.46 [7] (0:12.10)	0:48.36 [7] (0:12.16)	0:36.20 [6] (0:12.00)	0:24.20 [5] (0:12.04)	0:12.16 [1] (0:12.16)	
Average Speed [km/h]	45.9	62.5	58.8	56.6	56.4	56.3	59.5	59.2	60.1	60.3	59.2	
Top Speed [km/h]	62.4	63.4	61.4	57.5	57.4	57.6	60.7	61.0	61.0	61.8	60.7	
Avg. Dist. to Rail [m]	3.0	0.8	0.6	0.9	0.7	0.7	0.2	0.2	0.5	2.4	4.9	
Avg. Stride Freq. [Hz]	2.3	2.4	2.4	2.3	2.3	2.3	2.3	2.4	2.4	2.4	2.4	
Avg. Stride Length [m]	6.1	7.2	6.9	6.8	6.9	6.9	7.1	6.9	6.9	6.9	6.9	



Report Created: Thu 24 October 2024 15:18 GMT+10

[] Ranking at each section and finish

-:--- No data available at this section

NA No data available



Page 3/9



Horse/Jockey Name Not A Single Drink Final Rank 2 Fastest Section Time (Section) Top Speed [km/h] (Section) Race State Not A Single Drink 6 64.4 (2000m) Finished



Ipswich QLD Professional

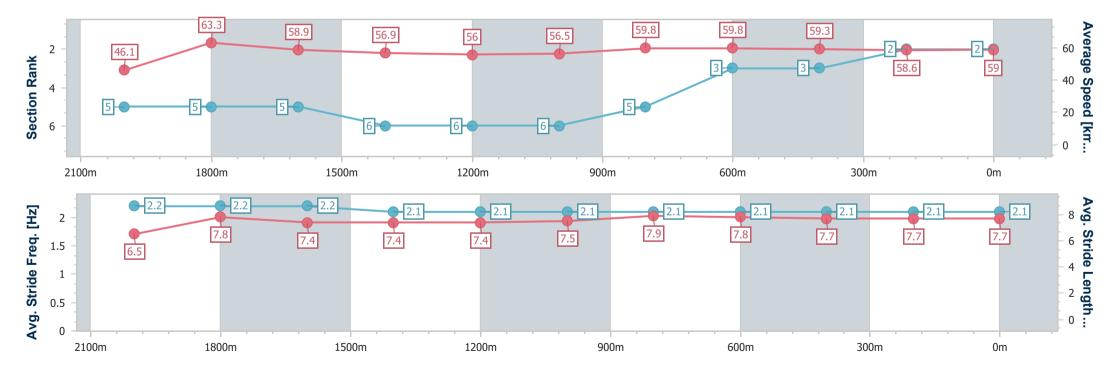
Race 1: TAB Maiden Plate - 2180m



24 October 2024 - 13:45

Track Rating: Good 4, Weather: Fine, Rail Position: +6m Entire

Section	Overall	2000m	1800m	1600m	1400m	1200m	1000m	800m	600m	400m	200m	
Section Times	2:16.63 [2] (0:14.03)	2:02.60 [5] (0:11.42)	1:51.18 [5] (0:12.13)	1:39.05 [5] (0:12.68)	1:26.37 [6] (0:12.85)	1:13.52 [6] (0:12.71)	1:00.81 [6] (0:12.07)	0:48.74 [5] (0:12.05)	0:36.69 [3] (0:12.16)	0:24.53 [3] (0:12.35)	0:12.18 [2] (0:12.18)	
Average Speed [km/h]	46.1	63.3	58.9	56.9	56.0	56.5	59.8	59.8	59.3	58.6	59.0	
Top Speed [km/h]	63.4	64.4	61.3	57.5	57.0	58.1	60.6	60.4	61.3	60.0	59.9	
Avg. Dist. to Rail [m]	3.7	0.9	0.6	0.2	0.2	0.5	0.2	0.2	0.5	1.6	3.0	
Avg. Stride Freq. [Hz]	2.2	2.2	2.2	2.1	2.1	2.1	2.1	2.1	2.1	2.1	2.1	
Avg. Stride Length [m]	6.5	7.8	7.4	7.4	7.4	7.5	7.9	7.8	7.7	7.7	7.7	



Report Created: Thu 24 October 2024 15:18 GMT+10

[] Ranking at each section and finish

-:--- No data available at this section





Horse/Jockey Name Lady Matilda Final Rank 3 Fastest Section Time (Section) Top Speed [km/h] (Section) Race State Lady Matilda 63.4 (2000m) Finished



Ipswich QLD Professional

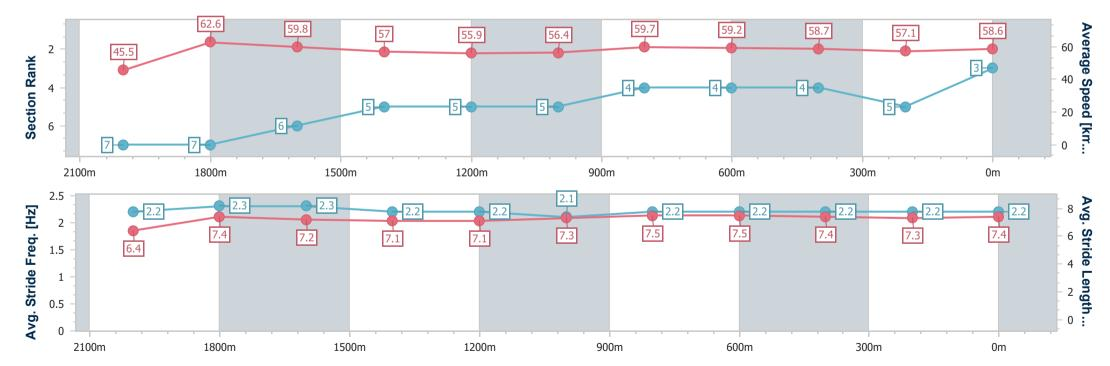
Race 1: TAB Maiden Plate - 2180m



24 October 2024 - 13:45

Track Rating: Good 4, Weather: Fine, Rail Position: +6m Entire

Section	Overall	2000m	1800m	1600m	1400m	1200m	1000m	800m	600m	400m	200m	
Section Times	2:17.08 [3] (0:14.28)	2:02.80 [7] (0:11.48)	1:51.32 [7] (0:11.83)	1:39.49 [6] (0:12.60)	1:26.89 [5] (0:12.85)	1:14.04 [5] (0:12.75)	1:01.29 [5] (0:12.05)	0:49.24 [4] (0:12.15)	0:37.09 [4] (0:12.24)	0:24.85 [4] (0:12.53)	0:12.32 [5] (0:12.32)	
Average Speed [km/h]	45.5	62.6	59.8	57.0	55.9	56.4	59.7	59.2	58.7	57.1	58.6	
Top Speed [km/h]	62.0	63.4	61.7	57.4	56.9	57.8	61.0	59.9	59.9	58.3	58.8	
Avg. Dist. to Rail [m]	2.5	2.3	2.4	1.6	0.7	0.5	0.2	0.5	1.0	0.8	2.9	
Avg. Stride Freq. [Hz]	2.2	2.3	2.3	2.2	2.2	2.1	2.2	2.2	2.2	2.2	2.2	
Avg. Stride Length [m]	6.4	7.4	7.2	7.1	7.1	7.3	7.5	7.5	7.4	7.3	7.4	



Report Created: Thu 24 October 2024 15:18 GMT+10

[] Ranking at each section and finish

-:--- No data available at this section

NA No data available



Page 5/9



Horse/Jockey Name Smelter Final Rank 4 Fastest Section Time (Section) 0:11.37 (2000m) Top Speed [km/h] (Section) 64.2 (2000m) Race State Finished



Ipswich QLD Professional

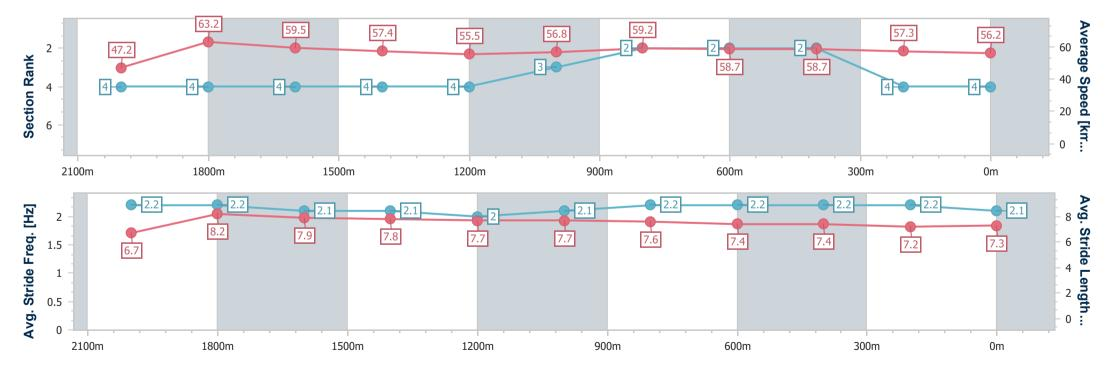
Race 1: TAB Maiden Plate - 2180m



24 October 2024 - 13:45

Track Rating: Good 4, Weather: Fine, Rail Position: +6m Entire

Section	Overall	2000m	1800m	1600m	1400m	1200m	1000m	800m	600m	400m	200m	
Section Times	2:17.38 [4] (0:13.78)	2:03.60 [4] (0:11.37)	1:52.23 [4] (0:12.01)	1:40.22 [4] (0:12.58)	1:27.64 [4] (0:12.99)	1:14.65 [4] (0:12.67)	1:01.98 [3] (0:12.19)	0:49.79 [2] (0:12.23)	0:37.56 [2] (0:12.27)	0:25.29 [2] (0:12.51)	0:12.78 [4] (0:12.78)	
Average Speed [km/h]	47.2	63.2	59.5	57.4	55.5	56.8	59.2	58.7	58.7	57.3	56.2	
Top Speed [km/h]	63.2	64.2	62.8	58.4	56.3	57.8	59.7	59.8	59.9	58.0	57.4	
Avg. Dist. to Rail [m]	1.1	2.1	0.8	0.2	0.3	0.2	1.0	0.5	0.8	0.5	0.8	
Avg. Stride Freq. [Hz]	2.2	2.2	2.1	2.1	2.0	2.1	2.2	2.2	2.2	2.2	2.1	
Avg. Stride Length [m]	6.7	8.2	7.9	7.8	7.7	7.7	7.6	7.4	7.4	7.2	7.3	



Report Created: Thu 24 October 2024 15:18 GMT+10

[] Ranking at each section and finish

-:--- No data available at this section





Horse/Jockey Name The Manipulator Final Rank 5 Fastest Section Time (Section) Top Speed [km/h] (Section) Race State The Manipulator 5 6:11.12 (2000m) Finished



Ipswich QLD Professional

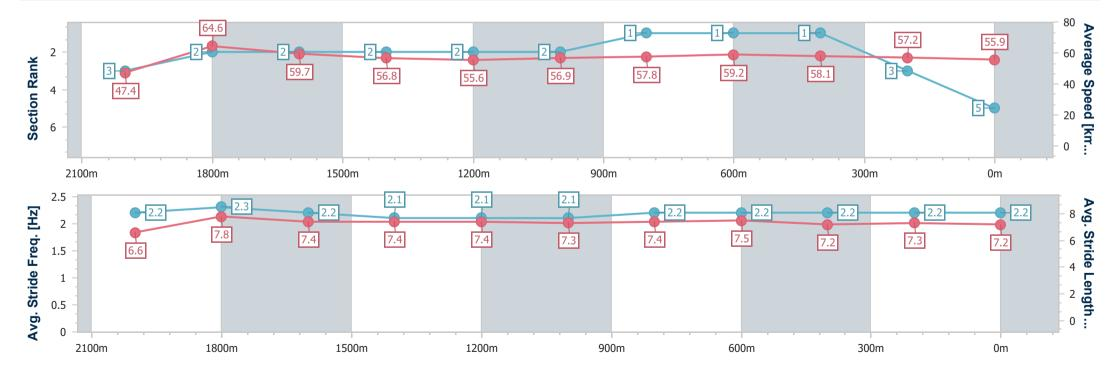
Race 1: TAB Maiden Plate - 2180m



24 October 2024 - 13:45

Track Rating: Good 4, Weather: Fine, Rail Position: +6m Entire

Section	Overall	2000m	1800m	1600m	1400m	1200m	1000m	800m	600m	400m	200m	
Section Times	2:17.46 [5] (0:13.68)	2:03.78 [3] (0:11.12)	1:52.66 [2] (0:12.04)	1:40.62 [2] (0:12.66)	1:27.96 [2] (0:12.98)	1:14.98 [2] (0:12.68)	1:02.30 [2] (0:12.43)	0:49.87 [1] (0:12.13)	0:37.74 [1] (0:12.28)	0:25.46 [1] (0:12.56)	0:12.90 [3] (0:12.90)	
Average Speed [km/h]	47.4	64.6	59.7	56.8	55.6	56.9	57.8	59.2	58.1	57.2	55.9	
Top Speed [km/h]	64.5	65.6	63.6	57.9	55.9	57.7	58.9	59.7	59.8	57.2	56.9	
Avg. Dist. to Rail [m]	1.1	0.7	0.4	0.3	0.1	0.2	0.1	1.2	1.6	1.3	1.7	
Avg. Stride Freq. [Hz]	2.2	2.3	2.2	2.1	2.1	2.1	2.2	2.2	2.2	2.2	2.2	
Avg. Stride Length [m]	6.6	7.8	7.4	7.4	7.4	7.3	7.4	7.5	7.2	7.3	7.2	



Report Created: Thu 24 October 2024 15:18 GMT+10

[] Ranking at each section and finish

-:--- No data available at this section

NA No data available



Page 7/9



Horse/Jockey Name Misty Gold Final Rank 6 Fastest Section Time (Section) 0:11.34 (2000m) Top Speed [km/h] (Section) 64.2 (2000m) Race State Finished



Ipswich QLD Professional

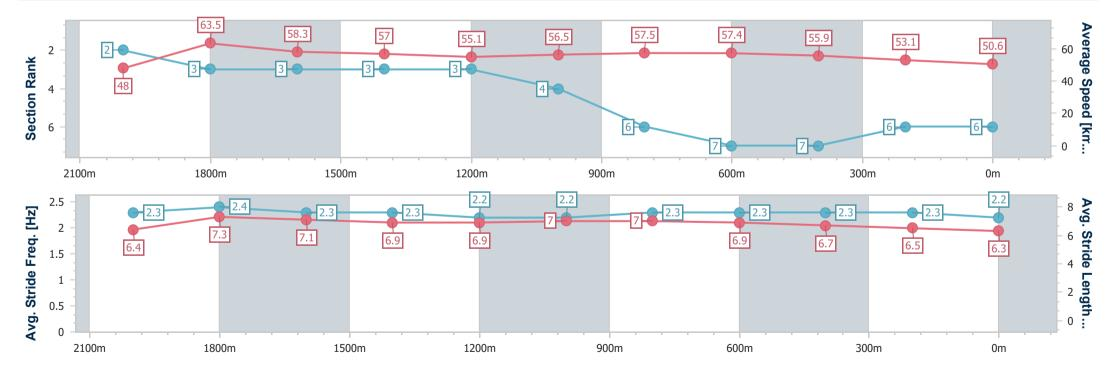
Race 1: TAB Maiden Plate - 2180m



24 October 2024 - 13:45

Track Rating: Good 4, Weather: Fine, Rail Position: +6m Entire

Section	Overall	2000m	1800m	1600m	1400m	1200m	1000m	800m	600m	400m	200m	
Section Times	2:21.09 [6] (0:13.50)	2:07.59 [2] (0:11.34)	1:56.25 [3] (0:12.25)	1:44.00 [3] (0:12.63)	1:31.37 [3] (0:12.97)	1:18.40 [3] (0:12.73)	1:05.67 [4] (0:12.48)	0:53.19 [6] (0:12.56)	0:40.63 [7] (0:12.86)	0:27.77 [7] (0:13.53)	0:14.24 [6] (0:14.24)	
Average Speed [km/h]	48.0	63.5	58.3	57.0	55.1	56.5	57.5	57.4	55.9	53.1	50.6	
Top Speed [km/h]	63.2	64.2	62.5	58.3	55.9	57.6	58.1	57.8	57.7	54.4	52.3	
Avg. Dist. to Rail [m]	1.5	1.0	0.9	1.2	1.2	0.7	0.3	0.6	0.2	1.1	1.1	
Avg. Stride Freq. [Hz]	2.3	2.4	2.3	2.3	2.2	2.2	2.3	2.3	2.3	2.3	2.2	
Avg. Stride Length [m]	6.4	7.3	7.1	6.9	6.9	7.0	7.0	6.9	6.7	6.5	6.3	



Report Created: Thu 24 October 2024 15:18 GMT+10

[] Ranking at each section and finish

-:--- No data available at this section





Horse/Jockey Name That Kiss Final Rank 7 Fastest Section Time (Section) Top Speed [km/h] (Section) Race State That Kiss 6.9 (Overall) Finished



Ipswich QLD Professional

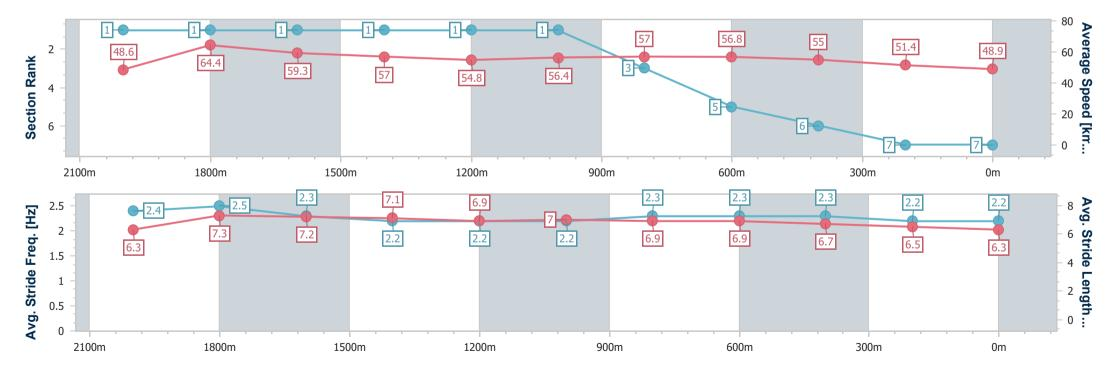
Race 1: TAB Maiden Plate - 2180m



24 October 2024 - 13:45

Track Rating: Good 4, Weather: Fine, Rail Position: +6m Entire

Section	Overall	2000m	1800m	1600m	1400m	1200m	1000m	800m	600m	400m	200m	
Section Times	2:21.91 [7] (0:13.40)	2:08.51 [1] (0:11.17)	1:57.34 [1] (0:12.04)	1:45.30 [1] (0:12.64)	1:32.66 [1] (0:13.11)	1:19.55 [1] (0:12.73)	1:06.82 [1] (0:12.58)	0:54.24 [3] (0:12.63)	0:41.61 [5] (0:13.00)	0:28.61 [6] (0:13.92)	0:14.69 [7] (0:14.69)	
Average Speed [km/h]	48.6	64.4	59.3	57.0	54.8	56.4	57.0	56.8	55.0	51.4	48.9	
Top Speed [km/h]	66.9	66.7	62.9	58.0	55.8	57.0	57.7	57.6	57.1	53.9	50.3	
Avg. Dist. to Rail [m]	2.0	2.4	1.2	0.2	0.4	0.8	0.7	1.2	1.7	1.9	1.9	
Avg. Stride Freq. [Hz]	2.4	2.5	2.3	2.2	2.2	2.2	2.3	2.3	2.3	2.2	2.2	
Avg. Stride Length [m]	6.3	7.3	7.2	7.1	6.9	7.0	6.9	6.9	6.7	6.5	6.3	



Report Created: Thu 24 October 2024 15:18 GMT+10

[] Ranking at each section and finish

-:--- No data available at this section





Ipswich QLD Professional

Race 2: SCHWEPPES QTIS Three-Years-Old Maiden Plate - 1690m



24 October 2024 - 14:25

Track Rating: Good 4, Weather: Fine, Rail Position: +6m Entire

Section Field		3				Overall 1:45.60 (0:19.96)	1400m 1:25.64 (0:12.02)	1200m 1:13.62 (0:12.36)	1000m 1:01.26 (0:12.59)	800m 0:48.67 (0:12.48)	600m 0:36.19 (0:11.74)	400m 0:24.45 (0:11.98)	Last 600m 0:36.19	
Rank	TAB	Horse/Jockey	Barrier	Top Speed [km/h]	Fastest Section									Distance Travelled [m]
1	5	JUST WANT YOU BACK	1	62.6	0:11.74	1:45.60 [1]	1:25.64 [1]	1:13.62 [1]	1:01.26 [1]	0:48.67 [1]	0:36.19 [1]	0:24.45 [1]	0:36.19	
		Justin Stanley		Overall	600m	(0:19.96)	(0:12.02)	(0:12.36)	(0:12.59)	(0:12.48)	(0:11.74)	(0:11.98)		
2	4	DARK RED	6	62.6	0:11.79	1:45.82 [2]	1:24.69 [7]	1:12.90 [7]	1:00.59 [7]	0:48.06 [7]	0:35.56 [7]	0:23.64 [7]	0:35.56	-6
		Les Tilley		400m	1400m	(0:21.13)	(0:11.79)	(0:12.31)	(0:12.53)	(0:12.50)	(0:11.92)	(0:11.83)		
3	8	TOP LEVEL	4	62.4	0:11.79	1:45.90 [3]	1:25.02 [6]	1:13.14 [6]	1:00.76 [6]	0:48.28 [6]	0:36.06 [5]	0:24.27 [4]	0:36.06	+5
		Samantha Collett		1400m	600m	(0:20.88)	(0:11.88)	(0:12.38)	(0:12.48)	(0:12.22)	(0:11.79)	(0:12.05)		
4	3	TOP ROOSTER	5	62.8	0:11.89	1:46.03 [4]	1:25.52 [4]	1:13.60 [4]	1:01.17 [5]	0:48.61 [4]	0:36.21 [4]	0:24.32 [5]	0:36.21	+6
		Leeanne McCoy		1400m	600m	(0:20.51)	(0:11.92)	(0:12.43)	(0:12.56)	(0:12.40)	(0:11.89)	(0:11.93)		
5	6	ОСТАВООМ	7	62.5	0:11.84	1:46.13 [5]	1:25.83 [2]	1:13.95 [2]	1:01.65 [2]	0:49.09 [2]	0:36.65 [2]	0:24.81 [2]	0:36.65	+4
		Jag Guthmann-Chester		Overall	600m	(0:20.30)	(0:11.88)	(0:12.30)	(0:12.56)	(0:12.44)	(0:11.84)	(0:12.13)		
6	1	AS EXPECTED	2	62.9	0:11.84	1:46.31 [6]	1:25.97 [3]	1:14.02 [3]	1:01.71 [3]	0:49.12 [3]	0:36.58 [3]	0:24.74 [3]	0:36.58	-1
		Angela Jones		Overall	600m	(0:20.34)	(0:11.95)	(0:12.31)	(0:12.59)	(0:12.54)	(0:11.84)	(0:12.11)		
7	7	SECRET CAVIAR	3	62.3	0:11.83	1:46.56 [7]	1:25.90 [5]	1:14.02 [5]	1:01.71 [4]	0:49.14 [4]	0:36.60 [6]	0:24.77 [6]	0:36.60	+1
		Taylor Marshall		1400m	600m	(0:20.66)	(0:11.88)	(0:12.31)	(0:12.57)	(0:12.54)	(0:11.83)	(0:12.11)		

Scratched: Postman's Gap (#2)

NA

Report Created: Thu 24 October 2024 15:22 GMT+ (Note: Timing is based on position data)

[] Ranking at each section and finish No data available at this section No data available

SCN Saddle cloth number DNF Did not finish DNT Did not track





Ipswich QLD Professional

Race 2: SCHWEPPES QTIS Three-Years-Old Maiden Plate - 1690m



24 October 2024 - 14:25

Track Rating: Good 4, Weather: Fine, Rail Position: +6m Entire

Sectio Field 1						200m 0:12.47 (0:12.47)			Last 600m 0:36.19	
Rank	TAB	Horse/Jockey	Barrier	Top Speed [km/h]	Fastest Section		Margin			Distance Travelled [m]
1	5	JUST WANT YOU BACK	1	62.6	0:11.74	0:12.47 [1]	1:45.60		0:36.19	
		Justin Stanley		Overall	600m	(0:12.47)				
2	4	DARK RED	6	62.6	0:11.79	0:11.81 [7]	1.29L		0:35.56	-6
		Les Tilley		400m	1400m	(0:11.81)				
3	8	TOP LEVEL	4	62.4	0:11.79	0:12.22 [4]	1.77L		0:36.06	+5
		Samantha Collett		1400m	600m	(0:12.22)				
4	3	TOP ROOSTER	5	62.8	0:11.89	0:12.39 [3]	2.49L		0:36.21	+6
		Leeanne McCoy		1400m	600m	(0:12.39)				
5	6	OCTABOOM	7	62.5	0:11.84	0:12.68 [2]	3.1L		0:36.65	+4
		Jag Guthmann-Chester		Overall	600m	(0:12.68)				
6	1	AS EXPECTED	2	62.9	0:11.84	0:12.63 [5]	4.17L		0:36.58	-1
		Angela Jones		Overall	600m	(0:12.63)				
7	7	SECRET CAVIAR	3	62.3	0:11.83	0:12.66 [6]	5.64L		0:36.60	+1
		Taylor Marshall		1400m	600m	(0:12.66)				

Scratched: Postman's Gap (#2)

NA

Report Created: Thu 24 October 2024 15:22 GMT+ (Note: Timing is based on position data)

[] Ranking at each section and finish No data available at this section No data available

SCN Saddle cloth number DNF Did not finish DNT Did not track





Horse/Jockey Name Just Want You Back Final Rank 1 Fastest Section Time (Section) Top Speed [km/h] (Section) Race State Just Want You Back 0:11.74 (600m) Finished



Ipswich QLD Professional

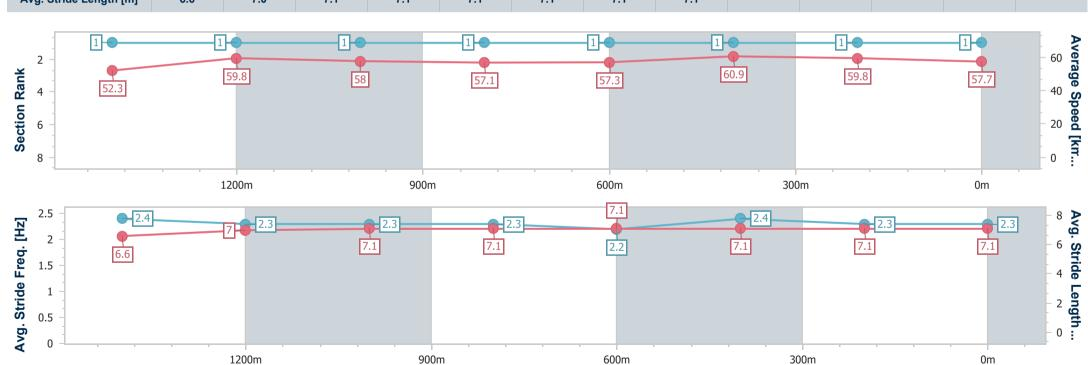
Race 2: SCHWEPPES QTIS Three-Years-Old Maiden Plate - 1690m



24 October 2024 - 14:25

Track Rating: Good 4, Weather: Fine, Rail Position: +6m Entire

Section	Overall	1400m	1200m	1000m	800m	600m	400m	200m			
Section Times	1:45.60 [1] (0:19.96)	1:25.64 [1] (0:12.02)	1:13.62 [1] (0:12.36)	1:01.26 [1] (0:12.59)	0:48.67 [1] (0:12.48)	0:36.19 [1] (0:11.74)	0:24.45 [1] (0:11.98)	0:12.47 [1] (0:12.47)			
Average Speed [km/h]	52.3	59.8	58.0	57.1	57.3	60.9	59.8	57.7			
Top Speed [km/h]	62.6	62.2	58.8	57.5	59.9	61.3	61.1	58.8			
Avg. Dist. to Rail [m]	1.0	0.7	0.6	0.5	1.2	1.5	2.0	2.0			
Avg. Stride Freq. [Hz]	2.4	2.3	2.3	2.3	2.2	2.4	2.3	2.3			
Avg. Stride Length [m]	6.6	7.0	7.1	7.1	7.1	7.1	7.1	7.1			



Report Created: Thu 24 October 2024 15:22 GMT+10

[] Ranking at each section and finish

-:--- No data available at this section





Horse/Jockey Name Dark Red Final Rank 2 Fastest Section Time (Section) Top Speed [km/h] (Section) Race State Dark Red 0:11.79 (1400m) Finished



Ipswich QLD Professional

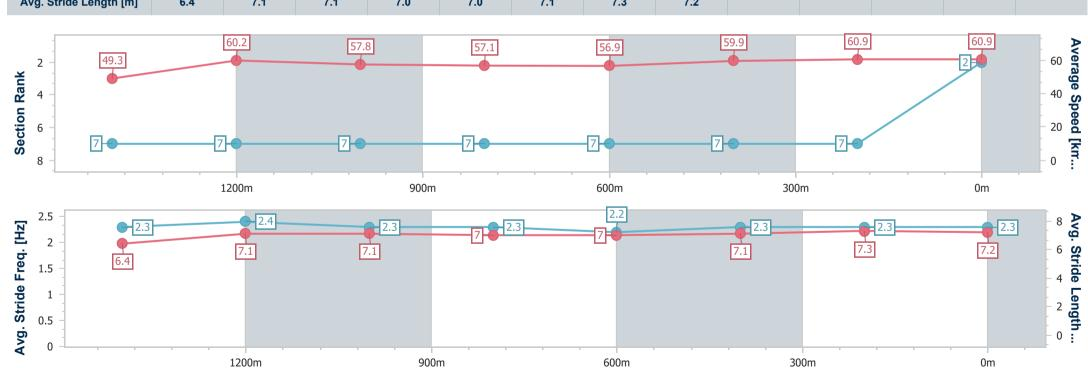
Race 2: SCHWEPPES QTIS Three-Years-Old Maiden Plate - 1690m



24 October 2024 - 14:25

Track Rating: Good 4, Weather: Fine, Rail Position: +6m Entire

Section	Overall	1400m	1200m	1000m	800m	600m	400m	200m			
Section Times	1:45.82 [2] (0:21.13)	1:24.69 [7] (0:11.79)	1:12.90 [7] (0:12.31)	1:00.59 [7] (0:12.53)	0:48.06 [7] (0:12.50)	0:35.56 [7] (0:11.92)	0:23.64 [7] (0:11.83)	0:11.81 [7] (0:11.81)			
Average Speed [km/h]	49.3	60.2	57.8	57.1	56.9	59.9	60.9	60.9			
Top Speed [km/h]	60.3	62.0	58.8	59.1	57.8	60.7	62.6	62.3			
Avg. Dist. to Rail [m]	3.4	3.3	3.1	2.3	2.9	1.9	1.2	3.3			
Avg. Stride Freq. [Hz]	2.3	2.4	2.3	2.3	2.2	2.3	2.3	2.3			
Avg. Stride Length [m]	6.4	7.1	7.1	7.0	7.0	7.1	7.3	7.2			



Report Created: Thu 24 October 2024 15:22 GMT+10

[] Ranking at each section and finish

-:--- No data available at this section





Horse/Jockey Name Final Rank Fastest Section Time (Section) Top Speed [km/h] (Section) Race State Top Level 3 0:11.79 (600m) 62.4 (1400m) Finished



Ipswich QLD Professional

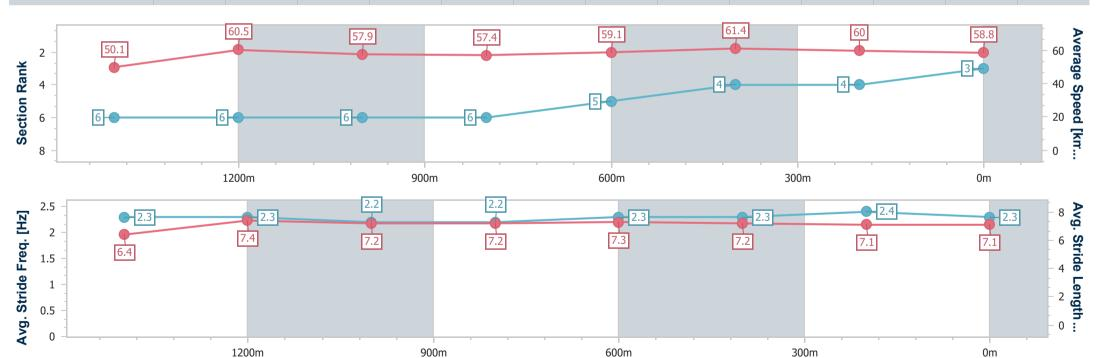
Race 2: SCHWEPPES QTIS Three-Years-Old Maiden Plate - 1690m



24 October 2024 - 14:25

Track Rating: Good 4, Weather: Fine, Rail Position: +6m Entire

Section	Overall	1400m	1200m	1000m	800m	600m	400m	200m			
Section Times	1:45.90 [3] (0:20.88)	1:25.02 [6] (0:11.88)	1:13.14 [6] (0:12.38)	1:00.76 [6] (0:12.48)	0:48.28 [6] (0:12.22)	0:36.06 [5] (0:11.79)	0:24.27 [4] (0:12.05)	0:12.22 [4] (0:12.22)			
Average Speed [km/h]	50.1	60.5	57.9	57.4	59.1	61.4	60.0	58.8			
Top Speed [km/h]	61.4	62.4	58.9	59.4	60.6	61.9	61.2	60.6			
Avg. Dist. to Rail [m]	2.1	0.6	1.2	0.8	0.6	1.4	1.6	2.6			
Avg. Stride Freq. [Hz]	2.3	2.3	2.2	2.2	2.3	2.3	2.4	2.3			
Avg. Stride Length [m]	6.4	7.4	7.2	7.2	7.3	7.2	7.1	7.1			



Report Created: Thu 24 October 2024 15:22 GMT+10

[] Ranking at each section and finish

-:--- No data available at this section





Horse/Jockey Name Final Rank Fastest Section Time (Section) Top Speed [km/h] (Section) Race State Top Rooster 4 62.8 (1400m) Finished



Ipswich QLD Professional

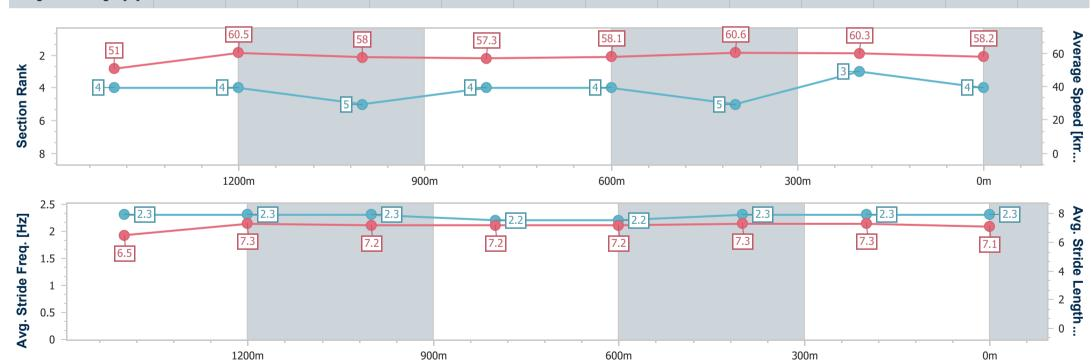
Race 2: SCHWEPPES QTIS Three-Years-Old Maiden Plate - 1690m



24 October 2024 - 14:25

Track Rating: Good 4, Weather: Fine, Rail Position: +6m Entire

Section	Overall	1400m	1200m	1000m	800m	600m	400m	200m			
Section Times	1:46.03 [4] (0:20.51)	1:25.52 [4] (0:11.92)	1:13.60 [4] (0:12.43)	1:01.17 [5] (0:12.56)	0:48.61 [4] (0:12.40)	0:36.21 [4] (0:11.89)	0:24.32 [5] (0:11.93)	0:12.39 [3] (0:12.39)			
Average Speed [km/h]	51.0	60.5	58.0	57.3	58.1	60.6	60.3	58.2			
Top Speed [km/h]	62.4	62.8	58.9	58.4	59.6	61.4	60.8	59.9			
Avg. Dist. to Rail [m]	3.2	0.7	0.3	0.2	0.2	0.4	0.6	0.9			
Avg. Stride Freq. [Hz]	2.3	2.3	2.3	2.2	2.2	2.3	2.3	2.3			
Avg. Stride Length [m]	6.5	7.3	7.2	7.2	7.2	7.3	7.3	7.1			



Report Created: Thu 24 October 2024 15:22 GMT+10

[] Ranking at each section and finish

-:--- No data available at this section





Horse/Jockey Name Octaboom Final Rank 5 Fastest Section Time (Section) Top Speed [km/h] (Section) Race State Finished



Ipswich QLD Professional

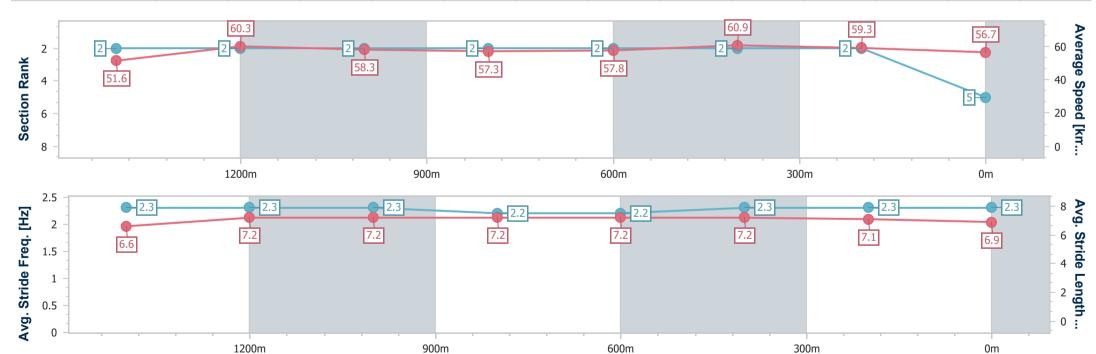
Race 2: SCHWEPPES QTIS Three-Years-Old Maiden Plate - 1690m



24 October 2024 - 14:25

Track Rating: Good 4, Weather: Fine, Rail Position: +6m Entire

Section	Overall	1400m	1200m	1000m	800m	600m	400m	200m		
Section Times	1:46.13 [5] (0:20.30)	1:25.83 [2] (0:11.88)	1:13.95 [2] (0:12.30)	1:01.65 [2] (0:12.56)	0:49.09 [2] (0:12.44)	0:36.65 [2] (0:11.84)	0:24.81 [2] (0:12.13)	0:12.68 [2] (0:12.68)		
Average Speed [km/h]	51.6	60.3	58.3	57.3	57.8	60.9	59.3	56.7		
Top Speed [km/h]	62.5	62.4	59.2	58.1	59.6	61.9	61.0	58.2		
Avg. Dist. to Rail [m]	3.7	0.6	0.8	0.3	0.2	0.3	0.3	0.3		
Avg. Stride Freq. [Hz]	2.3	2.3	2.3	2.2	2.2	2.3	2.3	2.3		
Avg. Stride Length [m]	6.6	7.2	7.2	7.2	7.2	7.2	7.1	6.9		



Report Created: Thu 24 October 2024 15:22 GMT+10

[] Ranking at each section and finish

-:--- No data available at this section





Horse/Jockey Name As Expected Final Rank 6 Fastest Section Time (Section) Top Speed [km/h] (Section) Race State As Expected 6 0:11.84 (600m) Finished



Ipswich QLD Professional

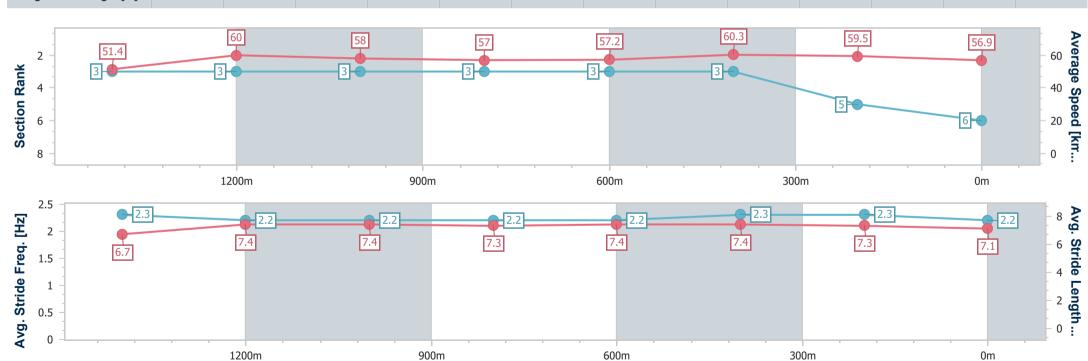
Race 2: SCHWEPPES QTIS Three-Years-Old Maiden Plate - 1690m



24 October 2024 - 14:25

Track Rating: Good 4, Weather: Fine, Rail Position: +6m Entire

Section	Overall	1400m	1200m	1000m	800m	600m	400m	200m	
Section Times	1:46.31 [6] (0:20.34)	1:25.97 [3] (0:11.95)	1:14.02 [3] (0:12.31)	1:01.71 [3] (0:12.59)	0:49.12 [3] (0:12.54)	0:36.58 [3] (0:11.84)	0:24.74 [3] (0:12.11)	0:12.63 [5] (0:12.63)	
Average Speed [km/h]	51.4	60.0	58.0	57.0	57.2	60.3	59.5	56.9	
Top Speed [km/h]	62.9	62.5	58.7	57.7	59.6	61.2	60.2	58.6	
Avg. Dist. to Rail [m]	1.7	1.2	2.0	1.6	1.4	1.0	0.5	1.2	
Avg. Stride Freq. [Hz]	2.3	2.2	2.2	2.2	2.2	2.3	2.3	2.2	
Avg. Stride Length [m]	6.7	7.4	7.4	7.3	7.4	7.4	7.3	7.1	



Report Created: Thu 24 October 2024 15:22 GMT+10

[] Ranking at each section and finish

-:--- No data available at this section





Horse/Jockey Name Final Rank 7 Fastest Section Time (Section) Top Speed [km/h] (Section) Race State Secret Caviar 7 62.3 (600m) Finished



Ipswich QLD Professional

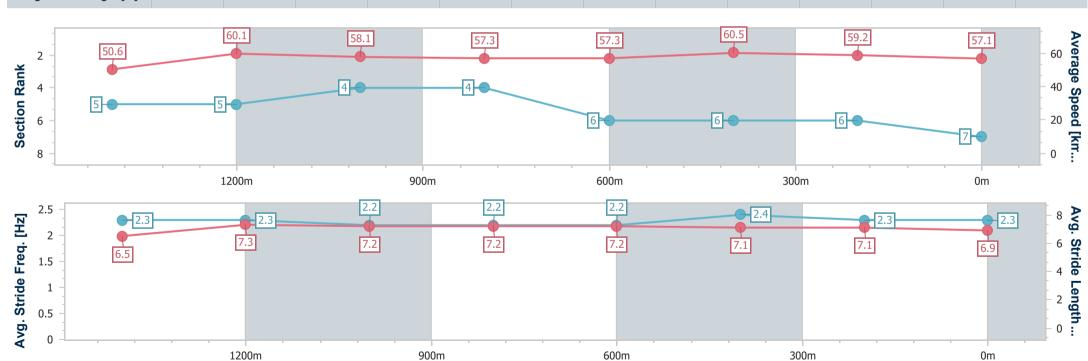
Race 2: SCHWEPPES QTIS Three-Years-Old Maiden Plate - 1690m



24 October 2024 - 14:25

Track Rating: Good 4, Weather: Fine, Rail Position: +6m Entire

Section	Overall	1400m	1200m	1000m	800m	600m	400m	200m	
Section Times	1:46.56 [7] (0:20.66)	1:25.90 [5] (0:11.88)	1:14.02 [5] (0:12.31)	1:01.71 [4] (0:12.57)	0:49.14 [4] (0:12.54)	0:36.60 [6] (0:11.83)	0:24.77 [6] (0:12.11)	0:12.66 [6] (0:12.66)	
Average Speed [km/h]	50.6	60.1	58.1	57.3	57.3	60.5	59.2	57.1	
Top Speed [km/h]	62.1	62.3	58.8	58.5	59.1	61.3	60.0	59.6	
Avg. Dist. to Rail [m]	2.0	1.2	1.5	1.0	0.8	0.6	1.0	1.7	
Avg. Stride Freq. [Hz]	2.3	2.3	2.2	2.2	2.2	2.4	2.3	2.3	
Avg. Stride Length [m]	6.5	7.3	7.2	7.2	7.2	7.1	7.1	6.9	



Report Created: Thu 24 October 2024 15:22 GMT+10

[] Ranking at each section and finish

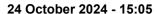
-:--- No data available at this section





Ipswich QLD Professional

Race 3: GREAT NORTHERN Class 1 Handicap - 800m

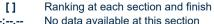




Track Rating: Good 4, Weather: Fine, Rail Position: +6m Entire

Sectio Field 1		5				Overall 0:45.31 (0:13.03)	600m 0:32.28 (0:10.26)	400m 0:22.02 (0:10.74)	200m 0:11.28 (0:11.28)		Last 600m 0:32.28	
Rank	TAB	B Horse/Jockey	Barrier	Top Speed [km/h]	Fastest Section					Margin		Distance Travelled [m]
1	4	PUROSANGUE	5	71.3	0:10.26	0:45.31 [1]	0:32.28 [1]	0:22.02 [1]	0:11.28 [1]	0:45.31	0:32.28	
		Kyle Wilson-Taylor		600m	600m	(0:13.03)	(0:10.26)	(0:10.74)	(0:11.28)			
2	1	MY NAME IS	6	72.4	0:10.17	0:45.46 [2]	0:32.22 [3]	0:22.05 [2]	0:11.32 [2]	0.92L	0:32.22	+0
		Les Tilley		Overall	600m	(0:13.24)	(0:10.17)	(0:10.73)	(0:11.32)			
3	3	YEMEAN	1	71.4	0:10.27	0:45.47 [3]	0:31.92 [5]	0:21.65 [5]	0:10.92 [5]	0.98L	0:31.92	+0
		Robbie Dolan		Overall	600m	(0:13.55)	(0:10.27)	(0:10.73)	(0:10.92)			
4	7	KENTUCKY ROSE	4	71.4	0:10.36	0:45.81 [4]	0:32.57 [4]	0:22.21 [4]	0:11.33 [4]	2.96L	0:32.57	+1
		Angela Jones		600m	600m	(0:13.24)	(0:10.36)	(0:10.88)	(0:11.33)			
5	6	ELLE OF A BELLE	3	70.6	0:10.38	0:45.92 [5]	0:32.32 [7]	0:21.94 [7]	0:11.20 [6]	3.58L	0:32.32	+1
		Rikki Jamieson		600m	600m	(0:13.60)	(0:10.38)	(0:10.74)	(0:11.20)			
6	5	FIELDS AMOUR	2	71.6	0:10.28	0:46.12 [6]	0:32.89 [2]	0:22.61 [3]	0:11.76 [3]	4.77L	0:32.89	+0
		Samantha Collett		600m	600m	(0:13.23)	(0:10.28)	(0:10.85)	(0:11.76)			
7	2	MR MIDNIGHT	7	72.0	0:10.30	0:47.02 [7]	0:33.46 [6]	0:23.16 [6]	0:12.10 [7]	10.09L	0:33.46	+3
		Noriyuki Masuda		600m	600m	(0:13.56)	(0:10.30)	(0:11.06)	(0:12.10)			

Report Created: Thu 24 October 2024 16:59 GMT+ (Note: Timing is based on position data)



NA

No data available at this section No data available

SCN Saddle cloth number DNF Did not finish DNT Did not track





Horse/Jockey Name Purosangue Final Rank 1 Fastest Section Time (Section) 0:10.26 (600m) Top Speed [km/h] (Section) 71.3 (600m) Race State Finished



Ipswich QLD Professional

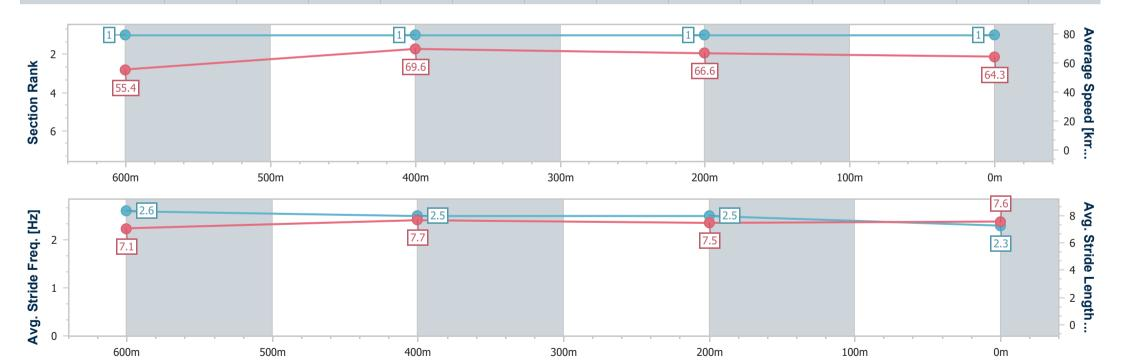
Race 3: GREAT NORTHERN Class 1 Handicap - 800m



24 October 2024 - 15:05

Track Rating: Good 4, Weather: Fine, Rail Position: +6m Entire

Section	Overall	600m	400m	200m
Section Times	0:45.31 [1] (0:13.03)	0:32.28 [1] (0:10.26)	0:22.02 [1] (0:10.74)	0:11.28 [1] (0:11.28)
Average Speed [km/h]	55.4	69.6	66.6	64.3
Top Speed [km/h]	70.9	71.3	67.6	65.9
Avg. Dist. to Rail [m]	4.3	1.8	1.6	8.0
Avg. Stride Freq. [Hz]	2.6	2.5	2.5	2.3
Avg. Stride Length [m]	7.1	7.7	7.5	7.6



Report Created: Thu 24 October 2024 16:59 GMT+10

[] Ranking at each section and finish

-:--- No data available at this section





Horse/Jockey Name My Name Is Final Rank 2 Fastest Section Time (Section) 0:10.17 (600m) Top Speed [km/h] (Section) 72.4 (Overall) Race State Finished



Ipswich QLD Professional

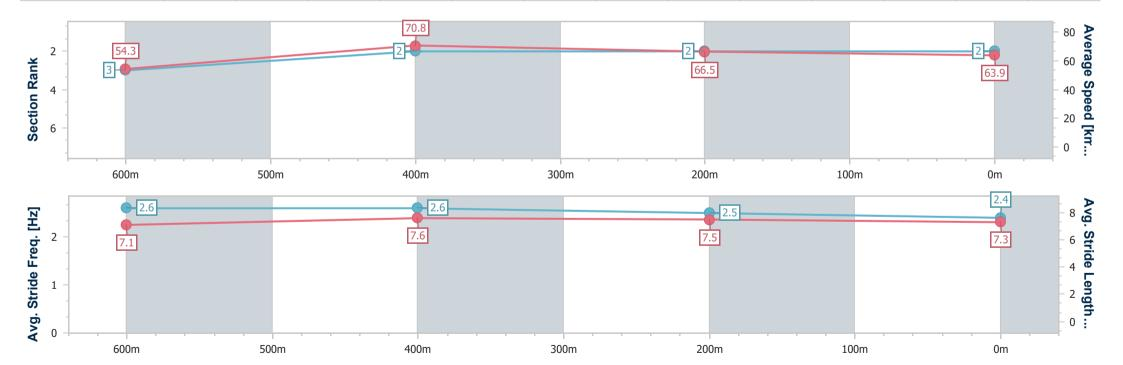
Race 3: GREAT NORTHERN Class 1 Handicap - 800m



24 October 2024 - 15:05

Track Rating: Good 4, Weather: Fine, Rail Position: +6m Entire

Section	Overall	600m	400m	200m
Section Times	0:45.46 [2] (0:13.24)	0:32.22 [3] (0:10.17)	0:22.05 [2] (0:10.73)	0:11.32 [2] (0:11.32)
Average Speed [km/h]	54.3	70.8	66.5	63.9
Top Speed [km/h]	72.4	72.4	67.9	65.3
Avg. Dist. to Rail [m]	6.3	1.9	1.2	0.6
Avg. Stride Freq. [Hz]	2.6	2.6	2.5	2.4
Avg. Stride Length [m]	7.1	7.6	7.5	7.3



Report Created: Thu 24 October 2024 16:59 GMT+10

[] Ranking at each section and finish

-:--- No data available at this section





Horse/Jockey Name Final Rank Fastest Section Time (Section) Top Speed [km/h] (Section) Race State Yemean 0:10.27 (600m) 71.4 (Overall) Finished



Ipswich QLD Professional

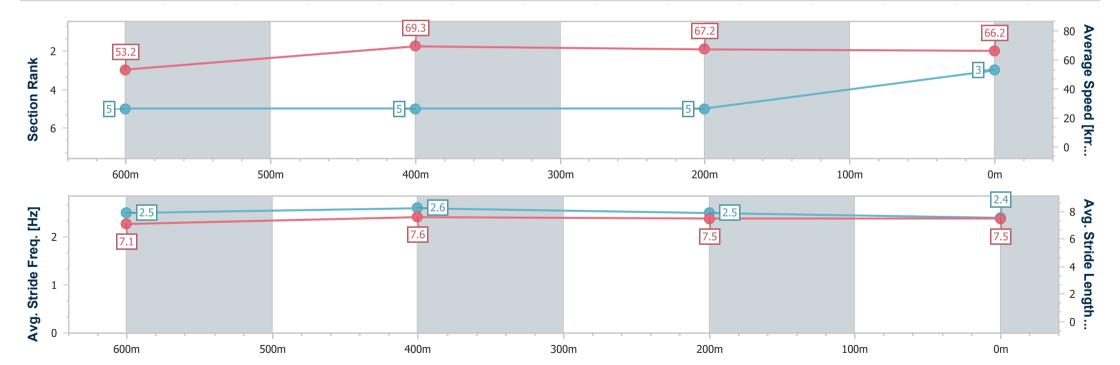
Race 3: GREAT NORTHERN Class 1 Handicap - 800m



24 October 2024 - 15:05

Track Rating: Good 4, Weather: Fine, Rail Position: +6m Entire

Section	Overall	600m	400m	200m	
Section Times	0:45.47 [3] (0:13.55)	0:31.92 [5] (0:10.27)	0:21.65 [5] (0:10.73)	0:10.92 [5] (0:10.92)	
Average Speed [km/h]	53.2	69.3	67.2	66.2	
Top Speed [km/h]	71.4	71.3	68.1	67.7	
Avg. Dist. to Rail [m]	0.4	1.9	0.6	0.6	
Avg. Stride Freq. [Hz]	2.5	2.6	2.5	2.4	
Avg. Stride Length [m]	7.1	7.6	7.5	7.5	



Report Created: Thu 24 October 2024 16:59 GMT+10

[] Ranking at each section and finish

-:--- No data available at this section





Horse/Jockey Name Final Rank Fastest Section Time (Section) Top Speed [km/h] (Section) Race State Kentucky Rose 4 Fastucky Rose 71.4 (600m) Finished



Ipswich QLD Professional

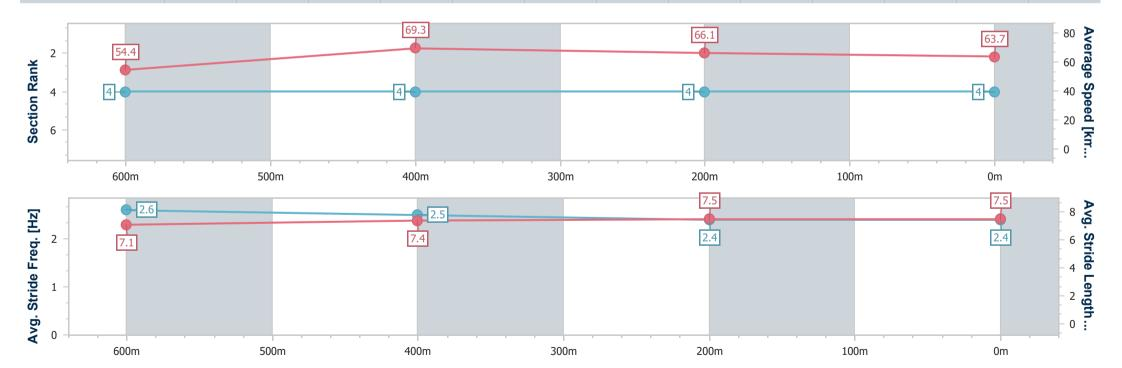
Race 3: GREAT NORTHERN Class 1 Handicap - 800m



24 October 2024 - 15:05

Track Rating: Good 4, Weather: Fine, Rail Position: +6m Entire

Section	Overall	600m	400m	200m
Section Times	0:45.81 [4] (0:13.24)	0:32.57 [4] (0:10.36)	0:22.21 [4] (0:10.88)	0:11.33 [4] (0:11.33)
Average Speed [km/h]	54.4	69.3	66.1	63.7
Top Speed [km/h]	71.3	71.4	67.0	66.5
Avg. Dist. to Rail [m]	3.3	1.0	0.5	1.3
Avg. Stride Freq. [Hz]	2.6	2.5	2.4	2.4
Avg. Stride Length [m]	7.1	7.4	7.5	7.5



Report Created: Thu 24 October 2024 16:59 GMT+10

[] Ranking at each section and finish

-:--- No data available at this section





Horse/Jockey Name Elle Of A Belle Final Rank 5 Fastest Section Time (Section) 0:10.38 (600m) Top Speed [km/h] (Section) 70.6 (600m) Race State Finished



Ipswich QLD Professional

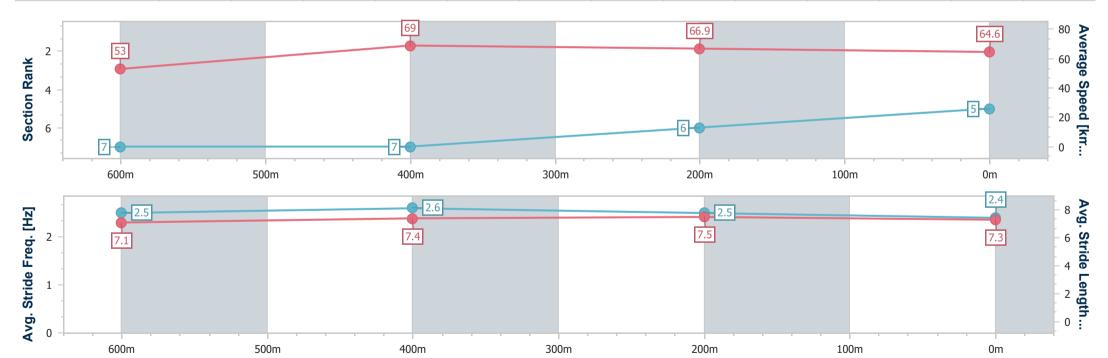
Race 3: GREAT NORTHERN Class 1 Handicap - 800m



24 October 2024 - 15:05

Track Rating: Good 4, Weather: Fine, Rail Position: +6m Entire

Section	Overall	600m	400m	200m	
Section Times	0:45.92 [5] (0:13.60)	0:32.32 [7] (0:10.38)	0:21.94 [7] (0:10.74)	0:11.20 [6] (0:11.20)	
Average Speed [km/h]	53.0	69.0	66.9	64.6	
Top Speed [km/h]	70.3	70.6	67.9	66.5	
Avg. Dist. to Rail [m]	2.8	1.3	1.1	2.7	
Avg. Stride Freq. [Hz]	2.5	2.6	2.5	2.4	
Avg. Stride Length [m]	7.1	7.4	7.5	7.3	



Report Created: Thu 24 October 2024 16:59 GMT+10

[] Ranking at each section and finish

-:--- No data available at this section





Horse/Jockey Name Fields Amour Final Rank 6 Fastest Section Time (Section) 0:10.28 (600m) Top Speed [km/h] (Section) 71.6 (600m) Race State Finished



Ipswich QLD Professional

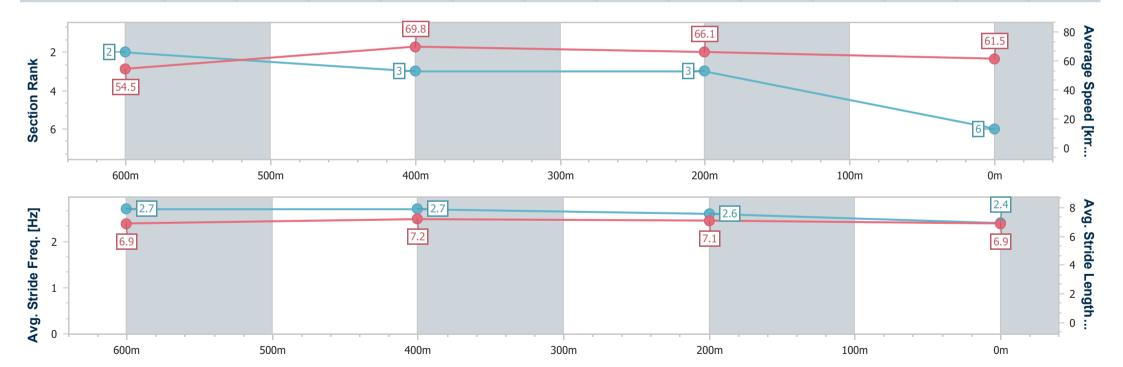
Race 3: GREAT NORTHERN Class 1 Handicap - 800m



24 October 2024 - 15:05

Track Rating: Good 4, Weather: Fine, Rail Position: +6m Entire

Section	Overall	600m	400m	200m	
Section Times	0:46.12 [6] (0:13.23)	0:32.89 [2] (0:10.28)	0:22.61 [3] (0:10.85)	0:11.76 [3] (0:11.76)	
Average Speed [km/h]	54.5	69.8	66.1	61.5	
Top Speed [km/h]	70.7	71.6	68.1	64.4	
Avg. Dist. to Rail [m]	2.0	0.7	1.0	1.1	
Avg. Stride Freq. [Hz]	2.7	2.7	2.6	2.4	
Avg. Stride Length [m]	6.9	7.2	7.1	6.9	



Report Created: Thu 24 October 2024 16:59 GMT+10

[] Ranking at each section and finish

-:--- No data available at this section





Horse/Jockey Name Mr Midnight Final Rank 7 Fastest Section Time (Section) 0:10.30 (600m) Top Speed [km/h] (Section) 72.0 (600m) Race State Finished



Ipswich QLD Professional

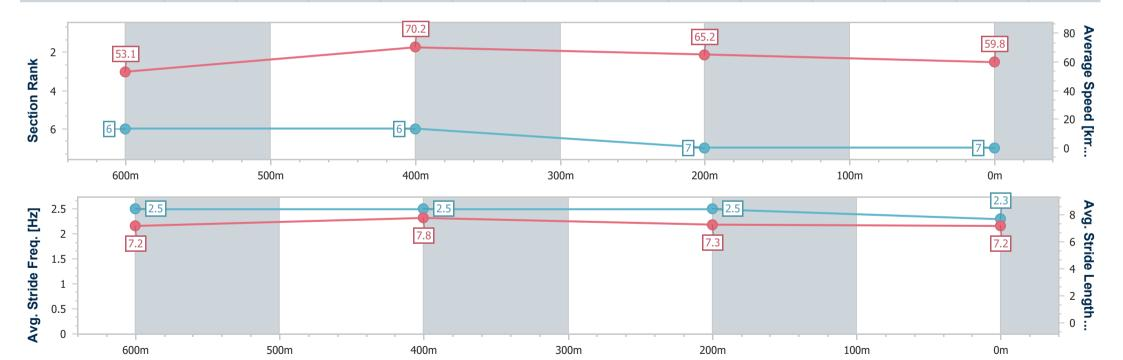
Race 3: GREAT NORTHERN Class 1 Handicap - 800m



24 October 2024 - 15:05

Track Rating: Good 4, Weather: Fine, Rail Position: +6m Entire

Section	Overall	600m	400m	200m
Section Times	0:47.02 [7] (0:13.56)	0:33.46 [6] (0:10.30)	0:23.16 [6] (0:11.06)	0:12.10 [7] (0:12.10)
Average Speed [km/h]	53.1	70.2	65.2	59.8
Top Speed [km/h]	71.0	72.0	67.4	63.0
Avg. Dist. to Rail [m]	7.3	1.9	1.6	2.6
Avg. Stride Freq. [Hz]	2.5	2.5	2.5	2.3
Avg. Stride Length [m]	7.2	7.8	7.3	7.2



Report Created: Thu 24 October 2024 16:59 GMT+10

[] Ranking at each section and finish

-:--- No data available at this section





Ipswich QLD Professional

Race 4: BARRIER REEF POOLS Maiden Handicap - 1200m

24 October 2024 - 15:40



Track Rating: Good 3, Weather: Overcast, Rail Position: +6m Entire

Section Field		5				Overall 1:11.08 (0:14.02)	1000m 0:57.06 (0:10.54)	800m 0:46.52 (0:10.85)	600m 0:35.67 (0:11.63)	400m 0:24.04 (0:11.97)	200m 0:12.07 (0:12.07)		Last 600m 0:35.67	
Rank	TAB	Horse/Jockey	Barrier	Top Speed [km/h]	Fastest Section							Margin		Distance Travelled [m]
1	2	PEACEFUL PRINCE	2	70.9	0:10.81	1:11.08 [1]	0:56.53 [8]	0:45.72 [6]	0:34.74 [6]	0:23.43 [6]	0:11.89 [3]	1:11.08	0:34.74	
		Noel Callow		Overall	1000m	(0:14.55)	(0:10.81)	(0:10.98)	(0:11.31)	(0:11.54)	(0:11.89)			
2	17	CHEMIOSMOSIS	1	68.5	0:10.70	1:11.40 [2]	0:57.16 [5]	0:46.46 [5]	0:35.53 [4]	0:23.89 [5]	0:12.09 [5]	1.92L	0:35.53	-1
		Rob Thorburn		800m	1000m	(0:14.24)	(0:10.70)	(0:10.93)	(0:11.64)	(0:11.80)	(0:12.09)			
3	12	TOTALLY UNDERRATED	8	70.2	0:10.46	1:11.41 [3]	0:57.31 [3]	0:46.85 [1]	0:36.00 [1]	0:24.37 [1]	0:12.40 [1]	1.95L	0:36.00	+2
		Martin Harley		1000m	1000m	(0:14.10)	(0:10.46)	(0:10.85)	(0:11.63)	(0:11.97)	(0:12.40)			
4	13	UCELLE	7	66.7	0:10.97	1:11.47 [4]	0:56.99 [6]	0:46.02 [7]	0:35.02 [7]	0:23.71 [7]	0:12.10 [7]	2.29L	0:35.02	+1
		Jake Bayliss		1000m	1000m	(0:14.48)	(0:10.97)	(0:11.00)	(0:11.31)	(0:11.61)	(0:12.10)			
5	15	FIREUPZOUS	11	66.0	0:11.07	1:11.60 [5]	0:56.77 [11]	0:45.70 [11]	0:34.58 [11]	0:23.42 [11]	0:11.87 [9]	3.09L	0:34.58	+2
		Mark Du Plessis		1000m	1000m	(0:14.83)	(0:11.07)	(0:11.12)	(0:11.16)	(0:11.55)	(0:11.87)			
6	11	CHERRY POP	3	67.9	0:10.61	1:11.65 [6]	0:57.63 [1]	0:47.02 [2]	0:36.10 [3]	0:24.41 [3]	0:12.43 [4]	3.38L	0:36.10	-2
		Micheal Hellyer		1000m	1000m	(0:14.02)	(0:10.61)	(0:10.92)	(0:11.69)	(0:11.98)	(0:12.43)			
7	3	TOWERS HILL	5	68.1	0:10.75	1:11.80 [7]	0:57.68 [4]	0:46.93 [4]	0:35.92 [5]	0:24.34 [4]	0:12.44 [6]	4.24L	0:35.92	+3
		Angela Jones		1000m	1000m	(0:14.12)	(0:10.75)	(0:11.01)	(0:11.58)	(0:11.90)	(0:12.44)			
8	8	MERRON MOLLY	10	65.8	0:11.02	1:11.83 [8]	0:57.08 [10]	0:45.97 [10]	0:34.95 [10]	0:23.80 [9]	0:12.19 [8]	4.43L	0:34.95	-3
		Wanderson D'Avila		1000m	800m	(0:14.75)	(0:11.11)	(0:11.02)	(0:11.15)	(0:11.61)	(0:12.19)			
9	9	REEMYYA	4	68.2	0:10.62	1:11.84 [9]	0:57.81 [2]	0:47.19 [3]	0:36.30 [2]	0:24.79 [2]	0:12.77 [2]	4.49L	0:36.30	+0
		Cejay Graham		1000m	1000m	(0:14.03)	(0:10.62)	(0:10.89)	(0:11.51)	(0:12.02)	(0:12.77)			
10	7	ZONTO WILBERFORCE	9	65.4	0:11.11	1:12.21 [10]	0:57.70 [7]	0:46.51 [9]	0:35.40 [9]	0:24.17 [10]	0:12.39 [11]	6.63L	0:35.40	+1
		Justin Stanley		Overall	800m	(0:14.51)	(0:11.19)	(0:11.11)	(0:11.23)	(0:11.78)	(0:12.39)			

Scratched: Meanasenko (#18), Double Glazed (#4), Before The Thunder (#1), Soul Pursuit (#14), Trapeze Alert (#10), Grey Impact (#5), Jacks And Soda (#6)

Report Created: Thu 24 October 2024 17:22 GMT+ (Note: Timing is based on position data)

[] Ranking at each section and finish No data available at this section

NA No data available SCN Saddle cloth number DNF Did not finish Did not track

DNT



Ipswich QLD Professional

Race 4: BARRIER REEF POOLS Maiden Handicap - 1200m

24 October 2024 - 15:40



Track Rating: Good 3, Weather: Overcast, Rail Position: +6m Entire

Section Field		5				Overall 1:11.08 (0:14.02)	1000m 0:57.06 (0:10.54)	800m 0:46.52 (0:10.85)	600m 0:35.67 (0:11.63)	400m 0:24.04 (0:11.97)	200m 0:12.07 (0:12.07)		Last 600m 0:35.67	
Rank	TAE	B Horse/Jockey	Barrier	Top Speed [km/h]	Fastest Section							Margin		Distance Travelled [m]
11	16	HYDROS	6	67.1	0:10.88	1:12.41 [11]	0:57.81 [9]	0:46.93 [8]	0:35.85 [8]	0:24.64 [8]	0:12.60 [10]	7.86L	0:35.85	-2
		Samantha Collett		1000m	1000m	(0:14.60)	(0:10.88)	(0:11.08)	(0:11.21)	(0:12.04)	(0:12.60)			

Scratched: Meanasenko (#18), Double Glazed (#4), Before The Thunder (#1), Soul Pursuit (#14), Trapeze Alert (#10), Grey Impact (#5), Jacks And Soda (#6)

Report Created: Thu 24 October 2024 17:22 GMT+ (Note: Timing is based on position data)

[] Ranking at each section and finish:---- No data available at this sectionNo data available

SCN Saddle cloth number
DNF Did not finish
DNT Did not track





Horse/Jockey Name Peaceful Prince Final Rank 1 Fastest Section Time (Section) 0:10.81 (1000m) Top Speed [km/h] (Section) 70.9 (Overall) Race State Finished



Ipswich QLD Professional

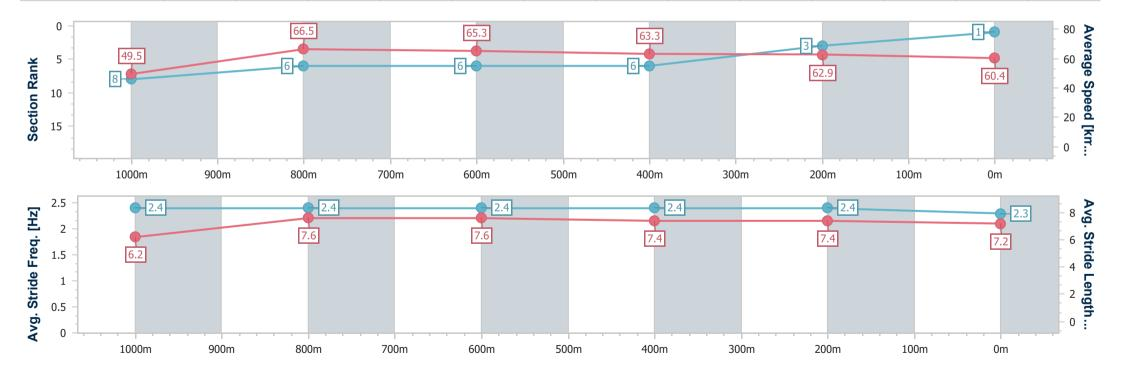
Race 4: BARRIER REEF POOLS Maiden Handicap - 1200m



24 October 2024 - 15:40

Track Rating: Good 3, Weather: Overcast, Rail Position: +6m Entire

Section	Overall	1000m	800m	600m	400m	200m
Section Times	1:11.08 [1] (0:14.55)	0:56.53 [8] (0:10.81)	0:45.72 [6] (0:10.98)	0:34.74 [6] (0:11.31)	0:23.43 [6] (0:11.54)	0:11.89 [3] (0:11.89)
Average Speed [km/h]	49.5	66.5	65.3	63.3	62.9	60.4
Top Speed [km/h]	70.9	68.3	66.4	64.7	63.7	62.8
Avg. Dist. to Rail [m]	5.0	0.7	1.6	1.4	2.8	6.2
Avg. Stride Freq. [Hz]	2.4	2.4	2.4	2.4	2.4	2.3
Avg. Stride Length [m]	6.2	7.6	7.6	7.4	7.4	7.2



Report Created: Thu 24 October 2024 17:22 GMT+10

[] Ranking at each section and finish

-:--- No data available at this section







Ipswich QLD Professional

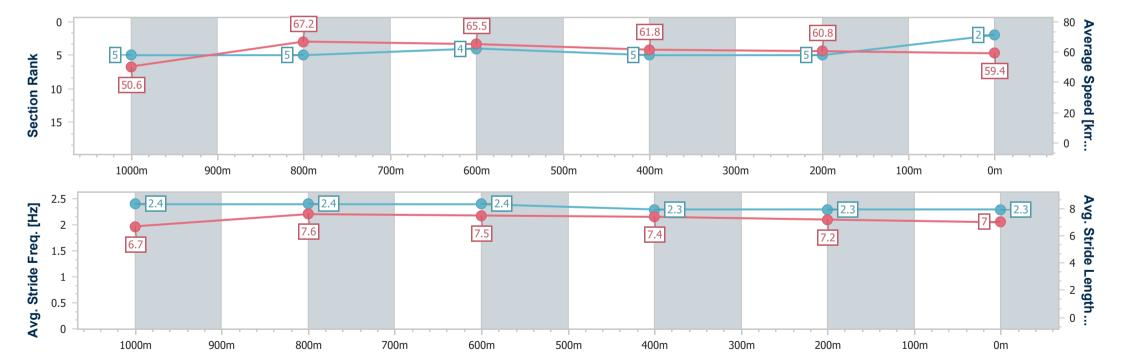
Race 4: BARRIER REEF POOLS Maiden Handicap - 1200m



24 October 2024 - 15:40

Track Rating: Good 3, Weather: Overcast, Rail Position: +6m Entire

Section	Overall	1000m	800m	600m	400m	200m
Section Times	1:11.40 [2] (0:14.24)	0:57.16 [5] (0:10.70)	0:46.46 [5] (0:10.93)	0:35.53 [4] (0:11.64)	0:23.89 [5] (0:11.80)	0:12.09 [5] (0:12.09)
Average Speed [km/h]	50.6	67.2	65.5	61.8	60.8	59.4
Top Speed [km/h]	66.9	68.3	68.5	63.9	62.2	61.6
Avg. Dist. to Rail [m]	0.8	1.0	1.2	0.9	1.0	0.9
Avg. Stride Freq. [Hz]	2.4	2.4	2.4	2.3	2.3	2.3
Avg. Stride Length [m]	6.7	7.6	7.5	7.4	7.2	7.0



Report Created: Thu 24 October 2024 17:22 GMT+10

[] Ranking at each section and finish

-:--- No data available at this section





Horse/Jockey Name Final Rank Fastest Section Time (Section) Top Speed [km/h] (Section) Race State Totally Underrated 0:10.46 (1000m) 70.2 (1000m) Finished



Ipswich QLD Professional

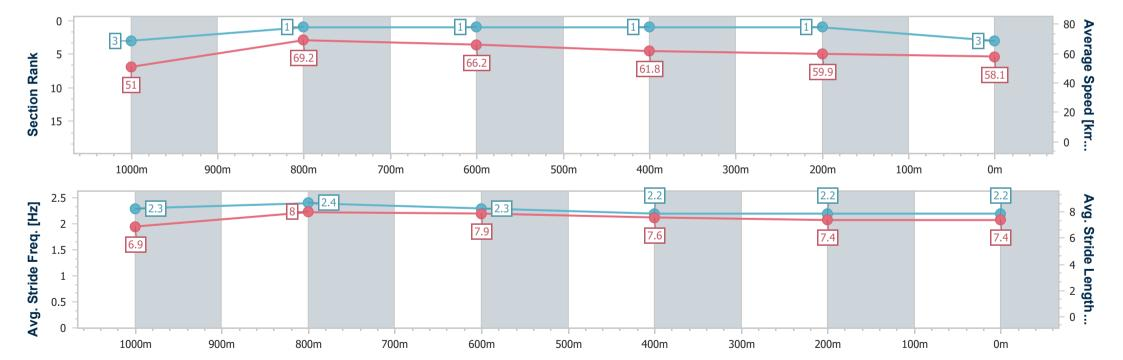
Race 4: BARRIER REEF POOLS Maiden Handicap - 1200m



24 October 2024 - 15:40

Track Rating: Good 3, Weather: Overcast, Rail Position: +6m Entire

Section	Overall	1000m	800m	600m	400m	200m			
Section Times	1:11.41 [3] (0:14.10)	0:57.31 [3] (0:10.46)	0:46.85 [1] (0:10.85)	0:36.00 [1] (0:11.63)	0:24.37 [1] (0:11.97)	0:12.40 [1] (0:12.40)			
Average Speed [km/h]	51.0	69.2	66.2	61.8	59.9	58.1			
Top Speed [km/h]	67.9	70.2	69.2	63.4	61.1	60.7			
Avg. Dist. to Rail [m]	5.4	1.9	0.7	1.3	0.7	3.0			
Avg. Stride Freq. [Hz]	2.3	2.4	2.3	2.2	2.2	2.2			
Avg. Stride Length [m]	6.9	8.0	7.9	7.6	7.4	7.4			



Report Created: Thu 24 October 2024 17:22 GMT+10

[] Ranking at each section and finish

-:--- No data available at this section





Horse/Jockey Name Ucelle Final Rank 4 Fastest Section Time (Section) Top Speed [km/h] (Section) Race State Ucelle 6 66.7 (1000m) Finished



Ipswich QLD Professional

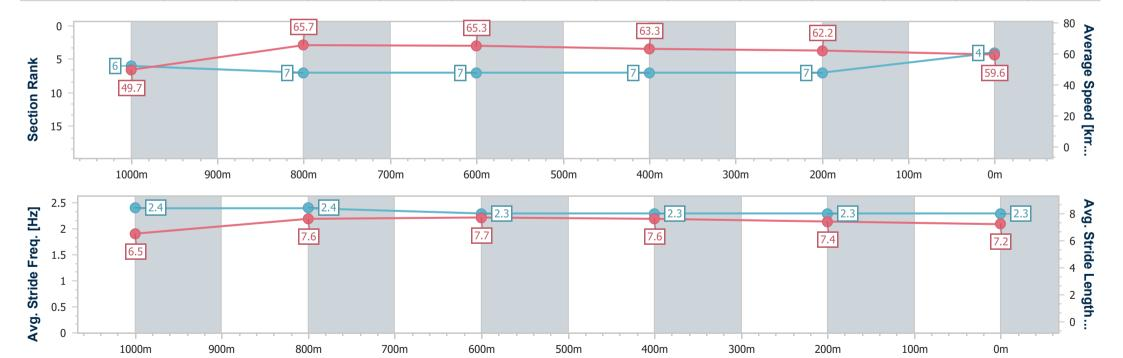
Race 4: BARRIER REEF POOLS Maiden Handicap - 1200m



24 October 2024 - 15:40

Track Rating: Good 3, Weather: Overcast, Rail Position: +6m Entire

Section	Overall	1000m	800m	600m	400m	200m
Section Times	1:11.47 [4] (0:14.48)	0:56.99 [6] (0:10.97)	0:46.02 [7] (0:11.00)	0:35.02 [7] (0:11.31)	0:23.71 [7] (0:11.61)	0:12.10 [7] (0:12.10)
Average Speed [km/h]	49.7	65.7	65.3	63.3	62.2	59.6
Top Speed [km/h]	65.4	66.7	65.7	63.7	62.8	62.2
Avg. Dist. to Rail [m]	4.1	0.4	1.1	1.2	2.6	7.3
Avg. Stride Freq. [Hz]	2.4	2.4	2.3	2.3	2.3	2.3
Avg. Stride Length [m]	6.5	7.6	7.7	7.6	7.4	7.2



Report Created: Thu 24 October 2024 17:22 GMT+10

[] Ranking at each section and finish

-:--- No data available at this section





Horse/Jockey Name Fireupzous Final Rank 5 Fastest Section Time (Section) 0:11.07 (1000m) Top Speed [km/h] (Section) 66.0 (1000m) Race State Finished



Ipswich QLD Professional

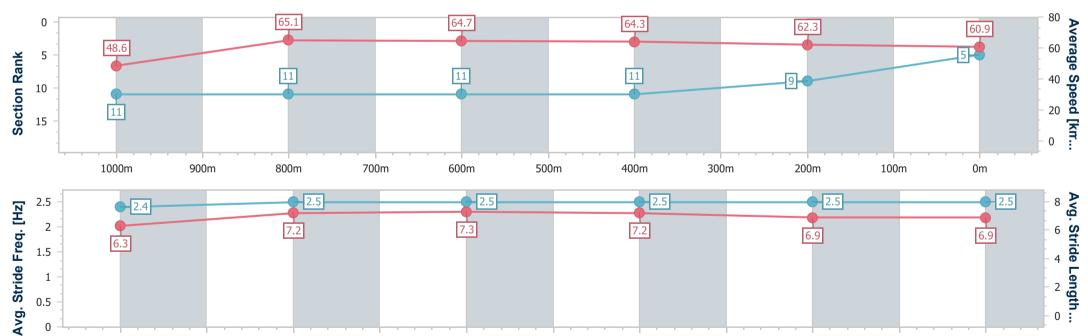
Race 4: BARRIER REEF POOLS Maiden Handicap - 1200m



24 October 2024 - 15:40

Track Rating: Good 3, Weather: Overcast, Rail Position: +6m Entire

Section	Overall	1000m	800m	600m	400m	200m				
Section Times	1:11.60 [5] (0:14.83)	0:56.77 [11] (0:11.07)	0:45.70 [11] (0:11.12)	0:34.58 [11] (0:11.16)	0:23.42 [11] (0:11.55)	0:11.87 [9] (0:11.87)				
Average Speed [km/h]	48.6	65.1	64.7	64.3	62.3	60.9				
Top Speed [km/h]	64.8	66.0	65.6	65.1	64.0	62.5				
Avg. Dist. to Rail [m]	7.7	0.8	1.0	0.9	2.1	7.9				
Avg. Stride Freq. [Hz]	2.4	2.5	2.5	2.5	2.5	2.5				
Avg. Stride Length [m]	6.3	7.2	7.3	7.2	6.9	6.9				



500m

400m

300m

200m

Report Created: Thu 24 October 2024 17:22 GMT+10

900m

800m

700m

600m

[] Ranking at each section and finish

-:--- No data available at this section

1000m

NA No data available



0m

Page 7/13

100m



Horse/Jockey Name Cherry Pop Final Rank 6 Fastest Section Time (Section) Top Speed [km/h] (Section) Race State Cherry Pop 6 0:10.61 (1000m) 67.9 (1000m) Finished



Ipswich QLD Professional

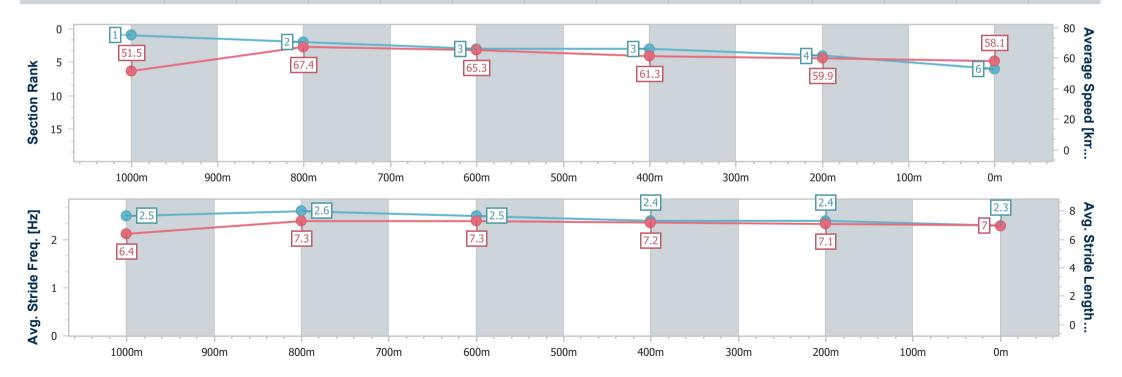
Race 4: BARRIER REEF POOLS Maiden Handicap - 1200m



24 October 2024 - 15:40

Track Rating: Good 3, Weather: Overcast, Rail Position: +6m Entire

Section	Overall	1000m	800m	600m	400m	200m
Section Times	1:11.65 [6] (0:14.02)	0:57.63 [1] (0:10.61)	0:47.02 [2] (0:10.92)	0:36.10 [3] (0:11.69)	0:24.41 [3] (0:11.98)	0:12.43 [4] (0:12.43)
Average Speed [km/h]	51.5	67.4	65.3	61.3	59.9	58.1
Top Speed [km/h]	67.3	67.9	67.6	63.2	60.6	59.4
Avg. Dist. to Rail [m]	1.9	1.6	2.3	1.8	1.7	4.9
Avg. Stride Freq. [Hz]	2.5	2.6	2.5	2.4	2.4	2.3
Avg. Stride Length [m]	6.4	7.3	7.3	7.2	7.1	7.0



Report Created: Thu 24 October 2024 17:22 GMT+10

[] Ranking at each section and finish

-:--- No data available at this section

NA No data available



Page 8/13



Horse/Jockey Name Towers Hill Final Rank 7 Fastest Section Time (Section) Top Speed [km/h] (Section) Race State Towers Hill 68.1 (1000m) Finished



Ipswich QLD Professional

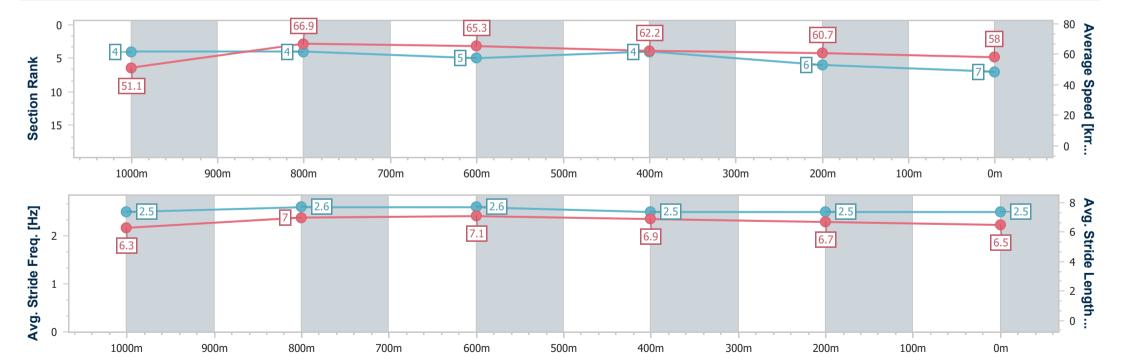
Race 4: BARRIER REEF POOLS Maiden Handicap - 1200m



24 October 2024 - 15:40

Track Rating: Good 3, Weather: Overcast, Rail Position: +6m Entire

Section	Overall	1000m	800m	600m	400m	200m			
Section Times	1:11.80 [7] (0:14.12)	0:57.68 [4] (0:10.75)	0:46.93 [4] (0:11.01)	0:35.92 [5] (0:11.58)	0:24.34 [4] (0:11.90)	0:12.44 [6] (0:12.44)			
Average Speed [km/h]	51.1	66.9	65.3	62.2	60.7	58.0			
Top Speed [km/h]	67.7	68.1	68.1	63.7	61.7	58.8			
Avg. Dist. to Rail [m]	3.0	0.6	0.1	0.3	2.1	6.3			
Avg. Stride Freq. [Hz]	2.5	2.6	2.6	2.5	2.5	2.5			
Avg. Stride Length [m]	6.3	7.0	7.1	6.9	6.7	6.5			



Report Created: Thu 24 October 2024 17:22 GMT+10

[] Ranking at each section and finish

-:--- No data available at this section





Horse/Jockey Name Merron Molly Final Rank 8 Fastest Section Time (Section) 0:11.02 (800m) Top Speed [km/h] (Section) 65.8 (1000m) Race State Finished



Ipswich QLD Professional

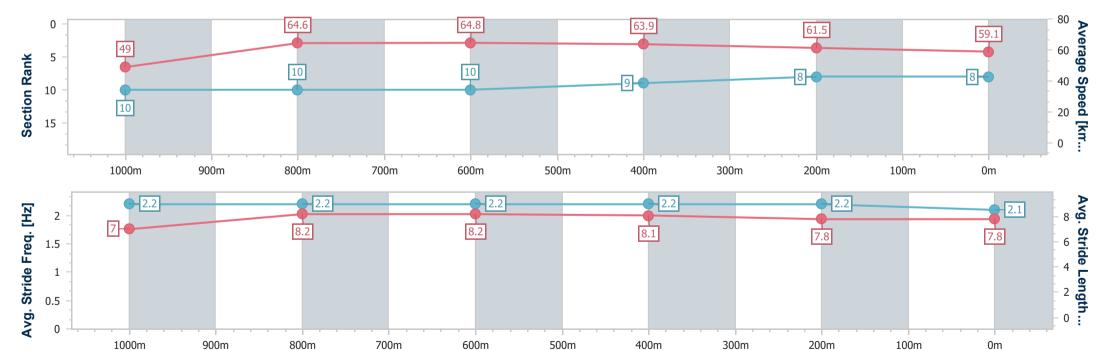
Race 4: BARRIER REEF POOLS Maiden Handicap - 1200m



24 October 2024 - 15:40

Track Rating: Good 3, Weather: Overcast, Rail Position: +6m Entire

Section	Overall	1000m	800m	600m	400m	200m			
Section Times	1:11.83 [8] (0:14.75)	0:57.08 [10] (0:11.11)	0:45.97 [10] (0:11.02)	0:34.95 [10] (0:11.15)	0:23.80 [9] (0:11.61)	0:12.19 [8] (0:12.19)			
Average Speed [km/h]	49.0	64.6	64.8	63.9	61.5	59.1			
Top Speed [km/h]	65.3	65.8	65.4	64.4	63.1	60.6			
Avg. Dist. to Rail [m]	5.7	0.7	2.0	2.4	2.0	0.8			
Avg. Stride Freq. [Hz]	2.2	2.2	2.2	2.2	2.2	2.1			
Avg. Stride Length [m]	7.0	8.2	8.2	8.1	7.8	7.8			



Report Created: Thu 24 October 2024 17:22 GMT+10

[] Ranking at each section and finish

-:--- No data available at this section





Horse/Jockey Name Reemyya Final Rank 9 Fastest Section Time (Section) 0:10.62 (1000m) Top Speed [km/h] (Section) 68.2 (1000m) Race State Finished



Ipswich QLD Professional

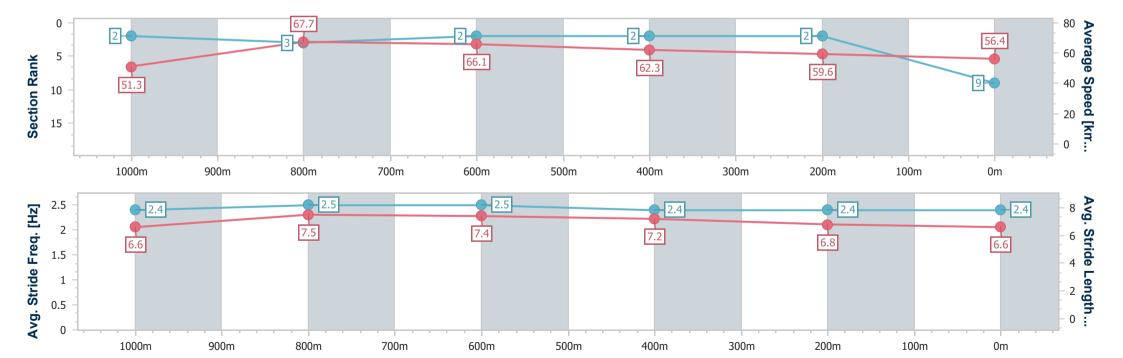
Race 4: BARRIER REEF POOLS Maiden Handicap - 1200m



24 October 2024 - 15:40

Track Rating: Good 3, Weather: Overcast, Rail Position: +6m Entire

Section	Overall	1000m	800m	600m	400m	200m
Section Times	1:11.84 [9] (0:14.03)	0:57.81 [2] (0:10.62)	0:47.19 [3] (0:10.89)	0:36.30 [2] (0:11.51)	0:24.79 [2] (0:12.02)	0:12.77 [2] (0:12.77)
Average Speed [km/h]	51.3	67.7	66.1	62.3	59.6	56.4
Top Speed [km/h]	67.2	68.2	67.3	65.2	61.4	58.8
Avg. Dist. to Rail [m]	2.9	0.2	0.5	0.7	1.4	3.4
Avg. Stride Freq. [Hz]	2.4	2.5	2.5	2.4	2.4	2.4
Avg. Stride Length [m]	6.6	7.5	7.4	7.2	6.8	6.6



Report Created: Thu 24 October 2024 17:22 GMT+10

[] Ranking at each section and finish

-:--- No data available at this section





Horse/Jockey Name Zonto Wilberforce Final Rank 10 Fastest Section Time (Section) Top Speed [km/h] (Section) Race State Zonto Wilberforce 0:11.11 (800m) Finished



Ipswich QLD Professional

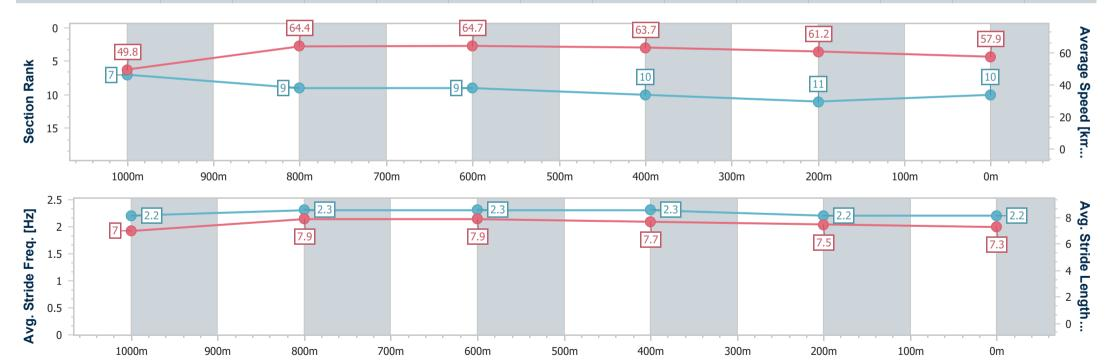
Race 4: BARRIER REEF POOLS Maiden Handicap - 1200m



24 October 2024 - 15:40

Track Rating: Good 3, Weather: Overcast, Rail Position: +6m Entire

Section	Overall	1000m	800m	600m	400m	200m
Section Times	1:12.21 [10] (0:14.51)	0:57.70 [7] (0:11.19)	0:46.51 [9] (0:11.11)	0:35.40 [9] (0:11.23)	0:24.17 [10] (0:11.78)	0:12.39 [11] (0:12.39)
Average Speed [km/h]	49.8	64.4	64.7	63.7	61.2	57.9
Top Speed [km/h]	65.4	65.4	65.3	64.7	62.9	60.4
Avg. Dist. to Rail [m]	6.7	1.4	0.5	1.1	1.0	3.4
Avg. Stride Freq. [Hz]	2.2	2.3	2.3	2.3	2.2	2.2



Report Created: Thu 24 October 2024 17:22 GMT+10

[] Ranking at each section and finish

-:--- No data available at this section





Horse/Jockey Name Final Rank 11 Fastest Section Time (Section) Top Speed [km/h] (Section) Race State Hydros 11 67.1 (1000m) Finished



Ipswich QLD Professional

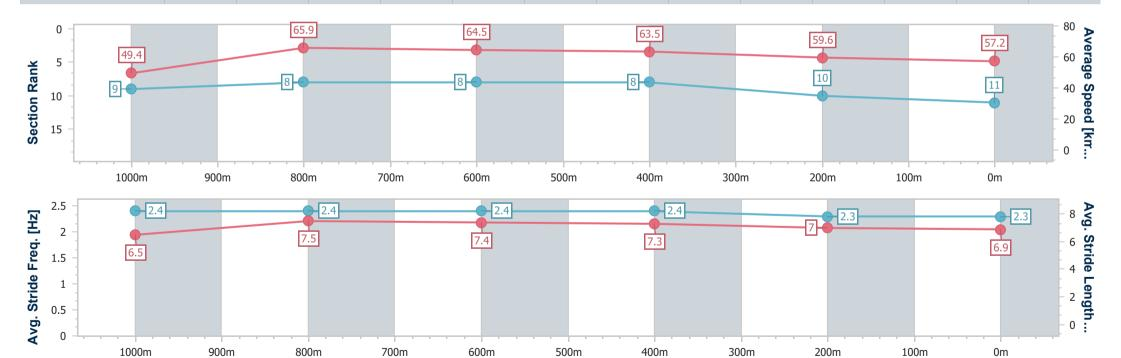
Race 4: BARRIER REEF POOLS Maiden Handicap - 1200m



24 October 2024 - 15:40

Track Rating: Good 3, Weather: Overcast, Rail Position: +6m Entire

Section	Overall	1000m	800m	600m	400m	200m
Section Times	1:12.41 [11] (0:14.60)	0:57.81 [9] (0:10.88)	0:46.93 [8] (0:11.08)	0:35.85 [8] (0:11.21)	0:24.64 [8] (0:12.04)	0:12.60 [10] (0:12.60)
Average Speed [km/h]	49.4	65.9	64.5	63.5	59.6	57.2
Top Speed [km/h]	67.0	67.1	64.9	64.4	61.2	59.1
Avg. Dist. to Rail [m]	2.7	0.7	1.7	2.3	1.1	0.8
Avg. Stride Freq. [Hz]	2.4	2.4	2.4	2.4	2.3	2.3
Avg. Stride Length [m]	6.5	7.5	7.4	7.3	7.0	6.9



Report Created: Thu 24 October 2024 17:22 GMT+10

[] Ranking at each section and finish

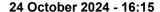
-:--- No data available at this section





Ipswich QLD Professional

Race 5: GORDON'S GIN BM62 Handicap - 1690m





Track Rating: Good 3, Weather: Overcast, Rail Position: +6m Entire

Section Field		5				Overall 1:44.77 (0:19.87)	1400m 1:24.90 (0:12.17)	1200m 1:12.73 (0:12.46)	1000m 1:00.27 (0:12.40)	800m 0:47.87 (0:12.06)	600m 0:35.81 (0:11.89)	400m 0:23.92 (0:11.82)	Last 600m 0:35.81	
Rank	TAE	B Horse/Jockey	Barrier	Top Speed [km/h]	Fastest Section									Distance Travelled [m]
1	8	RHODES	6	62.1	0:11.77	1:44.77 [1]	1:24.67 [2]	1:12.43 [2]	1:00.06 [2]	0:47.70 [2]	0:35.67 [2]	0:23.87 [2]	0:35.67	
		Mark Du Plessis		400m	400m	(0:20.10)	(0:12.24)	(0:12.37)	(0:12.36)	(0:12.03)	(0:11.80)	(0:11.77)		
2	7	MISS SHU	3	62.2	0:11.78	1:44.80 [2]	1:24.64 [3]	1:12.40 [3]	0:59.92 [3]	0:47.55 [3]	0:35.51 [4]	0:23.72 [4]	0:35.51	+1
		Sean Cormack		400m	400m	(0:20.16)	(0:12.24)	(0:12.48)	(0:12.37)	(0:12.04)	(0:11.79)	(0:11.78)		
3	3	EASTOWN	8	62.0	0:11.74	1:44.99 [3]	1:24.66 [4]	1:12.45 [4]	1:00.00 [4]	0:47.65 [4]	0:35.73 [3]	0:23.99 [3]	0:35.73	+6
		Boris Thornton		600m	600m	(0:20.33)	(0:12.21)	(0:12.45)	(0:12.35)	(0:11.92)	(0:11.74)	(0:11.82)		
4	11	STAR CHANCE	2	63.9	0:11.69	1:45.19 [4]	1:24.36 [6]	1:12.30 [6]	0:59.82 [6]	0:47.51 [6]	0:35.53 [7]	0:23.84 [7]	0:35.53	+9
		Corey Bayliss		600m	600m	(0:20.83)	(0:12.06)	(0:12.48)	(0:12.31)	(0:11.98)	(0:11.69)	(0:11.91)		
5	12	BRIEF SOJOURN	5	62.8	0:11.69	1:45.30 [5]	1:24.39 [7]	1:12.29 [7]	0:59.85 [7]	0:47.56 [7]	0:35.72 [6]	0:24.03 [6]	0:35.72	+4
		Georgina Cartwright		800m	600m	(0:20.91)	(0:12.10)	(0:12.44)	(0:12.29)	(0:11.84)	(0:11.69)	(0:11.87)		
6	5	NIPPA'S NIGHTCAP	7	63.7	0:11.70	1:45.33 [6]	1:24.22 [8]	1:12.17 [8]	0:59.68 [8]	0:47.45 [8]	0:35.63 [8]	0:23.93 [8]	0:35.63	+11
		Cejay Graham		800m	600m	(0:21.11)	(0:12.05)	(0:12.49)	(0:12.23)	(0:11.82)	(0:11.70)	(0:11.93)		
7	10	GRANDCOEUR	1	62.8	0:11.78	1:45.41 [7]	1:24.94 [5]	1:12.74 [5]	1:00.28 [5]	0:47.93 [5]	0:36.02 [5]	0:24.24 [5]	0:36.02	+6
		Karl Zechner		400m	600m	(0:20.47)	(0:12.20)	(0:12.46)	(0:12.35)	(0:11.91)	(0:11.78)	(0:11.80)		
8	1	CITY PLAYBOY	4	61.3	0:11.89	1:46.46 [8]	1:26.59 [1]	1:14.42 [1]	1:01.96 [1]	0:49.56 [1]	0:37.50 [1]	0:25.61 [1]	0:37.50	+1
		Noel Callow		Overall	600m	(0:19.87)	(0:12.17)	(0:12.46)	(0:12.40)	(0:12.06)	(0:11.89)	(0:12.22)		

Scratched: You Kay Squeeze (#6), Who Ordered Dafish (#2), Showman (#4), Wanda's Outlaw (#9)

Report Created: Thu 24 October 2024 17:24 GMT+ (Note: Timing is based on position data)

[] Ranking at each section and finish .:-..- No data available at this section

NA

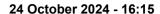
No data available at this sec No data available SCN Saddle cloth number
DNF Did not finish
DNT Did not track





Ipswich QLD Professional

Race 5: GORDON'S GIN BM62 Handicap - 1690m





Track Rating: Good 3, Weather: Overcast, Rail Position: +6m Entire

Section	200m	Last 600m
Field Times	0:12.10	0:35.81
	(0:12.10)	
D. I. TAD.II. (I. I.		

Rank	TAB	Horse/Jockey	Barrier	Top Speed [km/h]	Fastest Section		Margin		Distance Travelled [m]
1	8	RHODES	6	62.1	0:11.77	0:12.10 [1]	1:44.77	0:35.6	,
		Mark Du Plessis		400m	400m	(0:12.10)			
2	7	MISS SHU	3	62.2	0:11.78	0:11.94 [3]	0.2L	0:35.5	l +1
		Sean Cormack		400m	400m	(0:11.94)			
3	3	EASTOWN	8	62.0	0:11.74	0:12.17 [2]	1.3L	0:35.73	3 +6
		Boris Thornton		600m	600m	(0:12.17)			
4	11	STAR CHANCE	2	63.9	0:11.69	0:11.93 [7]	2.48L	0:35.5	3 +9
		Corey Bayliss		600m	600m	(0:11.93)			
5	12	BRIEF SOJOURN	5	62.8	0:11.69	0:12.16 [6]	3.12L	0:35.72	2 +4
		Georgina Cartwright		800m	600m	(0:12.16)			
6	5	NIPPA'S NIGHTCAP	7	63.7	0:11.70	0:12.00 [8]	3.29L	0:35.63	3 +11
		Cejay Graham		800m	600m	(0:12.00)			
7	10	GRANDCOEUR	1	62.8	0:11.78	0:12.44 [4]	3.75L	0:36.0	2 +6
		Karl Zechner		400m	600m	(0:12.44)			
8	1	CITY PLAYBOY	4	61.3	0:11.89	0:13.39 [5]	9.92L	0:37.50) +1
		Noel Callow		Overall	600m	(0:13.39)			

Scratched: You Kay Squeeze (#6), Who Ordered Dafish (#2), Showman (#4), Wanda's Outlaw (#9)

Report Created: Thu 24 October 2024 17:24 GMT+ (Note: Timing is based on position data)

[] Ranking at each section and finish :--.- No data available at this section

No data available

NA

SCN Saddle cloth number
DNF Did not finish
DNT Did not track





Horse/Jockey Name Rhodes Final Rank 1 Fastest Section Time (Section) 0:11.77 (400m) Top Speed [km/h] (Section) 62.1 (400m) Race State Finished



Ipswich QLD Professional

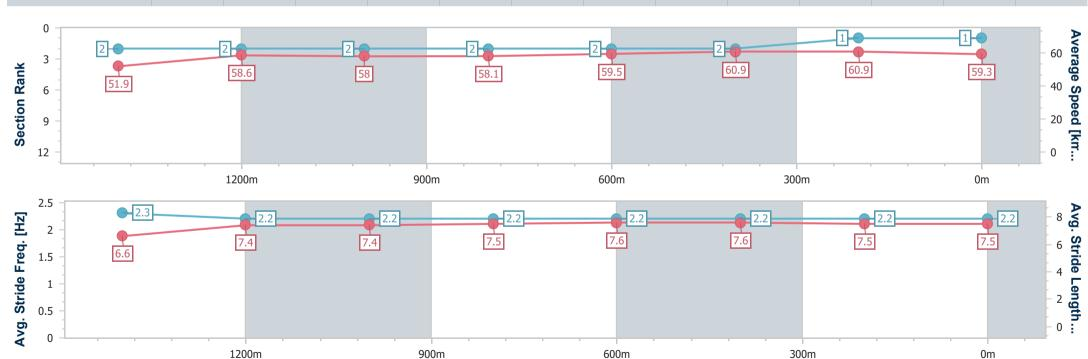
Race 5: GORDON'S GIN BM62 Handicap - 1690m



24 October 2024 - 16:15

Track Rating: Good 3, Weather: Overcast, Rail Position: +6m Entire

Section	Overall	1400m	1200m	1000m	800m	600m	400m	200m	
Section Times	1:44.77 [1] (0:20.10)	1:24.67 [2] (0:12.24)	1:12.43 [2] (0:12.37)	1:00.06 [2] (0:12.36)	0:47.70 [2] (0:12.03)	0:35.67 [2] (0:11.80)	0:23.87 [2] (0:11.77)	0:12.10 [1] (0:12.10)	
Average Speed [km/h]	51.9	58.6	58.0	58.1	59.5	60.9	60.9	59.3	
Top Speed [km/h]	60.5	59.5	58.3	59.1	60.5	61.9	62.1	61.4	
Avg. Dist. to Rail [m]	3.0	1.2	1.3	1.0	0.9	1.0	0.8	1.6	
Avg. Stride Freq. [Hz]	2.3	2.2	2.2	2.2	2.2	2.2	2.2	2.2	
Avg. Stride Length [m]	6.6	7.4	7.4	7.5	7.6	7.6	7.5	7.5	



Report Created: Thu 24 October 2024 17:24 GMT+10

[] Ranking at each section and finish

-:--- No data available at this section

NA No data available



Page 3/10



Horse/Jockey Name Miss Shu Final Rank 2 Fastest Section Time (Section) 0:11.78 (400m) Top Speed [km/h] (Section) 62.2 (400m) Race State Finished



Ipswich QLD Professional

Race 5: GORDON'S GIN BM62 Handicap - 1690m

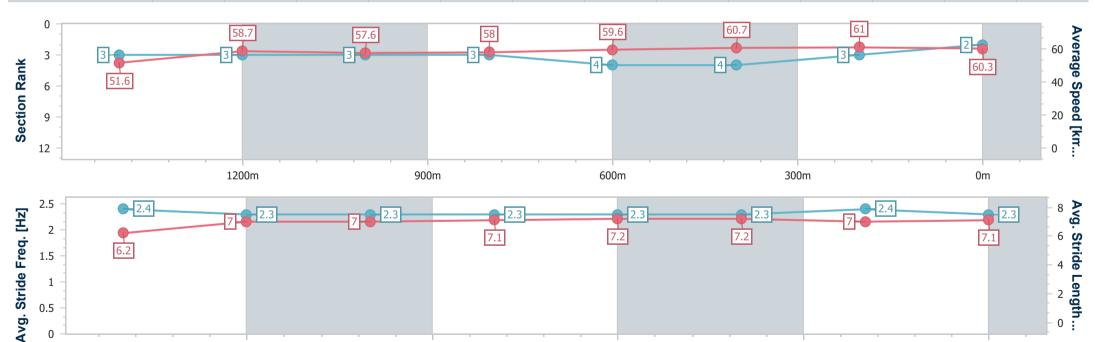


24 October 2024 - 16:15

300m

Track Rating: Good 3, Weather: Overcast, Rail Position: +6m Entire

Section	Overall	1400m	1200m	1000m	800m	600m	400m	200m			
Section Times	1:44.80 [2] (0:20.16)	1:24.64 [3] (0:12.24)	1:12.40 [3] (0:12.48)	0:59.92 [3] (0:12.37)	0:47.55 [3] (0:12.04)	0:35.51 [4] (0:11.79)	0:23.72 [4] (0:11.78)	0:11.94 [3] (0:11.94)			
Average Speed [km/h]	51.6	58.7	57.6	58.0	59.6	60.7	61.0	60.3			
Top Speed [km/h]	61.6	59.4	58.0	58.7	60.5	61.2	62.2	61.2			
Avg. Dist. to Rail [m]	1.7	1.0	0.7	0.8	1.2	1.4	0.4	0.7			
Avg. Stride Freq. [Hz]	2.4	2.3	2.3	2.3	2.3	2.3	2.4	2.3			
Avg. Stride Length [m]	6.2	7.0	7.0	7.1	7.2	7.2	7.0	7.1			



600m

900m

Report Created: Thu 24 October 2024 17:24 GMT+10

1200m

[] Ranking at each section and finish

-:--- No data available at this section

NA No data available



0m



Horse/Jockey Name Eastown Final Rank 3 Fastest Section Time (Section) 0:11.74 (600m) Top Speed [km/h] (Section) 62.0 (600m) Race State Finished



Ipswich QLD Professional

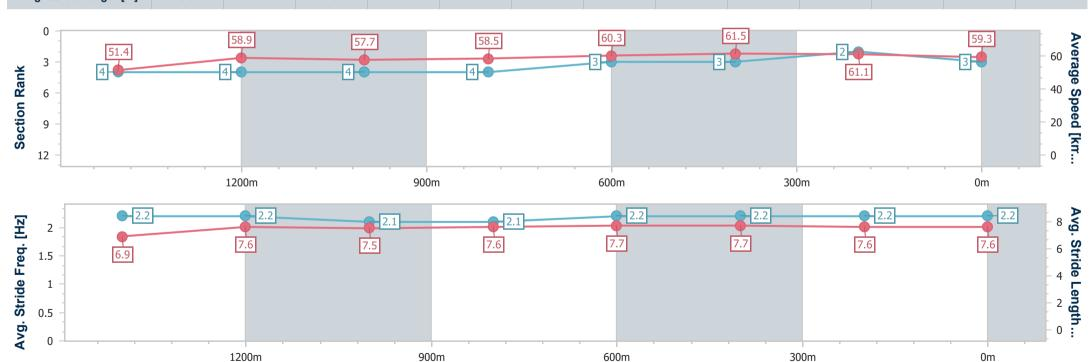
Race 5: GORDON'S GIN BM62 Handicap - 1690m



24 October 2024 - 16:15

Track Rating: Good 3, Weather: Overcast, Rail Position: +6m Entire

Section	Overall	1400m	1200m	1000m	800m	600m	400m	200m			
Section Times	1:44.99 [3] (0:20.33)	1:24.66 [4] (0:12.21)	1:12.45 [4] (0:12.45)	1:00.00 [4] (0:12.35)	0:47.65 [4] (0:11.92)	0:35.73 [3] (0:11.74)	0:23.99 [3] (0:11.82)	0:12.17 [2] (0:12.17)			
Average Speed [km/h]	51.4	58.9	57.7	58.5	60.3	61.5	61.1	59.3			
Top Speed [km/h]	59.9	60.1	58.7	59.7	61.4	62.0	61.9	61.6			
Avg. Dist. to Rail [m]	3.3	0.4	0.2	0.4	0.1	0.6	1.3	1.2			
Avg. Stride Freq. [Hz]	2.2	2.2	2.1	2.1	2.2	2.2	2.2	2.2			
Avg. Stride Length [m]	6.9	7.6	7.5	7.6	7.7	7.7	7.6	7.6			



Report Created: Thu 24 October 2024 17:24 GMT+10

[] Ranking at each section and finish

-:--- No data available at this section





Race State

Horse/Jockey Name Star Chance Final Rank 4 Fastest Section Time (Section) 0:11.69 (600m) Top Speed [km/h] (Section) 63.9 (600m)

Finished



Ipswich QLD Professional

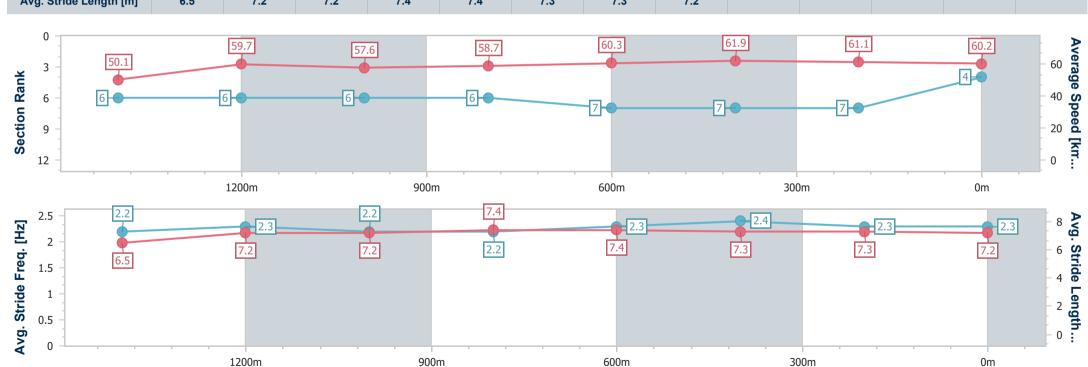
Race 5: GORDON'S GIN BM62 Handicap - 1690m



24 October 2024 - 16:15

Track Rating: Good 3, Weather: Overcast, Rail Position: +6m Entire

Section	Overall	1400m	1200m	1000m	800m	600m	400m	200m	
Section Times	1:45.19 [4] (0:20.83)	1:24.36 [6] (0:12.06)	1:12.30 [6] (0:12.48)	0:59.82 [6] (0:12.31)	0:47.51 [6] (0:11.98)	0:35.53 [7] (0:11.69)	0:23.84 [7] (0:11.91)	0:11.93 [7] (0:11.93)	
Average Speed [km/h]	50.1	59.7	57.6	58.7	60.3	61.9	61.1	60.2	
Top Speed [km/h]	60.1	60.6	58.8	59.4	62.6	63.9	62.2	63.0	
Avg. Dist. to Rail [m]	1.0	0.6	0.6	0.9	0.6	2.3	2.1	2.9	
Avg. Stride Freq. [Hz]	2.2	2.3	2.2	2.2	2.3	2.4	2.3	2.3	
Avg. Stride Length [m]	6.5	7.2	7.2	7.4	7.4	7.3	7.3	7.2	



Report Created: Thu 24 October 2024 17:24 GMT+10

[] Ranking at each section and finish

-:--- No data available at this section





Horse/Jockey Name Final Rank 5 Fastest Section Time (Section) Top Speed [km/h] (Section) Race State Brief Sojourn 5 0:11.69 (600m) Finished



Ipswich QLD Professional

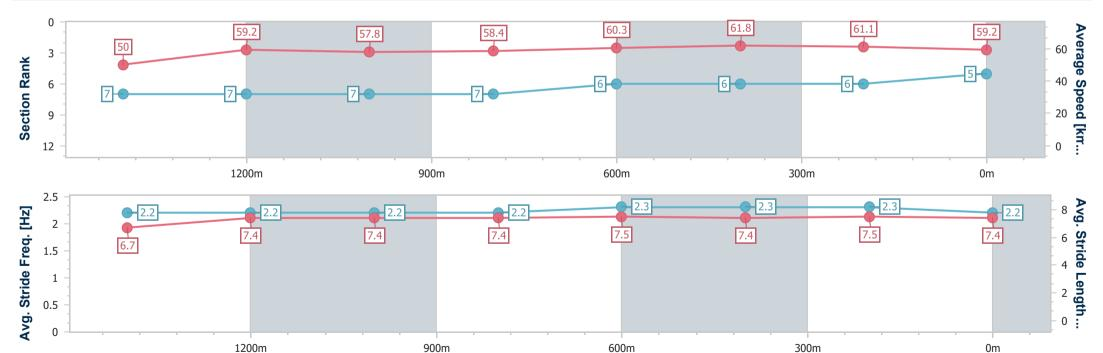
Race 5: GORDON'S GIN BM62 Handicap - 1690m



24 October 2024 - 16:15

Track Rating: Good 3, Weather: Overcast, Rail Position: +6m Entire

Section	Overall	1400m	1200m	1000m	800m	600m	400m	200m	
Section Times	1:45.30 [5] (0:20.91)	1:24.39 [7] (0:12.10)	1:12.29 [7] (0:12.44)	0:59.85 [7] (0:12.29)	0:47.56 [7] (0:11.84)	0:35.72 [6] (0:11.69)	0:24.03 [6] (0:11.87)	0:12.16 [6] (0:12.16)	
Average Speed [km/h]	50.0	59.2	57.8	58.4	60.3	61.8	61.1	59.2	
Top Speed [km/h]	60.2	60.9	58.3	58.7	62.8	62.2	61.5	61.0	
Avg. Dist. to Rail [m]	2.6	1.0	0.8	1.0	0.9	0.5	1.2	1.1	
Avg. Stride Freq. [Hz]	2.2	2.2	2.2	2.2	2.3	2.3	2.3	2.2	
Avg. Stride Length [m]	6.7	7.4	7.4	7.4	7.5	7.4	7.5	7.4	



Report Created: Thu 24 October 2024 17:24 GMT+10

[] Ranking at each section and finish

-:--- No data available at this section





Horse/Jockey Name Nippa's Nightcap Final Rank 6 Fastest Section Time (Section) Top Speed [km/h] (Section) Race State Nippa's Nightcap 0:11.70 (600m) Finished



Ipswich QLD Professional

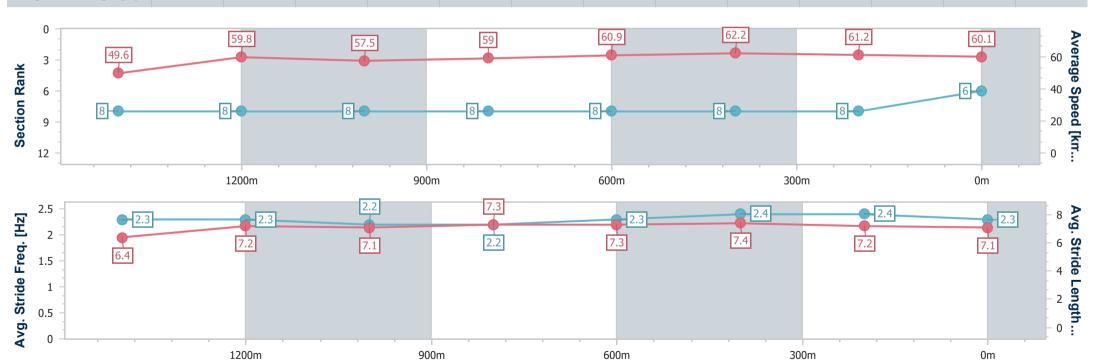
Race 5: GORDON'S GIN BM62 Handicap - 1690m



24 October 2024 - 16:15

Track Rating: Good 3, Weather: Overcast, Rail Position: +6m Entire

Section	Overall	1400m	1200m	1000m	800m	600m	400m	200m		
Section Times	1:45.33 [6] (0:21.11)	1:24.22 [8] (0:12.05)	1:12.17 [8] (0:12.49)	0:59.68 [8] (0:12.23)	0:47.45 [8] (0:11.82)	0:35.63 [8] (0:11.70)	0:23.93 [8] (0:11.93)	0:12.00 [8] (0:12.00)		
Average Speed [km/h]	49.6	59.8	57.5	59.0	60.9	62.2	61.2	60.1		
Top Speed [km/h]	59.7	60.9	58.4	59.5	63.7	63.6	61.9	61.6		
Avg. Dist. to Rail [m]	2.8	0.2	0.3	0.1	0.8	2.6	4.0	3.7		
Avg. Stride Freq. [Hz]	2.3	2.3	2.2	2.2	2.3	2.4	2.4	2.3		
Avg. Stride Length [m]	6.4	7.2	7.1	7.3	7.3	7.4	7.2	7.1		



Report Created: Thu 24 October 2024 17:24 GMT+10

[] Ranking at each section and finish

-:--- No data available at this section





Horse/Jockey Name Final Rank 7 Fastest Section Time (Section) Top Speed [km/h] (Section) Race State Grandcoeur 7 62.8 (400m) Finished



Ipswich QLD Professional

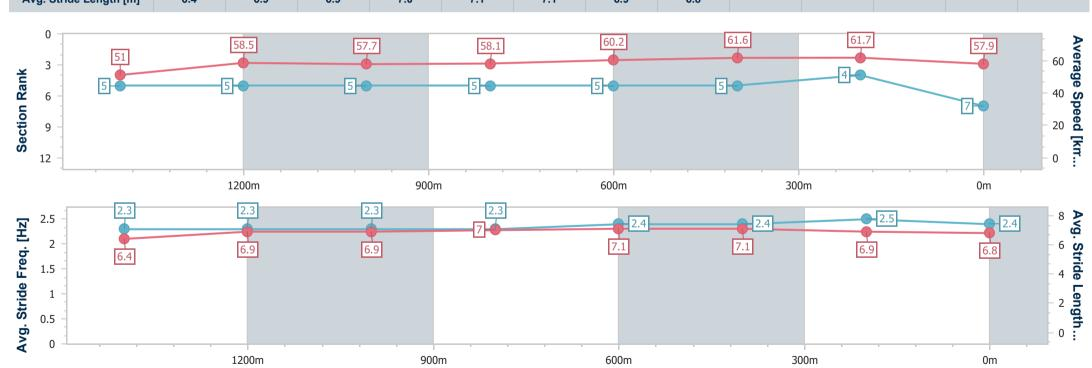
Race 5: GORDON'S GIN BM62 Handicap - 1690m



24 October 2024 - 16:15

Track Rating: Good 3, Weather: Overcast, Rail Position: +6m Entire

Section	Overall	1400m	1200m	1000m	800m	600m	400m	200m			
Section Times	1:45.41 [7] (0:20.47)	1:24.94 [5] (0:12.20)	1:12.74 [5] (0:12.46)	1:00.28 [5] (0:12.35)	0:47.93 [5] (0:11.91)	0:36.02 [5] (0:11.78)	0:24.24 [5] (0:11.80)	0:12.44 [4] (0:12.44)			
Average Speed [km/h]	51.0	58.5	57.7	58.1	60.2	61.6	61.7	57.9			
Top Speed [km/h]	60.5	60.0	58.8	59.3	62.2	62.5	62.8	61.3			
Avg. Dist. to Rail [m]	1.4	1.8	1.0	0.8	0.6	1.4	3.1	1.9			
Avg. Stride Freq. [Hz]	2.3	2.3	2.3	2.3	2.4	2.4	2.5	2.4			
Avg. Stride Length [m]	6.4	6.9	6.9	7.0	7.1	7.1	6.9	6.8			



Report Created: Thu 24 October 2024 17:24 GMT+10

[] Ranking at each section and finish

-:--- No data available at this section

NA No data available



Page 9/10



Horse/Jockey Name City Playboy Final Rank 8 Fastest Section Time (Section) Top Speed [km/h] (Section) Race State City Playboy 6 61.3 (Overall) Finished



Ipswich QLD Professional

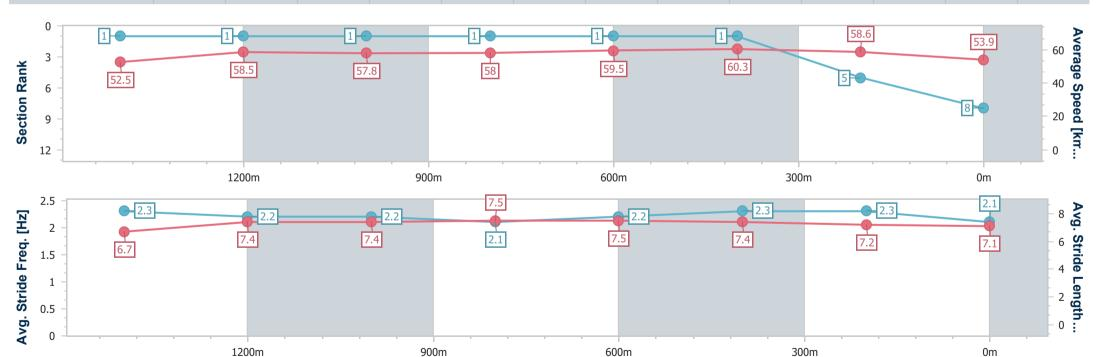
Race 5: GORDON'S GIN BM62 Handicap - 1690m



24 October 2024 - 16:15

Track Rating: Good 3, Weather: Overcast, Rail Position: +6m Entire

Section	Overall	1400m	1200m	1000m	800m	600m	400m	200m		
Section Times	1:46.46 [8] (0:19.87)	1:26.59 [1] (0:12.17)	1:14.42 [1] (0:12.46)	1:01.96 [1] (0:12.40)	0:49.56 [1] (0:12.06)	0:37.50 [1] (0:11.89)	0:25.61 [1] (0:12.22)	0:13.39 [5] (0:13.39)		
Average Speed [km/h]	52.5	58.5	57.8	58.0	59.5	60.3	58.6	53.9		
Top Speed [km/h]	61.3	59.5	58.1	58.7	60.4	60.9	60.1	57.4		
Avg. Dist. to Rail [m]	2.5	2.0	0.7	0.3	0.6	1.0	0.8	0.7		
Avg. Stride Freq. [Hz]	2.3	2.2	2.2	2.1	2.2	2.3	2.3	2.1		
Avg. Stride Length [m]	6.7	7.4	7.4	7.5	7.5	7.4	7.2	7.1		



Report Created: Thu 24 October 2024 17:24 GMT+10

[] Ranking at each section and finish

-:--- No data available at this section





Ipswich QLD Professional

Race 6: IMPERIAL RACING Class 4 Handicap - 1350m





Track Rating: Good 3, Weather: Overcast, Rail Position: +6m Entire

Rank TAB Horse/Jockey	Sectio Field 1		s				Overall 1:19.82 (0:11.14)	1200m 1:08.68 (0:10.96)	1000m 0:57.72 (0:11.09)	800m 0:46.63 (0:11.36)	600m 0:35.27 (0:11.50)	400m 0:23.77 (0:11.87)	Last 600m 0:35.27	
Angela Jones 1200m 1000m (0:11.42) (0:11.06) (0:11.03) (0:11.39) (0:11.51) (0:11.51) 2 5 SIAN STAR 5 66.1 0:11.16 1:19.98 [2] 1:08.68 [3] 0:57.52 [4] 0:46.29 [5] 0:34.79 [5] 0:23.36 [5] 0:34.79 +5 Jag Guthmann-Chester 1200m 1200m (0:11.30) (0:11.16) (0:11.23) (0:11.50) (0:11.43) (0:11.66) 3 1 GOLDEELUCK 4 65.8 0:11.12 1:20.25 [3] 1:08.74 [6] 0:57.62 [6] 0:46.34 [6] 0:35.02 [6] 0:23.62 [6] 0:35.02 -1 Andrew Mallyon 1200m 1200m (0:11.51) (0:11.12) (0:11.28) (0:11.32) (0:11.40) (0:11.58) 4 6 COOL ENCOUNTER 9 67.0 0:10.94 1:20.51 [4] 1:08.62 [8] 0:57.68 [7] 0:46.55 [7] 0:35.16 [7] 0:23.65 [7] 0:35.16 [7] 0:35.	Rank	TAB	B Horse/Jockey	Barrier										
2 5 SIAN STAR 5 66.1 0:11.16 1:19.98 [2] 1:08.68 [3] 0:57.52 [4] 0:46.29 [5] 0:34.79 [5] 0:23.36 [5] 0:34.79 +5 Jag Guthmann-Chester 1200m 1200m (0:11.30) (0:11.16) (0:11.23) (0:11.50) (0:11.43) (0:11.66) 3 1 GOLDEELUCK Andrew Mallyon 1200m 1200m (0:11.51) (0:11.51) (0:11.28) (0:11.32) (0:11.40) (0:11.58) 4 6 COOL ENCOUNTER PRON Stewart 1200m 1200m (0:11.89) (0:10.94) (0:11.13) (0:11.19) (0:11.99) (0:11.51) (0:11.19) (0:11.19) (0:11.19) (0:11.19) (0:11.19) (0:11.19) (0:11.19) 5 3 TOO HARD TO REFUSE 1 66.5 0:10.96 1:20.60 [5] 1:09.46 [1] 0:58.50 [1] 0:46.57 [0] 0:36.05 [1] 0:24.55 [1] 0:36.05 +1 Kirk Matheson 1000m 1200m (0:11.99) (0:11.99) (0:11.99) (0:11.36) (0:11.40) (0:11.95) 6 11 SMOKIN' TOFF 8 66.0 0:11.05 1:20.66 [6] 1:08.67 [9] 0:57.62 [9] 0:46.37 [9] 0:35.04 [9] 0:23.62 [9] 0:35.04 +5 Robbie Dolan 1200m 1200m (0:11.99) (0:11.05) (0:11.25) (0:11.25) (0:11.42) (0:11.62) 7 7 FAMOUS PEDRILLE 2 66.2 0:11.03 1:21.07 [7] 1:09.83 [2] 0:58.80 [3] 0:47.63 [3] 0:36.19 [3] 0:24.64 [4] 0:36.19 +6 Micheal Hellyer 1000m 1200m (0:11.24) (0:11.03) (0:11.07) (0:11.44) (0:11.55) (0:11.98) 8 9 AL ASH LAD 6 67.3 0:10.84 1:21.24 [8] 1:09.90 [4] (0:10.98) (0:11.08) (0:11.41) (0:11.67) (0:12.17)	1	12	DREAM LANTERN	3	66.7	0:11.03	1:19.82 [1]	1:08.40 [5]	0:57.34 [5]	0:46.31 [4]	0:34.92 [4]	0:23.41 [3]	0:34.92	
Jag Guthmann-Chester 1200m 1200m (0:11.30) (0:11.16) (0:11.23) (0:11.50) (0:11.43) (0:11.66) 3			Angela Jones		1200m	1000m	(0:11.42)	(0:11.06)	(0:11.03)	(0:11.39)	(0:11.51)	(0:11.51)		
3 1 GOLDEELUCK Andrew Mallyon 4 65.8 0:11.12 1:20.25 [3] 1:08.74 [6] 0:57.62 [6] 0:46.34 [6] 0:35.02 [6] 0:23.62 [6] 0:35.02 -1 4 6 COOL ENCOUNTER Ron Stewart 9 67.0 0:10.94 1:20.51 [4] 1:08.62 [8] 0:57.68 [7] 0:46.55 [7] 0:35.16 [7] 0:23.65 [7] 0:35.16 +6 Ron Stewart 1200m 1200m (0:11.89) (0:10.94) (0:11.13) (0:11.39) (0:11.51) (0:11.65) 5 3 TOO HARD TO REFUSE 1 66.5 0:10.96 1:20.60 [5] 1:09.46 [1] 0:58.50 [1] 0:47.41 [1] 0:36.05 [1] 0:36.05 +1 Kirk Matheson 1000m 1200m (0:11.44) (0:10.96) (0:11.09) (0:11.36) (0:11.50) (0:11.95) 6 11 SMOKIN' TOFF 8 66.0 0:11.05 1:20.66 [6] 1:08.67 [9] 0:57.62 [9] 0:46.37 [9] 0:35.04 [9] 0:23.62 [9] 0:35.04 +5 Robbie Dolan <th>2</th> <th>5</th> <th>SIAN STAR</th> <th>5</th> <th>66.1</th> <th>0:11.16</th> <th>1:19.98 [2]</th> <th>1:08.68 [3]</th> <th>0:57.52 [4]</th> <th>0:46.29 [5]</th> <th>0:34.79 [5]</th> <th>0:23.36 [5]</th> <th>0:34.79</th> <th>+5</th>	2	5	SIAN STAR	5	66.1	0:11.16	1:19.98 [2]	1:08.68 [3]	0:57.52 [4]	0:46.29 [5]	0:34.79 [5]	0:23.36 [5]	0:34.79	+5
Andrew Mallyon 1200m 1200m (0:11.51) (0:11.12) (0:11.28) (0:11.32) (0:11.40) (0:11.58) 4 6 COOL ENCOUNTER 9 67.0 0:10.94 1:20.51 [4] 1:08.62 [8] 0:57.68 [7] 0:46.55 [7] 0:35.16 [7] 0:23.65 [7] 0:35.16 +6 Ron Stewart 1200m 1200m (0:11.89) (0:10.94) (0:11.3) (0:11.39) (0:11.51) (0:11.65) 5 3 TOO HARD TO REFUSE 1 66.5 0:10.96 1:20.60 [5] 1:09.46 [1] 0:58.50 [1] 0:47.41 [1] 0:36.05 [1] 0:24.55 [1] 0:36.05 +1 Ron Stewart 1200m 1200m (0:11.14) (0:10.96) (0:11.09) (0:11.36) (0:11.50) (0:11.59) (0:11.95) 6 11 SMOKIN' TOFF 8 66.0 0:11.05 1:20.66 [6] 1:08.67 [9] 0:57.62 [9] 0:46.37 [9] 0:23.62 [9] 0:23.62 [9] 0:35.04 +5 Robbie Dolan 1200m (0:11.09) (0:11.09) (0:11.05) (0:11.25) (0:11.33) (0:11.42) (0:11.62) 7 7 FAMOUS PEDRILLE 2 66.2 0:11.03 1:21.07 [7] 1:09.83 [2] 0:58.80 [3] 0:47.63 [3] 0:36.19 [3] 0:24.64 [4] 0:36.19 +6 Micheal Hellyer 1000m 1200m (0:11.24) (0:11.03) (0:11.17) (0:11.44) (0:11.55) (0:11.98) 8 9 AL ASH LAD 6 6 67.3 0:10.84 1:21.24 [8] 1:09.90 [4] 0:59.06 [2] 0:47.98 [2] 0:36.57 [2] 0:24.90 [2] 0:36.57 +4 Martin Harley 1200m 1200m (0:11.34) (0:11.34) (0:10.84) (0:11.08) (0:11.41) (0:11.67) (0:12.17)			Jag Guthmann-Chester		1200m	1200m	(0:11.30)	(0:11.16)	(0:11.23)	(0:11.50)	(0:11.43)	(0:11.66)		
4 6 COOL ENCOUNTER Ron Stewart 1200m 1200m 1200m (0:11.89) (0:10.94) (0:11.13) (0:11.39) (0:11.13) (0:11.39) (0:11.51) (0:11.65) 5 3 TOO HARD TO REFUSE 1 66.5 0:10.96 120.60 [5] 1:09.46 [1] 0:58.50 [1] 0:47.41 [1] 0:36.05 [1] 0:24.55 [1] 0:36.05 [1] 0:36.05 1 0:36.	3	1	GOLDEELUCK	4	65.8	0:11.12	1:20.25 [3]	1:08.74 [6]	0:57.62 [6]	0:46.34 [6]	0:35.02 [6]	0:23.62 [6]	0:35.02	-1
Ron Stewart 1200m 1200m (0:11.89) (0:10.94) (0:11.13) (0:11.39) (0:11.51) (0:11.65) 5 3 TOO HARD TO REFUSE 1 66.5 0:10.96 1:20.60 [5] 1:09.46 [1] 0:58.50 [1] 0:47.41 [1] 0:36.05 [1] 0:24.55 [1] 0:36.05 +1 Kirk Matheson 1000m 1200m (0:11.14) (0:10.96) (0:11.09) (0:11.36) (0:11.50) (0:11.50) (0:11.95) 6 11 SMOKIN' TOFF 8 66.0 0:11.05 1:20.66 [6] 1:08.67 [9] 0:57.62 [9] 0:46.37 [9] 0:35.04 [9] 0:23.62 [9] 0:35.04 +5 Robbie Dolan 1200m 1200m (0:11.99) (0:11.05) (0:11.25) (0:11.33) (0:11.42) (0:11.62) 7 7 FAMOUS PEDRILLE 2 66.2 0:11.03 1:21.07 [7] 1:09.83 [2] 0:58.80 [3] 0:47.63 [3] 0:36.19 [3] 0:24.64 [4] 0:36.19 +6 Micheal Hellyer 1000m 1200m (0:11.24) (0:11.03) (0:11.17) (0:11.44) (0:11.55) (0:11.98) 8 9 AL ASH LAD 6 67.3 0:10.84 1:21.24 [8] 1:09.90 [4] 0:59.06 [2] 0:47.98 [2] 0:36.57 [2] 0:24.90 [2] 0:36.57 +4 Martin Harley 1200m 1200m (0:11.34) (0:10.84) (0:10.84) (0:11.08) (0:11.41) (0:11.67) (0:12.17) 9 4 LAUNCH PAD 7 66.6 0:11.00 1:21.61 [9] 1:09.74 [7] 0:58.74 [8] 0:47.58 [8] 0:36.22 [8] 0:24.71 [8] 0:36.22 +2			Andrew Mallyon		1200m	1200m	(0:11.51)	(0:11.12)	(0:11.28)	(0:11.32)	(0:11.40)	(0:11.58)		
5 3 TOO HARD TO REFUSE 1 66.5 0:10.96 1:20.60 [5] 1:09.46 [1] 0:58.50 [1] 0:36.05 [1] 0:24.55 [1] 0:36.05 +1 Kirk Matheson 1000m 1200m (0:11.14) (0:10.96) (0:11.09) (0:11.36) (0:11.50) (0:11.95) 6 11 SMOKIN' TOFF 8 66.0 0:11.05 1:20.66 [6] 1:08.67 [9] 0:57.62 [9] 0:46.37 [9] 0:23.62 [9] 0:35.04 +5 Robbie Dolan 1200m 1200m (0:11.99) (0:11.05) (0:11.25) (0:11.33) (0:11.42) (0:11.62) 7 7 FAMOUS PEDRILLE 2 66.2 0:11.03 1:21.07 [7] 1:09.83 [2] 0:58.80 [3] 0:47.63 [3] 0:36.19 [3] 0:24.64 [4] 0:36.19 +6 Micheal Hellyer 1000m 1200m (0:11.24) (0:11.03) (0:11.17) (0:11.44) (0:11.98) 8 9 AL ASH LAD 6 67.3 0:10.84 1:21.24 [8] 1:09.90 [4] 0:59.06 [2]	4	6	COOL ENCOUNTER	9	67.0	0:10.94	1:20.51 [4]	1:08.62 [8]	0:57.68 [7]	0:46.55 [7]	0:35.16 [7]	0:23.65 [7]	0:35.16	+6
Kirk Matheson 1000m 1200m (0:11.14) (0:10.96) (0:11.09) (0:11.36) (0:11.50) (0:11.95) 6 11 SMOKIN' TOFF 8 66.0 0:11.05 1:20.66 [6] 1:08.67 [9] 0:57.62 [9] 0:35.04 [9] 0:23.62 [9] 0:35.04 +5 Robbie Dolan 1200m 1200m (0:11.99) (0:11.05) (0:11.25) (0:11.33) (0:11.42) (0:11.62) 7 7 FAMOUS PEDRILLE 2 66.2 0:11.03 1:21.07 [7] 1:09.83 [2] 0:58.80 [3] 0:47.63 [3] 0:36.19 [3] 0:24.64 [4] 0:36.19 +6 Micheal Hellyer 1000m 1200m (0:11.24) (0:11.03) (0:11.17) (0:11.44) (0:11.55) (0:11.98) 8 9 AL ASH LAD 6 67.3 0:10.84 1:21.24 [8] 1:09.90 [4] 0:59.06 [2] 0:36.57 [2] 0:24.90 [2] 0:36.57 +4 Martin Harley 1200m 1200m (0:11.34) (0:10.84) (0:11.08) (0:11.41) (0:11.67) (0:12.17) 9 4 LAUNCH PAD 7 <			Ron Stewart		1200m	1200m	(0:11.89)	(0:10.94)	(0:11.13)	(0:11.39)	(0:11.51)	(0:11.65)		
6 11 SMOKIN' TOFF 8 66.0 0:11.05 1:20.66 [6] 1:08.67 [9] 0:57.62 [9] 0:46.37 [9] 0:35.04 [9] 0:23.62 [9] 0:35.04 +5 Robbie Dolan 1200m 1200m (0:11.99) (0:11.05) (0:11.25) (0:11.33) (0:11.42) (0:11.62) 7 7 FAMOUS PEDRILLE 2 66.2 0:11.03 1:21.07 [7] 1:09.83 [2] 0:58.80 [3] 0:47.63 [3] 0:36.19 [3] 0:24.64 [4] 0:36.19 +6 Micheal Hellyer 1000m 1200m (0:11.24) (0:11.03) (0:11.17) (0:11.44) (0:11.55) (0:11.98) 8 9 AL ASH LAD 6 67.3 0:10.84 1:21.24 [8] 1:09.90 [4] 0:59.06 [2] 0:47.98 [2] 0:36.57 [2] 0:24.90 [2] 0:36.57 +4 Martin Harley 1200m 1200m (0:11.34) (0:10.84) (0:11.08) (0:11.41) (0:11.67) (0:12.17) 9 4 LAUNCH PAD 7 66.6 0:11.00 1:21.61 [9] 1:09.74 [7] 0:58.74 [8] 0:47.58 [8] 0:36.22 [8] 0:24.71 [8] 0:36.22 +2	5	3	TOO HARD TO REFUSE	1	66.5	0:10.96	1:20.60 [5]	1:09.46 [1]	0:58.50 [1]	0:47.41 [1]	0:36.05 [1]	0:24.55 [1]	0:36.05	+1
Robbie Dolan 1200m 1200m (0:11.99) (0:11.05) (0:11.25) (0:11.33) (0:11.42) (0:11.62) 7 7 FAMOUS PEDRILLE 2 66.2 0:11.03 1:21.07 [7] 1:09.83 [2] 0:58.80 [3] 0:47.63 [3] 0:36.19 [3] 0:24.64 [4] 0:36.19 +6 Micheal Hellyer 1000m 1200m (0:11.24) (0:11.03) (0:11.17) (0:11.44) (0:11.55) (0:11.98) 8 9 AL ASH LAD 6 67.3 0:10.84 1:21.24 [8] 1:09.90 [4] 0:59.06 [2] 0:47.98 [2] 0:36.57 [2] 0:24.90 [2] 0:36.57 +4 Martin Harley 1200m 1200m (0:11.34) (0:10.84) (0:11.08) (0:11.41) (0:11.67) (0:12.17) 9 4 LAUNCH PAD 7 66.6 0:11.00 1:21.61 [9] 1:09.74 [7] 0:58.74 [8] 0:36.22 [8] 0:36.22 [8] 0:24.71 [8] 0:36.22 +2			Kirk Matheson		1000m	1200m	(0:11.14)	(0:10.96)	(0:11.09)	(0:11.36)	(0:11.50)	(0:11.95)		
7 7 FAMOUS PEDRILLE 2 66.2 0:11.03 1:21.07 [7] 1:09.83 [2] 0:58.80 [3] 0:47.63 [3] 0:36.19 [3] 0:24.64 [4] 0:36.19 +6 Micheal Hellyer 1000m 1200m (0:11.24) (0:11.03) (0:11.17) (0:11.44) (0:11.55) (0:11.98) 8 9 AL ASH LAD 6 67.3 0:10.84 1:21.24 [8] 1:09.90 [4] 0:59.06 [2] 0:47.98 [2] 0:36.57 [2] 0:24.90 [2] 0:36.57 +4 Martin Harley 1200m 1200m (0:11.34) (0:10.84) (0:11.08) (0:11.41) (0:11.67) (0:12.17) 9 4 LAUNCH PAD 7 66.6 0:11.00 1:21.61 [9] 1:09.74 [7] 0:58.74 [8] 0:47.58 [8] 0:36.22 [8] 0:24.71 [8] 0:36.22 +2	6	11	SMOKIN' TOFF	8	66.0	0:11.05	1:20.66 [6]	1:08.67 [9]	0:57.62 [9]	0:46.37 [9]	0:35.04 [9]	0:23.62 [9]	0:35.04	+5
Micheal Hellyer 1000m 1200m (0:11.24) (0:11.03) (0:11.17) (0:11.44) (0:11.55) (0:11.98) 8 9 AL ASH LAD 6 67.3 0:10.84 1:21.24 [8] 1:09.90 [4] 0:59.06 [2] 0:47.98 [2] 0:36.57 [2] 0:24.90 [2] 0:36.57 +4 Martin Harley 1200m 1200m (0:11.34) (0:10.84) (0:10.84) (0:11.08) (0:11.41) (0:11.67) (0:12.17) 9 4 LAUNCH PAD 7 66.6 0:11.00 1:21.61 [9] 1:09.74 [7] 0:58.74 [8] 0:47.58 [8] 0:36.22 [8] 0:24.71 [8] 0:36.22 +2			Robbie Dolan		1200m	1200m	(0:11.99)	(0:11.05)	(0:11.25)	(0:11.33)	(0:11.42)	(0:11.62)		
8 9 AL ASH LAD 6 67.3 0:10.84 1:21.24 [8] 1:09.90 [4] 0:59.06 [2] 0:47.98 [2] 0:36.57 [2] 0:24.90 [2] 0:36.57 +4 Martin Harley 1200m 1200m (0:11.34) (0:10.84) (0:11.08) (0:11.41) (0:11.67) (0:12.17) 9 4 LAUNCH PAD 7 66.6 0:11.00 1:21.61 [9] 1:09.74 [7] 0:58.74 [8] 0:47.58 [8] 0:36.22 [8] 0:24.71 [8] 0:36.22 +2	7	7	FAMOUS PEDRILLE	2	66.2	0:11.03	1:21.07 [7]	1:09.83 [2]	0:58.80 [3]	0:47.63 [3]	0:36.19 [3]	0:24.64 [4]	0:36.19	+6
Martin Harley 1200m 1200m (0:11.34) (0:10.84) (0:11.08) (0:11.41) (0:11.67) (0:12.17) 9 4 LAUNCH PAD 7 66.6 0:11.00 1:21.61 [9] 1:09.74 [7] 0:58.74 [8] 0:47.58 [8] 0:36.22 [8] 0:24.71 [8] 0:36.22 +2			Micheal Hellyer		1000m	1200m	(0:11.24)	(0:11.03)	(0:11.17)	(0:11.44)	(0:11.55)	(0:11.98)		
9 4 LAUNCH PAD 7 66.6 0:11.00 1:21.61 [9] 1:09.74 [7] 0:58.74 [8] 0:47.58 [8] 0:36.22 [8] 0:24.71 [8] 0:36.22 +2	8	9	AL ASH LAD	6	67.3	0:10.84	1:21.24 [8]	1:09.90 [4]	0:59.06 [2]	0:47.98 [2]	0:36.57 [2]	0:24.90 [2]	0:36.57	+4
			Martin Harley		1200m	1200m	(0:11.34)	(0:10.84)	(0:11.08)	(0:11.41)	(0:11.67)	(0:12.17)		
Georgina Cartwright 1200m 1200m (0:11.87) (0:11.00) (0:11.16) (0:11.36) (0:11.51) (0:11.93)	9	4	LAUNCH PAD	7	66.6	0:11.00	1:21.61 [9]	1:09.74 [7]	0:58.74 [8]	0:47.58 [8]	0:36.22 [8]	0:24.71 [8]	0:36.22	+2
			Georgina Cartwright		1200m	1200m	(0:11.87)	(0:11.00)	(0:11.16)	(0:11.36)	(0:11.51)	(0:11.93)		

Scratched: Twyford (#10), Badgers Nuts (#8), Billionair Baby (#2)

Report Created: Thu 24 October 2024 17:27 GMT+ (Note: Timing is based on position data)

[] Ranking at each section and finish .:-..- No data available at this section

NA

No data available at this se

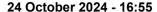
SCN Saddle cloth number
DNF Did not finish
DNT Did not track





Ipswich QLD Professional

Race 6: IMPERIAL RACING Class 4 Handicap - 1350m





Track Rating: Good 3, Weather: Overcast, Rail Position: +6m Entire

Section	200m	Last 600m
Field Times	0:11.90 (0:11.90)	0:35.27

						(0.11.90)			
Rank	TAB	B Horse/Jockey	Barrier	Top Speed [km/h]	Fastest Section		Margin		Distance Travelled [m]
1	12	DREAM LANTERN	3	66.7	0:11.03	0:11.90 [1]	1:19.82	0:34.92	
		Angela Jones		1200m	1000m	(0:11.90)			
2	5	SIAN STAR	5	66.1	0:11.16	0:11.70 [4]	0.93L	0:34.79	+5
		Jag Guthmann-Chester		1200m	1200m	(0:11.70)			
3	1	GOLDEELUCK	4	65.8	0:11.12	0:12.04 [3]	2.52L	0:35.02	-1
		Andrew Mallyon		1200m	1200m	(0:12.04)			
4	6	COOL ENCOUNTER	9	67.0	0:10.94	0:12.00 [6]	4.05L	0:35.16	+6
		Ron Stewart		1200m	1200m	(0:12.00)			
5	3	TOO HARD TO REFUSE	1	66.5	0:10.96	0:12.60 [2]	4.57L	0:36.05	+1
		Kirk Matheson		1000m	1200m	(0:12.60)			
6	11	SMOKIN' TOFF	8	66.0	0:11.05	0:12.00 [8]	4.93L	0:35.04	+5
		Robbie Dolan		1200m	1200m	(0:12.00)			
7	7	FAMOUS PEDRILLE	2	66.2	0:11.03	0:12.66 [5]	7.3L	0:36.19	+6
		Micheal Hellyer		1000m	1200m	(0:12.66)			
8	9	AL ASH LAD	6	67.3	0:10.84	0:12.73 [7]	8.31L	0:36.57	+4
		Martin Harley		1200m	1200m	(0:12.73)			
9	4	LAUNCH PAD	7	66.6	0:11.00	0:12.78 [9]	10.51L	0:36.22	+2
		Georgina Cartwright		1200m	1200m	(0:12.78)			

Scratched: Twyford (#10), Badgers Nuts (#8), Billionair Baby (#2)

Report Created: Thu 24 October 2024 17:27 GMT+ (Note: Timing is based on position data)

[] Ranking at each section and finish No data available at this section

No data available

NA

DNF DNT

SCN Saddle cloth number Did not finish Did not track





Horse/Jockey Name Final Rank Fastest Section Time (Section) Top Speed [km/h] (Section) Race State Dream Lantern 1 66.7 (1200m) Finished



Ipswich QLD Professional

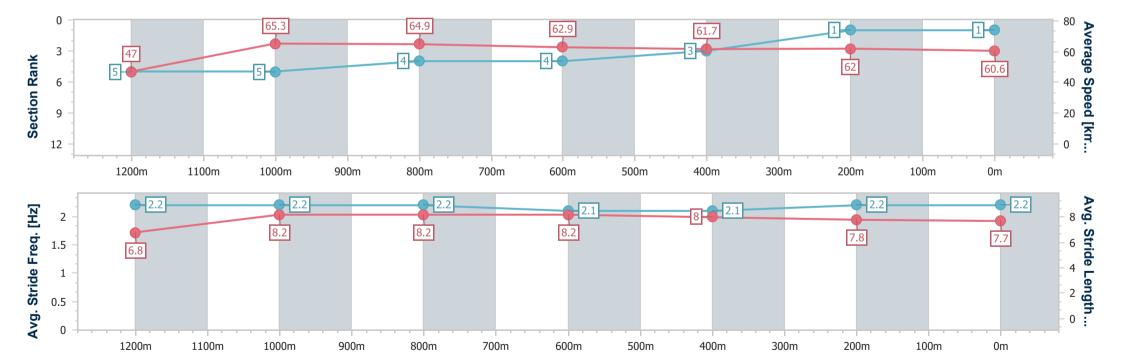
Race 6: IMPERIAL RACING Class 4 Handicap - 1350m



24 October 2024 - 16:55

Track Rating: Good 3, Weather: Overcast, Rail Position: +6m Entire

Section	Overall	1200m	1000m	800m	600m	400m	200m	
Section Times	1:19.82 [1] (0:11.42)	1:08.40 [5] (0:11.06)	0:57.34 [5] (0:11.03)	0:46.31 [4] (0:11.39)	0:34.92 [4] (0:11.51)	0:23.41 [3] (0:11.51)	0:11.90 [1] (0:11.90)	
Average Speed [km/h]	47.0	65.3	64.9	62.9	61.7	62.0	60.6	
Top Speed [km/h]	64.8	66.7	66.7	63.4	63.2	63.4	62.1	
Avg. Dist. to Rail [m]	1.2	1.0	1.0	1.5	2.4	1.9	0.9	
Avg. Stride Freq. [Hz]	2.2	2.2	2.2	2.1	2.1	2.2	2.2	
Avg. Stride Length [m]	6.8	8.2	8.2	8.2	8.0	7.8	7.7	



Report Created: Thu 24 October 2024 17:27 GMT+10

[] Ranking at each section and finish

-:--- No data available at this section





Race State

Horse/Jockey Name Sian Star Final Rank 2 Fastest Section Time (Section) Top Speed [km/h] (Section) 66.1 (1200m)

Finished



Ipswich QLD Professional

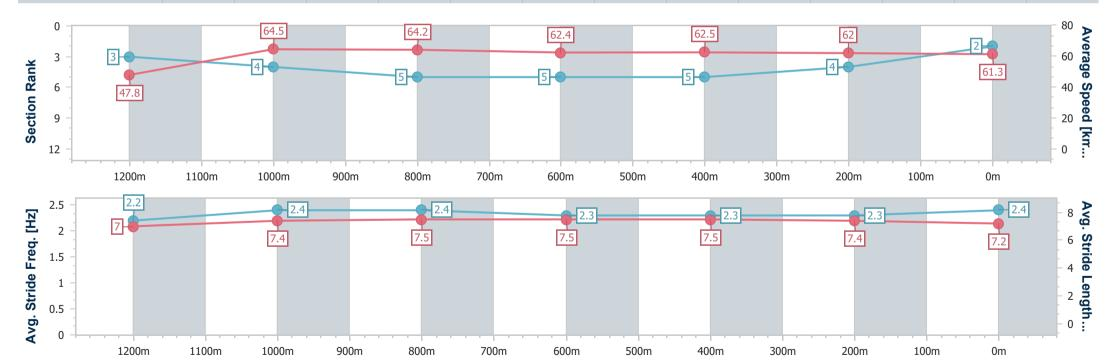
Race 6: IMPERIAL RACING Class 4 Handicap - 1350m



24 October 2024 - 16:55

Track Rating: Good 3, Weather: Overcast, Rail Position: +6m Entire

Section	Overall	1200m	1000m	800m	600m	400m	200m
Section Times	1:19.98 [2] (0:11.30)	1:08.68 [3] (0:11.16)	0:57.52 [4] (0:11.23)	0:46.29 [5] (0:11.50)	0:34.79 [5] (0:11.43)	0:23.36 [5] (0:11.66)	0:11.70 [4] (0:11.70)
Average Speed [km/h]	47.8	64.5	64.2	62.4	62.5	62.0	61.3
Top Speed [km/h]	63.5	66.1	65.7	63.3	63.7	63.0	63.7
Avg. Dist. to Rail [m]	1.9	0.7	0.5	0.7	1.1	1.8	2.9
Avg. Stride Freq. [Hz]	2.2	2.4	2.4	2.3	2.3	2.3	2.4
Avg. Stride Length [m]	7.0	7.4	7.5	7.5	7.5	7.4	7.2



Report Created: Thu 24 October 2024 17:27 GMT+10

[] Ranking at each section and finish

-:--- No data available at this section





Horse/Jockey Name Final Rank Fastest Section Time (Section) Top Speed [km/h] (Section) Race State Goldeeluck 3 0:11.12 (1200m) Finished



Ipswich QLD Professional

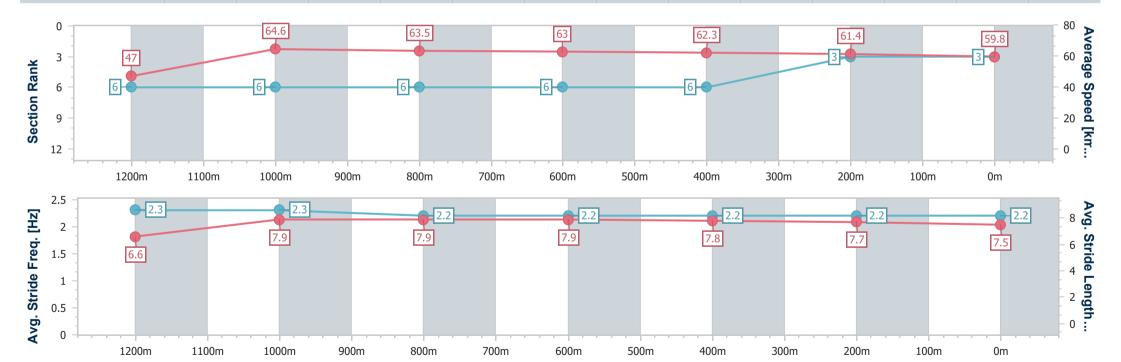
Race 6: IMPERIAL RACING Class 4 Handicap - 1350m



24 October 2024 - 16:55

Track Rating: Good 3, Weather: Overcast, Rail Position: +6m Entire

Section	Overall	1200m	1000m	800m	600m	400m	200m
Section Times	1:20.25 [3] (0:11.51)	1:08.74 [6] (0:11.12)	0:57.62 [6] (0:11.28)	0:46.34 [6] (0:11.32)	0:35.02 [6] (0:11.40)	0:23.62 [6] (0:11.58)	0:12.04 [3] (0:12.04)
Average Speed [km/h]	47.0	64.6	63.5	63.0	62.3	61.4	59.8
Top Speed [km/h]	63.8	65.8	64.6	63.4	63.8	62.3	61.8
Avg. Dist. to Rail [m]	1.2	0.9	1.8	3.1	3.3	2.0	0.6
Avg. Stride Freq. [Hz]	2.3	2.3	2.2	2.2	2.2	2.2	2.2
Avg. Stride Length [m]	6.6	7.9	7.9	7.9	7.8	7.7	7.5



Report Created: Thu 24 October 2024 17:27 GMT+10

[] Ranking at each section and finish

-:--- No data available at this section

NA No data available



Page 5/11



Horse/Jockey Name Cool Encounter Final Rank 4 Fastest Section Time (Section) 0:10.94 (1200m) Top Speed [km/h] (Section) 67.0 (1200m) Race State Finished



Ipswich QLD Professional

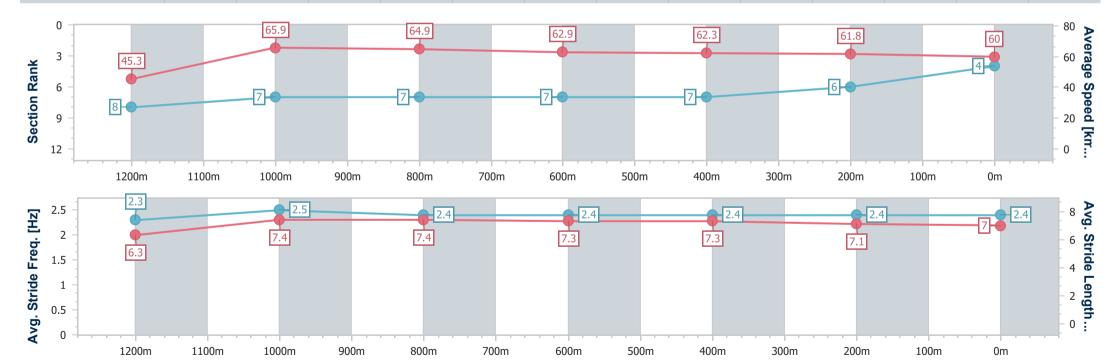
Race 6: IMPERIAL RACING Class 4 Handicap - 1350m



24 October 2024 - 16:55

Track Rating: Good 3, Weather: Overcast, Rail Position: +6m Entire

Section	Overall	1200m	1000m	800m	600m	400m	200m
Section Times	1:20.51 [4] (0:11.89)	1:08.62 [8] (0:10.94)	0:57.68 [7] (0:11.13)	0:46.55 [7] (0:11.39)	0:35.16 [7] (0:11.51)	0:23.65 [7] (0:11.65)	0:12.00 [6] (0:12.00)
Average Speed [km/h]	45.3	65.9	64.9	62.9	62.3	61.8	60.0
Top Speed [km/h]	63.7	67.0	65.4	65.3	64.2	62.4	61.7
Avg. Dist. to Rail [m]	5.2	1.1	0.4	0.6	0.8	0.3	1.5
Avg. Stride Freq. [Hz]	2.3	2.5	2.4	2.4	2.4	2.4	2.4
Avg. Stride Length [m]	6.3	7.4	7.4	7.3	7.3	7.1	7.0



Report Created: Thu 24 October 2024 17:27 GMT+10

[] Ranking at each section and finish

-:--- No data available at this section





Horse/Jockey Name Final Rank Fastest Section Time (Section) Top Speed [km/h] (Section) Race State Too Hard To Refuse 5 0:10.96 (1200m) 66.5 (1000m) Finished



Ipswich QLD Professional

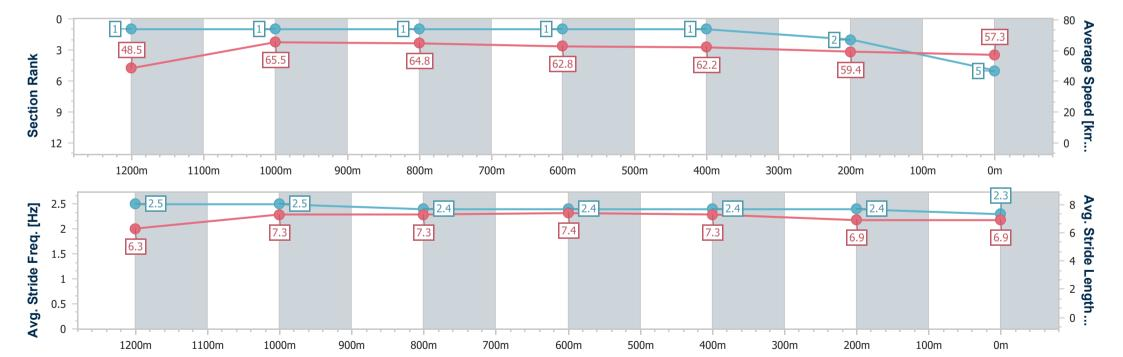
Race 6: IMPERIAL RACING Class 4 Handicap - 1350m



24 October 2024 - 16:55

Track Rating: Good 3, Weather: Overcast, Rail Position: +6m Entire

Section	Overall	1200m	1000m	800m	600m	400m	200m
Section Times	1:20.60 [5] (0:11.14)	1:09.46 [1] (0:10.96)	0:58.50 [1] (0:11.09)	0:47.41 [1] (0:11.36)	0:36.05 [1] (0:11.50)	0:24.55 [1] (0:11.95)	0:12.60 [2] (0:12.60)
Average Speed [km/h]	48.5	65.5	64.8	62.8	62.2	59.4	57.3
Top Speed [km/h]	65.2	66.3	66.5	63.5	63.2	60.9	59.1
Avg. Dist. to Rail [m]	1.5	1.1	1.0	1.8	2.2	2.2	1.9
Avg. Stride Freq. [Hz]	2.5	2.5	2.4	2.4	2.4	2.4	2.3
Avg. Stride Length [m]	6.3	7.3	7.3	7.4	7.3	6.9	6.9



Report Created: Thu 24 October 2024 17:27 GMT+10

[] Ranking at each section and finish

-:--- No data available at this section





Horse/Jockey Name Smokin' Toff Final Rank 6 Fastest Section Time (Section) 0:11.05 (1200m) Top Speed [km/h] (Section) 66.0 (1200m) Race State Finished



Ipswich QLD Professional

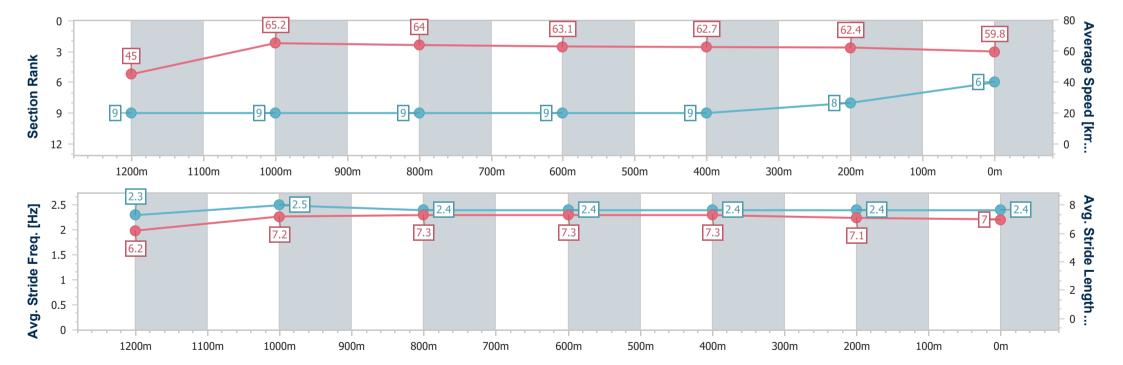
Race 6: IMPERIAL RACING Class 4 Handicap - 1350m



24 October 2024 - 16:55

Track Rating: Good 3, Weather: Overcast, Rail Position: +6m Entire

Section	Overall	1200m	1000m	800m	600m	400m	200m
Section Times	1:20.66 [6] (0:11.99)	1:08.67 [9] (0:11.05)	0:57.62 [9] (0:11.25)	0:46.37 [9] (0:11.33)	0:35.04 [9] (0:11.42)	0:23.62 [9] (0:11.62)	0:12.00 [8] (0:12.00)
Average Speed [km/h]	45.0	65.2	64.0	63.1	62.7	62.4	59.8
Top Speed [km/h]	65.1	66.0	64.8	64.8	64.4	62.9	61.8
Avg. Dist. to Rail [m]	4.3	0.5	0.5	1.5	1.0	1.5	3.4
Avg. Stride Freq. [Hz]	2.3	2.5	2.4	2.4	2.4	2.4	2.4
Avg. Stride Length [m]	6.2	7.2	7.3	7.3	7.3	7.1	7.0



Report Created: Thu 24 October 2024 17:27 GMT+10

[] Ranking at each section and finish

-:--- No data available at this section





Horse/Jockey Name Famous Pedrille Final Rank 7 Fastest Section Time (Section) 0:11.03 (1200m) Top Speed [km/h] (Section) 66.2 (1000m) Race State Finished



Ipswich QLD Professional

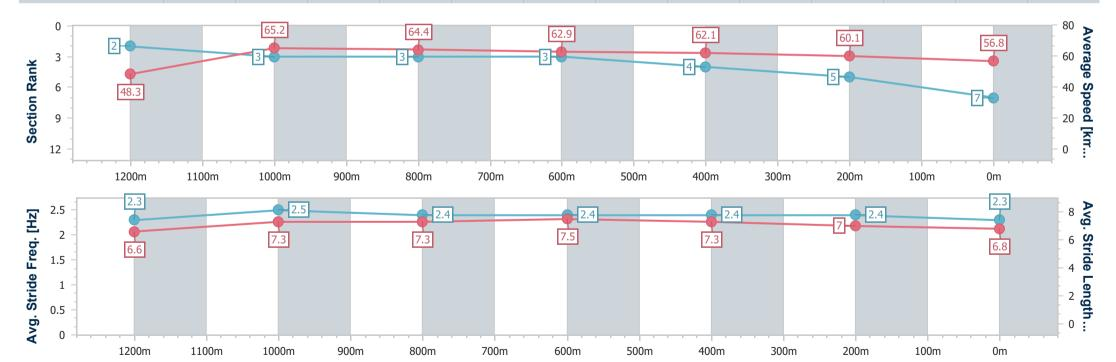
Race 6: IMPERIAL RACING Class 4 Handicap - 1350m



24 October 2024 - 16:55

Track Rating: Good 3, Weather: Overcast, Rail Position: +6m Entire

Continu	Overell	4200	4000	000	C00	400	200
Section	Overall	1200m	1000m	800m	600m	400m	200m
Section Times	1:21.07 [7] (0:11.24)	1:09.83 [2] (0:11.03)	0:58.80 [3] (0:11.17)	0:47.63 [3] (0:11.44)	0:36.19 [3] (0:11.55)	0:24.64 [4] (0:11.98)	0:12.66 [5] (0:12.66)
Average Speed [km/h]	48.3	65.2	64.4	62.9	62.1	60.1	56.8
Top Speed [km/h]	64.4	65.9	66.2	64.4	63.5	61.6	59.5
Avg. Dist. to Rail [m]	0.7	0.7	0.4	0.5	0.9	1.7	4.3
Avg. Stride Freq. [Hz]	2.3	2.5	2.4	2.4	2.4	2.4	2.3
Avg. Stride Length [m]	6.6	7.3	7.3	7.5	7.3	7.0	6.8



Report Created: Thu 24 October 2024 17:27 GMT+10

[] Ranking at each section and finish

-:--- No data available at this section





Horse/Jockey Name Al Ash Lad Final Rank 8 Fastest Section Time (Section) Top Speed [km/h] (Section) 67.3 (1200m) Race State Finished



Ipswich QLD Professional

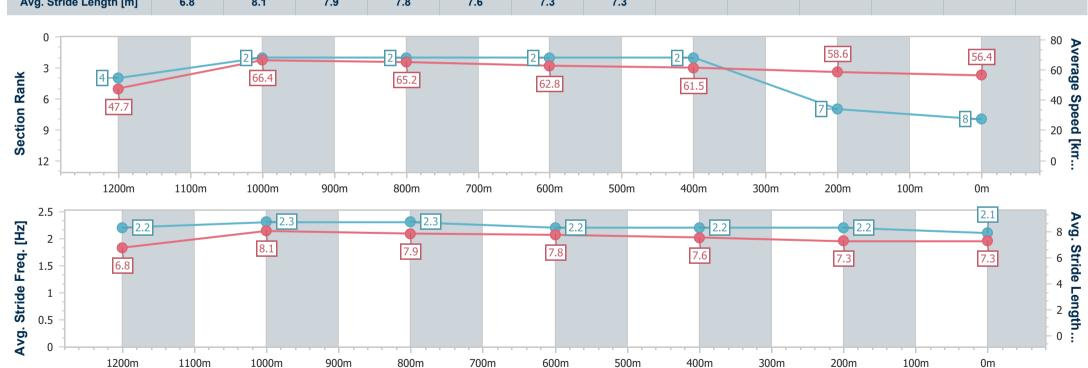
Race 6: IMPERIAL RACING Class 4 Handicap - 1350m



24 October 2024 - 16:55

Track Rating: Good 3, Weather: Overcast, Rail Position: +6m Entire

Section	Overall	1200m	1000m	800m	600m	400m	200m
Section Times	1:21.24 [8] (0:11.34)	1:09.90 [4] (0:10.84)	0:59.06 [2] (0:11.08)	0:47.98 [2] (0:11.41)	0:36.57 [2] (0:11.67)	0:24.90 [2] (0:12.17)	0:12.73 [7] (0:12.73)
Average Speed [km/h]	47.7	66.4	65.2	62.8	61.5	58.6	56.4
Top Speed [km/h]	65.0	67.3	66.9	63.6	62.8	60.6	58.0
Avg. Dist. to Rail [m]	3.9	2.8	0.9	0.5	1.4	1.2	0.6
Avg. Stride Freq. [Hz]	2.2	2.3	2.3	2.2	2.2	2.2	2.1
Avg. Stride Length [m]	6.8	8.1	7.9	7.8	7.6	7.3	7.3



Report Created: Thu 24 October 2024 17:27 GMT+10

[] Ranking at each section and finish

-:--- No data available at this section





Horse/Jockey Name Launch Pad Final Rank 9 Fastest Section Time (Section) 0:11.00 (1200m) Top Speed [km/h] (Section) 66.6 (1200m) Race State Finished



Ipswich QLD Professional

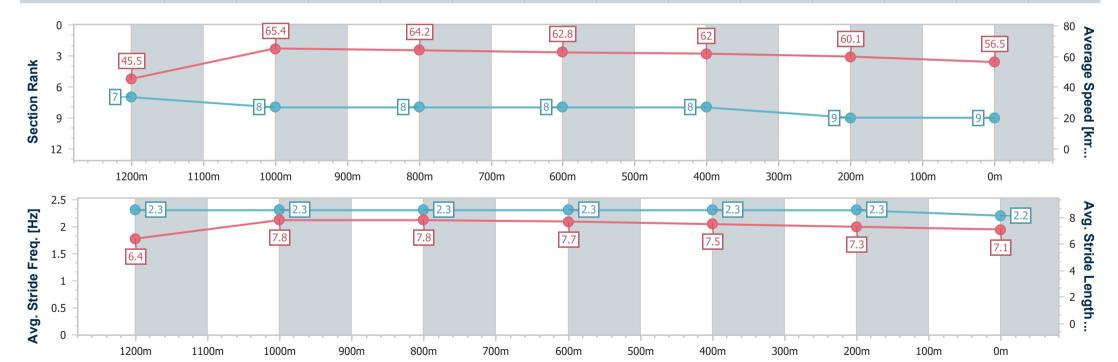
Race 6: IMPERIAL RACING Class 4 Handicap - 1350m



24 October 2024 - 16:55

Track Rating: Good 3, Weather: Overcast, Rail Position: +6m Entire

Section	Overall	1200m	1000m	800m	600m	400m	200m
Section	Overall	1200111	1000111	000111	000111	400111	200111
Section Times	1:21.61 [9] (0:11.87)	1:09.74 [7] (0:11.00)	0:58.74 [8] (0:11.16)	0:47.58 [8] (0:11.36)	0:36.22 [8] (0:11.51)	0:24.71 [8] (0:11.93)	0:12.78 [9] (0:12.78)
Average Speed [km/h]	45.5	65.4	64.2	62.8	62.0	60.1	56.5
Top Speed [km/h]	64.4	66.6	64.8	64.0	62.9	61.4	58.7
Avg. Dist. to Rail [m]	3.0	1.2	1.5	2.1	2.1	1.1	0.7
Avg. Stride Freq. [Hz]	2.3	2.3	2.3	2.3	2.3	2.3	2.2
Avg. Stride Length [m]	6.4	7.8	7.8	7.7	7.5	7.3	7.1



Report Created: Thu 24 October 2024 17:27 GMT+10

[] Ranking at each section and finish

-:--- No data available at this section





Ipswich QLD Professional

Race 7: RAY WHITE IPSWICH BM62 Handicap - 1200m





Track Rating: Good 3, Weather: Overcast, Rail Position: +6m Entire

Section Field		5				Overall 1:10.17 (0:13.57)	1000m 0:56.60 (0:10.47)	800m 0:46.13 (0:10.88)	600m 0:35.25 (0:11.38)	400m 0:23.87 (0:11.63)	200m 0:12.24 (0:12.24)		Last 600m 0:35.25	
Rank	TAB	B Horse/Jockey	Barrier	Top Speed [km/h]	Fastest Section							Margin		Distance Travelled [m]
1	2	ZELGARIA	8	69.2	0:10.68	1:10.17 [1]	0:56.19 [8]	0:45.51 [8]	0:34.46 [7]	0:22.99 [7]	0:11.72 [3]	1:10.17	0:34.46	
		Courtney Bellamy		1000m	1000m	(0:13.98)	(0:10.68)	(0:11.05)	(0:11.47)	(0:11.27)	(0:11.72)			
2	3	TWYFORD	3	70.0	0:10.39	1:10.34 [2]	0:56.67 [3]	0:46.28 [2]	0:35.42 [1]	0:24.04 [1]	0:12.41 [1]	1.03L	0:35.42	-2
		Landan Sykes		1000m	1000m	(0:13.67)	(0:10.39)	(0:10.86)	(0:11.38)	(0:11.63)	(0:12.41)			
3	7	TOBA	2	67.0	0:10.96	1:10.55 [3]	0:56.24 [9]	0:45.28 [9]	0:34.23 [9]	0:22.95 [9]	0:11.60 [9]	2.28L	0:34.23	+3
		Boris Thornton		1000m	1000m	(0:14.31)	(0:10.96)	(0:11.05)	(0:11.28)	(0:11.35)	(0:11.60)			
4	11	TO WISH	1	68.8	0:10.62	1:10.64 [4]	0:56.95 [5]	0:46.33 [4]	0:35.45 [3]	0:24.03 [3]	0:12.47 [2]	2.8L	0:35.45	-1
		Angela Jones		1000m	1000m	(0:13.69)	(0:10.62)	(0:10.88)	(0:11.42)	(0:11.56)	(0:12.47)			
5	15	HI JULES	9	68.0	0:10.84	1:10.71 [5]	0:56.91 [7]	0:46.07 [7]	0:34.99 [8]	0:23.52 [8]	0:12.05 [6]	3.23L	0:34.99	+4
		Samantha Collett		1000m	1000m	(0:13.80)	(0:10.84)	(0:11.08)	(0:11.47)	(0:11.47)	(0:12.05)			
6	17	CHISUM	5	68.8	0:10.70	1:10.74 [6]	0:57.00 [6]	0:46.30 [6]	0:35.26 [6]	0:23.77 [5]	0:12.17 [5]	3.37L	0:35.26	+0
		Justin Stanley		1000m	1000m	(0:13.74)	(0:10.70)	(0:11.04)	(0:11.49)	(0:11.60)	(0:12.17)			
7	9	DUNTROON LASS	7	69.9	0:10.47	1:10.97 [7]	0:57.40 [1]	0:46.93 [1]	0:36.01 [2]	0:24.45 [2]	0:12.51 [4]	4.72L	0:36.01	+3
		Rob Thorburn		1000m	1000m	(0:13.57)	(0:10.47)	(0:10.92)	(0:11.56)	(0:11.94)	(0:12.51)			
8	14	PACIFIC PIRATE	10	68.8	0:11.00	1:11.06 [8]	0:56.69 [10]	0:45.69 [10]	0:34.25 [10]	0:22.57 [10]	0:11.05 [10]	5.28L	0:34.25	+1
		Robbie Dolan		200m	1000m	(0:14.37)	(0:11.00)	(0:11.44)	(0:11.68)	(0:11.52)	(0:11.05)			
9	4	ANARCHY	6	69.3	0:10.66	1:11.13 [9]	0:57.47 [2]	0:46.81 [5]	0:35.65 [5]	0:24.14 [6]	0:12.38 [7]	5.66L	0:35.65	+5
		Andrew Mallyon		1000m	1000m	(0:13.66)	(0:10.66)	(0:11.16)	(0:11.51)	(0:11.76)	(0:12.38)			
10	6	HELL AND BACK	4	69.9	0:10.55	1:11.74 [10]	0:58.07 [4]	0:47.52 [3]	0:36.53 [4]	0:24.95 [4]	0:12.82 [8]	9.29L	0:36.53	+2
		Emily Lang		1000m	1000m	(0:13.67)	(0:10.55)	(0:10.99)	(0:11.58)	(0:12.13)	(0:12.82)			

Scratched: Brocky (#1), Gerrymander (#13), Dear Prudence (#12), Prince Of Sooview (#5), Hakatere (#16), Dream Lantern (#8), Sultry Siren (#10)

DNT

Report Created: Thu 24 October 2024 18:10 GMT+ (Note: Timing is based on position data)

[] Ranking at each section and finish No data available at this section

NA No data available SCN Saddle cloth number DNF Did not finish Did not track



Horse/Jockey Name Final Rank Fastest Section Time (Section) Top Speed [km/h] (Section) Race State Zelgaria 1 69.2 (1000m) Finished



Ipswich QLD Professional

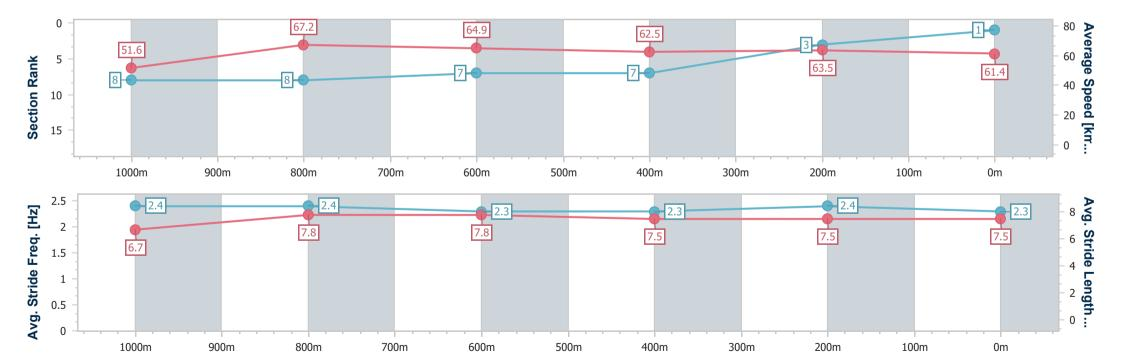
Race 7: RAY WHITE IPSWICH BM62 Handicap - 1200m



24 October 2024 - 17:30

Track Rating: Good 3, Weather: Overcast, Rail Position: +6m Entire

Section	Overall	1000m	800m	600m	400m	200m			
Section Times	1:10.17 [1] (0:13.98)	0:56.19 [8] (0:10.68)	0:45.51 [8] (0:11.05)	0:34.46 [7] (0:11.47)	0:22.99 [7] (0:11.27)	0:11.72 [3] (0:11.72)			
Average Speed [km/h]	51.6	67.2	64.9	62.5	63.5	61.4			
Top Speed [km/h]	68.7	69.2	65.4	64.3	64.4	63.6			
Avg. Dist. to Rail [m]	6.9	0.7	1.3	1.6	0.7	0.6			
Avg. Stride Freq. [Hz]	2.4	2.4	2.3	2.3	2.4	2.3			
Avg. Stride Length [m]	6.7	7.8	7.8	7.5	7.5	7.5			



Report Created: Thu 24 October 2024 18:10 GMT+10

[] Ranking at each section and finish

-:--- No data available at this section





Horse/Jockey Name Twyford Final Rank 2 Fastest Section Time (Section) 0:10.39 (1000m) Top Speed [km/h] (Section) 70.0 (1000m) Race State Finished



Ipswich QLD Professional

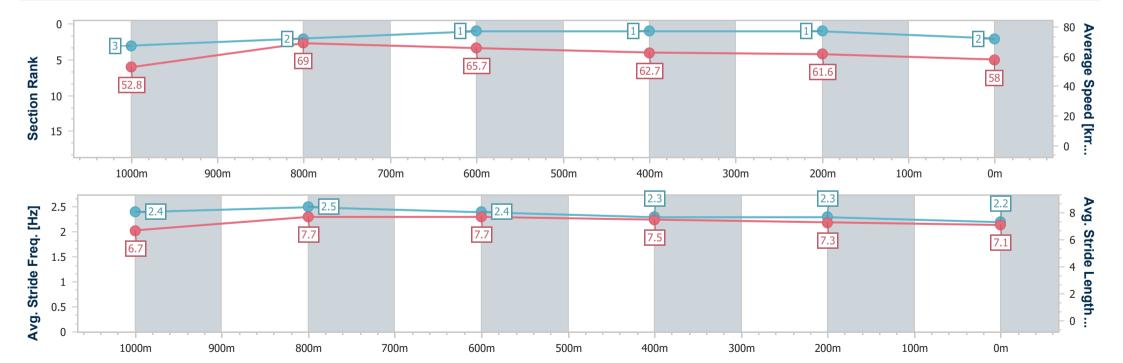
Race 7: RAY WHITE IPSWICH BM62 Handicap - 1200m



24 October 2024 - 17:30

Track Rating: Good 3, Weather: Overcast, Rail Position: +6m Entire

Section	Overall	1000m	800m	600m	400m	200m
Section Times	1:10.34 [2] (0:13.67)	0:56.67 [3] (0:10.39)	0:46.28 [2] (0:10.86)	0:35.42 [1] (0:11.38)	0:24.04 [1] (0:11.63)	0:12.41 [1] (0:12.41)
Average Speed [km/h]	52.8	69.0	65.7	62.7	61.6	58.0
Top Speed [km/h]	68.3	70.0	68.2	63.8	62.8	60.2
Avg. Dist. to Rail [m]	2.6	1.5	1.9	1.3	1.8	1.7
Avg. Stride Freq. [Hz]	2.4	2.5	2.4	2.3	2.3	2.2
Avg. Stride Length [m]	6.7	7.7	7.7	7.5	7.3	7.1



Report Created: Thu 24 October 2024 18:10 GMT+10

[] Ranking at each section and finish

-:--- No data available at this section





Horse/Jockey Name Final Rank Fastest Section Time (Section) Top Speed [km/h] (Section) Race State Toba 3 67.0 (1000m) Finished



Ipswich QLD Professional

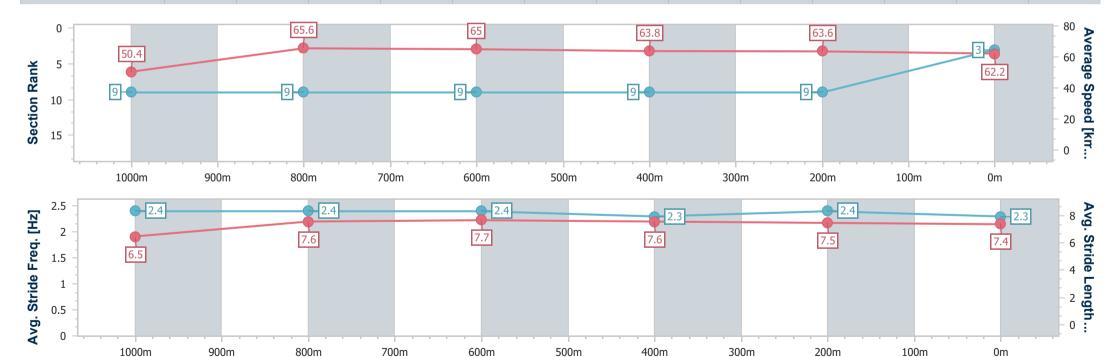
Race 7: RAY WHITE IPSWICH BM62 Handicap - 1200m



24 October 2024 - 17:30

Track Rating: Good 3, Weather: Overcast, Rail Position: +6m Entire

Section	Overall	1000m	800m	600m	400m	200m
Section Times	1:10.55 [3] (0:14.31)	0:56.24 [9] (0:10.96)	0:45.28 [9] (0:11.05)	0:34.23 [9] (0:11.28)	0:22.95 [9] (0:11.35)	0:11.60 [9] (0:11.60)
Average Speed [km/h]	50.4	65.6	65.0	63.8	63.6	62.2
Top Speed [km/h]	64.5	67.0	66.6	65.2	64.2	63.8
Avg. Dist. to Rail [m]	1.5	0.2	0.7	0.7	1.6	7.6
Avg. Stride Freq. [Hz]	2.4	2.4	2.4	2.3	2.4	2.3
Avg. Stride Length [m]	6.5	7.6	7.7	7.6	7.5	7.4



Report Created: Thu 24 October 2024 18:10 GMT+10

[] Ranking at each section and finish

-:--- No data available at this section





Horse/Jockey Name To Wish Final Rank 4 Fastest Section Time (Section) Top Speed [km/h] (Section) Race State To Wish 6 68.8 (1000m) Finished



Ipswich QLD Professional

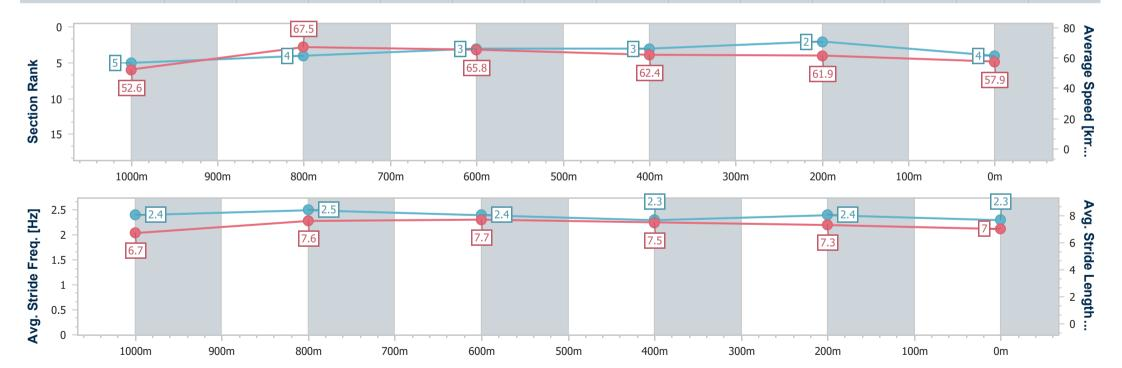
Race 7: RAY WHITE IPSWICH BM62 Handicap - 1200m



24 October 2024 - 17:30

Track Rating: Good 3, Weather: Overcast, Rail Position: +6m Entire

Section	Overall	1000m	800m	600m	400m	200m			
Section Times	1:10.64 [4] (0:13.69)	0:56.95 [5] (0:10.62)	0:46.33 [4] (0:10.88)	0:35.45 [3] (0:11.42)	0:24.03 [3] (0:11.56)	0:12.47 [2] (0:12.47)			
Average Speed [km/h]	52.6	67.5	65.8	62.4	61.9	57.9			
Top Speed [km/h]	68.5	68.8	66.5	63.6	62.9	60.8			
Avg. Dist. to Rail [m]	1.1	0.8	1.9	2.2	0.9	0.4			
Avg. Stride Freq. [Hz]	2.4	2.5	2.4	2.3	2.4	2.3			
Avg. Stride Length [m]	6.7	7.6	7.7	7.5	7.3	7.0			



Report Created: Thu 24 October 2024 18:10 GMT+10

[] Ranking at each section and finish

-:--- No data available at this section





Horse/Jockey Name Final Rank Fastest Section Time (Section) Top Speed [km/h] (Section) Race State Hi Jules 5 0:10.84 (1000m) Finished



Ipswich QLD Professional

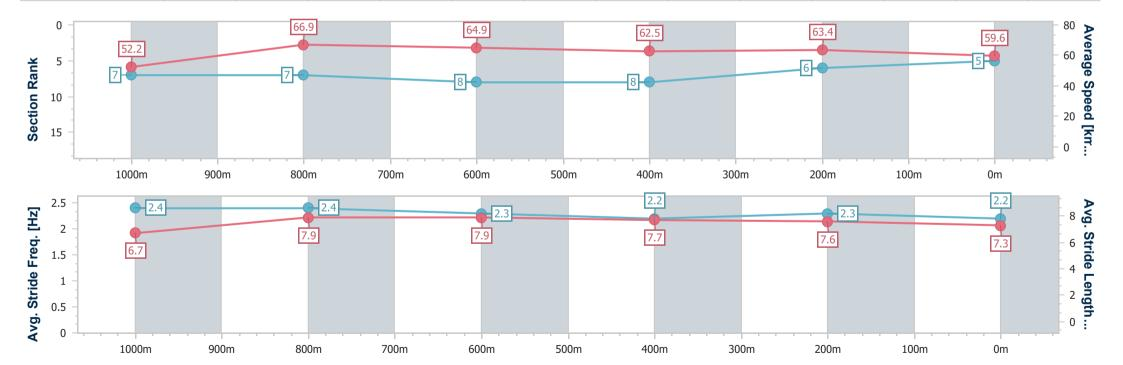
Race 7: RAY WHITE IPSWICH BM62 Handicap - 1200m



24 October 2024 - 17:30

Track Rating: Good 3, Weather: Overcast, Rail Position: +6m Entire

Section	Overall	1000m	800m	600m	400m	200m		
Section Times	1:10.71 [5] (0:13.80)	0:56.91 [7] (0:10.84)	0:46.07 [7] (0:11.08)	0:34.99 [8] (0:11.47)	0:23.52 [8] (0:11.47)	0:12.05 [6] (0:12.05)		
Average Speed [km/h]	52.2	66.9	64.9	62.5	63.4	59.6		
Top Speed [km/h]	66.1	68.0	65.5	64.1	63.5	62.9		
Avg. Dist. to Rail [m]	10.1	3.1	0.7	0.8	2.8	6.2		
Avg. Stride Freq. [Hz]	2.4	2.4	2.3	2.2	2.3	2.2		
Avg. Stride Length [m]	6.7	7.9	7.9	7.7	7.6	7.3		



Report Created: Thu 24 October 2024 18:10 GMT+10

[] Ranking at each section and finish

-:--- No data available at this section





Horse/Jockey Name Chisum Final Rank 6 Fastest Section Time (Section) Top Speed [km/h] (Section) Race State Chisum 6 68.8 (1000m) Finished



Ipswich QLD Professional

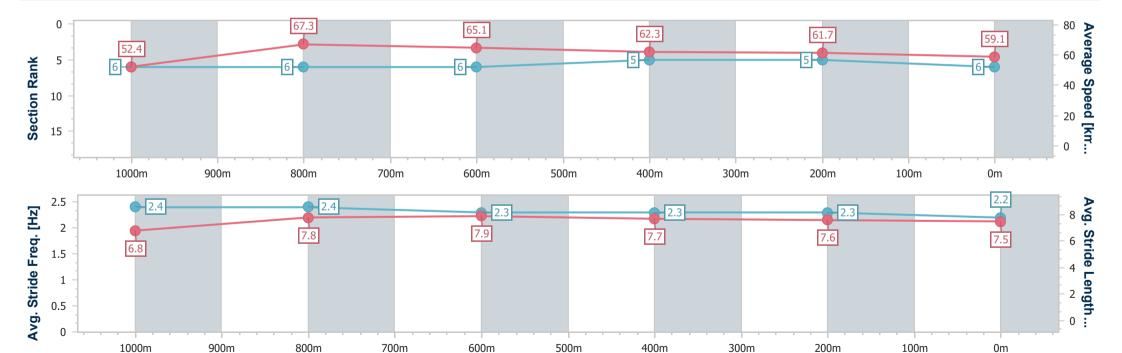
Race 7: RAY WHITE IPSWICH BM62 Handicap - 1200m



24 October 2024 - 17:30

Track Rating: Good 3, Weather: Overcast, Rail Position: +6m Entire

Section	Overall	1000m	800m	600m	400m	200m
Section Times	1:10.74 [6] (0:13.74)	0:57.00 [6] (0:10.70)	0:46.30 [6] (0:11.04)	0:35.26 [6] (0:11.49)	0:23.77 [5] (0:11.60)	0:12.17 [5] (0:12.17)
Average Speed [km/h]	52.4	67.3	65.1	62.3	61.7	59.1
Top Speed [km/h]	67.1	68.8	65.8	64.6	62.3	61.6
Avg. Dist. to Rail [m]	4.4	1.0	0.9	1.4	1.7	1.9
Avg. Stride Freq. [Hz]	2.4	2.4	2.3	2.3	2.3	2.2
Avg. Stride Length [m]	6.8	7.8	7.9	7.7	7.6	7.5



Report Created: Thu 24 October 2024 18:10 GMT+10

[] Ranking at each section and finish

-:--- No data available at this section





Horse/Jockey Name Duntroon Lass Final Rank 7 Fastest Section Time (Section) Top Speed [km/h] (Section) 69.9 (1000m) Race State Finished



Ipswich QLD Professional

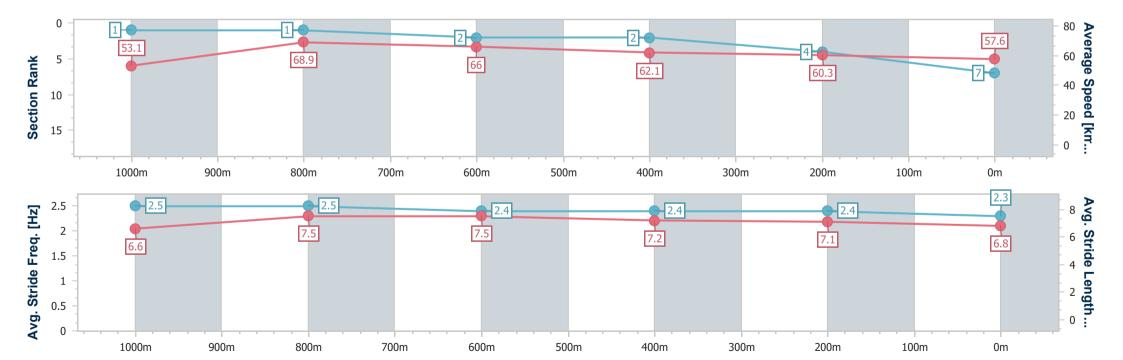
Race 7: RAY WHITE IPSWICH BM62 Handicap - 1200m



24 October 2024 - 17:30

Track Rating: Good 3, Weather: Overcast, Rail Position: +6m Entire

Section	Overall	1000m	800m	600m	400m	200m
Section Times	1:10.97 [7] (0:13.57)	0:57.40 [1] (0:10.47)	0:46.93 [1] (0:10.92)	0:36.01 [2] (0:11.56)	0:24.45 [2] (0:11.94)	0:12.51 [4] (0:12.51)
Average Speed [km/h]	53.1	68.9	66.0	62.1	60.3	57.6
Top Speed [km/h]	68.0	69.9	67.8	64.0	61.2	59.2
Avg. Dist. to Rail [m]	8.4	2.7	1.0	0.8	1.2	3.7
Avg. Stride Freq. [Hz]	2.5	2.5	2.4	2.4	2.4	2.3
Avg. Stride Length [m]	6.6	7.5	7.5	7.2	7.1	6.8



Report Created: Thu 24 October 2024 18:10 GMT+10

[] Ranking at each section and finish

-:--- No data available at this section





Horse/Jockey Name **Pacific Pirate Final Rank** 8 **Fastest Section Time (Section)** 0:11.00 (1000m) Top Speed [km/h] (Section) 68.8 (200m) Race State Finished



Ipswich QLD Professional

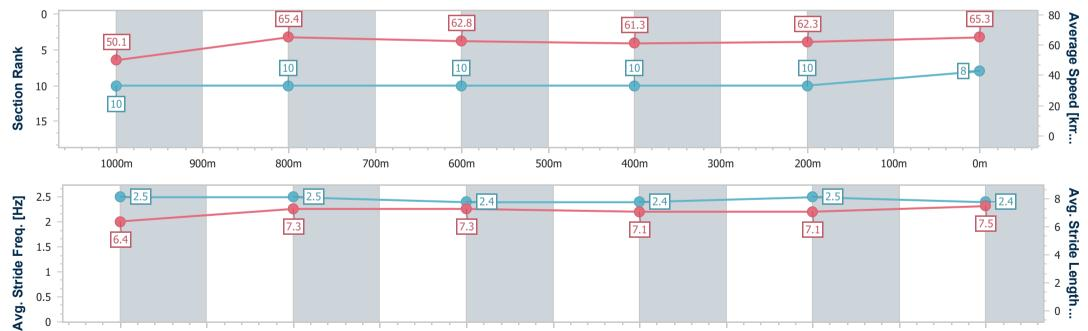
Race 7: RAY WHITE IPSWICH BM62 Handicap - 1200m



24 October 2024 - 17:30

Track Rating: Good 3, Weather: Overcast, Rail Position: +6m Entire

Section	Overall	1000m	800m	600m	400m	200m			
Section Times	1:11.06 [8] (0:14.37)	0:56.69 [10] (0:11.00)	0:45.69 [10] (0:11.44)	0:34.25 [10] (0:11.68)	0:22.57 [10] (0:11.52)	0:11.05 [10] (0:11.05)			
Average Speed [km/h]	50.1	65.4	62.8	61.3	62.3	65.3			
Top Speed [km/h]	68.7	68.7	65.7	64.5	63.6	68.8			
Avg. Dist. to Rail [m]	5.9	0.8	1.0	1.4	0.5	0.3			
Avg. Stride Freq. [Hz]	2.5	2.5	2.4	2.4	2.5	2.4			
Avg. Stride Length [m]	6.4	7.3	7.3	7.1	7.1	7.5			



500m

400m

300m

200m

Report Created: Thu 24 October 2024 18:10 GMT+10

900m

800m

700m

600m

[] Ranking at each section and finish

No data available at this section -0----

1000m

No data available NA

0



0m

100m



Horse/Jockey Name Anarchy Final Rank 9 Fastest Section Time (Section) Top Speed [km/h] (Section) Race State Anarchy 69 61000m Finished



Ipswich QLD Professional

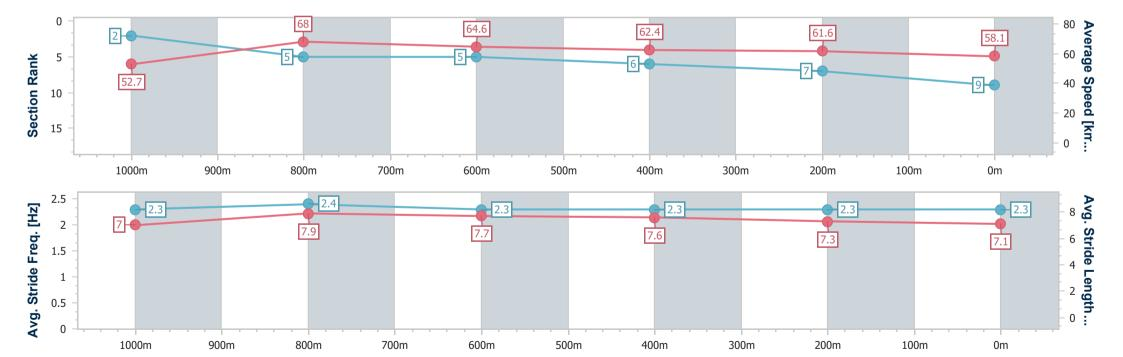
Race 7: RAY WHITE IPSWICH BM62 Handicap - 1200m



24 October 2024 - 17:30

Track Rating: Good 3, Weather: Overcast, Rail Position: +6m Entire

Section	Overall	1000m	800m	600m	400m	200m		
Section Times	1:11.13 [9] (0:13.66)	0:57.47 [2] (0:10.66)	0:46.81 [5] (0:11.16)	0:35.65 [5] (0:11.51)	0:24.14 [6] (0:11.76)	0:12.38 [7] (0:12.38)		
Average Speed [km/h]	52.7	68.0	64.6	62.4	61.6	58.1		
Top Speed [km/h]	68.9	69.3	66.3	64.0	62.1	61.3		
Avg. Dist. to Rail [m]	5.9	2.0	0.7	0.3	1.4	4.8		
Avg. Stride Freq. [Hz]	2.3	2.4	2.3	2.3	2.3	2.3		
Avg. Stride Length [m]	7.0	7.9	7.7	7.6	7.3	7.1		



Report Created: Thu 24 October 2024 18:10 GMT+10

[] Ranking at each section and finish

-:--- No data available at this section







Ipswich QLD Professional

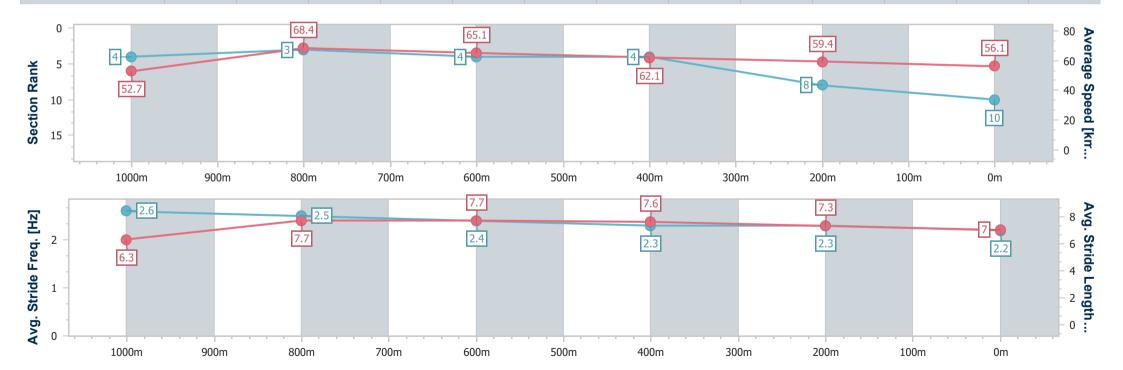
Race 7: RAY WHITE IPSWICH BM62 Handicap - 1200m



24 October 2024 - 17:30

Track Rating: Good 3, Weather: Overcast, Rail Position: +6m Entire

Section	Overall	1000m	800m	600m	400m	200m
Section Times	1:11.74 [10] (0:13.67)	0:58.07 [4] (0:10.55)	0:47.52 [3] (0:10.99)	0:36.53 [4] (0:11.58)	0:24.95 [4] (0:12.13)	0:12.82 [8] (0:12.82)
Average Speed [km/h]	52.7	68.4	65.1	62.1	59.4	56.1
Top Speed [km/h]	69.8	69.9	66.1	64.5	61.0	58.1
Avg. Dist. to Rail [m]	4.1	1.1	0.7	0.5	0.7	1.3
Avg. Stride Freq. [Hz]	2.6	2.5	2.4	2.3	2.3	2.2
Avg. Stride Length [m]	6.3	7.7	7.7	7.6	7.3	7.0



Report Created: Thu 24 October 2024 18:10 GMT+10

[] Ranking at each section and finish

-:--- No data available at this section

