

# **Rockhampton QLD Professional**

# Race 3: GREAT NORTHERN OPEN Handicap - 1400m



19 October 2024 - 14:12

Track Rating: Soft 5, Weather: Fine, Rail Position: +5.5m Entire

Section Field		s				Overall 1:22.20 (0:13.20)	1200m 1:09.00 (0:11.41)	1000m 0:57.59 (0:11.94)	800m 0:45.65 (0:11.59)	600m 0:34.06 (0:10.94)	400m 0:23.12 (0:11.08)	Last 600m 0:34.06	
Rank	TAE	B Horse/Jockey	Barrier	Top Speed [km/h]	Fastest Section								Distance Travelled [m]
1	4	KATHY'S BEAU	4	67.4	0:10.94	1:22.20 [1]	1:09.00 [1]	0:57.59 [1]	0:45.65 [1]	0:34.06 [1]	0:23.12 [1]	0:34.06	
		Justin Stanley		600m	600m	(0:13.20)	(0:11.41)	(0:11.94)	(0:11.59)	(0:10.94)	(0:11.08)		
2	1	LETMELETGO	1	67.4	0:10.78	1:23.03 [2]	1:09.69 [2]	0:58.23 [2]	0:46.29 [2]	0:34.71 [2]	0:23.93 [2]	0:34.71	+5
		Ashley Butler		600m	600m	(0:13.34)	(0:11.46)	(0:11.94)	(0:11.58)	(0:10.78)	(0:11.33)		
3	6	DOLLAR DOLLAR	2	66.4	0:11.12	1:23.70 [3]	1:09.79 [4]	0:58.27 [4]	0:46.19 [4]	0:34.63 [4]	0:23.51 [4]	0:34.63	+4
		Adam Sewell		400m	600m	(0:13.91)	(0:11.52)	(0:12.08)	(0:11.56)	(0:11.12)	(0:11.18)		
4	2	BERING SEA	3	64.9	0:11.33	1:23.95 [4]	1:10.33 [3]	0:58.76 [3]	0:46.82 [3]	0:35.19 [3]	0:23.86 [3]	0:35.19	-1
		Tasha Chambers		600m	600m	(0:13.62)	(0:11.57)	(0:11.94)	(0:11.63)	(0:11.33)	(0:11.52)		

Scratched: Shamedy (#3), Barney Rabble (#7), Greek Star (#5)





Section

# **Rockhampton QLD Professional**

## Race 3: GREAT NORTHERN OPEN Handicap - 1400m



Last 600m

0:34.63

0:35.19

-1

19 October 2024 - 14:12

Track Rating: Soft 5, Weather: Fine, Rail Position: +5.5m Entire

200m

0:12.33 [3]

(0:12.33)

0:12.34 [4]

(0:12.34)

Field		3				0:12.04 (0:12.04)			0:34	
Rank	TAB	Horse/Jockey	Barrier	Top Speed [km/h]	Fastest Section		Margin			Distance Travelled [m]
1	4	KATHY'S BEAU	4	67.4	0:10.94	0:12.04 [1]	1:22.20		0:34	06
		Justin Stanley		600m	600m	(0:12.04)				
2	1	LETMELETGO	1	67.4	0:10.78	0:12.60 [2]	4.88L		0:34	71 +5
		Ashley Butler		600m	600m	(0:12.60)				

8.84L

10.31L

Scratched: Shamedy (#3), Barney Rabble (#7), Greek Star (#5)

6 DOLLAR DOLLAR

Tasha Chambers

Adam Sewell

2 BERING SEA

Report Created: Sat 19 October 2024 14:59 GMT+1 (Note: Timing is based on position data)

66.4

400m

64.9

600m

2

3

0:11.12

600m

0:11.33

600m

[] Ranking at each section and finish:---- No data available at this sectionNA No data available

SCN Saddle cloth number
DNF Did not finish
DNT Did not track





# Horse/Jockey Name Final Rank Fastest Section Time (Section) Top Speed [km/h] (Section) Race State Kathy's Beau 0:10.94 (600m) 67.4 (600m) Finished



### **Rockhampton QLD Professional**

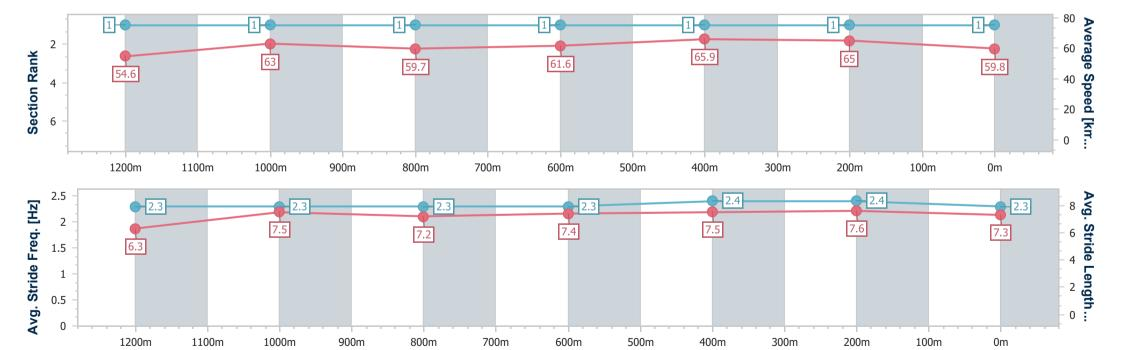
### Race 3: GREAT NORTHERN OPEN Handicap - 1400m



19 October 2024 - 14:12

Track Rating: Soft 5, Weather: Fine, Rail Position: +5.5m Entire

Section	Overall	1200m	1000m	800m	600m	400m	200m	
Section Times	1:22.20 [1] (0:13.20)	1:09.00 [1] (0:11.41)	0:57.59 [1] (0:11.94)	0:45.65 [1] (0:11.59)	0:34.06 [1] (0:10.94)	0:23.12 [1] (0:11.08)	0:12.04 [1] (0:12.04)	
Average Speed [km/h]	54.6	63.0	59.7	61.6	65.9	65.0	59.8	
Top Speed [km/h]	64.9	64.9	61.7	64.7	67.4	67.2	63.2	
Avg. Dist. to Rail [m]	1.8	1.2	1.9	0.9	1.9	1.9	1.7	
Avg. Stride Freq. [Hz]	2.3	2.3	2.3	2.3	2.4	2.4	2.3	
Avg. Stride Length [m]	6.3	7.5	7.2	7.4	7.5	7.6	7.3	



Report Created: Sat 19 October 2024 14:59 GMT+10

[] Ranking at each section and finish

-:--- No data available at this section

NA No data available





# Horse/Jockey Name Letmeletgo Final Rank 2 Fastest Section Time (Section) Top Speed [km/h] (Section) Race State Letmeletgo 0:10.78 (600m) Finished



### Rockhampton QLD Professional

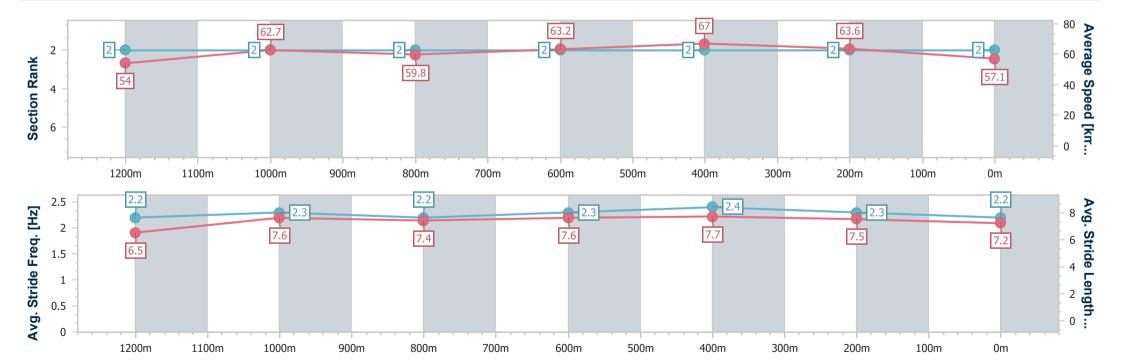
## Race 3: GREAT NORTHERN OPEN Handicap - 1400m



19 October 2024 - 14:12

Track Rating: Soft 5, Weather: Fine, Rail Position: +5.5m Entire

Section	Overall	1200m	1000m	800m	600m	400m	200m
Section Times	1:23.03 [2] (0:13.34)	1:09.69 [2] (0:11.46)	0:58.23 [2] (0:11.94)	0:46.29 [2] (0:11.58)	0:34.71 [2] (0:10.78)	0:23.93 [2] (0:11.33)	0:12.60 [2] (0:12.60)
Average Speed [km/h]	54.0	62.7	59.8	63.2	67.0	63.6	57.1
Top Speed [km/h]	64.1	64.3	61.6	67.2	67.4	66.5	60.8
Avg. Dist. to Rail [m]	1.5	1.4	1.0	1.8	3.2	3.1	3.3
Avg. Stride Freq. [Hz]	2.2	2.3	2.2	2.3	2.4	2.3	2.2
Avg. Stride Length [m]	6.5	7.6	7.4	7.6	7.7	7.5	7.2



Report Created: Sat 19 October 2024 14:59 GMT+10

[] Ranking at each section and finish

-:--- No data available at this section

NA No data available



Page 4/6



# Horse/Jockey Name Final Rank Fastest Section Time (Section) Top Speed [km/h] (Section) Race State Dollar Dollar 0:11.12 (600m) 66.4 (400m) Finished



### Rockhampton QLD Professional

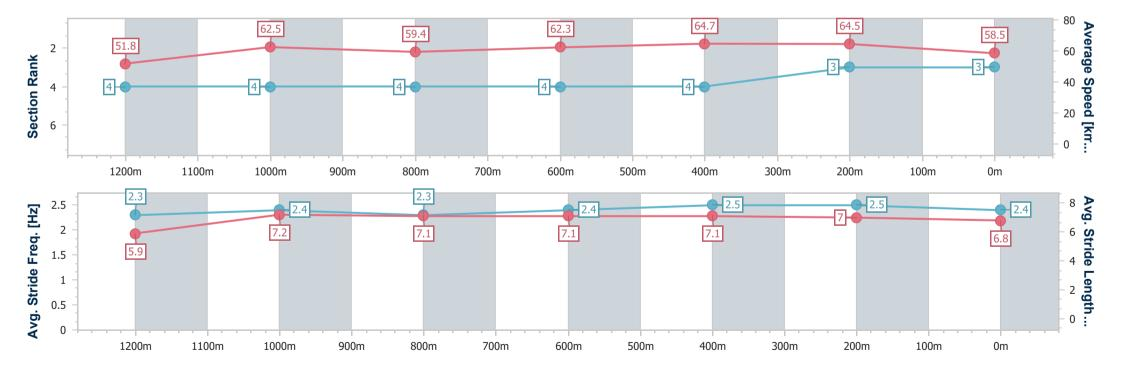
## Race 3: GREAT NORTHERN OPEN Handicap - 1400m



19 October 2024 - 14:12

Track Rating: Soft 5, Weather: Fine, Rail Position: +5.5m Entire

Section	Overall	1200m	1000m	800m	600m	400m	200m	
Section Times	1:23.70 [3] (0:13.91)	1:09.79 [4] (0:11.52)	0:58.27 [4] (0:12.08)	0:46.19 [4] (0:11.56)	0:34.63 [4] (0:11.12)	0:23.51 [4] (0:11.18)	0:12.33 [3] (0:12.33)	
Average Speed [km/h]	51.8	62.5	59.4	62.3	64.7	64.5	58.5	
Top Speed [km/h]	62.6	64.4	63.0	64.2	65.7	66.4	62.3	
Avg. Dist. to Rail [m]	1.0	0.7	0.2	0.3	3.0	5.2	5.5	
Avg. Stride Freq. [Hz]	2.3	2.4	2.3	2.4	2.5	2.5	2.4	
Avg. Stride Length [m]	5.9	7.2	7.1	7.1	7.1	7.0	6.8	



Report Created: Sat 19 October 2024 14:59 GMT+10

[] Ranking at each section and finish

-:--- No data available at this section

NA No data available





# Horse/Jockey Name Final Rank Fastest Section Time (Section) Top Speed [km/h] (Section) Race State Bering Sea 4 64.9 (600m) Finished



### Rockhampton QLD Professional

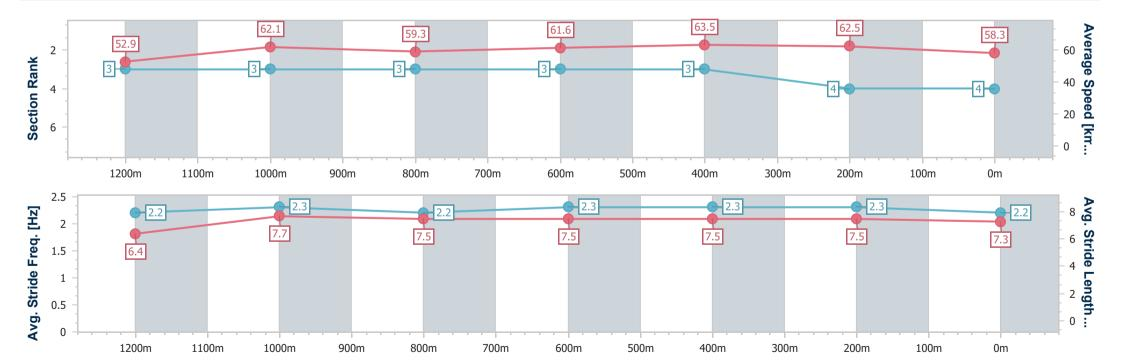
## Race 3: GREAT NORTHERN OPEN Handicap - 1400m



19 October 2024 - 14:12

Track Rating: Soft 5, Weather: Fine, Rail Position: +5.5m Entire

Section	Overall	1200m	1000m	800m	600m	400m	200m
Section Times	1:23.95 [4] (0:13.62)	1:10.33 [3] (0:11.57)	0:58.76 [3] (0:11.94)	0:46.82 [3] (0:11.63)	0:35.19 [3] (0:11.33)	0:23.86 [3] (0:11.52)	0:12.34 [4] (0:12.34)
Average Speed [km/h]	52.9	62.1	59.3	61.6	63.5	62.5	58.3
Top Speed [km/h]	62.9	63.4	61.7	62.9	64.9	63.9	60.7
Avg. Dist. to Rail [m]	1.2	1.7	2.4	1.0	0.8	0.9	1.4
Avg. Stride Freq. [Hz]	2.2	2.3	2.2	2.3	2.3	2.3	2.2
Avg. Stride Length [m]	6.4	7.7	7.5	7.5	7.5	7.5	7.3



Report Created: Sat 19 October 2024 14:59 GMT+10

[] Ranking at each section and finish

-:--- No data available at this section

NA No data available



Page 6/6