

Race 3: Ladbrokes Blackbook Maiden Plate - 1400m



13 October 2024 - 13:45

Track Rating: Good 4, Weather: Fine, Rail Position: +5.5m W/Post-1000m, +2.5m Remainder

Section Field		5				Overall 1:23.56 (0:14.33)	1200m 1:09.23 (0:10.60)	1000m 0:58.63 (0:11.08)	800m 0:47.55 (0:11.39)	600m 0:36.16 (0:12.03)	400m 0:24.13 (0:11.89)	Last 600m 0:36.16	
Rank	TAE	3 Horse/Jockey	Barrier	Top Speed [km/h]	Fastest Section								Distance Travelled [m]
1	3	KEEP ON RUNNING	1	68.1	0:10.71	1:23.56 [1]	1:08.96 [5]	0:58.25 [4]	0:47.09 [4]	0:35.70 [4]	0:23.95 [4]	0:35.70	
		Justin Stanley		1200m	1200m	(0:14.60)	(0:10.71)	(0:11.16)	(0:11.39)	(0:11.75)	(0:11.86)		
2	5	LOOMING ONE	11	69.3	0:10.64	1:23.61 [2]	1:09.28 [1]	0:58.64 [2]	0:47.43 [2]	0:36.12 [2]	0:24.18 [1]	0:36.12	+1
		Lacey Morrison		Overall	1200m	(0:14.33)	(0:10.64)	(0:11.21)	(0:11.31)	(0:11.94)	(0:11.89)		
3	7	TYMON	6	68.8	0:10.63	1:23.75 [3]	1:08.73 [11]	0:58.10 [8]	0:47.01 [6]	0:35.73 [6]	0:24.05 [5]	0:35.73	+1
		Scott Sheargold		1200m	1200m	(0:15.02)	(0:10.63)	(0:11.09)	(0:11.28)	(0:11.68)	(0:11.85)		
4	2	FIGHTING EDGE	10	66.1	0:10.94	1:23.99 [4]	1:09.39 [5]	0:58.45 [7]	0:47.21 [7]	0:35.91 [7]	0:24.18 [6]	0:35.91	+10
		Chelsea Jokic		1200m	1200m	(0:14.60)	(0:10.94)	(0:11.24)	(0:11.30)	(0:11.73)	(0:11.85)		
5	10	MISS FARSTAR	8	67.5	0:10.81	1:24.14 [5]	1:09.50 [7]	0:58.69 [5]	0:47.42 [5]	0:36.21 [5]	0:24.28 [7]	0:36.21	+6
		Denicious Smith		1200m	1200m	(0:14.64)	(0:10.81)	(0:11.27)	(0:11.21)	(0:11.93)	(0:11.88)		
6	9	BRAMBLE	2	67.1	0:10.79	1:24.17 [6]	1:09.74 [3]	0:58.95 [3]	0:47.87 [3]	0:36.56 [3]	0:24.63 [2]	0:36.56	+6
		Ryan Wiggins		1200m	1200m	(0:14.43)	(0:10.79)	(0:11.08)	(0:11.31)	(0:11.93)	(0:12.10)		
7	4	KINGS CASTLE	5	66.4	0:10.96	1:24.42 [7]	1:09.52 [10]	0:58.56 [11]	0:47.26 [10]	0:36.07 [9]	0:24.34 [8]	0:36.07	+9
		Graham Kliese		1200m	1200m	(0:14.90)	(0:10.96)	(0:11.30)	(0:11.19)	(0:11.73)	(0:11.95)		
8	6	TWILIGHT STEPS	9	66.6	0:10.96	1:24.52 [8]	1:09.65 [9]	0:58.69 [10]	0:47.20 [11]	0:35.84 [11]	0:24.33 [11]	0:35.84	+5
		Adam Sewell		1200m	1200m	(0:14.87)	(0:10.96)	(0:11.49)	(0:11.36)	(0:11.51)	(0:11.72)		
9	1	ARIK LAD	4	66.5	0:10.97	1:24.69 [9]	1:09.91 [8]	0:58.94 [9]	0:47.66 [9]	0:36.27 [10]	0:24.61 [9]	0:36.27	+6
		Jackson Murphy		1200m	1200m	(0:14.78)	(0:10.97)	(0:11.28)	(0:11.39)	(0:11.66)	(0:11.94)		
10	11	SHIHO	7	68.5	0:10.56	1:25.76 [10]	1:11.39 [2]	1:00.83 [1]	0:49.75 [1]	0:38.36 [1]	0:26.19 [3]	0:38.36	+6
		Nathan Day		1200m	1200m	(0:14.37)	(0:10.56)	(0:11.08)	(0:11.39)	(0:12.17)	(0:12.46)		

Report Created: Sun 13 October 2024 14:03 GMT+ (Note: Timing is based on position data)

[] Ranking at each section and finish .:-..- No data available at this section

No data available

NA

SCN Saddle cloth number
DNF Did not finish
DNT Did not track





Race 3: Ladbrokes Blackbook Maiden Plate - 1400m



13 October 2024 - 13:45

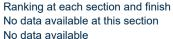
Track Rating: Good 4, Weather: Fine, Rail Position: +5.5m W/Post-1000m, +2.5m Remainder

Section Field		5				Overall 1:23.56 (0:14.33)	1200m 1:09.23 (0:10.60)	1000m 0:58.63 (0:11.08)	800m 0:47.55 (0:11.39)	600m 0:36.16 (0:12.03)	400m 0:24.13 (0:11.89)	Last 600m 0:36.16	
Rank	TAE	3 Horse/Jockey	Barrier	Top Speed [km/h]	Fastest Section								Distance Travelled [m]
11	8	BOGAN PRINCESS	3	66.6	0:10.95	1:26.25 [11]	1:11.66 [4]	1:00.71 [6]	0:49.45 [8]	0:37.97 [8]	0:26.07 [10]	0:37.97	+6
		Nathan Thomas		1200m	1200m	(0:14.59)	(0:10.95)	(0:11.26)	(0:11.48)	(0:11.90)	(0:12.13)		





NA



SCN Saddle cloth number
DNF Did not finish
DNT Did not track





Race 3: Ladbrokes Blackbook Maiden Plate - 1400m



13 October 2024 - 13:45

Track Rating: Good 4, Weather: Fine, Rail Position: +5.5m W/Post-1000m, +2.5m Remainder

 Section
 200m
 Last 600m

 Field Times
 0:12.24 (0:12.24)
 0:36.16

						,				
Rank	TAB	Horse/Jockey	Barrier	Top Speed [km/h]	Fastest Section		Margin			Distance Travelled [m]
1	3	KEEP ON RUNNING	1	68.1	0:10.71	0:12.09 [2]	1:23.56	0:	:35.70	
		Justin Stanley		1200m	1200m	(0:12.09)				
2	5	LOOMING ONE	11	69.3	0:10.64	0:12.29 [1]	0.26L	0:	:36.12	+1
		Lacey Morrison		Overall	1200m	(0:12.29)				
3	7	TYMON	6	68.8	0:10.63	0:12.20 [3]	1.1L	0:	:35.73	+1
		Scott Sheargold		1200m	1200m	(0:12.20)				
4	2	FIGHTING EDGE	10	66.1	0:10.94	0:12.33 [5]	2.49L	0:	:35.91	+10
		Chelsea Jokic		1200m	1200m	(0:12.33)				
5	10	MISS FARSTAR	8	67.5	0:10.81	0:12.40 [6]	3.42L	0:	:36.21	+6
		Denicious Smith		1200m	1200m	(0:12.40)				
6	9	BRAMBLE	2	67.1	0:10.79	0:12.53 [4]	3.59L	0:	:36.56	+6
		Ryan Wiggins		1200m	1200m	(0:12.53)				
7	4	KINGS CASTLE	5	66.4	0:10.96	0:12.39 [10]	5.04L	0:	:36.07	+9
		Graham Kliese		1200m	1200m	(0:12.39)				
8	6	TWILIGHT STEPS	9	66.6	0:10.96	0:12.61 [7]	5.63L	0:	:35.84	+5
		Adam Sewell		1200m	1200m	(0:12.61)				
9	1	ARIK LAD	4	66.5	0:10.97	0:12.67 [8]	6.63L	0:	:36.27	+6
		Jackson Murphy		1200m	1200m	(0:12.67)				
10	11	SHIHO	7	68.5	0:10.56	0:13.73 [9]	12.9L	0:	:38.36	+6
		Nathan Day		1200m	1200m	(0:13.73)				

Report Created: Sun 13 October 2024 14:03 GMT+ (Note: Timing is based on position data)

[] Ranking at each section and finish .:-.- No data available at this section

No data available

NA

SCN Saddle cloth number
DNF Did not finish
DNT Did not track





Race 3: Ladbrokes Blackbook Maiden Plate - 1400m



13 October 2024 - 13:45

Track Rating: Good 4, Weather: Fine, Rail Position: +5.5m W/Post-1000m, +2.5m Remainder

Section 200m Last 600m **Field Times** 0:12.24 0:36.16 (0:12.24)

Rank	TAE	B Horse/Jockey	Barrier	Top Speed [km/h]	Fastest Section		Margin			Distance ravelled [m]
11	8	BOGAN PRINCESS	3	66.6	0:10.95	0:13.94 [11]	15.82L	0:37	7.97	+6
		Nathan Thomas		1200m	1200m	(0:13.94)				





SCN Saddle cloth number DNF Did not finish DNT Did not track





Horse/Jockey Name Final Rank Fastest Section Time (Section) Top Speed [km/h] (Section) Race State Keep On Running 0:10.71 (1200m) 68.1 (1200m) Finished



Townsville QLD Professional

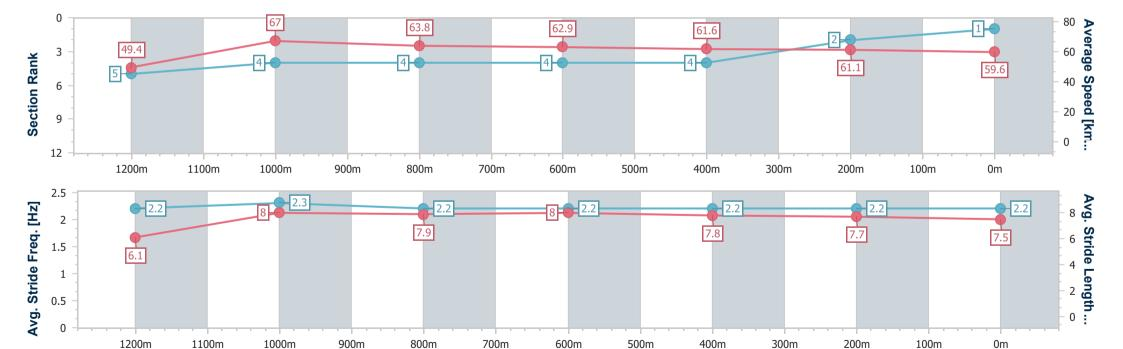
Race 3: Ladbrokes Blackbook Maiden Plate - 1400m



13 October 2024 - 13:45

Track Rating: Good 4, Weather: Fine, Rail Position: +5.5m W/Post-1000m, +2.5m Remainder

Section	Overall	1200m	1000m	800m	600m	400m	200m
Section Times	1:23.56 [1] (0:14.60)	1:08.96 [5] (0:10.71)	0:58.25 [4] (0:11.16)	0:47.09 [4] (0:11.39)	0:35.70 [4] (0:11.75)	0:23.95 [4] (0:11.86)	0:12.09 [2] (0:12.09)
Average Speed [km/h]	49.4	67.0	63.8	62.9	61.6	61.1	59.6
Top Speed [km/h]	66.9	68.1	65.4	64.0	62.7	61.6	61.3
Avg. Dist. to Rail [m]	2.8	1.2	2.1	0.9	1.3	4.2	5.8
Avg. Stride Freq. [Hz]	2.2	2.3	2.2	2.2	2.2	2.2	2.2
Avg. Stride Length [m]	6.1	8.0	7.9	8.0	7.8	7.7	7.5



Report Created: Sun 13 October 2024 14:03 GMT+10

[] Ranking at each section and finish

-:--- No data available at this section

NA No data available



Page 5/15



Horse/Jockey Name Final Rank 2 Fastest Section Time (Section) Top Speed [km/h] (Section) Race State Looming One 2 0:10.64 (1200m) 69.3 (Overall) Finished



Townsville QLD Professional

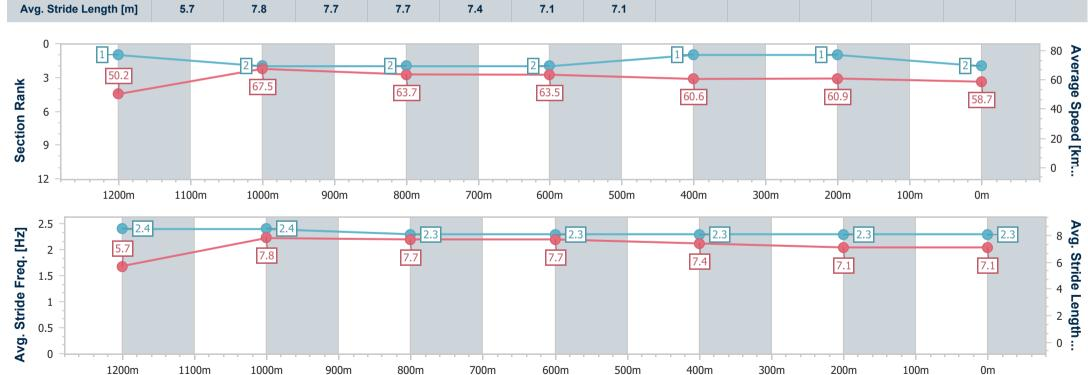
Race 3: Ladbrokes Blackbook Maiden Plate - 1400m



13 October 2024 - 13:45

Track Rating: Good 4, Weather: Fine, Rail Position: +5.5m W/Post-1000m, +2.5m Remainder

Section	Overall	1200m	1000m	800m	600m	400m	200m
Section Times	1:23.61 [2] (0:14.33)	1:09.28 [1] (0:10.64)	0:58.64 [2] (0:11.21)	0:47.43 [2] (0:11.31)	0:36.12 [2] (0:11.94)	0:24.18 [1] (0:11.89)	0:12.29 [1] (0:12.29)
Average Speed [km/h]	50.2	67.5	63.7	63.5	60.6	60.9	58.7
Top Speed [km/h]	69.3	69.1	64.5	64.2	62.2	61.4	60.2
Avg. Dist. to Rail [m]	11.0	2.1	2.0	0.8	1.4	3.2	3.8
Avg. Stride Freq. [Hz]	2.4	2.4	2.3	2.3	2.3	2.3	2.3
Avg. Stride Length [m]	5.7	7.8	7.7	7.7	7.4	7.1	7.1



Report Created: Sun 13 October 2024 14:03 GMT+10

[] Ranking at each section and finish

-:--- No data available at this section

NA No data available



Page 6/15



Horse/Jockey Name Final Rank Fastest Section Time (Section) Top Speed [km/h] (Section) Race State Tymon 0:10.63 (1200m) 68.8 (1200m) Finished



Townsville QLD Professional

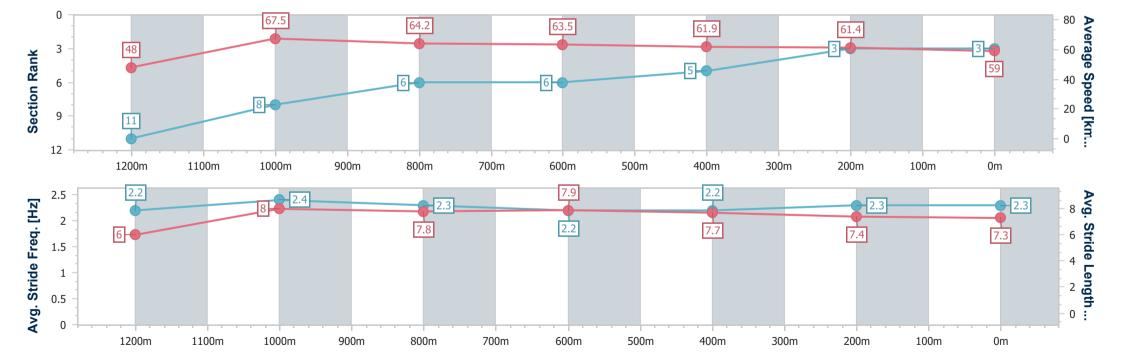
Race 3: Ladbrokes Blackbook Maiden Plate - 1400m



13 October 2024 - 13:45

Track Rating: Good 4, Weather: Fine, Rail Position: +5.5m W/Post-1000m, +2.5m Remainder

Section	Overall	1200m	1000m	800m	600m	400m	200m	
Section Times	1:23.75 [3] (0:15.02)	1:08.73 [11] (0:10.63)	0:58.10 [8] (0:11.09)	0:47.01 [6] (0:11.28)	0:35.73 [6] (0:11.68)	0:24.05 [5] (0:11.85)	0:12.20 [3] (0:12.20)	
Average Speed [km/h]	48.0	67.5	64.2	63.5	61.9	61.4	59.0	
Top Speed [km/h]	67.6	68.8	66.1	65.1	63.0	62.3	61.1	
Avg. Dist. to Rail [m]	5.1	1.1	2.1	1.1	1.4	5.5	6.3	
Avg. Stride Freq. [Hz]	2.2	2.4	2.3	2.2	2.2	2.3	2.3	
Avg. Stride Length [m]	6.0	8.0	7.8	7.9	7.7	7.4	7.3	



Report Created: Sun 13 October 2024 14:03 GMT+10

[] Ranking at each section and finish

-:--- No data available at this section

NA No data available



Page 7/15



Horse/Jockey Name Fighting Edge Final Rank 4 Fastest Section Time (Section) 0:10.94 (1200m) Top Speed [km/h] (Section) 66.1 (1200m) Race State Finished



Townsville QLD Professional

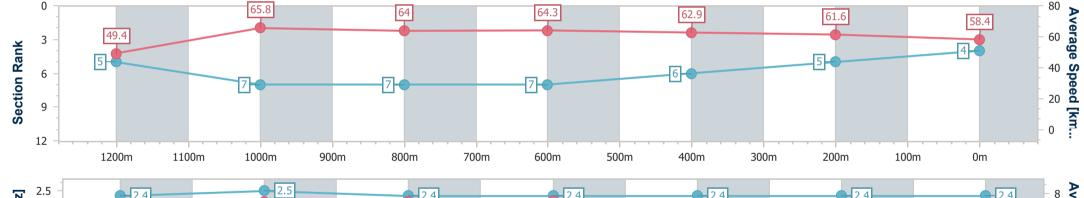
Race 3: Ladbrokes Blackbook Maiden Plate - 1400m

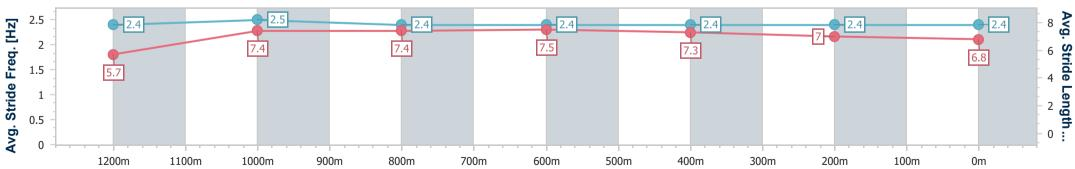


13 October 2024 - 13:45

Track Rating: Good 4, Weather: Fine, Rail Position: +5.5m W/Post-1000m, +2.5m Remainder

Section	Overall	1200m	1000m	800m	600m	400m	200m		
Section Times	1:23.99 [4] (0:14.60)	1:09.39 [5] (0:10.94)	0:58.45 [7] (0:11.24)	0:47.21 [7] (0:11.30)	0:35.91 [7] (0:11.73)	0:24.18 [6] (0:11.85)	0:12.33 [5] (0:12.33)		
Average Speed [km/h]	49.4	65.8	64.0	64.3	62.9	61.6	58.4		
Top Speed [km/h]	65.3	66.1	65.2	65.2	64.0	63.0	61.1		
Avg. Dist. to Rail [m]	9.5	2.4	0.8	1.6	4.9	7.5	7.7		
Avg. Stride Freq. [Hz]	2.4	2.5	2.4	2.4	2.4	2.4	2.4		
Avg. Stride Length [m]	5.7	7.4	7.4	7.5	7.3	7.0	6.8		
0									





Report Created: Sun 13 October 2024 14:03 GMT+10

[] Ranking at each section and finish

-:--- No data available at this section

NA No data available



Page 8/15



Horse/Jockey Name Miss Farstar Final Rank 5 Fastest Section Time (Section) 0:10.81 (1200m) Top Speed [km/h] (Section) 67.5 (1200m) Race State Finished



Townsville QLD Professional

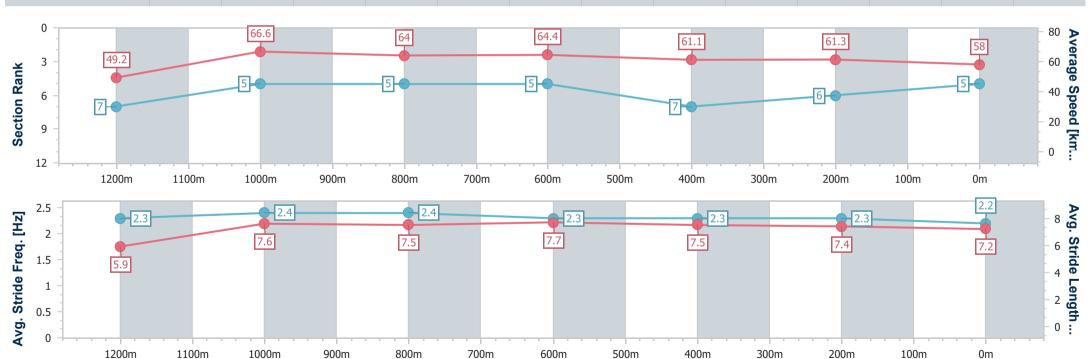
Race 3: Ladbrokes Blackbook Maiden Plate - 1400m



13 October 2024 - 13:45

Track Rating: Good 4, Weather: Fine, Rail Position: +5.5m W/Post-1000m, +2.5m Remainder

Section	Overall	1200m	1000m	800m	600m	400m	200m	
Section Times	1:24.14 [5] (0:14.64)	1:09.50 [7] (0:10.81)	0:58.69 [5] (0:11.27)	0:47.42 [5] (0:11.21)	0:36.21 [5] (0:11.93)	0:24.28 [7] (0:11.88)	0:12.40 [6] (0:12.40)	
Average Speed [km/h]	49.2	66.6	64.0	64.4	61.1	61.3	58.0	
Top Speed [km/h]	67.5	67.5	66.1	65.2	62.9	62.7	60.4	
Avg. Dist. to Rail [m]	7.8	1.2	1.0	0.4	2.6	6.5	6.8	
Avg. Stride Freq. [Hz]	2.3	2.4	2.4	2.3	2.3	2.3	2.2	
Avg. Stride Length [m]	5.9	7.6	7.5	7.7	7.5	7.4	7.2	



Report Created: Sun 13 October 2024 14:03 GMT+10

[] Ranking at each section and finish

-:--- No data available at this section

NA No data available



Page 9/15



Horse/Jockey Name Final Rank 6 Fastest Section Time (Section) Top Speed [km/h] (Section) Race State Bramble 6 0:10.79 (1200m) Finished



Townsville QLD Professional

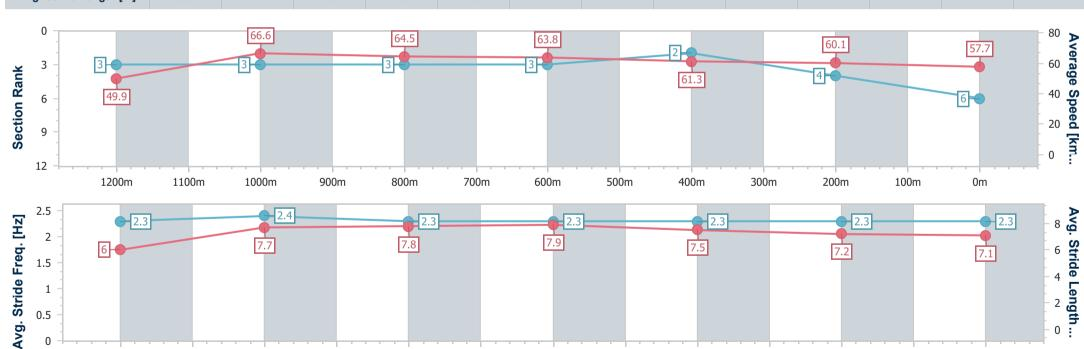
Race 3: Ladbrokes Blackbook Maiden Plate - 1400m



13 October 2024 - 13:45

Track Rating: Good 4, Weather: Fine, Rail Position: +5.5m W/Post-1000m, +2.5m Remainder

Section	Overall	1200m	1000m	800m	600m	400m	200m
Section Times	1:24.17 [6] (0:14.43)	1:09.74 [3] (0:10.79)	0:58.95 [3] (0:11.08)	0:47.87 [3] (0:11.31)	0:36.56 [3] (0:11.93)	0:24.63 [2] (0:12.10)	0:12.53 [4] (0:12.53)
Average Speed [km/h]	49.9	66.6	64.5	63.8	61.3	60.1	57.7
Top Speed [km/h]	66.4	67.1	65.3	64.9	62.1	61.3	59.3
Avg. Dist. to Rail [m]	3.8	1.3	1.3	0.4	3.2	5.1	5.7
Avg. Stride Freq. [Hz]	2.3	2.4	2.3	2.3	2.3	2.3	2.3
Avg. Stride Length [m]	6.0	7.7	7.8	7.9	7.5	7.2	7.1



600m

500m

400m

300m

200m

Report Created: Sun 13 October 2024 14:03 GMT+10

1100m

1000m

900m

800m

700m

[] Ranking at each section and finish

-:--- No data available at this section

1200m

NA No data available



0m

100m

Page 10/15



Horse/Jockey Name Final Rank 7 Fastest Section Time (Section) Top Speed [km/h] (Section) Race State Kings Castle 6.1200m 6.4 (1200m) Finished



Townsville QLD Professional

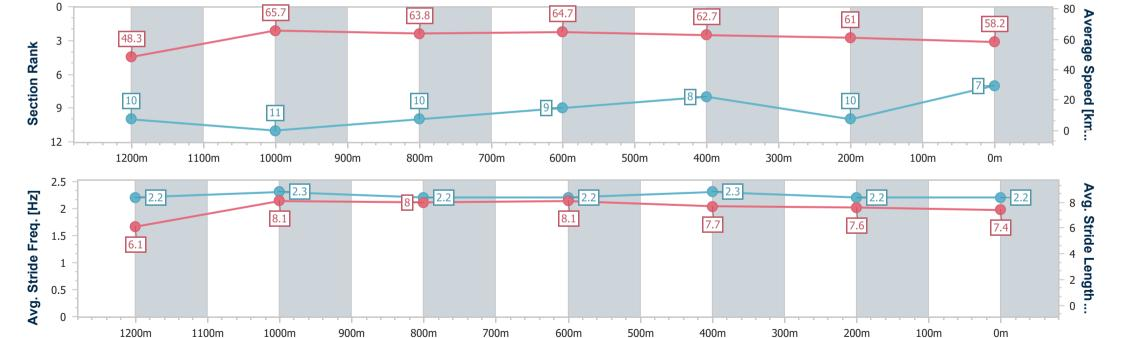
Race 3: Ladbrokes Blackbook Maiden Plate - 1400m



13 October 2024 - 13:45

Track Rating: Good 4, Weather: Fine, Rail Position: +5.5m W/Post-1000m, +2.5m Remainder

Section	Overall	1200m	1000m	800m	600m	400m	200m
Section Times	1:24.42 [7] (0:14.90)	1:09.52 [10] (0:10.96)	0:58.56 [11] (0:11.30)	0:47.26 [10] (0:11.19)	0:36.07 [9] (0:11.73)	0:24.34 [8] (0:11.95)	0:12.39 [10] (0:12.39)
Average Speed [km/h]	48.3	65.7	63.8	64.7	62.7	61.0	58.2
Top Speed [km/h]	65.7	66.4	65.5	65.6	64.5	61.8	60.2
Avg. Dist. to Rail [m]	5.9	2.1	0.5	1.1	4.6	6.9	7.6
Avg. Stride Freq. [Hz]	2.2	2.3	2.2	2.2	2.3	2.2	2.2
Avg. Stride Length [m]	6.1	8.1	8.0	8.1	7.7	7.6	7.4



Report Created: Sun 13 October 2024 14:03 GMT+10

[] Ranking at each section and finish

-:--- No data available at this section

NA No data available



Page 11/15



Horse/Jockey Name Final Rank Fastest Section Time (Section) Top Speed [km/h] (Section) Race State Twilight Steps 8 0:10.96 (1200m) 66.6 (1200m) Finished



Townsville QLD Professional

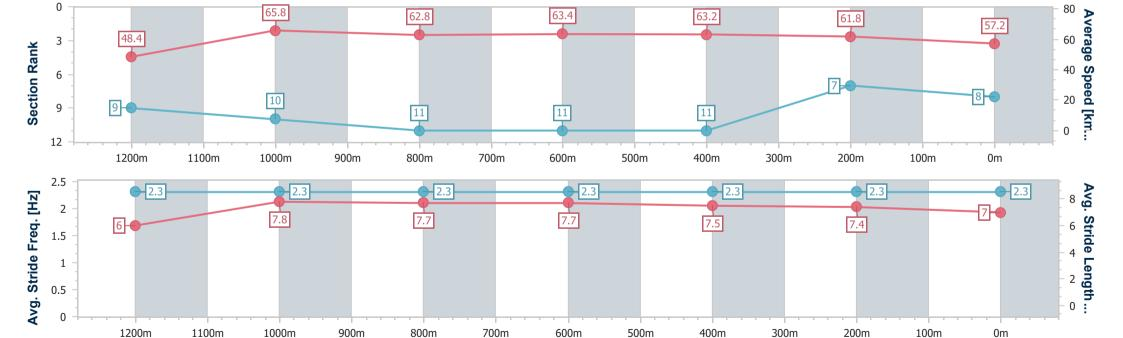
Race 3: Ladbrokes Blackbook Maiden Plate - 1400m



13 October 2024 - 13:45

Track Rating: Good 4, Weather: Fine, Rail Position: +5.5m W/Post-1000m, +2.5m Remainder

Section	Overall	1200m	1000m	800m	600m	400m	200m	
Section Times	1:24.52 [8] (0:14.87)	1:09.65 [9] (0:10.96)	0:58.69 [10] (0:11.49)	0:47.20 [11] (0:11.36)	0:35.84 [11] (0:11.51)	0:24.33 [11] (0:11.72)	0:12.61 [7] (0:12.61)	
Average Speed [km/h]	48.4	65.8	62.8	63.4	63.2	61.8	57.2	
Top Speed [km/h]	65.6	66.6	65.4	65.9	64.0	63.3	59.9	
Avg. Dist. to Rail [m]	9.2	2.8	0.7	0.4	2.0	3.5	3.9	
Avg. Stride Freq. [Hz]	2.3	2.3	2.3	2.3	2.3	2.3	2.3	
Avg. Stride Length [m]	6.0	7.8	7.7	7.7	7.5	7.4	7.0	



Report Created: Sun 13 October 2024 14:03 GMT+10

[] Ranking at each section and finish

-:--- No data available at this section

NA No data available





Horse/Jockey Name Arik Lad Final Rank 9 Fastest Section Time (Section) 0:10.97 (1200m) Top Speed [km/h] (Section) 66.5 (1200m) Race State Finished



Townsville QLD Professional

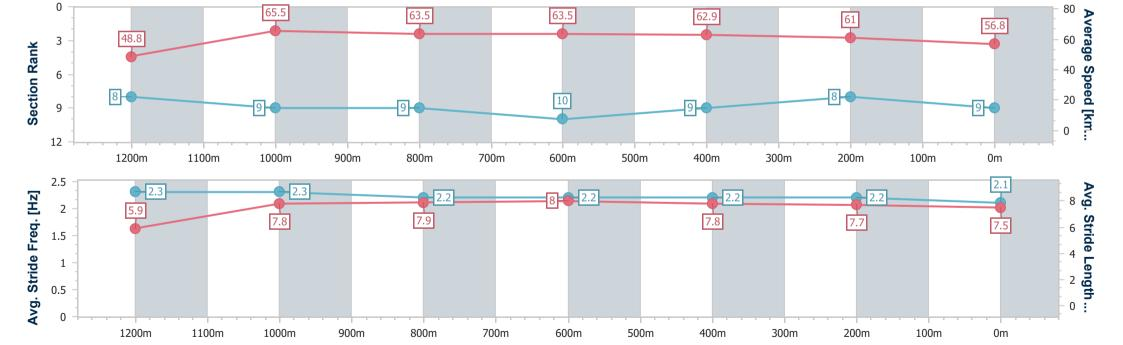
Race 3: Ladbrokes Blackbook Maiden Plate - 1400m



13 October 2024 - 13:45

Track Rating: Good 4, Weather: Fine, Rail Position: +5.5m W/Post-1000m, +2.5m Remainder

Section	Overall	1200m	1000m	800m	600m	400m	200m
Section Times	1:24.69 [9] (0:14.78)	1:09.91 [8] (0:10.97)	0:58.94 [9] (0:11.28)	0:47.66 [9] (0:11.39)	0:36.27 [10] (0:11.66)	0:24.61 [9] (0:11.94)	0:12.67 [8] (0:12.67)
Average Speed [km/h]	48.8	65.5	63.5	63.5	62.9	61.0	56.8
Top Speed [km/h]	65.9	66.5	65.2	65.3	63.6	62.3	59.8
Avg. Dist. to Rail [m]	4.4	1.2	0.9	0.6	3.9	6.1	6.2
Avg. Stride Freq. [Hz]	2.3	2.3	2.2	2.2	2.2	2.2	2.1
Avg. Stride Length [m]	5.9	7.8	7.9	8.0	7.8	7.7	7.5



Report Created: Sun 13 October 2024 14:03 GMT+10

[] Ranking at each section and finish

-:--- No data available at this section

NA No data available



Page 13/15



Horse/Jockey Name Final Rank 10 Fastest Section Time (Section) Top Speed [km/h] (Section) Race State Shiho 0:10.56 (1200m) 68.5 (1200m) Finished



Townsville QLD Professional

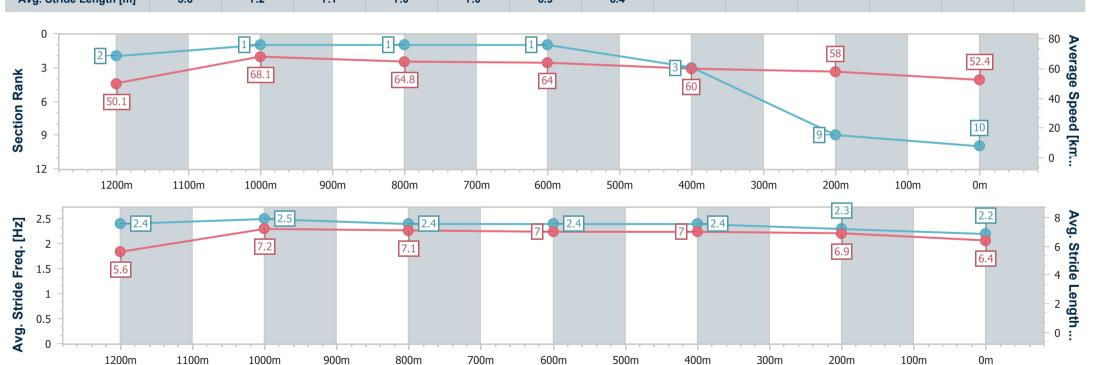
Race 3: Ladbrokes Blackbook Maiden Plate - 1400m



13 October 2024 - 13:45

Track Rating: Good 4, Weather: Fine, Rail Position: +5.5m W/Post-1000m, +2.5m Remainder

Section	Overall	1200m	1000m	800m	600m	400m	200m
Section Times	1:25.76 [10] (0:14.37)	1:11.39 [2] (0:10.56)	1:00.83 [1] (0:11.08)	0:49.75 [1] (0:11.39)	0:38.36 [1] (0:12.17)	0:26.19 [3] (0:12.46)	0:13.73 [9] (0:13.73)
Average Speed [km/h]	50.1	68.1	64.8	64.0	60.0	58.0	52.4
Top Speed [km/h]	67.1	68.5	66.4	64.9	61.4	59.0	57.1
Avg. Dist. to Rail [m]	7.5	1.6	1.1	2.2	2.8	3.1	4.6
Avg. Stride Freq. [Hz]	2.4	2.5	2.4	2.4	2.4	2.3	2.2
Avg. Stride Length [m]	5.6	7.2	7.1	7.0	7.0	6.9	6.4



Report Created: Sun 13 October 2024 14:03 GMT+10

[] Ranking at each section and finish

-:--- No data available at this section

NA No data available



Page 14/15



Horse/Jockey Name Final Rank 11 Fastest Section Time (Section) Top Speed [km/h] (Section) Race State Bogan Princess 11 0:10.95 (1200m) 66.6 (1200m) Finished



Townsville QLD Professional

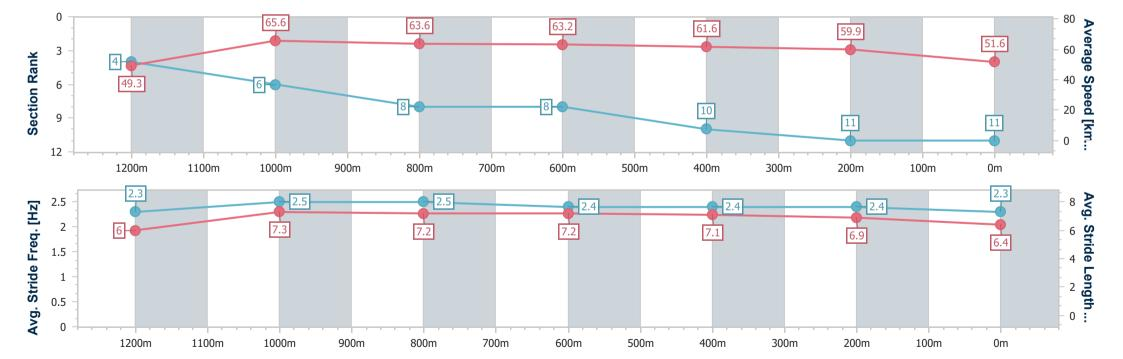
Race 3: Ladbrokes Blackbook Maiden Plate - 1400m



13 October 2024 - 13:45

Track Rating: Good 4, Weather: Fine, Rail Position: +5.5m W/Post-1000m, +2.5m Remainder

Section	Overall	1200m	1000m	800m	600m	400m	200m
Section Times	1:26.25 [11] (0:14.59)	1:11.66 [4] (0:10.95)	1:00.71 [6] (0:11.26)	0:49.45 [8] (0:11.48)	0:37.97 [8] (0:11.90)	0:26.07 [10] (0:12.13)	0:13.94 [11] (0:13.94)
Average Speed [km/h]	49.3	65.6	63.6	63.2	61.6	59.9	51.6
Top Speed [km/h]	64.5	66.6	65.4	64.8	62.8	61.3	57.7
Avg. Dist. to Rail [m]	4.2	1.4	1.2	1.3	3.8	5.4	7.0
Avg. Stride Freq. [Hz]	2.3	2.5	2.5	2.4	2.4	2.4	2.3
Avg. Stride Length [m]	6.0	7.3	7.2	7.2	7.1	6.9	6.4



Report Created: Sun 13 October 2024 14:03 GMT+10

[] Ranking at each section and finish

-:--- No data available at this section

NA No data available



Page 15/15