

Race 1: TRADELINK: PIPE DREAMS BM65 Handicap - 1100m



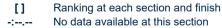
12 October 2024 - 13:09

Track Rating: Synthetic, Weather: Fine, Rail Position: True

Section Field		s				Overall 1:03.99 (0:07.45)	1000m 0:56.54 (0:10.95)	800m 0:45.59 (0:10.80)	600m 0:34.79 (0:11.03)	400m 0:23.76 (0:11.40)	200m 0:12.36 (0:12.36)		Last 600m 0:34.79	
Rank	TAE	3 Horse/Jockey	Barrier	Top Speed [km/h]	Fastest Section							Margin		Distance Travelled [m]
1	8	LES GIRLS	4	68.5	0:07.73	1:03.99 [1]	0:56.26 [2]	0:45.42 [3]	0:34.59 [3]	0:23.56 [4]	0:12.18 [4]	1:03.99	0:34.59	
		Melea Castle		1000m	Overall	(0:07.73)	(0:10.84)	(0:10.83)	(0:11.03)	(0:11.38)	(0:12.18)			
2	5	CADERAS	1	70.9	0:08.61	1:04.00 [2]	0:55.39 [6]	0:44.87 [6]	0:34.24 [6]	0:23.37 [5]	0:12.20 [3]	0.1L	0:34.24	-2
		Jace McMurray		1000m	Overall	(0:08.61)	(0:10.52)	(0:10.63)	(0:10.87)	(0:11.17)	(0:12.20)			
3	1	BULSARA	3	70.9	0:07.89	1:04.01 [3]	0:56.12 [3]	0:45.61 [1]	0:34.81 [1]	0:23.76 [2]	0:12.32 [2]	0.2L	0:34.81	+8
		Amy Graham		1000m	Overall	(0:07.89)	(0:10.51)	(0:10.80)	(0:11.05)	(0:11.44)	(0:12.32)			
4	3	SONNY DAZE	6	68.1	0:07.45	1:04.02 [4]	0:56.57 [1]	0:45.60 [2]	0:34.72 [2]	0:23.79 [1]	0:12.39 [1]	0.3L	0:34.72	-2
		Corey Sutherland		800m	Overall	(0:07.45)	(0:10.97)	(0:10.88)	(0:10.93)	(0:11.40)	(0:12.39)			
5	2	DEMITASSE	8	69.5	0:07.95	1:04.06 [5]	0:56.11 [4]	0:45.37 [4]	0:34.61 [4]	0:23.69 [3]	0:12.21 [5]	0.5L	0:34.61	+1
		Sean Cormack		1000m	Overall	(0:07.95)	(0:10.74)	(0:10.76)	(0:10.92)	(0:11.48)	(0:12.21)			
6	6	BEACHSIDE BABE	2	71.1	0:08.45	1:04.32 [6]	0:55.87 [5]	0:45.35 [5]	0:34.69 [5]	0:23.66 [6]	0:12.25 [6]	2L	0:34.69	+4
		Micheal Hellyer		1000m	Overall	(0:08.45)	(0:10.52)	(0:10.66)	(0:11.03)	(0:11.41)	(0:12.25)			

Scratched: Deep Blast (#4), King Kryptos (#7)





No data available

NA

SCN Saddle cloth number
DNF Did not finish
DNT Did not track





Horse/Jockey Name Les Girls Final Rank 1 Fastest Section Time (Section) Top Speed [km/h] (Section) Race State Les Girls 6 68.5 (1000m) Finished



Aquis Park Gold Coast Poly QLD Professional

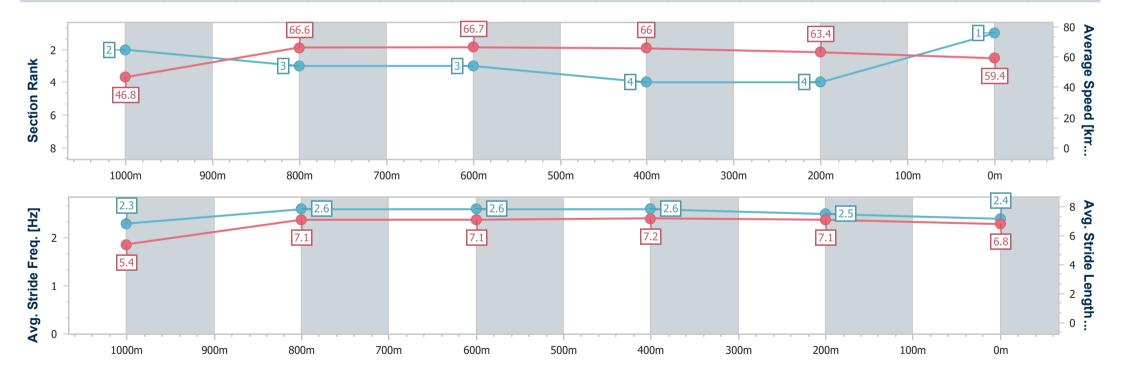
Race 1: TRADELINK: PIPE DREAMS BM65 Handicap - 1100m



12 October 2024 - 13:09

Track Rating: Synthetic, Weather: Fine, Rail Position: True

Section	Overall	1000m	800m	600m	400m	200m			
Section Times	1:03.99 [1] (0:07.73)	0:56.26 [2] (0:10.84)	0:45.42 [3] (0:10.83)	0:34.59 [3] (0:11.03)	0:23.56 [4] (0:11.38)	0:12.18 [4] (0:12.18)			
Average Speed [km/h]	46.8	66.6	66.7	66.0	63.4	59.4			
Top Speed [km/h]	64.0	68.5	68.3	68.2	64.0	61.9			
Avg. Dist. to Rail [m]	1.6	0.5	1.3	1.9	0.8	2.2			
Avg. Stride Freq. [Hz]	2.3	2.6	2.6	2.6	2.5	2.4			
Avg. Stride Length [m]	5.4	7.1	7.1	7.2	7.1	6.8			



Report Created: Sat 12 October 2024 13:38 GMT+10

[] Ranking at each section and finish

-:--- No data available at this section





Horse/Jockey Name	Caderas
Final Rank	2
Fastest Section Time (Section)	0:08.61 (Overall)
Top Speed [km/h] (Section)	70.9 (1000m)
Race State	Finished



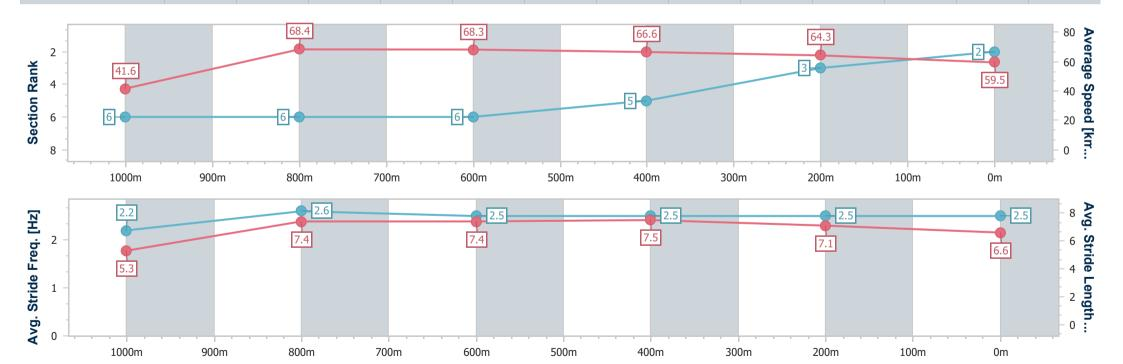
Race 1: TRADELINK: PIPE DREAMS BM65 Handicap - 1100m



12 October 2024 - 13:09

Track Rating: Synthetic, Weather: Fine, Rail Position: True

Section	Overall	1000m	800m	600m	400m	200m
Section Times	1:04.00 [2] (0:08.61)	0:55.39 [6] (0:10.52)	0:44.87 [6] (0:10.63)	0:34.24 [6] (0:10.87)	0:23.37 [5] (0:11.17)	0:12.20 [3] (0:12.20)
Average Speed [km/h]	41.6	68.4	68.3	66.6	64.3	59.5
Top Speed [km/h]	61.7	70.9	70.6	68.7	65.4	62.9
Avg. Dist. to Rail [m]	0.3	0.6	1.0	1.5	1.7	3.9
Avg. Stride Freq. [Hz]	2.2	2.6	2.5	2.5	2.5	2.5
Avg. Stride Length [m]	5.3	7.4	7.4	7.5	7.1	6.6



Report Created: Sat 12 October 2024 13:38 GMT+10

[] Ranking at each section and finish

-:--- No data available at this section





Horse/Jockey Name Final Rank Fastest Section Time (Section) Top Speed [km/h] (Section) Race State Bulsara 0:07.89 (Overall) 70.9 (1000m) Finished



Aquis Park Gold Coast Poly QLD Professional

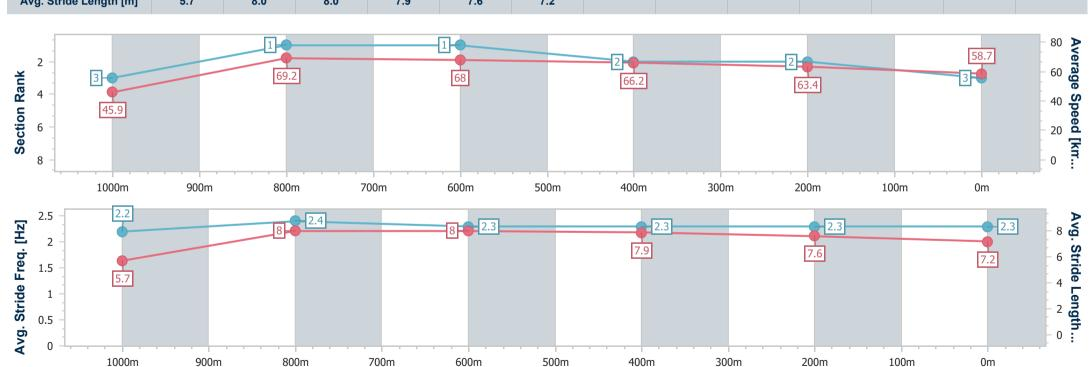
Race 1: TRADELINK: PIPE DREAMS BM65 Handicap - 1100m



12 October 2024 - 13:09

Track Rating: Synthetic, Weather: Fine, Rail Position: True

Section	Overall	1000m	800m	600m	400m	200m
Section Times	1:04.01 [3] (0:07.89)	0:56.12 [3] (0:10.51)	0:45.61 [1] (0:10.80)	0:34.81 [1] (0:11.05)	0:23.76 [2] (0:11.44)	0:12.32 [2] (0:12.32)
Average Speed [km/h]	45.9	69.2	68.0	66.2	63.4	58.7
Top Speed [km/h]	65.7	70.9	69.6	68.5	66.0	60.9
Avg. Dist. to Rail [m]	2.1	2.1	3.6	4.0	3.1	3.9
Avg. Stride Freq. [Hz]	2.2	2.4	2.3	2.3	2.3	2.3
Avg. Stride Length [m]	5.7	8.0	8.0	7.9	7.6	7.2



Report Created: Sat 12 October 2024 13:38 GMT+10

[] Ranking at each section and finish

-:--- No data available at this section





Horse/Jockey Name	Sonny Daze
Final Rank	4
Fastest Section Time (Section)	0:07.45 (Overall)
Top Speed [km/h] (Section)	68.1 (800m)
Race State	Finished



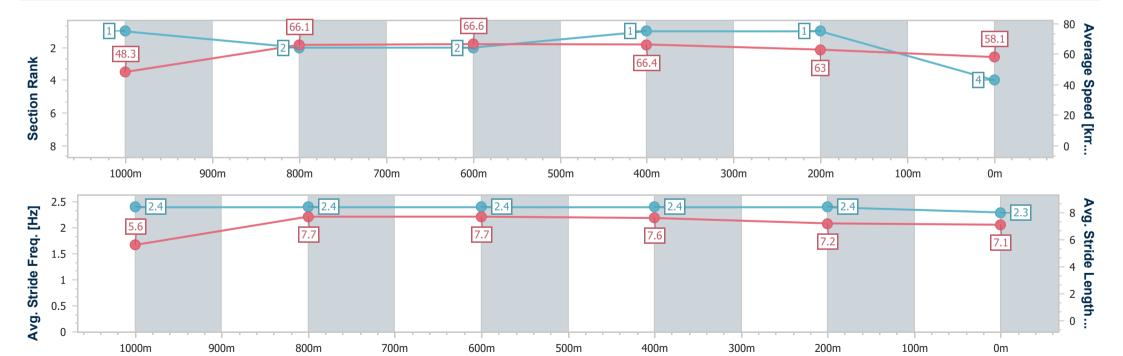
Race 1: TRADELINK: PIPE DREAMS BM65 Handicap - 1100m



12 October 2024 - 13:09

Track Rating: Synthetic, Weather: Fine, Rail Position: True

Section	Overall	1000m	800m	600m	400m	200m
Section Times	1:04.02 [4] (0:07.45)	0:56.57 [1] (0:10.97)	0:45.60 [2] (0:10.88)	0:34.72 [2] (0:10.93)	0:23.79 [1] (0:11.40)	0:12.39 [1] (0:12.39)
Average Speed [km/h]	48.3	66.1	66.6	66.4	63.0	58.1
Top Speed [km/h]	66.2	67.6	68.1	67.9	64.8	62.5
Avg. Dist. to Rail [m]	4.4	0.8	1.4	1.2	1.1	1.5
Avg. Stride Freq. [Hz]	2.4	2.4	2.4	2.4	2.4	2.3
Avg. Stride Length [m]	5.6	7.7	7.7	7.6	7.2	7.1



Report Created: Sat 12 October 2024 13:38 GMT+10

[] Ranking at each section and finish

-:--- No data available at this section





Horse/Jockey Name	Demitasse
Final Rank	5
Fastest Section Time (Section)	0:07.95 (Overall)
Top Speed [km/h] (Section)	69.5 (1000m)
Race State	Finished



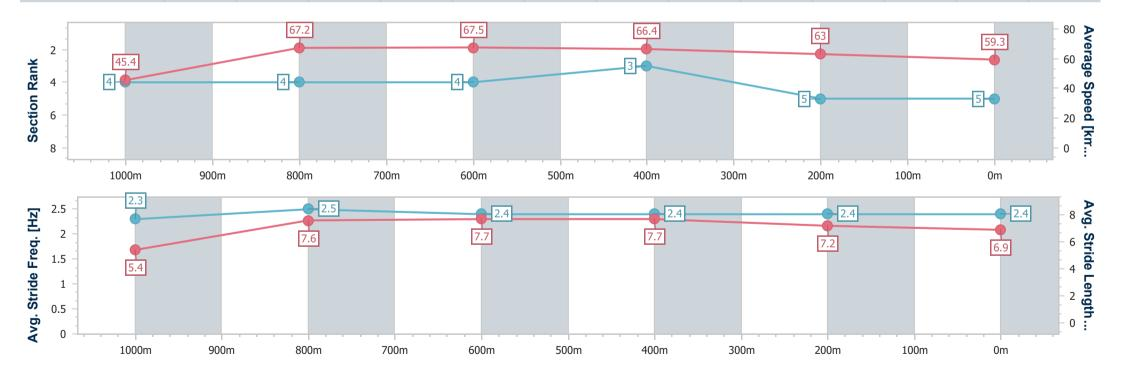
Race 1: TRADELINK: PIPE DREAMS BM65 Handicap - 1100m



12 October 2024 - 13:09

Track Rating: Synthetic, Weather: Fine, Rail Position: True

Section	Overall	1000m	800m	600m	400m	200m
Section Times	1:04.06 [5] (0:07.95)	0:56.11 [4] (0:10.74)	0:45.37 [4] (0:10.76)	0:34.61 [4] (0:10.92)	0:23.69 [3] (0:11.48)	0:12.21 [5] (0:12.21)
Average Speed [km/h]	45.4	67.2	67.5	66.4	63.0	59.3
Top Speed [km/h]	64.2	69.5	68.8	68.7	65.1	62.3
Avg. Dist. to Rail [m]	5.1	1.7	1.4	1.8	2.5	4.1
Avg. Stride Freq. [Hz]	2.3	2.5	2.4	2.4	2.4	2.4
Avg. Stride Length [m]	5.4	7.6	7.7	7.7	7.2	6.9



Report Created: Sat 12 October 2024 13:38 GMT+10

[] Ranking at each section and finish

-:--- No data available at this section





Horse/Jockey Name Final Rank Fastest Section Time (Section) Top Speed [km/h] (Section) Race State Beachside Babe 6 0:08.45 (Overall) 71.1 (1000m) Finished



Aquis Park Gold Coast Poly QLD Professional

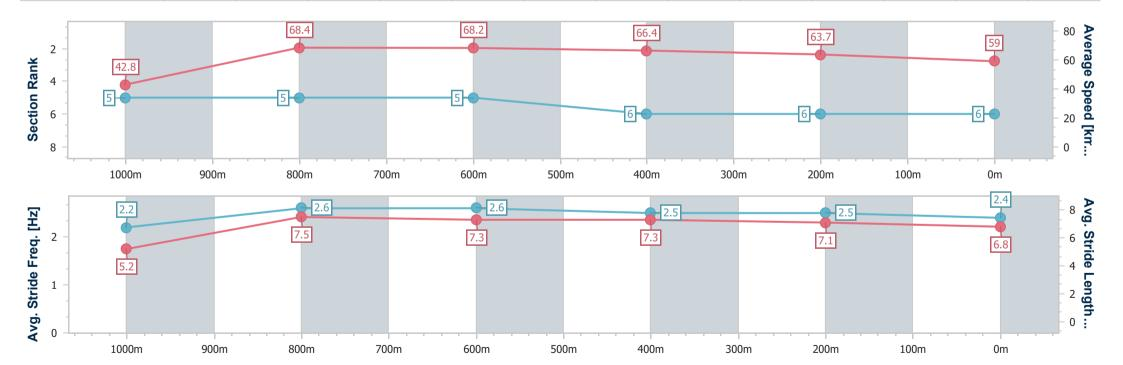
Race 1: TRADELINK: PIPE DREAMS BM65 Handicap - 1100m



12 October 2024 - 13:09

Track Rating: Synthetic, Weather: Fine, Rail Position: True

Section	Overall	1000m	800m	600m	400m	200m
Section Times	1:04.32 [6] (0:08.45)	0:55.87 [5] (0:10.52)	0:45.35 [5] (0:10.66)	0:34.69 [5] (0:11.03)	0:23.66 [6] (0:11.41)	0:12.25 [6] (0:12.25)
Average Speed [km/h]	42.8	68.4	68.2	66.4	63.7	59.0
Top Speed [km/h]	62.5	71.1	70.1	68.2	64.6	61.2
Avg. Dist. to Rail [m]	0.6	1.3	1.8	3.3	3.7	5.9
Avg. Stride Freq. [Hz]	2.2	2.6	2.6	2.5	2.5	2.4
Avg. Stride Length [m]	5.2	7.5	7.3	7.3	7.1	6.8



Report Created: Sat 12 October 2024 13:38 GMT+10

[] Ranking at each section and finish

-:--- No data available at this section

NA No data available



Page 7/7



Race 2: TRADEPEX: QUICK AS LIGHTNING Maiden Plate - 2000m



12 October 2024 - 13:44

Track Rating: Synthetic, Weather: Fine, Rail Position: True

Section Field		5				Overall 2:06.41 (0:13.88)	1800m 1:52.53 (0:11.75)	1600m 1:40.78 (0:12.55)	1400m 1:28.23 (0:13.24)	1200m 1:14.99 (0:12.97)	1000m 1:02.02 (0:13.17)	800m 0:48.85 (0:12.07)	Last 600m 0:36.78	
Rank	TAE	B Horse/Jockey	Barrier	Top Speed [km/h]	Fastest Section									Distance Travelled [m]
1	5	YA LOVE HER	2	63.7	0:11.63	2:06.41 [1]	1:52.41 [4]	1:40.78 [1]	1:28.23 [1]	1:14.99 [1]	1:02.02 [1]	0:48.85 [1]	0:36.78	
		Paul Hammersley		1800m	1800m	(0:14.00)	(0:11.63)	(0:12.55)	(0:13.24)	(0:12.97)	(0:13.17)	(0:12.07)		
2	3	SMELTER	6	63.0	0:11.88	2:07.20 [2]	1:52.85 [6]	1:40.95 [6]	1:28.20 [6]	1:14.98 [6]	1:02.02 [6]	0:49.06 [6]	0:37.10	+8
		Micheal Hellyer		600m	600m	(0:14.35)	(0:11.90)	(0:12.75)	(0:13.22)	(0:12.96)	(0:12.96)	(0:11.96)		
3	8	MIDNIGHT SEAS	8	62.4	0:11.84	2:07.25 [3]	1:53.37 [1]	1:41.44 [3]	1:28.67 [3]	1:15.53 [3]	1:02.40 [3]	0:49.24 [4]	0:37.28	-5
		Michael Murphy		800m	600m	(0:13.88)	(0:11.93)	(0:12.77)	(0:13.14)	(0:13.13)	(0:13.16)	(0:11.96)		
4	2	NOT A SINGLE DRINK	1	64.5	0:11.94	2:07.38 [4]	1:53.41 [2]	1:41.37 [4]	1:28.63 [5]	1:15.37 [5]	1:02.28 [5]	0:49.18 [7]	0:37.07	+0
		Amy Graham		Overall	600m	(0:13.97)	(0:12.04)	(0:12.74)	(0:13.26)	(0:13.09)	(0:13.10)	(0:12.11)		
5	7	HONOUR BRIGHT	3	63.0	0:11.80	2:07.59 [5]	1:53.21 [7]	1:41.41 [5]	1:28.90 [4]	1:15.70 [4]	1:02.71 [4]	0:49.54 [5]	0:37.49	+9
		Yvette Lewis		1800m	1800m	(0:14.38)	(0:11.80)	(0:12.51)	(0:13.20)	(0:12.99)	(0:13.17)	(0:12.05)		
6	6	BEAU MONDE	9	63.0	0:11.85	2:08.17 [6]	1:53.43 [9]	1:41.58 [9]	1:28.81 [9]	1:15.54 [9]	1:02.77 [8]	0:50.24 [3]	0:38.22	+7
		Jason Taylor		600m	1800m	(0:14.74)	(0:11.85)	(0:12.77)	(0:13.27)	(0:12.77)	(0:12.53)	(0:12.02)		
7	9	SAKURA MAGIC	4	63.3	0:11.88	2:08.24 [7]	1:53.65 [8]	1:41.77 [8]	1:29.01 [8]	1:15.75 [8]	1:02.80 [9]	0:49.74 [8]	0:37.66	+7
		Noriyuki Masuda		1800m	1800m	(0:14.59)	(0:11.88)	(0:12.76)	(0:13.26)	(0:12.95)	(0:13.06)	(0:12.08)		
8	4	THE MANIPULATOR	7	64.0	0:11.95	2:08.34 [8]	1:54.01 [5]	1:42.06 [7]	1:29.31 [7]	1:15.91 [7]	1:02.99 [7]	0:49.77 [9]	0:37.65	-2
		Melea Castle		Overall	1800m	(0:14.33)	(0:11.95)	(0:12.75)	(0:13.40)	(0:12.92)	(0:13.22)	(0:12.12)		
9	1	BREYTENBACH	5	63.6	0:11.82	2:08.73 [9]	1:54.75 [3]	1:42.93 [2]	1:30.26 [2]	1:17.19 [2]	1:04.03 [2]	0:50.85 [2]	0:38.76	-1
		Corey Sutherland		1800m	1800m	(0:13.98)	(0:11.82)	(0:12.67)	(0:13.07)	(0:13.16)	(0:13.18)	(0:12.09)		

Report Created: Sat 12 October 2024 14:09 GMT+1 (Note: Timing is based on position data)

[] Ranking at each section and finish .:-..- No data available at this section

NA

No data available at this sec

SCN Saddle cloth number
DNF Did not finish
DNT Did not track





Race 2: TRADEPEX: QUICK AS LIGHTNING Maiden Plate - 2000m



12 October 2024 - 13:44

Track Rating: Synthetic, Weather: Fine, Rail Position: True

Section Field						600m 0:36.78 (0:11.95)	400m 0:24.83 (0:12.55)	200m 0:12.28 (0:12.28)		Last 600n 0:36.78	1
Rank	TAB	Horse/Jockey	Barrier	Top Speed [km/h]	Fastest Section				Margin		Distance Travelled [m]
1	5	YA LOVE HER	2	63.7	0:11.63	0:36.78 [1]	0:24.83 [1]	0:12.28 [1]	2:06.41	0:36.78	
		Paul Hammersley		1800m	1800m	(0:11.95)	(0:12.55)	(0:12.28)			
2	3	SMELTER	6	63.0	0:11.88	0:37.10 [5]	0:25.22 [3]	0:12.67 [3]	4.5L	0:37.10	+8
		Micheal Hellyer		600m	600m	(0:11.88)	(0:12.55)	(0:12.67)			
3	8	MIDNIGHT SEAS	8	62.4	0:11.84	0:37.28 [3]	0:25.44 [2]	0:12.96 [2]	4.7L	0:37.28	-5
		Michael Murphy		800m	600m	(0:11.84)	(0:12.48)	(0:12.96)			
4	2	NOT A SINGLE DRINK	1	64.5	0:11.94	0:37.07 [7]	0:25.13 [6]	0:12.67 [4]	5.5L	0:37.07	+0
		Amy Graham		Overall	600m	(0:11.94)	(0:12.46)	(0:12.67)			
5	7	HONOUR BRIGHT	3	63.0	0:11.80	0:37.49 [6]	0:25.23 [7]	0:12.68 [6]	6.8L	0:37.49	+9
		Yvette Lewis		1800m	1800m	(0:12.26)	(0:12.55)	(0:12.68)			
6	6	BEAU MONDE	9	63.0	0:11.85	0:38.22 [2]	0:26.18 [4]	0:13.33 [5]	10.1L	0:38.22	+7
		Jason Taylor		600m	1800m	(0:12.04)	(0:12.85)	(0:13.33)			
7	9	SAKURA MAGIC	4	63.3	0:11.88	0:37.66 [8]	0:25.62 [8]	0:12.91 [8]	10.5L	0:37.66	+7
		Noriyuki Masuda		1800m	1800m	(0:12.04)	(0:12.71)	(0:12.91)			
8	4	THE MANIPULATOR	7	64.0	0:11.95	0:37.65 [9]	0:25.65 [9]	0:12.90 [9]	11L	0:37.65	-2
		Melea Castle		Overall	1800m	(0:12.00)	(0:12.75)	(0:12.90)			
9	1	BREYTENBACH	5	63.6	0:11.82	0:38.76 [3]	0:26.59 [5]	0:13.50 [7]	13.3L	0:38.76	-1
		Corey Sutherland		1800m	1800m	(0:12.17)	(0:13.09)	(0:13.50)			

Report Created: Sat 12 October 2024 14:09 GMT+1 (Note: Timing is based on position data)

[] Ranking at each section and finish .:-..- No data available at this section

NA

No data available at this secti
No data available

SCN Saddle cloth number
DNF Did not finish
DNT Did not track





Horse/Jockey Name	Ya Love Her
Final Rank	1
Fastest Section Time (Section)	0:11.63 (1800m)
Top Speed [km/h] (Section)	63.7 (1800m)
Race State	Finished



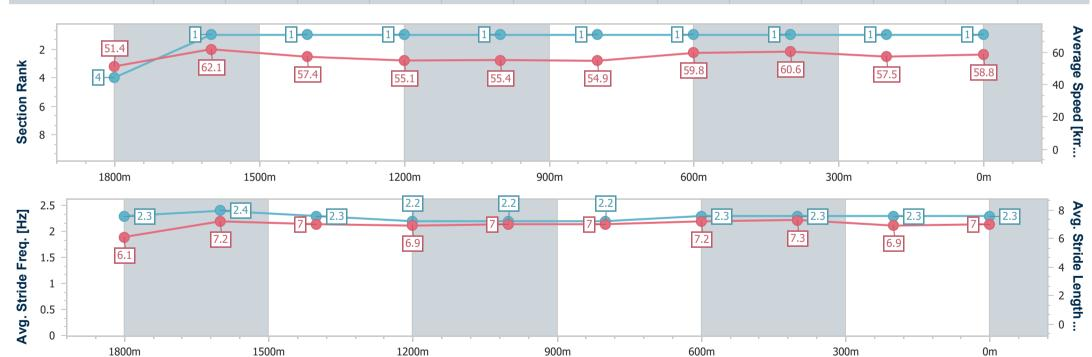
Race 2: TRADEPEX: QUICK AS LIGHTNING Maiden Plate - 2000m



12 October 2024 - 13:44

Track Rating: Synthetic, Weather: Fine, Rail Position: True

Section	Overall	1800m	1600m	1400m	1200m	1000m	800m	600m	400m	200m		
Section Times	2:06.41 [1] (0:14.00)	1:52.41 [4] (0:11.63)	1:40.78 [1] (0:12.55)	1:28.23 [1] (0:13.24)	1:14.99 [1] (0:12.97)	1:02.02 [1] (0:13.17)	0:48.85 [1] (0:12.07)	0:36.78 [1] (0:11.95)	0:24.83 [1] (0:12.55)	0:12.28 [1] (0:12.28)		
Average Speed [km/h]	51.4	62.1	57.4	55.1	55.4	54.9	59.8	60.6	57.5	58.8		
Top Speed [km/h]	63.6	63.7	59.6	56.6	56.8	55.7	61.4	62.2	59.0	59.5		
Avg. Dist. to Rail [m]	1.3	0.8	0.9	1.5	0.8	0.3	0.9	0.9	1.5	3.1		
Avg. Stride Freq. [Hz]	2.3	2.4	2.3	2.2	2.2	2.2	2.3	2.3	2.3	2.3		
Avg. Stride Length [m]	6.1	7.2	7.0	6.9	7.0	7.0	7.2	7.3	6.9	7.0		



Report Created: Sat 12 October 2024 14:09 GMT+10

[] Ranking at each section and finish

-:--- No data available at this section

NA No data available



Page 3/11



Horse/Jockey Name	Smelter
Final Rank	2
Fastest Section Time (Section)	0:11.88 (600m)
Top Speed [km/h] (Section)	63.0 (600m)
Race State	Finished



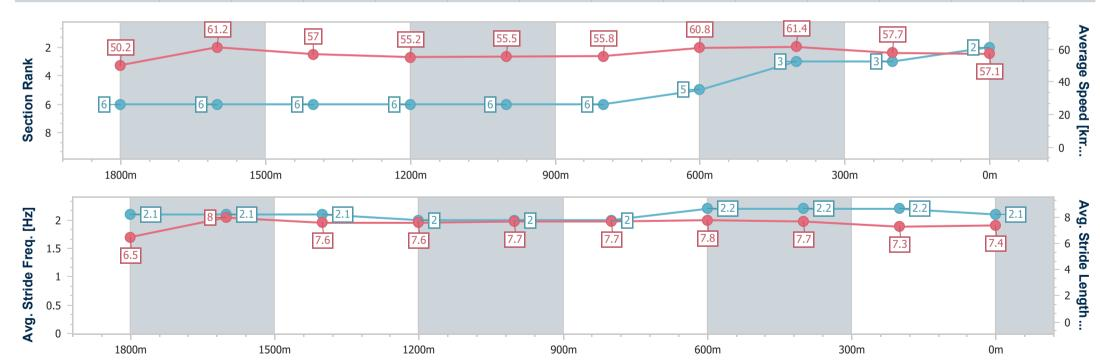
Race 2: TRADEPEX: QUICK AS LIGHTNING Maiden Plate - 2000m



12 October 2024 - 13:44

Track Rating: Synthetic, Weather: Fine, Rail Position: True

Section	Overall	1800m	1600m	1400m	1200m	1000m	800m	600m	400m	200m		
Section Times	2:07.20 [2] (0:14.35)	1:52.85 [6] (0:11.90)	1:40.95 [6] (0:12.75)	1:28.20 [6] (0:13.22)	1:14.98 [6] (0:12.96)	1:02.02 [6] (0:12.96)	0:49.06 [6] (0:11.96)	0:37.10 [5] (0:11.88)	0:25.22 [3] (0:12.55)	0:12.67 [3] (0:12.67)		
Average Speed [km/h]	50.2	61.2	57.0	55.2	55.5	55.8	60.8	61.4	57.7	57.1		
Top Speed [km/h]	62.5	62.5	58.9	57.7	56.7	59.4	62.5	63.0	59.7	57.7		
Avg. Dist. to Rail [m]	4.1	2.9	2.2	1.4	1.2	1.4	1.9	2.4	2.7	4.0		
Avg. Stride Freq. [Hz]	2.1	2.1	2.1	2.0	2.0	2.0	2.2	2.2	2.2	2.1		
Avg. Stride Length [m]	6.5	8.0	7.6	7.6	7.7	7.7	7.8	7.7	7.3	7.4		



Report Created: Sat 12 October 2024 14:09 GMT+10

[] Ranking at each section and finish

-:--- No data available at this section

NA No data available



Page 4/11



Horse/Jockey Name	Midnight Seas
Final Rank	3
Fastest Section Time (Section)	0:11.84 (600m)
Top Speed [km/h] (Section)	62.4 (800m)
Race State	Finished



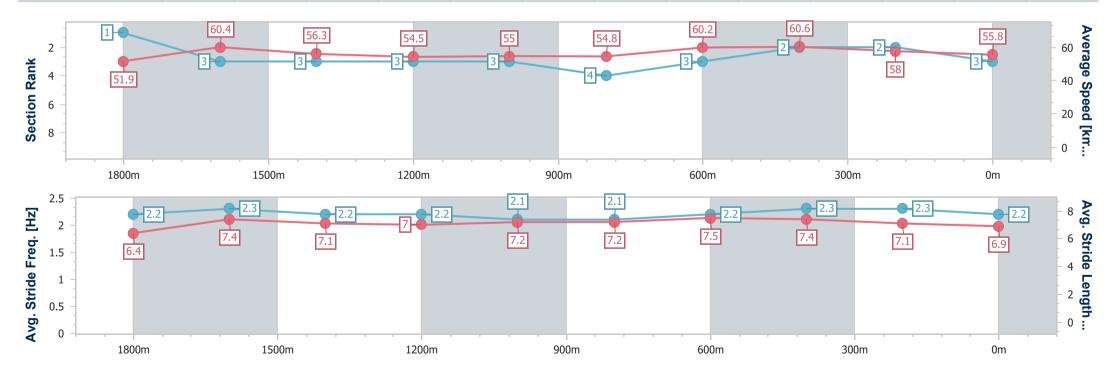
Race 2: TRADEPEX: QUICK AS LIGHTNING Maiden Plate - 2000m



12 October 2024 - 13:44

Track Rating: Synthetic, Weather: Fine, Rail Position: True

Section	Overall	1800m	1600m	1400m	1200m	1000m	800m	600m	400m	200m		
Section Times	2:07.25 [3] (0:13.88)	1:53.37 [1] (0:11.93)	1:41.44 [3] (0:12.77)	1:28.67 [3] (0:13.14)	1:15.53 [3] (0:13.13)	1:02.40 [3] (0:13.16)	0:49.24 [4] (0:11.96)	0:37.28 [3] (0:11.84)	0:25.44 [2] (0:12.48)	0:12.96 [2] (0:12.96)		
Average Speed [km/h]	51.9	60.4	56.3	54.5	55.0	54.8	60.2	60.6	58.0	55.8		
Top Speed [km/h]	61.8	62.1	58.5	55.7	55.2	56.1	62.4	62.2	59.3	57.2		
Avg. Dist. to Rail [m]	3.2	0.4	0.3	0.2	0.3	0.5	0.4	0.2	1.5	1.4		
Avg. Stride Freq. [Hz]	2.2	2.3	2.2	2.2	2.1	2.1	2.2	2.3	2.3	2.2		
Avg. Stride Length [m]	6.4	7.4	7.1	7.0	7.2	7.2	7.5	7.4	7.1	6.9		



Report Created: Sat 12 October 2024 14:09 GMT+10

[] Ranking at each section and finish

-:--- No data available at this section

NA No data available



Page 5/11



Horse/Jockey Name Not A Single Drink Final Rank 4 Fastest Section Time (Section) Top Speed [km/h] (Section) Race State Not A Single Drink 6 6 Finished



Aquis Park Gold Coast Poly QLD Professional

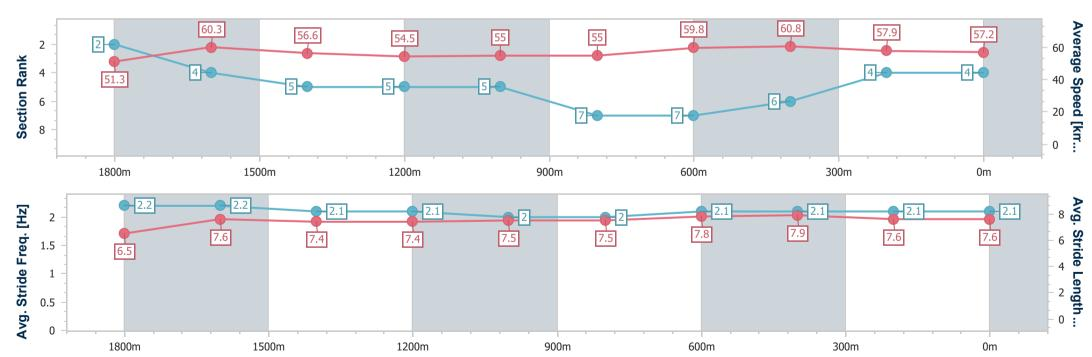
Race 2: TRADEPEX: QUICK AS LIGHTNING Maiden Plate - 2000m



12 October 2024 - 13:44

Track Rating: Synthetic, Weather: Fine, Rail Position: True

Section	Overall	1800m	1600m	1400m	1200m	1000m	800m	600m	400m	200m		
Section Times	2:07.38 [4] (0:13.97)	1:53.41 [2] (0:12.04)	1:41.37 [4] (0:12.74)	1:28.63 [5] (0:13.26)	1:15.37 [5] (0:13.09)	1:02.28 [5] (0:13.10)	0:49.18 [7] (0:12.11)	0:37.07 [7] (0:11.94)	0:25.13 [6] (0:12.46)	0:12.67 [4] (0:12.67)		
Average Speed [km/h]	51.3	60.3	56.6	54.5	55.0	55.0	59.8	60.8	57.9	57.2		
Top Speed [km/h]	64.5	63.7	58.3	56.5	56.2	56.3	62.7	63.3	58.6	57.7		
Avg. Dist. to Rail [m]	0.4	0.9	1.0	0.5	0.4	0.2	0.9	1.3	1.1	2.1		
Avg. Stride Freq. [Hz]	2.2	2.2	2.1	2.1	2.0	2.0	2.1	2.1	2.1	2.1		
Avg. Stride Length [m]	6.5	7.6	7.4	7.4	7.5	7.5	7.8	7.9	7.6	7.6		



Report Created: Sat 12 October 2024 14:09 GMT+10

[] Ranking at each section and finish

-:--- No data available at this section

NA No data available



Page 6/11



Horse/Jockey Name	Honour Bright
Final Rank	5
Fastest Section Time (Section)	0:11.80 (1800m)
Top Speed [km/h] (Section)	63.0 (1800m)
Race State	Finished



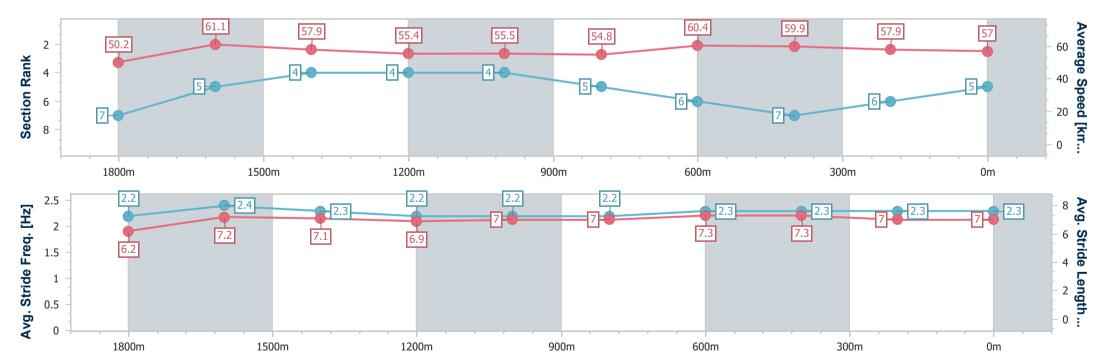
Race 2: TRADEPEX: QUICK AS LIGHTNING Maiden Plate - 2000m



12 October 2024 - 13:44

Track Rating: Synthetic, Weather: Fine, Rail Position: True

Section	Overall	1800m	1600m	1400m	1200m	1000m	800m	600m	400m	200m		
Section Times	2:07.59 [5] (0:14.38)	1:53.21 [7] (0:11.80)	1:41.41 [5] (0:12.51)	1:28.90 [4] (0:13.20)	1:15.70 [4] (0:12.99)	1:02.71 [4] (0:13.17)	0:49.54 [5] (0:12.05)	0:37.49 [6] (0:12.26)	0:25.23 [7] (0:12.55)	0:12.68 [6] (0:12.68)		
Average Speed [km/h]	50.2	61.1	57.9	55.4	55.5	54.8	60.4	59.9	57.9	57.0		
Top Speed [km/h]	63.0	63.0	59.6	56.7	56.6	57.2	62.1	62.1	58.8	57.7		
Avg. Dist. to Rail [m]	1.8	1.2	1.7	1.8	1.5	1.2	1.9	3.5	4.5	4.7		
Avg. Stride Freq. [Hz]	2.2	2.4	2.3	2.2	2.2	2.2	2.3	2.3	2.3	2.3		
Avg. Stride Length [m]	6.2	7.2	7.1	6.9	7.0	7.0	7.3	7.3	7.0	7.0		



Report Created: Sat 12 October 2024 14:09 GMT+10

[] Ranking at each section and finish

-:--- No data available at this section

NA No data available



Page 7/11



Horse/Jockey Name	Beau Monde
Final Rank	6
Fastest Section Time (Section)	0:11.85 (1800m)
Top Speed [km/h] (Section)	63.0 (600m)
Race State	Finished



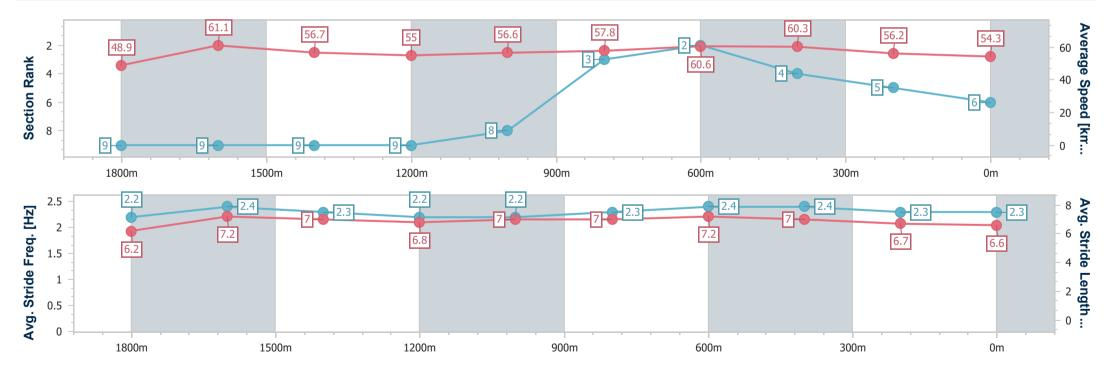
Race 2: TRADEPEX: QUICK AS LIGHTNING Maiden Plate - 2000m



12 October 2024 - 13:44

Track Rating: Synthetic, Weather: Fine, Rail Position: True

Section	Overall	1800m	1600m	1400m	1200m	1000m	800m	600m	400m	200m		
Section Times	2:08.17 [6] (0:14.74)	1:53.43 [9] (0:11.85)	1:41.58 [9] (0:12.77)	1:28.81 [9] (0:13.27)	1:15.54 [9] (0:12.77)	1:02.77 [8] (0:12.53)	0:50.24 [3] (0:12.02)	0:38.22 [2] (0:12.04)	0:26.18 [4] (0:12.85)	0:13.33 [5] (0:13.33)		
Average Speed [km/h]	48.9	61.1	56.7	55.0	56.6	57.8	60.6	60.3	56.2	54.3		
Top Speed [km/h]	62.1	62.7	59.0	56.3	58.0	58.6	62.9	63.0	57.9	55.3		
Avg. Dist. to Rail [m]	5.0	2.3	1.7	1.7	1.8	2.2	2.3	2.0	2.2	2.9		
Avg. Stride Freq. [Hz]	2.2	2.4	2.3	2.2	2.2	2.3	2.4	2.4	2.3	2.3		
Avg. Stride Length [m]	6.2	7.2	7.0	6.8	7.0	7.0	7.2	7.0	6.7	6.6		



Report Created: Sat 12 October 2024 14:09 GMT+10

[] Ranking at each section and finish

-:--- No data available at this section

NA No data available



Page 8/11



Horse/Jockey Name	Sakura Magic
Final Rank	7
Fastest Section Time (Section)	0:11.88 (1800m)
Top Speed [km/h] (Section)	63.3 (1800m)
Raco Stato	Finished



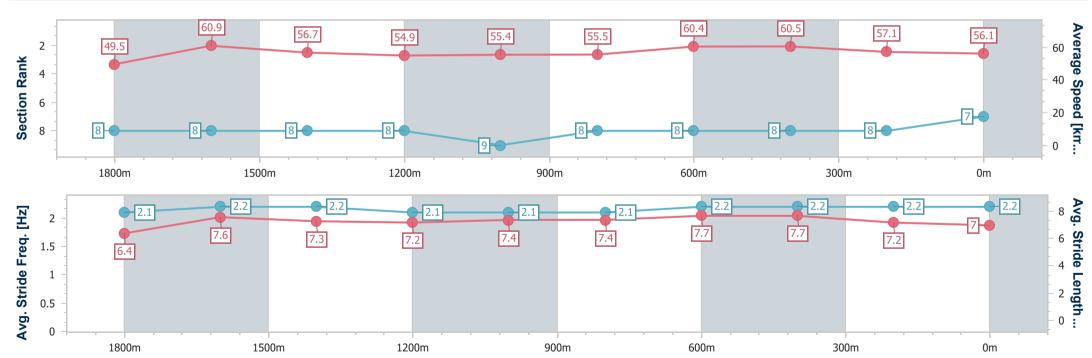
Race 2: TRADEPEX: QUICK AS LIGHTNING Maiden Plate - 2000m



12 October 2024 - 13:44

Track Rating: Synthetic, Weather: Fine, Rail Position: True

Section	Overall	1800m	1600m	1400m	1200m	1000m	800m	600m	400m	200m		
Section Times	2:08.24 [7] (0:14.59)	1:53.65 [8] (0:11.88)	1:41.77 [8] (0:12.76)	1:29.01 [8] (0:13.26)	1:15.75 [8] (0:12.95)	1:02.80 [9] (0:13.06)	0:49.74 [8] (0:12.08)	0:37.66 [8] (0:12.04)	0:25.62 [8] (0:12.71)	0:12.91 [8] (0:12.91)		
Average Speed [km/h]	49.5	60.9	56.7	54.9	55.4	55.5	60.4	60.5	57.1	56.1		
Top Speed [km/h]	62.5	63.3	59.2	55.9	56.7	57.7	62.6	62.7	57.8	57.4		
Avg. Dist. to Rail [m]	2.5	1.7	1.3	1.3	1.4	1.8	1.7	3.0	5.3	6.4		
Avg. Stride Freq. [Hz]	2.1	2.2	2.2	2.1	2.1	2.1	2.2	2.2	2.2	2.2		
Avg. Stride Length [m]	6.4	7.6	7.3	7.2	7.4	7.4	7.7	7.7	7.2	7.0		



Report Created: Sat 12 October 2024 14:09 GMT+10

[] Ranking at each section and finish

-:--- No data available at this section

NA No data available



Page 9/11



Horse/Jockey Name	The Manipulator
Final Rank	8
Fastest Section Time (Section)	0:11.95 (1800m)
Top Speed [km/h] (Section)	64.0 (Overall)
Race State	Finished



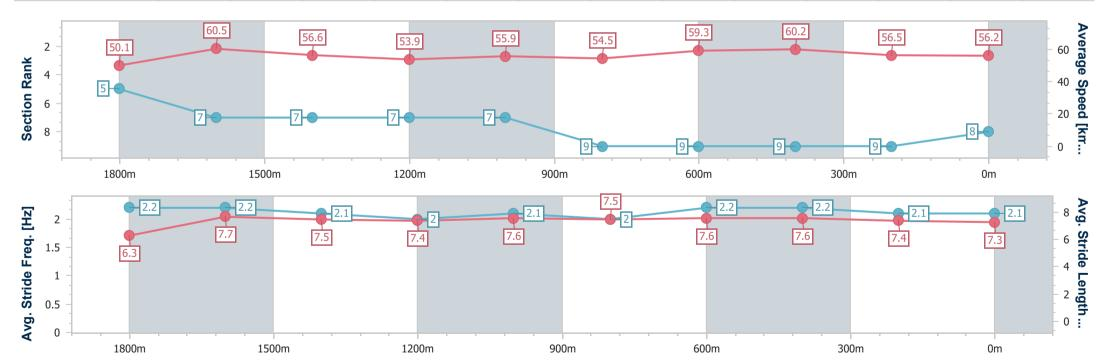
Race 2: TRADEPEX: QUICK AS LIGHTNING Maiden Plate - 2000m



12 October 2024 - 13:44

Track Rating: Synthetic, Weather: Fine, Rail Position: True

Section	Overall	1800m	1600m	1400m	1200m	1000m	800m	600m	400m	200m		
Section Times	2:08.34 [8] (0:14.33)	1:54.01 [5] (0:11.95)	1:42.06 [7] (0:12.75)	1:29.31 [7] (0:13.40)	1:15.91 [7] (0:12.92)	1:02.99 [7] (0:13.22)	0:49.77 [9] (0:12.12)	0:37.65 [9] (0:12.00)	0:25.65 [9] (0:12.75)	0:12.90 [9] (0:12.90)		
Average Speed [km/h]	50.1	60.5	56.6	53.9	55.9	54.5	59.3	60.2	56.5	56.2		
Top Speed [km/h]	64.0	63.9	57.7	56.2	57.8	56.3	62.2	62.6	57.0	56.5		
Avg. Dist. to Rail [m]	2.7	0.7	0.7	0.4	0.4	0.5	0.4	0.4	0.4	2.0		
Avg. Stride Freq. [Hz]	2.2	2.2	2.1	2.0	2.1	2.0	2.2	2.2	2.1	2.1		
Avg. Stride Length [m]	6.3	7.7	7.5	7.4	7.6	7.5	7.6	7.6	7.4	7.3		



Report Created: Sat 12 October 2024 14:09 GMT+10

[] Ranking at each section and finish

-:--- No data available at this section

NA No data available



Page 10/11



Horse/Jockey Name	Breytenbach
Final Rank	9
Fastest Section Time (Section)	0:11.82 (1800m)
Top Speed [km/h] (Section)	63.6 (1800m)
Race State	Finished



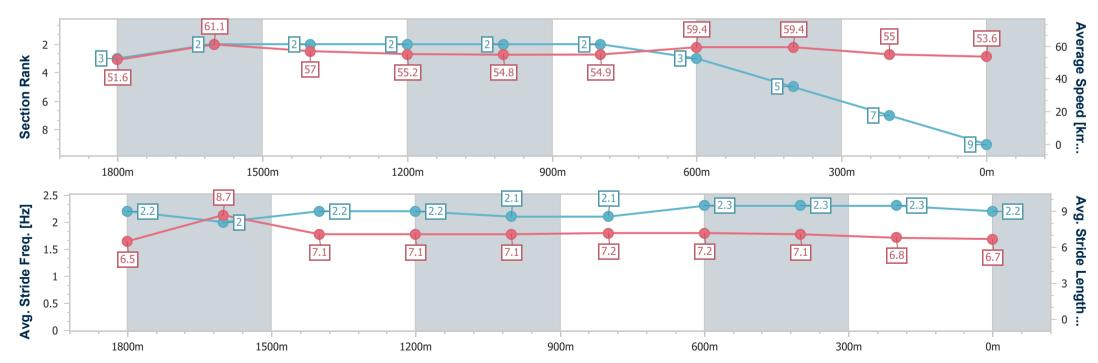
Race 2: TRADEPEX: QUICK AS LIGHTNING Maiden Plate - 2000m



12 October 2024 - 13:44

Track Rating: Synthetic, Weather: Fine, Rail Position: True

Section	Overall	1800m	1600m	1400m	1200m	1000m	800m	600m	400m	200m		
Section Times	2:08.73 [9] (0:13.98)	1:54.75 [3] (0:11.82)	1:42.93 [2] (0:12.67)	1:30.26 [2] (0:13.07)	1:17.19 [2] (0:13.16)	1:04.03 [2] (0:13.18)	0:50.85 [2] (0:12.09)	0:38.76 [3] (0:12.17)	0:26.59 [5] (0:13.09)	0:13.50 [7] (0:13.50)		
Average Speed [km/h]	51.6	61.1	57.0	55.2	54.8	54.9	59.4	59.4	55.0	53.6		
Top Speed [km/h]	63.6	63.6	59.1	56.1	55.8	56.4	62.2	62.3	57.1	55.6		
Avg. Dist. to Rail [m]	2.0	1.5	1.3	0.3	0.7	0.9	0.3	0.7	1.5	1.5		
Avg. Stride Freq. [Hz]	2.2	2.0	2.2	2.2	2.1	2.1	2.3	2.3	2.3	2.2		
Avg. Stride Length [m]	6.5	8.7	7.1	7.1	7.1	7.2	7.2	7.1	6.8	6.7		



Report Created: Sat 12 October 2024 14:09 GMT+10

[] Ranking at each section and finish

-:--- No data available at this section





Race 3: RHEEM: PLUMBING MADE EASY BM65 Handicap - 1540m



12 October 2024 - 14:24

Track Rating: Synthetic, Weather: Fine, Rail Position: True

Section Field						Overall 1:32.42 (0:10.38)	1400m 1:22.04 (0:11.61)	1200m 1:10.43 (0:11.25)	1000m 0:59.18 (0:11.00)	800m 0:48.18 (0:11.37)	600m 0:36.81 (0:11.73)	400m 0:25.08 (0:12.26)	Last 600m 0:36.81	
Rank	TAB	Horse/Jockey	Barrier	Top Speed [km/h]	Fastest Section									Distance Travelled [m]
1	2	LIVING FREE	2	66.6	0:10.52	1:32.42 [1]	1:21.90 [3]	1:10.08 [4]	0:58.84 [5]	0:47.86 [5]	0:36.63 [3]	0:25.01 [3]	0:36.63	
		Jace McMurray		1000m	Overall	(0:10.52)	(0:11.82)	(0:11.24)	(0:10.98)	(0:11.23)	(0:11.62)	(0:12.19)		
2	8	ORIGINAL GLAZE	5	67.0	0:10.45	1:32.56 [2]	1:22.11 [2]	1:10.44 [2]	0:59.25 [3]	0:48.22 [2]	0:36.95 [1]	0:25.22 [1]	0:36.95	-3
		Dan McGillivray		1200m	Overall	(0:10.45)	(0:11.67)	(0:11.19)	(0:11.03)	(0:11.27)	(0:11.73)	(0:12.32)		
3	3	SILVER WARRIOR	1	66.9	0:10.61	1:32.62 [3]	1:22.01 [4]	1:10.31 [3]	0:58.99 [6]	0:48.08 [4]	0:36.82 [4]	0:25.03 [5]	0:36.82	-8
		Jade Hampson		1000m	Overall	(0:10.61)	(0:11.70)	(0:11.32)	(0:10.91)	(0:11.26)	(0:11.79)	(0:12.41)		
4	5	TAKUNAI	6	66.4	0:10.84	1:32.85 [4]	1:22.01 [7]	1:10.32 [7]	0:58.96 [7]	0:47.95 [7]	0:36.77 [6]	0:25.09 [6]	0:36.77	-4
		Rikki Jamieson		1000m	Overall	(0:10.84)	(0:11.69)	(0:11.36)	(0:11.01)	(0:11.18)	(0:11.68)	(0:12.29)		
5	6	WONFORWAZZA	3	67.4	0:10.65	1:33.53 [5]	1:22.88 [6]	1:11.12 [5]	1:00.29 [1]	0:49.11 [3]	0:37.72 [5]	0:26.04 [4]	0:37.72	+3
		Micheal Hellyer		1200m	Overall	(0:10.65)	(0:11.76)	(0:10.83)	(0:11.18)	(0:11.39)	(0:11.68)	(0:12.49)		
6	1	AVENUE OF STARS	8	66.8	0:10.63	1:33.88 [6]	1:23.25 [5]	1:11.42 [6]	1:00.50 [4]	0:49.30 [6]	0:37.75 [7]	0:25.86 [7]	0:37.75	+3
		Corey Sutherland		1200m	Overall	(0:10.63)	(0:11.83)	(0:10.92)	(0:11.20)	(0:11.55)	(0:11.89)	(0:12.65)		
7	7	FRAPPES	4	66.7	0:10.38	1:33.89 [7]	1:23.51 [1]	1:11.90 [1]	1:00.60 [2]	0:49.65 [1]	0:38.27 [2]	0:26.51 [2]	0:38.27	-13
		Kirk Matheson		1200m	Overall	(0:10.38)	(0:11.61)	(0:11.30)	(0:10.95)	(0:11.38)	(0:11.76)	(0:12.74)		

Scratched: Shadyvale Storm (#4)

Report Created: Sat 12 October 2024 14:33 GMT+1 (Note: Timing is based on position data)

[] Ranking at each section and finish .:-..- No data available at this section

No data available

NA

SCN Saddle cloth number

DNF Did not finishDNT Did not track





Race 3: RHEEM: PLUMBING MADE EASY BM65 Handicap - 1540m



12 October 2024 - 14:24

Track Rating: Synthetic, Weather: Fine, Rail Position: True

Section	200m	Last 600m
Field Times	0:12.82	0:36.81
	(0:12.82)	

Rank	TAB	Horse/Jockey	Barrier	Top Speed [km/h]	Fastest Section		Margin		Distance Travelled [m]
1	2	LIVING FREE	2	66.6	0:10.52	0:12.82 [1]	1:32.42	0:36.63	
		Jace McMurray		1000m	Overall	(0:12.82)			
2	8	ORIGINAL GLAZE	5	67.0	0:10.45	0:12.90 [2]	0.8L	0:36.95	-3
		Dan McGillivray		1200m	Overall	(0:12.90)			
3	3	SILVER WARRIOR	1	66.9	0:10.61	0:12.62 [4]	1L	0:36.82	-8
		Jade Hampson		1000m	Overall	(0:12.62)			
4	5	TAKUNAI	6	66.4	0:10.84	0:12.80 [5]	2.3L	0:36.77	-4
		Rikki Jamieson		1000m	Overall	(0:12.80)			
5	6	WONFORWAZZA	3	67.4	0:10.65	0:13.55 [3]	6.3L	0:37.72	+3
		Micheal Hellyer		1200m	Overall	(0:13.55)			
6	1	AVENUE OF STARS	8	66.8	0:10.63	0:13.21 [7]	8.3L	0:37.75	+3
		Corey Sutherland		1200m	Overall	(0:13.21)			
7	7	FRAPPES	4	66.7	0:10.38	0:13.77 [6]	8.4L	0:38.27	-13
		Kirk Matheson		1200m	Overall	(0:13.77)			

Scratched: Shadyvale Storm (#4)







Horse/Jockey Name Living Free Final Rank 1 Fastest Section Time (Section) Top Speed [km/h] (Section) Race State Living Free 6:10.52 (Overall) 6:10.52 (Overall) Finished



Aquis Park Gold Coast Poly QLD Professional

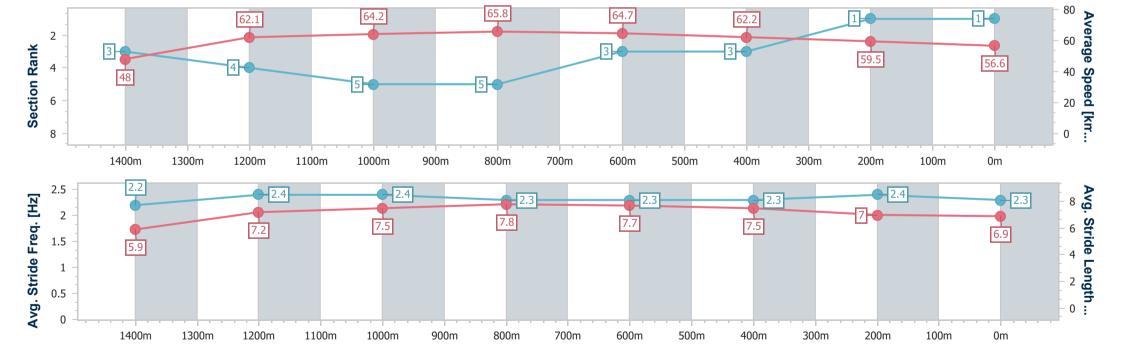
Race 3: RHEEM: PLUMBING MADE EASY BM65 Handicap - 1540m



12 October 2024 - 14:24

Track Rating: Synthetic, Weather: Fine, Rail Position: True

Section	Overall	1400m	1200m	1000m	800m	600m	400m	200m			
Section Times	1:32.42 [1] (0:10.52)	1:21.90 [3] (0:11.82)	1:10.08 [4] (0:11.24)	0:58.84 [5] (0:10.98)	0:47.86 [5] (0:11.23)	0:36.63 [3] (0:11.62)	0:25.01 [3] (0:12.19)	0:12.82 [1] (0:12.82)			
Average Speed [km/h]	48.0	62.1	64.2	65.8	64.7	62.2	59.5	56.6			
Top Speed [km/h]	61.3	63.1	66.3	66.6	65.8	63.7	60.8	58.1			
Avg. Dist. to Rail [m]	2.9	2.8	3.3	2.8	1.6	1.1	4.2	7.1			
Avg. Stride Freq. [Hz]	2.2	2.4	2.4	2.3	2.3	2.3	2.4	2.3			
Avg. Stride Length [m]	5.9	7.2	7.5	7.8	7.7	7.5	7.0	6.9			



Report Created: Sat 12 October 2024 14:33 GMT+10

[] Ranking at each section and finish

-:--- No data available at this section





Horse/Jockey Name	Original Glaze
Final Rank	2
Fastest Section Time (Section)	0:10.45 (Overall)
Top Speed [km/h] (Section)	67.0 (1200m)
Race State	Finished



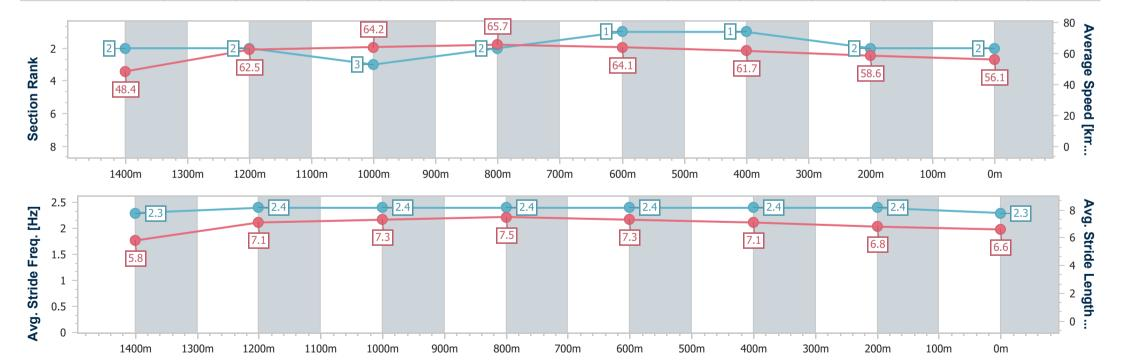
Race 3: RHEEM: PLUMBING MADE EASY BM65 Handicap - 1540m



12 October 2024 - 14:24

Track Rating: Synthetic, Weather: Fine, Rail Position: True

Section	Overall	1400m	1200m	1000m	800m	600m	400m	200m			
Section Times	1:32.56 [2] (0:10.45)	1:22.11 [2] (0:11.67)	1:10.44 [2] (0:11.19)	0:59.25 [3] (0:11.03)	0:48.22 [2] (0:11.27)	0:36.95 [1] (0:11.73)	0:25.22 [1] (0:12.32)	0:12.90 [2] (0:12.90)			
Average Speed [km/h]	48.4	62.5	64.2	65.7	64.1	61.7	58.6	56.1			
Top Speed [km/h]	63.1	63.3	67.0	66.8	65.1	64.1	60.3	58.3			
Avg. Dist. to Rail [m]	6.0	1.7	1.5	1.5	0.6	1.3	2.5	3.9			
Avg. Stride Freq. [Hz]	2.3	2.4	2.4	2.4	2.4	2.4	2.4	2.3			
Avg. Stride Length [m]	5.8	7.1	7.3	7.5	7.3	7.1	6.8	6.6			



Report Created: Sat 12 October 2024 14:33 GMT+10

[] Ranking at each section and finish

-:--- No data available at this section





Horse/Jockey Name Silver Warrior Final Rank 3 Fastest Section Time (Section) Top Speed [km/h] (Section) 66.9 (1000m) Race State Finished



Aquis Park Gold Coast Poly QLD Professional

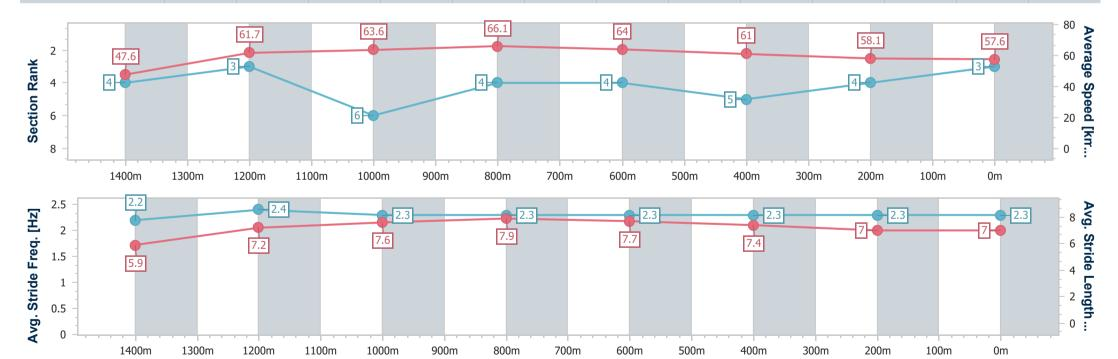
Race 3: RHEEM: PLUMBING MADE EASY BM65 Handicap - 1540m



12 October 2024 - 14:24

Track Rating: Synthetic, Weather: Fine, Rail Position: True

Section	Overall	1400m	1200m	1000m	800m	600m	400m	200m		
Section Times	1:32.62 [3] (0:10.61)	1:22.01 [4] (0:11.70)	1:10.31 [3] (0:11.32)	0:58.99 [6] (0:10.91)	0:48.08 [4] (0:11.26)	0:36.82 [4] (0:11.79)	0:25.03 [5] (0:12.41)	0:12.62 [4] (0:12.62)		
Average Speed [km/h]	47.6	61.7	63.6	66.1	64.0	61.0	58.1	57.6		
Top Speed [km/h]	61.4	62.7	65.9	66.9	65.2	63.1	59.3	58.6		
Avg. Dist. to Rail [m]	1.5	0.4	0.5	0.3	0.3	0.4	1.9	2.8		
Avg. Stride Freq. [Hz]	2.2	2.4	2.3	2.3	2.3	2.3	2.3	2.3		
Avg. Stride Length [m]	5.9	7.2	7.6	7.9	7.7	7.4	7.0	7.0		



Report Created: Sat 12 October 2024 14:33 GMT+10

[] Ranking at each section and finish

-:--- No data available at this section

NA No data available



Page 5/9





Aquis Park Gold Coast Poly QLD Professional

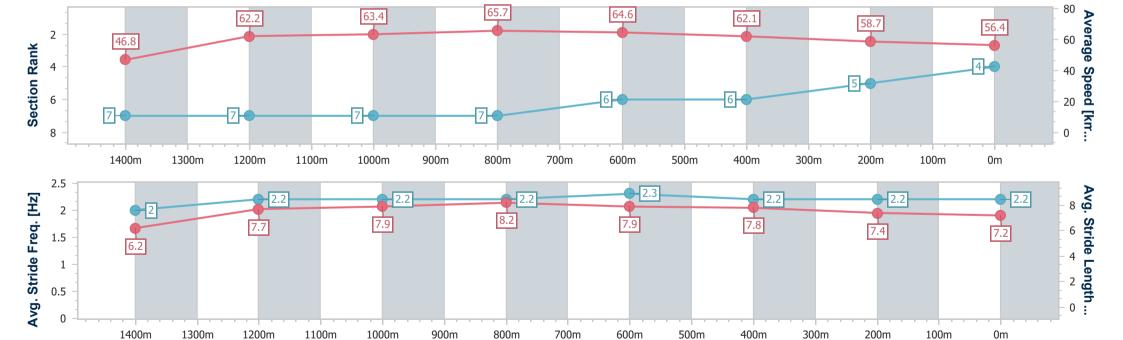
Race 3: RHEEM: PLUMBING MADE EASY BM65 Handicap - 1540m



12 October 2024 - 14:24

Track Rating: Synthetic, Weather: Fine, Rail Position: True

Section	Overall	1400m	1200m	1000m	800m	600m	400m	200m			
Section Times	1:32.85 [4] (0:10.84)	1:22.01 [7] (0:11.69)	1:10.32 [7] (0:11.36)	0:58.96 [7] (0:11.01)	0:47.95 [7] (0:11.18)	0:36.77 [6] (0:11.68)	0:25.09 [6] (0:12.29)	0:12.80 [5] (0:12.80)			
Average Speed [km/h]	46.8	62.2	63.4	65.7	64.6	62.1	58.7	56.4			
Top Speed [km/h]	62.3	63.2	64.5	66.4	65.6	63.9	60.4	58.3			
Avg. Dist. to Rail [m]	5.3	1.7	3.0	2.1	0.8	0.9	4.4	6.3			
Avg. Stride Freq. [Hz]	2.0	2.2	2.2	2.2	2.3	2.2	2.2	2.2			
Avg. Stride Length [m]	6.2	7.7	7.9	8.2	7.9	7.8	7.4	7.2			



Report Created: Sat 12 October 2024 14:33 GMT+10

[] Ranking at each section and finish

-:--- No data available at this section

NA No data available



Page 6/9



Horse/Jockey Name Wonforwazza Final Rank 5 Fastest Section Time (Section) 0:10.65 (Overall) Top Speed [km/h] (Section) 67.4 (1200m) Race State Finished



Aquis Park Gold Coast Poly QLD Professional

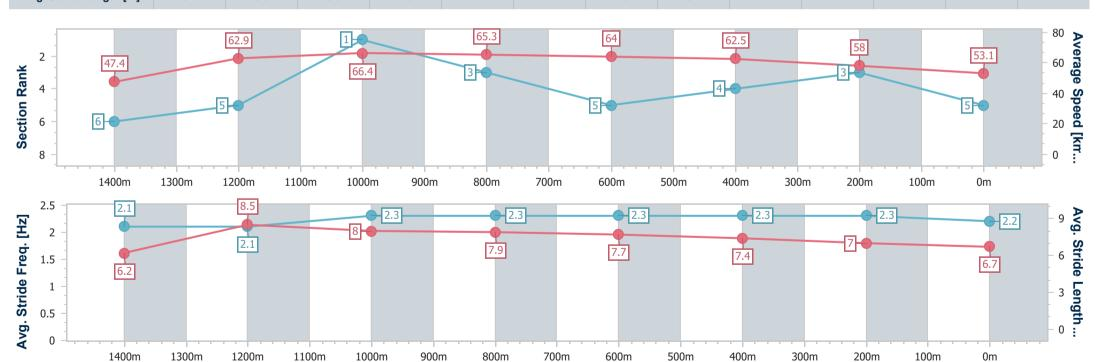
Race 3: RHEEM: PLUMBING MADE EASY BM65 Handicap - 1540m



12 October 2024 - 14:24

Track Rating: Synthetic, Weather: Fine, Rail Position: True

Section	Overall	1400m	1200m	1000m	800m	600m	400m	200m			
Section Times	1:33.53 [5] (0:10.65)	1:22.88 [6] (0:11.76)	1:11.12 [5] (0:10.83)	1:00.29 [1] (0:11.18)	0:49.11 [3] (0:11.39)	0:37.72 [5] (0:11.68)	0:26.04 [4] (0:12.49)	0:13.55 [3] (0:13.55)			
Average Speed [km/h]	47.4	62.9	66.4	65.3	64.0	62.5	58.0	53.1			
Top Speed [km/h]	61.7	64.4	67.4	66.9	64.7	64.2	60.2	56.2			
Avg. Dist. to Rail [m]	3.8	3.5	4.5	3.6	2.8	2.4	4.0	4.9			
Avg. Stride Freq. [Hz]	2.1	2.1	2.3	2.3	2.3	2.3	2.3	2.2			
Avg. Stride Length [m]	6.2	8.5	8.0	7.9	7.7	7.4	7.0	6.7			



Report Created: Sat 12 October 2024 14:33 GMT+10

[] Ranking at each section and finish

-:--.- No data available at this section

NA No data available



Page 7/9



Horse/Jockey Name Avenue Of Stars Final Rank 6 Fastest Section Time (Section) Top Speed [km/h] (Section) Race State Avenue Of Stars 6 0:10.63 (Overall) Finished



Aquis Park Gold Coast Poly QLD Professional

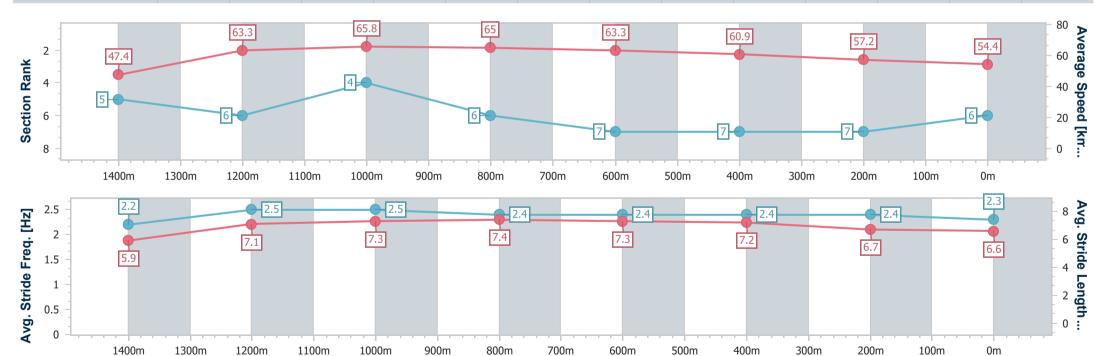
Race 3: RHEEM: PLUMBING MADE EASY BM65 Handicap - 1540m



12 October 2024 - 14:24

Track Rating: Synthetic, Weather: Fine, Rail Position: True

Section	Overall	1400m	1200m	1000m	800m	600m	400m	200m			
Section Times	1:33.88 [6] (0:10.63)	1:23.25 [5] (0:11.83)	1:11.42 [6] (0:10.92)	1:00.50 [4] (0:11.20)	0:49.30 [6] (0:11.55)	0:37.75 [7] (0:11.89)	0:25.86 [7] (0:12.65)	0:13.21 [7] (0:13.21)			
Average Speed [km/h]	47.4	63.3	65.8	65.0	63.3	60.9	57.2	54.4			
Top Speed [km/h]	62.7	65.7	66.8	65.5	64.0	63.5	59.0	56.7			
Avg. Dist. to Rail [m]	7.4	4.8	4.5	3.1	2.7	2.0	3.8	6.5			
Avg. Stride Freq. [Hz]	2.2	2.5	2.5	2.4	2.4	2.4	2.4	2.3			
Avg. Stride Length [m]	5.9	7.1	7.3	7.4	7.3	7.2	6.7	6.6			



Report Created: Sat 12 October 2024 14:33 GMT+10

[] Ranking at each section and finish

-:--- No data available at this section

NA No data available



Page 8/9



Horse/Jockey Name Frappes Final Rank 7 Fastest Section Time (Section) 0:10.38 (Overall) Top Speed [km/h] (Section) 66.7 (1200m) Race State Finished



Aquis Park Gold Coast Poly QLD Professional

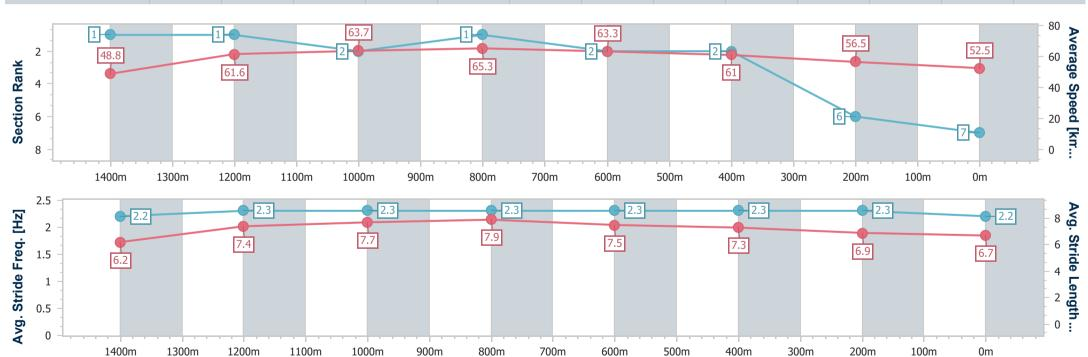
Race 3: RHEEM: PLUMBING MADE EASY BM65 Handicap - 1540m



12 October 2024 - 14:24

Track Rating: Synthetic, Weather: Fine, Rail Position: True

Section	Overall	1400m	1200m	1000m	800m	600m	400m	200m		
Section Times	1:33.89 [7] (0:10.38)	1:23.51 [1] (0:11.61)	1:11.90 [1] (0:11.30)	1:00.60 [2] (0:10.95)	0:49.65 [1] (0:11.38)	0:38.27 [2] (0:11.76)	0:26.51 [2] (0:12.74)	0:13.77 [6] (0:13.77)		
Average Speed [km/h]	48.8	61.6	63.7	65.3	63.3	61.0	56.5	52.5		
Top Speed [km/h]	62.4	62.7	66.7	66.5	64.8	62.6	58.6	54.4		
Avg. Dist. to Rail [m]	4.2	1.0	0.6	0.5	0.5	0.5	0.7	2.7		
Avg. Stride Freq. [Hz]	2.2	2.3	2.3	2.3	2.3	2.3	2.3	2.2		
Avg. Stride Length [m]	6.2	7.4	7.7	7.9	7.5	7.3	6.9	6.7		



Report Created: Sat 12 October 2024 14:33 GMT+10

[] Ranking at each section and finish

-:--.- No data available at this section

NA No data available



Page 9/9



Race 4: RAYMOR - TAP INTO A WINNER Maiden Plate - 1050m



12 October 2024 - 14:59

Track Rating: Synthetic, Weather: Fine, Rail Position: True

Section Field		5				Overall 1:01.59 (0:04.93)	1000m 0:56.66 (0:10.74)	800m 0:45.92 (0:10.96)	600m 0:34.96 (0:11.10)	400m 0:23.86 (0:11.60)	200m 0:12.26 (0:12.26)		Last 600m 0:34.96	
Rank	TAE	B Horse/Jockey	Barrier	Top Speed [km/h]	Fastest Section							Margin		Distance Travelled [m]
1	5	BUN IN THE OVEN	5	69.4	0:04.94	1:01.59 [1]	0:56.65 [2]	0:45.72 [3]	0:34.65 [7]	0:23.67 [3]	0:12.26 [1]	1:01.59	0:34.65	
		Jason Taylor		1000m	Overall	(0:04.94)	(0:10.93)	(0:11.07)	(0:10.98)	(0:11.41)	(0:12.26)			
2	7	PEARL IN HAY	3	70.2	0:05.08	1:01.75 [2]	0:56.67 [5]	0:45.70 [4]	0:34.86 [3]	0:23.62 [4]	0:12.10 [4]	0.8L	0:34.86	+7
		Yvette Lewis		1000m	Overall	(0:05.08)	(0:10.97)	(0:10.84)	(0:11.24)	(0:11.52)	(0:12.10)			
3	2	MINTO'S POWER	7	70.1	0:04.93	1:01.82 [3]	0:56.89 [1]	0:46.15 [1]	0:35.19 [1]	0:23.97 [2]	0:12.37 [2]	1.1L	0:35.19	+3
		Sean Cormack		1000m	Overall	(0:04.93)	(0:10.74)	(0:10.96)	(0:11.22)	(0:11.60)	(0:12.37)			
4	8	PRIVATE EQUITY	2	69.8	0:05.05	1:01.83 [4]	0:56.78 [4]	0:45.73 [6]	0:34.80 [8]	0:23.59 [6]	0:12.16 [5]	1.2L	0:34.80	+5
		Micheal Hellyer		800m	Overall	(0:05.05)	(0:11.05)	(0:10.93)	(0:11.21)	(0:11.43)	(0:12.16)			
5	9	REEMYYA	4	70.7	0:05.08	1:01.97 [5]	0:56.89 [6]	0:46.12 [2]	0:35.21 [2]	0:24.24 [1]	0:12.46 [3]	2L	0:35.21	-4
		Kirk Matheson		1000m	Overall	(0:05.08)	(0:10.77)	(0:10.91)	(0:10.97)	(0:11.78)	(0:12.46)			
6	6	MODISTE	8	67.2	0:05.17	1:02.06 [6]	0:56.89 [8]	0:45.54 [9]	0:34.64 [9]	0:23.53 [10]	0:11.99 [7]	2.5L	0:34.64	-1
		Jace McMurray		800m	Overall	(0:05.17)	(0:11.35)	(0:10.90)	(0:11.11)	(0:11.54)	(0:11.99)			
7	10	MAKING HISTORY	1	69.1	0:05.12	1:02.24 [7]	0:57.12 [7]	0:46.19 [5]	0:35.32 [4]	0:24.04 [5]	0:12.28 [6]	3.5L	0:35.32	-1
		Melea Castle		1000m	Overall	(0:05.12)	(0:10.93)	(0:10.87)	(0:11.28)	(0:11.76)	(0:12.28)			
8	12	GOLD COAST MILLO	12	69.0	0:05.31	1:02.79 [8]	0:57.48 [10]	0:46.01 [10]	0:35.33 [10]	0:24.26 [9]	0:12.45 [8]	6.8L	0:35.33	+7
		Wanderson D'Avila		800m	Overall	(0:05.31)	(0:11.47)	(0:10.68)	(0:11.07)	(0:11.81)	(0:12.45)			
9	3	SOUTHERN DRAW	10	69.8	0:05.17	1:03.02 [9]	0:57.85 [9]	0:46.75 [8]	0:36.10 [4]	0:24.52 [8]	0:12.54 [9]	8.1L	0:36.10	+14
		Rikki Jamieson		800m	Overall	(0:05.17)	(0:11.10)	(0:10.65)	(0:11.58)	(0:11.98)	(0:12.54)			
10	1	JOYOUS STEPS	6	69.6	0:05.04	1:03.46 [10]	0:58.42 [3]	0:47.34 [7]	0:36.53 [6]	0:25.16 [7]	0:12.97 [10]	10.6L	0:36.53	+9
		Nathan Thomas		800m	Overall	(0:05.04)	(0:11.08)	(0:10.81)	(0:11.37)	(0:12.19)	(0:12.97)			

Scratched: Eleanor Nancy (#11), Blazin' De Quo (#4)

Report Created: Sat 12 October 2024 15:14 GMT+1 (Note: Timing is based on position data)

[] Ranking at each section and finish .:-..- No data available at this section

NA No data available

SCN Saddle cloth number

DNF Did not finishDNT Did not track



Page 1/11



Horse/Jockey Name	Bun In The Oven
Final Rank	1
Fastest Section Time (Section)	0:04.94 (Overall)
Top Speed [km/h] (Section)	69.4 (1000m)
Race State	Finished



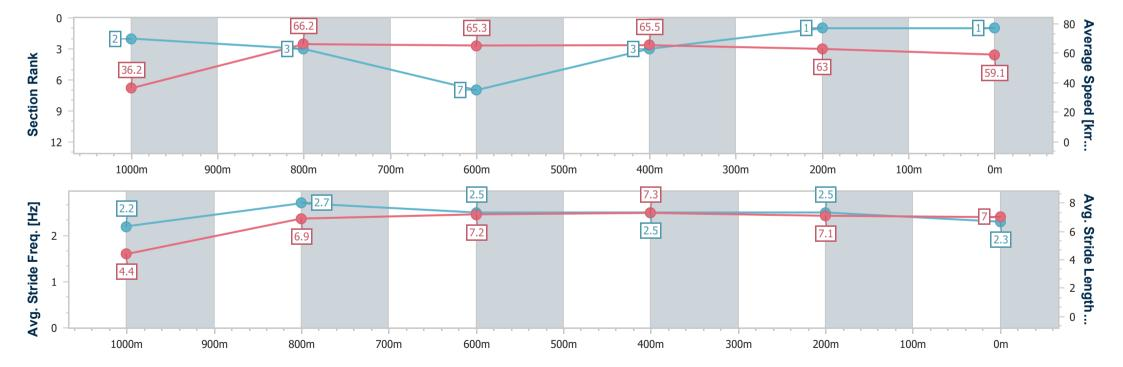
Race 4: RAYMOR – TAP INTO A WINNER Maiden Plate - 1050m AQUIS PARK



12 October 2024 - 14:59

Track Rating: Synthetic, Weather: Fine, Rail Position: True

Section	Overall	1000m	800m	600m	400m	200m			
Section Times	1:01.59 [1] (0:04.94)	0:56.65 [2] (0:10.93)	0:45.72 [3] (0:11.07)	0:34.65 [7] (0:10.98)	0:23.67 [3] (0:11.41)	0:12.26 [1] (0:12.26)			
Average Speed [km/h]	36.2	66.2	65.3	65.5	63.0	59.1			
Top Speed [km/h]	56.1	69.4	67.9	66.7	64.0	61.1			
Avg. Dist. to Rail [m]	3.9	1.9	0.8	0.7	1.2	2.2			
Avg. Stride Freq. [Hz]	2.2	2.7	2.5	2.5	2.5	2.3			
Avg. Stride Length [m]	4.4	6.9	7.2	7.3	7.1	7.0			



Report Created: Sat 12 October 2024 15:14 GMT+10

[] Ranking at each section and finish

No data available at this section -:----

No data available NA





Horse/Jockey Name	Pearl In Hay
Final Rank	2
Fastest Section Time (Section)	0:05.08 (Overall)
Top Speed [km/h] (Section)	70.2 (1000m)
Race State	Finished



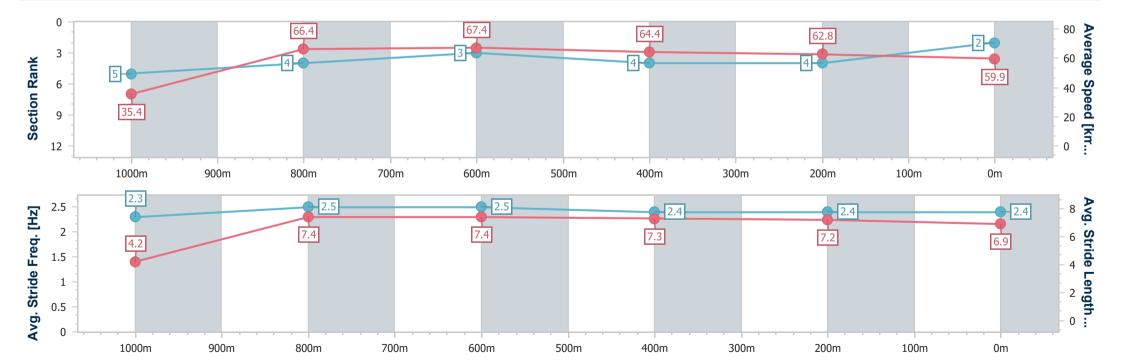
Race 4: RAYMOR – TAP INTO A WINNER Maiden Plate - 1050m AQUIS PARK



12 October 2024 - 14:59

Track Rating: Synthetic, Weather: Fine, Rail Position: True

Section	Overall	1000m	800m	600m	400m	200m			
Section Times	1:01.75 [2] (0:05.08)	0:56.67 [5] (0:10.97)	0:45.70 [4] (0:10.84)	0:34.86 [3] (0:11.24)	0:23.62 [4] (0:11.52)	0:12.10 [4] (0:12.10)			
Average Speed [km/h]	35.4	66.4	67.4	64.4	62.8	59.9			
Top Speed [km/h]	55.1	70.2	69.8	66.7	63.7	61.4			
Avg. Dist. to Rail [m]	2.2	2.3	2.9	1.9	2.6	4.1			
Avg. Stride Freq. [Hz]	2.3	2.5	2.5	2.4	2.4	2.4			
Avg. Stride Length [m]	4.2	7.4	7.4	7.3	7.2	6.9			



Report Created: Sat 12 October 2024 15:14 GMT+10

[] Ranking at each section and finish

No data available at this section -0----

No data available NA



Page 3/11



Horse/Jockey Name	Minto's Power
Final Rank	3
Fastest Section Time (Section)	0:04.93 (Overall)
Top Speed [km/h] (Section)	70.1 (1000m)
Race State	Finished



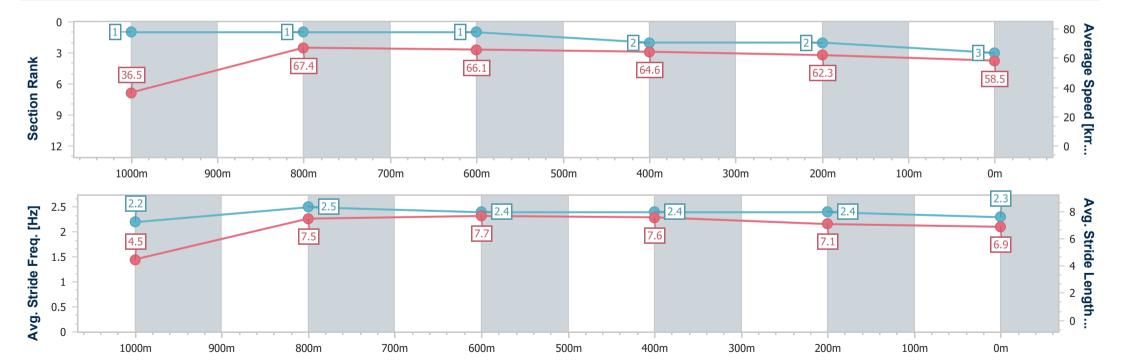
Race 4: RAYMOR – TAP INTO A WINNER Maiden Plate - 1050m AQUIS PARK



12 October 2024 - 14:59

Track Rating: Synthetic, Weather: Fine, Rail Position: True

Section	Overall	1000m	800m	600m	400m	200m
Section Times	1:01.82 [3] (0:04.93)	0:56.89 [1] (0:10.74)	0:46.15 [1] (0:10.96)	0:35.19 [1] (0:11.22)	0:23.97 [2] (0:11.60)	0:12.37 [2] (0:12.37)
Average Speed [km/h]	36.5	67.4	66.1	64.6	62.3	58.5
Top Speed [km/h]	57.7	70.1	69.4	65.8	63.1	61.0
Avg. Dist. to Rail [m]	5.7	2.8	1.3	1.8	2.1	3.2
Avg. Stride Freq. [Hz]	2.2	2.5	2.4	2.4	2.4	2.3
Avg. Stride Length [m]	4.5	7.5	7.7	7.6	7.1	6.9



Report Created: Sat 12 October 2024 15:14 GMT+10

[] Ranking at each section and finish

No data available at this section -0----

No data available NA



Page 4/11



Horse/Jockey Name	Private Equity
Final Rank	4
Fastest Section Time (Section)	0:05.05 (Overall)
Top Speed [km/h] (Section)	69.8 (800m)
Race State	Finished



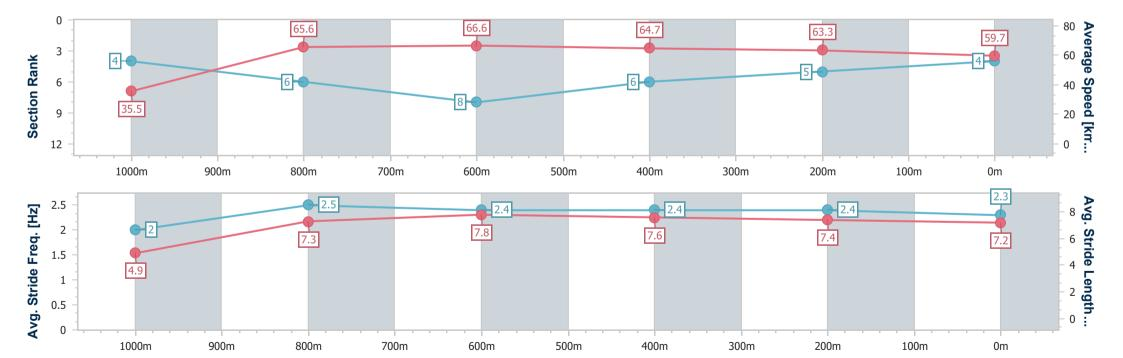
Race 4: RAYMOR – TAP INTO A WINNER Maiden Plate - 1050m AQUIS PARK



12 October 2024 - 14:59

Track Rating: Synthetic, Weather: Fine, Rail Position: True

Section	Overall	1000m	800m	600m	400m	200m
Section Times	1:01.83 [4] (0:05.05)	0:56.78 [4] (0:11.05)	0:45.73 [6] (0:10.93)	0:34.80 [8] (0:11.21)	0:23.59 [6] (0:11.43)	0:12.16 [5] (0:12.16)
Average Speed [km/h]	35.5	65.6	66.6	64.7	63.3	59.7
Top Speed [km/h]	56.1	69.6	69.8	66.4	64.9	64.6
Avg. Dist. to Rail [m]	1.2	0.9	2.1	2.3	2.3	3.3
Avg. Stride Freq. [Hz]	2.0	2.5	2.4	2.4	2.4	2.3
Avg. Stride Length [m]	4.9	7.3	7.8	7.6	7.4	7.2



Report Created: Sat 12 October 2024 15:14 GMT+10

[] Ranking at each section and finish

No data available at this section -:----

No data available NA





Horse/Jockey Name	Reemyya
Final Rank	5
Fastest Section Time (Section)	0:05.08 (Overall)
Top Speed [km/h] (Section)	70.7 (1000m)
Race State	Finished



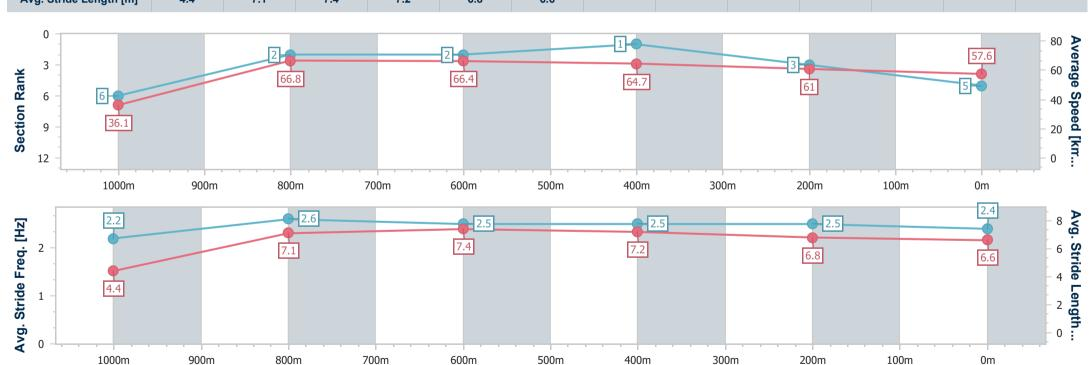
Race 4: RAYMOR – TAP INTO A WINNER Maiden Plate - 1050m AQUIS PARK



12 October 2024 - 14:59

Track Rating: Synthetic, Weather: Fine, Rail Position: True

Section	Overall	1000m	800m	600m	400m	200m
Section Times	1:01.97 [5] (0:05.08)	0:56.89 [6] (0:10.77)	0:46.12 [2] (0:10.91)	0:35.21 [2] (0:10.97)	0:24.24 [1] (0:11.78)	0:12.46 [3] (0:12.46)
Average Speed [km/h]	36.1	66.8	66.4	64.7	61.0	57.6
Top Speed [km/h]	59.1	70.7	66.7	66.7	62.6	60.0
Avg. Dist. to Rail [m]	3.9	1.4	1.0	2.0	1.2	0.7
Avg. Stride Freq. [Hz]	2.2	2.6	2.5	2.5	2.5	2.4
	4.4	7.1	7.4	7.2	6.8	6.6



Report Created: Sat 12 October 2024 15:14 GMT+10

[] Ranking at each section and finish

No data available at this section -:----

No data available NA



Page 6/11



Horse/Jockey Name	Modiste
Final Rank	6
Fastest Section Time (Section)	0:05.17 (Overall)
Top Speed [km/h] (Section)	67.2 (800m)
Race State	Finished



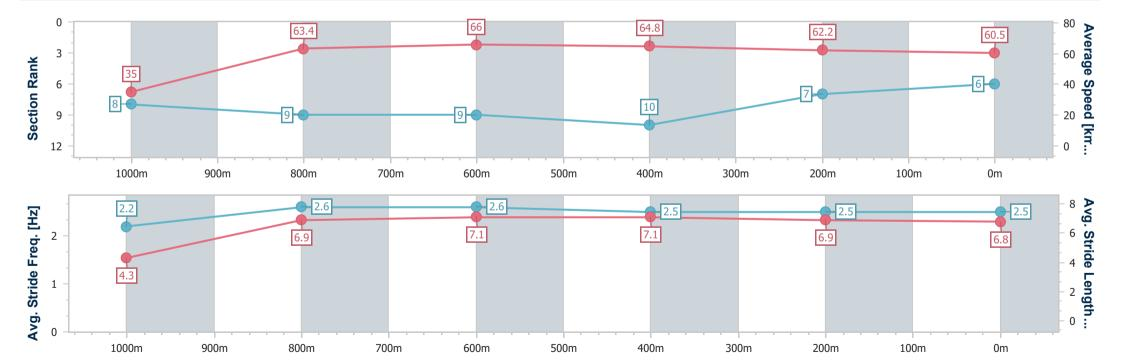
Race 4: RAYMOR – TAP INTO A WINNER Maiden Plate - 1050m AQUIS PARK



12 October 2024 - 14:59

Track Rating: Synthetic, Weather: Fine, Rail Position: True

	Section	Overall	1000m	800m	600m	400m	200m			
Se	ection Times	1:02.06 [6] (0:05.17)	0:56.89 [8] (0:11.35)	0:45.54 [9] (0:10.90)	0:34.64 [9] (0:11.11)	0:23.53 [10] (0:11.54)	0:11.99 [7] (0:11.99)			
Avera	ge Speed [km/h]	35.0	63.4	66.0	64.8	62.2	60.5			
Тор	Speed [km/h]	54.0	67.1	67.2	65.8	63.0	63.0			
Avg.	Dist. to Rail [m]	6.9	1.5	0.4	0.6	1.4	3.4			
Avg.	Stride Freq. [Hz]	2.2	2.6	2.6	2.5	2.5	2.5			
Avg. S	Stride Length [m]	4.3	6.9	7.1	7.1	6.9	6.8			



Report Created: Sat 12 October 2024 15:14 GMT+10

[] Ranking at each section and finish

No data available at this section -:----

No data available NA



Page 7/11



Horse/Jockey Name	Making History
Final Rank	7
Fastest Section Time (Section)	0:05.12 (Overall)
Top Speed [km/h] (Section)	69.1 (1000m)
Race State	Finished



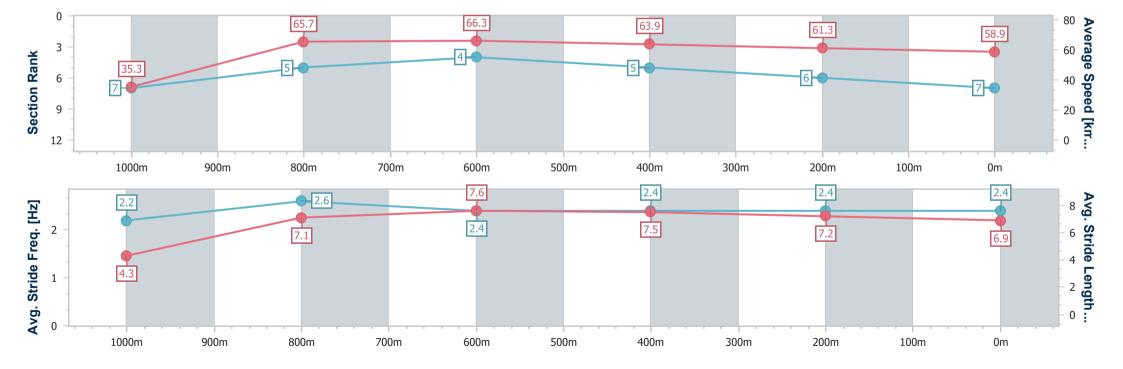
Race 4: RAYMOR – TAP INTO A WINNER Maiden Plate - 1050m AQUIS PARK



12 October 2024 - 14:59

Track Rating: Synthetic, Weather: Fine, Rail Position: True

Section	Overall	1000m	800m	600m	400m	200m			
Section Times	1:02.24 [7] (0:05.12)	0:57.12 [7] (0:10.93)	0:46.19 [5] (0:10.87)	0:35.32 [4] (0:11.28)	0:24.04 [5] (0:11.76)	0:12.28 [6] (0:12.28)			
Average Speed [km/h]	35.3	65.7	66.3	63.9	61.3	58.9			
Top Speed [km/h]	57.0	69.1	69.0	65.4	63.1	60.2			
Avg. Dist. to Rail [m]	0.5	0.2	0.6	0.7	0.9	1.9			
Avg. Stride Freq. [Hz]	2.2	2.6	2.4	2.4	2.4	2.4			
Avg. Stride Length [m]	4.3	7.1	7.6	7.5	7.2	6.9			



Report Created: Sat 12 October 2024 15:14 GMT+10

[] Ranking at each section and finish

No data available at this section -:----

No data available NA





Horse/Jockey Name	Gold Coast Millo
Final Rank	8
Fastest Section Time (Section)	0:05.31 (Overall)
Top Speed [km/h] (Section)	69.0 (800m)
Race State	Finished



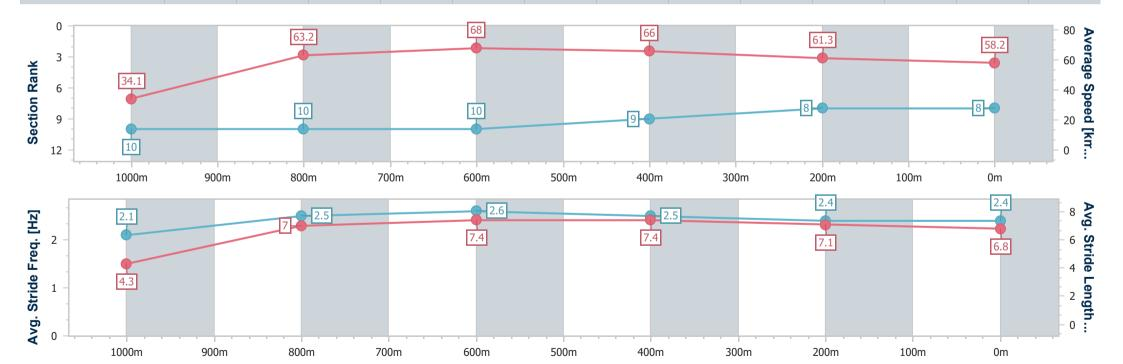
Race 4: RAYMOR – TAP INTO A WINNER Maiden Plate - 1050m AQUIS PARK



12 October 2024 - 14:59

Track Rating: Synthetic, Weather: Fine, Rail Position: True

Section	Overall	1000m	800m	600m	400m	200m
Section Times	1:02.79 [8] (0:05.31)	0:57.48 [10] (0:11.47)	0:46.01 [10] (0:10.68)	0:35.33 [10] (0:11.07)	0:24.26 [9] (0:11.81)	0:12.45 [8] (0:12.45)
Average Speed [km/h]	34.1	63.2	68.0	66.0	61.3	58.2
Top Speed [km/h]	52.2	68.3	69.0	67.6	62.4	60.4
Avg. Dist. to Rail [m]	9.6	3.1	1.8	3.0	3.0	2.7
Avg. Stride Freq. [Hz]	2.1	2.5	2.6	2.5	2.4	2.4
Avg. Stride Length [m]	4.3	7.0	7.4	7.4	7.1	6.8



Report Created: Sat 12 October 2024 15:14 GMT+10

[] Ranking at each section and finish

No data available at this section -:----

No data available NA



Page 9/11



Horse/Jockey Name	Southern Draw
Final Rank	9
Fastest Section Time (Section)	0:05.17 (Overall)
Top Speed [km/h] (Section)	69.8 (800m)
Race State	Finished



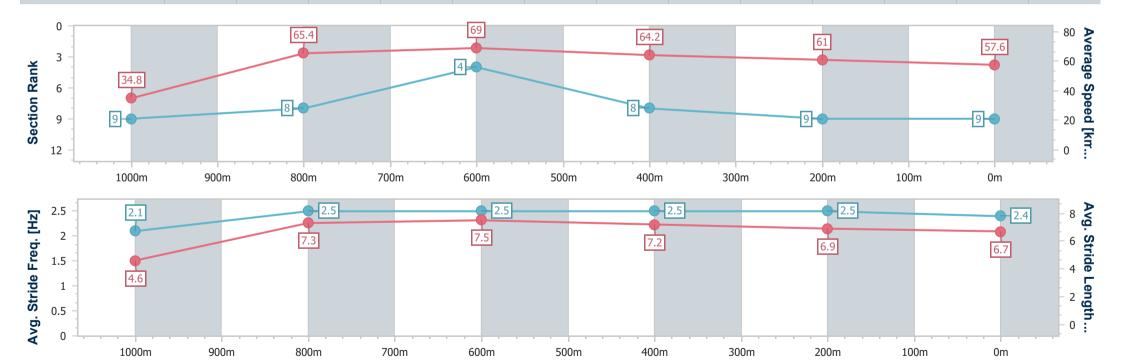
Race 4: RAYMOR – TAP INTO A WINNER Maiden Plate - 1050m AQUIS PARK



12 October 2024 - 14:59

Track Rating: Synthetic, Weather: Fine, Rail Position: True

Section	Overall	1000m	800m	600m	400m	200m
Section Times	1:03.02 [9] (0:05.17)	0:57.85 [9] (0:11.10)	0:46.75 [8] (0:10.65)	0:36.10 [4] (0:11.58)	0:24.52 [8] (0:11.98)	0:12.54 [9] (0:12.54)
Average Speed [km/h]	34.8	65.4	69.0	64.2	61.0	57.6
Top Speed [km/h]	55.7	67.8	69.8	68.6	62.3	60.6
Avg. Dist. to Rail [m]	7.7	3.6	3.8	6.7	5.8	7.3
Avg. Stride Freq. [Hz]	2.1	2.5	2.5	2.5	2.5	2.4
Avg. Stride Length [m]	4.6	7.3	7.5	7.2	6.9	6.7



Report Created: Sat 12 October 2024 15:14 GMT+10

[] Ranking at each section and finish

No data available at this section -:----

No data available NA



Page 10/11



Horse/Jockey Name	Joyous Steps
Final Rank	10
Fastest Section Time (Section)	0:05.04 (Overall)
Top Speed [km/h] (Section)	69.6 (800m)
Race State	Finished



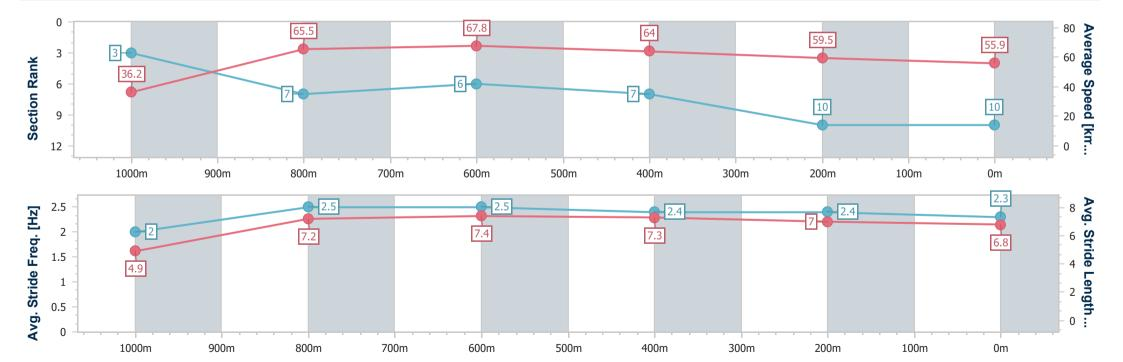
Race 4: RAYMOR – TAP INTO A WINNER Maiden Plate - 1050m AQUIS PARK



12 October 2024 - 14:59

Track Rating: Synthetic, Weather: Fine, Rail Position: True

Section	Overall	1000m	800m	600m	400m	200m
Section Times	1:03.46 [10] (0:05.04)	0:58.42 [3] (0:11.08)	0:47.34 [7] (0:10.81)	0:36.53 [6] (0:11.37)	0:25.16 [7] (0:12.19)	0:12.97 [10] (0:12.97)
Average Speed [km/h]	36.2	65.5	67.8	64.0	59.5	55.9
Top Speed [km/h]	55.1	69.3	69.6	67.3	60.3	59.1
Avg. Dist. to Rail [m]	5.0	3.0	3.1	3.1	3.1	3.3
Avg. Stride Freq. [Hz]	2.0	2.5	2.5	2.4	2.4	2.3
Avg. Stride Length [m]	4.9	7.2	7.4	7.3	7.0	6.8



Report Created: Sat 12 October 2024 15:14 GMT+10

[] Ranking at each section and finish

No data available at this section -:----

No data available NA



Page 11/11



Race 5: VULCAN DUOMAX: FORGED TOUGH BM58 Handicap - 1050m



12 October 2024 - 15:40

Track Rating: Synthetic, Weather: Fine, Rail Position: True

Section Field		3				Overall 1:00.70 (0:04.81)	1000m 0:55.89 (0:11.07)	800m 0:44.82 (0:10.77)	600m 0:34.05 (0:10.85)	400m 0:23.20 (0:11.29)	200m 0:11.91 (0:11.91)		Last 600m 0:34.05	
Rank	TAB	B Horse/Jockey	Barrier	Top Speed [km/h]	Fastest Section							Margin		Distance Travelled [m]
1	2	READY TO TORQUE	6	69.9	0:04.81	1:00.70 [1]	0:55.89 [1]	0:44.82 [1]	0:34.03 [2]	0:23.20 [1]	0:11.91 [1]	1:00.70	0:34.03	
		Jace McMurray		800m	Overall	(0:04.81)	(0:11.07)	(0:10.79)	(0:10.83)	(0:11.29)	(0:11.91)			
2	1	I AM VOODOO	8	69.0	0:04.89	1:00.73 [2]	0:55.84 [2]	0:44.70 [2]	0:34.08 [1]	0:23.08 [2]	0:11.86 [2]	0.2L	0:34.08	+2
		Corey Sutherland		800m	Overall	(0:04.89)	(0:11.14)	(0:10.62)	(0:11.00)	(0:11.22)	(0:11.86)			
3	8	ORSETTO	9	69.2	0:05.04	1:01.14 [3]	0:56.10 [3]	0:45.02 [3]	0:34.34 [3]	0:23.36 [3]	0:11.95 [3]	2.5L	0:34.34	+4
		Micheal Hellyer		800m	Overall	(0:05.04)	(0:11.08)	(0:10.68)	(0:10.98)	(0:11.41)	(0:11.95)			
4	5	RUSSIAN DIVA	2	69.0	0:05.29	1:01.22 [4]	0:55.93 [8]	0:44.64 [9]	0:34.03 [9]	0:23.15 [7]	0:11.84 [4]	2.9L	0:34.03	-2
		Paul Hammersley		800m	Overall	(0:05.29)	(0:11.29)	(0:10.61)	(0:10.88)	(0:11.31)	(0:11.84)			
5	6	SEVENTIES HIT	3	68.8	0:05.04	1:01.52 [5]	0:56.48 [4]	0:45.19 [6]	0:34.48 [7]	0:23.50 [6]	0:11.94 [6]	4.7L	0:34.48	+4
		Dan McGillivray		600m	Overall	(0:05.04)	(0:11.29)	(0:10.71)	(0:10.98)	(0:11.56)	(0:11.94)			
6	9	ROCK MELODY	5	70.5	0:05.09	1:01.90 [6]	0:56.81 [5]	0:45.52 [8]	0:34.93 [4]	0:23.81 [8]	0:12.22 [8]	6.7L	0:34.93	+8
		Yvette Lewis		800m	Overall	(0:05.09)	(0:11.29)	(0:10.59)	(0:11.12)	(0:11.59)	(0:12.22)			
7	10	THE BELL JAR	7	69.5	0:05.17	1:01.93 [7]	0:56.76 [6]	0:45.61 [5]	0:34.93 [6]	0:23.95 [5]	0:12.27 [7]	6.9L	0:34.93	+10
		Amy Graham		600m	Overall	(0:05.17)	(0:11.15)	(0:10.68)	(0:10.98)	(0:11.68)	(0:12.27)			
8	3	KING KRYPTOS	1	68.5	0:05.17	1:02.06 [8]	0:56.89 [7]	0:45.84 [4]	0:35.08 [5]	0:24.13 [4]	0:12.55 [5]	7.7L	0:35.08	+0
		Michael Murphy		800m	Overall	(0:05.17)	(0:11.05)	(0:10.76)	(0:10.95)	(0:11.58)	(0:12.55)			
9	7	LUXOR PRINCE	4	70.0	0:05.40	1:02.91 [9]	0:57.51 [9]	0:46.53 [7]	0:35.86 [8]	0:24.63 [9]	0:12.79 [9]	12.5L	0:35.86	+17
		Rikki Jamieson		800m	Overall	(0:05.40)	(0:10.98)	(0:10.67)	(0:11.23)	(0:11.84)	(0:12.79)			

Scratched: King's Gold (#4)

Report Created: Sat 12 October 2024 16:24 GMT+1 (Note: Timing is based on position data)

[] Ranking at each section and finish .:-..- No data available at this section

NA No data available

SCN Saddle cloth number
DNF Did not finish
DNT Did not track





Horse/Jockey Name	Ready To Torque
Final Rank	1
Fastest Section Time (Section)	0:04.81 (Overall)
Top Speed [km/h] (Section)	69.9 (800m)
Race State	Finished



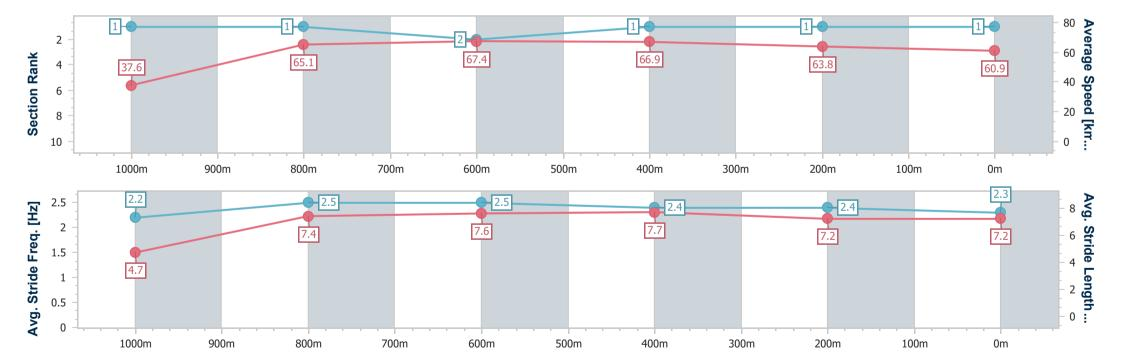
Race 5: VULCAN DUOMAX: FORGED TOUGH BM58 Handicap - AQUIS PARK 1050m



12 October 2024 - 15:40

Track Rating: Synthetic, Weather: Fine, Rail Position: True

Section	Overall	1000m	800m	600m	400m	200m			
Section Times	1:00.70 [1] (0:04.81)	0:55.89 [1] (0:11.07)	0:44.82 [1] (0:10.79)	0:34.03 [2] (0:10.83)	0:23.20 [1] (0:11.29)	0:11.91 [1] (0:11.91)			
Average Speed [km/h]	37.6	65.1	67.4	66.9	63.8	60.9			
Top Speed [km/h]	57.4	68.2	69.9	69.2	65.5	62.8			
Avg. Dist. to Rail [m]	4.7	1.4	1.8	1.2	2.6	4.5			
Avg. Stride Freq. [Hz]	2.2	2.5	2.5	2.4	2.4	2.3			
Avg. Stride Length [m]	4.7	7.4	7.6	7.7	7.2	7.2			



Report Created: Sat 12 October 2024 16:24 GMT+10

[] Ranking at each section and finish

No data available at this section -0----

No data available NA



Page 2/10



Horse/Jockey Name	I Am Voodoo
Final Rank	2
Fastest Section Time (Section)	0:04.89 (Overall)
Top Speed [km/h] (Section)	69.0 (800m)
Race State	Finished

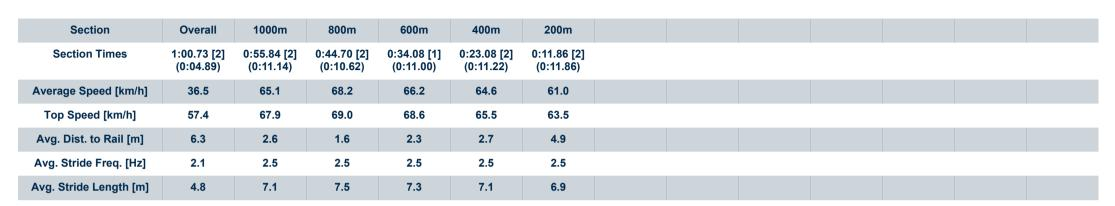


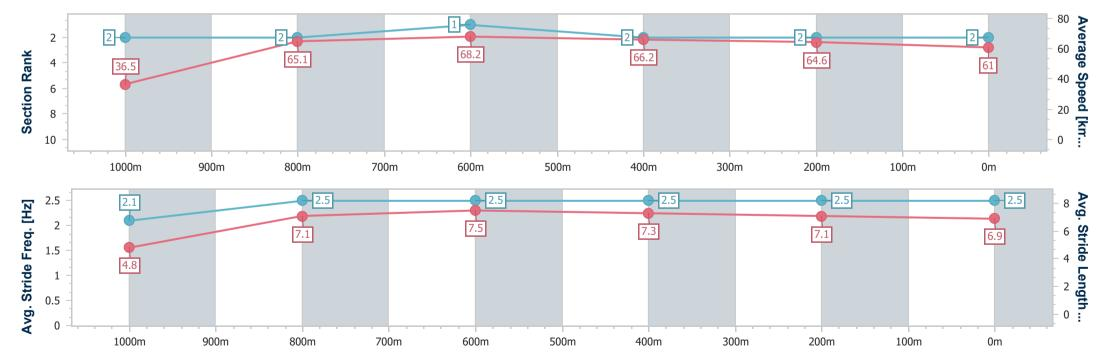
Race 5: VULCAN DUOMAX: FORGED TOUGH BM58 Handicap - AQUIS PARK 1050m



12 October 2024 - 15:40

Track Rating: Synthetic, Weather: Fine, Rail Position: True





Report Created: Sat 12 October 2024 16:24 GMT+10

[] Ranking at each section and finish

No data available at this section

NA No data available





Horse/Jockey Name	Orsetto	
Final Rank	3	
Fastest Section Time (Section)	0:05.04 (Overall)	
Top Speed [km/h] (Section)	69.2 (800m)	
Race State	Finished	

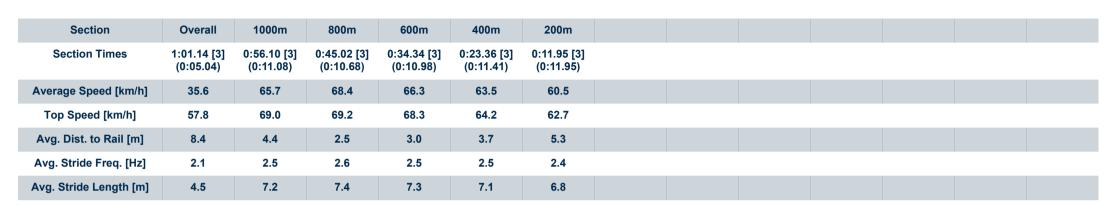


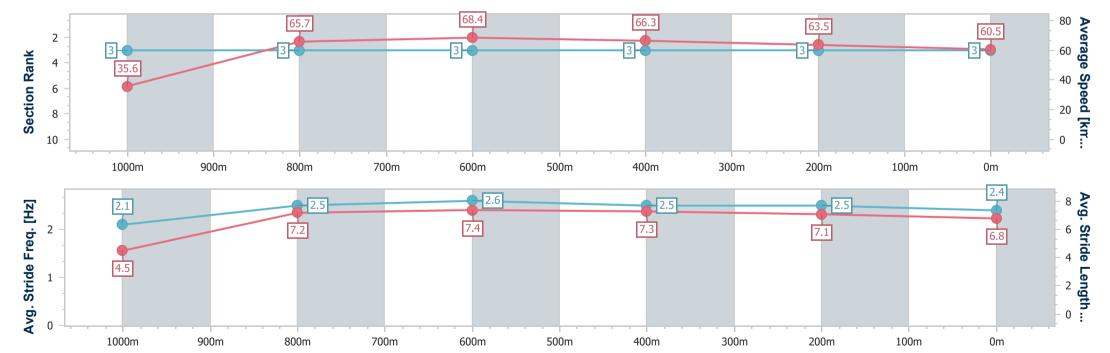
Race 5: VULCAN DUOMAX: FORGED TOUGH BM58 Handicap - AQUIS PARK 1050m



12 October 2024 - 15:40

Track Rating: Synthetic, Weather: Fine, Rail Position: True





Report Created: Sat 12 October 2024 16:24 GMT+10

Page 4/10

[] Ranking at each section and finish

No data available at this section -:----

NA

No data available





Horse/Jockey Name	Russian Diva
Final Rank	4
Fastest Section Time (Section)	0:05.29 (Overall)
Top Speed [km/h] (Section)	69.0 (800m)
Race State	Finished



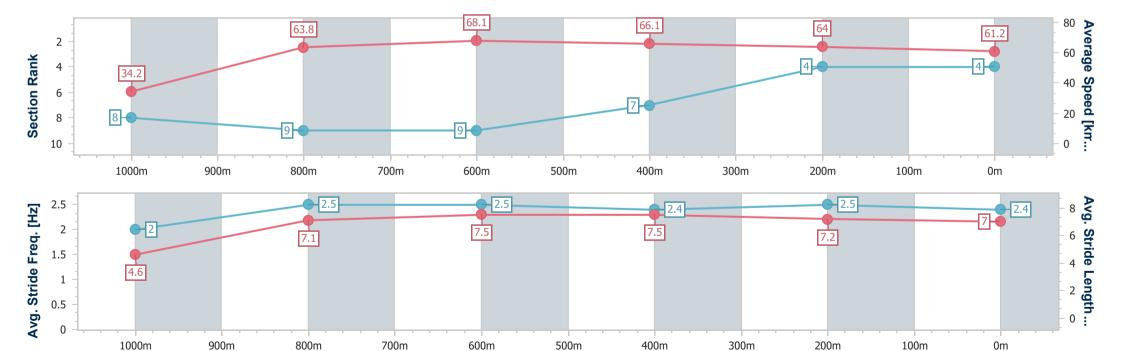
Race 5: VULCAN DUOMAX: FORGED TOUGH BM58 Handicap - AQUIS PARK 1050m



12 October 2024 - 15:40

Track Rating: Synthetic, Weather: Fine, Rail Position: True

Section	Overall	1000m	800m	600m	400m	200m			
Section Times	1:01.22 [4] (0:05.29)	0:55.93 [8] (0:11.29)	0:44.64 [9] (0:10.61)	0:34.03 [9] (0:10.88)	0:23.15 [7] (0:11.31)	0:11.84 [4] (0:11.84)			
Average Speed [km/h]	34.2	63.8	68.1	66.1	64.0	61.2			
Top Speed [km/h]	54.6	66.9	69.0	68.7	65.4	63.7			
Avg. Dist. to Rail [m]	1.1	1.4	0.4	0.4	4.8	9.1			
Avg. Stride Freq. [Hz]	2.0	2.5	2.5	2.4	2.5	2.4			
Avg. Stride Length [m]	4.6	7.1	7.5	7.5	7.2	7.0			



Report Created: Sat 12 October 2024 16:24 GMT+10

Ranking at each section and finish

No data available at this section -:----

No data available NA

[]



Page 5/10



Horse/Jockey Name	Seventies Hit
Final Rank	5
Fastest Section Time (Section)	0:05.04 (Overall)
Top Speed [km/h] (Section)	68.8 (600m)
Race State	Finished



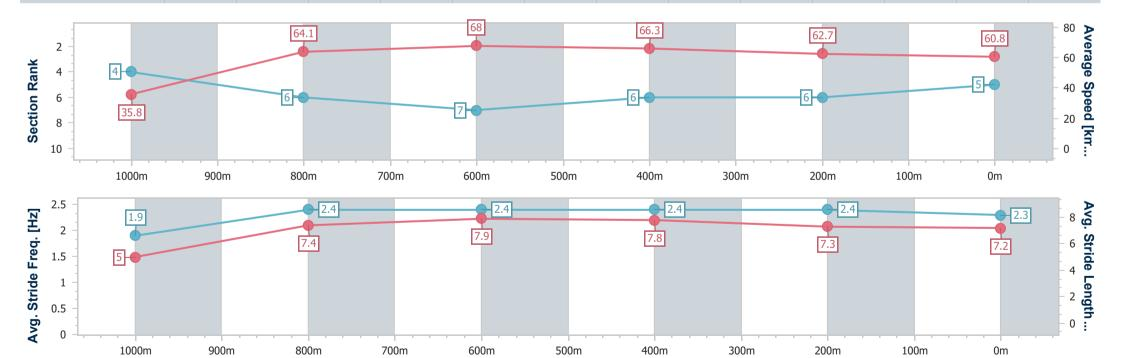
Race 5: VULCAN DUOMAX: FORGED TOUGH BM58 Handicap - AQUIS PARK 1050m



12 October 2024 - 15:40

Track Rating: Synthetic, Weather: Fine, Rail Position: True

Section	Overall	1000m	800m	600m	400m	200m			
Section Times	1:01.52 [5] (0:05.04)	0:56.48 [4] (0:11.29)	0:45.19 [6] (0:10.71)	0:34.48 [7] (0:10.98)	0:23.50 [6] (0:11.56)	0:11.94 [6] (0:11.94)			
Average Speed [km/h]	35.8	64.1	68.0	66.3	62.7	60.8			
Top Speed [km/h]	55.2	67.2	68.7	68.8	64.0	63.6			
Avg. Dist. to Rail [m]	3.2	1.9	2.0	2.3	5.2	7.7			
Avg. Stride Freq. [Hz]	1.9	2.4	2.4	2.4	2.4	2.3			
Avg. Stride Length [m]	5.0	7.4	7.9	7.8	7.3	7.2			



Report Created: Sat 12 October 2024 16:24 GMT+10

[] Ranking at each section and finish

No data available at this section -0----

No data available NA



Page 6/10



Horse/Jockey Name	Rock Melody
Final Rank	6
Fastest Section Time (Section)	0:05.09 (Overall)
Top Speed [km/h] (Section)	70.5 (800m)
Race State	Finished

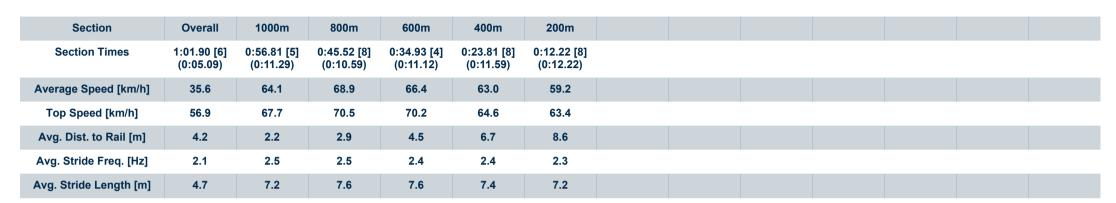


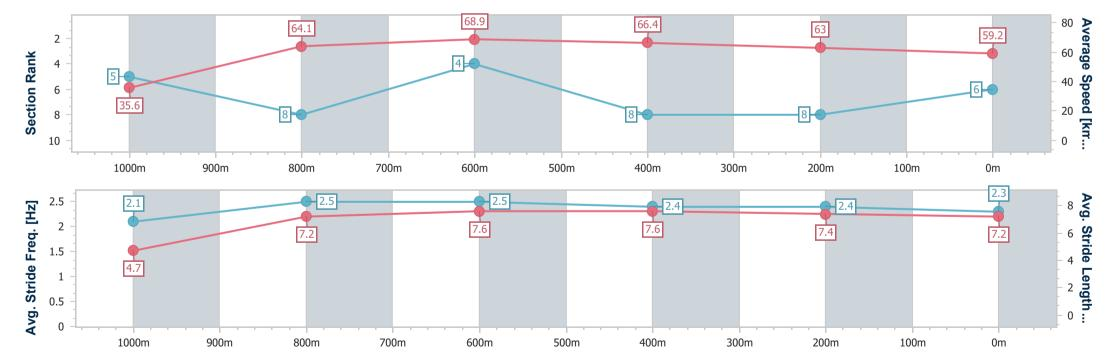
Race 5: VULCAN DUOMAX: FORGED TOUGH BM58 Handicap - AQUIS PARK 1050m



12 October 2024 - 15:40

Track Rating: Synthetic, Weather: Fine, Rail Position: True





Report Created: Sat 12 October 2024 16:24 GMT+10

[] Ranking at each section and finish

No data available at this section -:----

NA No data available



Page 7/10



Horse/Jockey Name	The Bell Jar
Final Rank	7
Fastest Section Time (Section)	0:05.17 (Overall)
Top Speed [km/h] (Section)	69.5 (600m)
Race State	Finished

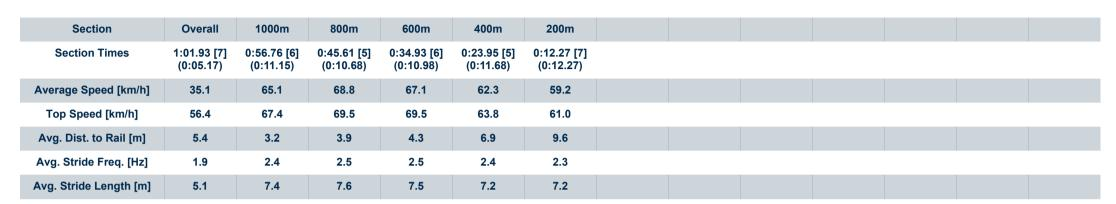


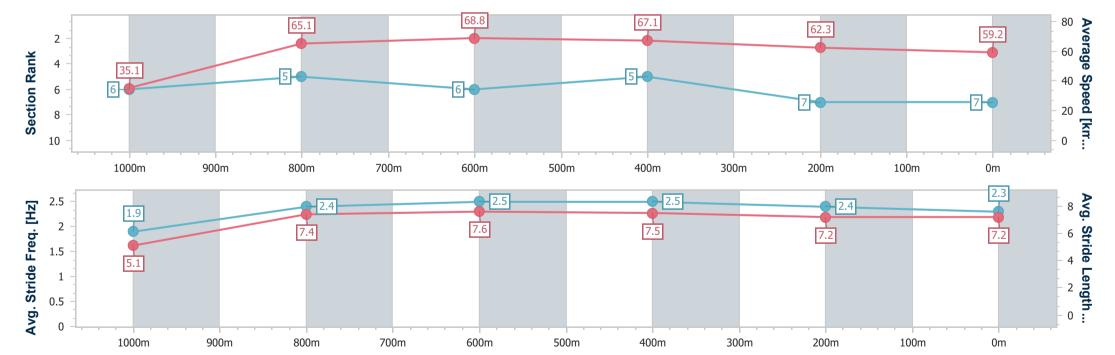
Race 5: VULCAN DUOMAX: FORGED TOUGH BM58 Handicap - AQUIS PARK 1050m



12 October 2024 - 15:40

Track Rating: Synthetic, Weather: Fine, Rail Position: True





Report Created: Sat 12 October 2024 16:24 GMT+10

[] Ranking at each section and finish

No data available at this section

NA No data available



Page 8/10



Horse/Jockey Name	King Kryptos
Final Rank	8
Fastest Section Time (Section)	0:05.17 (Overall)
Top Speed [km/h] (Section)	68.5 (800m)
Race State	Finished

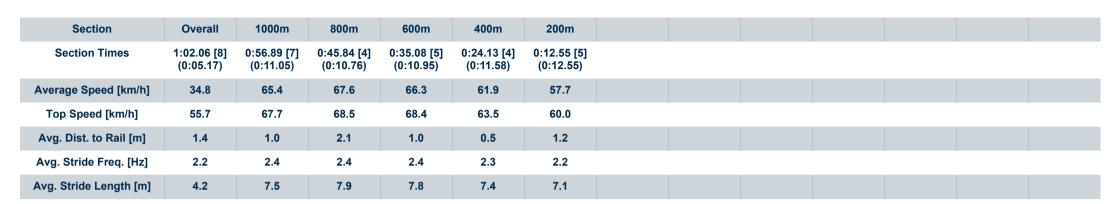


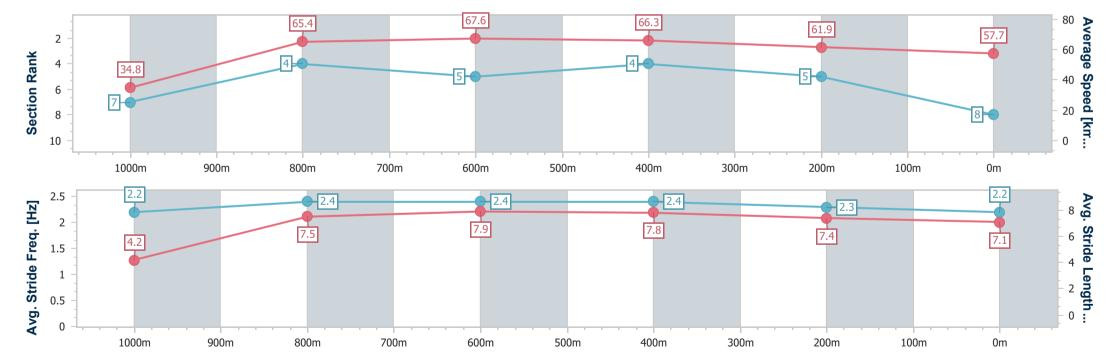
Race 5: VULCAN DUOMAX: FORGED TOUGH BM58 Handicap - AQUIS PARK 1050m



12 October 2024 - 15:40

Track Rating: Synthetic, Weather: Fine, Rail Position: True





Report Created: Sat 12 October 2024 16:24 GMT+10

[] Ranking at each section and finish

No data available at this section

NA No data available



Page 9/10



Horse/Jockey Name	Luxor Prince
Final Rank	9
Fastest Section Time (Section)	0:05.40 (Overall)
Top Speed [km/h] (Section)	70.0 (800m)
Race State	Finished

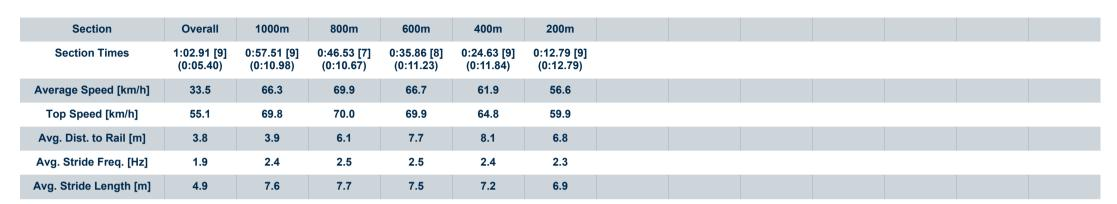


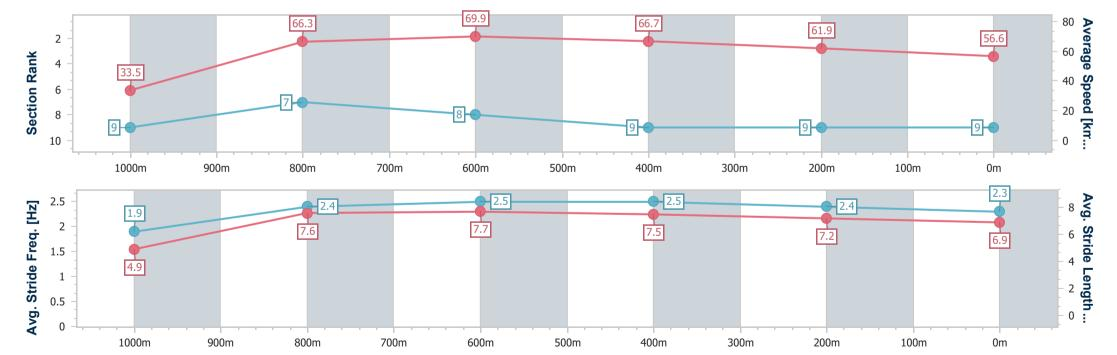
Race 5: VULCAN DUOMAX: FORGED TOUGH BM58 Handicap - AQUIS PARK 1050m



12 October 2024 - 15:40

Track Rating: Synthetic, Weather: Fine, Rail Position: True





Report Created: Sat 12 October 2024 16:24 GMT+10

[] Ranking at each section and finish

No data available at this section -:----

NA No data available



Page 10/10



Race 6: CAROMA: FLUSHING AWESOME! Maiden Handicap - 1540m



12 October 2024 - 16:21

Track Rating: Synthetic, Weather: Fine, Rail Position: True

Section Field		5				Overall 1:33.43 (0:10.29)	1400m 1:23.14 (0:11.37)	1200m 1:11.77 (0:10.98)	1000m 1:00.79 (0:11.38)	800m 0:49.41 (0:11.88)	600m 0:37.53 (0:11.99)	400m 0:25.54 (0:12.46)	Last 600m 0:37.53	
Rank	TAE	B Horse/Jockey	Barrier	Top Speed [km/h]	Fastest Section									Distance Travelled [m]
1	3	LAST LINE DANCE	8	65.8	0:10.29	1:33.43 [1]	1:23.14 [1]	1:11.77 [1]	1:00.62 [3]	0:49.30 [2]	0:37.50 [2]	0:25.54 [1]	0:37.50	
		Jace McMurray		1200m	Overall	(0:10.29)	(0:11.37)	(0:11.15)	(0:11.32)	(0:11.80)	(0:11.96)	(0:12.46)		
2	9	COCO JEWEL	10	66.0	0:10.30	1:33.89 [2]	1:23.59 [2]	1:12.15 [2]	1:01.15 [2]	0:49.87 [1]	0:37.99 [1]	0:25.98 [2]	0:37.99	+7
		Casey Waddell		1200m	Overall	(0:10.30)	(0:11.44)	(0:11.00)	(0:11.28)	(0:11.88)	(0:12.01)	(0:12.58)		
3	11	PENNIES DESTINY	5	65.4	0:10.73	1:34.08 [3]	1:23.35 [8]	1:11.52 [8]	1:00.36 [9]	0:48.92 [9]	0:37.33 [6]	0:25.30 [5]	0:37.33	+7
		Noriyuki Masuda		1200m	Overall	(0:10.73)	(0:11.83)	(0:11.16)	(0:11.44)	(0:11.59)	(0:12.03)	(0:12.55)		
4	13	MIANDA	12	65.8	0:10.99	1:34.24 [4]	1:23.25 [10]	1:11.65 [9]	1:00.47 [10]	0:49.24 [6]	0:37.59 [5]	0:25.67 [4]	0:37.59	-4
		Jade Hampson		1000m	Overall	(0:10.99)	(0:11.60)	(0:11.18)	(0:11.23)	(0:11.65)	(0:11.92)	(0:12.39)		
5	12	TELLS ME TO	1	65.2	0:10.54	1:36.27 [5]	1:25.73 [5]	1:14.34 [4]	1:03.05 [4]	0:51.62 [4]	0:39.88 [4]	0:27.75 [3]	0:39.88	-1
		Wanderson D'Avila		1400m	Overall	(0:10.54)	(0:11.39)	(0:11.29)	(0:11.43)	(0:11.74)	(0:12.13)	(0:13.10)		
6	7	SHOW 'EM NORM	4	65.3	0:10.62	1:36.54 [6]	1:25.92 [7]	1:14.30 [7]	1:02.98 [7]	0:51.26 [10]	0:39.38 [7]	0:27.00 [7]	0:39.38	+5
		Rikki Jamieson		1400m	Overall	(0:10.62)	(0:11.62)	(0:11.32)	(0:11.72)	(0:11.88)	(0:12.38)	(0:13.18)		
7	1	SHAPE OF WATER	2	64.4	0:10.59	1:38.86 [7]	1:28.27 [6]	1:16.78 [6]	1:05.48 [6]	0:53.76 [7]	0:41.40 [8]	0:28.58 [8]	0:41.40	+8
		Corey Sutherland		Overall	Overall	(0:10.59)	(0:11.49)	(0:11.30)	(0:11.72)	(0:12.36)	(0:12.82)	(0:13.90)		
8	8	ACTIVATED	6	67.9	0:10.52	1:40.70 [8]	1:30.18 [4]	1:18.84 [3]	1:08.06 [1]	0:56.55 [3]	0:44.40 [3]	0:31.26 [6]	0:44.40	+11
		Melea Castle		1200m	Overall	(0:10.52)	(0:11.34)	(0:10.78)	(0:11.51)	(0:12.15)	(0:13.14)	(0:14.82)		
9	2	KUBI KUDAKI	7	67.5	0:10.81	1:42.77 [9]	1:31.96 [9]	1:19.96 [10]	1:09.14 [8]	0:57.65 [8]	0:45.27 [9]	0:32.13 [9]	0:45.27	+14
		Michael Murphy		1200m	Overall	(0:10.81)	(0:12.00)	(0:10.82)	(0:11.49)	(0:12.38)	(0:13.14)	(0:14.59)		
10	4	RAINITIN	3	64.5	0:10.44	2:03.71 [10]	1:53.27 [3]	1:41.69 [5]	1:30.47 [5]	1:18.74 [5]	1:05.51 [10]	0:46.88 [10]	1:05.51	+23
		Kirk Matheson		1200m	Overall	(0:10.44)	(0:11.58)	(0:11.22)	(0:11.73)	(0:13.23)	(0:18.63)	(0:20.76)		

Scratched: Ready To Flirt (#5), Midnight Seas (#10), Slim Pickings (#6)

Report Created: Sat 12 October 2024 16:46 GMT+1 (Note: Timing is based on position data)

[] Ranking at each section and finish .:-..- No data available at this section

NA No data available

SCN Saddle cloth number
DNF Did not finish
DNT Did not track

data processed by TRIPLESDATA



Race 6: CAROMA: FLUSHING AWESOME! Maiden Handicap - 1540m



12 October 2024 - 16:21

Track Rating: Synthetic, Weather: Fine, Rail Position: True

 Section
 200m
 Last 600m

 Field Times
 0:13.08 (0:13.08)
 0:37.53

David.	TAD								
Kank	IAB	Horse/Jockey	Barrier	Top Speed [km/h]	Fastest Section		Margin		Distance Travelled [m]
1	3	LAST LINE DANCE	8	65.8	0:10.29	0:13.08 [1]	1:33.43	0:37.50	
		Jace McMurray		1200m	Overall	(0:13.08)			
2	9	COCO JEWEL	10	66.0	0:10.30	0:13.40 [2]	2.5L	0:37.99	+7
		Casey Waddell		1200m	Overall	(0:13.40)			
3	11	PENNIES DESTINY	5	65.4	0:10.73	0:12.75 [4]	3.5L	0:37.33	+7
		Noriyuki Masuda		1200m	Overall	(0:12.75)			
4	13	MIANDA	12	65.8	0:10.99	0:13.28 [3]	4.3L	0:37.59	-4
		Jade Hampson		1000m	Overall	(0:13.28)			
5	12	TELLS ME TO	1	65.2	0:10.54	0:14.65 [5]	16.1L	0:39.88	-1
		Wanderson D'Avila		1400m	Overall	(0:14.65)			
6	7	SHOW 'EM NORM	4	65.3	0:10.62	0:13.82 [6]	17.6L	0:39.38	+5
		Rikki Jamieson		1400m	Overall	(0:13.82)			
7	1	SHAPE OF WATER	2	64.4	0:10.59	0:14.68 [7]	31.1L	0:41.40	+8
		Corey Sutherland		Overall	Overall	(0:14.68)			
8	8	ACTIVATED	6	67.9	0:10.52	0:16.44 [8]	41.9L	0:44.40	+11
		Melea Castle		1200m	Overall	(0:16.44)			
9	2	KUBI KUDAKI	7	67.5	0:10.81	0:17.54 [9]	53.9L	0:45.27	+14
		Michael Murphy		1200m	Overall	(0:17.54)			
10	4	RAINITIN	3	64.5	0:10.44	0:26.12 [10]	53.9L	1:05.51	+23
		Kirk Matheson		1200m	Overall	(0:26.12)			

Scratched: Ready To Flirt (#5), Midnight Seas (#10), Slim Pickings (#6)

Report Created: Sat 12 October 2024 16:46 GMT+1 (Note: Timing is based on position data)

[] Ranking at each section and finish
-:---- No data available at this section

NA No data available

SCN Saddle cloth number
DNF Did not finish
DNT Did not track



Page 2/12



Horse/Jockey Name **Last Line Dance Final Rank Fastest Section Time (Section)** 0:10.29 (Overall) Top Speed [km/h] (Section) 65.8 (1200m) Race State Finished



Aguis Park Gold Coast Poly QLD Professional

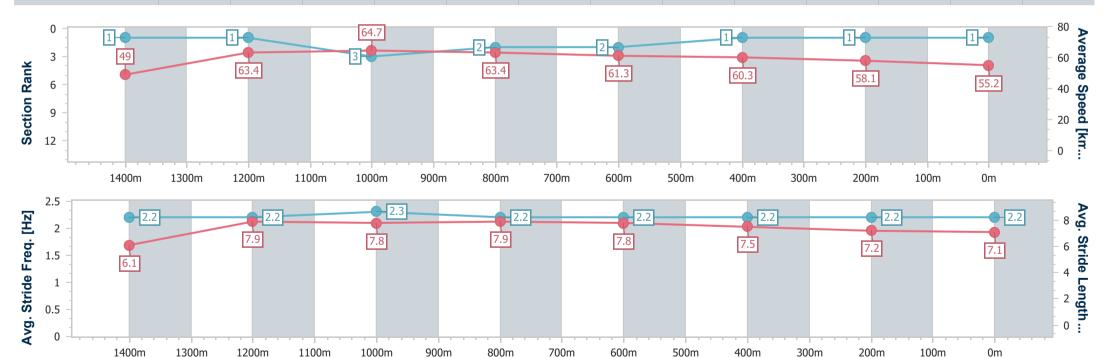
Race 6: CAROMA: FLUSHING AWESOME! Maiden Handicap - AQUIS PARK 1540m



12 October 2024 - 16:21

Track Rating: Synthetic, Weather: Fine, Rail Position: True

Section	Overall	1400m	1200m	1000m	800m	600m	400m	200m			
Section Times	1:33.43 [1] (0:10.29)	1:23.14 [1] (0:11.37)	1:11.77 [1] (0:11.15)	1:00.62 [3] (0:11.32)	0:49.30 [2] (0:11.80)	0:37.50 [2] (0:11.96)	0:25.54 [1] (0:12.46)	0:13.08 [1] (0:13.08)			
Average Speed [km/h]	49.0	63.4	64.7	63.4	61.3	60.3	58.1	55.2			
Top Speed [km/h]	64.5	64.4	65.8	64.6	62.4	61.2	58.8	57.1			
Avg. Dist. to Rail [m]	7.2	1.0	0.1	0.2	0.7	0.7	2.0	5.3			
Avg. Stride Freq. [Hz]	2.2	2.2	2.3	2.2	2.2	2.2	2.2	2.2			
Avg. Stride Length [m]	6.1	7.9	7.8	7.9	7.8	7.5	7.2	7.1			



Report Created: Sat 12 October 2024 16:46 GMT+10

[] Ranking at each section and finish

No data available at this section -:----

NA No data available



Page 3/12



Horse/Jockey Name	Coco Jewel
Final Rank	2
Fastest Section Time (Section)	0:10.30 (Overall)
Top Speed [km/h] (Section)	66.0 (1200m)
Race State	Finished



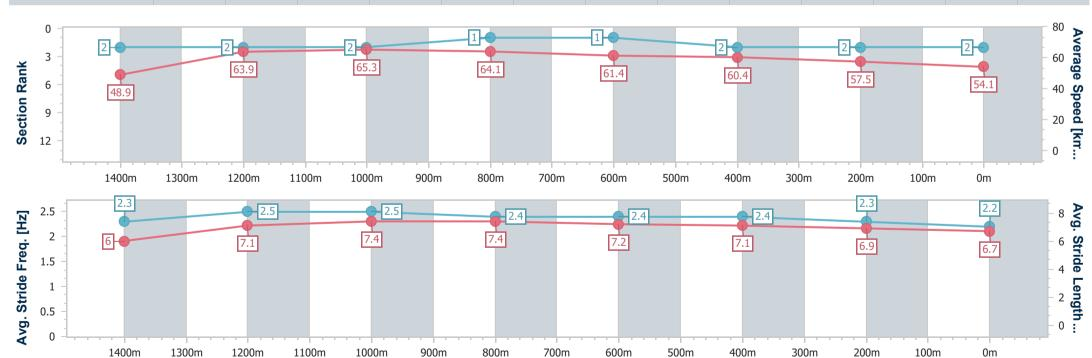
Race 6: CAROMA: FLUSHING AWESOME! Maiden Handicap - AQUIS PARK 1540m



12 October 2024 - 16:21

Track Rating: Synthetic, Weather: Fine, Rail Position: True

Section	Overall	1400m	1200m	1000m	800m	600m	400m	200m			
Section Times	1:33.89 [2] (0:10.30)	1:23.59 [2] (0:11.44)	1:12.15 [2] (0:11.00)	1:01.15 [2] (0:11.28)	0:49.87 [1] (0:11.88)	0:37.99 [1] (0:12.01)	0:25.98 [2] (0:12.58)	0:13.40 [2] (0:13.40)			
Average Speed [km/h]	48.9	63.9	65.3	64.1	61.4	60.4	57.5	54.1			
Top Speed [km/h]	64.4	64.3	66.0	65.7	62.7	61.9	58.5	55.7			
Avg. Dist. to Rail [m]	8.4	1.5	1.6	1.4	2.2	2.0	2.8	6.7			
Avg. Stride Freq. [Hz]	2.3	2.5	2.5	2.4	2.4	2.4	2.3	2.2			
Avg. Stride Length [m]	6.0	7.1	7.4	7.4	7.2	7.1	6.9	6.7			



Report Created: Sat 12 October 2024 16:46 GMT+10

[] Ranking at each section and finish

No data available at this section -0----

NA No data available



Page 4/12



Horse/Jockey Name	Pennies Destiny
Final Rank	3
Fastest Section Time (Section)	0:10.73 (Overall)
Top Speed [km/h] (Section)	65.4 (1200m)
Race State	Finished



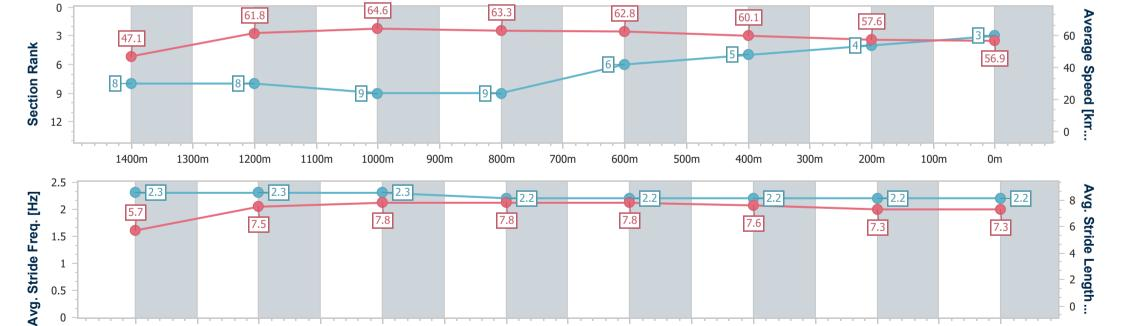
Race 6: CAROMA: FLUSHING AWESOME! Maiden Handicap - AQUIS PARK 1540m



12 October 2024 - 16:21

Track Rating: Synthetic, Weather: Fine, Rail Position: True

Section	Overall	1400m	1200m	1000m	800m	600m	400m	200m			
Section Times	1:34.08 [3] (0:10.73)	1:23.35 [8] (0:11.83)	1:11.52 [8] (0:11.16)	1:00.36 [9] (0:11.44)	0:48.92 [9] (0:11.59)	0:37.33 [6] (0:12.03)	0:25.30 [5] (0:12.55)	0:12.75 [4] (0:12.75)			
Average Speed [km/h]	47.1	61.8	64.6	63.3	62.8	60.1	57.6	56.9			
Top Speed [km/h]	61.5	64.0	65.4	64.2	63.4	62.0	58.9	57.5			
Avg. Dist. to Rail [m]	5.3	2.1	1.2	1.1	2.2	1.6	3.6	5.1			
Avg. Stride Freq. [Hz]	2.3	2.3	2.3	2.2	2.2	2.2	2.2	2.2			
Avg. Stride Length [m]	5.7	7.5	7.8	7.8	7.8	7.6	7.3	7.3			



700m

600m

500m

400m

Report Created: Sat 12 October 2024 16:46 GMT+10

1300m

1200m

1100m

1000m

900m

800m

[] Ranking at each section and finish

No data available at this section -0----

1400m

NA No data available



100m

0m

200m

300m

Page 5/12



Horse/Jockey Name	Mianda
Final Rank	4
Fastest Section Time (Section)	0:10.99 (Overall)
Top Speed [km/h] (Section)	65.8 (1000m)
Race State	Finished



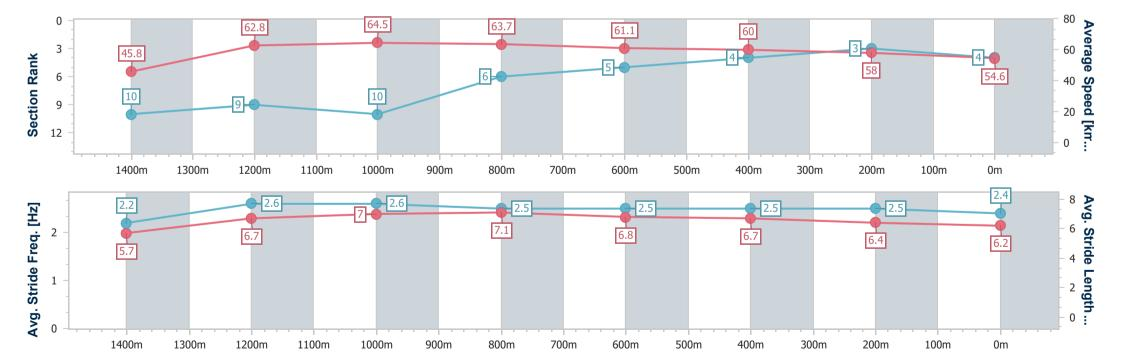
Race 6: CAROMA: FLUSHING AWESOME! Maiden Handicap - AQUIS PARK 1540m



12 October 2024 - 16:21

Track Rating: Synthetic, Weather: Fine, Rail Position: True

Section	Overall	1400m	1200m	1000m	800m	600m	400m	200m			
Section Times	1:34.24 [4] (0:10.99)	1:23.25 [10] (0:11.60)	1:11.65 [9] (0:11.18)	1:00.47 [10] (0:11.23)	0:49.24 [6] (0:11.65)	0:37.59 [5] (0:11.92)	0:25.67 [4] (0:12.39)	0:13.28 [3] (0:13.28)			
Average Speed [km/h]	45.8	62.8	64.5	63.7	61.1	60.0	58.0	54.6			
Top Speed [km/h]	61.6	64.4	65.5	65.8	62.0	61.4	59.2	55.8			
Avg. Dist. to Rail [m]	9.3	1.3	0.5	0.8	1.6	1.1	2.3	5.6			
Avg. Stride Freq. [Hz]	2.2	2.6	2.6	2.5	2.5	2.5	2.5	2.4			
Avg. Stride Length [m]	5.7	6.7	7.0	7.1	6.8	6.7	6.4	6.2			



Report Created: Sat 12 October 2024 16:46 GMT+10

[] Ranking at each section and finish

No data available at this section -0----

NA No data available



Page 6/12



Horse/Jockey Name	Tells Me To
Final Rank	5
Fastest Section Time (Section)	0:10.54 (Overall)
Top Speed [km/h] (Section)	65.2 (1400m)
Race State	Finished



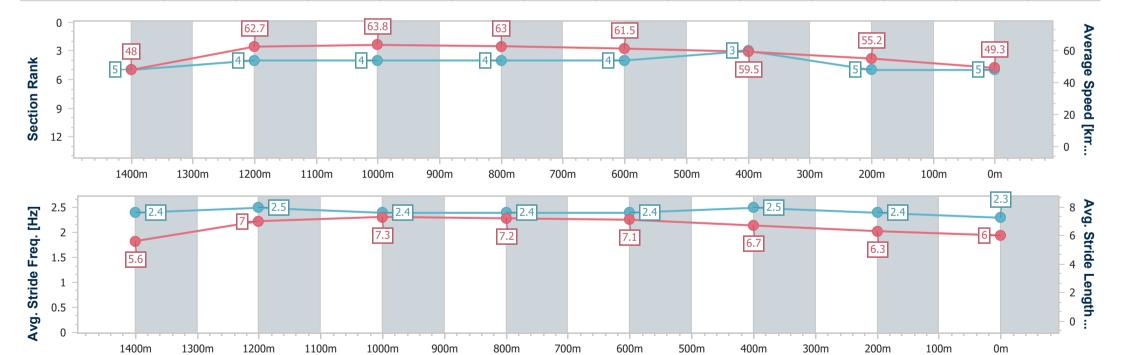
Race 6: CAROMA: FLUSHING AWESOME! Maiden Handicap - AQUIS PARK 1540m



12 October 2024 - 16:21

Track Rating: Synthetic, Weather: Fine, Rail Position: True

Section	Overall	1400m	1200m	1000m	800m	600m	400m	200m			
Section Times	1:36.27 [5] (0:10.54)	1:25.73 [5] (0:11.39)	1:14.34 [4] (0:11.29)	1:03.05 [4] (0:11.43)	0:51.62 [4] (0:11.74)	0:39.88 [4] (0:12.13)	0:27.75 [3] (0:13.10)	0:14.65 [5] (0:14.65)			
Average Speed [km/h]	48.0	62.7	63.8	63.0	61.5	59.5	55.2	49.3			
Top Speed [km/h]	62.6	65.2	65.0	64.5	63.1	62.0	57.4	52.9			
Avg. Dist. to Rail [m]	1.3	1.1	0.2	0.2	0.6	0.7	2.2	4.1			
Avg. Stride Freq. [Hz]	2.4	2.5	2.4	2.4	2.4	2.5	2.4	2.3			
Avg. Stride Length [m]	5.6	7.0	7.3	7.2	7.1	6.7	6.3	6.0			



Report Created: Sat 12 October 2024 16:46 GMT+10

[] Ranking at each section and finish

No data available at this section -0----

NA No data available



Page 7/12



Horse/Jockey Name	Show 'Em Norm
Final Rank	6
Fastest Section Time (Section)	0:10.62 (Overall)
Top Speed [km/h] (Section)	65.3 (1400m)
Race State	Finished



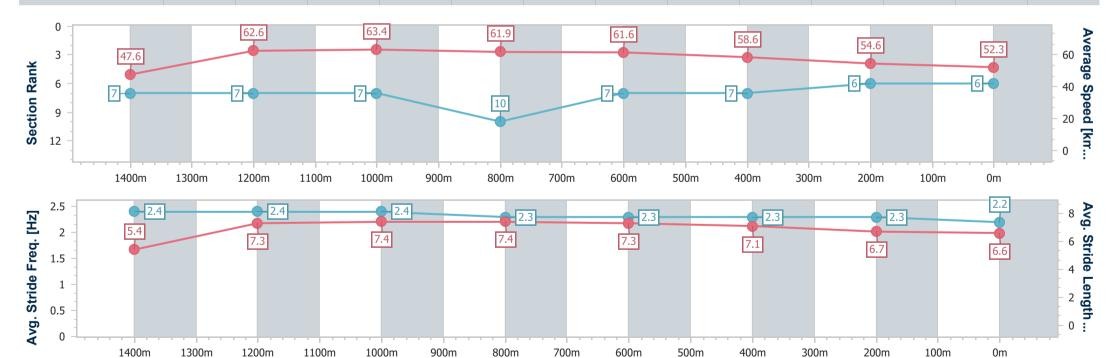
Race 6: CAROMA: FLUSHING AWESOME! Maiden Handicap - AQUIS PARK 1540m



12 October 2024 - 16:21

Track Rating: Synthetic, Weather: Fine, Rail Position: True

Section	Overall	1400m	1200m	1000m	800m	600m	400m	200m			
Section Times	1:36.54 [6] (0:10.62)	1:25.92 [7] (0:11.62)	1:14.30 [7] (0:11.32)	1:02.98 [7] (0:11.72)	0:51.26 [10] (0:11.88)	0:39.38 [7] (0:12.38)	0:27.00 [7] (0:13.18)	0:13.82 [6] (0:13.82)			
Average Speed [km/h]	47.6	62.6	63.4	61.9	61.6	58.6	54.6	52.3			
Top Speed [km/h]	63.1	65.3	65.1	63.9	62.2	61.9	55.4	53.7			
Avg. Dist. to Rail [m]	4.3	1.4	2.2	2.5	2.2	1.6	2.0	5.2			
Avg. Stride Freq. [Hz]	2.4	2.4	2.4	2.3	2.3	2.3	2.3	2.2			
Avg. Stride Length [m]	5.4	7.3	7.4	7.4	7.3	7.1	6.7	6.6			



Report Created: Sat 12 October 2024 16:46 GMT+10

[] Ranking at each section and finish

No data available at this section -0----

NA No data available



Page 8/12



Horse/Jockey Name	Shape Of Water
Final Rank	7
Fastest Section Time (Section)	0:10.59 (Overall)
Top Speed [km/h] (Section)	64.4 (Overall)
Race State	Finished



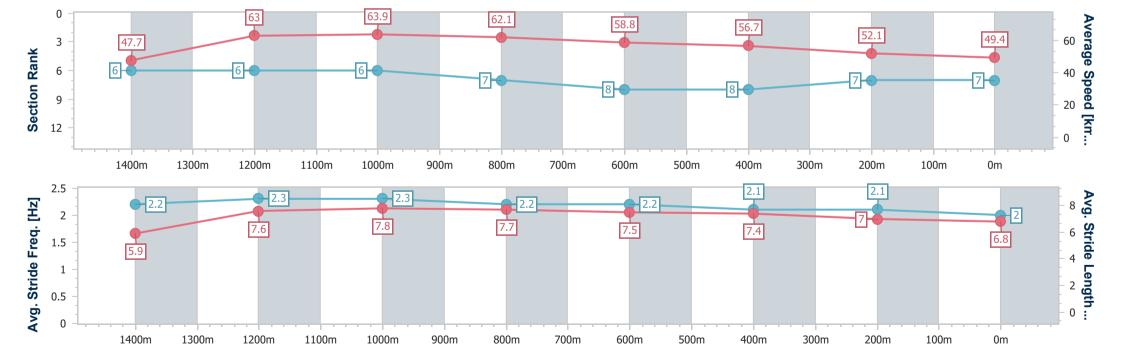
Race 6: CAROMA: FLUSHING AWESOME! Maiden Handicap - AQUIS PARK 1540m



12 October 2024 - 16:21

Track Rating: Synthetic, Weather: Fine, Rail Position: True

Section	Overall	1400m	1200m	1000m	800m	600m	400m	200m			
Section Times	1:38.86 [7] (0:10.59)	1:28.27 [6] (0:11.49)	1:16.78 [6] (0:11.30)	1:05.48 [6] (0:11.72)	0:53.76 [7] (0:12.36)	0:41.40 [8] (0:12.82)	0:28.58 [8] (0:13.90)	0:14.68 [7] (0:14.68)			
Average Speed [km/h]	47.7	63.0	63.9	62.1	58.8	56.7	52.1	49.4			
Top Speed [km/h]	64.4	64.4	64.2	62.9	61.2	59.4	53.3	50.6			
Avg. Dist. to Rail [m]	1.9	1.1	2.3	3.3	2.4	1.9	3.0	3.4			
Avg. Stride Freq. [Hz]	2.2	2.3	2.3	2.2	2.2	2.1	2.1	2.0			
Avg. Stride Length [m]	5.9	7.6	7.8	7.7	7.5	7.4	7.0	6.8			



Report Created: Sat 12 October 2024 16:46 GMT+10

[] Ranking at each section and finish

No data available at this section -0----

NA No data available



Page 9/12



Horse/Jockey Name	Activated
Final Rank	8
Fastest Section Time (Section)	0:10.52 (Overall)
Top Speed [km/h] (Section)	67.9 (1200m)
Race State	Finished



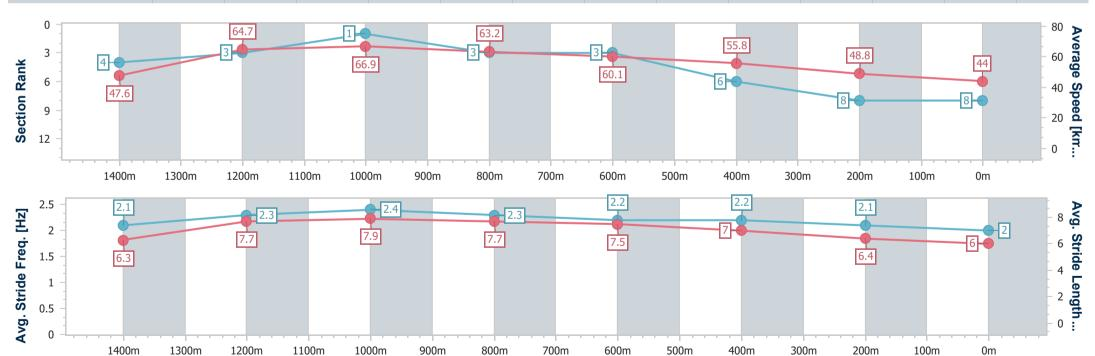
Race 6: CAROMA: FLUSHING AWESOME! Maiden Handicap - AQUIS PARK 1540m



12 October 2024 - 16:21

Track Rating: Synthetic, Weather: Fine, Rail Position: True

Section	Overall	1400m	1200m	1000m	800m	600m	400m	200m		
Section Times	1:40.70 [8] (0:10.52)	1:30.18 [4] (0:11.34)	1:18.84 [3] (0:10.78)	1:08.06 [1] (0:11.51)	0:56.55 [3] (0:12.15)	0:44.40 [3] (0:13.14)	0:31.26 [6] (0:14.82)	0:16.44 [8] (0:16.44)		
Average Speed [km/h]	47.6	64.7	66.9	63.2	60.1	55.8	48.8	44.0		
Top Speed [km/h]	65.0	66.9	67.9	65.8	61.8	58.4	52.1	46.1		
Avg. Dist. to Rail [m]	5.1	2.5	2.5	2.3	2.8	3.5	1.6	0.7		
Avg. Stride Freq. [Hz]	2.1	2.3	2.4	2.3	2.2	2.2	2.1	2.0		
Avg. Stride Length [m]	6.3	7.7	7.9	7.7	7.5	7.0	6.4	6.0		



Report Created: Sat 12 October 2024 16:46 GMT+10

Ranking at each section and finish

[] No data available at this section -0----

NA No data available



Page 10/12



Horse/Jockey Name	Kubi Kudaki
Final Rank	9
Fastest Section Time (Section)	0:10.81 (Overall)
Top Speed [km/h] (Section)	67.5 (1200m)
Race State	Finished



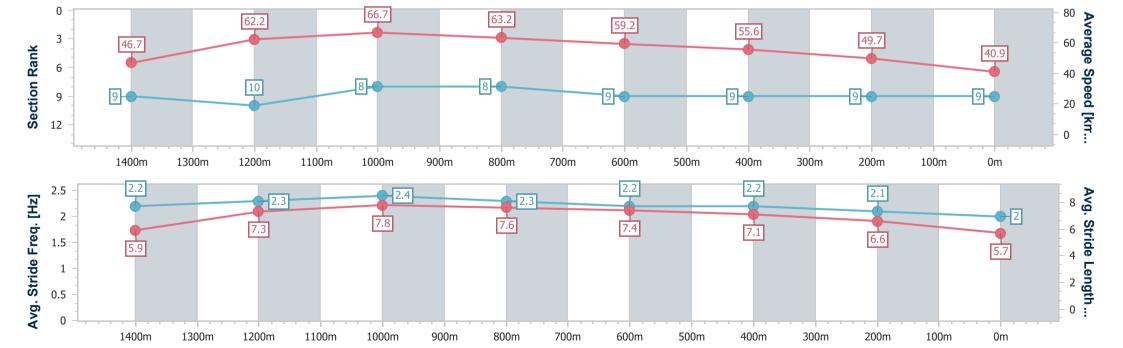
Race 6: CAROMA: FLUSHING AWESOME! Maiden Handicap - AQUIS PARK 1540m



12 October 2024 - 16:21

Track Rating: Synthetic, Weather: Fine, Rail Position: True

Section	Overall	1400m	1200m	1000m	800m	600m	400m	200m			
Section Times	1:42.77 [9] (0:10.81)	1:31.96 [9] (0:12.00)	1:19.96 [10] (0:10.82)	1:09.14 [8] (0:11.49)	0:57.65 [8] (0:12.38)	0:45.27 [9] (0:13.14)	0:32.13 [9] (0:14.59)	0:17.54 [9] (0:17.54)			
Average Speed [km/h]	46.7	62.2	66.7	63.2	59.2	55.6	49.7	40.9			
Top Speed [km/h]	63.6	64.7	67.5	65.6	61.0	57.2	52.8	47.1			
Avg. Dist. to Rail [m]	8.0	4.5	3.3	3.2	3.8	3.3	2.6	3.1			
Avg. Stride Freq. [Hz]	2.2	2.3	2.4	2.3	2.2	2.2	2.1	2.0			
Avg. Stride Length [m]	5.9	7.3	7.8	7.6	7.4	7.1	6.6	5.7			



Report Created: Sat 12 October 2024 16:46 GMT+10

[] Ranking at each section and finish

No data available at this section -0----

NA No data available



Page 11/12



Horse/Jockey Name	Rainitin
Final Rank	10
Fastest Section Time (Section)	0:10.44 (Overall)
Top Speed [km/h] (Section)	64.5 (1200m)
Race State	Finished



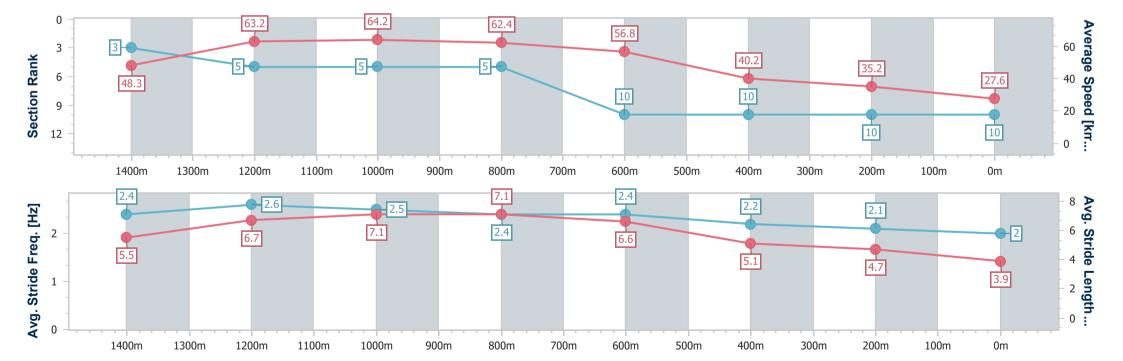
Race 6: CAROMA: FLUSHING AWESOME! Maiden Handicap - AQUIS PARK 1540m



12 October 2024 - 16:21

Track Rating: Synthetic, Weather: Fine, Rail Position: True

Section	Overall	1400m	1200m	1000m	800m	600m	400m	200m			
Section Times	2:03.71 [10] (0:10.44)	1:53.27 [3] (0:11.58)	1:41.69 [5] (0:11.22)	1:30.47 [5] (0:11.73)	1:18.74 [5] (0:13.23)	1:05.51 [10] (0:18.63)	0:46.88 [10] (0:20.76)	0:26.12 [10] (0:26.12)			
Average Speed [km/h]	48.3	63.2	64.2	62.4	56.8	40.2	35.2	27.6			
Top Speed [km/h]	62.1	64.4	64.5	63.5	60.9	49.0	36.5	34.9			
Avg. Dist. to Rail [m]	3.9	2.1	4.3	5.7	7.6	7.9	8.0	7.9			
Avg. Stride Freq. [Hz]	2.4	2.6	2.5	2.4	2.4	2.2	2.1	2.0			
Avg. Stride Length [m]	5.5	6.7	7.1	7.1	6.6	5.1	4.7	3.9			



Report Created: Sat 12 October 2024 16:46 GMT+10

[] Ranking at each section and finish

No data available at this section -0----

NA No data available



Page 12/12



Race 7: TRADELINK: PLUMBING MADE EASY BM58 Handicap - 1540m



12 October 2024 - 16:55

Track Rating: Synthetic, Weather: Fine, Rail Position: True

Sectio Field 1		5				Overall 1:32.31 (0:10.11)	1400m 1:22.20 (0:11.13)	1200m 1:11.07 (0:11.14)	1000m 0:59.93 (0:11.73)	800m 0:48.20 (0:11.70)	600m 0:36.50 (0:11.81)	400m 0:24.69 (0:12.06)	Last 600m 0:36.50	
Rank	TAB	B Horse/Jockey	Barrier	Top Speed [km/h]	Fastest Section									Distance Travelled [m]
1	2	CHERBOURG	9	65.9	0:10.23	1:32.31 [1]	1:22.08 [3]	1:10.79 [4]	0:59.60 [4]	0:47.81 [4]	0:36.12 [5]	0:24.48 [4]	0:36.12	
		Corey Sutherland		1400m	Overall	(0:10.23)	(0:11.29)	(0:11.19)	(0:11.79)	(0:11.69)	(0:11.64)	(0:12.03)		
2	4	EXPOSITION	12	67.3	0:10.17	1:32.32 [2]	1:22.15 [2]	1:11.00 [2]	0:59.91 [2]	0:48.21 [1]	0:36.51 [1]	0:24.70 [1]	0:36.51	+3
		Jade Hampson		1400m	Overall	(0:10.17)	(0:11.15)	(0:11.09)	(0:11.70)	(0:11.70)	(0:11.81)	(0:12.12)		
3	1	CAPITAL BOSS	5	65.6	0:10.58	1:32.43 [3]	1:21.85 [8]	1:10.49 [8]	0:59.41 [7]	0:47.80 [6]	0:36.24 [4]	0:24.76 [2]	0:36.24	+8
		Amy Graham		600m	Overall	(0:10.58)	(0:11.36)	(0:11.08)	(0:11.61)	(0:11.56)	(0:11.48)	(0:12.01)		
4	9	CASH ARTIST	7	65.6	0:10.91	1:33.04 [4]	1:22.13 [9]	1:10.75 [9]	0:59.70 [9]	0:48.12 [8]	0:36.46 [7]	0:24.71 [7]	0:36.46	-6
		Rikki Jamieson		1200m	Overall	(0:10.91)	(0:11.38)	(0:11.05)	(0:11.58)	(0:11.66)	(0:11.75)	(0:12.15)		
5	8	MRS GOSSIP	8	65.5	0:10.34	1:33.12 [5]	1:22.78 [5]	1:11.44 [5]	1:00.30 [5]	0:48.60 [5]	0:36.87 [6]	0:25.08 [6]	0:36.87	+4
		Sean Cormack		1400m	Overall	(0:10.34)	(0:11.34)	(0:11.14)	(0:11.70)	(0:11.73)	(0:11.79)	(0:12.29)		
6	5	PAPAL MISS	4	64.2	0:11.25	1:33.68 [6]	1:22.34 [10]	1:10.77 [10]	0:59.52 [10]	0:48.13 [10]	0:36.57 [10]	0:24.84 [8]	0:36.57	-9
		Jackson Morris		1200m	1200m	(0:11.34)	(0:11.57)	(0:11.25)	(0:11.39)	(0:11.56)	(0:11.73)	(0:12.26)		
7	3	BIRMINGHAM	3	65.8	0:10.26	1:33.99 [7]	1:23.73 [4]	1:12.52 [3]	1:01.30 [3]	0:49.59 [3]	0:37.93 [3]	0:26.09 [5]	0:37.93	-7
		Dan McGillivray		1200m	Overall	(0:10.26)	(0:11.21)	(0:11.22)	(0:11.71)	(0:11.66)	(0:11.84)	(0:12.57)		
8	12	SHOTGUN DIVA	6	66.3	0:10.11	1:34.17 [8]	1:24.06 [1]	1:12.93 [1]	1:01.79 [1]	0:50.00 [2]	0:38.32 [2]	0:26.44 [3]	0:38.32	-3
		Nathan Thomas		1400m	Overall	(0:10.11)	(0:11.13)	(0:11.14)	(0:11.79)	(0:11.68)	(0:11.88)	(0:12.74)		
9	10	CAMELOT STAR	11	66.0	0:10.47	1:35.49 [9]	1:25.02 [7]	1:13.55 [7]	1:02.33 [8]	0:50.56 [9]	0:38.43 [9]	0:26.15 [9]	0:38.43	+0
		Jace McMurray		1200m	Overall	(0:10.47)	(0:11.47)	(0:11.22)	(0:11.77)	(0:12.13)	(0:12.28)	(0:13.03)		
10	7	ITALIAN AWARD	1	65.1	0:10.44	1:41.33 [10]	1:30.89 [6]	1:19.58 [6]	1:08.41 [6]	0:56.63 [7]	0:44.43 [8]	0:31.77 [10]	0:44.43	-9
		Yvette Lewis		1200m	Overall	(0:10.44)	(0:11.31)	(0:11.17)	(0:11.78)	(0:12.20)	(0:12.66)	(0:14.42)		

Scratched: Rapid Dude (#11), II Toro D'oro (#6)

Report Created: Sat 12 October 2024 17:13 GMT+1 (Note: Timing is based on position data)

[] Ranking at each section and finish .:-.- No data available at this section

NA No data available

SCN Saddle cloth number

DNF Did not finishDNT Did not track



Page 1/12



Race 7: TRADELINK: PLUMBING MADE EASY BM58 Handicap - 1540m



12 October 2024 - 16:55

Track Rating: Synthetic, Weather: Fine, Rail Position: True

Section 200m Last 600m **Field Times** 0:12.63 0:36.50 (0:12.63)

						(0.12.00)			
Rank	TAB	B Horse/Jockey	Barrier	Top Speed [km/h]	Fastest Section		Margin		Distance Travelled [m]
1	2	CHERBOURG	9	65.9	0:10.23	0:12.45 [3]	1:32.31	0:36.12	
		Corey Sutherland		1400m	Overall	(0:12.45)			
2	4	EXPOSITION	12	67.3	0:10.17	0:12.58 [2]	0.1L	0:36.51	+3
		Jade Hampson		1400m	Overall	(0:12.58)			
3	1	CAPITAL BOSS	5	65.6	0:10.58	0:12.75 [1]	0.6L	0:36.24	+8
		Amy Graham		600m	Overall	(0:12.75)			
4	9	CASH ARTIST	7	65.6	0:10.91	0:12.56 [7]	4.1L	0:36.46	-6
		Rikki Jamieson		1200m	Overall	(0:12.56)			
5	8	MRS GOSSIP	8	65.5	0:10.34	0:12.79 [4]	4.5L	0:36.87	+4
		Sean Cormack		1400m	Overall	(0:12.79)			
6	5	PAPAL MISS	4	64.2	0:11.25	0:12.58 [8]	7.8L	0:36.57	-9
		Jackson Morris		1200m	1200m	(0:12.58)			
7	3	BIRMINGHAM	3	65.8	0:10.26	0:13.52 [5]	9.6L	0:37.93	-7
		Dan McGillivray		1200m	Overall	(0:13.52)			
8	12	SHOTGUN DIVA	6	66.3	0:10.11	0:13.70 [6]	10.6L	0:38.32	-3
		Nathan Thomas		1400m	Overall	(0:13.70)			
9	10	CAMELOT STAR	11	66.0	0:10.47	0:13.12 [9]	18.1L	0:38.43	+0
		Jace McMurray		1200m	Overall	(0:13.12)			
10	7	ITALIAN AWARD	1	65.1	0:10.44	0:17.35 [10]	52.4L	0:44.43	-9
		Yvette Lewis		1200m	Overall	(0:17.35)			

Scratched: Rapid Dude (#11), Il Toro D'oro (#6)

Report Created: Sat 12 October 2024 17:13 GMT+1 (Note: Timing is based on position data)

[] Ranking at each section and finish No data available at this section

No data available

NA

SCN Saddle cloth number DNF Did not finish DNT Did not track





Horse/Jockey Name Cherbourg Final Rank 1 Fastest Section Time (Section) 0:10.23 (Overall) Top Speed [km/h] (Section) 65.9 (1400m) Race State Finished



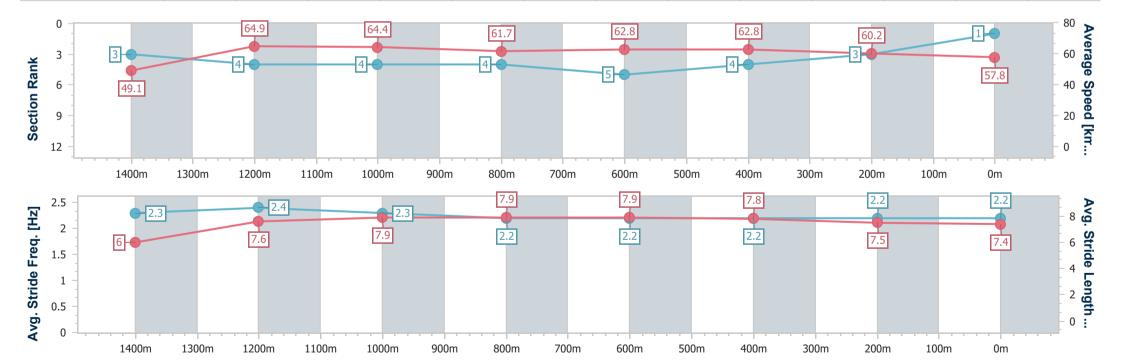
Aquis Park Gold Coast Poly QLD Professional

Race 7: TRADELINK: PLUMBING MADE EASY BM58 Handicap - AQUIS PARK
1540m

12 October 2024 - 16:55

Track Rating: Synthetic, Weather: Fine, Rail Position: True

Section	Overall	1400m	1200m	1000m	800m	600m	400m	200m			
Section Times	1:32.31 [1] (0:10.23)	1:22.08 [3] (0:11.29)	1:10.79 [4] (0:11.19)	0:59.60 [4] (0:11.79)	0:47.81 [4] (0:11.69)	0:36.12 [5] (0:11.64)	0:24.48 [4] (0:12.03)	0:12.45 [3] (0:12.45)			
Average Speed [km/h]	49.1	64.9	64.4	61.7	62.8	62.8	60.2	57.8			
Top Speed [km/h]	64.2	65.9	65.6	63.1	64.8	65.0	61.0	59.2			
Avg. Dist. to Rail [m]	6.7	2.2	3.9	3.3	3.2	3.2	4.8	7.9			
Avg. Stride Freq. [Hz]	2.3	2.4	2.3	2.2	2.2	2.2	2.2	2.2			
Avg. Stride Length [m]	6.0	7.6	7.9	7.9	7.9	7.8	7.5	7.4			



Report Created: Sat 12 October 2024 17:13 GMT+10

[] Ranking at each section and finish

-:--.- No data available at this section

NA No data available



Page 3/12



Horse/Jockey Name Exposition Final Rank 2 Fastest Section Time (Section) 0:10.17 (Overall) Top Speed [km/h] (Section) 67.3 (1400m) Race State Finished



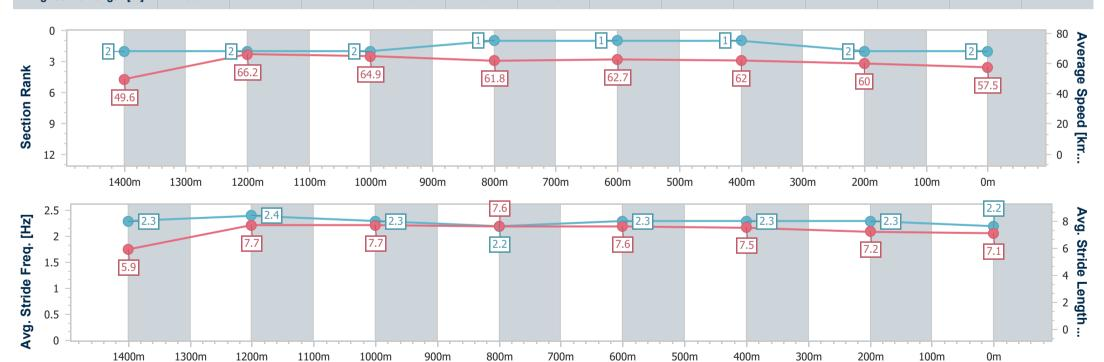
Aquis Park Gold Coast Poly QLD Professional

Race 7: TRADELINK: PLUMBING MADE EASY BM58 Handicap - AQUIS PARK
1540m



Track Rating: Synthetic, Weather: Fine, Rail Position: True

Section	Overall	1400m	1200m	1000m	800m	600m	400m	200m	
Section Times	1:32.32 [2] (0:10.17)	1:22.15 [2] (0:11.15)	1:11.00 [2] (0:11.09)	0:59.91 [2] (0:11.70)	0:48.21 [1] (0:11.70)	0:36.51 [1] (0:11.81)	0:24.70 [1] (0:12.12)	0:12.58 [2] (0:12.58)	
Average Speed [km/h]	49.6	66.2	64.9	61.8	62.7	62.0	60.0	57.5	
Top Speed [km/h]	64.2	67.3	66.3	62.9	63.1	63.0	60.9	60.2	
Avg. Dist. to Rail [m]	8.2	3.0	3.2	2.1	3.2	3.8	4.3	6.8	
Avg. Stride Freq. [Hz]	2.3	2.4	2.3	2.2	2.3	2.3	2.3	2.2	
Avg. Stride Length [m]	5.9	7.7	7.7	7.6	7.6	7.5	7.2	7.1	



Report Created: Sat 12 October 2024 17:13 GMT+10

[] Ranking at each section and finish

-:--.- No data available at this section

NA No data available



Page 4/12



Horse/Jockey Name Capital Boss Final Rank 3 Fastest Section Time (Section) Top Speed [km/h] (Section) 65.6 (600m) Race State Finished



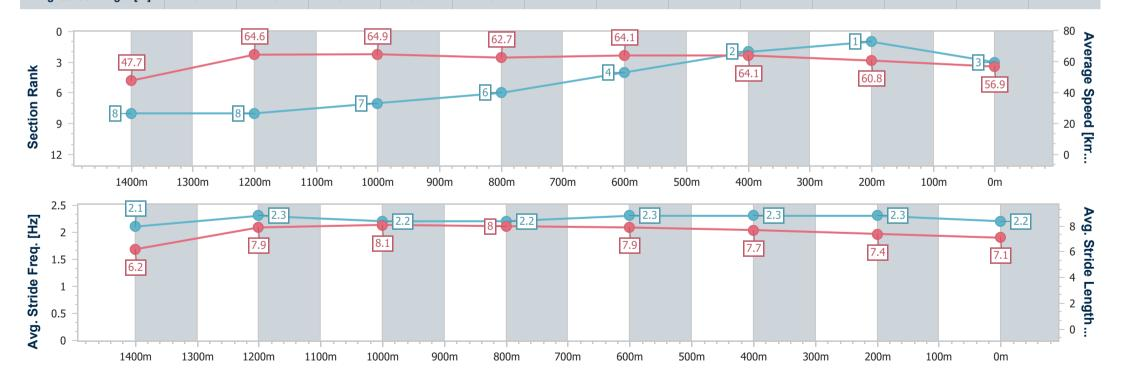
Aquis Park Gold Coast Poly QLD Professional

Race 7: TRADELINK: PLUMBING MADE EASY BM58 Handicap - AQUIS PARK
1540m

12 October 2024 - 16:55

Track Rating: Synthetic, Weather: Fine, Rail Position: True

Section	Overall	1400m	1200m	1000m	800m	600m	400m	200m			
Section Times	1:32.43 [3] (0:10.58)	1:21.85 [8] (0:11.36)	1:10.49 [8] (0:11.08)	0:59.41 [7] (0:11.61)	0:47.80 [6] (0:11.56)	0:36.24 [4] (0:11.48)	0:24.76 [2] (0:12.01)	0:12.75 [1] (0:12.75)			
Average Speed [km/h]	47.7	64.6	64.9	62.7	64.1	64.1	60.8	56.9			
Top Speed [km/h]	62.7	65.5	65.4	65.1	64.9	65.6	62.0	58.9			
Avg. Dist. to Rail [m]	4.8	2.1	2.9	3.5	5.2	5.0	6.4	10.0			
Avg. Stride Freq. [Hz]	2.1	2.3	2.2	2.2	2.3	2.3	2.3	2.2			
Avg. Stride Length [m]	6.2	7.9	8.1	8.0	7.9	7.7	7.4	7.1			



Report Created: Sat 12 October 2024 17:13 GMT+10

[] Ranking at each section and finish

-:--- No data available at this section

NA No data available



Page 5/12



Horse/Jockey Name	Cash Artist
Final Rank	4
Fastest Section Time (Section)	0:10.91 (Overall)
Top Speed [km/h] (Section)	65.6 (1200m)
Race State	Finished

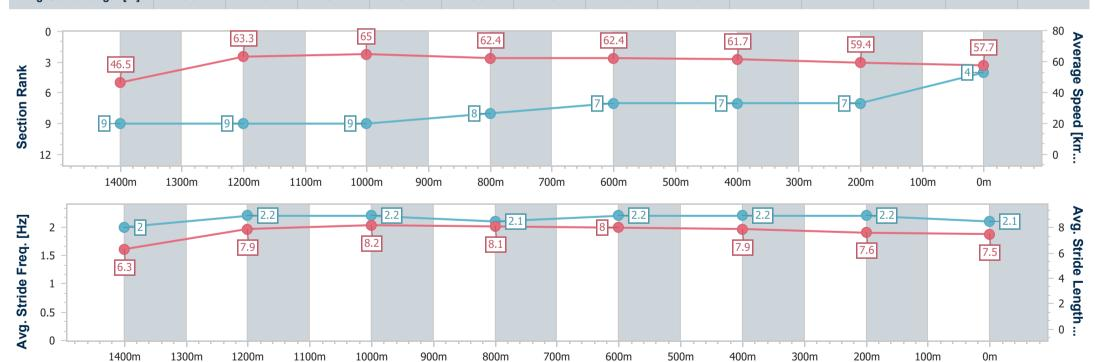


Race 7: TRADELINK: PLUMBING MADE EASY BM58 Handicap - AQUIS PARK
1540m

12 October 2024 - 16:55

Track Rating: Synthetic, Weather: Fine, Rail Position: True

Section	Overall	1400m	1200m	1000m	800m	600m	400m	200m		
Section Times	1:33.04 [4] (0:10.91)	1:22.13 [9] (0:11.38)	1:10.75 [9] (0:11.05)	0:59.70 [9] (0:11.58)	0:48.12 [8] (0:11.66)	0:36.46 [7] (0:11.75)	0:24.71 [7] (0:12.15)	0:12.56 [7] (0:12.56)		
Average Speed [km/h]	46.5	63.3	65.0	62.4	62.4	61.7	59.4	57.7		
Top Speed [km/h]	61.4	65.0	65.6	64.1	63.0	63.3	60.1	59.8		
Avg. Dist. to Rail [m]	4.9	0.4	1.7	1.5	1.7	1.7	2.1	4.7		
Avg. Stride Freq. [Hz]	2.0	2.2	2.2	2.1	2.2	2.2	2.2	2.1		
Avg. Stride Length [m]	6.3	7.9	8.2	8.1	8.0	7.9	7.6	7.5		



Report Created: Sat 12 October 2024 17:13 GMT+10

[] Ranking at each section and finish

-:--- No data available at this section

NA No data available





Horse/Jockey Name	Mrs Gossip
Final Rank	5
Fastest Section Time (Section)	0:10.34 (Overall)
Top Speed [km/h] (Section)	65.5 (1400m)
Race State	Finished

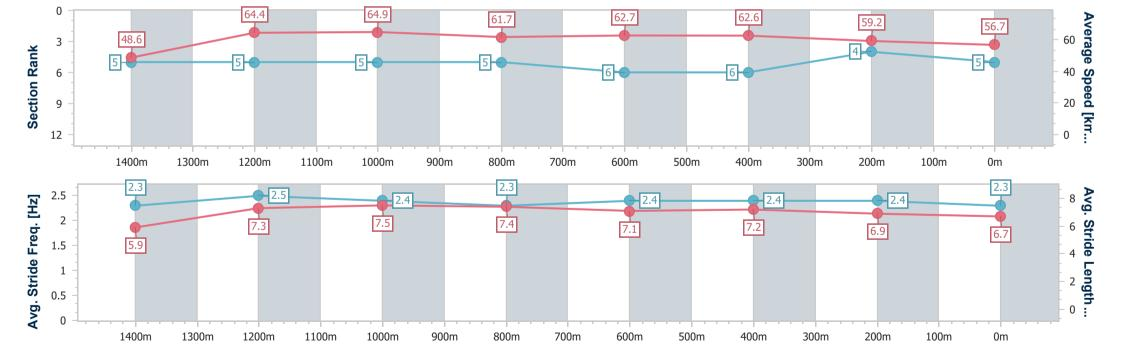


Race 7: TRADELINK: PLUMBING MADE EASY BM58 Handicap - AQUIS PARK
1540m



Track Rating: Synthetic, Weather: Fine, Rail Position: True

Section	Overall	1400m	1200m	1000m	800m	600m	400m	200m			
Section Times	1:33.12 [5] (0:10.34)	1:22.78 [5] (0:11.34)	1:11.44 [5] (0:11.14)	1:00.30 [5] (0:11.70)	0:48.60 [5] (0:11.73)	0:36.87 [6] (0:11.79)	0:25.08 [6] (0:12.29)	0:12.79 [4] (0:12.79)			
Average Speed [km/h]	48.6	64.4	64.9	61.7	62.7	62.6	59.2	56.7			
Top Speed [km/h]	64.0	65.5	65.1	63.6	64.7	65.4	60.9	58.1			
Avg. Dist. to Rail [m]	5.9	2.0	2.3	1.8	3.8	4.9	5.9	7.4			
Avg. Stride Freq. [Hz]	2.3	2.5	2.4	2.3	2.4	2.4	2.4	2.3			
Avg. Stride Length [m]	5.9	7.3	7.5	7.4	7.1	7.2	6.9	6.7			



Report Created: Sat 12 October 2024 17:13 GMT+10

[] Ranking at each section and finish

-:--- No data available at this section

NA No data available



Page 7/12



Horse/Jockey Name Papal Miss Final Rank 6 Fastest Section Time (Section) 0:11.25 (1200m) Top Speed [km/h] (Section) 64.2 (1200m) Race State Finished

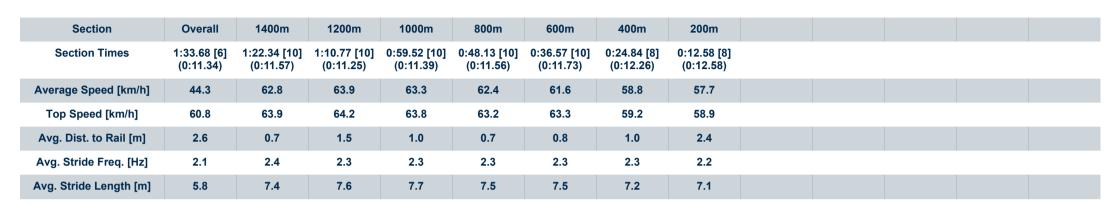


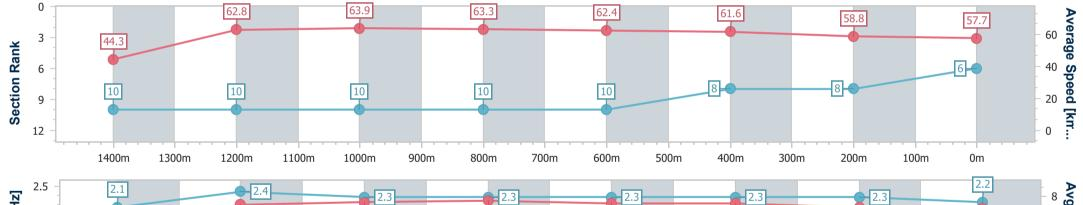
Aquis Park Gold Coast Poly QLD Professional

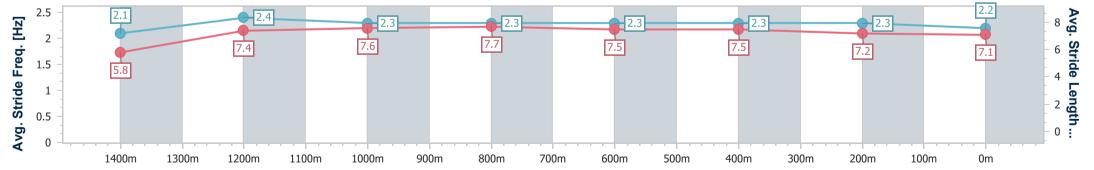
Race 7: TRADELINK: PLUMBING MADE EASY BM58 Handicap - AULS PARK
1540m

12 October 2024 - 16:55

Track Rating: Synthetic, Weather: Fine, Rail Position: True







Report Created: Sat 12 October 2024 17:13 GMT+10

[] Ranking at each section and finish

-:--.- No data available at this section

NA No data available



Page 8/12



Horse/Jockey Name Final Rank 7 Fastest Section Time (Section) Top Speed [km/h] (Section) Race State Birmingham 7 6:10.26 (Overall) 6:5.8 (1200m) Finished



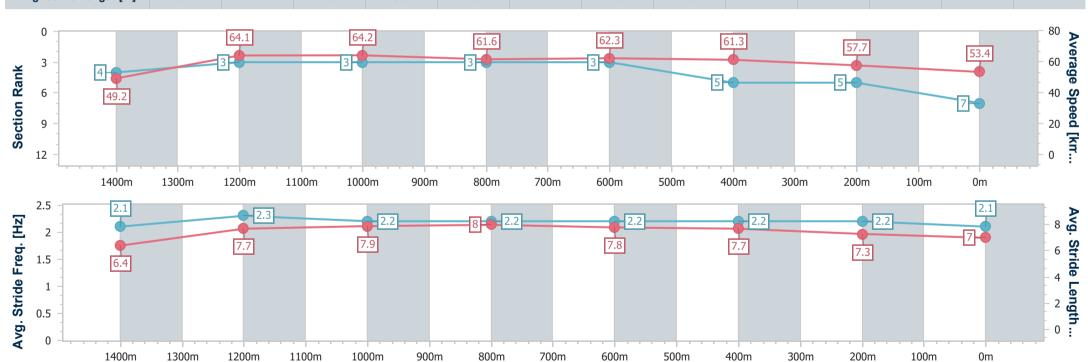
Aquis Park Gold Coast Poly QLD Professional

Race 7: TRADELINK: PLUMBING MADE EASY BM58 Handicap - AQUIS PARK
1540m

12 October 2024 - 16:55

Track Rating: Synthetic, Weather: Fine, Rail Position: True

Section	Overall	1400m	1200m	1000m	800m	600m	400m	200m			
Section Times	1:33.99 [7] (0:10.26)	1:23.73 [4] (0:11.21)	1:12.52 [3] (0:11.22)	1:01.30 [3] (0:11.71)	0:49.59 [3] (0:11.66)	0:37.93 [3] (0:11.84)	0:26.09 [5] (0:12.57)	0:13.52 [5] (0:13.52)			
Average Speed [km/h]	49.2	64.1	64.2	61.6	62.3	61.3	57.7	53.4			
Top Speed [km/h]	64.3	65.2	65.8	63.5	63.1	63.1	58.5	56.2			
Avg. Dist. to Rail [m]	2.8	0.1	1.0	1.0	1.3	2.1	2.9	5.1			
Avg. Stride Freq. [Hz]	2.1	2.3	2.2	2.2	2.2	2.2	2.2	2.1			
Avg. Stride Length [m]	6.4	7.7	7.9	8.0	7.8	7.7	7.3	7.0			



Report Created: Sat 12 October 2024 17:13 GMT+10

[] Ranking at each section and finish

-:--- No data available at this section

NA No data available





Horse/Jockey Name Final Rank Fastest Section Time (Section) Top Speed [km/h] (Section) Race State Shotgun Diva 8 0:10.11 (Overall) 66.3 (1400m) Finished



Aquis Park Gold Coast Poly QLD Professional

Race 7: TRADELINK: PLUMBING MADE EASY BM58 Handicap - AQUIS PARK
1540m



Track Rating: Synthetic, Weather: Fine, Rail Position: True

Section	Overall	1400m	1200m	1000m	800m	600m	400m	200m		
Section Times	1:34.17 [8] (0:10.11)	1:24.06 [1] (0:11.13)	1:12.93 [1] (0:11.14)	1:01.79 [1] (0:11.79)	0:50.00 [2] (0:11.68)	0:38.32 [2] (0:11.88)	0:26.44 [3] (0:12.74)	0:13.70 [6] (0:13.70)		
Average Speed [km/h]	50.0	65.4	64.5	61.6	62.4	61.3	56.7	52.8		
Top Speed [km/h]	65.0	66.3	65.1	63.1	63.7	63.7	58.8	55.0		
Avg. Dist. to Rail [m]	4.9	1.6	3.1	2.3	2.4	2.7	1.7	1.7		
Avg. Stride Freq. [Hz]	2.4	2.5	2.5	2.4	2.4	2.4	2.4	2.3		
Avg. Stride Length [m]	5.8	7.2	7.2	7.1	7.1	6.9	6.6	6.4		



Report Created: Sat 12 October 2024 17:13 GMT+10

[] Ranking at each section and finish

-:--- No data available at this section

NA No data available

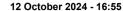
Page 10/12



Horse/Jockey Name	Camelot Star					
Final Rank	9					
Fastest Section Time (Section)	0:10.47 (Overall)					
Top Speed [km/h] (Section)	66.0 (1200m)					
Race State	Finished					

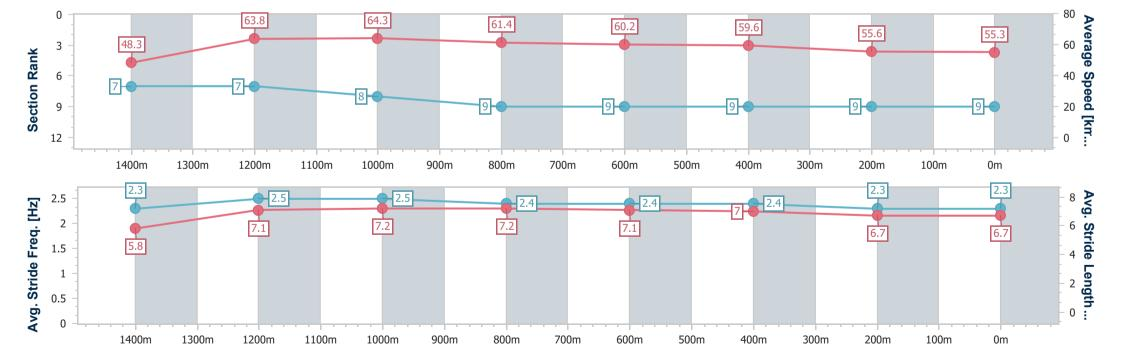


Race 7: TRADELINK: PLUMBING MADE EASY BM58 Handicap - AQUIS PARK
1540m



Track Rating: Synthetic, Weather: Fine, Rail Position: True

Section	Overall	1400m	1200m	1000m	800m	600m	400m	200m			
Section Times	1:35.49 [9] (0:10.47)	1:25.02 [7] (0:11.47)	1:13.55 [7] (0:11.22)	1:02.33 [8] (0:11.77)	0:50.56 [9] (0:12.13)	0:38.43 [9] (0:12.28)	0:26.15 [9] (0:13.03)	0:13.12 [9] (0:13.12)			
Average Speed [km/h]	48.3	63.8	64.3	61.4	60.2	59.6	55.6	55.3			
Top Speed [km/h]	62.9	64.4	66.0	63.5	61.4	61.9	57.8	58.2			
Avg. Dist. to Rail [m]	7.9	2.0	2.2	1.7	2.5	3.5	4.3	5.4			
Avg. Stride Freq. [Hz]	2.3	2.5	2.5	2.4	2.4	2.4	2.3	2.3			
Avg. Stride Length [m]	5.8	7.1	7.2	7.2	7.1	7.0	6.7	6.7			



Report Created: Sat 12 October 2024 17:13 GMT+10

[] Ranking at each section and finish

-:--- No data available at this section

NA No data available

Page 11/12



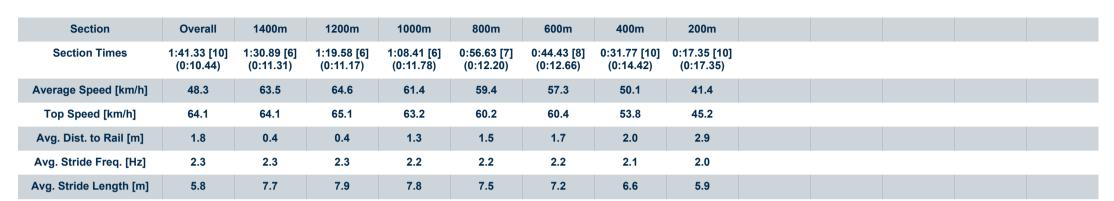
Horse/Jockey Name	Italian Award
Final Rank	10
Fastest Section Time (Section)	0:10.44 (Overall)
Top Speed [km/h] (Section)	65.1 (1200m)
Race State	Finished

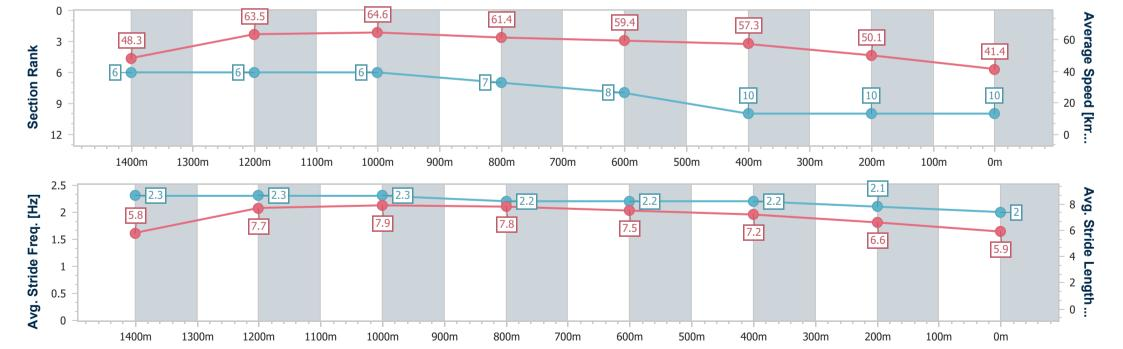


Race 7: TRADELINK: PLUMBING MADE EASY BM58 Handicap - AULS PARK
1540m

12 October 2024 - 16:55

Track Rating: Synthetic, Weather: Fine, Rail Position: True





Report Created: Sat 12 October 2024 17:13 GMT+10

[] Ranking at each section and finish

-:--- No data available at this section

NA No data available

Page 12/12