

Race 3: Georgie Holt Trainer Of The Year 23-24 Class 3 Handicap -1000m

06 October 2024 - 13:30



Track Rating: Soft 5, Weather: Fine, Rail Position: +2.5m Entire

Section Field		s				Overall 0:56.49 (0:12.66)	800m 0:43.83 (0:10.14)	600m 0:33.69 (0:10.64)	400m 0:23.05 (0:11.18)	200m 0:11.87 (0:11.87)		Last 600m 0:33.69	
Rank	TAI	B Horse/Jockey	Barrier	Top Speed [km/h]	Fastest Section						Margin		Distance Travelled [m]
1	3	ZI WIN	4	72.3	0:10.24	0:56.49 [1]	0:43.46 [5]	0:33.22 [5]	0:22.68 [4]	0:11.54 [4]	0:56.49	0:33.22	
		Lacey Morrison		800m	800m	(0:13.03)	(0:10.24)	(0:10.54)	(0:11.14)	(0:11.54)			
2	4	NO LOVE LOST	3	72.0	0:10.31	0:56.64 [2]	0:43.78 [3]	0:33.47 [4]	0:22.93 [3]	0:11.87 [3]	0.9L	0:33.47	-1
		Adam Sewell		Overall	800m	(0:12.86)	(0:10.31)	(0:10.54)	(0:11.06)	(0:11.87)			
3	2	HARTSHORN	7	71.4	0:10.02	0:56.90 [3]	0:44.12 [2]	0:34.10 [1]	0:23.46 [1]	0:12.28 [1]	2.44L	0:34.10	+3
		Tyler Leslight		600m	800m	(0:12.78)	(0:10.02)	(0:10.64)	(0:11.18)	(0:12.28)			
4	8	MR KOBO	8	72.5	0:10.29	0:56.97 [4]	0:43.63 [6]	0:33.34 [6]	0:22.79 [6]	0:11.73 [7]	2.82L	0:33.34	+3
		Marnu Potgieter		800m	800m	(0:13.34)	(0:10.29)	(0:10.55)	(0:11.06)	(0:11.73)			
5	1	JOHN JOSEPH	9	71.2	0:10.31	0:56.98 [5]	0:43.49 [7]	0:33.18 [7]	0:22.65 [8]	0:11.78 [5]	2.89L	0:33.18	+1
		Ashley Butler		800m	800m	(0:13.49)	(0:10.31)	(0:10.53)	(0:10.87)	(0:11.78)			
6	9	GOLDEN CHARLES	1	71.5	0:10.27	0:57.45 [6]	0:44.59 [4]	0:34.32 [3]	0:23.53 [5]	0:12.17 [8]	5.66L	0:34.32	-1
		Pietro Romeo		800m	800m	(0:12.86)	(0:10.27)	(0:10.79)	(0:11.36)	(0:12.17)			
7	5	OUR ADDICTION	2	71.9	0:10.19	0:57.49 [7]	0:44.83 [1]	0:34.64 [2]	0:24.03 [2]	0:12.78 [2]	5.89L	0:34.64	+0
		Jason Taylor		800m	800m	(0:12.66)	(0:10.19)	(0:10.61)	(0:11.25)	(0:12.78)			
8	6	EXTRA FREE	5	71.8	0:10.27	0:57.51 [8]	0:43.94 [8]	0:33.67 [8]	0:23.27 [7]	0:12.29 [6]	6.03L	0:33.67	-1
		Rebecca Wilson		600m	800m	(0:13.57)	(0:10.27)	(0:10.40)	(0:10.98)	(0:12.29)			

Scratched: Dickin Medal (#7)

Report Created: Sun 6 October 2024 14:09 GMT+1 (Note: Timing is based on position data)

[] Ranking at each section and finish No data available at this section

SCN Saddle cloth number

DNF Did not finish Did not track





Horse/Jockey Name	Zi Win
Final Rank	1
Fastest Section Time (Section)	0:10.24 (800m)
Top Speed [km/h] (Section)	72.3 (800m)
Race State	Finished



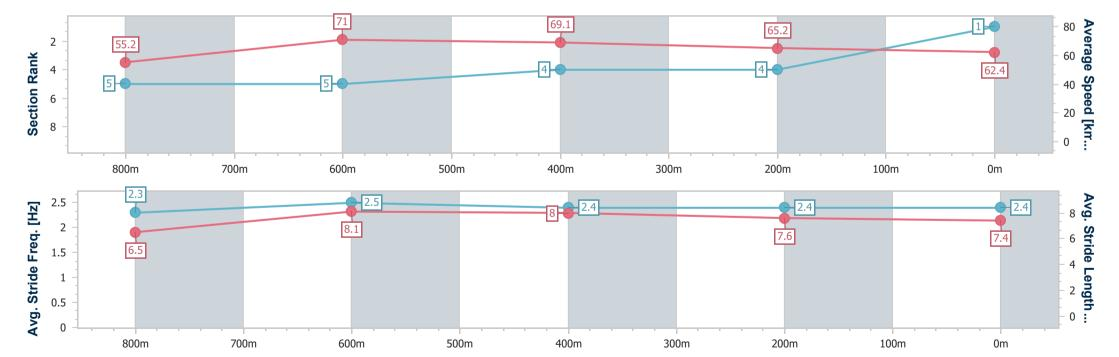
Race 3: Georgie Holt Trainer Of The Year 23-24 Class 3 Handicap - 1000m



06 October 2024 - 13:30

Track Rating: Soft 5, Weather: Fine, Rail Position: +2.5m Entire

Section	Overall	800m	600m	400m	200m
Section Times	0:56.49 [1] (0:13.03)	0:43.46 [5] (0:10.24)	0:33.22 [5] (0:10.54)	0:22.68 [4] (0:11.14)	0:11.54 [4] (0:11.54)
Average Speed [km/l	n] 55.2	71.0	69.1	65.2	62.4
Top Speed [km/h]	71.7	72.3	70.7	66.9	64.6
Avg. Dist. to Rail [m] 4.9	2.4	2.7	5.7	8.7
Avg. Stride Freq. [Hz	2.3	2.5	2.4	2.4	2.4
Avg. Stride Length [n	n] 6.5	8.1	8.0	7.6	7.4



Report Created: Sun 6 October 2024 14:09 GMT+10

[] Ranking at each section and finish

-:--- No data available at this section

NA No data available



Page 2/9

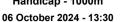


Horse/Jockey Name No Love Lost Final Rank 2 Fastest Section Time (Section) Top Speed [km/h] (Section) Race State No Love Lost 2 0:10.31 (800m) 72.0 (Overall) Finished



Townsville QLD Professional

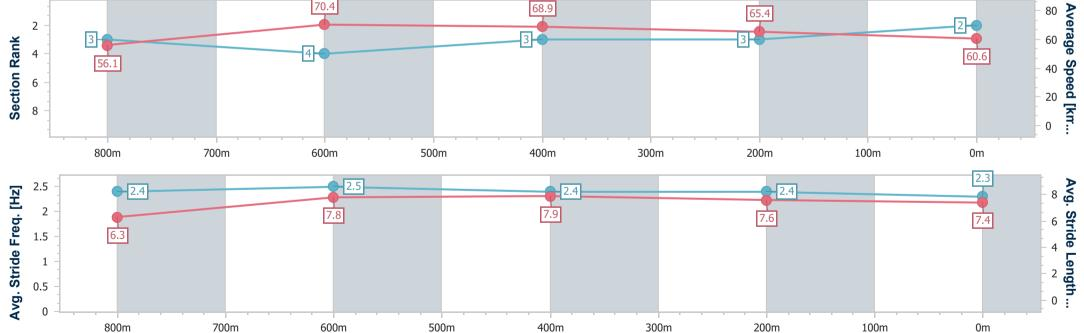
Race 3: Georgie Holt Trainer Of The Year 23-24 Class 3 Handicap - 1000m







Top Speed [km/h] 72.0 72.0 70.8 67.2 64.7 Avg. Dist. to Rail [m] 4.4 3.1 1.7 3.7 6.8	(0:12.86) (0:10.31) (0:10.54) (0:11.06) (0:11.87) Average Speed [km/h] 56.1 70.4 68.9 65.4 60.6 Top Speed [km/h] 72.0 72.0 70.8 67.2 64.7 Avg. Dist. to Rail [m] 4.4 3.1 1.7 3.7 6.8 Avg. Stride Freq. [Hz] 2.4 2.5 2.4 2.4 2.3	Section	Overall	800m	600m	400m	200m				
Top Speed [km/h] 72.0 72.0 70.8 67.2 64.7 Avg. Dist. to Rail [m] 4.4 3.1 1.7 3.7 6.8	Top Speed [km/h] 72.0 72.0 70.8 67.2 64.7 Avg. Dist. to Rail [m] 4.4 3.1 1.7 3.7 6.8 Avg. Stride Freq. [Hz] 2.4 2.5 2.4 2.4 2.3 Avg. Stride Length [m] 6.3 7.8 7.9 7.6 7.4	Section Times									
Avg. Dist. to Rail [m] 4.4 3.1 1.7 3.7 6.8	Avg. Dist. to Rail [m] 4.4 3.1 1.7 3.7 6.8 Avg. Stride Freq. [Hz] 2.4 2.5 2.4 2.4 2.3 Avg. Stride Length [m] 6.3 7.8 7.9 7.6 7.4	Average Speed [km/h]	56.1	70.4	68.9	65.4	60.6				
	Avg. Stride Freq. [Hz] 2.4 2.5 2.4 2.4 2.3 Avg. Stride Length [m] 6.3 7.8 7.9 7.6 7.4	Top Speed [km/h]	72.0	72.0	70.8	67.2	64.7				
Avg. Stride Freq. [Hz] 2.4 2.5 2.4 2.4 2.3	Avg. Stride Length [m] 6.3 7.8 7.9 7.6 7.4	Avg. Dist. to Rail [m]	4.4	3.1	1.7	3.7	6.8				
	<u></u>	Avg. Stride Freq. [Hz]	2.4	2.5	2.4	2.4	2.3				
Avg. Stride Length [m] 6.3 7.8 7.9 7.6 7.4		Avg. Stride Length [m]	6.3	7.8	7.9	7.6	7.4				



Report Created: Sun 6 October 2024 14:09 GMT+10

[] Ranking at each section and finish

-:--- No data available at this section

NA No data available



Page 3/9



Horse/Jockey Name Hartshorn Final Rank 3 Fastest Section Time (Section) 0:10.02 (800m) Top Speed [km/h] (Section) 71.4 (600m) Race State Finished



Townsville QLD Professional

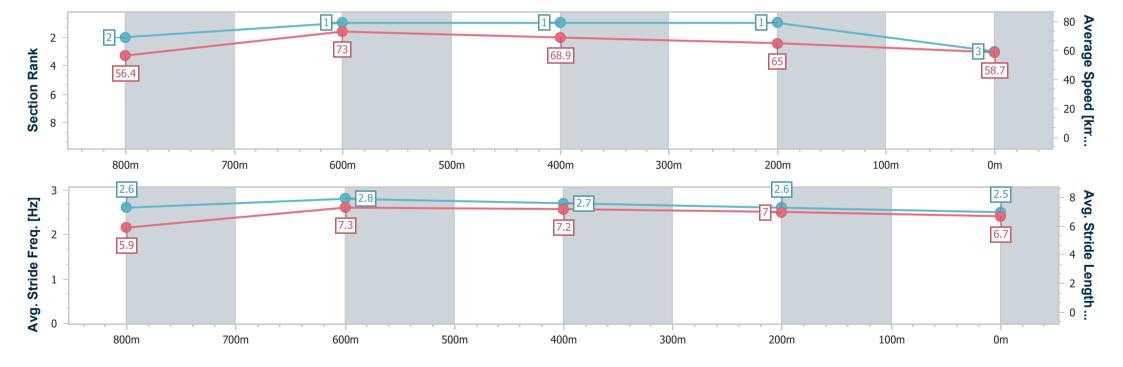
Race 3: Georgie Holt Trainer Of The Year 23-24 Class 3 Handicap - 1000m



06 October 2024 - 13:30

Track Rating: Soft 5, Weather: Fine, Rail Position: +2.5m Entire

Section	Overall	800m	600m	400m	200m
Section Times	0:56.90 [3] (0:12.78)	0:44.12 [2] (0:10.02)	0:34.10 [1] (0:10.64)	0:23.46 [1] (0:11.18)	0:12.28 [1] (0:12.28)
Average Speed [km/h]	56.4	73.0	68.9	65.0	58.7
Top Speed [km/h]	69.5	70.2	71.4	67.1	62.6
Avg. Dist. to Rail [m]	6.3	4.1	3.8	5.0	6.3
Avg. Stride Freq. [Hz]	2.6	2.8	2.7	2.6	2.5
Avg. Stride Length [m]	5.9	7.3	7.2	7.0	6.7



Report Created: Sun 6 October 2024 14:09 GMT+10

[] Ranking at each section and finish

-:--- No data available at this section

NA No data available



Page 4/9

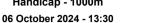


Horse/Jockey Name Mr Kobo Final Rank 4 Fastest Section Time (Section) 0:10.29 (800m) Top Speed [km/h] (Section) 72.5 (800m) Race State Finished



Townsville QLD Professional

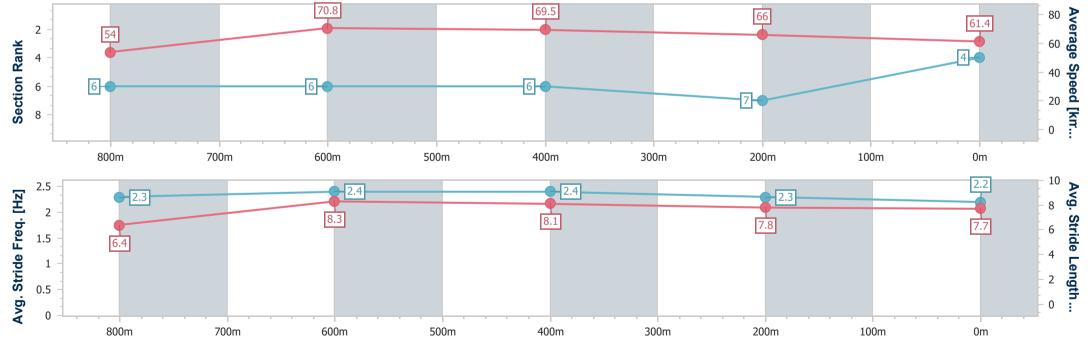
Race 3: Georgie Holt Trainer Of The Year 23-24 Class 3 Handicap - 1000m







Section	Overall	800m	600m	400m	200m				
Section Times	0:56.97 [4] (0:13.34)	0:43.63 [6] (0:10.29)	0:33.34 [6] (0:10.55)	0:22.79 [6] (0:11.06)	0:11.73 [7] (0:11.73)				
Average Speed [km/h]	54.0	70.8	69.5	66.0	61.4				
Top Speed [km/h]	68.4	72.5	71.5	68.0	63.4				
Avg. Dist. to Rail [m]	5.8	3.0	3.9	7.7	10.1				
Avg. Stride Freq. [Hz]	2.3	2.4	2.4	2.3	2.2				
Avg. Stride Length [m]	6.4	8.3	8.1	7.8	7.7				



Report Created: Sun 6 October 2024 14:09 GMT+10

[] Ranking at each section and finish

-:--- No data available at this section

NA No data available



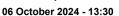
Page 5/9



Horse/Jockey Name	John Joseph
Final Rank	5
Fastest Section Time (Section)	0:10.31 (800m)
Top Speed [km/h] (Section)	71.2 (800m)
Page State	Einichad



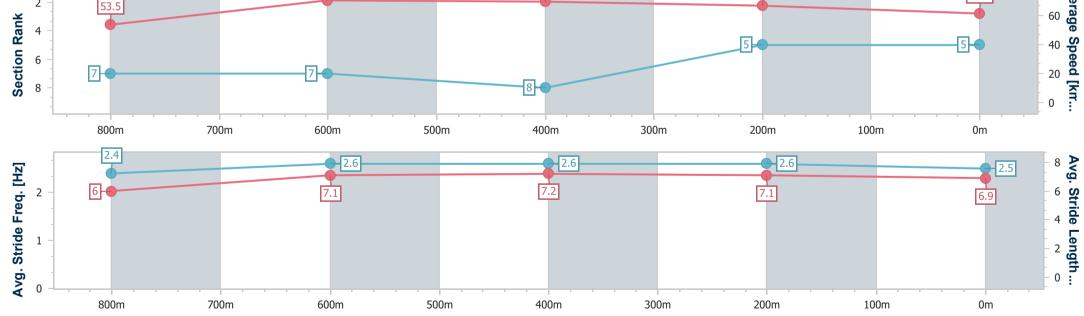
Race 3: Georgie Holt Trainer Of The Year 23-24 Class 3 Handicap - 1000m







							ITACK KAU	ing: Soit 5, wea	illier: Fille, Kal	POSILIOII: +2.51	II EIIUI'e	
Section	Overall	800m	600m	400m	200m							
Section Times	0:56.98 [5] (0:13.49)	0:43.49 [7] (0:10.31)	0:33.18 [7] (0:10.53)	0:22.65 [8] (0:10.87)	0:11.78 [5] (0:11.78)							
Average Speed [km/h]	53.5	70.4	69.5	66.7	61.3							
Top Speed [km/h]	69.2	71.2	70.8	68.3	64.5							
Avg. Dist. to Rail [m]	6.0	2.5	3.2	4.8	7.1							
Avg. Stride Freq. [Hz]	2.4	2.6	2.6	2.6	2.5							
Avg. Stride Length [m]	6.0	7.1	7.2	7.1	6.9							
2 53.5			70.4			69.5		66.7			61.3	Average S



Report Created: Sun 6 October 2024 14:09 GMT+10

[] Ranking at each section and finish

-:--- No data available at this section

NA No data available



Page 6/9



Horse/Jockey Name	Golden Charles
Final Rank	6
Fastest Section Time (Section)	0:10.27 (800m)
Top Speed [km/h] (Section)	71.5 (800m)
Race State	Finished



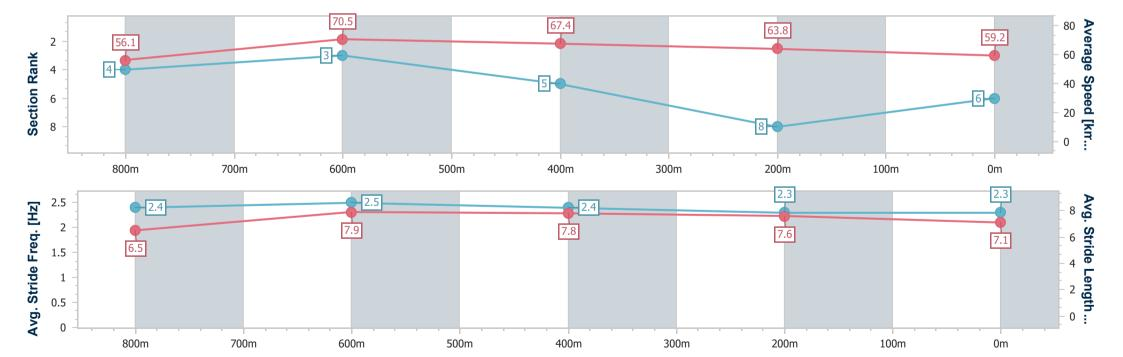
Race 3: Georgie Holt Trainer Of The Year 23-24 Class 3 Handicap - 1000m



Year 23-24 Class 3

Track Rating: Soft 5, Weather: Fine, Rail Position: +2.5m Entire

Section	Overall	800m	600m	400m	200
Section Times	0:57.45 [6] (0:12.86)	0:44.59 [4] (0:10.27)	0:34.32 [3] (0:10.79)	0:23.53 [5] (0:11.36)	0:12.17 [8] (0:12.17)
Average Speed [km/h]	56.1	70.5	67.4	63.8	59.2
Top Speed [km/h]	71.5	71.5	70.3	65.4	61.9
Avg. Dist. to Rail [m]	2.2	1.6	2.4	3.5	5.3
Avg. Stride Freq. [Hz]	2.4	2.5	2.4	2.3	2.3
Avg. Stride Length [m]	6.5	7.9	7.8	7.6	7.1



Report Created: Sun 6 October 2024 14:09 GMT+10

[] Ranking at each section and finish

-:--- No data available at this section

NA No data available



Page 7/9



Horse/Jockey Name Our Addiction Final Rank 7 Fastest Section Time (Section) Top Speed [km/h] (Section) Race State Our Addiction 7 71.9 (800m) Finished



Townsville QLD Professional

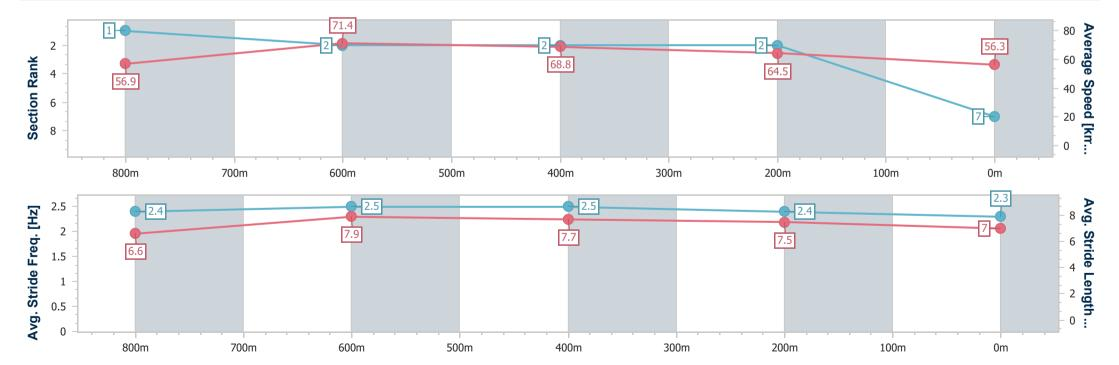
Race 3: Georgie Holt Trainer Of The Year 23-24 Class 3 Handicap - 1000m

06 October 2024 - 13:30





Section	Overall	800m	600m	400m	200m			
Section Times	0:57.49 [7] (0:12.66)	0:44.83 [1] (0:10.19)	0:34.64 [2] (0:10.61)	0:24.03 [2] (0:11.25)	0:12.78 [2] (0:12.78)			
Average Speed [km/h]	56.9	71.4	68.8	64.5	56.3			
Top Speed [km/h]	71.2	71.9	71.6	67.2	61.4			
Avg. Dist. to Rail [m]	3.2	2.8	3.1	3.4	3.6			
Avg. Stride Freq. [Hz]	2.4	2.5	2.5	2.4	2.3			
Avg. Stride Length [m]	6.6	7.9	7.7	7.5	7.0			



Report Created: Sun 6 October 2024 14:09 GMT+10

[] Ranking at each section and finish

-:--- No data available at this section

NA No data available



Page 8/9



Horse/Jockey Name Extra Free Final Rank 8 Fastest Section Time (Section) 0:10.27 (800m) Top Speed [km/h] (Section) 71.8 (600m) Race State Finished



Townsville QLD Professional

Race 3: Georgie Holt Trainer Of The Year 23-24 Class 3 Handicap - 1000m

Track Rating: Soft 5, Weather: Fine, Rail Position: +2.5m Entire





Section	Overall	800m	600m	400m	200m							
Section Times	0:57.51 [8] (0:13.57)	0:43.94 [8] (0:10.27)	0:33.67 [8] (0:10.40)	0:23.27 [7] (0:10.98)	0:12.29 [6] (0:12.29)							
Average Speed [km/h]	53.1	70.7	69.8	65.9	58.7							
Top Speed [km/h]	71.2	71.8	71.8	69.0	64.0							
Avg. Dist. to Rail [m]	3.5	2.0	1.9	2.9	4.0							
Avg. Stride Freq. [Hz]	2.3	2.6	2.6	2.5	2.3							
Avg. Stride Length [m]	6.3	7.5	7.5	7.4	7.0							
Section Rank 4 -			8			7			65.9		58.7	80 Average Speed [km
800m	700)m	600m	50	0m	400m	30	0m	200m	100m	0m	
Avg. Stride Freq. [Hz] 5.3 6.3			7.5			7.5			7.4		7	Avg. Stride Length
800m	700	0m	600m	50	00m	400m	30	00m	200m	100m	0m	

Report Created: Sun 6 October 2024 14:09 GMT+10

[] Ranking at each section and finish

-:--- No data available at this section

NA No data available

