

Race 1: Thank You Minister Grace Grace Maiden Plate - 2200m



05 October 2024 - 14:15

Track Rating: Soft 5, Weather: Fine, Rail Position: +2m 900m-W/Post, True Remainder

Section Field		3				Overall 2:18.34 (0:13.62)	2000m 2:04.72 (0:11.78)	1800m 1:52.94 (0:12.38)	1600m 1:40.56 (0:12.94)	1400m 1:27.62 (0:12.92)	1200m 1:14.70 (0:12.67)	1000m 1:02.03 (0:13.08)	Last 600m 0:36.39	
Rank	TAB	B Horse/Jockey	Barrier	Top Speed [km/h]	Fastest Section									Distance Travelled [m]
1	1	ENTERPRISE PRIVATE	5	62.7	0:11.91	2:18.34 [1]	2:03.92 [8]	1:51.86 [7]	1:39.41 [8]	1:26.48 [8]	1:13.55 [8]	1:00.82 [8]	0:36.00	
		Ryan Wiggins		2000m	200m	(0:14.42)	(0:12.06)	(0:12.45)	(0:12.93)	(0:12.93)	(0:12.73)	(0:12.71)		
2	3	JUSTIFIABLY	3	63.1	0:11.95	2:19.08 [2]	2:05.22 [4]	1:53.27 [4]	1:40.92 [3]	1:27.95 [3]	1:15.02 [3]	1:02.39 [3]	0:36.94	+0
		Jai Williams		Overall	2000m	(0:13.86)	(0:11.95)	(0:12.35)	(0:12.97)	(0:12.93)	(0:12.63)	(0:12.96)		
3	6	SMELTER	4	61.8	0:11.94	2:19.55 [3]	2:05.28 [6]	1:53.34 [6]	1:40.99 [5]	1:27.96 [5]	1:15.03 [5]	1:02.36 [5]	0:37.49	+4
		Boris Thornton		Overall	2000m	(0:14.27)	(0:11.94)	(0:12.35)	(0:13.03)	(0:12.93)	(0:12.67)	(0:12.76)		
4	7	LADY MATILDA	8	62.7	0:12.05	2:19.61 [4]	2:04.93 [9]	1:52.88 [9]	1:40.46 [9]	1:27.57 [9]	1:14.61 [9]	1:01.96 [9]	0:37.00	-2
		Nathan Thomas		2000m	2000m	(0:14.68)	(0:12.05)	(0:12.42)	(0:12.89)	(0:12.96)	(0:12.65)	(0:12.61)		
5	8	MAJESTIC ANGEL	2	64.3	0:11.75	2:19.81 [5]	2:05.97 [2]	1:54.22 [2]	1:41.88 [2]	1:28.82 [2]	1:16.02 [2]	1:03.42 [2]	0:37.77	+16
		Rikki Jamieson		Overall	2000m	(0:13.84)	(0:11.75)	(0:12.34)	(0:13.06)	(0:12.80)	(0:12.60)	(0:13.13)		
6	2	FINE AND RARE	7	63.7	0:11.87	2:19.84 [6]	2:06.00 [2]	1:54.13 [3]	1:41.59 [4]	1:28.60 [4]	1:15.73 [4]	1:02.97 [4]	0:37.76	+3
		Jace McMurray		2000m	2000m	(0:13.84)	(0:11.87)	(0:12.54)	(0:12.99)	(0:12.87)	(0:12.76)	(0:12.87)		
7	4	MEMUMZA DIVA	1	62.1	0:12.00	2:20.04 [7]	2:05.86 [5]	1:53.86 [5]	1:41.42 [6]	1:28.44 [6]	1:15.50 [6]	1:02.79 [6]	0:37.57	-2
		Stephen Cummins		Overall	2000m	(0:14.18)	(0:12.00)	(0:12.44)	(0:12.98)	(0:12.94)	(0:12.71)	(0:12.79)		
8	9	NEFI	6	61.7	0:12.11	2:21.35 [8]	2:06.98 [7]	1:54.87 [8]	1:42.44 [7]	1:29.51 [7]	1:16.56 [7]	1:03.90 [7]	0:38.73	+7
		Anthony Allen		2000m	2000m	(0:14.37)	(0:12.11)	(0:12.43)	(0:12.93)	(0:12.95)	(0:12.66)	(0:12.81)		
9	10	SISTINE CHAPEL	9	63.0	0:11.78	2:22.87 [9]	2:09.25 [1]	1:57.47 [1]	1:45.09 [1]	1:32.15 [1]	1:19.23 [1]	1:06.56 [1]	0:40.92	-5
		Casey Waddell		Overall	2000m	(0:13.62)	(0:11.78)	(0:12.38)	(0:12.94)	(0:12.92)	(0:12.67)	(0:13.08)		

Scratched: Not A Single Drink (#5)

Report Created: Sat 5 October 2024 15:01 GMT+10 (Note: Timing is based on position data)

[] Ranking at each section and finish .:-..- No data available at this section

NA No data available

SCN Saddle cloth number
DNF Did not finish
DNT Did not track





Race 1: Thank You Minister Grace Grace Maiden Plate - 2200m



05 October 2024 - 14:15

Track Rating: Soft 5, Weather: Fine, Rail Position: +2m 900m-W/Post, True Remainder

Section Field		3				800m 0:48.95 (0:12.56)	600m 0:36.39 (0:12.39)	400m 0:24.00 (0:12.09)	200m 0:11.91 (0:11.91)		Last 600m 0:36.39	
Rank	TAB	Horse/Jockey	Barrier	Top Speed [km/h]	Fastest Section					Margin		Distance Travelled [m]
1	1	ENTERPRISE PRIVATE	5	62.7	0:11.91	0:48.11 [7]	0:36.00 [6]	0:23.85 [6]	0:11.91 [1]	2:18.34	0:36.00	
		Ryan Wiggins		2000m	200m	(0:12.11)	(0:12.15)	(0:11.94)	(0:11.91)			
2	3	JUSTIFIABLY	3	63.1	0:11.95	0:49.43 [3]	0:36.94 [5]	0:24.67 [4]	0:12.37 [3]	4.3L	0:36.94	+0
		Jai Williams		Overall	2000m	(0:12.49)	(0:12.27)	(0:12.30)	(0:12.37)			
3	6	SMELTER	4	61.8	0:11.94	0:49.60 [5]	0:37.49 [3]	0:25.17 [2]	0:12.83 [4]	6.8L	0:37.49	+4
		Boris Thornton		Overall	2000m	(0:12.11)	(0:12.32)	(0:12.34)	(0:12.83)			
4	7	LADY MATILDA	8	62.7	0:12.05	0:49.35 [8]	0:37.00 [8]	0:24.85 [7]	0:12.41 [6]	7L	0:37.00	-2
		Nathan Thomas		2000m	2000m	(0:12.35)	(0:12.15)	(0:12.44)	(0:12.41)			
5	8	MAJESTIC ANGEL	2	64.3	0:11.75	0:50.29 [2]	0:37.77 [2]	0:25.41 [3]	0:12.88 [5]	8L	0:37.77	+16
		Rikki Jamieson		Overall	2000m	(0:12.52)	(0:12.36)	(0:12.53)	(0:12.88)			
6	2	FINE AND RARE	7	63.7	0:11.87	0:50.10 [4]	0:37.76 [4]	0:25.50 [1]	0:13.14 [2]	8.2L	0:37.76	+3
		Jace McMurray		2000m	2000m	(0:12.34)	(0:12.26)	(0:12.36)	(0:13.14)			
7	4	MEMUMZA DIVA	1	62.1	0:12.00	0:50.00 [6]	0:37.57 [7]	0:25.21 [8]	0:12.67 [7]	9.2L	0:37.57	-2
		Stephen Cummins		Overall	2000m	(0:12.43)	(0:12.36)	(0:12.54)	(0:12.67)			
8	9	NEFI	6	61.7	0:12.11	0:51.09 [9]	0:38.73 [9]	0:26.28 [9]	0:13.49 [8]	16.7L	0:38.73	+7
		Anthony Allen		2000m	2000m	(0:12.36)	(0:12.45)	(0:12.79)	(0:13.49)			
9	10	SISTINE CHAPEL	9	63.0	0:11.78	0:53.48 [1]	0:40.92 [1]	0:28.41 [5]	0:15.00 [9]	25.5L	0:40.92	-5
		Casey Waddell		Overall	2000m	(0:12.56)	(0:12.51)	(0:13.41)	(0:15.00)			

Scratched: Not A Single Drink (#5)

Report Created: Sat 5 October 2024 15:01 GMT+10 (Note: Timing is based on position data)

[] Ranking at each section and finish .:-..- No data available at this section

NA No data available

SCN Saddle cloth number
DNF Did not finish
DNT Did not track





Horse/Jockey Name Enterprise Private Final Rank 1 Fastest Section Time (Section) 0:11.91 (200m) Top Speed [km/h] (Section) 62.7 (2000m) Race State Finished



Aquis Park Gold Coast QLD Professional

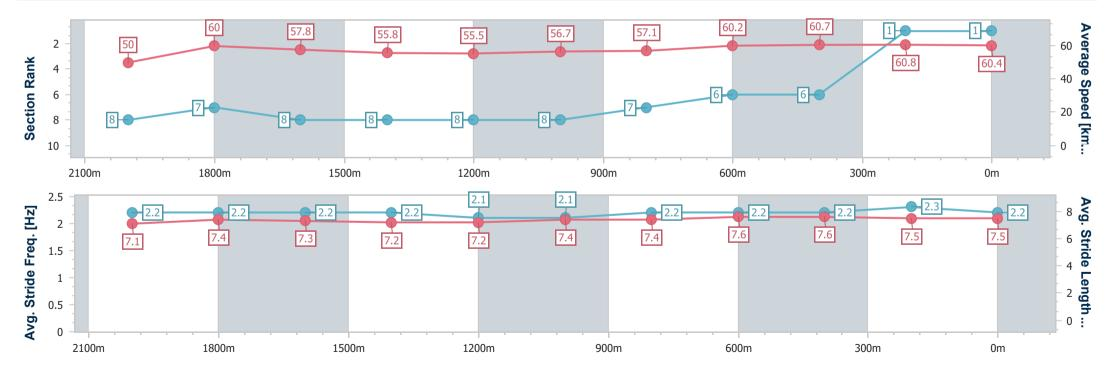
Race 1: Thank You Minister Grace Grace Maiden Plate - 2200m



05 October 2024 - 14:15

Track Rating: Soft 5, Weather: Fine, Rail Position: +2m 900m-W/Post, True Remainder

Section	Overall	2000m	1800m	1600m	1400m	1200m	1000m	800m	600m	400m	200m	
Section Times	2:18.34 [1] (0:14.42)	2:03.92 [8] (0:12.06)	1:51.86 [7] (0:12.45)	1:39.41 [8] (0:12.93)	1:26.48 [8] (0:12.93)	1:13.55 [8] (0:12.73)	1:00.82 [8] (0:12.71)	0:48.11 [7] (0:12.11)	0:36.00 [6] (0:12.15)	0:23.85 [6] (0:11.94)	0:11.91 [1] (0:11.91)	
Average Speed [km/h]	50.0	60.0	57.8	55.8	55.5	56.7	57.1	60.2	60.7	60.8	60.4	
Top Speed [km/h]	62.7	62.7	59.0	57.0	57.4	57.3	58.9	61.5	61.9	61.8	61.7	
Avg. Dist. to Rail [m]	4.1	2.2	0.6	0.7	0.5	0.5	1.7	3.4	4.3	6.6	5.9	
Avg. Stride Freq. [Hz]	2.2	2.2	2.2	2.2	2.1	2.1	2.2	2.2	2.2	2.3	2.2	
Avg. Stride Length [m]	7.1	7.4	7.3	7.2	7.2	7.4	7.4	7.6	7.6	7.5	7.5	



Report Created: Sat 5 October 2024 15:01 GMT+10

[] Ranking at each section and finish

-:--- No data available at this section

NA No data available



Page 3/11



Horse/Jockey Name Final Rank Fastest Section Time (Section) Top Speed [km/h] (Section) Race State Justifiably 0:11.95 (2000m) 63.1 (Overall) Finished



Aquis Park Gold Coast QLD Professional

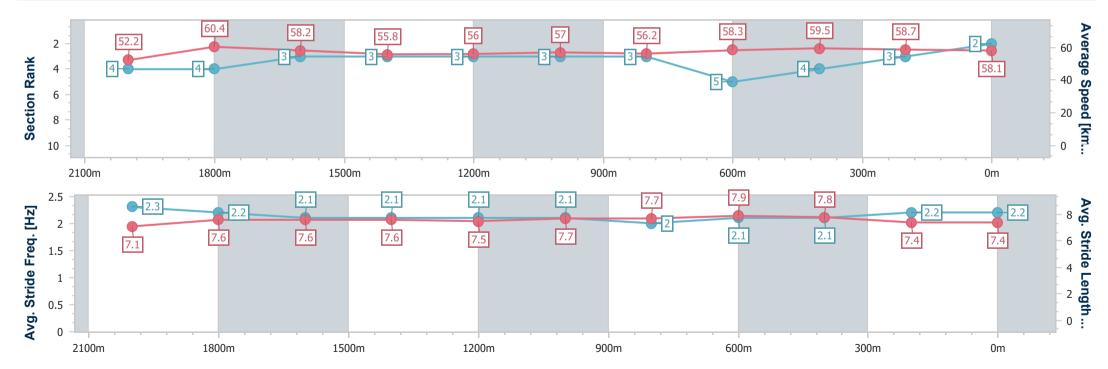
Race 1: Thank You Minister Grace Grace Maiden Plate - 2200m



05 October 2024 - 14:15

Track Rating: Soft 5, Weather: Fine, Rail Position: +2m 900m-W/Post, True Remainder

Section	Overall	2000m	1800m	1600m	1400m	1200m	1000m	800m	600m	400m	200m	
Section Times	2:19.08 [2] (0:13.86)	2:05.22 [4] (0:11.95)	1:53.27 [4] (0:12.35)	1:40.92 [3] (0:12.97)	1:27.95 [3] (0:12.93)	1:15.02 [3] (0:12.63)	1:02.39 [3] (0:12.96)	0:49.43 [3] (0:12.49)	0:36.94 [5] (0:12.27)	0:24.67 [4] (0:12.30)	0:12.37 [3] (0:12.37)	
Average Speed [km/h]	52.2	60.4	58.2	55.8	56.0	57.0	56.2	58.3	59.5	58.7	58.1	
Top Speed [km/h]	63.1	62.3	59.0	57.5	57.6	57.4	58.2	59.4	60.2	59.9	59.3	
Avg. Dist. to Rail [m]	1.9	1.0	0.6	1.6	2.0	1.7	2.4	2.9	2.2	2.4	3.6	
Avg. Stride Freq. [Hz]	2.3	2.2	2.1	2.1	2.1	2.1	2.0	2.1	2.1	2.2	2.2	
Avg. Stride Length [m]	7.1	7.6	7.6	7.6	7.5	7.7	7.7	7.9	7.8	7.4	7.4	



Report Created: Sat 5 October 2024 15:01 GMT+10

[] Ranking at each section and finish

-:--- No data available at this section

NA No data available



Page 4/11



Horse/Jockey Name Final Rank Fastest Section Time (Section) Top Speed [km/h] (Section) Race State Smelter 0:11.94 (2000m) 61.8 (Overall) Finished



Aquis Park Gold Coast QLD Professional

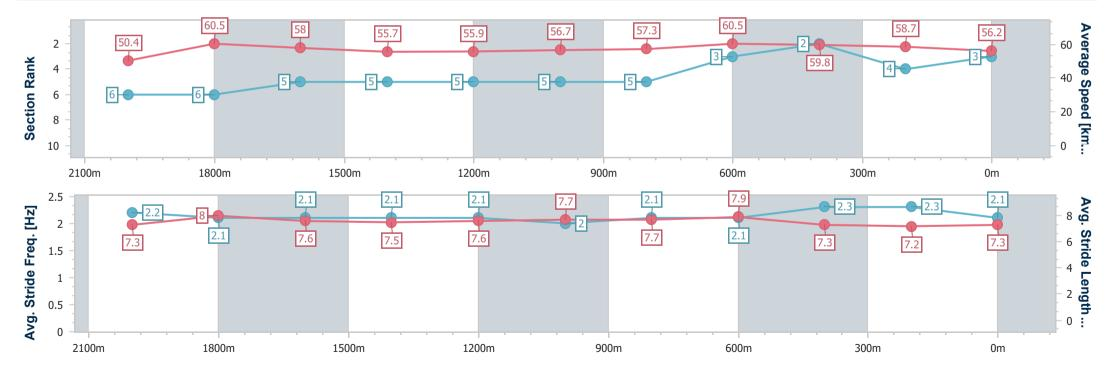
Race 1: Thank You Minister Grace Grace Maiden Plate - 2200m



05 October 2024 - 14:15

Track Rating: Soft 5, Weather: Fine, Rail Position: +2m 900m-W/Post, True Remainder

Section	Overall	2000m	1800m	1600m	1400m	1200m	1000m	800m	600m	400m	200m	
Section Times	2:19.55 [3] (0:14.27)	2:05.28 [6] (0:11.94)	1:53.34 [6] (0:12.35)	1:40.99 [5] (0:13.03)	1:27.96 [5] (0:12.93)	1:15.03 [5] (0:12.67)	1:02.36 [5] (0:12.76)	0:49.60 [5] (0:12.11)	0:37.49 [3] (0:12.32)	0:25.17 [2] (0:12.34)	0:12.83 [4] (0:12.83)	
Average Speed [km/h]	50.4	60.5	58.0	55.7	55.9	56.7	57.3	60.5	59.8	58.7	56.2	
Top Speed [km/h]	61.8	61.7	59.2	56.5	56.6	57.4	58.2	61.3	60.7	59.5	57.8	
Avg. Dist. to Rail [m]	2.9	1.3	0.6	1.4	1.7	1.6	2.9	4.2	4.3	6.0	6.2	
Avg. Stride Freq. [Hz]	2.2	2.1	2.1	2.1	2.1	2.0	2.1	2.1	2.3	2.3	2.1	
Avg. Stride Length [m]	7.3	8.0	7.6	7.5	7.6	7.7	7.7	7.9	7.3	7.2	7.3	



Report Created: Sat 5 October 2024 15:01 GMT+10

[] Ranking at each section and finish

-:--- No data available at this section

NA No data available



Page 5/11





Aquis Park Gold Coast QLD Professional

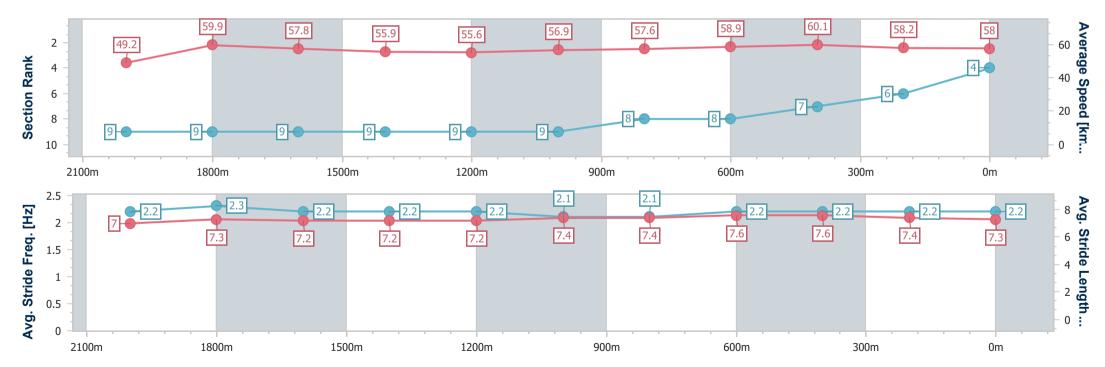
Race 1: Thank You Minister Grace Grace Maiden Plate - 2200m



05 October 2024 - 14:15

Track Rating: Soft 5, Weather: Fine, Rail Position: +2m 900m-W/Post, True Remainder

Section	Overall	2000m	1800m	1600m	1400m	1200m	1000m	800m	600m	400m	200m	
Section Times	2:19.61 [4] (0:14.68)	2:04.93 [9] (0:12.05)	1:52.88 [9] (0:12.42)	1:40.46 [9] (0:12.89)	1:27.57 [9] (0:12.96)	1:14.61 [9] (0:12.65)	1:01.96 [9] (0:12.61)	0:49.35 [8] (0:12.35)	0:37.00 [8] (0:12.15)	0:24.85 [7] (0:12.44)	0:12.41 [6] (0:12.41)	
Average Speed [km/h]	49.2	59.9	57.8	55.9	55.6	56.9	57.6	58.9	60.1	58.2	58.0	
Top Speed [km/h]	62.1	62.7	58.9	57.7	57.2	57.9	59.8	59.4	61.3	59.0	58.7	
Avg. Dist. to Rail [m]	4.8	1.1	0.9	0.8	0.8	0.9	2.1	2.8	2.5	4.4	5.6	
Avg. Stride Freq. [Hz]	2.2	2.3	2.2	2.2	2.2	2.1	2.1	2.2	2.2	2.2	2.2	
Avg. Stride Length [m]	7.0	7.3	7.2	7.2	7.2	7.4	7.4	7.6	7.6	7.4	7.3	



Report Created: Sat 5 October 2024 15:01 GMT+10

[] Ranking at each section and finish

-:--- No data available at this section

NA No data available



Page 6/11



Horse/Jockey Name Majestic Angel Final Rank 5 Fastest Section Time (Section) 0:11.75 (2000m) Top Speed [km/h] (Section) 64.3 (Overall) Race State Finished



Aquis Park Gold Coast QLD Professional

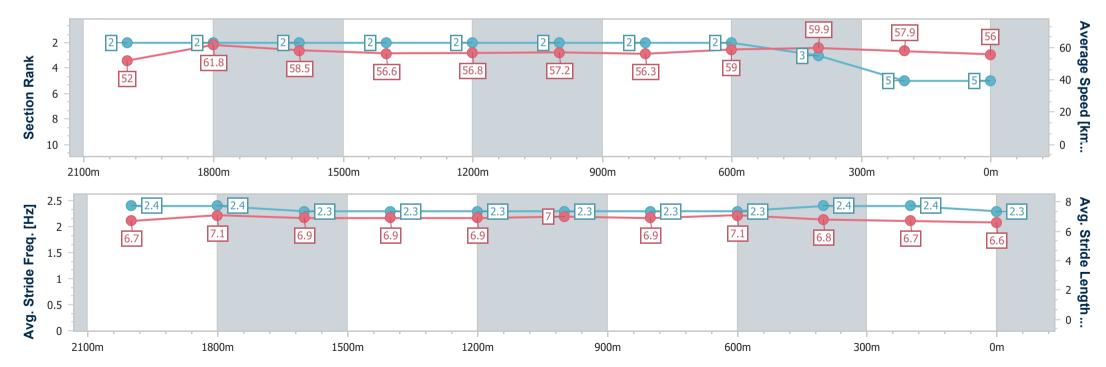
Race 1: Thank You Minister Grace Grace Maiden Plate - 2200m



05 October 2024 - 14:15

Track Rating: Soft 5, Weather: Fine, Rail Position: +2m 900m-W/Post, True Remainder

Section	Overall	2000m	1800m	1600m	1400m	1200m	1000m	800m	600m	400m	200m	
Section Times	2:19.81 [5] (0:13.84)	2:05.97 [2] (0:11.75)	1:54.22 [2] (0:12.34)	1:41.88 [2] (0:13.06)	1:28.82 [2] (0:12.80)	1:16.02 [2] (0:12.60)	1:03.42 [2] (0:13.13)	0:50.29 [2] (0:12.52)	0:37.77 [2] (0:12.36)	0:25.41 [3] (0:12.53)	0:12.88 [5] (0:12.88)	
Average Speed [km/h]	52.0	61.8	58.5	56.6	56.8	57.2	56.3	59.0	59.9	57.9	56.0	
Top Speed [km/h]	64.3	63.8	59.8	58.4	58.4	58.6	58.2	60.1	61.3	58.7	57.3	
Avg. Dist. to Rail [m]	1.9	1.5	2.0	4.4	4.4	4.0	5.5	6.0	5.1	5.1	4.1	
Avg. Stride Freq. [Hz]	2.4	2.4	2.3	2.3	2.3	2.3	2.3	2.3	2.4	2.4	2.3	
Avg. Stride Length [m]	6.7	7.1	6.9	6.9	6.9	7.0	6.9	7.1	6.8	6.7	6.6	



Report Created: Sat 5 October 2024 15:01 GMT+10

[] Ranking at each section and finish

-:--- No data available at this section

NA No data available



Page 7/11



Horse/Jockey Name Fine And Rare Final Rank 6 Fastest Section Time (Section) 0:11.87 (2000m) Top Speed [km/h] (Section) 63.7 (2000m) Race State Finished



Aquis Park Gold Coast QLD Professional

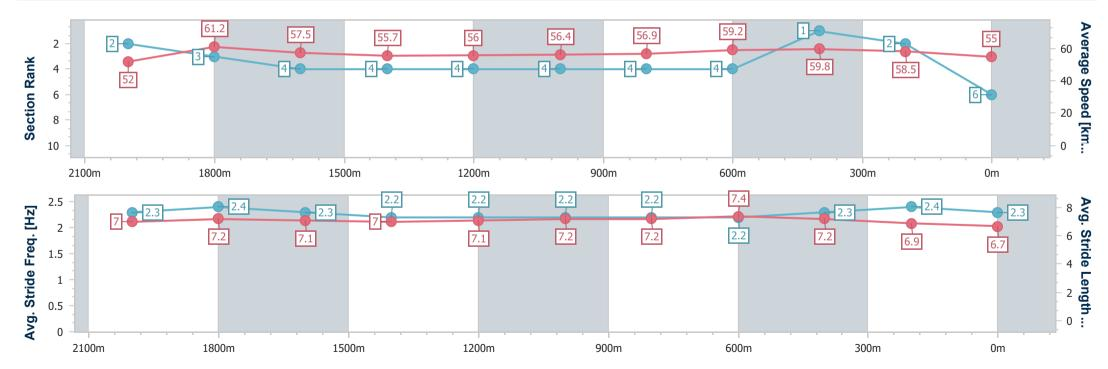
Race 1: Thank You Minister Grace Grace Maiden Plate - 2200m



05 October 2024 - 14:15

Track Rating: Soft 5, Weather: Fine, Rail Position: +2m 900m-W/Post, True Remainder

Section	Overall	2000m	1800m	1600m	1400m	1200m	1000m	800m	600m	400m	200m	
Section Times	2:19.84 [6] (0:13.84)	2:06.00 [2] (0:11.87)	1:54.13 [3] (0:12.54)	1:41.59 [4] (0:12.99)	1:28.60 [4] (0:12.87)	1:15.73 [4] (0:12.76)	1:02.97 [4] (0:12.87)	0:50.10 [4] (0:12.34)	0:37.76 [4] (0:12.26)	0:25.50 [1] (0:12.36)	0:13.14 [2] (0:13.14)	
Average Speed [km/h]	52.0	61.2	57.5	55.7	56.0	56.4	56.9	59.2	59.8	58.5	55.0	
Top Speed [km/h]	63.5	63.7	59.5	56.4	56.9	57.2	57.4	60.4	60.4	59.2	57.7	
Avg. Dist. to Rail [m]	4.5	2.8	0.5	1.2	1.6	1.8	2.9	4.0	3.2	4.2	4.3	
Avg. Stride Freq. [Hz]	2.3	2.4	2.3	2.2	2.2	2.2	2.2	2.2	2.3	2.4	2.3	
Avg. Stride Length [m]	7.0	7.2	7.1	7.0	7.1	7.2	7.2	7.4	7.2	6.9	6.7	



Report Created: Sat 5 October 2024 15:01 GMT+10

[] Ranking at each section and finish

-:--- No data available at this section

NA No data available



Page 8/11



Horse/Jockey Name	Memumza Diva
Final Rank	7
Fastest Section Time (Section)	0:12.00 (2000m)
Top Speed [km/h] (Section)	62.1 (Overall)
Race State	Finished



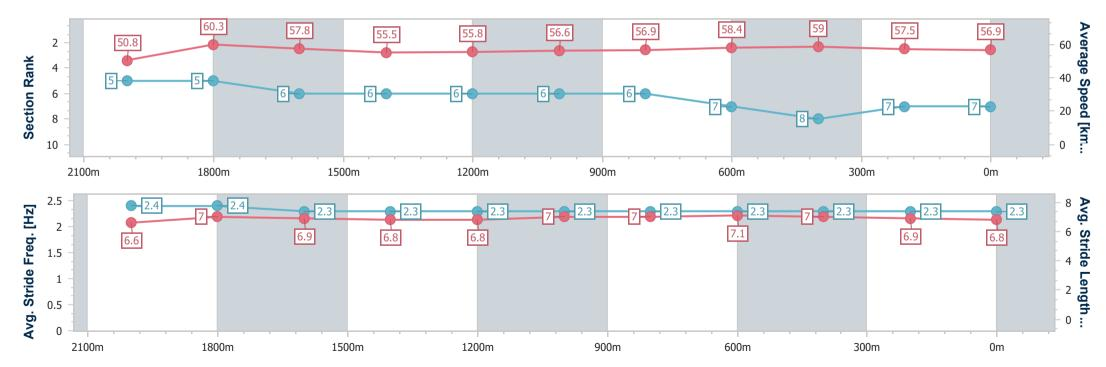
Race 1: Thank You Minister Grace Grace Maiden Plate - 2200m



05 October 2024 - 14:15

Track Rating: Soft 5, Weather: Fine, Rail Position: +2m 900m-W/Post, True Remainder

Section	Overall	2000m	1800m	1600m	1400m	1200m	1000m	800m	600m	400m	200m	
Section Times	2:20.04 [7] (0:14.18)	2:05.86 [5] (0:12.00)	1:53.86 [5] (0:12.44)	1:41.42 [6] (0:12.98)	1:28.44 [6] (0:12.94)	1:15.50 [6] (0:12.71)	1:02.79 [6] (0:12.79)	0:50.00 [6] (0:12.43)	0:37.57 [7] (0:12.36)	0:25.21 [8] (0:12.54)	0:12.67 [7] (0:12.67)	
Average Speed [km/h]	50.8	60.3	57.8	55.5	55.8	56.6	56.9	58.4	59.0	57.5	56.9	
Top Speed [km/h]	62.1	61.7	58.6	56.8	56.7	57.3	58.5	59.9	60.0	58.0	58.1	
Avg. Dist. to Rail [m]	2.4	1.4	0.6	0.9	0.9	0.9	2.0	2.6	2.0	3.6	4.6	
Avg. Stride Freq. [Hz]	2.4	2.4	2.3	2.3	2.3	2.3	2.3	2.3	2.3	2.3	2.3	
Avg. Stride Length [m]	6.6	7.0	6.9	6.8	6.8	7.0	7.0	7.1	7.0	6.9	6.8	



Report Created: Sat 5 October 2024 15:01 GMT+10

[] Ranking at each section and finish

-:--- No data available at this section

NA No data available



Page 9/11



Horse/Jockey Name Final Rank Fastest Section Time (Section) Top Speed [km/h] (Section) Race State Nefi 8 61.7 (2000m) Finished



Aguis Park Gold Coast QLD Professional

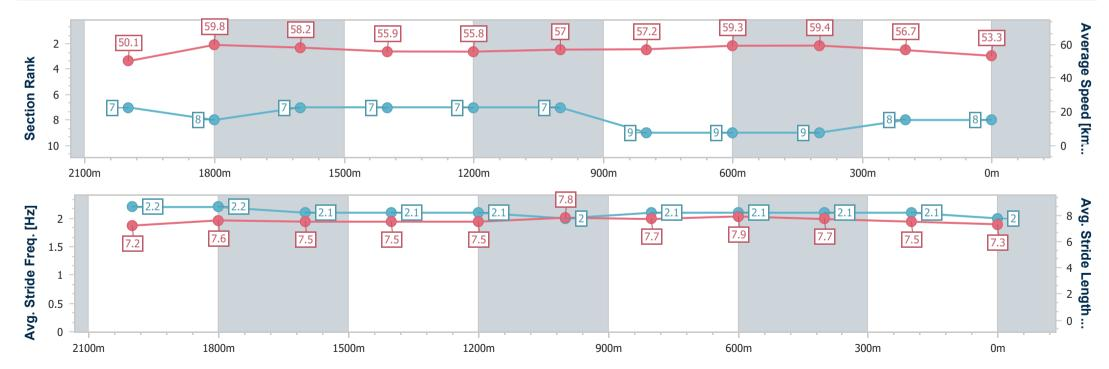
Race 1: Thank You Minister Grace Grace Maiden Plate - 2200m



05 October 2024 - 14:15

Track Rating: Soft 5, Weather: Fine, Rail Position: +2m 900m-W/Post, True Remainder

Section	Overall	2000m	1800m	1600m	1400m	1200m	1000m	800m	600m	400m	200m	
Section Times	2:21.35 [8] (0:14.37)	2:06.98 [7] (0:12.11)	1:54.87 [8] (0:12.43)	1:42.44 [7] (0:12.93)	1:29.51 [7] (0:12.95)	1:16.56 [7] (0:12.66)	1:03.90 [7] (0:12.81)	0:51.09 [9] (0:12.36)	0:38.73 [9] (0:12.45)	0:26.28 [9] (0:12.79)	0:13.49 [8] (0:13.49)	
Average Speed [km/h]	50.1	59.8	58.2	55.9	55.8	57.0	57.2	59.3	59.4	56.7	53.3	
Top Speed [km/h]	61.4	61.7	58.7	57.4	56.9	57.5	59.1	60.5	60.0	57.3	56.6	
Avg. Dist. to Rail [m]	5.7	3.1	0.6	1.5	2.2	2.3	3.6	5.1	4.5	4.5	4.9	
Avg. Stride Freq. [Hz]	2.2	2.2	2.1	2.1	2.1	2.0	2.1	2.1	2.1	2.1	2.0	
Avg. Stride Length [m]	7.2	7.6	7.5	7.5	7.5	7.8	7.7	7.9	7.7	7.5	7.3	



Report Created: Sat 5 October 2024 15:01 GMT+10

[] Ranking at each section and finish

-:--- No data available at this section

NA No data available



Page 10/11



Horse/Jockey Name Final Rank 9 Fastest Section Time (Section) Top Speed [km/h] (Section) Race State Sistine Chapel 9 6:11.78 (2000m) 6:3.0 (Overall) Finished



Aquis Park Gold Coast QLD Professional

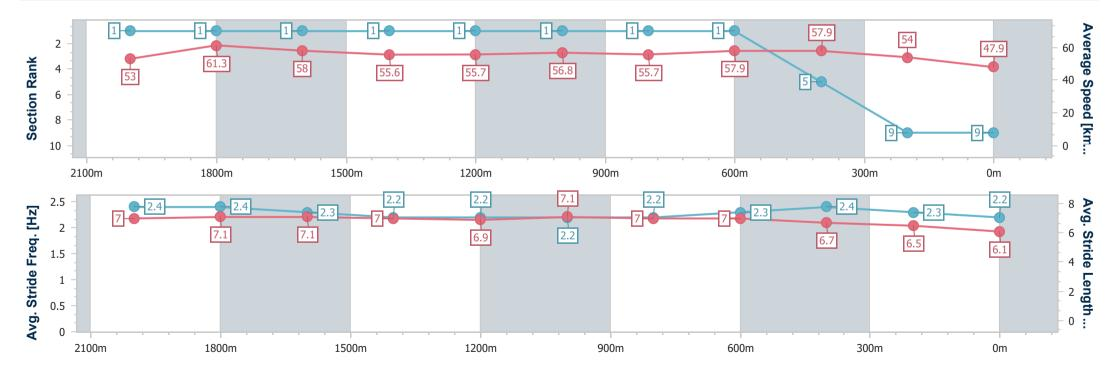
Race 1: Thank You Minister Grace Grace Maiden Plate - 2200m



05 October 2024 - 14:15

Track Rating: Soft 5, Weather: Fine, Rail Position: +2m 900m-W/Post, True Remainder

Section	Overall	2000m	1800m	1600m	1400m	1200m	1000m	800m	600m	400m	200m	
Section Times	2:22.87 [9] (0:13.62)	2:09.25 [1] (0:11.78)	1:57.47 [1] (0:12.38)	1:45.09 [1] (0:12.94)	1:32.15 [1] (0:12.92)	1:19.23 [1] (0:12.67)	1:06.56 [1] (0:13.08)	0:53.48 [1] (0:12.56)	0:40.92 [1] (0:12.51)	0:28.41 [5] (0:13.41)	0:15.00 [9] (0:15.00)	
Average Speed [km/h]	53.0	61.3	58.0	55.6	55.7	56.8	55.7	57.9	57.9	54.0	47.9	
Top Speed [km/h]	63.0	62.9	59.3	58.3	57.9	58.0	57.4	59.2	59.3	54.7	52.7	
Avg. Dist. to Rail [m]	6.9	1.7	1.1	1.0	0.8	0.9	2.0	2.9	1.2	1.9	2.8	
Avg. Stride Freq. [Hz]	2.4	2.4	2.3	2.2	2.2	2.2	2.2	2.3	2.4	2.3	2.2	
Avg. Stride Length [m]	7.0	7.1	7.1	7.0	6.9	7.1	7.0	7.0	6.7	6.5	6.1	



Report Created: Sat 5 October 2024 15:01 GMT+10

[] Ranking at each section and finish

-:--- No data available at this section

NA No data available



Page 11/11



Race 2: Thank You Steve Wilson RQ Chairman BENCHMARK 60 Handicap - 1800m

AQUIS PARK

05 October 2024 - 14:49

Track Rating: Soft, Weather: Fine, Rail Position: +2m 900m-W/Post, True Remainder

Section Field						Overall 1:50.65 (0:13.57)	1600m 1:37.08 (0:12.19)	1400m 1:24.89 (0:11.70)	1200m 1:13.19 (0:11.39)	1000m 1:01.80 (0:11.81)	800m 0:49.99 (0:11.90)	600m 0:38.09 (0:12.32)	Last 600m 0:38.09	
Rank	TAB	Horse/Jockey	Barrier	Top Speed [km/h]	Fastest Section									Distance Travelled [m]
1	3	BLAGNY	9	64.3	0:11.27	1:50.65 [1]	1:36.42 [7]	1:24.05 [8]	1:12.31 [7]	1:01.04 [7]	0:49.21 [7]	0:37.40 [6]	0:37.40	
		Micheal Hellyer		1200m	1200m	(0:14.23)	(0:12.37)	(0:11.74)	(0:11.27)	(0:11.83)	(0:11.81)	(0:12.06)		
2	10	GOING TO THE SUN	10	65.6	0:11.19	1:50.67 [2]	1:36.23 [9]	1:23.83 [9]	1:11.96 [9]	1:00.77 [9]	0:48.98 [9]	0:37.15 [8]	0:37.15	-1
		Nathan Thomas		1200m	1200m	(0:14.44)	(0:12.40)	(0:11.87)	(0:11.19)	(0:11.79)	(0:11.83)	(0:12.00)		
3	4	LISSARO	3	64.3	0:11.33	1:50.71 [3]	1:36.65 [6]	1:24.40 [6]	1:12.64 [5]	1:01.31 [5]	0:49.46 [5]	0:37.54 [5]	0:37.54	-5
		Jason Taylor		1200m	1200m	(0:14.06)	(0:12.25)	(0:11.76)	(0:11.33)	(0:11.85)	(0:11.92)	(0:11.98)		
4	5	MISS SHU	1	64.8	0:11.44	1:50.73 [4]	1:37.04 [2]	1:24.76 [2]	1:13.07 [3]	1:01.63 [3]	0:49.83 [3]	0:37.91 [3]	0:37.91	-10
		Sean Cormack		1400m	1200m	(0:13.69)	(0:12.28)	(0:11.69)	(0:11.44)	(0:11.80)	(0:11.92)	(0:12.23)		
5	2	HIT 'EM UP	8	64.0	0:11.41	1:51.05 [5]	1:37.48 [1]	1:25.29 [1]	1:13.59 [1]	1:02.18 [2]	0:50.39 [1]	0:38.49 [1]	0:38.49	-10
		Jace McMurray		1200m	1200m	(0:13.57)	(0:12.19)	(0:11.70)	(0:11.41)	(0:11.79)	(0:11.90)	(0:12.37)		
6	12	BRIEF SOJOURN	6	64.3	0:11.29	1:51.05 [6]	1:37.17 [4]	1:25.03 [4]	1:13.49 [2]	1:02.20 [1]	0:50.34 [2]	0:38.41 [2]	0:38.41	-3
		Jade Hampson		1200m	1200m	(0:13.88)	(0:12.14)	(0:11.54)	(0:11.29)	(0:11.86)	(0:11.93)	(0:12.24)		
7	6	SEEYA LATER GATER	4	65.0	0:11.29	1:51.10 [7]	1:36.81 [8]	1:24.53 [7]	1:12.58 [8]	1:01.29 [8]	0:49.54 [8]	0:37.53 [9]	0:37.53	-2
		Rikki Jamieson		1200m	1200m	(0:14.29)	(0:12.28)	(0:11.95)	(0:11.29)	(0:11.75)	(0:12.01)	(0:12.24)		
8	7	ARISTELLA	5	63.8	0:11.46	1:51.33 [8]	1:37.53 [3]	1:25.33 [3]	1:13.62 [4]	1:02.16 [4]	0:50.28 [4]	0:38.44 [4]	0:38.44	-4
		Jai Williams		1200m	1200m	(0:13.80)	(0:12.20)	(0:11.71)	(0:11.46)	(0:11.88)	(0:11.84)	(0:12.23)		
9	11	AVOID THE MISSTRES	7	64.8	0:11.43	1:52.19 [9]	1:37.64 [10]	1:25.33 [10]	1:13.38 [10]	1:01.95 [10]	0:50.22 [10]	0:38.29 [10]	0:38.29	-3
		Corey Bayliss		1200m	1200m	(0:14.55)	(0:12.31)	(0:11.95)	(0:11.43)	(0:11.73)	(0:11.93)	(0:12.32)		
10	1	MAUI	2	64.1	0:11.33	1:54.41 [10]	1:40.41 [5]	1:28.15 [5]	1:16.27 [6]	1:04.94 [6]	0:53.13 [6]	0:41.14 [7]	0:41.14	-11
		Rob Thorburn		1200m	1200m	(0:14.00)	(0:12.26)	(0:11.88)	(0:11.33)	(0:11.81)	(0:11.99)	(0:12.41)		

Scratched: Ready To Thunder (#9), Crimson Warning (#8)

Report Created: Sat 5 October 2024 15:03 GMT+10 (Note: Timing is based on position data)

[] Ranking at each section and finish .:-..- No data available at this section

NA No data available

SCN Saddle cloth number
DNF Did not finish

DNT Did not track





Race 2: Thank You Steve Wilson RQ Chairman BENCHMARK 60 Handicap - 1800m



05 October 2024 - 14:49

Track Rating: Soft, Weather: Fine, Rail Position: +2m 900m-W/Post, True Remainder

Section Field		5				400m 0:25.77 (0:12.80)	200m 0:12.97 (0:12.97)		Last 600m 0:38.09	
Rank	TAB	Horse/Jockey	Barrier	Top Speed [km/h]	Fastest Section			Margin		Distance Travelled [m]
1	3	BLAGNY	9	64.3	0:11.27	0:25.34 [6]	0:12.83 [5]	1:50.65	0:37.40	
		Micheal Hellyer		1200m	1200m	(0:12.51)	(0:12.83)			
2	10	GOING TO THE SUN	10	65.6	0:11.19	0:25.15 [7]	0:12.73 [7]	0.1L	0:37.15	-1
		Nathan Thomas		1200m	1200m	(0:12.42)	(0:12.73)			
3	4	LISSARO	3	64.3	0:11.33	0:25.56 [5]	0:13.03 [1]	0.3L	0:37.54	-5
		Jason Taylor		1200m	1200m	(0:12.53)	(0:13.03)			
4	5	MISS SHU	1	64.8	0:11.44	0:25.68 [3]	0:13.02 [2]	0.4L	0:37.91	-10
		Sean Cormack		1400m	1200m	(0:12.66)	(0:13.02)			
5	2	HIT 'EM UP	8	64.0	0:11.41	0:26.12 [2]	0:13.31 [3]	2.2L	0:38.49	-10
		Jace McMurray		1200m	1200m	(0:12.81)	(0:13.31)			
6	12	BRIEF SOJOURN	6	64.3	0:11.29	0:26.17 [1]	0:13.27 [4]	2.3L	0:38.41	-3
		Jade Hampson		1200m	1200m	(0:12.90)	(0:13.27)			
7	6	SEEYA LATER GATER	4	65.0	0:11.29	0:25.29 [9]	0:12.76 [8]	2.5L	0:37.53	-2
		Rikki Jamieson		1200m	1200m	(0:12.53)	(0:12.76)			
8	7	ARISTELLA	5	63.8	0:11.46	0:26.21 [4]	0:13.49 [6]	3.8L	0:38.44	-4
		Jai Williams		1200m	1200m	(0:12.72)	(0:13.49)			
9	11	AVOID THE MISSTRES	7	64.8	0:11.43	0:25.97 [10]	0:13.35 [9]	8.8L	0:38.29	-3
		Corey Bayliss		1200m	1200m	(0:12.62)	(0:13.35)			
10	1	MAUI	2	64.1	0:11.33	0:28.73 [8]	0:15.39 [10]	21.8L	0:41.14	-11
		Rob Thorburn		1200m	1200m	(0:13.34)	(0:15.39)			

Scratched: Ready To Thunder (#9), Crimson Warning (#8)

Report Created: Sat 5 October 2024 15:03 GMT+10 (Note: Timing is based on position data)

[] Ranking at each section and finish No data available at this section

NA No data available SCN Saddle cloth number DNF Did not finish Did not track

DNT

Page 2/12



Horse/Jockey Name Blagny **Final Rank Fastest Section Time (Section)** 0:11.27 (1200m) Top Speed [km/h] (Section) 64.3 (1200m) Race State Finished



Aguis Park Gold Coast QLD Professional

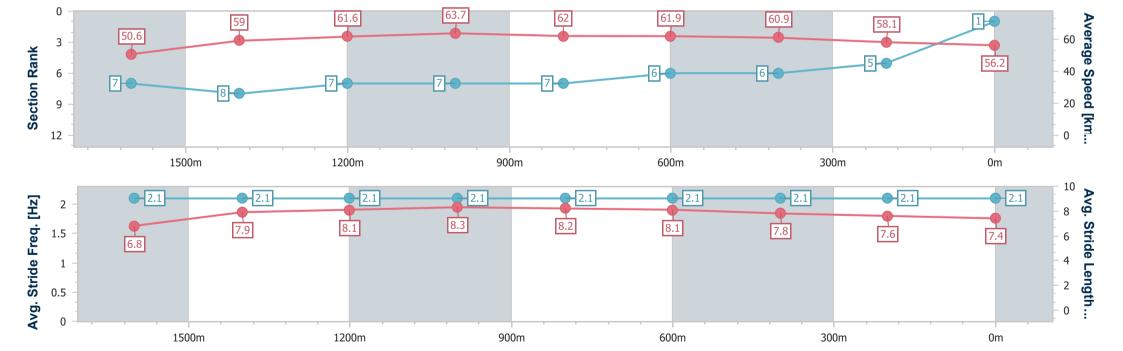
Race 2: Thank You Steve Wilson RQ Chairman BENCHMARK AQUIS PARK 60 Handicap - 1800m



05 October 2024 - 14:49

Track Rating: Soft, Weather: Fine, Rail Position: +2m 900m-W/Post, True Remainder

Section	Overall	1600m	1400m	1200m	1000m	800m	600m	400m	200m		
Section Times	1:50.65 [1] (0:14.23)	1:36.42 [7] (0:12.37)	1:24.05 [8] (0:11.74)	1:12.31 [7] (0:11.27)	1:01.04 [7] (0:11.83)	0:49.21 [7] (0:11.81)	0:37.40 [6] (0:12.06)	0:25.34 [6] (0:12.51)	0:12.83 [5] (0:12.83)		
Average Speed [km/h]	50.6	59.0	61.6	63.7	62.0	61.9	60.9	58.1	56.2		
Top Speed [km/h]	59.3	59.7	63.6	64.3	63.0	62.4	62.6	59.5	56.9		
Avg. Dist. to Rail [m]	5.6	2.3	1.7	2.0	3.0	4.3	4.1	7.9	10.7		
Avg. Stride Freq. [Hz]	2.1	2.1	2.1	2.1	2.1	2.1	2.1	2.1	2.1		
Avg. Stride Length [m]	6.8	7.9	8.1	8.3	8.2	8.1	7.8	7.6	7.4		



Report Created: Sat 5 October 2024 15:03 GMT+10

[] Ranking at each section and finish

No data available at this section -0----

No data available NA



Page 3/12



Horse/Jockey Name Going To The Sun 2 **Final Rank Fastest Section Time (Section)** 0:11.19 (1200m) Top Speed [km/h] (Section) 65.6 (1200m) Race State Finished



Aguis Park Gold Coast QLD Professional

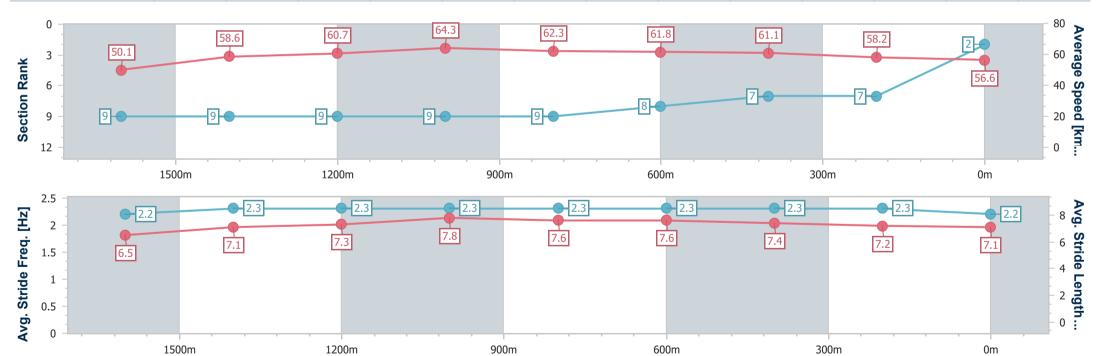
Race 2: Thank You Steve Wilson RQ Chairman BENCHMARK AQUIS PARK 60 Handicap - 1800m



05 October 2024 - 14:49

Track Rating: Soft, Weather: Fine, Rail Position: +2m 900m-W/Post, True Remainder

Section	Overall	1600m	1400m	1200m	1000m	800m	600m	400m	200m		
Section Times	1:50.67 [2] (0:14.44)	1:36.23 [9] (0:12.40)	1:23.83 [9] (0:11.87)	1:11.96 [9] (0:11.19)	1:00.77 [9] (0:11.79)	0:48.98 [9] (0:11.83)	0:37.15 [8] (0:12.00)	0:25.15 [7] (0:12.42)	0:12.73 [7] (0:12.73)		
Average Speed [km/h]	50.1	58.6	60.7	64.3	62.3	61.8	61.1	58.2	56.6		
Top Speed [km/h]	57.9	60.1	63.2	65.6	62.9	62.7	62.5	59.3	57.6		
Avg. Dist. to Rail [m]	6.5	1.9	1.5	1.9	3.3	4.2	3.3	6.8	8.2		
Avg. Stride Freq. [Hz]	2.2	2.3	2.3	2.3	2.3	2.3	2.3	2.3	2.2		
Avg. Stride Length [m]	6.5	7.1	7.3	7.8	7.6	7.6	7.4	7.2	7.1		



Report Created: Sat 5 October 2024 15:03 GMT+10

[] Ranking at each section and finish

No data available at this section -0----

No data available NA



Page 4/12



Horse/Jockey Name Lissaro **Final Rank** 3 **Fastest Section Time (Section)** 0:11.33 (1200m) Top Speed [km/h] (Section) 64.3 (1200m) Race State Finished



Aguis Park Gold Coast QLD Professional

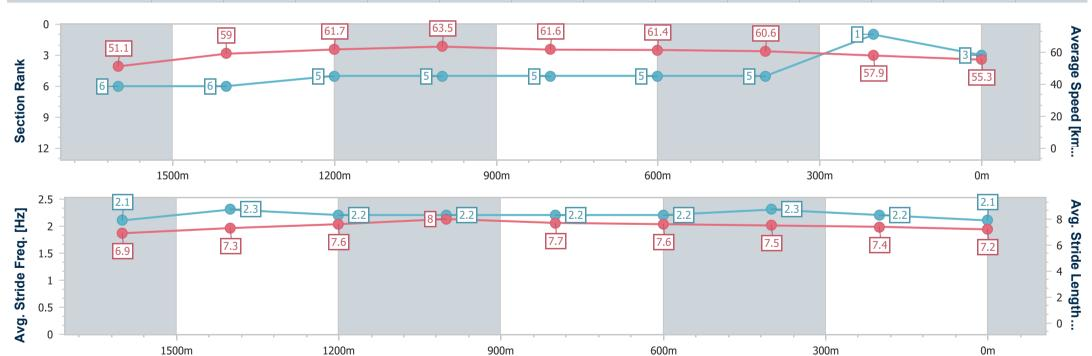
Race 2: Thank You Steve Wilson RQ Chairman BENCHMARK AQUIS PARK 60 Handicap - 1800m



05 October 2024 - 14:49

Track Rating: Soft, Weather: Fine, Rail Position: +2m 900m-W/Post, True Remainder

Section	Overall	1600m	1400m	1200m	1000m	800m	600m	400m	200m		
Section Times	1:50.71 [3] (0:14.06)	1:36.65 [6] (0:12.25)	1:24.40 [6] (0:11.76)	1:12.64 [5] (0:11.33)	1:01.31 [5] (0:11.85)	0:49.46 [5] (0:11.92)	0:37.54 [5] (0:11.98)	0:25.56 [5] (0:12.53)	0:13.03 [1] (0:13.03)		
Average Speed [km/h]	51.1	59.0	61.7	63.5	61.6	61.4	60.6	57.9	55.3		
Top Speed [km/h]	60.9	60.9	63.8	64.3	62.3	61.9	61.8	59.4	56.5		
Avg. Dist. to Rail [m]	1.2	1.5	2.0	1.9	2.6	3.9	2.4	5.9	8.5		
Avg. Stride Freq. [Hz]	2.1	2.3	2.2	2.2	2.2	2.2	2.3	2.2	2.1		
Avg. Stride Length [m]	6.9	7.3	7.6	8.0	7.7	7.6	7.5	7.4	7.2		



Report Created: Sat 5 October 2024 15:03 GMT+10

[] Ranking at each section and finish

No data available at this section -0----

No data available NA



Page 5/12



Horse/Jockey Name	Miss Shu
Final Rank	4
Fastest Section Time (Section)	0:11.44 (1200m)
Top Speed [km/h] (Section)	64.8 (1400m)
Race State	Finished



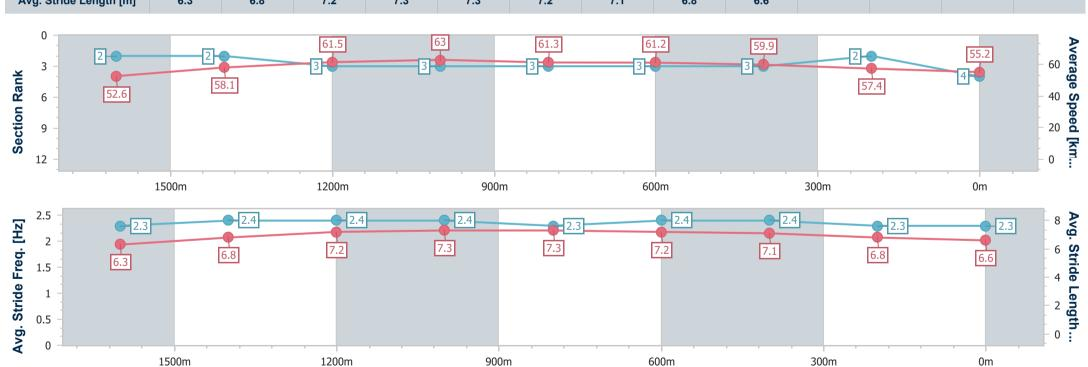
Race 2: Thank You Steve Wilson RQ Chairman BENCHMARK AQUIS PARK 60 Handicap - 1800m



05 October 2024 - 14:49

Track Rating: Soft, Weather: Fine, Rail Position: +2m 900m-W/Post, True Remainder

Section	Overall	1600m	1400m	1200m	1000m	800m	600m	400m	200m		
Section Times	1:50.73 [4] (0:13.69)	1:37.04 [2] (0:12.28)	1:24.76 [2] (0:11.69)	1:13.07 [3] (0:11.44)	1:01.63 [3] (0:11.80)	0:49.83 [3] (0:11.92)	0:37.91 [3] (0:12.23)	0:25.68 [3] (0:12.66)	0:13.02 [2] (0:13.02)		
Average Speed [km/h]	52.6	58.1	61.5	63.0	61.3	61.2	59.9	57.4	55.2		
Top Speed [km/h]	60.9	61.1	64.8	64.8	62.1	62.4	61.7	58.1	57.0		
Avg. Dist. to Rail [m]	1.3	1.1	0.4	0.6	1.7	3.2	3.5	3.9	3.6		
Avg. Stride Freq. [Hz]	2.3	2.4	2.4	2.4	2.3	2.4	2.4	2.3	2.3		
Avg. Stride Length [m]	6.3	6.8	7.2	7.3	7.3	7.2	7.1	6.8	6.6		



Report Created: Sat 5 October 2024 15:03 GMT+10

Ranking at each section and finish []

No data available at this section -0----

No data available NA



Page 6/12



Horse/Jockey Name Hit 'Em Up 5 **Final Rank** 0:11.41 (1200m) **Fastest Section Time (Section)** Top Speed [km/h] (Section) 64.0 (1200m) Race State Finished



Aguis Park Gold Coast QLD Professional

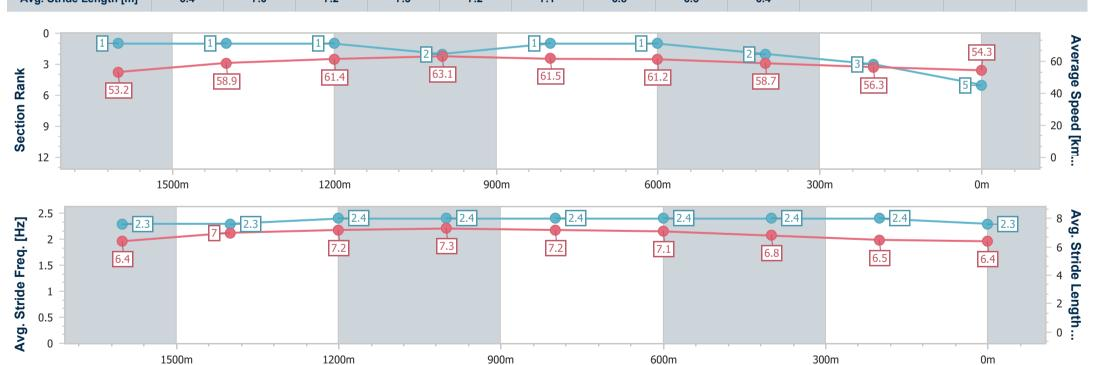
Race 2: Thank You Steve Wilson RQ Chairman BENCHMARK AQUIS PARK 60 Handicap - 1800m



05 October 2024 - 14:49

Track Rating: Soft, Weather: Fine, Rail Position: +2m 900m-W/Post, True Remainder

Section	Overall	1600m	1400m	1200m	1000m	800m	600m	400m	200m		
Section Times	1:51.05 [5] (0:13.57)	1:37.48 [1] (0:12.19)	1:25.29 [1] (0:11.70)	1:13.59 [1] (0:11.41)	1:02.18 [2] (0:11.79)	0:50.39 [1] (0:11.90)	0:38.49 [1] (0:12.37)	0:26.12 [2] (0:12.81)	0:13.31 [3] (0:13.31)		
Average Speed [km/h]	53.2	58.9	61.4	63.1	61.5	61.2	58.7	56.3	54.3		
Top Speed [km/h]	63.5	62.3	63.1	64.0	62.8	61.9	60.3	57.6	55.7		
Avg. Dist. to Rail [m]	4.5	0.6	0.4	0.2	1.7	3.0	1.9	3.3	4.7		
Avg. Stride Freq. [Hz]	2.3	2.3	2.4	2.4	2.4	2.4	2.4	2.4	2.3		
Avg. Stride Length [m]	6.4	7.0	7.2	7.3	7.2	7.1	6.8	6.5	6.4		



Report Created: Sat 5 October 2024 15:03 GMT+10

[] Ranking at each section and finish

No data available at this section -0----

NA No data available



Page 7/12



Horse/Jockey Name	Brief Sojourn
Final Rank	6
Fastest Section Time (Section)	0:11.29 (1200m)
Top Speed [km/h] (Section)	64.3 (1200m)
Race State	Finished



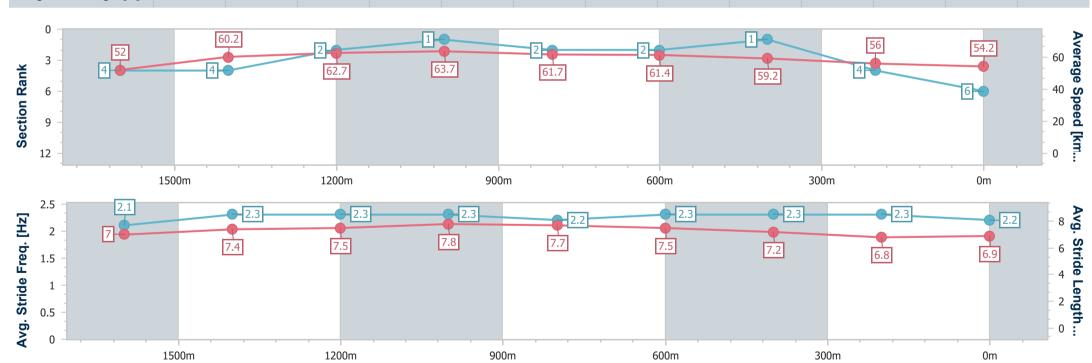
Race 2: Thank You Steve Wilson RQ Chairman BENCHMARK AQUIS PARK 60 Handicap - 1800m



05 October 2024 - 14:49

Track Rating: Soft, Weather: Fine, Rail Position: +2m 900m-W/Post, True Remainder

Section	Overall	1600m	1400m	1200m	1000m	800m	600m	400m	200m		
Section Times	1:51.05 [6] (0:13.88)	1:37.17 [4] (0:12.14)	1:25.03 [4] (0:11.54)	1:13.49 [2] (0:11.29)	1:02.20 [1] (0:11.86)	0:50.34 [2] (0:11.93)	0:38.41 [2] (0:12.24)	0:26.17 [1] (0:12.90)	0:13.27 [4] (0:13.27)		
Average Speed [km/h]	52.0	60.2	62.7	63.7	61.7	61.4	59.2	56.0	54.2		
Top Speed [km/h]	60.7	60.7	64.0	64.3	62.5	62.4	60.3	57.5	56.0		
Avg. Dist. to Rail [m]	3.3	2.5	2.6	3.3	3.5	4.0	1.5	4.0	5.4		
Avg. Stride Freq. [Hz]	2.1	2.3	2.3	2.3	2.2	2.3	2.3	2.3	2.2		
Avg. Stride Length [m]	7.0	7.4	7.5	7.8	7.7	7.5	7.2	6.8	6.9		



Report Created: Sat 5 October 2024 15:03 GMT+10

Ranking at each section and finish []

No data available at this section -0----

No data available NA



Page 8/12



Horse/Jockey Name	Seeya Later Gater
Final Rank	7
Fastest Section Time (Section)	0:11.29 (1200m)
Top Speed [km/h] (Section)	65.0 (1200m)
Race State	Finished



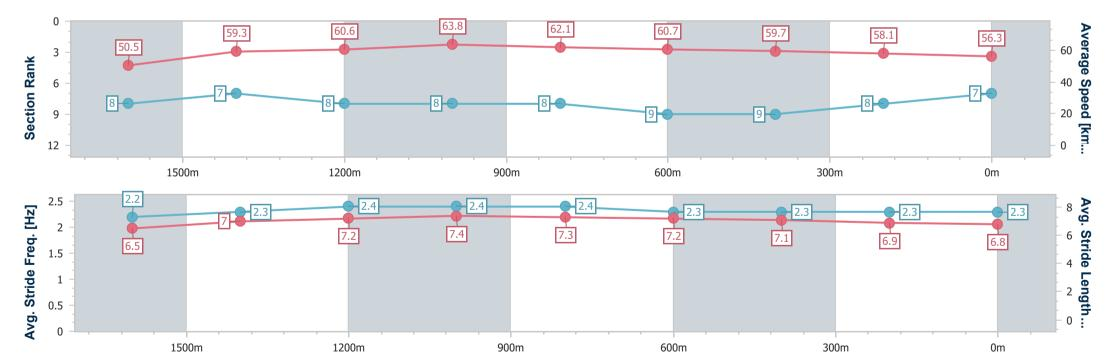
Race 2: Thank You Steve Wilson RQ Chairman BENCHMARK AQUIS PARK 60 Handicap - 1800m



05 October 2024 - 14:49

Track Rating: Soft, Weather: Fine, Rail Position: +2m 900m-W/Post, True Remainder

Section	Overall	1600m	1400m	1200m	1000m	800m	600m	400m	200m		
Section Times	1:51.10 [7] (0:14.29)	1:36.81 [8] (0:12.28)	1:24.53 [7] (0:11.95)	1:12.58 [8] (0:11.29)	1:01.29 [8] (0:11.75)	0:49.54 [8] (0:12.01)	0:37.53 [9] (0:12.24)	0:25.29 [9] (0:12.53)	0:12.76 [8] (0:12.76)		
Average Speed [km/h]	50.5	59.3	60.6	63.8	62.1	60.7	59.7	58.1	56.3		
Top Speed [km/h]	60.4	60.5	62.0	65.0	64.0	61.6	61.1	58.9	57.6		
Avg. Dist. to Rail [m]	2.1	1.7	3.1	2.4	2.6	4.0	2.7	6.1	4.1		
Avg. Stride Freq. [Hz]	2.2	2.3	2.4	2.4	2.4	2.3	2.3	2.3	2.3		
Avg. Stride Length [m]	6.5	7.0	7.2	7.4	7.3	7.2	7.1	6.9	6.8		



Report Created: Sat 5 October 2024 15:04 GMT+10

Ranking at each section and finish []

No data available at this section -0----

No data available NA



Page 9/12



Horse/Jockey Name	Aristella
Final Rank	8
Fastest Section Time (Section)	0:11.46 (1200m)
Top Speed [km/h] (Section)	63.8 (1200m)
Race State	Finished



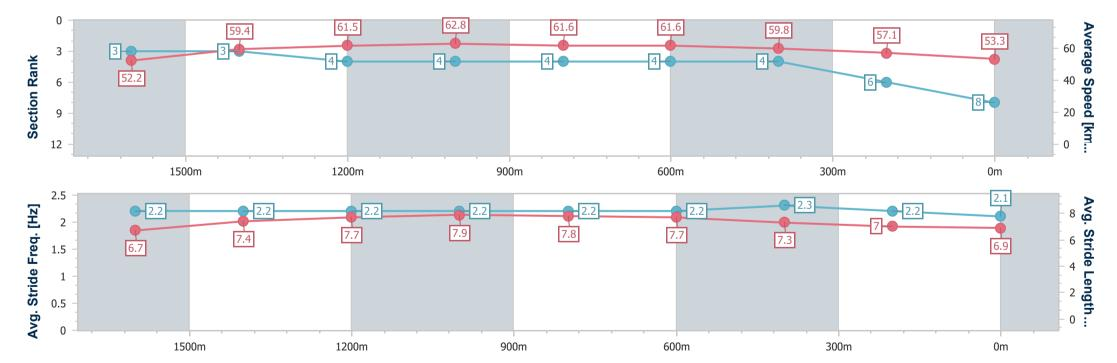
Race 2: Thank You Steve Wilson RQ Chairman BENCHMARK AQUIS PARK 60 Handicap - 1800m



05 October 2024 - 14:49

Track Rating: Soft, Weather: Fine, Rail Position: +2m 900m-W/Post, True Remainder

Section	Overall	1600m	1400m	1200m	1000m	800m	600m	400m	200m		
Section Times	1:51.33 [8] (0:13.80)	1:37.53 [3] (0:12.20)	1:25.33 [3] (0:11.71)	1:13.62 [4] (0:11.46)	1:02.16 [4] (0:11.88)	0:50.28 [4] (0:11.84)	0:38.44 [4] (0:12.23)	0:26.21 [4] (0:12.72)	0:13.49 [6] (0:13.49)		
Average Speed [km/h]	52.2	59.4	61.5	62.8	61.6	61.6	59.8	57.1	53.3		
Top Speed [km/h]	61.3	61.6	63.2	63.8	62.6	62.6	61.9	58.3	55.8		
Avg. Dist. to Rail [m]	1.7	1.3	1.4	2.0	2.7	3.7	3.0	5.0	6.1		
Avg. Stride Freq. [Hz]	2.2	2.2	2.2	2.2	2.2	2.2	2.3	2.2	2.1		
Avg. Stride Length [m]	6.7	7.4	7.7	7.9	7.8	7.7	7.3	7.0	6.9		



Report Created: Sat 5 October 2024 15:04 GMT+10

[] Ranking at each section and finish

No data available at this section -0----

No data available NA



Page 10/12



Horse/Jockey Name **Avoid The Misstres** 9 **Final Rank Fastest Section Time (Section)** 0:11.43 (1200m) Top Speed [km/h] (Section) 64.8 (1200m) Race State Finished



Aguis Park Gold Coast QLD Professional

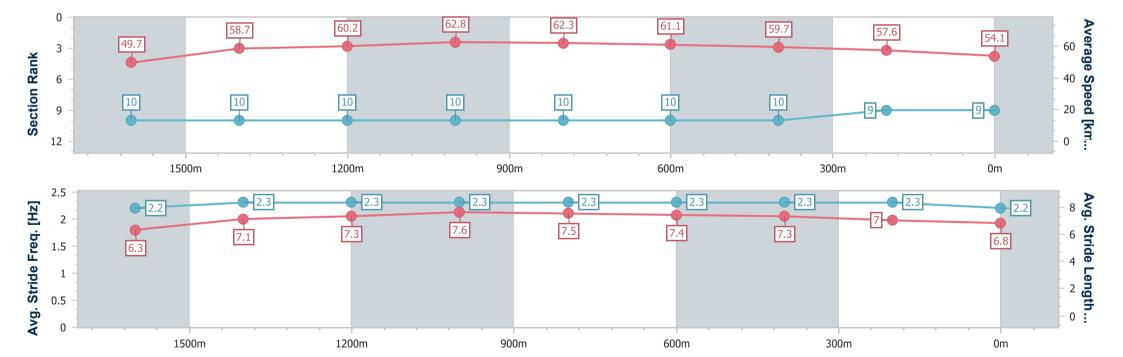
Race 2: Thank You Steve Wilson RQ Chairman BENCHMARK AQUIS PARK 60 Handicap - 1800m



05 October 2024 - 14:49

Track Rating: Soft, Weather: Fine, Rail Position: +2m 900m-W/Post, True Remainder

Section	Overall	1600m	1400m	1200m	1000m	800m	600m	400m	200m		
Section Times	1:52.19 [9] (0:14.55)	1:37.64 [10] (0:12.31)	1:25.33 [10] (0:11.95)	1:13.38 [10] (0:11.43)	1:01.95 [10] (0:11.73)	0:50.22 [10] (0:11.93)	0:38.29 [10] (0:12.32)	0:25.97 [10] (0:12.62)	0:13.35 [9] (0:13.35)		
Average Speed [km/h]	49.7	58.7	60.2	62.8	62.3	61.1	59.7	57.6	54.1		
Top Speed [km/h]	60.8	59.8	62.6	64.8	64.6	62.6	60.9	59.0	56.1		
Avg. Dist. to Rail [m]	2.9	1.1	0.6	1.4	2.3	3.0	4.0	9.5	10.8		
Avg. Stride Freq. [Hz]	2.2	2.3	2.3	2.3	2.3	2.3	2.3	2.3	2.2		
Avg. Stride Length [m]	6.3	7.1	7.3	7.6	7.5	7.4	7.3	7.0	6.8		



Report Created: Sat 5 October 2024 15:04 GMT+10

[] Ranking at each section and finish

No data available at this section -0----

NA No data available



Page 11/12



Horse/Jockey Name	Maui
Final Rank	10
Fastest Section Time (Section)	0:11.33 (1200m)
Top Speed [km/h] (Section)	64.1 (1200m)
Race State	Finished



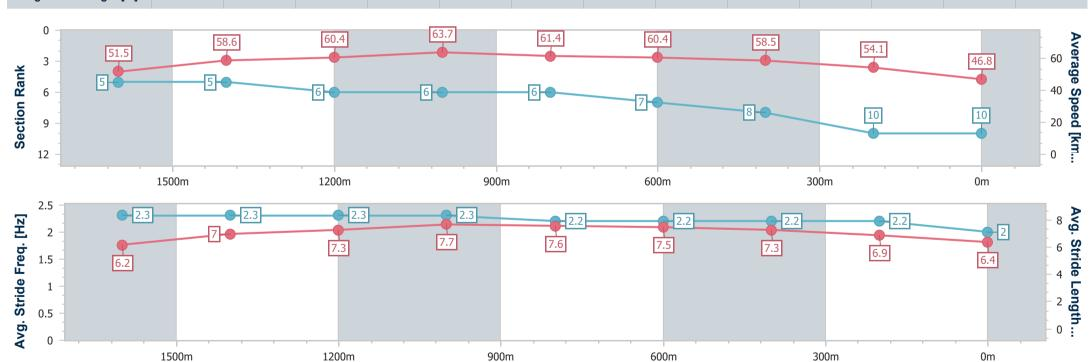
Race 2: Thank You Steve Wilson RQ Chairman BENCHMARK AQUIS PARK 60 Handicap - 1800m



05 October 2024 - 14:49

Track Rating: Soft, Weather: Fine, Rail Position: +2m 900m-W/Post, True Remainder

Section	Overall	1600m	1400m	1200m	1000m	800m	600m	400m	200m		
Section Times	1:54.41 [10] (0:14.00)	1:40.41 [5] (0:12.26)	1:28.15 [5] (0:11.88)	1:16.27 [6] (0:11.33)	1:04.94 [6] (0:11.81)	0:53.13 [6] (0:11.99)	0:41.14 [7] (0:12.41)	0:28.73 [8] (0:13.34)	0:15.39 [10] (0:15.39)		
Average Speed [km/h]	51.5	58.6	60.4	63.7	61.4	60.4	58.5	54.1	46.8		
Top Speed [km/h]	61.8	61.1	62.8	64.1	62.7	61.3	59.6	55.9	51.4		
Avg. Dist. to Rail [m]	0.9	0.8	0.3	0.2	1.6	2.3	1.4	2.7	2.7		
Avg. Stride Freq. [Hz]	2.3	2.3	2.3	2.3	2.2	2.2	2.2	2.2	2.0		
Avg. Stride Length [m]	6.2	7.0	7.3	7.7	7.6	7.5	7.3	6.9	6.4		



Report Created: Sat 5 October 2024 15:04 GMT+10

Ranking at each section and finish []

No data available at this section -0----

No data available NA



Page 12/12



Race 3: In Appreciation of GCTC Members Class 4 Handicap - 1000m



05 October 2024 - 15:24

Track Rating: Soft 5, Weather: Fine, Rail Position: +2m 900m-W/Post, True Remainder

Section Field		s				Overall 0:58.11 (0:12.90)	800m 0:45.21 (0:10.78)	600m 0:34.43 (0:11.06)	400m 0:23.37 (0:11.41)	200m 0:11.96 (0:11.96)		Last 600m 0:34.43	
Rank	TAI	B Horse/Jockey	Barrier	Top Speed [km/h]	Fastest Section						Margin		Distance Travelled [m]
1	1	THE LUCKY ALIEN	9	69.6	0:10.69	0:58.11 [1]	0:45.10 [2]	0:34.41 [2]	0:23.37 [1]	0:11.96 [1]	0:58.11	0:34.41	
		Jai Williams		Overall	800m	(0:13.01)	(0:10.69)	(0:11.04)	(0:11.41)	(0:11.96)			
2	3	TROIKA	2	69.4	0:10.63	0:58.15 [2]	0:44.69 [4]	0:34.06 [4]	0:23.14 [3]	0:11.78 [3]	0.2L	0:34.06	-3
		Corey Bayliss		800m	800m	(0:13.46)	(0:10.63)	(0:10.92)	(0:11.36)	(0:11.78)			
3	2	CLOVER'S PRINCE	4	69.1	0:10.74	0:58.20 [3]	0:44.97 [3]	0:34.23 [3]	0:23.11 [4]	0:11.93 [2]	0.4L	0:34.23	-1
		Dylan Turner		800m	800m	(0:13.23)	(0:10.74)	(0:11.12)	(0:11.18)	(0:11.93)			
4	7	CADERAS	8	70.8	0:10.54	0:58.52 [4]	0:44.67 [6]	0:34.13 [6]	0:23.30 [5]	0:12.02 [5]	2.2L	0:34.13	+1
		Madeleine Wishart		800m	800m	(0:13.85)	(0:10.54)	(0:10.83)	(0:11.28)	(0:12.02)			
5	9	FREELAND	6	69.3	0:10.72	0:58.82 [5]	0:45.21 [5]	0:34.49 [5]	0:23.47 [6]	0:12.16 [6]	4L	0:34.49	+0
		Jace McMurray		800m	800m	(0:13.61)	(0:10.72)	(0:11.02)	(0:11.31)	(0:12.16)			
6	5	ONE 'N' ONLY	1	69.1	0:10.78	0:59.21 [6]	0:46.31 [1]	0:35.53 [1]	0:24.41 [2]	0:12.78 [4]	6.3L	0:35.53	-2
		Ryan Wiggins		Overall	800m	(0:12.90)	(0:10.78)	(0:11.12)	(0:11.63)	(0:12.78)			

Scratched: Ostracised (#8), Sian Star (#6), Mouette (#4), Nicci De Rosa (#10)



No data available

NA





Horse/Jockey Name	The Lucky Alien
Final Rank	1
Fastest Section Time (Section)	0:10.69 (800m)
Top Speed [km/h] (Section)	69.6 (Overall)
Race State	Finished



Race 3: In Appreciation of GCTC Members Class 4 Handicap - AQUIS PARK
1000m



05 October 2024 - 15:24

Track Rating: Soft 5, Weather: Fine, Rail Position: +2m 900m-

								W/Post, Tru	ie Remainder		
Section	Overall	800m	600m	400m	200m						
Section Times	0:58.11 [1] (0:13.01)	0:45.10 [2] (0:10.69)	0:34.41 [2] (0:11.04)	0:23.37 [1] (0:11.41)	0:11.96 [1] (0:11.96)						
Average Speed [km/h]	56.0	67.8	66.2	63.4	60.4						
Top Speed [km/h]	69.6	69.4	67.5	64.4	62.3						
Avg. Dist. to Rail [m]	7.6	2.8	2.3	5.1	3.6						
Avg. Stride Freq. [Hz]	2.4	2.5	2.5	2.5	2.4						
Avg. Stride Length [m]	6.6	7.6	7.4	7.2	7.0						
2 - 2 - 2 - 2 - 2 - 2 - 2 - 2 - 2 - 2 -			67.8			66.2		63.4		60.4	80 Average Speed [km
2.5 2.4 2 2.5 1.5 0.5 0.5 0.5 0.5 0.5 0.5 0.5 0.5 0.5 0		00m	600m		00m	400m 2.5	300m	200m 2.5 7.2	100m	0m	Avg. Stride Length 8 6 4 2 0

400m

300m

200m

Report Created: Sat 5 October 2024 15:39 GMT+10

700m

600m

500m

Ranking at each section and finish []

No data available at this section -:----

800m

No data available NA



0m



Horse/Jockey Name	Troika
Final Rank	2
Fastest Section Time (Section)	0:10.63 (800m)
Top Speed [km/h] (Section)	69.4 (800m)
Race State	Finished



Race 3: In Appreciation of GCTC Members Class 4 Handicap - AQUIS PARK 1000m



05 October 2024 - 15:24

Track Rating: Soft 5, Weather: Fine, Rail Position: +2m 900m-W/Post, True Remainder

								,			
Section	Overall	800m	600m	400m	200m						
Section Times	0:58.15 [2] (0:13.46)	0:44.69 [4] (0:10.63)	0:34.06 [4] (0:10.92)	0:23.14 [3] (0:11.36)	0:11.78 [3] (0:11.78)		'		'		
verage Speed [km/h]	53.7	68.6	66.5	63.6	61.0						
Top Speed [km/h]	68.4	69.4	68.4	64.8	63.0						
Avg. Dist. to Rail [m]	4.5	2.5	1.6	3.6	1.8						
Avg. Stride Freq. [Hz]	2.4	2.5	2.5	2.5	2.4						
vg. Stride Length [m]	6.2	7.6	7.4	7.2	7.0						
2 - 53.7 4 - 4 6 - 8 - 10 - 10			4			3		3		61	- 80 - 60 - 40 - 20 - 0
800m 2.5 2.4 2.4 1.5 1 0.5 0		00m	600m		00m	400m 2.5 7.4	300m	200m 2.5 7.2	100m	0m	- 8 6 - 6 - 4 - 2 6

400m

300m

200m

Report Created: Sat 5 October 2024 15:39 GMT+10

700m

600m

500m

[] Ranking at each section and finish

No data available at this section -:----

800m

No data available NA



0m



Horse/Jockey Name	Clover's Prince
Final Rank	3
Fastest Section Time (Section)	0:10.74 (800m)
Top Speed [km/h] (Section)	69.1 (800m)
Race State	Finished



Race 3: In Appreciation of GCTC Members Class 4 Handicap - AQUIS PARK
1000m



05 October 2024 - 15:24

Track Rating: Soft 5, Weather: Fine, Rail Position: +2m 900m-

			,					W/Post,	True Remainder		
Section	Overall	800m	600m	400m	200m						
Section Times	0:58.20 [3] (0:13.23)	0:44.97 [3] (0:10.74)	0:34.23 [3] (0:11.12)	0:23.11 [4] (0:11.18)	0:11.93 [2] (0:11.93)						
Average Speed [km/h]	54.8	67.6	65.6	65.0	60.1						
Top Speed [km/h]	68.9	69.1	66.8	66.0	63.0						
Avg. Dist. to Rail [m]	6.0	1.7	2.6	6.8	6.5						
Avg. Stride Freq. [Hz]	2.4	2.5	2.5	2.5	2.4						
Avg. Stride Length [m]	6.3	7.6	7.3	7.1	6.9						
Section Rank 4 - 4 - 54.8 54.8			67.6			4		65		3	80 Average Speed [km
800m 800m 2.5 1.5 0.5 0.5		00m	600m		00m	400m	00m	200m	100m	0m	8 8 6 4 Length

400m

300m

200m

Report Created: Sat 5 October 2024 15:39 GMT+10

700m

600m

500m

Ranking at each section and finish []

No data available at this section -:----

800m

No data available NA



0m



Horse/Jockey Name	Caderas
Final Rank	4
Fastest Section Time (Section)	0:10.54 (800m)
Top Speed [km/h] (Section)	70.8 (800m)
Race State	Finished



Race 3: In Appreciation of GCTC Members Class 4 Handicap - AQUIS PARK 1000m



05 October 2024 - 15:24

Track Rating: Soft 5, Weather: Fine, Rail Position: +2m 900m-W/Post, True Remainder

									,		
Section	Overall	800m	600m	400m	200m						
Section Times	0:58.52 [4] (0:13.85)	0:44.67 [6] (0:10.54)	0:34.13 [6] (0:10.83)	0:23.30 [5] (0:11.28)	0:12.02 [5] (0:12.02)					<u>'</u>	
verage Speed [km/h]	52.8	69.1	67.2	64.4	59.8						
Top Speed [km/h]	69.2	70.8	67.8	66.6	62.3						
Avg. Dist. to Rail [m]	7.6	3.4	2.1	5.7	6.1						
vg. Stride Freq. [Hz]	2.3	2.6	2.5	2.6	2.5						
vg. Stride Length [m]	6.2	7.5	7.4	7.0	6.8						
52.8			6			5		5		4	- 80 - 60 - 40 - 20 - 0
800m	70	00m	600m	50	00m	400m	300m	200m	100m	0m	
2 - 2.3			7.5			7.4		7 2.6		6.8	- 8 - 6 - 4 - 2 - 0

400m

300m

200m

Report Created: Sat 5 October 2024 15:39 GMT+10

700m

600m

500m

[] Ranking at each section and finish

No data available at this section -:----

800m

No data available NA



0m



Horse/Jockey Name	Freeland
Final Rank	5
Fastest Section Time (Section)	0:10.72 (800m)
Top Speed [km/h] (Section)	69.3 (800m)
Race State	Finished



Race 3: In Appreciation of GCTC Members Class 4 Handicap - AQUIS PARK 1000m



05 October 2024 - 15:24

Track Rating: Soft 5, Weather: Fine, Rail Position: +2m 900m-W/Post, True Remainder

Section	Overall	800m	600m	400m	200m							
Section Times	0:58.82 [5] (0:13.61)	0:45.21 [5] (0:10.72)	0:34.49 [5] (0:11.02)	0:23.47 [6] (0:11.31)	0:12.16 [6] (0:12.16)							
Average Speed [km/h]	53.3	67.8	66.5	64.1	59.2							
Top Speed [km/h]	68.4	69.3	67.7	65.9	62.5							
Avg. Dist. to Rail [m]	6.1	2.9	3.1	7.6	7.0							
Avg. Stride Freq. [Hz]	2.3	2.4	2.4	2.4	2.3							
Avg. Stride Length [m]	6.4	7.8	7.7	7.4	7.2							
2 - 53.3 4 - 5 8 - 10 -			5			6			6		59.2	60 appead Km
800m	70)0m	600m	50	00m	400m	30	0m	200m	100m	0m	
2.5 2 1.5 0.5			7.8]		7.7]		7.4		7.2	8 6 4 2 0

400m

300m

200m

Report Created: Sat 5 October 2024 15:39 GMT+10

700m

600m

500m

[] Ranking at each section and finish

No data available at this section

800m

No data available NA



0m



Horse/Jockey Name	One 'N' Only
Final Rank	6
Fastest Section Time (Section)	0:10.78 (800m)
Top Speed [km/h] (Section)	69.1 (Overall)
Race State	Finished



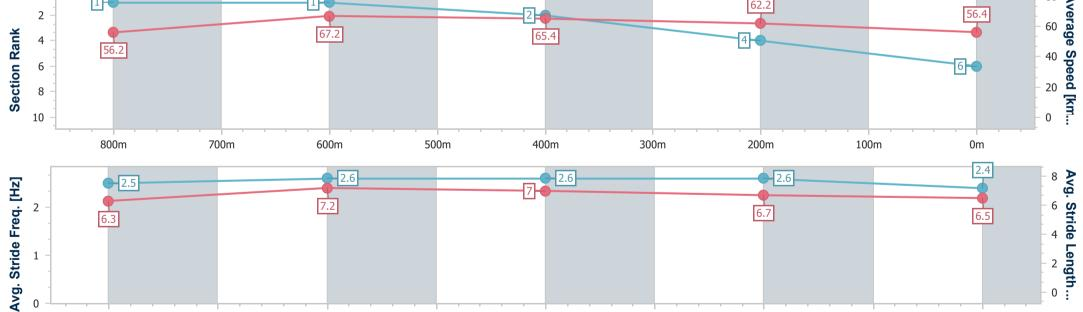
Race 3: In Appreciation of GCTC Members Class 4 Handicap - AQUIS PARK 1000m



05 October 2024 - 15:24

Track Rating: Soft 5, Weather: Fine, Rail Position: +2m 900m-W/Post, True Remainder

Section	Overall	800m	600m	400m	200m
Section Times	0:59.21 [6] (0:12.90)	0:46.31 [1] (0:10.78)	0:35.53 [1] (0:11.12)	0:24.41 [2] (0:11.63)	0:12.78 [4] (0:12.78)
Average Speed [km/h]	56.2	67.2	65.4	62.2	56.4
Top Speed [km/h]	69.1	68.6	66.8	64.4	59.1
Avg. Dist. to Rail [m]	4.6	1.7	1.8	2.4	2.0
Avg. Stride Freq. [Hz]	2.5	2.6	2.6	2.6	2.4
Avg. Stride Length [m]	6.3	7.2	7.0	6.7	6.5
1			1		



400m

300m

200m

Report Created: Sat 5 October 2024 15:39 GMT+10

700m

600m

500m

[] Ranking at each section and finish

No data available at this section -0----

800m

No data available NA



0m

Page 7/7



Race 4: The Donna Townley Memorial BM58 Handicap - 1000m



05 October 2024 - 16:01

Track Rating: Soft 5, Weather: Fine, Rail Position: +2m 900m-W/Post, True Remainder

Section Field		5				Overall 0:57.72 (0:12.92)	800m 0:44.80 (0:10.51)	600m 0:34.29 (0:11.13)	400m 0:23.16 (0:11.46)	200m 0:11.70 (0:11.70)		Last 600m 0:34.29	
Rank	TAE	B Horse/Jockey	Barrier	Top Speed [km/h]	Fastest Section						Margin		Distance Travelled [m]
1	2	BATTLE OF VIENNA	17	70.5	0:10.55	0:57.72 [1]	0:44.12 [10]	0:33.57 [10]	0:22.54 [9]	0:11.40 [6]	0:57.72	0:33.57	
		Sean Cormack		800m	800m	(0:13.60)	(0:10.55)	(0:11.03)	(0:11.14)	(0:11.40)			
2	9	HIDDEN MELODY	8	70.6	0:10.53	0:57.83 [2]	0:44.90 [2]	0:34.37 [3]	0:23.08 [3]	0:11.81 [1]	0.5L	0:34.37	-2
		Jace McMurray		800m	800m	(0:12.93)	(0:10.53)	(0:11.29)	(0:11.27)	(0:11.81)			
3	15	EAGLE'S FIRE	11	71.3	0:10.47	0:58.13 [3]	0:44.82 [6]	0:34.35 [7]	0:23.06 [7]	0:11.72 [7]	2L	0:34.35	+2
		Casey Waddell		800m	800m	(0:13.31)	(0:10.47)	(0:11.29)	(0:11.34)	(0:11.72)			
4	3	GHOST HUNTER	13	70.9	0:10.54	0:58.15 [4]	0:44.99 [5]	0:34.45 [5]	0:23.27 [5]	0:12.01 [3]	2.1L	0:34.45	+0
		Jasper Franklin		800m	800m	(0:13.16)	(0:10.54)	(0:11.18)	(0:11.26)	(0:12.01)			
5	4	ADALIE	5	71.1	0:10.51	0:58.16 [5]	0:45.21 [3]	0:34.70 [2]	0:23.35 [4]	0:11.98 [5]	2.2L	0:34.70	-4
		Corey Sutherland		Overall	800m	(0:12.95)	(0:10.51)	(0:11.35)	(0:11.37)	(0:11.98)			
6	11	APOLLO TEN	6	71.7	0:10.43	0:58.17 [6]	0:45.03 [4]	0:34.60 [4]	0:23.45 [2]	0:12.00 [4]	2.3L	0:34.60	-7
		Madeleine Wishart		800m	800m	(0:13.14)	(0:10.43)	(0:11.15)	(0:11.45)	(0:12.00)			
7	13	HEARTS ARE RACING	2	72.7	0:10.51	0:58.27 [7]	0:45.35 [1]	0:34.84 [1]	0:23.71 [1]	0:12.25 [2]	2.8L	0:34.84	-7
		Anthony Allen		Overall	800m	(0:12.92)	(0:10.51)	(0:11.13)	(0:11.46)	(0:12.25)			
8	1	OUR FREE SPIRIT	16	69.8	0:10.66	0:58.39 [8]	0:44.94 [9]	0:34.28 [9]	0:22.96 [10]	0:11.57 [10]	3.3L	0:34.28	+3
		Zac Sprie		800m	800m	(0:13.45)	(0:10.66)	(0:11.32)	(0:11.39)	(0:11.57)			
9	17	WEST GERMANY	9	71.5	0:10.42	0:58.49 [9]	0:45.14 [8]	0:34.72 [6]	0:23.50 [6]	0:12.03 [8]	3.8L	0:34.72	-2
		Jason Taylor		800m	800m	(0:13.35)	(0:10.42)	(0:11.22)	(0:11.47)	(0:12.03)			
10	8	STILL READY	15	67.6	0:10.94	0:58.70 [10]	0:45.03 [11]	0:34.09 [11]	0:22.83 [11]	0:11.64 [11]	4.8L	0:34.09	-1
		Boris Thornton		800m	800m	(0:13.67)	(0:10.94)	(0:11.26)	(0:11.19)	(0:11.64)			

Scratched: Ilana The First (#12), Mygirlgladys (#10), Freeland (#7), Madame Pearl's (#16), London Point (#5), Rubydoo (#14), Laser Beam (#18)

Report Created: Sat 5 October 2024 16:42 GMT+10 (Note: Timing is based on position data)

[] Ranking at each section and finish .:-..- No data available at this section

NA No data available

SCN Saddle cloth number
DNF Did not finish
DNT Did not track

data processed by TRIPLESDATA



Race 4: The Donna Townley Memorial BM58 Handicap - 1000m



05 October 2024 - 16:01

Track Rating: Soft 5, Weather: Fine, Rail Position: +2m 900m-W/Post, True Remainder

Section Field		5				Overall 0:57.72 (0:12.92)	800m 0:44.80 (0:10.51)	600m 0:34.29 (0:11.13)	400m 0:23.16 (0:11.46)	200m 0:11.70 (0:11.70)		Last 600m 0:34.29	
Rank	TAE	B Horse/Jockey	Barrier	Top Speed [km/h]	Fastest Section						Margin		Distance Travelled [m]
11	6	ARCHERS REIGN	1	69.7	0:10.64	0:59.14 [11]	0:45.81 [7]	0:35.17 [8]	0:23.98 [8]	0:12.34 [9]	7.3L	0:35.17	-8
		Yvette Lewis		800m	800m	(0:13.33)	(0:10.64)	(0:11.19)	(0:11.64)	(0:12.34)			

Scratched: Ilana The First (#12), Mygirlgladys (#10), Freeland (#7), Madame Pearl's (#16), London Point (#5), Rubydoo (#14), Laser Beam (#18)







Horse/Jockey Name Final Rank 1 Fastest Section Time (Section) Top Speed [km/h] (Section) Race State Battle Of Vienna 1 70.5 (800m) Finished



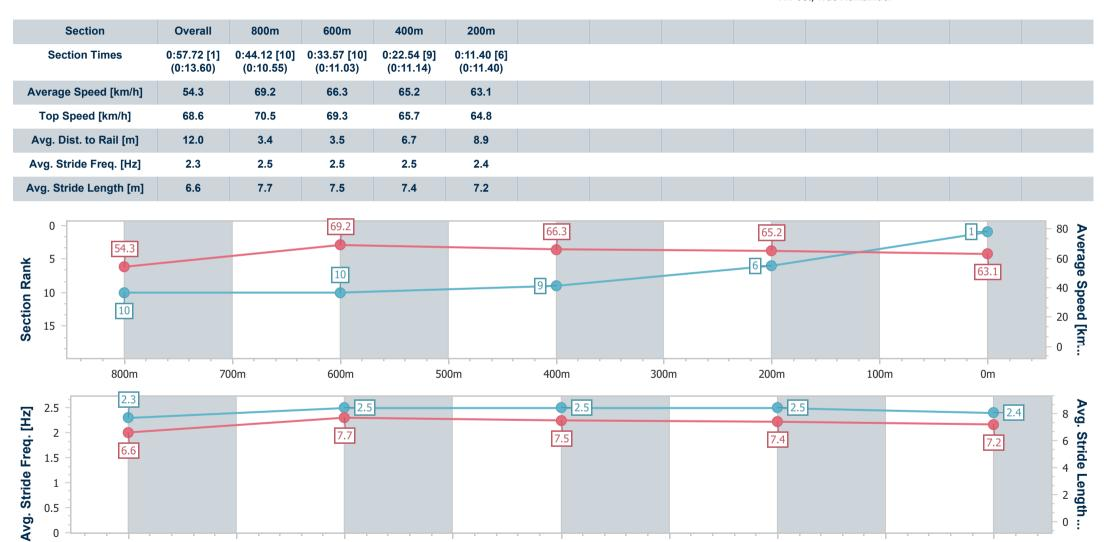
Aquis Park Gold Coast QLD Professional

Race 4: The Donna Townley Memorial BM58 Handicap - 1000m



05 October 2024 - 16:01

Track Rating: Soft 5, Weather: Fine, Rail Position: +2m 900m-W/Post, True Remainder



400m

300m

200m

Report Created: Sat 5 October 2024 16:42 GMT+10

700m

600m

500m

[] Ranking at each section and finish

-:--.- No data available at this section

800m

NA No data available



0m



Horse/Jockey Name	Hidden Melody
Final Rank	2
Fastest Section Time (Section)	0:10.53 (800m)
Top Speed [km/h] (Section)	70.6 (800m)
Race State	Finished



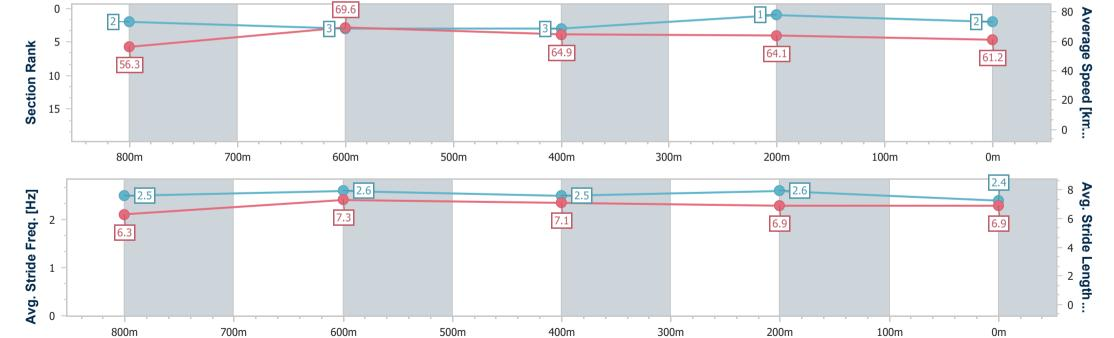
Race 4: The Donna Townley Memorial BM58 Handicap - 1000m



05 October 2024 - 16:01

Track Rating: Soft 5, Weather: Fine, Rail Position: +2m 900m-W/Post, True Remainder

Section	Overall	800m	600m	400m	200m
Section Times	0:57.83 [2] (0:12.93)	0:44.90 [2] (0:10.53)	0:34.37 [3] (0:11.29)	0:23.08 [3] (0:11.27)	0:11.81 [1] (0:11.81)
Average Speed [km/h]	56.3	69.6	64.9	64.1	61.2
Top Speed [km/h]	69.9	70.6	67.7	65.4	64.1
Avg. Dist. to Rail [m]	7.6	4.2	3.1	4.6	4.7
Avg. Stride Freq. [Hz]	2.5	2.6	2.5	2.6	2.4
Avg. Stride Length [m]	6.3	7.3	7.1	6.9	6.9



Report Created: Sat 5 October 2024 16:42 GMT+10

[] Ranking at each section and finish

-:--- No data available at this section

NA No data available



Page 4/13



Horse/Jockey Name	Eagle's Fire
Final Rank	3
Fastest Section Time (Section)	0:10.47 (800m)
Top Speed [km/h] (Section)	71.3 (800m)
Race State	Finished



Race 4: The Donna Townley Memorial BM58 Handicap - 1000m



05 October 2024 - 16:01

Track Rating: Soft 5, Weather: Fine, Rail Position: +2m 900m-W/Post, True Remainder

Section	Overall	800m	600m	400m	200m						
Section Times	0:58.13 [3] (0:13.31)	0:44.82 [6] (0:10.47)	0:34.35 [7] (0:11.29)	0:23.06 [7] (0:11.34)	0:11.72 [7] (0:11.72)						
Average Speed [km/h]	55.0	70.0	65.8	64.0	61.4						
Top Speed [km/h]	70.5	71.3	68.1	65.0	63.2						
Avg. Dist. to Rail [m]	8.7	5.2	5.4	7.6	10.1						
Avg. Stride Freq. [Hz]	2.3	2.5	2.5	2.5	2.4						
Avg. Stride Length [m]	6.7	7.7	7.5	7.2	7.1						
5 - 6 - 55 - 10 - 55 - 15 - 55 - 55 - 55 - 55			7			7		7		61.4	80 Average Speed [km
800m	70	00m	600m	50	00m	400m	300m	200m	100m	0m	
2.5 2 2 6.7 1.5 0.5 - 0.			7.7			7.5		7.2		7.1	8 6 4 2 0

400m

300m

200m

Report Created: Sat 5 October 2024 16:42 GMT+10

700m

600m

500m

[] Ranking at each section and finish

-:--- No data available at this section

800m

NA No data available



0m



Horse/Jockey Name	Ghost Hunter
Final Rank	4
Fastest Section Time (Section)	0:10.54 (800m)
Top Speed [km/h] (Section)	70.9 (800m)
Race State	Finished



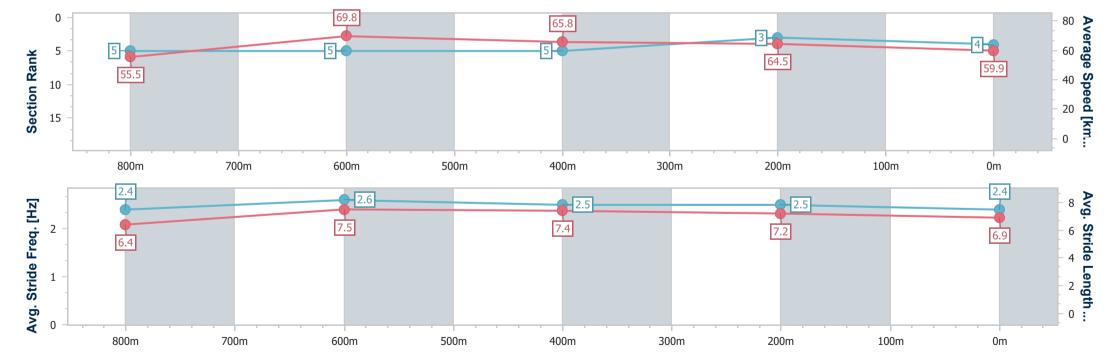
Race 4: The Donna Townley Memorial BM58 Handicap - 1000m



05 October 2024 - 16:01

Track Rating: Soft 5, Weather: Fine, Rail Position: +2m 900m-W/Post, True Remainder

Section	Overall	800m	600m	400m	200m
Section Times	0:58.15 [4] (0:13.16)	0:44.99 [5] (0:10.54)	0:34.45 [5] (0:11.18)	0:23.27 [5] (0:11.26)	0:12.01 [3] (0:12.01)
Average Speed [km/h]	55.5	69.8	65.8	64.5	59.9
Top Speed [km/h]	69.4	70.9	68.4	65.1	62.2
Avg. Dist. to Rail [m]	8.9	5.5	4.4	5.5	7.1
Avg. Stride Freq. [Hz]	2.4	2.6	2.5	2.5	2.4
Avg. Stride Length [m]	6.4	7.5	7.4	7.2	6.9



Report Created: Sat 5 October 2024 16:42 GMT+10

[] Ranking at each section and finish

-:--- No data available at this section

NA No data available



Page 6/13



Horse/Jockey Name	Adalie
Final Rank	5
Fastest Section Time (Section)	0:10.51 (800m)
Top Speed [km/h] (Section)	71.1 (Overall)
Race State	Finished



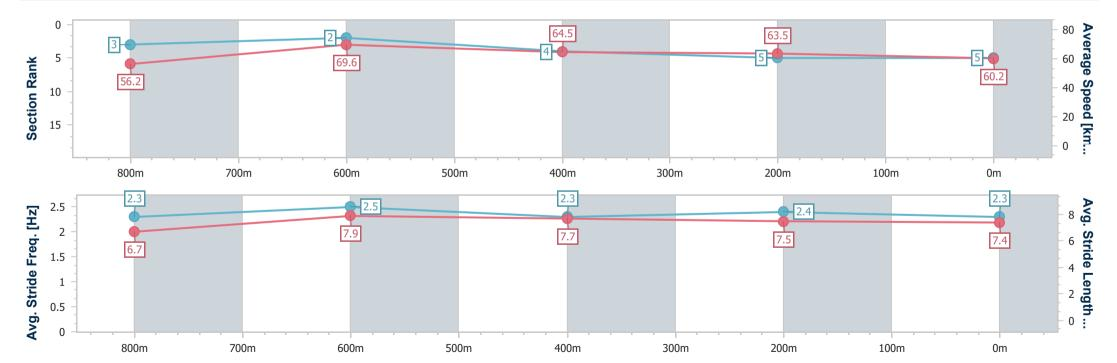
Race 4: The Donna Townley Memorial BM58 Handicap - 1000m



05 October 2024 - 16:01

Track Rating: Soft 5, Weather: Fine, Rail Position: +2m 900m-W/Post, True Remainder

Section	Overall	800m	600m	400m	200m
Section Times	0:58.16 [5] (0:12.95)	0:45.21 [3] (0:10.51)	0:34.70 [2] (0:11.35)	0:23.35 [4] (0:11.37)	0:11.98 [5] (0:11.98)
Average Speed [km/h]	56.2	69.6	64.5	63.5	60.2
Top Speed [km/h]	71.1	71.0	67.3	65.1	62.3
Avg. Dist. to Rail [m]	6.9	4.0	2.8	4.0	5.1
Avg. Stride Freq. [Hz]	2.3	2.5	2.3	2.4	2.3
Avg. Stride Length [m]	6.7	7.9	7.7	7.5	7.4



Report Created: Sat 5 October 2024 16:42 GMT+10

[] Ranking at each section and finish

-:--- No data available at this section

NA No data available



Page 7/13



Horse/Jockey Name	Apollo Ten
Final Rank	6
Fastest Section Time (Section)	0:10.43 (800m)
Top Speed [km/h] (Section)	71.7 (800m)
Race State	Finished



Race 4: The Donna Townley Memorial BM58 Handicap - 1000m

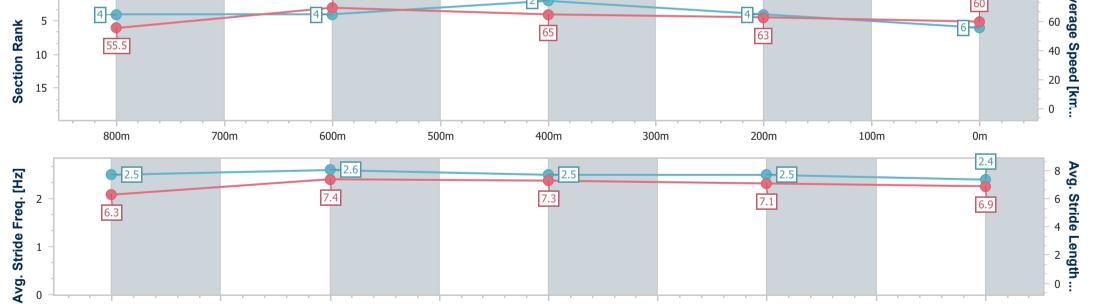


05 October 2024 - 16:01

200m

Track Rating: Soft 5, Weather: Fine, Rail Position: +2m 900m-W/Post, True Remainder

								,		
Section	Overall	800m	600m	400m	200m					
Section Times	0:58.17 [6] (0:13.14)	0:45.03 [4] (0:10.43)	0:34.60 [4] (0:11.15)	0:23.45 [2] (0:11.45)	0:12.00 [4] (0:12.00)					
Average Speed [km/h]	55.5	69.6	65.0	63.0	60.0					
Top Speed [km/h]	71.3	71.7	66.6	63.9	61.1					
Avg. Dist. to Rail [m]	7.4	2.8	1.1	2.6	3.5					
Avg. Stride Freq. [Hz]	2.5	2.6	2.5	2.5	2.4					
Avg. Stride Length [m]	6.3	7.4	7.3	7.1	6.9					



400m

300m

500m

600m

Report Created: Sat 5 October 2024 16:42 GMT+10

700m

[] Ranking at each section and finish

-:--- No data available at this section

800m

NA No data available



0m

Page 8/13



Horse/Jockey Name	Hearts Are Racing
Final Rank	7
Fastest Section Time (Section)	0:10.51 (800m)
Top Speed [km/h] (Section)	72.7 (Overall)
Race State	Finished



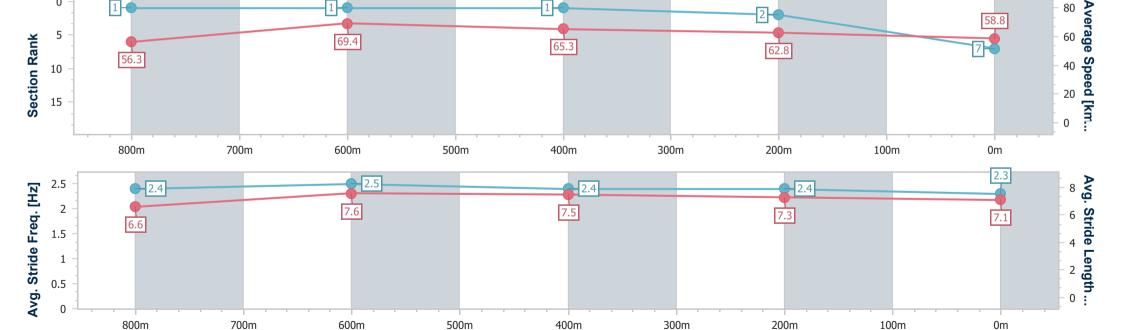
Race 4: The Donna Townley Memorial BM58 Handicap - 1000m



05 October 2024 - 16:01

Track Rating: Soft 5, Weather: Fine, Rail Position: +2m 900m-W/Post, True Remainder

Section	Overall	800m	600m	400m	200m				
Section Times	0:58.27 [7] (0:12.92)	0:45.35 [1] (0:10.51)	0:34.84 [1] (0:11.13)	0:23.71 [1] (0:11.46)	0:12.25 [2] (0:12.25)				
Average Speed [km/h]	56.3	69.4	65.3	62.8	58.8				
Top Speed [km/h]	72.7	72.2	68.2	63.8	61.8				
Avg. Dist. to Rail [m]	5.4	3.3	1.3	1.8	3.2				
Avg. Stride Freq. [Hz]	2.4	2.5	2.4	2.4	2.3				
Avg. Stride Length [m]	6.6	7.6	7.5	7.3	7.1				



Report Created: Sat 5 October 2024 16:42 GMT+10

[] Ranking at each section and finish

-:--- No data available at this section

NA No data available



Page 9/13



Horse/Jockey Name	Our Free Spirit
Final Rank	8
Fastest Section Time (Section)	0:10.66 (800m)
Top Speed [km/h] (Section)	69.8 (800m)
Race State	Finished

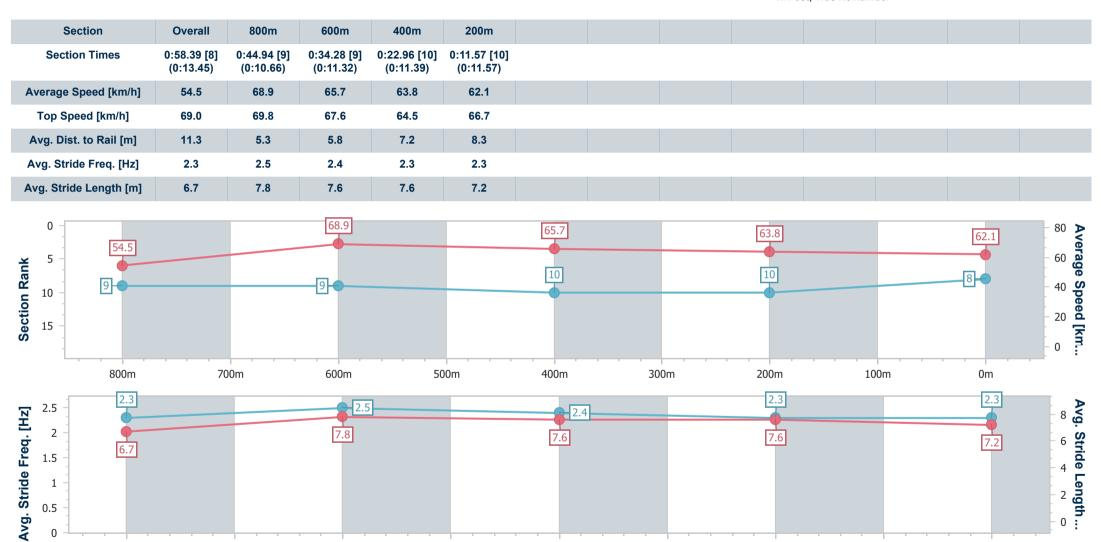


Race 4: The Donna Townley Memorial BM58 Handicap - 1000m



05 October 2024 - 16:01

Track Rating: Soft 5, Weather: Fine, Rail Position: +2m 900m-W/Post, True Remainder



400m

300m

200m

Report Created: Sat 5 October 2024 16:42 GMT+10

700m

600m

500m

[] Ranking at each section and finish

:--.- No data available at this section

800m

NA No data available



0m

Page 10/13



Horse/Jockey Name	West Germany
Final Rank	9
Fastest Section Time (Section)	0:10.42 (800m)
Top Speed [km/h] (Section)	71.5 (800m)
Pace State	Finished



Race 4: The Donna Townley Memorial BM58 Handicap - 1000m



05 October 2024 - 16:01

Track Rating: Soft 5, Weather: Fine, Rail Position: +2m 900m-W/Post, True Remainder

								· · · · · · · · · · · · · · · · · · ·	rao riomamao.		
Section	Overall	800m	600m	400m	200m						
Section Times	0:58.49 [9] (0:13.35)	0:45.14 [8] (0:10.42)	0:34.72 [6] (0:11.22)	0:23.50 [6] (0:11.47)	0:12.03 [8] (0:12.03)						
Average Speed [km/h]	54.7	70.3	65.5	62.9	60.0						
Top Speed [km/h]	70.6	71.5	67.8	64.0	62.0		·				
vg. Dist. to Rail [m]	7.6	4.6	3.4	4.7	6.4						
vg. Stride Freq. [Hz]	2.5	2.6	2.5	2.4	2.3						
/g. Stride Length [m]	6.2	7.4	7.3	7.2	7.1						
10 -			6			6		8		9	- 80 - 60 6 - 40 - - 20 6
800m	70	00m	600m	50	00m	400m	300m	200m	100m	0m	
2.5			7.4			7.3		7.2		2.3	- 8 d - 6 d - 4 d - 2 d

400m

300m

200m

Report Created: Sat 5 October 2024 16:42 GMT+10

700m

600m

500m

[] Ranking at each section and finish

-:--- No data available at this section

800m

NA No data available



0m



Horse/Jockey Name	Still Ready
Final Rank	10
Fastest Section Time (Section)	0:10.94 (800m)
Top Speed [km/h] (Section)	67.6 (800m)
Race State	Finished



Race 4: The Donna Townley Memorial BM58 Handicap - 1000m



05 October 2024 - 16:01

Track Rating: Soft 5, Weather: Fine, Rail Position: +2m 900m-W/Post, True Remainder



Report Created: Sat 5 October 2024 16:42 GMT+10

[] Ranking at each section and finish

-:---- No data available at this section

NA No data available



Page 12/13



Horse/Jockey Name	Archers Reign
Final Rank	11
Fastest Section Time (Section)	0:10.64 (800m)
Top Speed [km/h] (Section)	69.7 (800m)
Race State	Finished



Race 4: The Donna Townley Memorial BM58 Handicap - 1000m



05 October 2024 - 16:01

Track Rating: Soft 5, Weather: Fine, Rail Position: +2m 900m-W/Post, True Remainder

Section	Overall	800m	600m	400m	200m						
Section Times	0:59.14 [11] (0:13.33)	0:45.81 [7] (0:10.64)	0:35.17 [8] (0:11.19)	0:23.98 [8] (0:11.64)	0:12.34 [9] (0:12.34)						
verage Speed [km/h]	54.6	68.1	64.7	62.0	58.4						
Top Speed [km/h]	69.0	69.7	66.5	63.3	60.4						
Avg. Dist. to Rail [m]	4.7	2.1	1.0	2.2	2.1						
Avg. Stride Freq. [Hz]	2.3	2.4	2.3	2.3	2.2						
vg. Stride Length [m]	6.8	7.9	7.7	7.5	7.2						
5 - 54.6			8			8		9		58.4	- 80 A C C C C C C C C C C C C C C C C C C
2.5 - 2.5 2 - 1.5 - 6.8 1 - 0.5 - 0		00m	600m		00m	400m	300m	200m 2.3 7.5	100m	0m 2.2 7.2	8 6 4 Length

400m

300m

200m

Report Created: Sat 5 October 2024 16:42 GMT+10

700m

600m

500m

[] Ranking at each section and finish

:--.-- No data available at this section

800m

NA No data available



0m



Race 5: Thank You Racing Queensland Board Maiden Handicap - 1200m



05 October 2024 - 16:39

Track Rating: Soft, Weather: Fine, Rail Position: +2m 900m-W/Post

Section Field		5				Overall 1:11.44 (0:13.51)	1000m 0:57.93 (0:11.07)	800m 0:46.86 (0:11.82)	600m 0:35.04 (0:12.08)	400m 0:22.96 (0:11.43)	200m 0:11.53 (0:11.53)		Last 600m 0:35.04	
Rank	TAB	B Horse/Jockey	Barrier	Top Speed [km/h]	Fastest Section							Margin		Distance Travelled [m]
1	7	ANDERSEN	4	66.3	0:11.24	1:11.44 [1]	0:57.84 [3]	0:46.60 [3]	0:34.85 [3]	0:22.96 [1]	0:11.53 [1]	1:11.44	0:34.85	
		Boris Thornton		Overall	1000m	(0:13.60)	(0:11.24)	(0:11.75)	(0:11.89)	(0:11.43)	(0:11.53)			
2	13	PHILIA	6	66.5	0:11.14	1:11.73 [2]	0:57.97 [5]	0:46.83 [4]	0:35.11 [4]	0:23.01 [5]	0:11.50 [3]	1.5L	0:35.11	-2
		Micheal Hellyer		1000m	1000m	(0:13.76)	(0:11.14)	(0:11.72)	(0:12.10)	(0:11.51)	(0:11.50)			
3	16	READY FOR THE TRIP	10	65.5	0:11.29	1:12.09 [3]	0:58.14 [6]	0:46.85 [7]	0:35.07 [8]	0:23.09 [8]	0:11.44 [8]	3.5L	0:35.07	+2
		Anthony Allen		1000m	1000m	(0:13.95)	(0:11.29)	(0:11.78)	(0:11.98)	(0:11.65)	(0:11.44)			
4	15	MERRON MOLLY	11	66.0	0:11.25	1:12.20 [4]	0:58.11 [8]	0:46.86 [8]	0:35.24 [7]	0:23.56 [4]	0:11.93 [4]	4L	0:35.24	+5
		Wanderson D'Avila		1000m	1000m	(0:14.09)	(0:11.25)	(0:11.62)	(0:11.68)	(0:11.63)	(0:11.93)			
5	20	ENID	7	66.0	0:11.20	1:12.28 [5]	0:58.29 [7]	0:47.09 [6]	0:35.44 [6]	0:23.53 [6]	0:11.88 [6]	4.4L	0:35.44	+0
		Ryan Wiggins		1000m	1000m	(0:13.99)	(0:11.20)	(0:11.65)	(0:11.91)	(0:11.65)	(0:11.88)			
6	6	CLIODHNA MAEVE	14	66.7	0:11.29	1:12.48 [6]	0:58.16 [10]	0:46.87 [10]	0:35.21 [10]	0:23.34 [11]	0:11.80 [11]	5.4L	0:35.21	+5
		Dylan Turner		Overall	1000m	(0:14.32)	(0:11.29)	(0:11.66)	(0:11.87)	(0:11.54)	(0:11.80)			
7	8	ANGELIC BOOM	9	67.9	0:11.04	1:12.49 [7]	0:58.95 [2]	0:47.91 [1]	0:36.03 [2]	0:23.90 [3]	0:12.29 [2]	5.5L	0:36.03	+2
		Jace McMurray		1000m	1000m	(0:13.54)	(0:11.04)	(0:11.88)	(0:12.13)	(0:11.61)	(0:12.29)			
8	5	ROTHSPHENE	12	66.8	0:11.25	1:12.55 [8]	0:58.34 [9]	0:47.09 [9]	0:35.45 [9]	0:23.53 [10]	0:11.88 [10]	5.8L	0:35.45	-1
		Jai Williams		Overall	1000m	(0:14.21)	(0:11.25)	(0:11.64)	(0:11.92)	(0:11.65)	(0:11.88)			
9	4	NAPA VALLEY	22	67.3	0:11.13	1:12.57 [9]	0:57.84 [12]	0:46.71 [12]	0:34.98 [12]	0:23.19 [12]	0:11.57 [12]	5.9L	0:34.98	+2
		Fiona Sandkuhl		1000m	1000m	(0:14.73)	(0:11.13)	(0:11.73)	(0:11.79)	(0:11.62)	(0:11.57)			
10	19	SINGED	8	65.6	0:11.31	1:12.59 [10]	0:58.86 [4]	0:47.55 [5]	0:35.80 [5]	0:23.76 [7]	0:11.93 [9]	6L	0:35.80	+1
		Jason Taylor		1000m	1000m	(0:13.73)	(0:11.31)	(0:11.75)	(0:12.04)	(0:11.83)	(0:11.93)			

Scratched: Wheeper (#12), Lonjourno (#3), Onatare (#21), Private Equity (#11), Torque Tothe Stars (#14), Nagamie (#1), Brass Band (#18), Pearl In Hay (#17), Fireupzous (#22), Jungle Warrior (#10)

Report Created: Sat 5 October 2024 17:09 GMT+10 (Note: Timing is based on position data)

[] Ranking at each section and finish .:-..- No data available at this section

NA No data available

SCN Saddle cloth number
DNF Did not finish
DNT Did not track

data processed by TRIPLESDATA



Race 5: Thank You Racing Queensland Board Maiden Handicap - 1200m



05 October 2024 - 16:39

Track Rating: Soft, Weather: Fine, Rail Position: +2m 900m-W/Post

Section Field	on Times					Overall 1:11.44 (0:13.51)	1000m 0:57.93 (0:11.07)	800m 0:46.86 (0:11.82)	600m 0:35.04 (0:12.08)	400m 0:22.96 (0:11.43)	200m 0:11.53 (0:11.53)		Last 600m 0:35.04	
Rank	TAB	Horse/Jockey	Barrier	Top Speed [km/h]	Fastest Section							Margin		Distance Travelled [m]
11	2	ADALMO	16	66.4	0:11.09	1:12.70 [11]	0:58.05 [11]	0:46.96 [11]	0:35.42 [11]	0:23.68 [9]	0:12.10 [7]	6.5L	0:35.42	-1
		Madeleine Wishart		1000m	1000m	(0:14.65)	(0:11.09)	(0:11.54)	(0:11.74)	(0:11.58)	(0:12.10)			
12	9	CHAYSE 'N' LEISA	1	66.7	0:11.08	1:12.74 [12]	0:59.23 [1]	0:48.15 [2]	0:36.34 [1]	0:24.22 [2]	0:12.43 [5]	6.7L	0:36.34	-4
		Yvette Lewis		Overall	1000m	(0:13.51)	(0:11.08)	(0:11.81)	(0:12.12)	(0:11.79)	(0:12.43)			

Scratched: Wheeper (#12), Lonjourno (#3), Onatare (#21), Private Equity (#11), Torque Tothe Stars (#14), Nagamie (#1), Brass Band (#18), Pearl In Hay (#17), Fireupzous (#22), Jungle Warrior (#10)







Horse/Jockey Name	Andersen
Final Rank	1
Fastest Section Time (Section)	0:11.24 (1000m)
Top Speed [km/h] (Section)	66.3 (Overall)
Race State	Finished



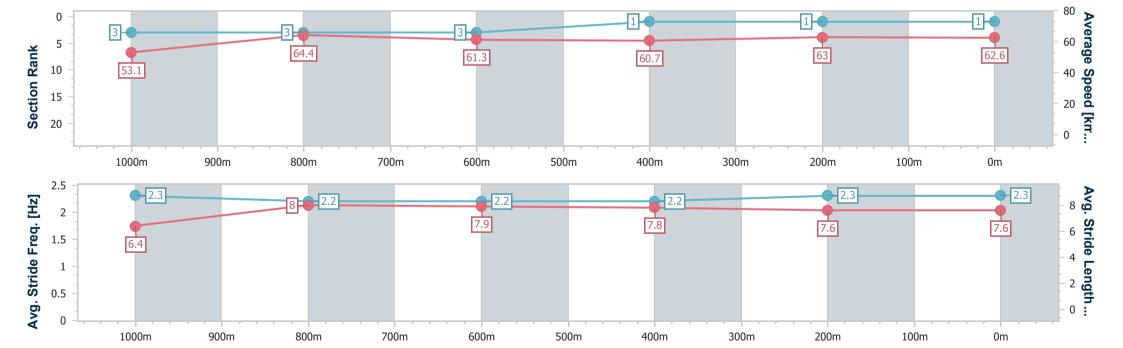
Race 5: Thank You Racing Queensland Board Maiden Handicap - 1200m



05 October 2024 - 16:39

Track Rating: Soft, Weather: Fine, Rail Position: +2m 900m-W/Post

Section	Overall	1000m	800m	600m	400m	200m
Section Times	1:11.44 [1] (0:13.60)	0:57.84 [3] (0:11.24)	0:46.60 [3] (0:11.75)	0:34.85 [3] (0:11.89)	0:22.96 [1] (0:11.43)	0:11.53 [1] (0:11.53)
Average Speed [km/h]	53.1	64.4	61.3	60.7	63.0	62.6
Top Speed [km/h]	66.3	66.2	64.0	61.6	65.2	64.6
Avg. Dist. to Rail [m]	0.9	0.9	0.5	0.5	2.8	3.7
Avg. Stride Freq. [Hz]	2.3	2.2	2.2	2.2	2.3	2.3
Avg. Stride Length [m]	6.4	8.0	7.9	7.8	7.6	7.6



Report Created: Sat 5 October 2024 17:09 GMT+10

[] Ranking at each section and finish

-:--- No data available at this section

NA No data available



Page 3/14



Horse/Jockey Name	Philia
Final Rank	2
Fastest Section Time (Section)	0:11.14 (1000m)
Top Speed [km/h] (Section)	66.5 (1000m)
Race State	Finished



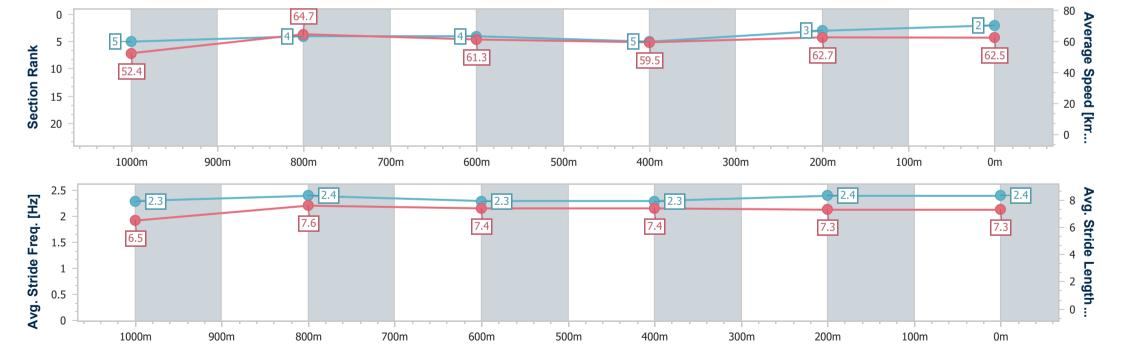
Race 5: Thank You Racing Queensland Board Maiden Handicap - 1200m



05 October 2024 - 16:39

Track Rating: Soft, Weather: Fine, Rail Position: +2m 900m-W/Post

Section	Overall	1000m	800m	600m	400m	200m
Section Times	1:11.73 [2]	0:57.97 [5]	0:46.83 [4]	0:35.11 [4]	0:23.01 [5]	0:11.50 [3]
	(0:13.76)	(0:11.14)	(0:11.72)	(0:12.10)	(0:11.51)	(0:11.50)
Average Speed [km/h]	52.4	64.7	61.3	59.5	62.7	62.5
Top Speed [km/h]	65.5	66.5	63.6	60.5	64.8	63.7
Avg. Dist. to Rail [m]	1.5	0.8	0.7	0.4	2.5	2.8
Avg. Stride Freq. [Hz]	2.3	2.4	2.3	2.3	2.4	2.4
Avg. Stride Length [m]	6.5	7.6	7.4	7.4	7.3	7.3



Report Created: Sat 5 October 2024 17:09 GMT+10

[] Ranking at each section and finish

-:--- No data available at this section

NA No data available





Horse/Jockey Name Ready For The Trip Final Rank 3 Fastest Section Time (Section) 0:11.29 (1000m) Top Speed [km/h] (Section) 65.5 (1000m) Race State Finished



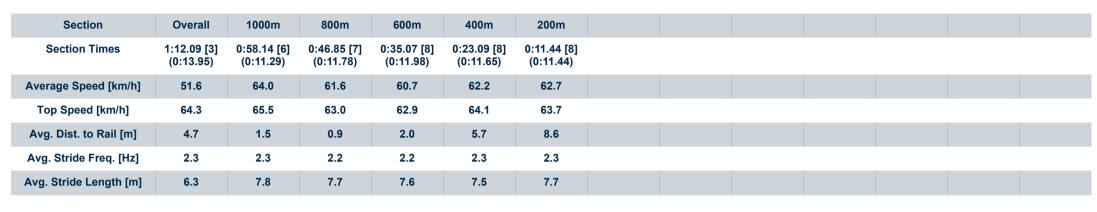
Aquis Park Gold Coast QLD Professional

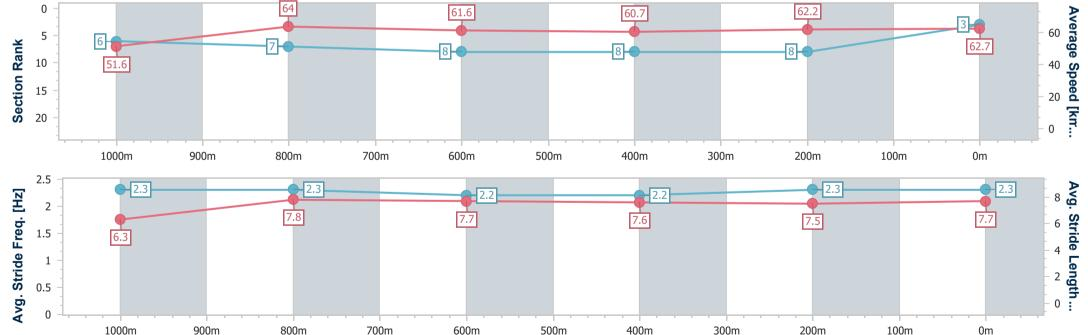
Race 5: Thank You Racing Queensland Board Maiden Handicap - 1200m



05 October 2024 - 16:39

Track Rating: Soft, Weather: Fine, Rail Position: +2m 900m-W/Post





Report Created: Sat 5 October 2024 17:09 GMT+10

[] Ranking at each section and finish

-:--.- No data available at this section

NA No data available



Page 5/14



Horse/Jockey Name	Merron Molly
Final Rank	4
Fastest Section Time (Section)	0:11.25 (1000m)
Top Speed [km/h] (Section)	66.0 (1000m)
Race State	Finished

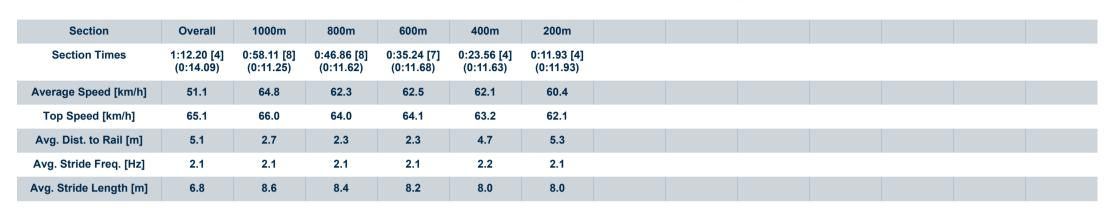


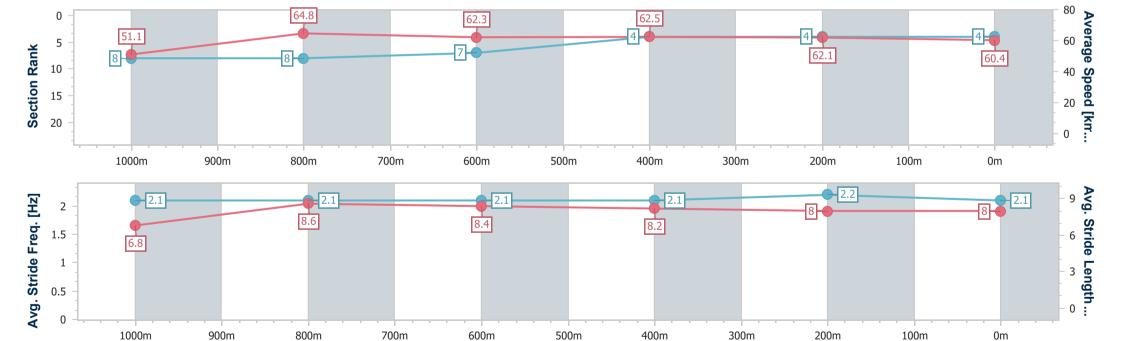
Race 5: Thank You Racing Queensland Board Maiden Handicap - 1200m



05 October 2024 - 16:39

Track Rating: Soft, Weather: Fine, Rail Position: +2m 900m-W/Post





Report Created: Sat 5 October 2024 17:09 GMT+10

[] Ranking at each section and finish

-:--.- No data available at this section

NA No data available



Page 6/14



Horse/Jockey Name Enid Final Rank 5 Fastest Section Time (Section) 0:11.20 (1000m) Top Speed [km/h] (Section) 66.0 (1000m) Race State Finished



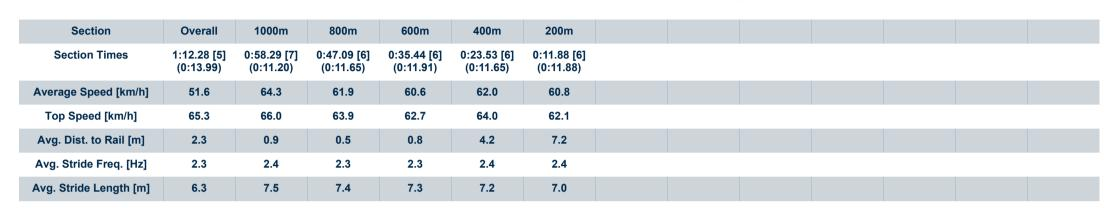
Aguis Park Gold Coast QLD Professional

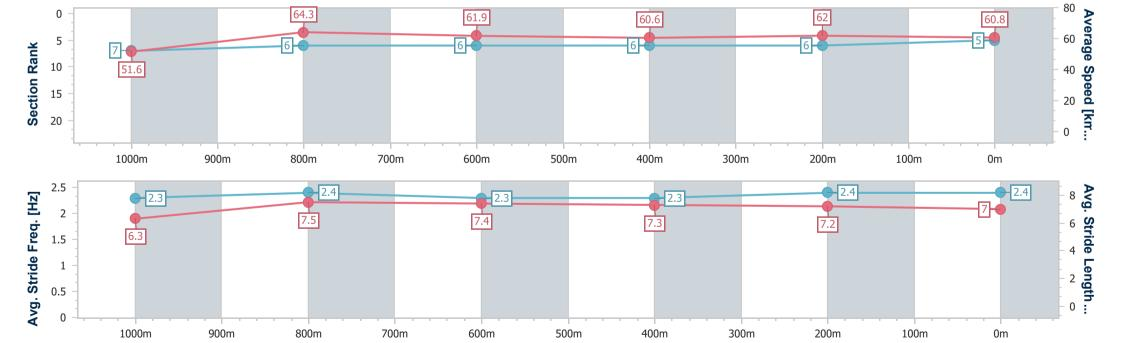
Race 5: Thank You Racing Queensland Board Maiden Handicap - 1200m



05 October 2024 - 16:39

Track Rating: Soft, Weather: Fine, Rail Position: +2m 900m-W/Post





Report Created: Sat 5 October 2024 17:09 GMT+10

[] Ranking at each section and finish

-:--.- No data available at this section

NA No data available



Page 7/14



Horse/Jockey Name	Cliodhna Maeve
Final Rank	6
Fastest Section Time (Section)	0:11.29 (1000m)
Top Speed [km/h] (Section)	66.7 (Overall)
Race State	Finished

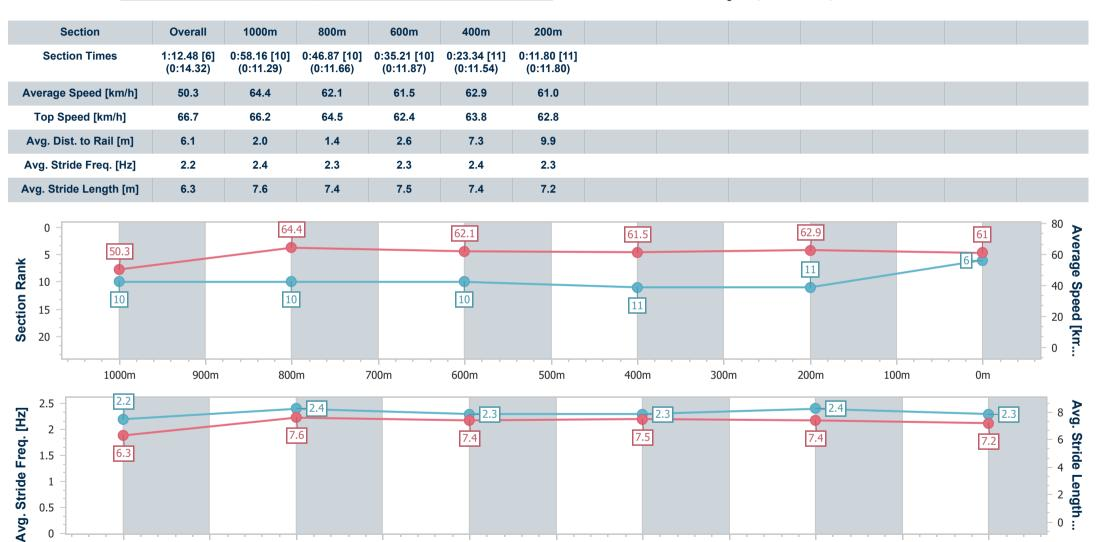


Race 5: Thank You Racing Queensland Board Maiden Handicap - 1200m



05 October 2024 - 16:39

Track Rating: Soft, Weather: Fine, Rail Position: +2m 900m-W/Post



500m

400m

300m

200m

Report Created: Sat 5 October 2024 17:09 GMT+10

900m

800m

700m

600m

[] Ranking at each section and finish

-:--- No data available at this section

1000m

NA No data available



0m



Horse/Jockey Name	Angelic Boom
Final Rank	7
Fastest Section Time (Section)	0:11.04 (1000m)
Top Speed [km/h] (Section)	67.9 (1000m)
Race State	Finished

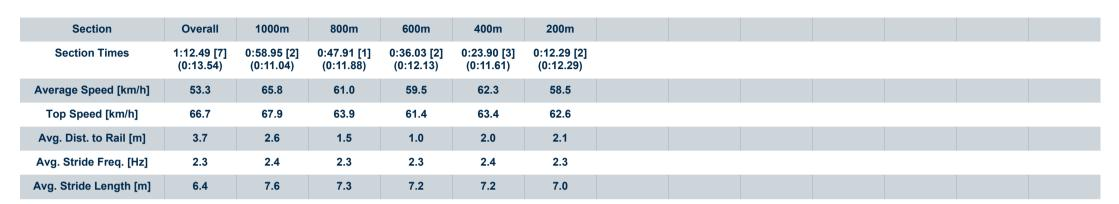


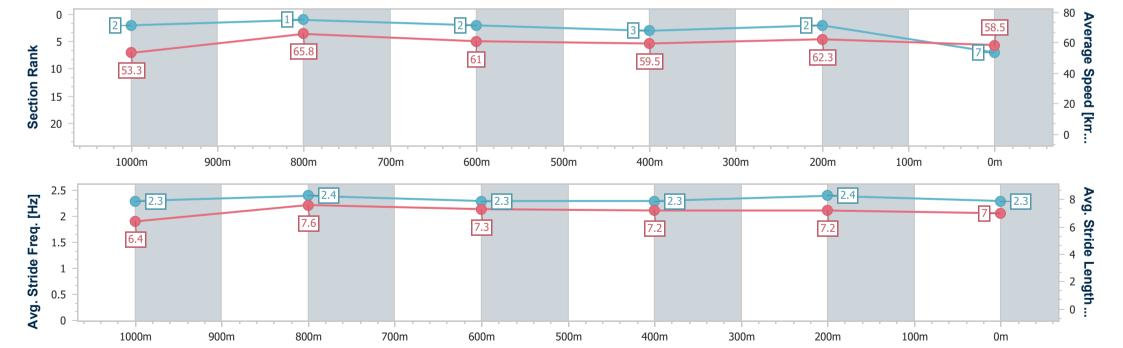
Race 5: Thank You Racing Queensland Board Maiden Handicap - 1200m



05 October 2024 - 16:39

Track Rating: Soft, Weather: Fine, Rail Position: +2m 900m-W/Post





Report Created: Sat 5 October 2024 17:09 GMT+10

[] Ranking at each section and finish

-:--- No data available at this section

NA No data available





Horse/Jockey Name Final Rank Fastest Section Time (Section) Top Speed [km/h] (Section) Race State Rothsphene 8 0:11.25 (1000m) 66.8 (Overall) Finished



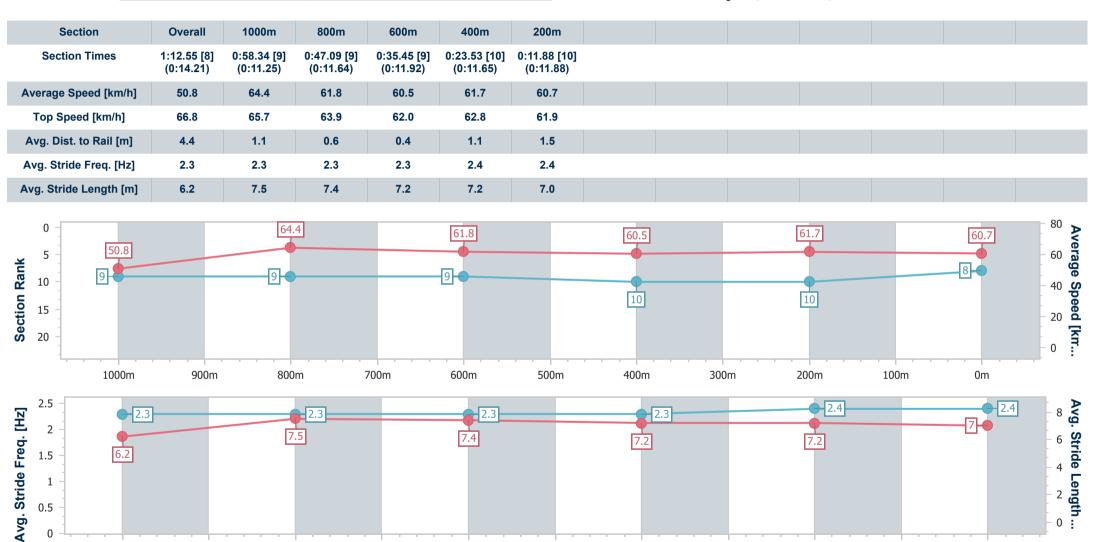
Aquis Park Gold Coast QLD Professional

Race 5: Thank You Racing Queensland Board Maiden Handicap - 1200m



05 October 2024 - 16:39

Track Rating: Soft, Weather: Fine, Rail Position: +2m 900m-W/Post



500m

400m

300m

200m

Report Created: Sat 5 October 2024 17:09 GMT+10

900m

800m

700m

600m

[] Ranking at each section and finish

-:--.- No data available at this section

1000m

NA No data available



0m



Horse/Jockey Name	Napa Valley
Final Rank	9
Fastest Section Time (Section)	0:11.13 (1000m)
Top Speed [km/h] (Section)	67.3 (1000m)
Race State	Finished

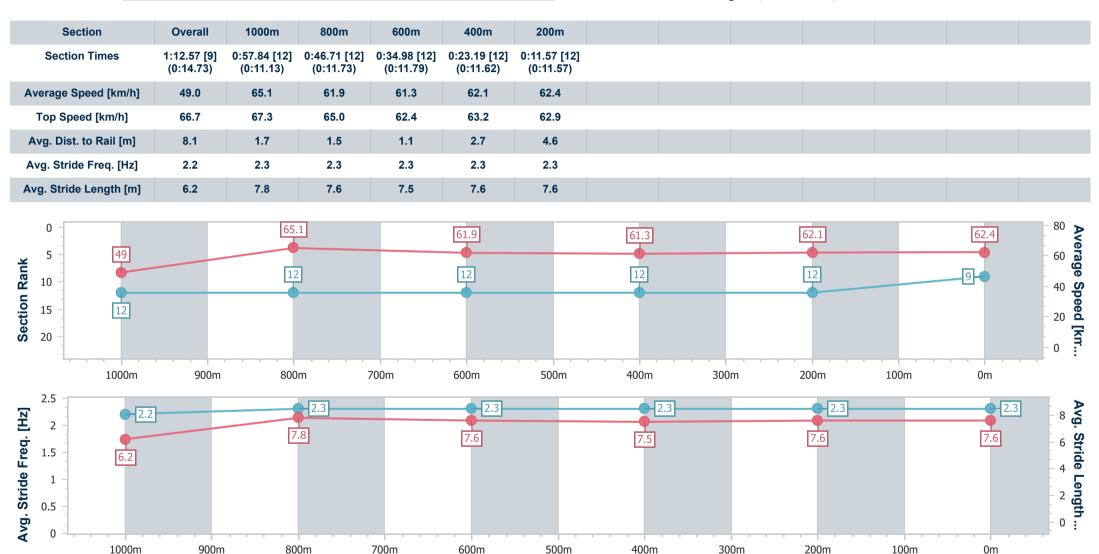


Race 5: Thank You Racing Queensland Board Maiden Handicap - 1200m



05 October 2024 - 16:39

Track Rating: Soft, Weather: Fine, Rail Position: +2m 900m-W/Post



Report Created: Sat 5 October 2024 17:09 GMT+10

[] Ranking at each section and finish

-:--.- No data available at this section

NA No data available





Horse/Jockey Name	Singed
Final Rank	10
Fastest Section Time (Section)	0:11.31 (1000m)
Top Speed [km/h] (Section)	65.6 (1000m)
Race State	Finished



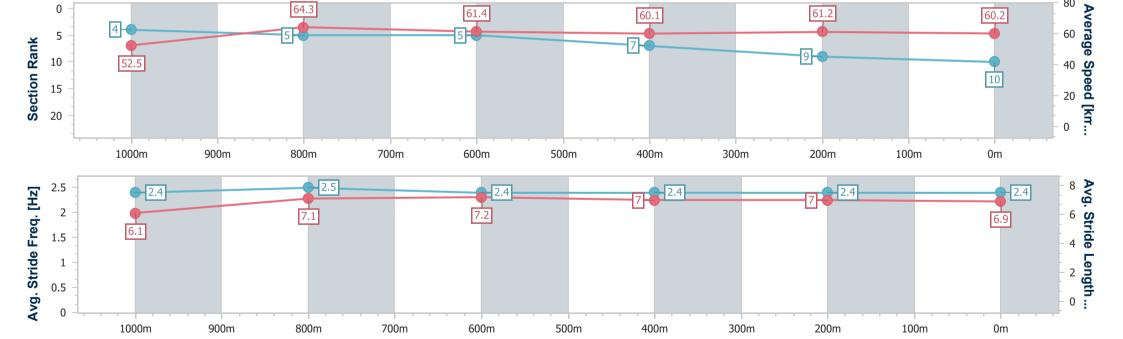
Race 5: Thank You Racing Queensland Board Maiden Handicap - 1200m



05 October 2024 - 16:39

Track Rating: Soft, Weather: Fine, Rail Position: +2m 900m-W/Post

Section	Overall	1000m	800m	600m	400m	200m
Section Times	1:12.59 [10] (0:13.73)	0:58.86 [4] (0:11.31)	0:47.55 [5] (0:11.75)	0:35.80 [5] (0:12.04)	0:23.76 [7] (0:11.83)	0:11.93 [9] (0:11.93)
Average Speed [km/h]	52.5	64.3	61.4	60.1	61.2	60.2
Top Speed [km/h]	65.5	65.6	63.8	61.4	62.9	62.0
Avg. Dist. to Rail [m]	2.6	1.8	1.0	1.2	4.7	7.2
Avg. Stride Freq. [Hz]	2.4	2.5	2.4	2.4	2.4	2.4
Avg. Stride Length [m]	6.1	7.1	7.2	7.0	7.0	6.9



Report Created: Sat 5 October 2024 17:09 GMT+10

[] Ranking at each section and finish

-:--- No data available at this section

NA No data available



Page 12/14



Horse/Jockey Name Adalmo Final Rank 11 Fastest Section Time (Section) Top Speed [km/h] (Section) Race State Adalmo 0:11.09 (1000m) Finished



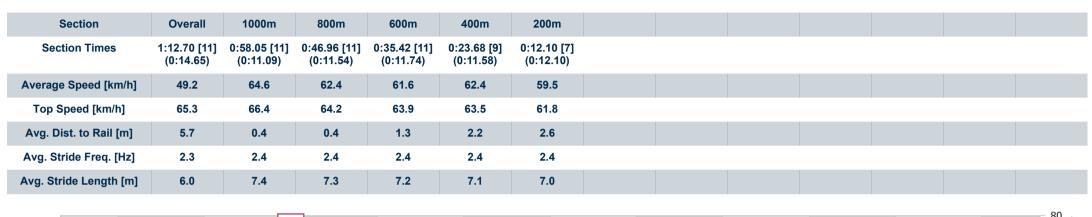
Aguis Park Gold Coast QLD Professional

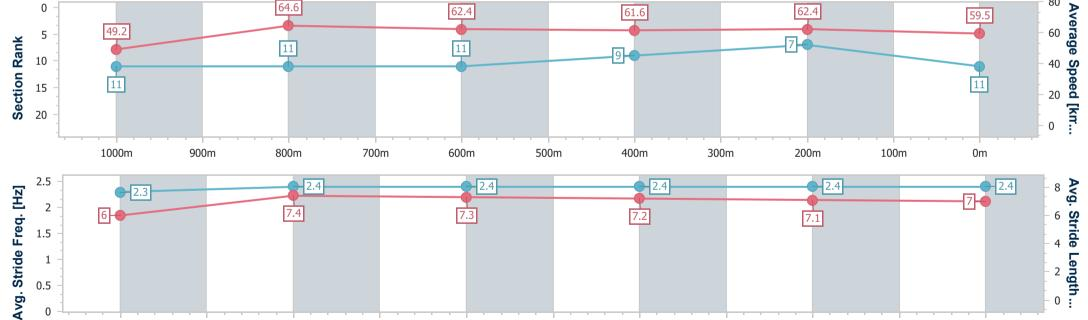
Race 5: Thank You Racing Queensland Board Maiden Handicap - 1200m



05 October 2024 - 16:39

Track Rating: Soft, Weather: Fine, Rail Position: +2m 900m-W/Post





500m

400m

300m

200m

Report Created: Sat 5 October 2024 17:09 GMT+10

900m

800m

700m

600m

[] Ranking at each section and finish

-:--- No data available at this section

1000m

NA No data available



0m



Horse/Jockey Name Chayse 'N' Leisa Final Rank 12 Fastest Section Time (Section) 0:11.08 (1000m) Top Speed [km/h] (Section) 66.7 (Overall) Race State Finished



Aguis Park Gold Coast QLD Professional

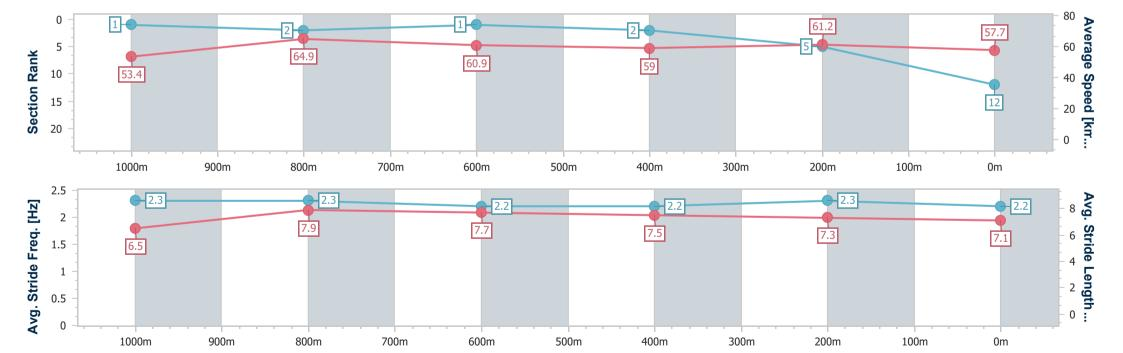
Race 5: Thank You Racing Queensland Board Maiden Handicap - 1200m



05 October 2024 - 16:39

Track Rating: Soft, Weather: Fine, Rail Position: +2m 900m-W/Post

Section	Overall	1000m	800m	600m	400m	200m
Section Times	1:12.74 [12] (0:13.51)	0:59.23 [1] (0:11.08)	0:48.15 [2] (0:11.81)	0:36.34 [1] (0:12.12)	0:24.22 [2] (0:11.79)	0:12.43 [5] (0:12.43)
Average Speed [km/h]	53.4	64.9	60.9	59.0	61.2	57.7
Top Speed [km/h]	66.7	66.7	63.5	59.7	62.0	60.1
Avg. Dist. to Rail [m]	0.5	0.3	0.4	1.1	0.3	0.4
Avg. Stride Freq. [Hz]	2.3	2.3	2.2	2.2	2.3	2.2
Avg. Stride Length [m]	6.5	7.9	7.7	7.5	7.3	7.1



Report Created: Sat 5 October 2024 17:09 GMT+10

[] Ranking at each section and finish

-:--- No data available at this section

NA No data available





Race 6: Jonker First Yearlings 2025 BM62 Handicap - 1400m



AQUIS PARK

05 October 2024 - 17:14

Track Rating: Soft 5, Weather: Fine, Rail Position: +2m 900m-W/Post

Section Field		5				Overall 1:23.60 (0:13.64)	1200m 1:09.96 (0:10.84)	1000m 0:59.12 (0:11.17)	800m 0:47.95 (0:11.49)	600m 0:36.46 (0:11.78)	400m 0:24.68 (0:12.31)	Last 600m 0:36.46	
Rank	TAB	B Horse/Jockey	Barrier	Top Speed [km/h]	Fastest Section								Distance Travelled [m]
1	12	CHAYSE 'N' ADAM	8	66.7	0:11.02	1:23.60 [1]	1:09.81 [3]	0:58.79 [4]	0:47.48 [4]	0:35.80 [5]	0:24.05 [5]	0:35.80	
		Yvette Lewis		Overall	1200m	(0:13.79)	(0:11.02)	(0:11.31)	(0:11.68)	(0:11.75)	(0:11.82)		
2	14	RIVA D'AMOR	12	67.0	0:11.11	1:23.70 [2]	1:09.35 [10]	0:58.24 [10]	0:46.94 [8]	0:35.35 [8]	0:23.82 [8]	0:35.35	-4
		Micheal Hellyer		1200m	1200m	(0:14.35)	(0:11.11)	(0:11.30)	(0:11.59)	(0:11.53)	(0:11.50)		
3	7	TIRITIRI	3	66.9	0:11.01	1:23.71 [3]	1:09.69 [7]	0:58.68 [6]	0:47.33 [6]	0:35.63 [6]	0:24.15 [6]	0:35.63	+0
		Jai Williams		1200m	1200m	(0:14.02)	(0:11.01)	(0:11.35)	(0:11.70)	(0:11.48)	(0:11.77)		
4	5	INDY ROSE WARRIOR	5	67.7	0:11.17	1:23.75 [4]	1:09.87 [6]	0:58.70 [7]	0:47.36 [7]	0:35.63 [7]	0:24.00 [7]	0:35.63	+2
		Dylan Turner		Overall	1200m	(0:13.88)	(0:11.17)	(0:11.34)	(0:11.73)	(0:11.63)	(0:11.81)		
5	10	ROCKIN' ARTIE	6	66.8	0:10.85	1:23.79 [5]	1:10.15 [1]	0:59.30 [2]	0:47.99 [2]	0:36.33 [2]	0:24.53 [2]	0:36.33	+0
		Rikki Jamieson		1200m	1200m	(0:13.64)	(0:10.85)	(0:11.31)	(0:11.66)	(0:11.80)	(0:12.08)		
6	4	DRAFT DAY	14	69.9	0:10.76	1:24.00 [6]	1:10.28 [2]	0:59.52 [1]	0:48.14 [3]	0:36.46 [3]	0:24.62 [3]	0:36.46	+0
		Anthony Allen		Overall	1200m	(0:13.72)	(0:10.76)	(0:11.38)	(0:11.68)	(0:11.84)	(0:12.18)		
7	3	AHEADOFHISTIME	13	68.6	0:10.68	1:24.01 [7]	1:10.20 [4]	0:59.52 [3]	0:48.36 [1]	0:36.87 [1]	0:25.09 [1]	0:36.87	-2
		Jace McMurray		1200m	1200m	(0:13.81)	(0:10.68)	(0:11.16)	(0:11.49)	(0:11.78)	(0:12.31)		
8	6	PASSIONATE REBEL	7	65.5	0:11.29	1:24.24 [8]	1:10.10 [8]	0:58.81 [9]	0:47.32 [10]	0:35.67 [10]	0:24.23 [10]	0:35.67	-2
		Boris Thornton		1200m	1200m	(0:14.14)	(0:11.29)	(0:11.49)	(0:11.65)	(0:11.44)	(0:11.83)		
9	9	MEHAJIR	10	66.0	0:11.19	1:24.79 [9]	1:10.60 [9]	0:59.41 [8]	0:48.00 [9]	0:36.41 [9]	0:24.80 [9]	0:36.41	+0
		Jasper Franklin		1200m	1200m	(0:14.19)	(0:11.19)	(0:11.41)	(0:11.59)	(0:11.61)	(0:12.03)		
10	2	MEAN APPROACH	1	66.4	0:11.01	1:26.38 [10]	1:12.53 [5]	1:01.52 [5]	0:50.25 [5]	0:38.59 [4]	0:26.87 [4]	0:38.59	-4
		Sean Cormack		1200m	1200m	(0:13.85)	(0:11.01)	(0:11.27)	(0:11.66)	(0:11.72)	(0:12.21)		

Scratched: Cool Encounter (#1), Silver Pearl (#11), Shintaro Lass (#15), Cardsharp (#8), Vetoed (#13)

Report Created: Sat 5 October 2024 17:37 GMT+10 (Note: Timing is based on position data)

[] Ranking at each section and finish No data available at this section

NA No data available SCN Saddle cloth number DNF Did not finish

DNT Did not track





Race 6: Jonker First Yearlings 2025 BM62 Handicap - 1400m



05 October 2024 - 17:14

Track Rating: Soft 5, Weather: Fine, Rail Position: +2m 900m-W/Post

 Section
 200m
 Last 600m

 Field Times
 0:12.37 (0:12.37)
 0:36.46

						,			
Rank	TAB	Horse/Jockey	Barrier	Top Speed [km/h]	Fastest Section		Margin		Distance Travelled [m]
1	12	CHAYSE 'N' ADAM	8	66.7	0:11.02	0:12.23 [4]	1:23.60	0:35.	30
		Yvette Lewis		Overall	1200m	(0:12.23)			
2	14	RIVA D'AMOR	12	67.0	0:11.11	0:12.32 [5]	0.5L	0:35.	35 -4
		Micheal Hellyer		1200m	1200m	(0:12.32)			
3	7	TIRITIRI	3	66.9	0:11.01	0:12.38 [2]	0.6L	0:35.	63 +0
		Jai Williams		1200m	1200m	(0:12.38)			
4	5	INDY ROSE WARRIOR	5	67.7	0:11.17	0:12.19 [6]	0.8L	0:35.	63 +2
		Dylan Turner		Overall	1200m	(0:12.19)			
5	10	ROCKIN' ARTIE	6	66.8	0:10.85	0:12.45 [3]	1L	0:36.	33 +0
		Rikki Jamieson		1200m	1200m	(0:12.45)			
6	4	DRAFT DAY	14	69.9	0:10.76	0:12.44 [7]	2L	0:36.	46 +0
		Anthony Allen		Overall	1200m	(0:12.44)			
7	3	AHEADOFHISTIME	13	68.6	0:10.68	0:12.78 [1]	2.1L	0:36.	37 -2
		Jace McMurray		1200m	1200m	(0:12.78)			
8	6	PASSIONATE REBEL	7	65.5	0:11.29	0:12.40 [9]	3.4L	0:35.	67 -2
		Boris Thornton		1200m	1200m	(0:12.40)			
9	9	MEHAJIR	10	66.0	0:11.19	0:12.77 [10]	6.4L	0:36.	41 +0
		Jasper Franklin		1200m	1200m	(0:12.77)			
10	2	MEAN APPROACH	1	66.4	0:11.01	0:14.66 [8]	15.7L	0:38.	59 -4
		Sean Cormack		1200m	1200m	(0:14.66)			

Scratched: Cool Encounter (#1), Silver Pearl (#11), Shintaro Lass (#15), Cardsharp (#8), Vetoed (#13)

Report Created: Sat 5 October 2024 17:37 GMT+10 (Note: Timing is based on position data)

[] Ranking at each section and finish .:-..- No data available at this section

NA No data available

SCN Saddle cloth number
DNF Did not finish
DNT Did not track





Horse/Jockey Name	Chayse 'N' Adam
Final Rank	1
Fastest Section Time (Section)	0:11.02 (1200m)
Top Speed [km/h] (Section)	66.7 (Overall)
Race State	Finished



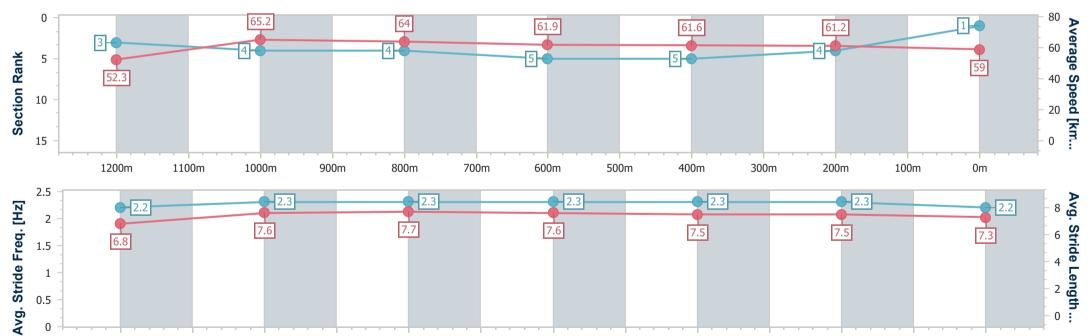
Race 6: Jonker First Yearlings 2025 BM62 Handicap - 1400m



05 October 2024 - 17:14

Track Rating: Soft 5, Weather: Fine, Rail Position: +2m 900m-W/Post

Section	Overall	1200m	1000m	800m	600m	400m	200m
Section Times	1:23.60 [1] (0:13.79)	1:09.81 [3] (0:11.02)	0:58.79 [4] (0:11.31)	0:47.48 [4] (0:11.68)	0:35.80 [5] (0:11.75)	0:24.05 [5] (0:11.82)	0:12.23 [4] (0:12.23)
Average Speed [km/h]	52.3	65.2	64.0	61.9	61.6	61.2	59.0
Top Speed [km/h]	66.7	66.5	65.2	62.4	62.9	62.0	60.6
Avg. Dist. to Rail [m]	4.5	1.0	1.2	1.1	1.4	5.0	6.2
Avg. Stride Freq. [Hz]	2.2	2.3	2.3	2.3	2.3	2.3	2.2
Avg. Stride Length [m]	6.8	7.6	7.7	7.6	7.5	7.5	7.3



600m

500m

400m

300m

200m

700m

Report Created: Sat 5 October 2024 17:37 GMT+10

1100m

1000m

900m

800m

[] Ranking at each section and finish

-:--- No data available at this section

1200m

NA No data available



0m

Page 3/12



Horse/Jockey Name	Riva D'amor
Final Rank	2
Fastest Section Time (Section)	0:11.11 (1200m)
Top Speed [km/h] (Section)	67.0 (1200m)
Race State	Finished



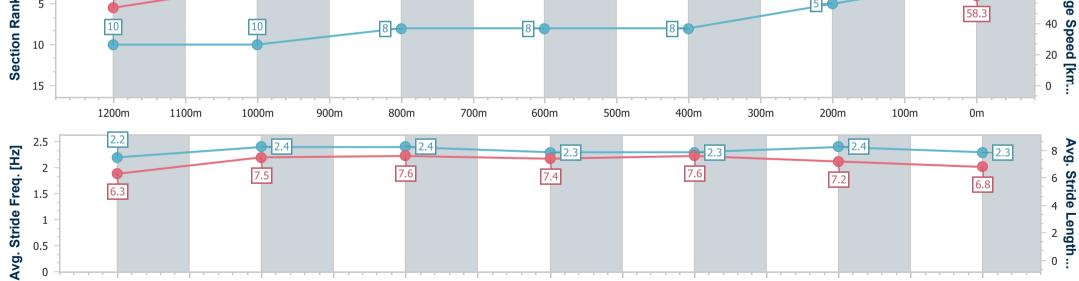
Race 6: Jonker First Yearlings 2025 BM62 Handicap - 1400m



05 October 2024 - 17:14

Track Rating: Soft 5, Weather: Fine, Rail Position: +2m 900m-W/Post

								W/Post
Section	Overall	1200m	1000m	800m	600m	400m	200m	
Section Times	1:23.70 [2] (0:14.35)	1:09.35 [10] (0:11.11)	0:58.24 [10] (0:11.30)	0:46.94 [8] (0:11.59)	0:35.35 [8] (0:11.53)	0:23.82 [8] (0:11.50)	0:12.32 [5] (0:12.32)	
Average Speed [km/h]	50.2	64.8	64.0	62.0	62.3	62.7	58.3	
Top Speed [km/h]	64.8	67.0	65.4	63.2	63.4	65.1	60.8	
Avg. Dist. to Rail [m]	5.6	1.4	0.7	0.5	0.6	0.7	2.4	
Avg. Stride Freq. [Hz]	2.2	2.4	2.4	2.3	2.3	2.4	2.3	
Avg. Stride Length [m]	6.3	7.5	7.6	7.4	7.6	7.2	6.8	
5 - 50.2		64.8		64		62		62.3 62.7 5



600m

500m

400m

300m

200m

700m

800m

Report Created: Sat 5 October 2024 17:37 GMT+10

1100m

1000m

900m

[] Ranking at each section and finish

-:--- No data available at this section

1200m

NA No data available



0m

100m

Page 4/12



Horse/Jockey Name Tiritiri Final Rank 3 Fastest Section Time (Section) Top Speed [km/h] (Section) Race State Tiritiri 66.9 (1200m) Finished



Aquis Park Gold Coast QLD Professional

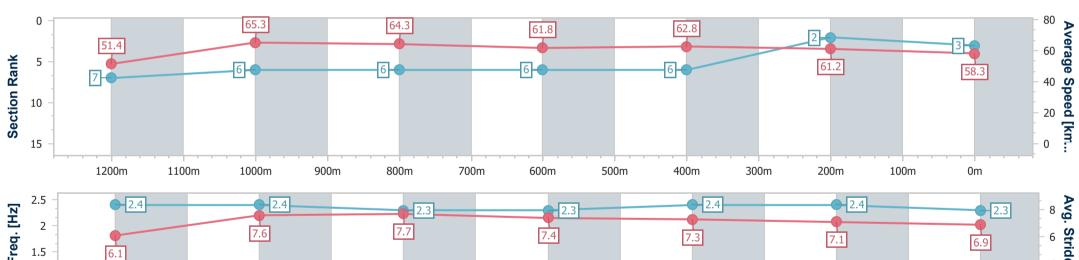
Race 6: Jonker First Yearlings 2025 BM62 Handicap - 1400m

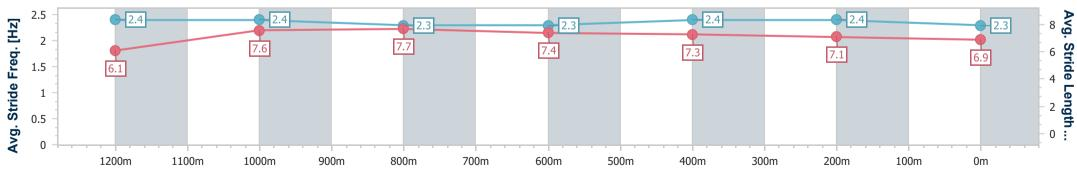


05 October 2024 - 17:14

Track Rating: Soft 5, Weather: Fine, Rail Position: +2m 900m-W/Post

	Section	Overall	1200m	1000m	800m	600m	400m	200m		
Se	ection Times	1:23.71 [3] (0:14.02)	1:09.69 [7] (0:11.01)	0:58.68 [6] (0:11.35)	0:47.33 [6] (0:11.70)	0:35.63 [6] (0:11.48)	0:24.15 [6] (0:11.77)	0:12.38 [2] (0:12.38)		
Avera	ge Speed [km/h]	51.4	65.3	64.3	61.8	62.8	61.2	58.3		
Тор	Speed [km/h]	63.7	66.9	64.8	63.0	63.9	62.3	60.1		
Avg.	Dist. to Rail [m]	1.7	1.1	2.0	1.8	0.6	2.6	4.2		
Avg.	Stride Freq. [Hz]	2.4	2.4	2.3	2.3	2.4	2.4	2.3		
Avg. S	Stride Length [m]	6.1	7.6	7.7	7.4	7.3	7.1	6.9		





Report Created: Sat 5 October 2024 17:37 GMT+10

[] Ranking at each section and finish

-:--- No data available at this section

NA No data available



Page 5/12



Horse/Jockey Name	Indy Rose Warrior
Final Rank	4
Fastest Section Time (Section)	0:11.17 (1200m)
Top Speed [km/h] (Section)	67.7 (Overall)
Race State	Finished

900m

800m



Aguis Park Gold Coast QLD Professional

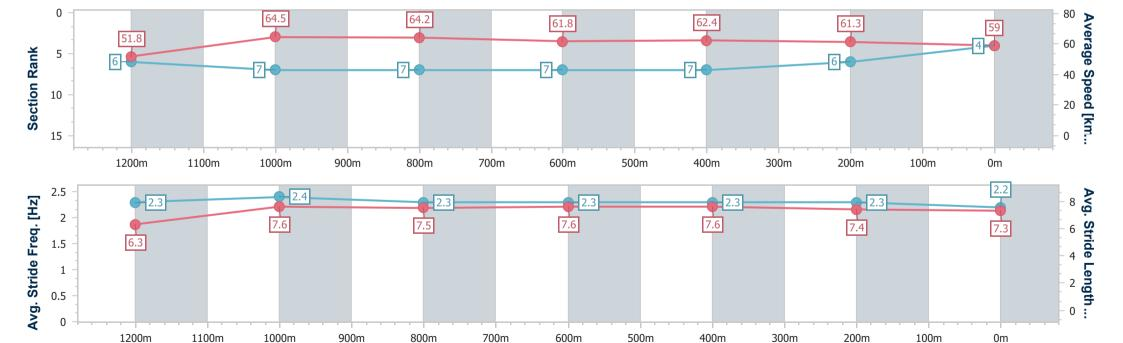
Race 6: Jonker First Yearlings 2025 BM62 Handicap - 1400m



05 October 2024 - 17:14

Track Rating: Soft 5, Weather: Fine, Rail Position: +2m 900m-W/Post

Section	Overall	1200m	1000m	800m	600m	400m	200m
Section Times	1:23.75 [4] (0:13.88)	1:09.87 [6] (0:11.17)	0:58.70 [7] (0:11.34)	0:47.36 [7] (0:11.73)	0:35.63 [7] (0:11.63)	0:24.00 [7] (0:11.81)	0:12.19 [6] (0:12.19)
Average Speed [km/h]	51.8	64.5	64.2	61.8	62.4	61.3	59.0
Top Speed [km/h]	67.7	66.0	64.6	63.3	62.7	62.1	60.2
Avg. Dist. to Rail [m]	3.0	2.0	2.2	1.6	1.3	5.8	7.1
Avg. Stride Freq. [Hz]	2.3	2.4	2.3	2.3	2.3	2.3	2.2
Avg. Stride Length [m]	6.3	7.6	7.5	7.6	7.6	7.4	7.3



600m

500m

Report Created: Sat 5 October 2024 17:37 GMT+10

1100m

[] Ranking at each section and finish

No data available at this section -0----

No data available NA



0m

Page 6/12

100m



Horse/Jockey Name	Rockin' Artie
Final Rank	5
Fastest Section Time (Section)	0:10.85 (1200m)
Top Speed [km/h] (Section)	66.8 (1200m)
Race State	Finished



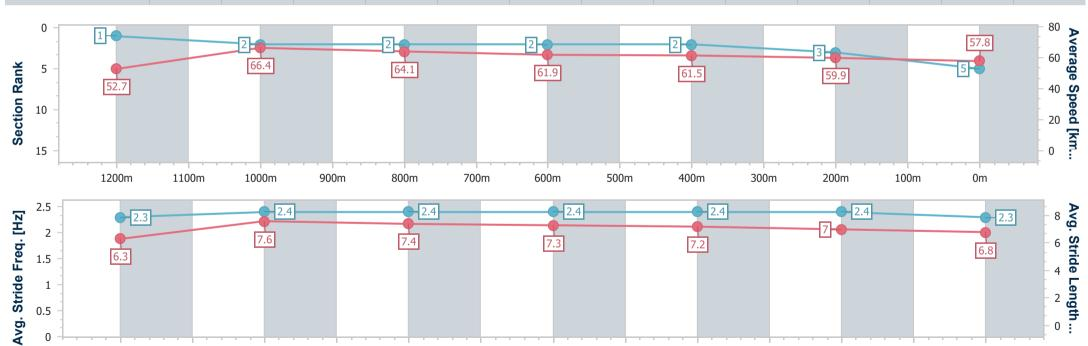
Race 6: Jonker First Yearlings 2025 BM62 Handicap - 1400m



05 October 2024 - 17:14

Track Rating: Soft 5, Weather: Fine, Rail Position: +2m 900m-W/Post

Section	Overall	1200m	1000m	800m	600m	400m	200m
Section Times	1:23.79 [5] (0:13.64)	1:10.15 [1] (0:10.85)	0:59.30 [2] (0:11.31)	0:47.99 [2] (0:11.66)	0:36.33 [2] (0:11.80)	0:24.53 [2] (0:12.08)	0:12.45 [3] (0:12.45)
Average Speed [km/h]	52.7	66.4	64.1	61.9	61.5	59.9	57.8
Top Speed [km/h]	65.8	66.8	65.4	63.4	62.6	60.8	60.1
Avg. Dist. to Rail [m]	3.2	0.7	1.2	0.6	1.4	4.5	5.2
Avg. Stride Freq. [Hz]	2.3	2.4	2.4	2.4	2.4	2.4	2.3
Avg. Stride Length [m]	6.3	7.6	7.4	7.3	7.2	7.0	6.8



600m

500m

400m

300m

200m

700m

Report Created: Sat 5 October 2024 17:37 GMT+10

1100m

1000m

900m

800m

[] Ranking at each section and finish

-:--- No data available at this section

1200m

NA No data available



0m

Page 7/12



Horse/Jockey Name	Draft Day
Final Rank	6
Fastest Section Time (Section)	0:10.76 (1200m)
Top Speed [km/h] (Section)	69.9 (Overall)
Race State	Finished



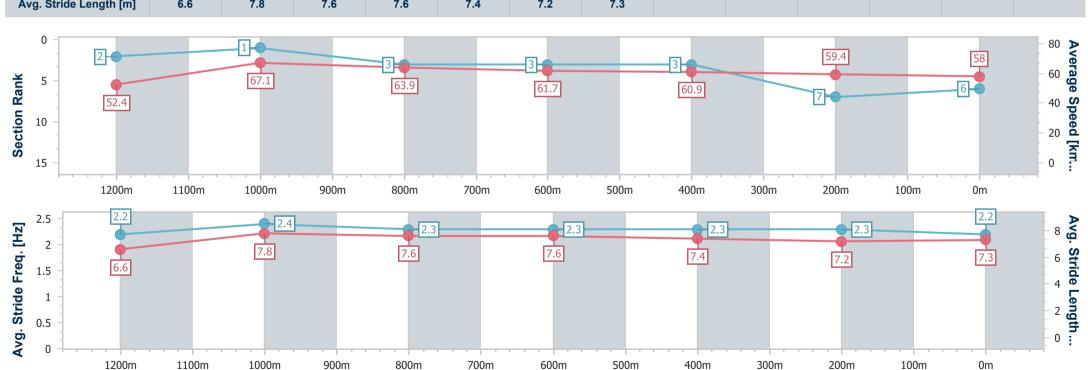
Race 6: Jonker First Yearlings 2025 BM62 Handicap - 1400m



05 October 2024 - 17:14

Track Rating: Soft 5, Weather: Fine, Rail Position: +2m 900m-W/Post

Section	Overall	1200m	1000m	800m	600m	400m	200m	
Section Times	1:24.00 [6] (0:13.72)	1:10.28 [2] (0:10.76)	0:59.52 [1] (0:11.38)	0:48.14 [3] (0:11.68)	0:36.46 [3] (0:11.84)	0:24.62 [3] (0:12.18)	0:12.44 [7] (0:12.44)	
Average Speed [km/h]	52.4	67.1	63.9	61.7	60.9	59.4	58.0	
Top Speed [km/h]	69.9	69.3	65.3	62.5	61.9	59.9	58.8	
Avg. Dist. to Rail [m]	9.0	2.6	1.7	1.1	0.6	3.8	5.3	
Avg. Stride Freq. [Hz]	2.2	2.4	2.3	2.3	2.3	2.3	2.2	
Avg. Stride Length [m]	6.6	7.8	7.6	7.6	7.4	7.2	7.3	



Report Created: Sat 5 October 2024 17:37 GMT+10

[] Ranking at each section and finish

-:--- No data available at this section

NA No data available



Page 8/12



Horse/Jockey Name	Aheadofhistime
Final Rank	7
Fastest Section Time (Section)	0:10.68 (1200m)
Top Speed [km/h] (Section)	68.6 (1200m)
Race State	Finished



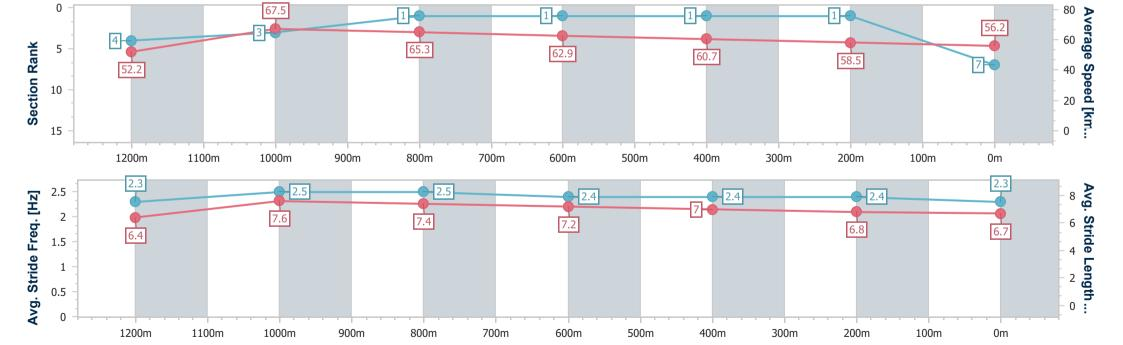
Race 6: Jonker First Yearlings 2025 BM62 Handicap - 1400m



05 October 2024 - 17:14

Track Rating: Soft 5, Weather: Fine, Rail Position: +2m 900m-W/Post

Section	Overall	1200m	1000m	800m	600m	400m	200m	
Section Times	1:24.01 [7] (0:13.81)	1:10.20 [4] (0:10.68)	0:59.52 [3] (0:11.16)	0:48.36 [1] (0:11.49)	0:36.87 [1] (0:11.78)	0:25.09 [1] (0:12.31)	0:12.78 [1] (0:12.78)	
Average Speed [km/h]	52.2	67.5	65.3	62.9	60.7	58.5	56.2	
Top Speed [km/h]	66.6	68.6	67.0	63.9	61.6	59.8	57.9	
Avg. Dist. to Rail [m]	7.2	2.9	2.7	1.2	1.2	1.5	3.4	
Avg. Stride Freq. [Hz]	2.3	2.5	2.5	2.4	2.4	2.4	2.3	
Avg. Stride Length [m]	6.4	7.6	7.4	7.2	7.0	6.8	6.7	



Report Created: Sat 5 October 2024 17:37 GMT+10

[] Ranking at each section and finish

-:--- No data available at this section

NA No data available



Page 9/12



Horse/Jockey Name	Passionate Rebel
Final Rank	8
Fastest Section Time (Section)	0:11.29 (1200m)
Top Speed [km/h] (Section)	65.5 (1200m)
Race State	Finished



Race 6: Jonker First Yearlings 2025 BM62 Handicap - 1400m



05 October 2024 - 17:14

Track Rating: Soft 5, Weather: Fine, Rail Position: +2m 900m-W/Post

	ction	Overall	1200m	1000m	800m	600m	400m	200m						
Section	n Times	1:24.24 [8] (0:14.14)	1:10.10 [8] (0:11.29)	0:58.81 [9] (0:11.49)	0:47.32 [10] (0:11.65)	0:35.67 [10] (0:11.44)	0:24.23 [10] (0:11.83)	0:12.40 [9] (0:12.40)						
Average Sp	peed [km/h]	50.9	63.8	63.3	61.9	62.8	60.9	58.1						
Top Spee	ed [km/h]	64.8	65.5	64.0	63.9	63.8	62.0	59.9						
Avg. Dist.	. to Rail [m]	4.4	2.9	1.7	8.0	0.7	3.0	3.0						
Avg. Stride	e Freq. [Hz]	2.1	2.2	2.2	2.2	2.3	2.3	2.2						
Avg. Stride	e Length [m]	6.8	8.0	8.0	7.8	7.7	7.3	7.2						
Section Rank 5 - 10 - 10 - 15 - 15 - 15 - 15 - 15 - 1	50.9		63.8		63.3		10		62.8		9		58.1	Average Speed [km
	1200m	1100m	1000m	900m	800m	700m	600m	500m	400m	300m	200m	100m	0m	
2.5 2 2 3 3 3 3 3 3 3 3	2.1		8 2.2		8 2.2		7.8		7.7		7.3		7.2	Avg. Stride Length

600m

500m

400m

300m

200m

Report Created: Sat 5 October 2024 17:37 GMT+10

1100m

1000m

900m

800m

700m

[] Ranking at each section and finish

-:--- No data available at this section

1200m

NA No data available



0m

Page 10/12



Horse/Jockey Name	Mehajir
Final Rank	9
Fastest Section Time (Section)	0:11.19 (1200m)
Top Speed [km/h] (Section)	66.0 (1200m)
Race State	Finished



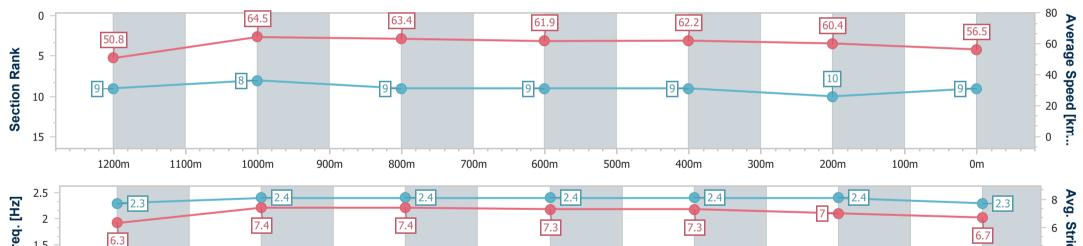
Race 6: Jonker First Yearlings 2025 BM62 Handicap - 1400m

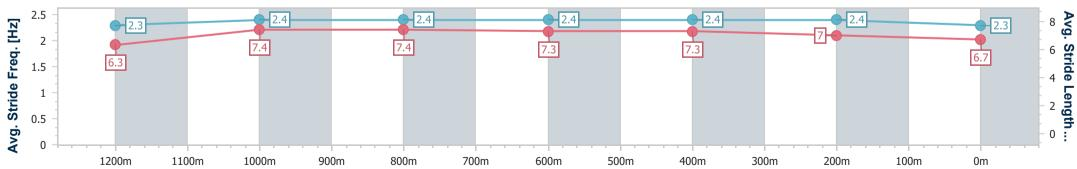


05 October 2024 - 17:14

Track Rating: Soft 5, Weather: Fine, Rail Position: +2m 900m-W/Post

Section	Overall	1200m	1000m	800m	600m	400m	200m
Section Times	1:24.79 [9] (0:14.19)	1:10.60 [9] (0:11.19)	0:59.41 [8] (0:11.41)	0:48.00 [9] (0:11.59)	0:36.41 [9] (0:11.61)	0:24.80 [9] (0:12.03)	0:12.77 [10] (0:12.77)
Average Speed [km/h]	50.8	64.5	63.4	61.9	62.2	60.4	56.5
Top Speed [km/h]	64.9	66.0	65.2	64.6	63.2	61.8	59.5
Avg. Dist. to Rail [m]	3.9	1.5	1.2	0.7	1.6	6.4	5.7
Avg. Stride Freq. [Hz]	2.3	2.4	2.4	2.4	2.4	2.4	2.3
Avg. Stride Length [m]	6.3	7.4	7.4	7.3	7.3	7.0	6.7





Report Created: Sat 5 October 2024 17:37 GMT+10

[] Ranking at each section and finish

-:--- No data available at this section

NA No data available



Page 11/12



Horse/Jockey Name	Mean Approach
Final Rank	10
Fastest Section Time (Section)	0:11.01 (1200m)
Top Speed [km/h] (Section)	66.4 (1200m)
Race State	Finished



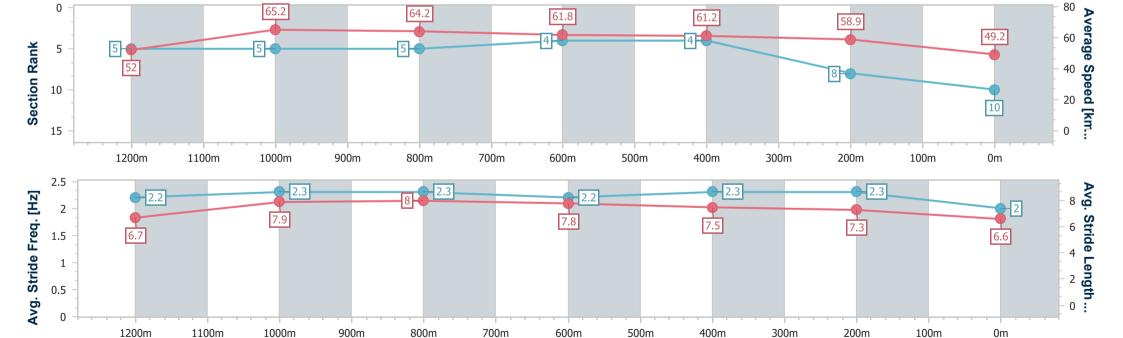
Race 6: Jonker First Yearlings 2025 BM62 Handicap - 1400m



05 October 2024 - 17:14

Track Rating: Soft 5, Weather: Fine, Rail Position: +2m 900m-W/Post

Section	Overall	1200m	1000m	800m	600m	400m	200m
Section Times	1:26.38 [10] (0:13.85)	1:12.53 [5] (0:11.01)	1:01.52 [5] (0:11.27)	0:50.25 [5] (0:11.66)	0:38.59 [4] (0:11.72)	0:26.87 [4] (0:12.21)	0:14.66 [8] (0:14.66)
Average Speed [km/h]	52.0	65.2	64.2	61.8	61.2	58.9	49.2
Top Speed [km/h]	64.3	66.4	65.1	62.9	62.0	60.5	55.9
Avg. Dist. to Rail [m]	0.6	0.4	0.5	0.5	0.7	1.4	2.2
Avg. Stride Freq. [Hz]	2.2	2.3	2.3	2.2	2.3	2.3	2.0
Avg. Stride Length [m]	6.7	7.9	8.0	7.8	7.5	7.3	6.6



Report Created: Sat 5 October 2024 17:37 GMT+10

[] Ranking at each section and finish

-:--- No data available at this section

NA No data available





Race 7: Stronger First Foals Class 5 Handicap - 1300m



05 October 2024 - 17:47

Track Rating: Soft 5, Weather: Fine, Rail Position: +2m 900m-W/Post, True Remainder

	Sectio Field 1						Overall 1:16.33 (0:08.10)	1200m 1:08.23 (0:11.20)	1000m 0:57.03 (0:11.28)	800m 0:45.75 (0:10.94)	600m 0:34.81 (0:11.41)	400m 0:23.40 (0:11.53)	Last 600m 0:34.81	
Jace McMurray 1000m Overall (0:08.24) (0:11.22) (0:11.27) (0:11.24) (0:11.28) (0:11.20) (0:11.20) (0:11.20) (0:11.20) (0:11.20) (0:11.20) (0:11.20) (0:11.20) (0:11.20) (0:11.20) (0:11.20) (0:11.20) (0:11.20) (0:11.20) (0:11.25) (0:11.	Rank	TAB	Horse/Jockey	Barrier										Distance Travelled [m]
2 11 POWDER MAN 5 67.0 0:08.61 1:16.55 [2] 1:07.94 [7] 0:56.45 [6] 0:45.23 [6] 0:34.20 [6] 0:23.15 [5] 0:34.20 -7 Jon Grisedale 800m Overall (0:08.61) (0:11.49) (0:11.22) (0:11.03) (0:11.05) (0:11.35) 3 10 FAMOUS PEDRILLE 9 66.7 0:08.10 1:16.67 [3] 1:08.57 [1] 0:57.37 [1] 0:46.09 [1] 0:35.15 [1] 0:23.74 [1] 0:35.15 -1 Micheal Hellyer 800m Overall (0:08.10) (0:11.20) (0:11.28) (0:10.94) (0:11.41) (0:11.53) 4 6 BOW 6 6 67.1 0:08.43 1:16.72 [4] 1:08.29 [5] 0:56.79 [5] 0:45.50 [5] 0:34.45 [5] 0:23.34 [4] 0:34.45 +4 Ryan Wiggins 600m Overall (0:08.43) (0:11.50) (0:11.29) (0:11.05) (0:11.11) (0:11.41) 5 4 LAST CHANCE SALOON 8 67.0 0:08.54 1:16.74 [5] 1:08.20 [6] 0:56.57 [7] 0:45.20 [7] 0:34.14 [7] 0:23.21 [7] 0:34.14	1	9	LIVING FREE	4	66.1	0:08.24	1:16.33 [1]	1:08.09 [4]	0:56.87 [3]	0:45.50 [3]	0:34.26 [3]	0:22.98 [3]	0:34.26	
Jon Grisedale 800m Overall (0:08.61) (0:11.49) (0:11.22) (0:11.03) (0:11.05) (0:11.05) (0:11.35) 3 10 FAMOUS PEDRILLE 9 66.7 0:08.10 1:16.67 [3] 1:08.57 [1] 0:57.37 [1] 0:46.09 [1] 0:35.15 [1] 0:23.74 [1] 0:35.15 -1 0:46.09 [1] 0:35.15 [1] 0:23.74 [1] 0:35.15 -1 0:46.09 [1] 0:35.15 [1] 0:23.74 [1] 0:35.15 -1 0:46.09 [1] 0:35.15 [1] 0:23.74 [1] 0:35.15 -1 0:46.09 [1] 0:35.15 [1] 0:23.74 [1] 0:35.15 [1] 0:34.45			Jace McMurray		1000m	Overall	(0:08.24)	(0:11.22)	(0:11.37)	(0:11.24)	(0:11.28)	(0:11.20)		
3 10 FAMOUS PEDRILLE 9 66.7 0:08.10 1:16.67 [3] 1:08.57 [1] 0:57.37 [1] 0:46.09 [1] 0:35.15 [1] 0:23.74 [1] 0:35.15 -1 Micheal Hellyer 800m Overall (0:08.10) (0:11.20) (0:11.28) (0:10.94) (0:11.41) (0:11.53) 4 6 BOW 6 67.1 0:08.43 1:16.72 [4] 1:08.29 [5] 0:56.79 [5] 0:45.50 [5] 0:34.45 [5] 0:23.34 [4] 0:34.45 +4 Ryan Wiggins 600m Overall (0:08.43) (0:11.50) (0:11.29) (0:11.05) (0:11.11) (0:11.41) 5 4 LAST CHANCE SALOON 8 67.0 0:08.54 1:16.74 [5] 1:08.20 [6] 0:56.53 [7] 0:45.20 [7] 0:34.14 [7] 0:23.21 [7] 0:34.14 +1 Boris Thornton 600m Overall (0:08.54) (0:11.67) (0:11.33) (0:11.06) (0:10.93) (0:11.14) 6 1 MASTER SHOWMAN 11 66.3 0:08.16 1:16.74 [6] 1:08.58 [2] 0:57.19 [4] 0:45.78 [4] 0:34.48 [4] 0:23.30 [6] 0:34.48 +1 Shania Willis 600m Overall (0:08.16) (0:11.39) (0:11.41) (0:11.30) (0:11.18) (0:11.39) 7 13 GENERAL BARCA 2 64.4 0:08.83 1:18.25 [7] 1:09.42 [8] 0:57.87 [8] 0:46.42 [8] 0:35.05 [8] 0:23.60 [8] 0:35.05 -1 Nathan Thomas 800m Overall (0:08.83) (0:11.55) (0:11.45) (0:11.37) (0:11.45) (0:11.42) 8 3 RACKETEERING 7 64.9 0:08.90 1:18.38 [8] 1:09.48 [9] 0:57.79 [9] 0:46.44 [9] 0:35.03 [9] 0:23.49 [9] 0:35.03 +3 Jason Taylor 1000m Overall (0:08.90) (0:11.69) (0:11.35) (0:11.41) (0:11.54) (0:11.67) (0:11.67)	2	11	POWDER MAN	5	67.0	0:08.61	1:16.55 [2]	1:07.94 [7]	0:56.45 [6]	0:45.23 [6]	0:34.20 [6]	0:23.15 [5]	0:34.20	-7
Micheal Hellyer 800m Overall (0:08.10) (0:11.20) (0:11.28) (0:10.94) (0:11.41) (0:11.53) (0:11.53) (0:11.41) (0:11.53) (0:11.41) (0:11.53) (0:11.41) (0:11.53) (0:11.41) (0:11.53) (0:11.41) (0:11.53) (0:11.41) (0:11.42) (0:11.42) (0:11.42) (0:11.42) (0:11.42) (0:11.42) (0:11.42) (0:11.42) (0:11.42) (0:11.42) (0:11.42) (0:11.42) (0:11.44) (0:11			Jon Grisedale		800m	Overall	(0:08.61)	(0:11.49)	(0:11.22)	(0:11.03)	(0:11.05)	(0:11.35)		
4 6 BOW 6 67.1 0:08.43 1:16.72 [4] 1:08.29 [5] 0:56.79 [5] 0:45.50 [5] 0:34.45 [5] 0:23.34 [4] 0:34.45 +4 Ryan Wiggins 600m Overall (0:08.43) (0:11.50) (0:11.29) (0:11.05) (0:11.11) (0:11.41) (0:11.41) 5 4 LAST CHANCE SALOON 8 67.0 0:08.54 1:16.74 [5] 1:08.20 [6] 0:56.53 [7] 0:45.20 [7] 0:34.14 [7] 0:23.21 [7] 0:34.14 +1 Boris Thornton 600m Overall (0:08.54) (0:11.67) (0:11.33) (0:11.06) (0:11.09) (0:11.14) 6 1 MASTER SHOWMAN 11 66.3 0:08.16 1:16.74 [6] 1:08.58 [2] 0:57.19 [4] 0:45.78 [4] 0:33.48 [4] 0:23.30 [6] 0:34.48 +1 Shania Willis 600m Overall (0:08.16) (0:11.39) (0:11.41) (0:11.13) (0:11.18) (0:11.18) 0:34.48 [4] 0:23.30 [6] 0:34.48 +1 7 13 GENERAL BARCA 2 64.4 0:08.83 1:18.25 [7]	3	10	FAMOUS PEDRILLE	9	66.7	0:08.10	1:16.67 [3]	1:08.57 [1]	0:57.37 [1]	0:46.09 [1]	0:35.15 [1]	0:23.74 [1]	0:35.15	-1
Ryan Wiggins 600m Overall (0:08.43) (0:11.50) (0:11.29) (0:11.05) (0:11.11) (0:11.41) 5 4 LAST CHANCE SALOON 8 67.0 0:08.54 1:16.74 [5] 1:08.20 [6] 0:56.53 [7] 0:45.20 [7] 0:34.14 [7] 0:23.21 [7] 0:34.14 +1 Boris Thornton 600m Overall (0:08.54) (0:11.67) (0:11.33) (0:11.06) (0:10.93) (0:11.14) 6 1 MASTER SHOWMAN 11 66.3 0:08.16 1:16.74 [6] 1:08.58 [2] 0:57.19 [4] 0:45.78 [4] 0:34.48 [4] 0:23.30 [6] 0:34.48 +1 Shania Willis 600m Overall (0:08.16) (0:11.39) (0:11.41) (0:11.30) (0:11.18) (0:11.39) 0:34.48 [4] 0:23.30 [6] 0:34.48 +1 7 13 GENERAL BARCA 2 64.4 0:08.83 1:18.25 [7] 1:09.42 [8] 0:57.87 [8] 0:46.42 [8] 0:35.05 [8] 0:23.60 [8] 0:35.03 -1 Nathan Thomas <th></th> <th></th> <th>Micheal Hellyer</th> <th></th> <th>800m</th> <th>Overall</th> <th>(0:08.10)</th> <th>(0:11.20)</th> <th>(0:11.28)</th> <th>(0:10.94)</th> <th>(0:11.41)</th> <th>(0:11.53)</th> <th></th> <th></th>			Micheal Hellyer		800m	Overall	(0:08.10)	(0:11.20)	(0:11.28)	(0:10.94)	(0:11.41)	(0:11.53)		
5 4 LAST CHANCE SALOON 8 67.0 0:08.54 1:16.74 [5] 1:08.20 [6] 0:56.53 [7] 0:45.20 [7] 0:34.14 [7] 0:23.21 [7] 0:34.14 +1 Boris Thornton 600m Overall (0:08.54) (0:11.67) (0:11.33) (0:11.06) (0:10.93) (0:11.14) 6 1 MASTER SHOWMAN 11 66.3 0:08.16 1:16.74 [6] 1:08.58 [2] 0:57.19 [4] 0:45.78 [4] 0:34.48 [4] 0:23.30 [6] 0:34.48 +1 Shania Willis 600m Overall (0:08.16) (0:11.39) (0:11.41) (0:11.30) (0:11.18) (0:11.39) 7 13 GENERAL BARCA 2 64.4 0:08.83 1:18.25 [7] 1:09.42 [8] 0:57.87 [8] 0:46.42 [8] 0:35.05 [8] 0:23.60 [8] 0:35.05 -1 Nathan Thomas 800m Overall (0:08.83) (0:11.55) (0:11.45) (0:11.37) (0:11.45) (0:11.42) 8 3 RACKETEERING 7 64.9 0:08.90 </th <th>4</th> <th>6</th> <th>BOW</th> <th>6</th> <th>67.1</th> <th>0:08.43</th> <th>1:16.72 [4]</th> <th>1:08.29 [5]</th> <th>0:56.79 [5]</th> <th>0:45.50 [5]</th> <th>0:34.45 [5]</th> <th>0:23.34 [4]</th> <th>0:34.45</th> <th>+4</th>	4	6	BOW	6	67.1	0:08.43	1:16.72 [4]	1:08.29 [5]	0:56.79 [5]	0:45.50 [5]	0:34.45 [5]	0:23.34 [4]	0:34.45	+4
Boris Thornton G00m Overall (0:08.54) (0:11.67) (0:11.33) (0:11.06) (0:10.93) (0:11.14)			Ryan Wiggins		600m	Overall	(0:08.43)	(0:11.50)	(0:11.29)	(0:11.05)	(0:11.11)	(0:11.41)		
6 1 MASTER SHOWMAN 11 66.3 0:08.16 1:16.74 [6] 1:08.58 [2] 0:57.19 [4] 0:45.78 [4] 0:34.48 [4] 0:23.30 [6] 0:34.48 +1 Shania Willis 600m Overall (0:08.16) (0:11.39) (0:11.41) (0:11.30) (0:11.18) (0:11.39) 7 13 GENERAL BARCA 2 64.4 0:08.83 1:18.25 [7] 1:09.42 [8] 0:57.87 [8] 0:46.42 [8] 0:35.05 [8] 0:23.60 [8] 0:35.05 -1 Nathan Thomas 800m Overall (0:08.83) (0:11.55) (0:11.45) (0:11.37) (0:11.45) (0:11.42) 8 3 RACKETEERING 7 64.9 0:08.90 1:18.38 [8] 1:09.48 [9] 0:57.79 [9] 0:46.44 [9] 0:35.03 [9] 0:23.49 [9] 0:35.03 +3 Jason Taylor 1000m Overall (0:08.90) (0:11.69) (0:11.35) (0:11.41) (0:11.54) (0:11.67) 9 5 ANDY 12 66.3 0:08.18 1:18.51 [9] 1:10.33 [3] 0:59.20 [2] 0:47.88 [2] 0:36.71 [2] 0:25.25 [2] 0:36.71 +0	5	4	LAST CHANCE SALOON	8	67.0	0:08.54	1:16.74 [5]	1:08.20 [6]	0:56.53 [7]	0:45.20 [7]	0:34.14 [7]	0:23.21 [7]	0:34.14	+1
Shania Willis 600m Overall (0:08.16) (0:11.39) (0:11.41) (0:11.30) (0:11.18) (0:11.39) 7 13 GENERAL BARCA 2 64.4 0:08.83 1:18.25 [7] 1:09.42 [8] 0:57.87 [8] 0:46.42 [8] 0:35.05 [8] 0:23.60 [8] 0:35.05 1 Nathan Thomas 800m Overall (0:08.83) (0:11.55) (0:11.45) (0:11.37) (0:11.45) (0:11.42) 8 3 RACKETEERING 7 64.9 0:08.90 1:18.38 [8] 1:09.48 [9] 0:57.79 [9] 0:46.44 [9] 0:35.03 [9] 0:23.49 [9] 0:35.03 +3 Jason Taylor 1000m Overall (0:08.90) (0:11.69) (0:11.35) (0:11.41) (0:11.54) (0:11.57) 9 5 ANDY 12 66.3 0:08.18 1:18.51 [9] 1:10.33 [3] 0:59.20 [2] 0:47.88 [2] 0:36.71 [2] 0:25.25 [2] 0:36.71 +0			Boris Thornton		600m	Overall	(0:08.54)	(0:11.67)	(0:11.33)	(0:11.06)	(0:10.93)	(0:11.14)		
7 13 GENERAL BARCA 2 64.4 0:08.83 1:18.25 [7] 1:09.42 [8] 0:57.87 [8] 0:46.42 [8] 0:35.05 [8] 0:23.60 [8] 0:35.05 -1 Nathan Thomas 800m Overall (0:08.83) (0:11.55) (0:11.45) (0:11.37) (0:11.45) (0:11.42) 8 3 RACKETEERING 7 64.9 0:08.90 1:18.38 [8] 1:09.48 [9] 0:57.79 [9] 0:46.44 [9] 0:35.03 [9] 0:23.49 [9] 0:35.03 +3 Jason Taylor 1000m Overall (0:08.90) (0:11.69) (0:11.35) (0:11.41) (0:11.54) (0:11.67) 9 5 ANDY 12 66.3 0:08.18 1:18.51 [9] 1:10.33 [3] 0:59.20 [2] 0:47.88 [2] 0:36.71 [2] 0:25.25 [2] 0:36.71 +0	6	1	MASTER SHOWMAN	11	66.3	0:08.16	1:16.74 [6]	1:08.58 [2]	0:57.19 [4]	0:45.78 [4]	0:34.48 [4]	0:23.30 [6]	0:34.48	+1
Nathan Thomas 800m Overall (0:08.83) (0:11.55) (0:11.45) (0:11.37) (0:11.45) (0:11.42) 8 3 RACKETEERING Jason Taylor 7 64.9 0:08.90 1:18.38 [8] 1:09.48 [9] 0:57.79 [9] 0:46.44 [9] 0:35.03 [9] 0:23.49 [9] 0:35.03 +3 Jason Taylor 1000m Overall (0:08.90) (0:11.69) (0:11.35) (0:11.41) (0:11.54) (0:11.67) 9 5 ANDY 12 66.3 0:08.18 1:18.51 [9] 1:10.33 [3] 0:59.20 [2] 0:47.88 [2] 0:36.71 [2] 0:25.25 [2] 0:36.71 +0			Shania Willis		600m	Overall	(0:08.16)	(0:11.39)	(0:11.41)	(0:11.30)	(0:11.18)	(0:11.39)		
8 3 RACKETEERING Jason Taylor 1000m Overall O	7	13	GENERAL BARCA	2	64.4	0:08.83	1:18.25 [7]	1:09.42 [8]	0:57.87 [8]	0:46.42 [8]	0:35.05 [8]	0:23.60 [8]	0:35.05	-1
Jason Taylor 1000m Overall (0:08.90) (0:11.69) (0:11.35) (0:11.41) (0:11.54) (0:11.67) 9 5 ANDY 12 66.3 0:08.18 1:18.51 [9] 1:10.33 [3] 0:59.20 [2] 0:47.88 [2] 0:36.71 [2] 0:25.25 [2] 0:36.71 +0			Nathan Thomas		800m	Overall	(0:08.83)	(0:11.55)	(0:11.45)	(0:11.37)	(0:11.45)	(0:11.42)		
9 5 ANDY 12 66.3 0:08.18 1:18.51 [9] 1:10.33 [3] 0:59.20 [2] 0:47.88 [2] 0:36.71 [2] 0:25.25 [2] 0:36.71 +0	8	3	RACKETEERING	7	64.9	0:08.90	1:18.38 [8]	1:09.48 [9]	0:57.79 [9]	0:46.44 [9]	0:35.03 [9]	0:23.49 [9]	0:35.03	+3
			Jason Taylor		1000m	Overall	(0:08.90)	(0:11.69)	(0:11.35)	(0:11.41)	(0:11.54)	(0:11.67)		
Anthony Allen 800m Overall (0:08.18) (0:11.13) (0:11.32) (0:11.17) (0:11.46) (0:11.92)	9	5	ANDY	12	66.3	0:08.18	1:18.51 [9]	1:10.33 [3]	0:59.20 [2]	0:47.88 [2]	0:36.71 [2]	0:25.25 [2]	0:36.71	+0
			Anthony Allen		800m	Overall	(0:08.18)	(0:11.13)	(0:11.32)	(0:11.17)	(0:11.46)	(0:11.92)		

Scratched: Lady Wardell (#8), Corfe Castle (#2), Data Patch (#7), Orphan's Trust (#12)

Report Created: Sat 5 October 2024 18:04 GMT+10 (Note: Timing is based on position data)

[] Ranking at each section and finish .:-..- No data available at this section

NA No data available

SCN Saddle cloth number
DNF Did not finish
DNT Did not track





Race 7: Stronger First Foals Class 5 Handicap - 1300m



05 October 2024 - 17:47

Track Rating: Soft 5, Weather: Fine, Rail Position: +2m 900m-W/Post, True Remainder

Section 200m Last 600m 0:11.87 **Field Times** 0:34.81 (0:11.87)Rank TAB Horse/Jockey Barrier Top Speed **Distance Fastest** Margin [km/h] Section Travelled [m] 0:11.78 [2] 9 LIVING FREE 4 66.1 0:08.24 1:16.33 0:34.26 Jace McMurray 1000m (0:11.78)Overall 1.3L 0:34.20 -7 2 11 POWDER MAN 67.0 0:08.61 0:11.80 [4] 5 Jon Grisedale 800m (0:11.80)Overall 1.8L 0:35.15 66.7 0:08.10 0:12.21 [1] 10 FAMOUS PEDRILLE -1 Micheal Hellyer 800m Overall (0:12.21) 67.1 0:08.43 0:11.93 [5] 2L 0:34.45 +4 BOW 6 Ryan Wiggins 600m Overall (0:11.93)0:12.07 [3] 2.1L 0:34.14 67.0 0:08.54 +1 4 LAST CHANCE SALOON 8 **Boris Thornton** 600m (0:12.07)Overall 2.2L 66.3 0:08.16 0:11.91 [6] 0:34.48 +1 1 MASTER SHOWMAN 6 11 Shania Willis 600m Overall (0:11.91)11L 64.4 0:08.83 0:12.18 [8] 0:35.05 -1 13 GENERAL BARCA 2 Nathan Thomas 800m Overall (0:12.18)64.9 0:08.90 0:11.82 [9] 11.8L 0:35.03 +3 **RACKETEERING** 7 1000m (0:11.82)Jason Taylor Overall 0:13.33 [7] 12.6L 0:36.71 +0 5 ANDY 66.3 0:08.18 12

Scratched: Lady Wardell (#8), Corfe Castle (#2), Data Patch (#7), Orphan's Trust (#12)

800m

Overall

Report Created: Sat 5 October 2024 18:04 GMT+10 (Note: Timing is based on position data)

[] Ranking at each section and finish .:-..- No data available at this section

No data available

NA

Anthony Allen

SCN Saddle cloth number
DNF Did not finish
DNT Did not track

(0:13.33)





Horse/Jockey Name Living Free Final Rank 1 Fastest Section Time (Section) Top Speed [km/h] (Section) Race State Living Free 6.1 (Overall) Finished



Aquis Park Gold Coast QLD Professional

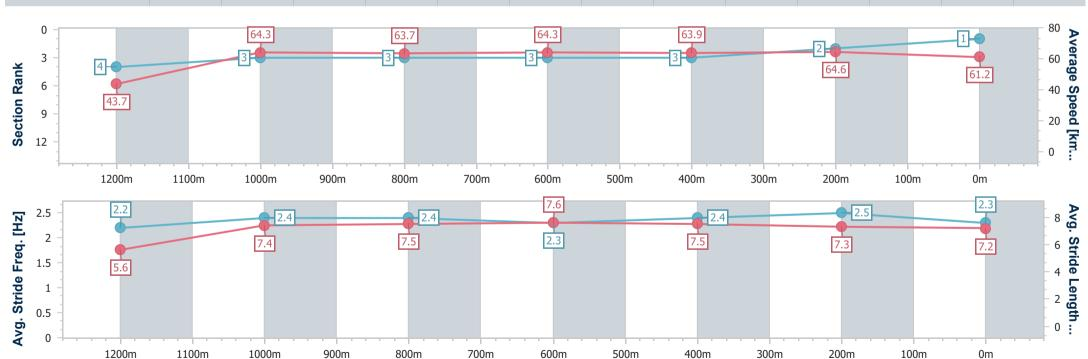
Race 7: Stronger First Foals Class 5 Handicap - 1300m



05 October 2024 - 17:47

Track Rating: Soft 5, Weather: Fine, Rail Position: +2m 900m-W/Post, True Remainder

Section	Overall	1200m	1000m	800m	600m	400m	200m
Section Times	1:16.33 [1] (0:08.24)	1:08.09 [4] (0:11.22)	0:56.87 [3] (0:11.37)	0:45.50 [3] (0:11.24)	0:34.26 [3] (0:11.28)	0:22.98 [3] (0:11.20)	0:11.78 [2] (0:11.78)
Average Speed [km/h]	43.7	64.3	63.7	64.3	63.9	64.6	61.2
Top Speed [km/h]	58.8	65.5	66.1	65.6	65.6	65.6	63.9
Avg. Dist. to Rail [m]	2.8	1.7	1.4	1.4	0.8	3.1	5.1
Avg. Stride Freq. [Hz]	2.2	2.4	2.4	2.3	2.4	2.5	2.3
Avg. Stride Length [m]	5.6	7.4	7.5	7.6	7.5	7.3	7.2



Report Created: Sat 5 October 2024 18:04 GMT+10

[] Ranking at each section and finish

-:--- No data available at this section

NA No data available



Page 3/11



Horse/Jockey Name	Powder Man
Final Rank	2
Fastest Section Time (Section)	0:08.61 (Overall)
Top Speed [km/h] (Section)	67.0 (800m)
Race State	Finished



Race 7: Stronger First Foals Class 5 Handicap - 1300m



05 October 2024 - 17:47

Track Rating: Soft 5, Weather: Fine, Rail Position: +2m 900m-W/Post, True Remainder

300m

200m

Section Section Times	Overall 1:16.55 [2] (0:08.61)	1200m 1:07.94 [7] (0:11.49)	1000m 0:56.45 [6] (0:11.22)	800m 0:45.23 [6] (0:11.03)	600m 0:34.20 [6] (0:11.05)	400m 0:23.15 [5] (0:11.35)	200m 0:11.80 [4] (0:11.80)						
Average Speed [km/h]	41.8	62.7	64.2	65.2	64.5	63.4	60.9						
Top Speed [km/h]	59.3	64.4	65.8	67.0	65.6	64.8	63.1						
Avg. Dist. to Rail [m]	2.9	0.8	0.4	0.5	1.4	0.6	1.6						
Avg. Stride Freq. [Hz]	2.1	2.3	2.3	2.4	2.4	2.4	2.3						
Avg. Stride Length [m]	5.6	7.4	7.6	7.7	7.6	7.4	7.3						
0 3 41.8 6 7 12 9 12 9 12 9 12 9 12 9 12 9 12 9 12		62.7		64.2		65.2		5		63.4		60.9	80 Average Speed [km
1200m	1100m	1000m	900m	800m	700m	600m	500m	400m	300m	200m	100m	0m	
2.5 2.1 2.1 2.1 2.1 2.1 2.1 2.1 2.1 2.1 2.1		7.4		7.6		7.7		7.6		7.4		7.3	Avg. Stride Length

600m

500m

400m

Report Created: Sat 5 October 2024 18:04 GMT+10

1100m

1000m

800m

900m

700m

[] Ranking at each section and finish

-:--- No data available at this section

1200m

NA No data available



0m



Horse/Jockey Name Famous Pedrille Final Rank 3 Fastest Section Time (Section) 0:08.10 (Overall) Top Speed [km/h] (Section) 66.7 (800m) Race State Finished



Aquis Park Gold Coast QLD Professional

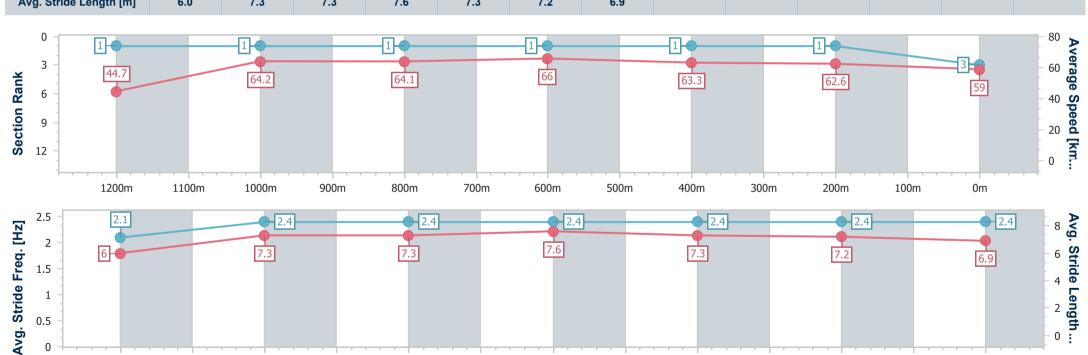
Race 7: Stronger First Foals Class 5 Handicap - 1300m



05 October 2024 - 17:47

Track Rating: Soft 5, Weather: Fine, Rail Position: +2m 900m-W/Post, True Remainder

0 41	0	4000	4000	000	000	400	000			
Section	Overall	1200m	1000m	800m	600m	400m	200m			
Section Times	1:16.67 [3] (0:08.10)	1:08.57 [1] (0:11.20)	0:57.37 [1] (0:11.28)	0:46.09 [1] (0:10.94)	0:35.15 [1] (0:11.41)	0:23.74 [1] (0:11.53)	0:12.21 [1] (0:12.21)			
Average Speed [km/h]	44.7	64.2	64.1	66.0	63.3	62.6	59.0			
Top Speed [km/h]	61.5	65.4	65.6	66.7	65.5	63.4	61.2			
Avg. Dist. to Rail [m]	7.0	1.7	0.6	0.8	1.0	1.9	3.6			
Avg. Stride Freq. [Hz]	2.1	2.4	2.4	2.4	2.4	2.4	2.4			
Avg. Stride Length [m]	6.0	7.3	7.3	7.6	7.3	7.2	6.9			
0 -										



600m

500m

400m

300m

200m

Report Created: Sat 5 October 2024 18:04 GMT+10

1100m

1000m

900m

800m

700m

Page 5/11

[] Ranking at each section and finish

-:--- No data available at this section **NA** No data available

1200m



0m



Horse/Jockey Name	Bow
Final Rank	4
Fastest Section Time (Section)	0:08.43 (Overall)
Top Speed [km/h] (Section)	67.1 (600m)
Race State	Finished



500m

400m

300m

200m

Aquis Park Gold Coast QLD Professional

Race 7: Stronger First Foals Class 5 Handicap - 1300m



05 October 2024 - 17:47

Track Rating: Soft 5, Weather: Fine, Rail Position: +2m 900m-W/Post, True Remainder

Section	Overall	1200m	1000m	800m	600m	400m	200m						
Section Times	1:16.72 [4] (0:08.43)	1:08.29 [5] (0:11.50)	0:56.79 [5] (0:11.29)	0:45.50 [5] (0:11.05)	0:34.45 [5] (0:11.11)	0:23.34 [4] (0:11.41)	0:11.93 [5] (0:11.93)						
verage Speed [km/h]	42.5	62.8	64.3	65.8	65.7	63.6	60.4						
Top Speed [km/h]	59.7	64.7	65.1	66.5	67.1	64.7	62.8						
vg. Dist. to Rail [m]	4.0	2.1	1.6	2.3	3.2	6.1	6.4						
vg. Stride Freq. [Hz]	2.1	2.3	2.3	2.3	2.4	2.4	2.3						
/g. Stride Length [m]	5.7	7.7	7.7	7.9	7.7	7.4	7.2						
3 - 6 - 9 - 12 -		5		5		5		4		5		4	- 60 - 40 - 20 - 0
1200m	1100m	1000m	900m	800m	700m	600m	500m	400m	300m	200m	100m	0m	
2.5 - 2.1 2 - 1.5 - 5.7 1 - 0.5 -		7.7		7.7		7.9		7.7		7.4		7.2	- 8 - 6 - 4 - 2

600m

Report Created: Sat 5 October 2024 18:04 GMT+10

1100m

1000m

800m

900m

700m

[] Ranking at each section and finish

-:--- No data available at this section

1200m

NA No data available



0m



Horse/Jockey Name	Last Chance Saloon
Final Rank	5
Fastest Section Time (Section)	0:08.54 (Overall)
Top Speed [km/h] (Section)	67.0 (600m)
Race State	Finished



Race 7: Stronger First Foals Class 5 Handicap - 1300m



05 October 2024 - 17:47

Track Rating: Soft 5, Weather: Fine, Rail Position: +2m 900m-W/Post, True Remainder

300m

200m

										,			
Section	Overall	1200m	1000m	800m	600m	400m	200m						
Section Times	1:16.74 [5] (0:08.54)	1:08.20 [6] (0:11.67)	0:56.53 [7] (0:11.33)	0:45.20 [7] (0:11.06)	0:34.14 [7] (0:10.93)	0:23.21 [7] (0:11.14)	0:12.07 [3] (0:12.07)						
Average Speed [km/h]	42.0	61.8	64.1	65.5	66.4	65.0	59.5						
Top Speed [km/h]	57.4	64.8	65.5	66.5	67.0	66.3	62.8						
Avg. Dist. to Rail [m]	5.4	2.2	1.5	2.0	1.4	3.8	5.0						
Avg. Stride Freq. [Hz]	2.1	2.4	2.4	2.4	2.5	2.5	2.4						
vg. Stride Length [m]	5.6	7.2	7.4	7.5	7.5	7.2	6.9						
3 - 6 - 42 - 42 - 1200m	1100m	7 7	900m	7 7 800m	700m	65.5 7	500m	66.4 7	300m	200m	100m	59.5 5	- 80 - 60 - 40 - 20
1.5 - 1.5 - 5.6 1 - 0.5 - 0	Troom	7.2		7.4		7.5		7.5	300111	7.2		6.9	- 8 - 6 - 4 - 2 - 0

600m

500m

400m

800m

900m

700m

Report Created: Sat 5 October 2024 18:04 GMT+10

1100m

1000m

[] Ranking at each section and finish

-:--- No data available at this section

1200m

NA No data available



100m



Horse/Jockey Name	Master Showman
Final Rank	6
Fastest Section Time (Section)	0:08.16 (Overall)
Top Speed [km/h] (Section)	66.3 (600m)
Race State	Finished



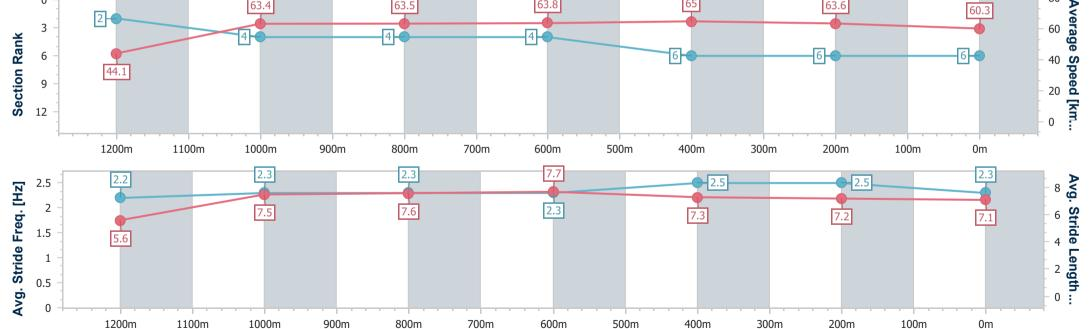
Race 7: Stronger First Foals Class 5 Handicap - 1300m



05 October 2024 - 17:47

Track Rating: Soft 5, Weather: Fine, Rail Position: +2m 900m-W/Post, True Remainder

Section	Overall	1200m	1000m	800m	600m	400m	200m			
Section Times	1:16.74 [6] (0:08.16)	1:08.58 [2] (0:11.39)	0:57.19 [4] (0:11.41)	0:45.78 [4] (0:11.30)	0:34.48 [4] (0:11.18)	0:23.30 [6] (0:11.39)	0:11.91 [6] (0:11.91)			
Average Speed [km/h]	44.1	63.4	63.5	63.8	65.0	63.6	60.3			
Top Speed [km/h]	59.7	65.1	65.3	65.2	66.3	64.5	62.2			
Avg. Dist. to Rail [m]	7.7	2.9	1.3	1.0	1.4	4.1	4.9			
Avg. Stride Freq. [Hz]	2.2	2.3	2.3	2.3	2.5	2.5	2.3			
Avg. Stride Length [m]	5.6	7.5	7.6	7.7	7.3	7.2	7.1			



Report Created: Sat 5 October 2024 18:04 GMT+10

[] Ranking at each section and finish

-:--- No data available at this section

NA No data available



Page 8/11



Horse/Jockey Name	General Barca
Final Rank	7
Fastest Section Time (Section)	0:08.83 (Overall)
Top Speed [km/h] (Section)	64.4 (800m)
Race State	Finished



Race 7: Stronger First Foals Class 5 Handicap - 1300m



05 October 2024 - 17:47

Track Rating: Soft 5, Weather: Fine, Rail Position: +2m 900m-W/Post, True Remainder

									VV/PO	st, True Remaind	iei		
Section	Overall	1200m	1000m	800m	600m	400m	200m						
Section Times	1:18.25 [7] (0:08.83)	1:09.42 [8] (0:11.55)	0:57.87 [8] (0:11.45)	0:46.42 [8] (0:11.37)	0:35.05 [8] (0:11.45)	0:23.60 [8] (0:11.42)	0:12.18 [8] (0:12.18)						
Average Speed [km/h]	40.9	62.4	63.2	63.6	62.9	63.1	59.2						
Top Speed [km/h]	59.5	63.2	64.1	64.4	63.4	64.2	62.8						
Avg. Dist. to Rail [m]	1.7	1.4	1.1	1.3	0.5	3.2	6.1						
vg. Stride Freq. [Hz]	2.0	2.4	2.4	2.4	2.4	2.5	2.4						
vg. Stride Length [m]	5.6	7.1	7.1	7.3	7.2	7.1	6.9						
0 3 6 9 12		62.4		63.2		63.6		62.9		63.1		59.2	Average Speed [km
1200m 2.5 2 1.5 0.5 0	1100m	1000m	900m	800m	700m	600m	500m	400m	300m	200m 2.5 7.1	100m	0m	Avg. Stride Length 8 6 4 2 0
0	1100m	1000m	900m	800m	700m	600m	500m	400m	300m	200m	100m	0m	

Report Created: Sat 5 October 2024 18:04 GMT+10

[] Ranking at each section and finish

-:--- No data available at this section





Horse/Jockey Name	Racketeering
Final Rank	8
Fastest Section Time (Section)	0:08.90 (Overall)
Top Speed [km/h] (Section)	64.9 (1000m)
Race State	Finished



Race 7: Stronger First Foals Class 5 Handicap - 1300m



05 October 2024 - 17:47

Track Rating: Soft 5, Weather: Fine, Rail Position: +2m 900m-W/Post, True Remainder

Section	Overall	1200m	1000m	800m	600m	400m	200m						
Section Times	1:18.38 [8] (0:08.90)	1:09.48 [9] (0:11.69)	0:57.79 [9] (0:11.35)	0:46.44 [9] (0:11.41)	0:35.03 [9] (0:11.54)	0:23.49 [9] (0:11.67)	0:11.82 [9] (0:11.82)						
verage Speed [km/h]	40.4	61.7	64.2	63.6	62.9	61.9	61.1						
Top Speed [km/h]	58.5	63.6	64.9	64.3	64.3	62.9	63.0						
Avg. Dist. to Rail [m]	4.5	1.8	2.1	2.0	1.5	3.6	6.1						
vg. Stride Freq. [Hz]	2.0	2.4	2.4	2.4	2.4	2.4	2.4						
vg. Stride Length [m]	5.7	7.3	7.4	7.4	7.4	7.2	7.2						
0 3 - 6 - 9 - 12 -		9		9		9		9		9		61.1	60 Speed [km
1200m	1100m	1000m	900m	800m	700m	600m	500m	400m	300m	200m	100m	0m	
2.5 - 2 - 2 - 2 - 1.5 - 5.7 1 - 0.5 - 0		7.3		7.4		7.4		7.4		7.2		7.2	8 6 6 4 2 2 0

600m

500m

400m

300m

200m

Report Created: Sat 5 October 2024 18:04 GMT+10

1100m

1000m

900m

800m

700m

[] Ranking at each section and finish

-:--- No data available at this section

1200m

NA No data available



0m

Page 10/11



Horse/Jockey Name	Andy
Final Rank	9
Fastest Section Time (Section)	0:08.18 (Overall)
Top Speed [km/h] (Section)	66.3 (800m)
Race State	Finished



Race 7: Stronger First Foals Class 5 Handicap - 1300m



05 October 2024 - 17:47

Track Rating: Soft 5, Weather: Fine, Rail Position: +2m 900m-W/Post, True Remainder

Section	Overall	1200m	1000m	800m	600m	400m	200m
Section Times	1:18.51 [9] (0:08.18)	1:10.33 [3] (0:11.13)	0:59.20 [2] (0:11.32)	0:47.88 [2] (0:11.17)	0:36.71 [2] (0:11.46)	0:25.25 [2] (0:11.92)	0:13.33 [7] (0:13.33)
Average Speed [km/h]	43.8	65.0	64.0	64.9	63.2	60.4	54.0
Top Speed [km/h]	63.0	66.2	66.0	66.3	64.0	62.5	58.7
Avg. Dist. to Rail [m]	9.0	3.5	1.2	2.0	0.8	2.4	3.4
Avg. Stride Freq. [Hz]	2.3	2.4	2.4	2.4	2.4	2.4	2.2
Avg. Stride Length [m]	5.4	7.4	7.5	7.5	7.4	7.1	6.8



Report Created: Sat 5 October 2024 18:04 GMT+10

[] Ranking at each section and finish

-:--- No data available at this section





Race 8: Officiating at Aquis Class 2 Handicap - 1200m



05 October 2024 - 18:22

Track Rating: Soft 5, Weather: Fine, Rail Position: +2m 900m-W/Post, True Remainder

Section Field		s				Overall 1:10.04 (0:13.43)	1000m 0:56.61 (0:10.88)	800m 0:45.73 (0:11.22)	600m 0:34.51 (0:11.40)	400m 0:23.11 (0:11.30)	200m 0:11.81 (0:11.81)		Last 600m 0:34.51	
Rank	TA	B Horse/Jockey	Barrier	Top Speed [km/h]	Fastest Section							Margin		Distance Travelled [m]
1	8	HYDROELECTRIC	9	66.8	0:10.99	1:10.04 [1]	0:56.39 [3]	0:45.40 [3]	0:34.09 [3]	0:22.74 [3]	0:11.63 [2]	1:10.04	0:34.09	
		Jace McMurray		1000m	1000m	(0:13.65)	(0:10.99)	(0:11.31)	(0:11.35)	(0:11.11)	(0:11.63)			
2	4	TOWER FLYPASS	3	66.8	0:10.95	1:10.50 [2]	0:57.01 [2]	0:46.06 [2]	0:34.81 [2]	0:23.46 [2]	0:11.97 [3]	2.5L	0:34.81	-2
		Dylan Turner		1000m	1000m	(0:13.49)	(0:10.95)	(0:11.25)	(0:11.35)	(0:11.49)	(0:11.97)			
3	1	BARASSI	10	68.0	0:10.88	1:10.53 [3]	0:57.10 [1]	0:46.22 [1]	0:35.00 [1]	0:23.60 [1]	0:12.30 [1]	2.7L	0:35.00	-5
		Kyle Wilson-Taylor		Overall	1000m	(0:13.43)	(0:10.88)	(0:11.22)	(0:11.40)	(0:11.30)	(0:12.30)			
4	11	WALSH BAY	13	66.9	0:11.04	1:10.55 [4]	0:56.14 [10]	0:45.10 [10]	0:33.91 [10]	0:22.63 [10]	0:11.53 [7]	2.8L	0:33.91	+1
		Ryan Wiggins		800m	1000m	(0:14.41)	(0:11.04)	(0:11.19)	(0:11.28)	(0:11.10)	(0:11.53)			
5	9	NIGHTSTICK	4	66.8	0:11.03	1:10.70 [5]	0:56.64 [7]	0:45.61 [8]	0:34.38 [8]	0:22.95 [9]	0:11.50 [8]	3.6L	0:34.38	-2
		Shania Willis		1000m	1000m	(0:14.06)	(0:11.03)	(0:11.23)	(0:11.43)	(0:11.45)	(0:11.50)			
6	13	INTOXEL	12	67.7	0:10.90	1:10.78 [6]	0:56.78 [6]	0:45.88 [6]	0:34.58 [6]	0:23.23 [5]	0:11.82 [5]	4L	0:34.58	+1
		Jon Grisedale		1000m	1000m	(0:14.00)	(0:10.90)	(0:11.30)	(0:11.35)	(0:11.41)	(0:11.82)			
7	10	COUNT NICHOLAS	11	66.9	0:10.95	1:10.84 [7]	0:56.63 [9]	0:45.68 [9]	0:34.45 [9]	0:23.19 [8]	0:11.88 [6]	4.2L	0:34.45	-1
		Madeleine Wishart		1000m	1000m	(0:14.21)	(0:10.95)	(0:11.23)	(0:11.26)	(0:11.31)	(0:11.88)			
8	14	CHARLES RENNIE	2	67.0	0:10.98	1:10.99 [8]	0:56.89 [8]	0:45.91 [7]	0:34.77 [7]	0:23.38 [7]	0:11.78 [9]	5L	0:34.77	-4
		Jason Taylor		1000m	1000m	(0:14.10)	(0:10.98)	(0:11.14)	(0:11.39)	(0:11.60)	(0:11.78)			
9	3	STENSON WALLMAN	1	66.9	0:11.04	1:11.12 [9]	0:57.27 [4]	0:46.23 [5]	0:35.16 [4]	0:23.76 [4]	0:12.20 [4]	5.5L	0:35.16	-5
		Kirk Matheson		800m	1000m	(0:13.85)	(0:11.04)	(0:11.07)	(0:11.40)	(0:11.56)	(0:12.20)			
10	12	MYGIRLGLADYS	6	67.6	0:10.92	1:11.41 [10]	0:57.52 [5]	0:46.60 [4]	0:35.33 [5]	0:23.81 [6]	0:12.12 [10]	7L	0:35.33	-3
		Corey Bayliss		Overall	1000m	(0:13.89)	(0:10.92)	(0:11.27)	(0:11.52)	(0:11.69)	(0:12.12)			

Scratched: Immortality (#7), Adalie (#5), Kemi Zabi (#2), Shintaro Lass (#15), Zelgaria (#6)

Report Created: Sat 5 October 2024 18:44 GMT+10 (Note: Timing is based on position data)

[] Ranking at each section and finish .:-..- No data available at this section

NA No data available

SCN Saddle cloth number

DNF Did not finishDNT Did not track



Page 1/11



Horse/Jockey Name Final Rank Fastest Section Time (Section) Top Speed [km/h] (Section) Race State Hydroelectric 0:10.99 (1000m) 66.8 (1000m) Finished



Aquis Park Gold Coast QLD Professional

Race 8: Officiating at Aquis Class 2 Handicap - 1200m



05 October 2024 - 18:22

Track Rating: Soft 5, Weather: Fine, Rail Position: +2m 900m-W/Post, True Remainder

Section	Overall	1000m	800m	600m	400m	200m						
Section Times	1:10.04 [1] (0:13.65)	0:56.39 [3] (0:10.99)	0:45.40 [3] (0:11.31)	0:34.09 [3] (0:11.35)	0:22.74 [3] (0:11.11)	0:11.63 [2] (0:11.63)						
Average Speed [km/h]	52.6	66.1	64.4	63.7	65.3	61.7						
Top Speed [km/h]	65.8	66.8	64.8	65.3	66.4	63.8						
Avg. Dist. to Rail [m]	2.9	2.0	2.0	1.6	4.2	5.2						
Avg. Stride Freq. [Hz]	2.2	2.3	2.3	2.3	2.3	2.3						
Avg. Stride Length [m]	6.6	7.9	7.8	7.7	7.6	7.5						
5 - 52.6 10 - 15 - 15 - 15 - 15 - 15 - 15 - 15 -		3	1		3		3		65.3		61.7	60 Average Ope of Inc.
1000m	900m	800	m	700m	600m	500m	400m	300m	200m	100m	0m	
2.5 2.2 2.2 1.5 0.5		7	.9		7.8		7.7		7.6		7.5	8 9 9 9 1 1 1 1 1 1 1 1 1 1 1 1 1 1 1 1

500m

400m

300m

200m

Report Created: Sat 5 October 2024 18:44 GMT+10

900m

800m

700m

600m

[] Ranking at each section and finish

-:--- No data available at this section

1000m

NA No data available



0m



Horse/Jockey Name **Tower Flypass** 2 **Final Rank** 0:10.95 (1000m) **Fastest Section Time (Section)** Top Speed [km/h] (Section) 66.8 (1000m) Race State Finished



Aguis Park Gold Coast QLD Professional

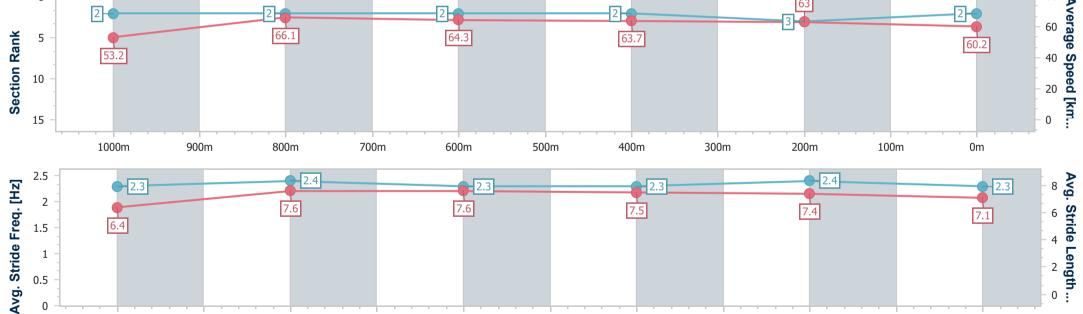
Race 8: Officiating at Aquis Class 2 Handicap - 1200m



05 October 2024 - 18:22

Track Rating: Soft 5, Weather: Fine, Rail Position: +2m 900m-W/Post, True Remainder

Section	Overall	1000m	800m	600m	400m	200m				
Section Times	1:10.50 [2] (0:13.49)	0:57.01 [2] (0:10.95)	0:46.06 [2] (0:11.25)	0:34.81 [2] (0:11.35)	0:23.46 [2] (0:11.49)	0:11.97 [3] (0:11.97)				
Average Speed [km/h]	53.2	66.1	64.3	63.7	63.0	60.2				
Top Speed [km/h]	66.7	66.8	65.7	64.8	64.4	62.0				
Avg. Dist. to Rail [m]	0.7	0.7	1.4	1.0	3.1	2.4				
Avg. Stride Freq. [Hz]	2.3	2.4	2.3	2.3	2.4	2.3				
Avg. Stride Length [m]	6.4	7.6	7.6	7.5	7.4	7.1				
										- 00
0 –								63		_ 80



500m

400m

300m

200m

Report Created: Sat 5 October 2024 18:44 GMT+10

900m

800m

700m

600m

[] Ranking at each section and finish

No data available at this section -0----

1000m

NA No data available

0



0m



Horse/Jockey Name Final Rank Fastest Section Time (Section) Top Speed [km/h] (Section) Race State Barassi 0:10.88 (1000m) 68.0 (Overall) Finished



Aguis Park Gold Coast QLD Professional

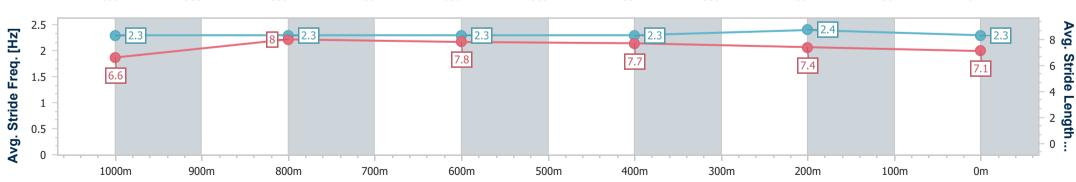
Race 8: Officiating at Aquis Class 2 Handicap - 1200m



05 October 2024 - 18:22

Track Rating: Soft 5, Weather: Fine, Rail Position: +2m 900m-W/Post. True Remainder

									W/PO	st, True Remain	iuer		
Section	Overall	1000m	800m	600m	400m	200m							
Section Times	1:10.53 [3] (0:13.43)	0:57.10 [1] (0:10.88)	0:46.22 [1] (0:11.22)	0:35.00 [1] (0:11.40)	0:23.60 [1] (0:11.30)	0:12.30 [1] (0:12.30)							
Average Speed [km/h]	53.6	66.1	64.3	62.7	63.8	58.7							
Top Speed [km/h]	68.0	67.3	64.8	63.5	64.5	62.4							
Avg. Dist. to Rail [m]	3.7	0.9	0.6	0.4	1.4	2.9							
Avg. Stride Freq. [Hz]	2.3	2.3	2.3	2.3	2.4	2.3							
Avg. Stride Length [m]	6.6	8.0	7.8	7.7	7.4	7.1							
0	900m	66.		700m	64.3 600m	500m	62.7 400m	300		63.8 200m	100m	58.7 Om	Average Speed [km



Report Created: Sat 5 October 2024 18:44 GMT+10

[] Ranking at each section and finish

-:--- No data available at this section





Horse/Jockey Name	Walsh Bay
Final Rank	4
Fastest Section Time (Section)	0:11.04 (1000m)
Top Speed [km/h] (Section)	66.9 (800m)
Race State	Finished



Race 8: Officiating at Aquis Class 2 Handicap - 1200m



05 October 2024 - 18:22

Track Rating: Soft 5, Weather: Fine, Rail Position: +2m 900m-W/Post, True Remainder

Section	Overall	1000m	800m	600m	400m	200m						
Section Times	1:10.55 [4] (0:14.41)	0:56.14 [10] (0:11.04)	0:45.10 [10] (0:11.19)	0:33.91 [10] (0:11.28)	0:22.63 [10] (0:11.10)	0:11.53 [7] (0:11.53)						
Average Speed [km/h]	50.1	65.9	64.8	63.9	65.3	62.6						
Top Speed [km/h]	65.1	66.4	66.9	64.4	66.4	65.3						
Avg. Dist. to Rail [m]	4.7	2.4	2.0	0.6	6.4	7.9						
Avg. Stride Freq. [Hz]	2.3	2.4	2.4	2.4	2.4	2.4						
Avg. Stride Length [m]	6.2	7.6	7.6	7.5	7.4	7.3						
5 - 50.1 10 - 10 - 1000m	900m	65.		700m	600m	500m	63.9 10 400m	300m	7 200m	100m	62.6 0m	- 80 - 60 - 40 - 20
2.5 2 1.5 1 0.5 0		7	.6		7.6		7.5		7.4		7.3	- 8 - 6 - 4 - 2
0		1 1 1 1		1 1 1	1 1 1							

Report Created: Sat 5 October 2024 18:44 GMT+10

[] Ranking at each section and finish

-:--- No data available at this section





Horse/Jockey Name	Nightstick
Final Rank	5
Fastest Section Time (Section)	0:11.03 (1000m)
Top Speed [km/h] (Section)	66.8 (1000m)
Race State	Finished



Race 8: Officiating at Aquis Class 2 Handicap - 1200m



05 October 2024 - 18:22

Track Rating: Soft 5, Weather: Fine, Rail Position: +2m 900m-W/Post, True Remainder

Section	Overall	1000m	800m	600m	400m	200m						
Section Times	1:10.70 [5] (0:14.06)	0:56.64 [7] (0:11.03)	0:45.61 [8] (0:11.23)	0:34.38 [8] (0:11.43)	0:22.95 [9] (0:11.45)	0:11.50 [8] (0:11.50)						
Average Speed [km/h]	51.3	65.8	64.3	63.1	63.0	62.6						
Top Speed [km/h]	65.0	66.8	65.7	64.3	64.5	64.0						
Avg. Dist. to Rail [m]	1.5	1.9	1.4	0.3	0.6	0.2						
Avg. Stride Freq. [Hz]	2.1	2.2	2.2	2.1	2.2	2.2						
Avg. Stride Length [m]	6.8	8.2	8.3	8.2	8.0	7.8						
5 - 7 - 7 - 7 - 7 - 7 - 7 - 7 - 7 - 7 -		8	8		64.3		9	8	63		62.6	- 40 - 20
1000m	900m	800	m	700m	600m	500m	400m	300m 2	00m	100m	0m	
2 - 2.1		8.	2.2		8.3		8.2	8	2.2		7.8	10 8 6 4 2 0

500m

400m

300m

200m

Report Created: Sat 5 October 2024 18:44 GMT+10

900m

800m

700m

600m

[] Ranking at each section and finish

-:--- No data available at this section

1000m

NA No data available



0m



Horse/Jockey Name	Intoxel
Final Rank	6
Fastest Section Time (Section)	0:10.90 (1000m)
Top Speed [km/h] (Section)	67.7 (1000m)
Race State	Finished



Race 8: Officiating at Aquis Class 2 Handicap - 1200m



05 October 2024 - 18:22

Track Rating: Soft 5, Weather: Fine, Rail Position: +2m 900m-W/Post, True Remainder

Section	Overall	1000m	800m	600m	400m	200m						
Section Times	1:10.78 [6] (0:14.00)	0:56.78 [6] (0:10.90)	0:45.88 [6] (0:11.30)	0:34.58 [6] (0:11.35)	0:23.23 [5] (0:11.41)	0:11.82 [5] (0:11.82)						
verage Speed [km/h]	51.4	67.0	64.1	63.7	63.5	60.8						
Top Speed [km/h]	65.2	67.7	66.1	64.7	63.6	63.1			'			
lvg. Dist. to Rail [m]	5.4	3.2	1.8	1.1	3.8	4.2						
vg. Stride Freq. [Hz]	2.2	2.4	2.4	2.4	2.4	2.4						
vg. Stride Length [m]	6.5	7.6	7.6	7.5	7.4	7.2						
5 - 51.4		6			64.1		5		5		60.8	- 60 - 40 - 20 - 0
1000m	900m	800	ım	700m	600m	500m	400m	300m	200m	100m	0m	
2.5 - 2.2 2 - 1.5 - 6.5 1 - 0.5 -		7	.6		7.6		7.5		7.4		7.2	- (

500m

400m

300m

200m

Report Created: Sat 5 October 2024 18:44 GMT+10

900m

800m

700m

600m

[] Ranking at each section and finish

-:--- No data available at this section

1000m

NA No data available



0m



Horse/Jockey Name Count Nicholas Final Rank 7 Fastest Section Time (Section) Top Speed [km/h] (Section) Race State Count Nicholas 6.9 (1000m) Finished

700m

600m

800m



Aquis Park Gold Coast QLD Professional

Race 8: Officiating at Aquis Class 2 Handicap - 1200m



05 October 2024 - 18:22

Track Rating: Soft 5, Weather: Fine, Rail Position: +2m 900m-W/Post, True Remainder

									,			
Section	Overall	1000m	800m	600m	400m	200m						
Section Times	1:10.84 [7] (0:14.21)	0:56.63 [9] (0:10.95)	0:45.68 [9] (0:11.23)	0:34.45 [9] (0:11.26)	0:23.19 [8] (0:11.31)	0:11.88 [6] (0:11.88)		'				
verage Speed [km/h]	50.9	66.0	64.5	64.4	63.9	60.5						
Top Speed [km/h]	66.8	66.9	66.2	65.5	64.6	62.8						
vg. Dist. to Rail [m]	3.4	1.6	0.7	1.2	5.0	5.4						
vg. Stride Freq. [Hz]	2.2	2.3	2.3	2.3	2.4	2.4						
vg. Stride Length [m]	6.5	7.9	8.0	7.7	7.3	7.1						
50.9		9			9		8		63.9		7	80 Average Speed [km
1000m	900m	800	m	700m	600m	500m	400m	300m	200m	100m	0m	
2.5 - 2.2 2 - 1.5 - 6.5 1 - 0.5 - 0		7	9		8 2.3		7.7		7.3		7.1	Avg. Stride Length

500m

400m

300m

200m

Report Created: Sat 5 October 2024 18:44 GMT+10

900m

[] Ranking at each section and finish

-:--- No data available at this section

1000m

NA No data available



0m



Horse/Jockey Name	Charles Rennie
Final Rank	8
Fastest Section Time (Section)	0:10.98 (1000m)
Top Speed [km/h] (Section)	67.0 (1000m)
Race State	Finished



400m

300m

200m

Aguis Park Gold Coast QLD Professional

Race 8: Officiating at Aquis Class 2 Handicap - 1200m



05 October 2024 - 18:22

Track Rating: Soft 5, Weather: Fine, Rail Position: +2m 900m-W/Post, True Remainder

Section	Overall	1000m	800m	600m	400m	200m						
Section Times	1:10.99 [8] (0:14.10)	0:56.89 [8] (0:10.98)	0:45.91 [7] (0:11.14)	0:34.77 [7] (0:11.39)	0:23.38 [7] (0:11.60)	0:11.78 [9] (0:11.78)						
Average Speed [km/h]	51.1	65.7	64.9	63.2	62.1	60.9						
Top Speed [km/h]	65.7	67.0	66.2	63.9	62.7	64.3		'				
Avg. Dist. to Rail [m]	0.6	1.0	0.6	0.5	1.4	1.7						
Avg. Stride Freq. [Hz]	2.2	2.4	2.4	2.3	2.3	2.3						
Avg. Stride Length [m]	6.5	7.6	7.6	7.6	7.5	7.2						
Section Rank 10 - 10 - 151.1		7	.7		7		7		62.1		60.9	Average Speed [km
1000m	900m	800)m	700m	600m	500m	400m	300m	200m	100m	0m	
2.5 - 2.2 2.2		7	.6		7.6		7.6		7.5		7.2	Avg. Stride Length

500m

Report Created: Sat 5 October 2024 18:44 GMT+10

900m

800m

700m

600m

[] Ranking at each section and finish

-:--- No data available at this section

1000m

NA No data available



0m



Horse/Jockey Name	Stenson Wallman
Final Rank	9
Fastest Section Time (Section)	0:11.04 (1000m)
Top Speed [km/h] (Section)	66.9 (800m)
Race State	Finished



Race 8: Officiating at Aquis Class 2 Handicap - 1200m



05 October 2024 - 18:22

Track Rating: Soft 5, Weather: Fine, Rail Position: +2m 900m-W/Post, True Remainder

Section	Overall	1000m	800m	600m	400m	200m						
Section Times	1:11.12 [9] (0:13.85)	0:57.27 [4] (0:11.04)	0:46.23 [5] (0:11.07)	0:35.16 [4] (0:11.40)	0:23.76 [4] (0:11.56)	0:12.20 [4] (0:12.20)						
Average Speed [km/h]	52.1	65.6	64.8	62.8	62.6	59.0						
Top Speed [km/h]	65.7	66.1	66.9	64.0	64.9	61.5						
Avg. Dist. to Rail [m]	0.8	1.0	0.5	1.0	2.2	3.6						
Avg. Stride Freq. [Hz]	2.3	2.5	2.5	2.4	2.4	2.4						
Avg. Stride Length [m]	6.2	7.2	7.3	7.2	7.1	6.9						
Section Rank		5	.6		64.8		62.8		62.6		9	80 Average Speed [km
1000m	900m	800)m	700m	600m	500m	400m	300m	200m	100m	0m	
2.5 - Land Part		7	2.5		7.3		7.2		7.1		6.9	8 6 4 Length 2 0

500m

400m

300m

200m

Report Created: Sat 5 October 2024 18:44 GMT+10

900m

800m

700m

600m

[] Ranking at each section and finish

-:--- No data available at this section

1000m

NA No data available



0m



Horse/Jockey Name	Mygirlgladys
Final Rank	10
Fastest Section Time (Section)	0:10.92 (1000m)
Top Speed [km/h] (Section)	67.6 (Overall)
Race State	Finished



Race 8: Officiating at Aquis Class 2 Handicap - 1200m



05 October 2024 - 18:22

Track Rating: Soft 5, Weather: Fine, Rail Position: +2m 900m-W/Post, True Remainder

Section	Overall	1000m	800m	600m	400m	200m						
Section Times	1:11.41 [10] (0:13.89)	0:57.52 [5] (0:10.92)	0:46.60 [4] (0:11.27)	0:35.33 [5] (0:11.52)	0:23.81 [6] (0:11.69)	0:12.12 [10] (0:12.12)						
Average Speed [km/h]	51.8	66.4	64.0	62.8	61.5	59.3						
Top Speed [km/h]	67.6	67.1	66.6	63.5	62.7	61.9						
Avg. Dist. to Rail [m]	2.4	1.8	0.8	0.5	2.9	4.8						
Avg. Stride Freq. [Hz]	2.3	2.5	2.4	2.4	2.4	2.3						
Avg. Stride Length [m]	6.2	7.5	7.4	7.3	7.2	7.1						
Nection Section Sank 5 - 5 - 5 - 5 - 5 - 5 - 5 - 5 - 5 - 5		4	.4		5		62.8		10		10	- 80 - 60 - 40 - 20 - 0
1000m	900m	800)m	700m	600m	500m	400m	300m	200m	100m	0m	
2.5 2 2 2 3 4 4 4 4 4 4 4 4 4 4 4 4 4 4 4 4		7	2.5		7.4		7.3		7.2		7.1	- 8 6 - 4 - 2 6 - 0

500m

400m

300m

200m

Report Created: Sat 5 October 2024 18:44 GMT+10

900m

800m

700m

600m

[] Ranking at each section and finish

-:--- No data available at this section

1000m

NA No data available



0m