# Albion Park Race 1 Distance 1660m

# Friday, 20 September 2024

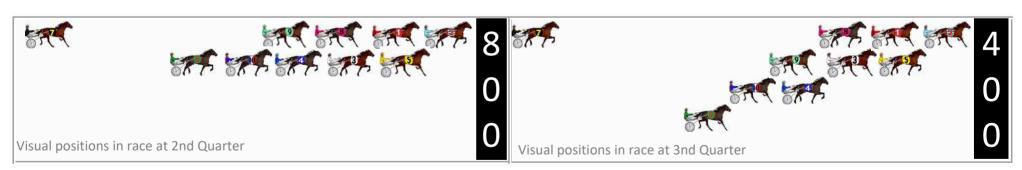
Gross Time: 1:56.60 MileRate: 1:53.00 LeadTime: 3.30s First Qtr: 27.70s Second Qtr: 30.50s Third Qtr: 27.60s Fourth Qtr: 27.50s

DATA TABLE: 800 / 400 Posi's are position from leader and (how wide the horse was at that position)

No	Horse	Plc	Mar	800 Posi	400 Posi	Time	3rd Qtr	4th Qt
5	RAGING SEA	1	0.0m	3.6m (1)	3.6m (1)	1:56.60	27.60s	27.25s
3	MAJOR MICKEY	2	2.0m	7.8m (1)	7.8m (1)	1:56.74	27.60s	27.10s
1	TOMAHAWK BART	3	2.5m	4.2m (0)	4.2m (0)	1:56.78	27.60s	27.38s
2	BUSHY BEACH	4	2.9m	0.0m (0)	0.0m (0)	1:56.81	27.60s	27.70s
9	DRIVE TO THE BEACH	5	4.8m	13.0m (0)	12.4m (1)	1:56.95	27.56s	26.98s
8	LUVBITE	6	6.4m	8.8m (0)	8.4m (0)	1:57.06	27.57s	27.36s
4	MONTGOMERY BURNS	7	6.5m	12.0m (1)	11.4m (2)	1:57.07	27.56s	27.17s
10	OBI ONE	8	6.8m	16.0m (1)	15.6m (2)	1:57.09	27.57s	26.90s
6	IM DESIRABLE	9	7.0m	20.4m (1)	19.2m (3)	1:57.11	27.52s	26.67s
7	THEMIGHTY MIKI	10	57.8m	40.0m (0)	45.0m (0)	2:00.78	27.94s	28.38s

### Finish Position and metres gained









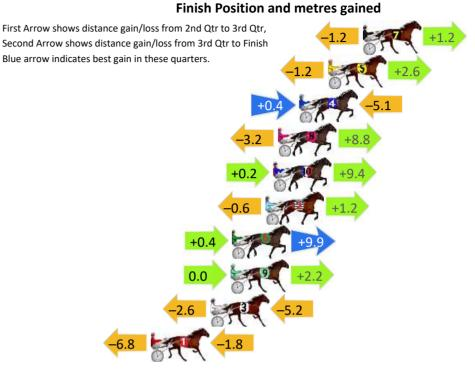
# Albion Park Race 2 Distance 1660m


# Friday, 20 September 2024

Gross Time: 1:56.70 MileRate: 1:53.10 LeadTime: 3.40s First Qtr: 27.30s Second Qtr: 29.40s Third Qtr: 27.80s Fourth Qtr: 28.80s

DATA TABLE: 800 / 400 Posi's are position from leader and (how wide the horse was at that position)

No	Horse	Plc		800 Posi	400 Posi		3rd Qtr	
7	BETTING ORIGIN	1	0.0m	0.0m (1)	1.2m (1)	1:56.70	27.89s	28.71s
5	DANIEL BOOM	2	2.8m	4.2m (1)	5.4m (1)	1:56.91	27.89s	28.61s
4	HAZZA IS WATCHING	3	5.1m	0.4m (0)	0.0m (0)	1:57.09	27.77s	29.17s
8	CHICAGO BART	4	6.8m	12.4m (0)	15.6m (1)	1:57.21	28.04s	28.17s
10	APHRODITE	5	7.2m	16.8m (1)	16.6m (2)	1:57.24	27.80s	28.13s
2	COTE DAZUR	6	7.8m	8.4m (1)	9.0m (2)	1:57.29	27.84s	28.71s
6	LONESTAR LAD	7	10.5m	20.8m (1)	20.4m (2)	1:57.49	27.78s	28.09s
9	PLAYA BLANCA	8	10.6m	12.8m (1)	12.8m (2)	1:57.50	27.80s	28.64s
3	B MAC C	9	12.2m	4.4m (0)	7.0m (0)	1:57.62	27.98s	29.17s
1	EMPRESS BYELINE	10	17.0m	8.4m (0)	15.2m (0)	1:57.99	28.28s	28.93s









# Albion Park Race 3 Distance 2138m


# Friday, 20 September 2024

Gross Time: 2:35.50 MileRate: 1:57.10 LeadTime: 36.70s First Qtr: 30.90s Second Qtr: 31.30s Third Qtr: 28.10s Fourth Qtr: 28.50s

DATA TABLE: 800 / 400 Posi's are position from leader and (how wide the horse was at that position)

No	Horse	Plc	Mar	800 Posi	400 Posi	Time	3rd Qtr	4th Qt
12	TEDDY TURPIN	1	0.0m	10.6m (2)	8.4m (2)	2:35.50	27.95s	27.90s
5	ALLORNOTHINGLEVI	2	0.8m	0.0m (0)	0.0m (0)	2:35.56	28.10s	28.56s
1	CONVINCED	3	3.9m	4.2m (0)	4.6m (0)	2:35.79	28.13s	28.45s
8	YUKON BE SERIOUS	4	4.1m	8.4m (0)	9.0m (0)	2:35.81	28.14s	28.15s
4	HELL OF A HAND	5	4.8m	14.8m (2)	12.4m (2)	2:35.86	27.93s	27.96s
6	ROCK HAMMER	6	6.4m	2.0m (1)	2.4m (1)	2:35.98	28.13s	28.78s
3	TOBEFAIRTOYOU	7	7.0m	6.2m (1)	6.2m (1)	2:36.02	28.10s	28.56s
11	STUDLEIGH MARK	8	7.3m	14.6m (1)	14.6m (1)	2:36.05	28.10s	27.98s
10	LETS GO BAILEY	9	8.4m	13.0m (0)	13.2m (0)	2:36.13	28.12s	28.16s
7	MISSTREPO	10	9.9m	17.4m (0)	17.8m (0)	2:36.24	28.13s	27.94s
9	JESSEJAMES SHANNON	11	10.0m	6.2m (2)	4.4m (2)	2:36.25	27.97s	28.90s
2	QUEENSLANDER	12	13.9m	10.4m (1)	10.6m (1)	2:36.54	28.11s	28.73s

# Finish Position and metres gained







Visual positions in race at 2nd Quarter





RISE Digital, Harness Racing Australia nor the provider accepts any responsibility for the completeness or accuracy of any of the information contained herein, and makes no representations about its suitability for any particular purpose. Users should make their own judgements about those matters and/or seek independent advice. You assume all risks associated with use of data provided on this page

# Albion Park Race 4 Distance 2138m


# Friday, 20 September 2024

Gross Time: 2:34.10 MileRate: 1:56.00 LeadTime: 37.70s First Qtr: 29.10s Second Qtr: 30.10s Third Qtr: 29.10s Fourth Qtr: 28.10s

DATA TABLE: 800 / 400 Posi's are position from leader and (how wide the horse was at that position)

No	Horse	Plc	Mar	800 Posi	400 Posi	Time	3rd Qtr	4th Qt
9	ARENDELLE	1	0.0m	0.0m (0)	0.0m (0)	2:34.10	29.10s	28.10s
3	LA SABINA	2	10.8m	12.0m (1)	4.2m (2)	2:34.90	28.55s	28.56s
12	GLENEAGLE VEE CEE	3	10.8m	17.2m (0)	12.8m (0)	2:34.90	28.78s	27.96s
8	FILLY THIRTEEN	4	11.7m	8.2m (0)	8.2m (0)	2:34.96	29.10s	28.34s
1	HIGHLY RESPECTED	5	16.7m	4.0m (0)	4.0m (0)	2:35.33	29.12s	28.99s
10	HOUSTON STREET	6	17.0m	16.2m (1)	9.4m (2)	2:35.36	28.63s	28.63s
5	EMMALEEN	7	20.8m	20.6m (1)	13.8m (2)	2:35.64	28.63s	28.59s
7	MY LATIN LADY	8	20.9m	25.2m (1)	18.8m (0)	2:35.64	28.65s	28.25s
11	BEACH MAGIC	9	29.4m	3.2m (1)	5.4m (1)	2:36.27	29.29s	29.78s
6	ROCK IT BABY	10	30.1m	29.4m (1)	19.4m (2)	2:36.32	28.40s	28.85s
2	ITS ONE LIFE	11	31.9m	13.0m (0)	22.4m (1)	2:36.46	29.78s	28.76s
4	GOTTA GO TORQUE	12	52.8m	7.8m (1)	16.0m (1)	2:38.00	29.73s	30.67s

## Finish Position and metres gained





Visual positions in race at 3nd Quarter







RISE Digital, Harness Racing Australia nor the provider accepts any responsibility for the completeness or accuracy of any of the information contained herein, and makes no representations about its suitability for any particular purpose. Users should make their own judgements about those matters and/or seek independent advice. You assume all risks associated with use of data provided on this page

# Albion Park Race 5 Distance 1660m

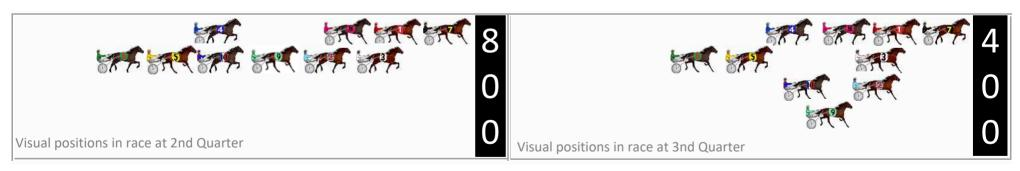
# Friday, 20 September 2024

Gross Time: 1:59.50 MileRate: 1:55.80 LeadTime: 3.60s First Qtr: 28.50s Second Qtr: 30.30s Third Qtr: 28.50s Fourth Qtr: 28.60s

DATA TABLE: 800 / 400 Posi's are position from leader and (how wide the horse was at that position)

No	Horse	Plc	Mar	800 Posi	400 Posi	Time	3rd Qtr	4th Qt
1	DOOLITTLE DOOZZIE	1	0.0m	4.0m (0)	4.0m (0)	1:59.50	28.50s	28.32s
2	IDEAL TIGER	2	1.5m	9.6m (1)	5.6m (2)	1:59.61	28.22s	28.31s
10	MAJOR TRALEE	3	3.7m	18.2m (1)	11.2m (2)	1:59.78	28.00s	28.07s
7	SHEEZ GOT TORQUE	4	8.5m	0.0m (0)	0.0m (0)	2:00.14	28.50s	29.20s
9	LOVIN MISS DIXIE	5	10.8m	13.8m (1)	9.4m (3)	2:00.31	28.19s	28.70s
4	NORTEE NASH	6	13.1m	18.4m (0)	12.6m (0)	2:00.48	28.09s	28.64s
8	SHES CLASSY	7	13.1m	8.0m (0)	8.0m (0)	2:00.48	28.50s	28.96s
5	NUCLEAR BLING	8	13.4m	22.2m (1)	15.8m (1)	2:00.51	28.05s	28.43s
6	LET ME AT IT	9	15.9m	26.2m (1)	20.2m (1)	2:00.69	28.07s	28.29s
3	PINK RIVER DIAMOND	10	20.7m	5.4m (1)	5.4m (1)	2:01.05	28.50s	29.69s

# 







# Albion Park Race 6 Distance 1660m

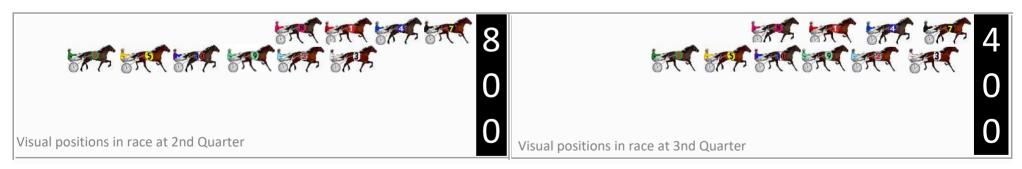
# Friday, 20 September 2024

Gross Time: 2:01.00 MileRate: 1:57.30 LeadTime: 3.40s First Qtr: 27.60s Second Qtr: 31.80s Third Qtr: 29.80s Fourth Qtr: 28.40s

DATA TABLE: 800 / 400 Posi's are position from leader and (how wide the horse was at that position)

No	Horse	Plc	Mar	800 Posi	400 Posi	Time	3rd Qtr	4th Qt
3	JET FORCE	1	0.0m	7.6m (1)	1.2m (1)	2:01.00	29.33s	28.32s
7	THREENTWO	2	4.7m	0.0m (0)	0.0m (0)	2:01.35	29.81s	28.73s
10	HEAVENLY WISDOM	3	7.8m	20.2m (1)	13.6m (1)	2:01.58	29.31s	27.99s
4	SHEZAMATERIALGIRL	4	8.1m	4.0m (0)	4.6m (0)	2:01.60	29.85s	28.65s
5	TORQUE WRITER	5	10.3m	24.4m (1)	17.6m (1)	2:01.77	29.30s	27.88s
8	WILLROBY	6	11.7m	12.0m (0)	13.8m (0)	2:01.87	29.93s	28.25s
6	CONVAIR HUSTLER	7	12.3m	28.6m (1)	21.8m (1)	2:01.92	29.29s	27.73s
2	MILLY AN EYRE	8	12.8m	11.8m (1)	5.8m (1)	2:01.95	29.38s	28.89s
9	RIVER ROCK	9	14.2m	15.8m (1)	9.8m (1)	2:02.06	29.37s	28.71s
1	DOC HARVEY	10	14.2m	8.0m (0)	9.2m (0)	2:02.06	29.90s	28.75s

Finish Position and metres gained
First Arrow shows distance gain/loss from 2nd Qtr to 3rd Qtr, Second Arrow shows distance gain/loss from 3rd Qtr to Finish  +6.4  +6.4
Blue arrow indicates best gain in these quarters.  0.0  -4.7
+6.6 +5.8
<del>-0.6</del> <del>-3.5</del>
+6.8 +7.3
<del>-1.8</del> +2.1
+6.8
+6.0 -7.0
+6.0
-1.2 -5.0







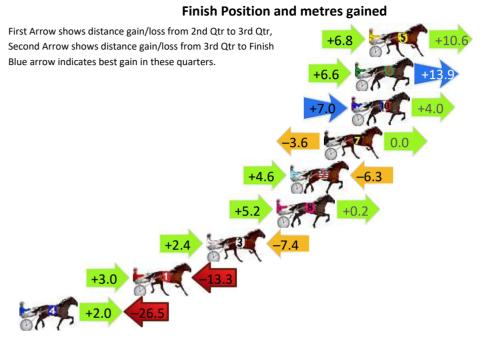
# Albion Park Race 7 Distance 1660m

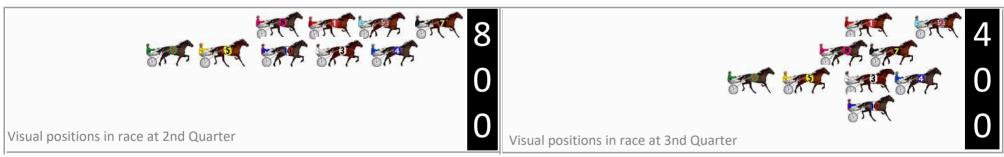
# Friday, 20 September 2024

Gross Time: 2:01.70 MileRate: 1:58.00 LeadTime: 3.30s First Qtr: 28.60s Second Qtr: 31.00s Third Qtr: 29.00s Fourth Qtr: 29.80s

DATA TABLE: 800 / 400 Posi's are position from leader and (how wide the horse was at that position)

No	Horse	Plc	Mar	800 Posi	400 Posi	Time	3rd Qtr	4th Qt
5	MY ULTIMATE RUDI	1	0.0m	17.4m (1)	10.6m (2)	2:01.70	28.51s	29.01s
6	ALWAYS BE A TORQUE	2	1.1m	21.6m (1)	15.0m (2)	2:01.79	28.53s	28.77s
10	LETS GET SHORTY	3	1.4m	12.4m (1)	5.4m (3)	2:01.81	28.49s	29.50s
7	MORETTA	4	3.6m	0.0m (0)	3.6m (1)	2:01.98	29.26s	29.80s
2	TEST OF FIRE	5	6.3m	4.6m (0)	0.0m (0)	2:02.19	28.66s	30.27s
8	MAN OF ACTION	6	7.4m	12.8m (0)	7.6m (1)	2:02.28	28.62s	29.79s
3	BABY GINNIE	7	13.0m	8.0m (1)	5.6m (2)	2:02.72	28.82s	30.35s
1	CHAKANA	8	18.9m	8.6m (0)	5.6m (0)	2:03.18	28.77s	30.79s
4	SAINT LOUIS BEAT	9	28.1m	3.6m (1)	1.6m (2)	2:03.89	28.83s	31.76s









# Albion Park Race 8 Distance 1660m

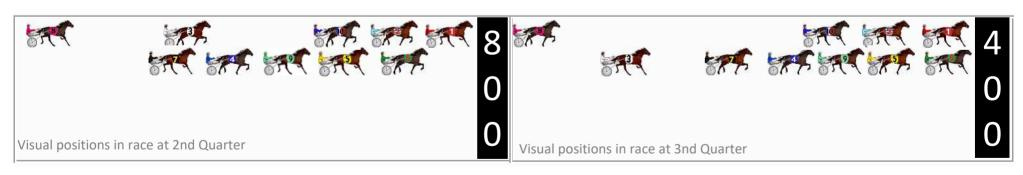
# Friday, 20 September 2024

Gross Time: 2:01.00 MileRate: 1:57.30 LeadTime: 3.50s First Qtr: 28.50s Second Qtr: 29.90s Third Qtr: 29.00s Fourth Qtr: 30.10s

DATA TABLE: 800 / 400 Posi's are position from leader and (how wide the horse was at that position)

No	Horse	Plc	Mar	800 Posi	400 Posi	Time	3rd Qtr	4th Qt
4	SEE THE DREAM	1	0.0m	17.6m (1)	12.6m (1)	2:01.00	28.65s	29.16s
9	ALICE RHAYNE BOW	2	4.7m	13.0m (1)	8.6m (1)	2:01.37	28.68s	29.81s
6	MAKE IT RAIN	3	10.4m	3.6m (1)	0.0m (1)	2:01.82	28.72s	30.88s
7	KEAYANG LACEY	4	11.6m	22.2m (1)	17.6m (1)	2:01.91	28.67s	29.65s
5	TENGGERI	5	14.4m	8.6m (1)	4.6m (1)	2:02.14	28.69s	30.83s
2	NITE IRENE	6	19.2m	4.4m (0)	5.0m (0)	2:02.51	29.02s	31.16s
1	PEEJAY MACK	7	19.5m	0.0m (0)	0.2m (0)	2:02.54	28.99s	31.54s
3	ALWAYSMISSINGYOU	8	28.0m	21.0m (0)	26.0m (1)	2:03.21	29.36s	30.25s
10	NOTTA LOUCZAR	9	31.6m	9.0m (0)	9.8m (0)	2:03.49	29.03s	31.73s
8	PERSUASIVE CHANGE	10	185.9m	130.0m (0)	131.0m (0)	2:15.65	29.00s	34.21s

# Finish Position and metres gained First Arrow shows distance gain/loss from 2nd Qtr to 3rd Qtr, Second Arrow shows distance gain/loss from 3rd Qtr to Finish Blue arrow indicates best gain in these quarters. +4.4 +3.6 +4.6 +4.6 -0.6 -14.2 -0.2 19.3 -5.0 -2.0 -0.8 -21.8 -1.0 54.9







# Albion Park Race 9 Distance 1660m

# Friday, 20 September 2024

Gross Time: 1:58.50 MileRate: 1:54.90 LeadTime: 3.30s First Qtr: 27.40s Second Qtr: 31.80s Third Qtr: 28.20s Fourth Qtr: 27.80s

DATA TABLE: 800 / 400 Posi's are position from leader and (how wide the horse was at that position)

	DATA TABLE: 800 / 400 Posi's are position from leader and (how wide the horse was at that position)										
Nc	Horse	Plc	Mar	800 Posi	400 Posi	Time	3rd Qtr	4th Qt			
3	OUR BENSON	1	0.0m	0.0m (0)	0.0m (0)	1:58.50	28.20s	27.80s			
4	AARDIES MONEY	2	3.2m	13.0m (1)	13.2m (2)	1:58.73	28.21s	27.11s			
2	SPLASHNDASH	3	10.5m	4.2m (0)	7.4m (0)	1:59.27	28.42s	28.01s			
7	OGEDIE	4	28.8m	22.6m (1)	22.0m (1)	2:00.61	28.16s	28.27s			
5	LUCKY PUNT	5	35.2m	18.2m (1)	18.0m (1)	2:01.07	28.19s	28.99s			
8	FINANCIAL BURDEN	6	38.2m	12.0m (0)	17.4m (0)	2:01.29	28.59s	29.24s			
6	SOMEONES WATCHING	7	39.5m	8.6m (1)	11.4m (1)	2:01.39	28.41s	29.74s			
1	NO FAMILY LIKEMINE	8	40.5m	8.2m (0)	13.2m (0)	2:01.46	28.56s	29.69s			

# Finish Position and metres gained First Arrow shows distance gain/loss from 2nd Qtr to 3rd Qtr, Second Arrow shows distance gain/loss from 3rd Qtr to Finish Blue arrow indicates best gain in these quarters. -0.2 +10.0 -3.2 -3.1 +0.6 -6.8 +0.2 -7.2 -5.4 -20.8 -2.8 -2.8 -2.8.1

