

Race 4: FLORENCE & MARABEL PINK RIBBON CUP BENCHMARK 58

Handicap - 1300m

14 September 2024 - 19:22



Track Rating: Good 4, Weather: Fine, Rail Position: True

Section Field		s				Overall 1:19.91 (0:08.29)	1200m 1:11.62 (0:11.20)	1000m 1:00.42 (0:11.41)	800m 0:49.01 (0:11.81)	600m 0:37.20 (0:12.10)	400m 0:25.10 (0:12.31)	Last 600m 0:37.20	
Rank	TAE	Horse/Jockey	Barrier	Top Speed [km/h]	Fastest Section								Distance Travelled [m]
1	1	PRIVATE BANKER	8	66.3	0:08.62	1:19.91 [1]	1:11.29 [7]	1:00.16 [5]	0:48.83 [2]	0:37.10 [2]	0:25.10 [1]	0:37.10	
		Dylan Bennett		1200m	Overall	(0:08.62)	(0:11.13)	(0:11.33)	(0:11.73)	(0:12.00)	(0:12.31)		
2	11	MRS GOSSIP	6	66.0	0:08.29	1:19.97 [2]	1:11.68 [1]	1:00.32 [4]	0:48.46 [6]	0:36.42 [6]	0:24.33 [7]	0:36.42	+2
		Olivia Kendal		1200m	Overall	(0:08.29)	(0:11.36)	(0:11.86)	(0:12.04)	(0:12.09)	(0:12.12)		
3	16	MUST BE THE MONEY	5	66.1	0:08.54	1:20.19 [3]	1:11.65 [6]	1:00.37 [6]	0:48.72 [5]	0:36.85 [5]	0:24.87 [5]	0:36.85	-3
		Micheal Hellyer		1200m	Overall	(0:08.54)	(0:11.28)	(0:11.65)	(0:11.87)	(0:11.98)	(0:12.25)		
4	12	SHEZA CHIQUITITA	3	65.3	0:08.32	1:20.19 [4]	1:11.87 [2]	1:00.55 [3]	0:48.90 [4]	0:36.98 [4]	0:25.02 [3]	0:36.98	-2
		Kenji Yoshida		1200m	Overall	(0:08.32)	(0:11.32)	(0:11.65)	(0:11.92)	(0:11.96)	(0:12.36)		
5	10	RADIANT QUEEN	14	64.9	0:09.19	1:20.45 [5]	1:11.26 [11]	0:59.95 [11]	0:48.04 [11]	0:36.18 [12]	0:24.22 [11]	0:36.18	-3
		Alisha Donald		1200m	Overall	(0:09.19)	(0:11.31)	(0:11.91)	(0:11.86)	(0:11.96)	(0:12.08)		
6	7	IMPERIONESS	16	66.6	0:08.43	1:20.52 [6]	1:12.09 [5]	1:01.03 [1]	0:49.62 [1]	0:37.81 [1]	0:25.63 [2]	0:37.81	+3
		Les Tilley		1200m	Overall	(0:08.43)	(0:11.06)	(0:11.41)	(0:11.81)	(0:12.18)	(0:12.49)		
7	5	DOWN THE BARREL	9	64.5	0:08.84	1:20.84 [7]	1:12.00 [10]	1:00.62 [10]	0:48.80 [9]	0:36.80 [10]	0:24.92 [8]	0:36.80	-4
		Luke Tarrant		1200m	Overall	(0:08.84)	(0:11.38)	(0:11.82)	(0:12.00)	(0:11.88)	(0:12.19)		
8	14	BULL DIMPLE RUM	4	65.9	0:08.82	1:20.87 [8]	1:12.05 [9]	1:00.81 [8]	0:49.06 [8]	0:37.22 [7]	0:25.37 [6]	0:37.22	-3
		Justin Stanley		1200m	Overall	(0:08.82)	(0:11.24)	(0:11.75)	(0:11.84)	(0:11.85)	(0:12.17)		
9	6	COBURG	2	65.4	0:08.37	1:21.48 [9]	1:13.11 [3]	1:01.94 [2]	0:50.32 [3]	0:38.40 [3]	0:26.26 [4]	0:38.40	-5
		Landan Sykes		1200m	Overall	(0:08.37)	(0:11.17)	(0:11.62)	(0:11.92)	(0:12.14)	(0:12.61)		
10	17	TEQUILA NIGHTS	10	63.9	0:08.39	1:21.52 [10]	1:13.13 [4]	1:01.63 [7]	0:49.76 [7]	0:37.64 [8]	0:25.57 [9]	0:37.64	-1
		Nozi Tomizawa		1200m	Overall	(0:08.39)	(0:11.50)	(0:11.87)	(0:12.12)	(0:12.07)	(0:12.39)		

Scratched: Midnight Boom (#15), Picador (#3), Union Spirit (#4), Planned Encounter (#9), Jubilant (#8)

Report Created: Sat 14 September 2024 20:40 GM (Note: Timing is based on position data)

[] Ranking at each section and finish .:-..- No data available at this section

NA No data available

SCN Saddle cloth number

DNF Did not finishDNT Did not track



Page 1/16



Race 4: FLORENCE & MARABEL PINK RIBBON CUP BENCHMARK 58

Handicap - 1300m

14 September 2024 - 19:22



Track Rating: Good 4, Weather: Fine, Rail Position: True

Section Field		5				Overall 1:19.91 (0:08.29)	1200m 1:11.62 (0:11.20)	1000m 1:00.42 (0:11.41)	800m 0:49.01 (0:11.81)	600m 0:37.20 (0:12.10)	400m 0:25.10 (0:12.31)	Last 600m 0:37.20	
Rank	TAE	3 Horse/Jockey	Barrier	Top Speed [km/h]	Fastest Section								Distance Travelled [m]
11	2	BARRYMORE	12	65.3	0:08.79	1:22.04 [11]	1:13.25 [8]	1:01.87 [9]	0:49.94 [10]	0:38.03 [9]	0:25.95 [10]	0:38.03	+1
		Karl Zechner		1200m	Overall	(0:08.79)	(0:11.38)	(0:11.93)	(0:11.91)	(0:12.08)	(0:12.71)		
12	13	PERFECT POINT	1	65.8	0:09.42	1:22.21 [12]	1:12.79 [12]	1:01.54 [12]	0:49.73 [12]	0:37.96 [11]	0:25.78 [12]	0:37.96	+0
		Nathan Evans		1200m	Overall	(0:09.42)	(0:11.25)	(0:11.81)	(0:11.77)	(0:12.18)	(0:12.61)		

Scratched: Midnight Boom (#15), Picador (#3), Union Spirit (#4), Planned Encounter (#9), Jubilant (#8)

Report Created: Sat 14 September 2024 20:40 GM (Note: Timing is based on position data)

[] Ranking at each section and finish:---- No data available at this sectionNA No data available

SCN Saddle cloth number
DNF Did not finish
DNT Did not track





Race 4: FLORENCE & MARABEL PINK RIBBON CUP BENCHMARK 58

Handicap - 1300m

14 September 2024 - 19:22



Track Rating: Good 4, Weather: Fine, Rail Position: True

 Section
 200m
 Last 600m

 Field Times
 0:12.79 (0:12.79)
 0:37.20

						,			
Rank	TAB	Horse/Jockey	Barrier	Top Speed [km/h]	Fastest Section		Margin		Distance Travelled [m]
1	1	PRIVATE BANKER	8	66.3	0:08.62	0:12.79 [1]	1:19.91	0:37.10	
		Dylan Bennett		1200m	Overall	(0:12.79)			
2	11	MRS GOSSIP	6	66.0	0:08.29	0:12.21 [6]	0.3L	0:36.42	+2
		Olivia Kendal		1200m	Overall	(0:12.21)			
3	16	MUST BE THE MONEY	5	66.1	0:08.54	0:12.62 [4]	1.6L	0:36.85	-3
		Micheal Hellyer		1200m	Overall	(0:12.62)			
4	12	SHEZA CHIQUITITA	3	65.3	0:08.32	0:12.66 [3]	1.7L	0:36.98	-2
		Kenji Yoshida		1200m	Overall	(0:12.66)			
5	10	RADIANT QUEEN	14	64.9	0:09.19	0:12.14 [9]	3.2L	0:36.18	-3
		Alisha Donald		1200m	Overall	(0:12.14)			
6	7	IMPERIONESS	16	66.6	0:08.43	0:13.14 [2]	3.5L	0:37.81	+3
		Les Tilley		1200m	Overall	(0:13.14)			
7	5	DOWN THE BARREL	9	64.5	0:08.84	0:12.73 [8]	5.3L	0:36.80	-4
		Luke Tarrant		1200m	Overall	(0:12.73)			
8	14	BULL DIMPLE RUM	4	65.9	0:08.82	0:13.20 [5]	5.5L	0:37.22	-3
		Justin Stanley		1200m	Overall	(0:13.20)			
9	6	COBURG	2	65.4	0:08.37	0:13.65 [7]	9L	0:38.40	-5
		Landan Sykes		1200m	Overall	(0:13.65)			
10	17	TEQUILA NIGHTS	10	63.9	0:08.39	0:13.18 [10]	9.2L	0:37.64	-1
		Nozi Tomizawa		1200m	Overall	(0:13.18)			

Scratched: Midnight Boom (#15), Picador (#3), Union Spirit (#4), Planned Encounter (#9), Jubilant (#8)

Report Created: Sat 14 September 2024 20:40 GM (Note: Timing is based on position data)

[] Ranking at each section and finish .:-..- No data available at this section

NA No data available

SCN Saddle cloth number
DNF Did not finish
DNT Did not track



Page 3/16



Race 4: FLORENCE & MARABEL PINK RIBBON CUP BENCHMARK 58

Handicap - 1300m

14 September 2024 - 19:22



Track Rating: Good 4, Weather: Fine, Rail Position: True

 Section
 200m
 Last 600m

 Field Times
 0:12.79 (0:12.79)
 0:37.20

Rank	TAB	B Horse/Jockey	Barrier	Top Speed [km/h]	Fastest Section		Margin			Distance Travelled [m]
11	2	BARRYMORE	12	65.3	0:08.79	0:13.24 [11]	12.2L		0:38.03	+1
		Karl Zechner		1200m	Overall	(0:13.24)				
12	13	PERFECT POINT	1	65.8	0:09.42	0:13.17 [12]	13.2L		0:37.96	+0
		Nathan Evans		1200m	Overall	(0:13.17)				

Scratched: Midnight Boom (#15), Picador (#3), Union Spirit (#4), Planned Encounter (#9), Jubilant (#8)

Report Created: Sat 14 September 2024 20:40 GM (Note: Timing is based on position data)

[] Ranking at each section and finish:---- No data available at this sectionNo data available

SCN Saddle cloth number
DNF Did not finish
DNT Did not track





Horse/Jockey Name Private Banker Final Rank 1 Fastest Section Time (Section) 0:08.62 (Overall) Top Speed [km/h] (Section) 66.3 (1200m) Race State Finished



Toowoomba QLD Professional

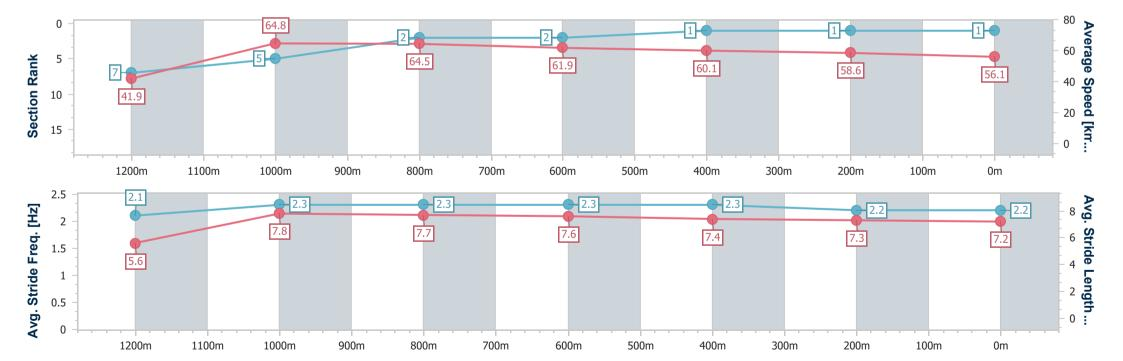
Race 4: FLORENCE & MARABEL PINK RIBBON CUP BENCHMARK 58 Handicap - 1300m



14 September 2024 - 19:22

Track Rating: Good 4, Weather: Fine, Rail Position: True

Section	Overall	1200m	1000m	800m	600m	400m	200m
Section Times	1:19.91 [1] (0:08.62)	1:11.29 [7] (0:11.13)	1:00.16 [5] (0:11.33)	0:48.83 [2] (0:11.73)	0:37.10 [2] (0:12.00)	0:25.10 [1] (0:12.31)	0:12.79 [1] (0:12.79)
Average Speed [km/h]	41.9	64.8	64.5	61.9	60.1	58.6	56.1
Top Speed [km/h]	61.6	66.3	65.6	63.1	62.2	59.5	57.8
Avg. Dist. to Rail [m]	8.6	7.0	5.3	2.1	0.5	0.6	1.5
Avg. Stride Freq. [Hz]	2.1	2.3	2.3	2.3	2.3	2.2	2.2
Avg. Stride Length [m]	5.6	7.8	7.7	7.6	7.4	7.3	7.2



Report Created: Sat 14 September 2024 20:40 GMT+10

[] Ranking at each section and finish

-:--- No data available at this section

NA No data available



Page 5/16



Horse/Jockey Name Mrs Gossip Final Rank 2 Fastest Section Time (Section) 0:08.29 (Overall) Top Speed [km/h] (Section) 66.0 (1200m) Race State Finished



Toowoomba QLD Professional

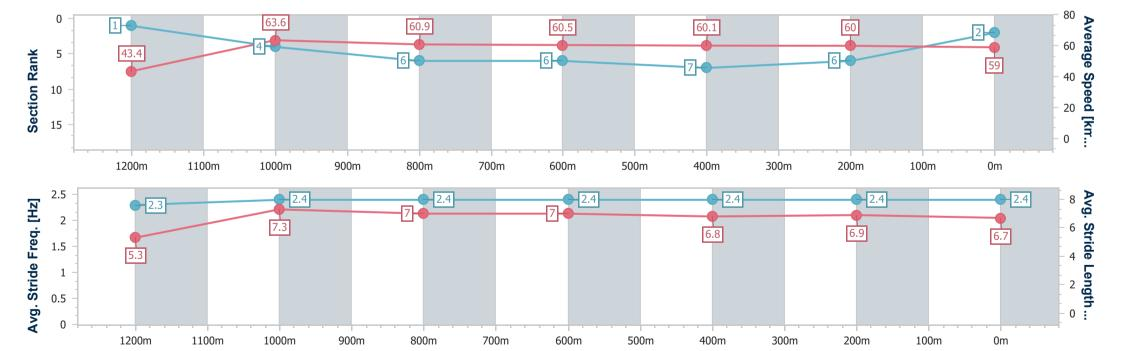
Race 4: FLORENCE & MARABEL PINK RIBBON CUP BENCHMARK 58 Handicap - 1300m



14 September 2024 - 19:22

Track Rating: Good 4, Weather: Fine, Rail Position: True

Section	Overall	1200m	1000m	800m	600m	400m	200m
Section Times	1:19.97 [2] (0:08.29)	1:11.68 [1] (0:11.36)	1:00.32 [4] (0:11.86)	0:48.46 [6] (0:12.04)	0:36.42 [6] (0:12.09)	0:24.33 [7] (0:12.12)	0:12.21 [6] (0:12.21)
Average Speed [km/h]	43.4	63.6	60.9	60.5	60.1	60.0	59.0
Top Speed [km/h]	61.7	66.0	62.5	62.0	61.6	60.5	60.0
Avg. Dist. to Rail [m]	8.3	4.5	2.8	2.6	1.9	2.3	3.8
Avg. Stride Freq. [Hz]	2.3	2.4	2.4	2.4	2.4	2.4	2.4
Avg. Stride Length [m]	5.3	7.3	7.0	7.0	6.8	6.9	6.7



Report Created: Sat 14 September 2024 20:40 GMT+10

[] Ranking at each section and finish

-:--- No data available at this section

NA No data available



Page 6/16



Horse/Jockey Name Must Be The Money Final Rank 3 Fastest Section Time (Section) 0:08.54 (Overall) Top Speed [km/h] (Section) 66.1 (1200m) Race State Finished



Toowoomba QLD Professional

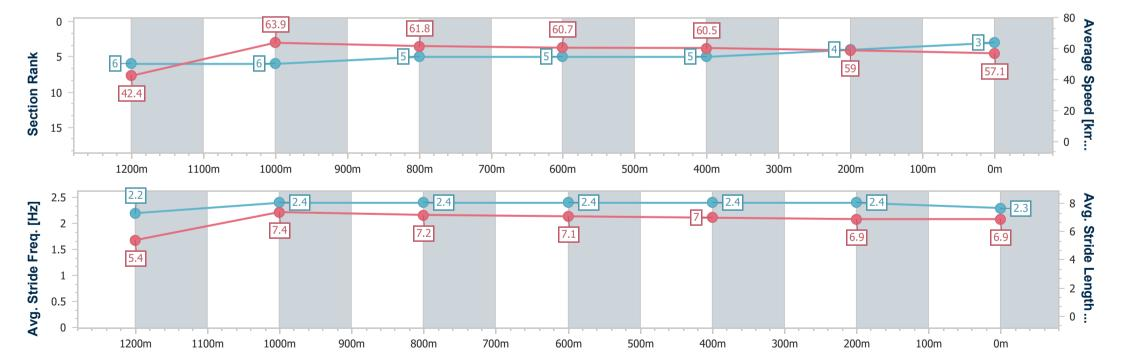
Race 4: FLORENCE & MARABEL PINK RIBBON CUP BENCHMARK 58 Handicap - 1300m



14 September 2024 - 19:22

Track Rating: Good 4, Weather: Fine, Rail Position: True

Section	Overall	1200m	1000m	800m	600m	400m	200m
Section Times	1:20.19 [3] (0:08.54)	1:11.65 [6] (0:11.28)	1:00.37 [6] (0:11.65)	0:48.72 [5] (0:11.87)	0:36.85 [5] (0:11.98)	0:24.87 [5] (0:12.25)	0:12.62 [4] (0:12.62)
Average Speed [km/h]	42.4	63.9	61.8	60.7	60.5	59.0	57.1
Top Speed [km/h]	60.4	66.1	64.0	61.9	61.6	60.4	58.1
Avg. Dist. to Rail [m]	6.2	2.6	0.9	0.5	0.5	1.7	2.5
Avg. Stride Freq. [Hz]	2.2	2.4	2.4	2.4	2.4	2.4	2.3
Avg. Stride Length [m]	5.4	7.4	7.2	7.1	7.0	6.9	6.9



Report Created: Sat 14 September 2024 20:40 GMT+10

[] Ranking at each section and finish

-:--- No data available at this section

NA No data available



Page 7/16



Horse/Jockey Name Sheza Chiquitita Final Rank 4 Fastest Section Time (Section) Top Speed [km/h] (Section) Race State Sheza Chiquitita 6:08.32 (Overall) Finished



Toowoomba QLD Professional

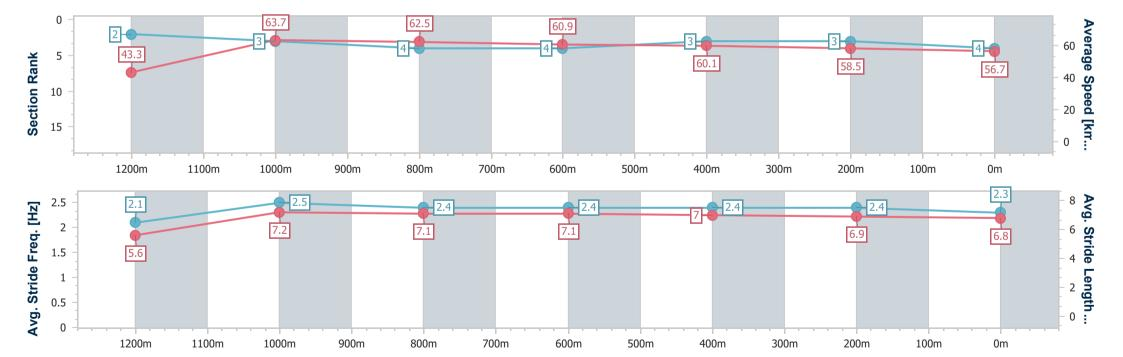
Race 4: FLORENCE & MARABEL PINK RIBBON CUP BENCHMARK 58 Handicap - 1300m



14 September 2024 - 19:22

Track Rating: Good 4, Weather: Fine, Rail Position: True

Section	Overall	1200m	1000m	800m	600m	400m	200m
Section Times	1:20.19 [4] (0:08.32)	1:11.87 [2] (0:11.32)	1:00.55 [3] (0:11.65)	0:48.90 [4] (0:11.92)	0:36.98 [4] (0:11.96)	0:25.02 [3] (0:12.36)	0:12.66 [3] (0:12.66)
Average Speed [km/h]	43.3	63.7	62.5	60.9	60.1	58.5	56.7
Top Speed [km/h]	62.8	65.3	64.1	62.1	62.1	58.9	57.6
Avg. Dist. to Rail [m]	4.6	3.6	3.0	1.7	0.5	0.6	1.9
Avg. Stride Freq. [Hz]	2.1	2.5	2.4	2.4	2.4	2.4	2.3
Avg. Stride Length [m]	5.6	7.2	7.1	7.1	7.0	6.9	6.8



Report Created: Sat 14 September 2024 20:40 GMT+10

[] Ranking at each section and finish

-:--- No data available at this section

NA No data available



Page 8/16



Horse/Jockey Name	Radiant Queen
Final Rank	5
Fastest Section Time (Section)	0:09.19 (Overall)
Top Speed [km/h] (Section)	64.9 (1200m)
Race State	Finished



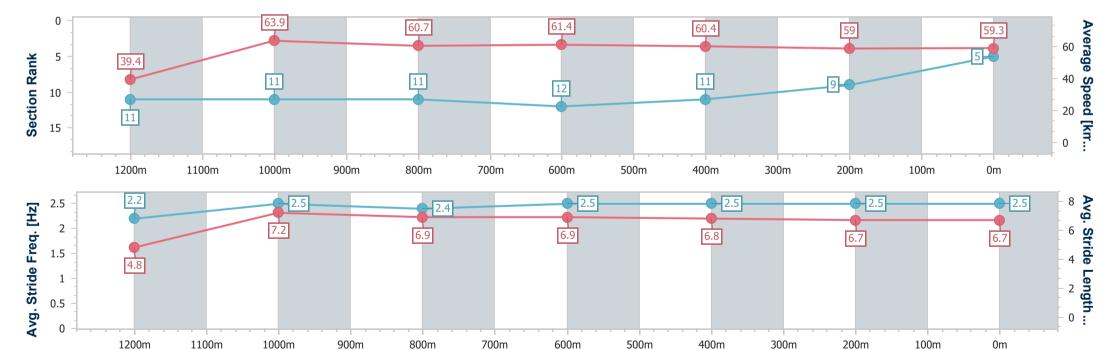
Race 4: FLORENCE & MARABEL PINK RIBBON CUP BENCHMARK 58 Handicap - 1300m



14 September 2024 - 19:22

Track Rating: Good 4, Weather: Fine, Rail Position: True

Section	Overall	1200m	1000m	800m	600m	400m	200m
Section Times	1:20.45 [5] (0:09.19)	1:11.26 [11] (0:11.31)	0:59.95 [11] (0:11.91)	0:48.04 [11] (0:11.86)	0:36.18 [12] (0:11.96)	0:24.22 [11] (0:12.08)	0:12.14 [9] (0:12.14)
Average Speed [km/h]	39.4	63.9	60.7	61.4	60.4	59.0	59.3
Top Speed [km/h]	61.1	64.9	63.8	62.4	62.2	60.2	59.3
Avg. Dist. to Rail [m]	10.0	4.4	3.2	2.7	1.6	3.3	1.7
Avg. Stride Freq. [Hz]	2.2	2.5	2.4	2.5	2.5	2.5	2.5
Avg. Stride Length [m]	4.8	7.2	6.9	6.9	6.8	6.7	6.7



Report Created: Sat 14 September 2024 20:40 GMT+10

[] Ranking at each section and finish

-:--- No data available at this section

NA No data available



Page 9/16



Horse/Jockey Name Imperioness Final Rank 6 Fastest Section Time (Section) 0:08.43 (Overall) Top Speed [km/h] (Section) 66.6 (1200m) Race State Finished



Toowoomba QLD Professional

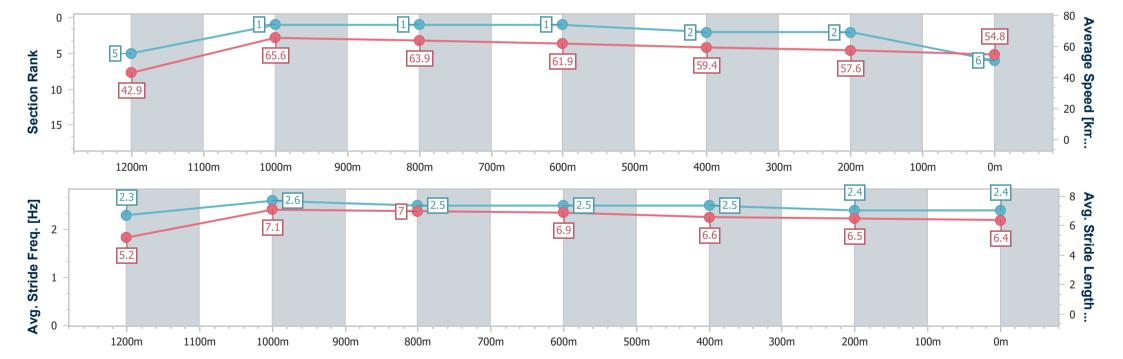
Race 4: FLORENCE & MARABEL PINK RIBBON CUP BENCHMARK 58 Handicap - 1300m



14 September 2024 - 19:22

Track Rating: Good 4, Weather: Fine, Rail Position: True

Section	Overall	1200m	1000m	800m	600m	400m	200m
Section Times	1:20.52 [6] (0:08.43)	1:12.09 [5] (0:11.06)	1:01.03 [1] (0:11.41)	0:49.62 [1] (0:11.81)	0:37.81 [1] (0:12.18)	0:25.63 [2] (0:12.49)	0:13.14 [2] (0:13.14)
Average Speed [km/h]	42.9	65.6	63.9	61.9	59.4	57.6	54.8
Top Speed [km/h]	63.6	66.6	66.5	63.2	60.9	58.7	56.5
Avg. Dist. to Rail [m]	14.8	10.2	5.2	3.6	1.9	0.9	0.4
Avg. Stride Freq. [Hz]	2.3	2.6	2.5	2.5	2.5	2.4	2.4
Avg. Stride Length [m]	5.2	7.1	7.0	6.9	6.6	6.5	6.4



Report Created: Sat 14 September 2024 20:40 GMT+10

[] Ranking at each section and finish

-:--- No data available at this section

NA No data available



Page 10/16



Horse/Jockey Name Final Rank 7 Fastest Section Time (Section) Top Speed [km/h] (Section) Race State Down The Barrel 6 64.5 (1200m) Finished



Toowoomba QLD Professional

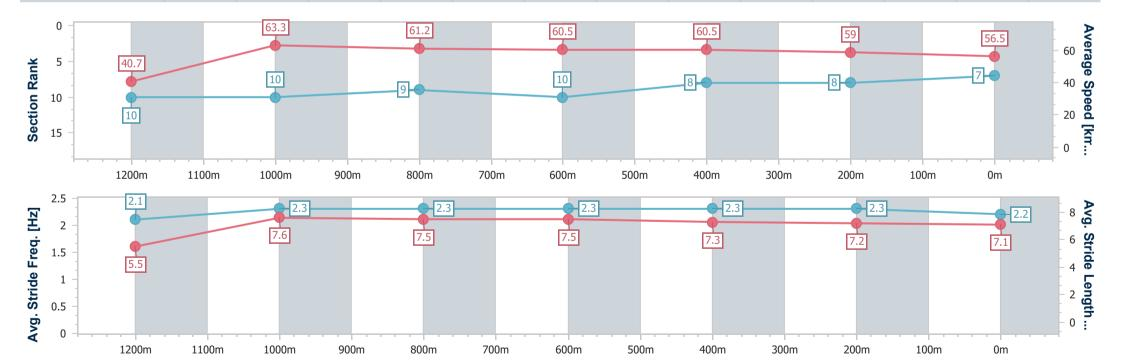
Race 4: FLORENCE & MARABEL PINK RIBBON CUP BENCHMARK 58 Handicap - 1300m



14 September 2024 - 19:22

Track Rating: Good 4, Weather: Fine, Rail Position: True

Section	Overall	1200m	1000m	800m	600m	400m	200m
Section Times	1:20.84 [7] (0:08.84)	1:12.00 [10] (0:11.38)	1:00.62 [10] (0:11.82)	0:48.80 [9] (0:12.00)	0:36.80 [10] (0:11.88)	0:24.92 [8] (0:12.19)	0:12.73 [8] (0:12.73)
Average Speed [km/h]	40.7	63.3	61.2	60.5	60.5	59.0	56.5
Top Speed [km/h]	62.5	64.5	63.2	62.1	62.3	60.0	58.2
Avg. Dist. to Rail [m]	7.5	2.1	1.2	1.0	0.3	0.4	0.6
Avg. Stride Freq. [Hz]	2.1	2.3	2.3	2.3	2.3	2.3	2.2
Avg. Stride Length [m]	5.5	7.6	7.5	7.5	7.3	7.2	7.1



Report Created: Sat 14 September 2024 20:40 GMT+10

[] Ranking at each section and finish

-:--.- No data available at this section

NA No data available



Page 11/16



Horse/Jockey Name	Bull Dimple Rum
Final Rank	8
Fastest Section Time (Section)	0:08.82 (Overall)
Top Speed [km/h] (Section)	65.9 (1200m)
Race State	Finished



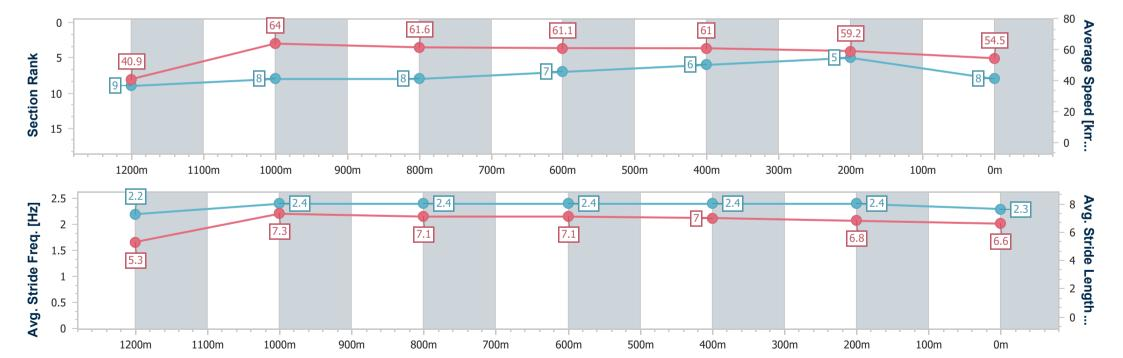
Race 4: FLORENCE & MARABEL PINK RIBBON CUP BENCHMARK 58 Handicap - 1300m



14 September 2024 - 19:22

Track Rating: Good 4, Weather: Fine, Rail Position: True

Section	Overall	1200m	1000m	800m	600m	400m	200m
Section Times	1:20.87 [8] (0:08.82)	1:12.05 [9] (0:11.24)	1:00.81 [8] (0:11.75)	0:49.06 [8] (0:11.84)	0:37.22 [7] (0:11.85)	0:25.37 [6] (0:12.17)	0:13.20 [5] (0:13.20)
Average Speed [km/h]	40.9	64.0	61.6	61.1	61.0	59.2	54.5
Top Speed [km/h]	63.5	65.9	63.3	62.2	61.7	60.8	58.3
Avg. Dist. to Rail [m]	4.9	2.3	1.6	0.9	0.9	0.5	0.9
Avg. Stride Freq. [Hz]	2.2	2.4	2.4	2.4	2.4	2.4	2.3
Avg. Stride Length [m]	5.3	7.3	7.1	7.1	7.0	6.8	6.6



Report Created: Sat 14 September 2024 20:40 GMT+10

[] Ranking at each section and finish

-:--- No data available at this section

NA No data available



Page 12/16



Horse/Jockey Name	Coburg
Final Rank	9
Fastest Section Time (Section)	0:08.37 (Overall)
Top Speed [km/h] (Section)	65.4 (1200m)
Race State	Finished



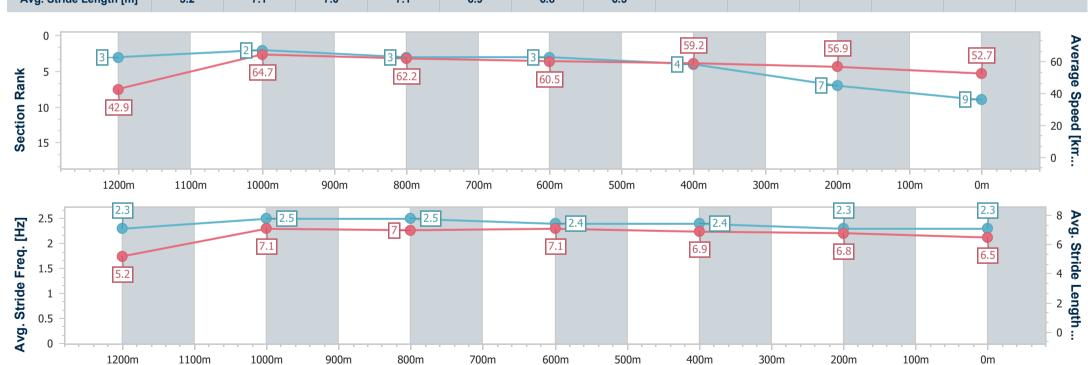
Race 4: FLORENCE & MARABEL PINK RIBBON CUP BENCHMARK 58 Handicap - 1300m



14 September 2024 - 19:22

Track Rating: Good 4, Weather: Fine, Rail Position: True

Section	Overall	1200m	1000m	800m	600m	400m	200m	
Section Times	1:21.48 [9] (0:08.37)	1:13.11 [3] (0:11.17)	1:01.94 [2] (0:11.62)	0:50.32 [3] (0:11.92)	0:38.40 [3] (0:12.14)	0:26.26 [4] (0:12.61)	0:13.65 [7] (0:13.65)	
Average Speed [km/h]	42.9	64.7	62.2	60.5	59.2	56.9	52.7	
Top Speed [km/h]	63.6	65.4	64.0	61.6	61.1	58.2	55.0	
Avg. Dist. to Rail [m]	2.8	1.6	1.8	0.6	0.4	1.6	1.1	
Avg. Stride Freq. [Hz]	2.3	2.5	2.5	2.4	2.4	2.3	2.3	
Avg. Stride Length [m]	5.2	7.1	7.0	7.1	6.9	6.8	6.5	



Report Created: Sat 14 September 2024 20:40 GMT+10

[] Ranking at each section and finish

-:--- No data available at this section

NA No data available



Page 13/16



Horse/Jockey Name Tequila Nights Final Rank 10 Fastest Section Time (Section) 0:08.39 (Overall) Top Speed [km/h] (Section) 63.9 (1200m) Race State Finished



Toowoomba QLD Professional

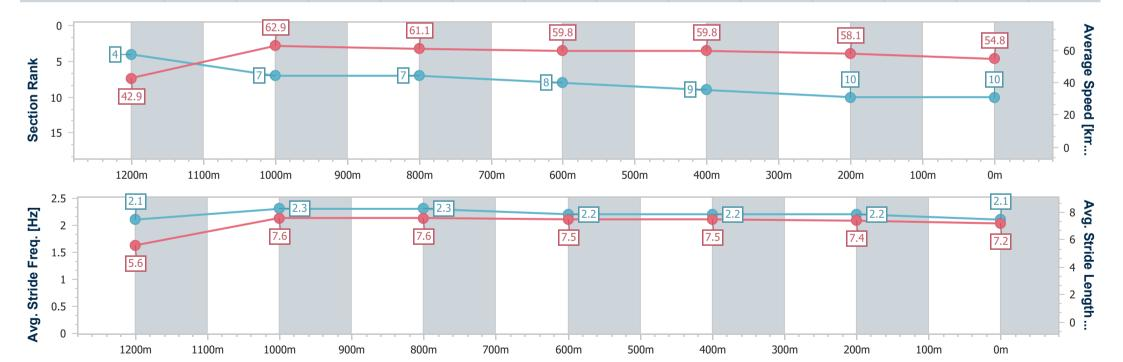
Race 4: FLORENCE & MARABEL PINK RIBBON CUP BENCHMARK 58 Handicap - 1300m



14 September 2024 - 19:22

Track Rating: Good 4, Weather: Fine, Rail Position: True

Section	Overall	1200m	1000m	800m	600m	400m	200m
Section Times	1:21.52 [10] (0:08.39)	1:13.13 [4] (0:11.50)	1:01.63 [7] (0:11.87)	0:49.76 [7] (0:12.12)	0:37.64 [8] (0:12.07)	0:25.57 [9] (0:12.39)	0:13.18 [10] (0:13.18)
Average Speed [km/h]	42.9	62.9	61.1	59.8	59.8	58.1	54.8
Top Speed [km/h]	62.4	63.9	62.2	60.9	61.2	59.7	56.8
Avg. Dist. to Rail [m]	10.5	5.6	2.3	1.4	0.6	1.3	3.9
Avg. Stride Freq. [Hz]	2.1	2.3	2.3	2.2	2.2	2.2	2.1
Avg. Stride Length [m]	5.6	7.6	7.6	7.5	7.5	7.4	7.2



Report Created: Sat 14 September 2024 20:40 GMT+10

[] Ranking at each section and finish

-:--- No data available at this section

NA No data available



Page 14/16



Horse/Jockey Name Final Rank 11 Fastest Section Time (Section) Top Speed [km/h] (Section) Race State Barrymore 0:08.79 (Overall) 65.3 (1200m) Finished



Toowoomba QLD Professional

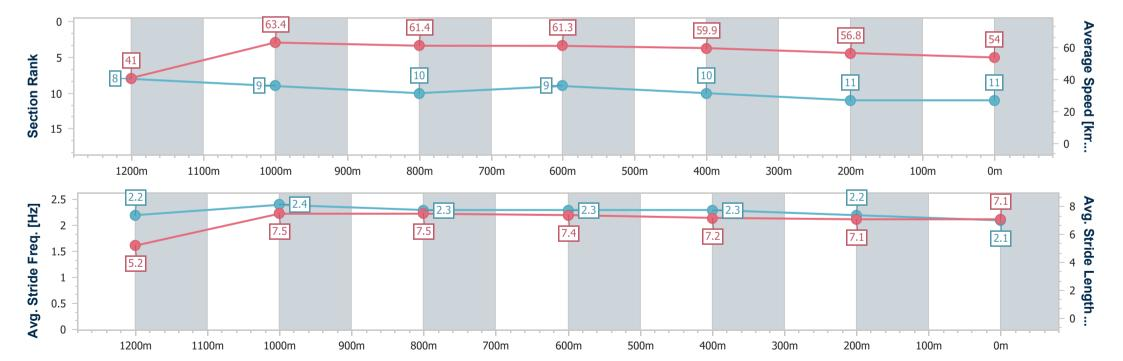
Race 4: FLORENCE & MARABEL PINK RIBBON CUP BENCHMARK 58 Handicap - 1300m



14 September 2024 - 19:22

Track Rating: Good 4, Weather: Fine, Rail Position: True

Section	Overall	1200m	1000m	800m	600m	400m	200m
Section Times	1:22.04 [11] (0:08.79)	1:13.25 [8] (0:11.38)	1:01.87 [9] (0:11.93)	0:49.94 [10] (0:11.91)	0:38.03 [9] (0:12.08)	0:25.95 [10] (0:12.71)	0:13.24 [11] (0:13.24)
Average Speed [km/h]	41.0	63.4	61.4	61.3	59.9	56.8	54.0
Top Speed [km/h]	59.6	65.3	62.6	62.5	61.3	58.5	55.2
Avg. Dist. to Rail [m]	11.1	6.0	4.7	3.2	1.1	0.6	1.2
Avg. Stride Freq. [Hz]	2.2	2.4	2.3	2.3	2.3	2.2	2.1
Avg. Stride Length [m]	5.2	7.5	7.5	7.4	7.2	7.1	7.1



Report Created: Sat 14 September 2024 20:40 GMT+10

[] Ranking at each section and finish

-:--- No data available at this section

NA No data available



Page 15/16



Horse/Jockey Name Perfect Point Final Rank 12 Fastest Section Time (Section) 0:09.42 (Overall) Top Speed [km/h] (Section) 65.8 (1200m) Race State Finished



Toowoomba QLD Professional

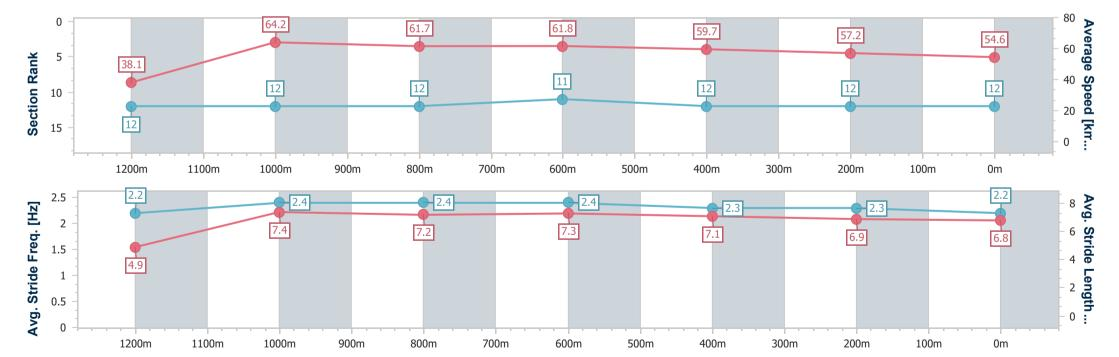
Race 4: FLORENCE & MARABEL PINK RIBBON CUP BENCHMARK 58 Handicap - 1300m



14 September 2024 - 19:22

Track Rating: Good 4, Weather: Fine, Rail Position: True

Section	Overall	1200m	1000m	800m	600m	400m	200m
Section Times	1:22.21 [12] (0:09.42)	1:12.79 [12] (0:11.25)	1:01.54 [12] (0:11.81)	0:49.73 [12] (0:11.77)	0:37.96 [11] (0:12.18)	0:25.78 [12] (0:12.61)	0:13.17 [12] (0:13.17)
Average Speed [km/h]	38.1	64.2	61.7	61.8	59.7	57.2	54.6
Top Speed [km/h]	60.9	65.8	65.3	62.9	61.6	58.8	56.1
Avg. Dist. to Rail [m]	3.6	3.7	3.4	3.0	2.3	0.4	1.1
Avg. Stride Freq. [Hz]	2.2	2.4	2.4	2.4	2.3	2.3	2.2
Avg. Stride Length [m]	4.9	7.4	7.2	7.3	7.1	6.9	6.8



Report Created: Sat 14 September 2024 20:40 GMT+10

[] Ranking at each section and finish

-:--- No data available at this section

NA No data available



Page 16/16