

Aquis Park Gold Coast Poly QLD Professional Race 1: THE PALMS SUPER SATURDAY BOOK NOW Maiden Handicap -1100m 31 August 2024 - 12:45



Track Rating: Synthetic, Weather: Fine, Rail Position: True

Section Field		5				Overall 1:04.69 (0:07.95)	1000m 0:56.74 (0:10.56)	800m 0:46.18 (0:10.85)	600m 0:35.33 (0:11.27)	400m 0:24.06 (0:11.74)	200m 0:12.32 (0:12.32)		Last 600m 0:35.33	
Rank	TAE	B Horse/Jockey	Barrier	Top Speed [km/h]	Fastest Section							Margin		Distance Travelled [m]
1	2	MADAME PEARL'S	4	69.9	0:07.95	1:04.69 [1]	0:56.74 [1]	0:46.12 [3]	0:35.24 [2]	0:23.84 [2]	0:12.18 [2]	1:04.69	0:35.24	
		Dan McGillivray		1000m	Overall	(0:07.95)	(0:10.62)	(0:10.88)	(0:11.40)	(0:11.66)	(0:12.18)			
2	9	LITTLE IFFY	3	69.9	0:07.96	1:04.74 [2]	0:56.78 [2]	0:46.19 [2]	0:35.38 [1]	0:24.11 [1]	0:12.37 [1]	0.2L	0:35.38	-6
		Shania Willis		1000m	Overall	(0:07.96)	(0:10.59)	(0:10.81)	(0:11.27)	(0:11.74)	(0:12.37)			
3	3	NEGRONIS	11	71.7	0:08.41	1:05.30 [3]	0:56.89 [8]	0:46.52 [5]	0:35.70 [4]	0:24.22 [4]	0:12.43 [3]	3.5L	0:35.70	+6
		Micheal Hellyer		1000m	Overall	(0:08.41)	(0:10.37)	(0:10.82)	(0:11.48)	(0:11.79)	(0:12.43)			
4	8	TANGO SPIRIT	2	68.8	0:08.25	1:05.50 [4]	0:57.25 [6]	0:46.52 [8]	0:35.46 [7]	0:24.08 [6]	0:12.33 [4]	4.5L	0:35.46	+5
		Sean Cormack		1000m	Overall	(0:08.25)	(0:10.73)	(0:11.06)	(0:11.38)	(0:11.75)	(0:12.33)			
5	11	STARSPANGLE PLANET	1	71.1	0:08.22	1:06.31 [5]	0:58.09 [5]	0:47.54 [4]	0:36.65 [5]	0:25.30 [3]	0:13.06 [5]	9.3L	0:36.65	-7
		Amy Graham		1000m	Overall	(0:08.22)	(0:10.55)	(0:10.89)	(0:11.35)	(0:12.24)	(0:13.06)			
6	7	REVELLING	6	70.2	0:08.08	1:06.80 [6]	0:58.72 [4]	0:47.98 [6]	0:36.93 [6]	0:25.38 [7]	0:13.05 [7]	12.1L	0:36.93	-1
		Rob Thorburn		1000m	Overall	(0:08.08)	(0:10.74)	(0:11.05)	(0:11.55)	(0:12.33)	(0:13.05)			
7	4	LAZULITE	8	71.1	0:08.02	1:07.15 [7]	0:59.13 [3]	0:48.64 [1]	0:37.69 [3]	0:25.99 [5]	0:13.46 [6]	14.1L	0:37.69	+4
		Jason Taylor		1000m	Overall	(0:08.02)	(0:10.49)	(0:10.95)	(0:11.70)	(0:12.53)	(0:13.46)			
8	5	HANDSOME PRINCE	5	70.0	0:08.29	1:07.77 [8]	0:59.48 [7]	0:48.80 [7]	0:37.53 [8]	0:25.69 [8]	0:12.64 [8]	17.6L	0:37.53	+7
		Nathan Thomas		1000m	Overall	(0:08.29)	(0:10.68)	(0:11.27)	(0:11.84)	(0:13.05)	(0:12.64)			

Scratched: Flying To Mars (#1), Behind The Scenes (#10), Swerves (#6)

Report Created: Sat 31 August 2024 13:24 GMT+1 (Note: Timing is based on position data)

- [] Ranking at each section and finish
- -:--- No data available at this section

NA No data available

SCN Saddle cloth number

DNF Did not finish

DNT Did not track



Page 1/9

Horse/Jockey Name	Madame Pearl's
Final Rank	1
Fastest Section Time (Section)	0:07.95 (Overall)
Top Speed [km/h] (Section)	69.9 (1000m)
Race State	Finished

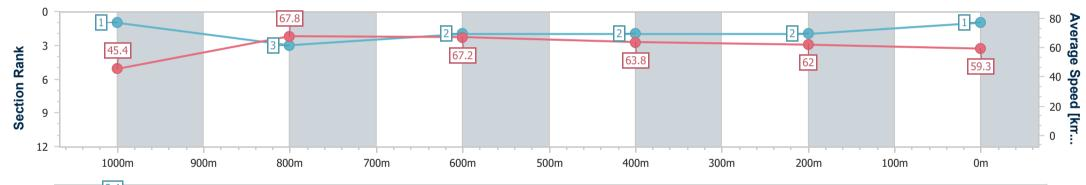
Aquis Park Gold Coast Poly QLD Professional

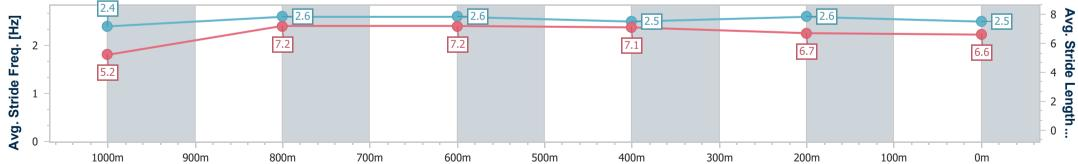
Race 1: THE PALMS SUPER SATURDAY BOOK NOW Maiden Handicap - 1100m



31 August 2024 - 12:45 Track Rating: Synthetic, Weather: Fine, Rail Position: True

Section	Overall	1000m	800m	600m	400m	200m				
Section Times	1:04.69 [1] (0:07.95)	0:56.74 [1] (0:10.62)	0:46.12 [3] (0:10.88)	0:35.24 [2] (0:11.40)	0:23.84 [2] (0:11.66)	0:12.18 [2] (0:12.18)				
Average Speed [km/h]	45.4	67.8	67.2	63.8	62.0	59.3				
Top Speed [km/h]	65.3	69.9	68.3	66.1	63.9	62.4				
Avg. Dist. to Rail [m]	2.7	0.5	2.3	2.2	3.5	3.5				
Avg. Stride Freq. [Hz]	2.4	2.6	2.6	2.5	2.6	2.5				
Avg. Stride Length [m]	5.2	7.2	7.2	7.1	6.7	6.6				





Report Created: Sat 31 August 2024 13:24 GMT+10

Ranking at each section and finish []

No data available at this section -0----

No data available NA



Page 2/9

Little Iffy
2
0:07.96 (Overall)
69.9 (1000m)
Finished

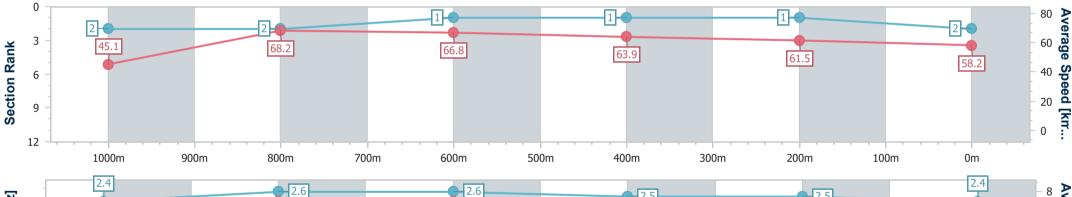


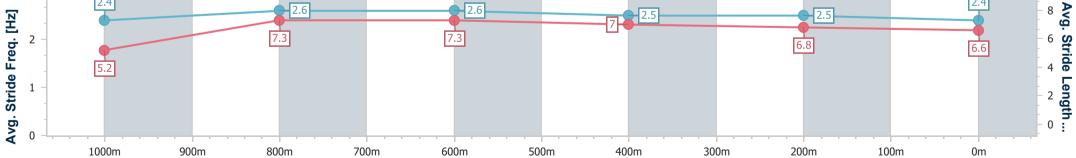
Race 1: THE PALMS SUPER SATURDAY BOOK NOW Maiden Handicap - 1100m



31 August 2024 - 12:45 Track Rating: Synthetic, Weather: Fine, Rail Position: True

Section	Overall	1000m	800m	600m	400m	200m				
Section Times	1:04.74 [2] (0:07.96)	0:56.78 [2] (0:10.59)	0:46.19 [2] (0:10.81)	0:35.38 [1] (0:11.27)	0:24.11 [1] (0:11.74)	0:12.37 [1] (0:12.37)				
Average Speed [km/h]	45.1	68.2	66.8	63.9	61.5	58.2				
Top Speed [km/h]	66.0	69.9	68.4	66.4	62.5	60.6				
Avg. Dist. to Rail [m]	3.3	0.4	0.4	0.2	1.5	2.0				
Avg. Stride Freq. [Hz]	2.4	2.6	2.6	2.5	2.5	2.4				
Avg. Stride Length [m]	5.2	7.3	7.3	7.0	6.8	6.6				





Report Created: Sat 31 August 2024 13:24 GMT+10

Ranking at each section and finish []

No data available at this section $\{a_i^*\}_{i=1,\dots,n-1}$

No data available NA



Page 3/9

E

Т

lorse/Jockey Name	Negronis
Final Rank	3
Fastest Section Time (Section)	0:08.41 (Overall)
[op Speed [km/h] (Section)	71.7 (1000m)
Race State	Finished

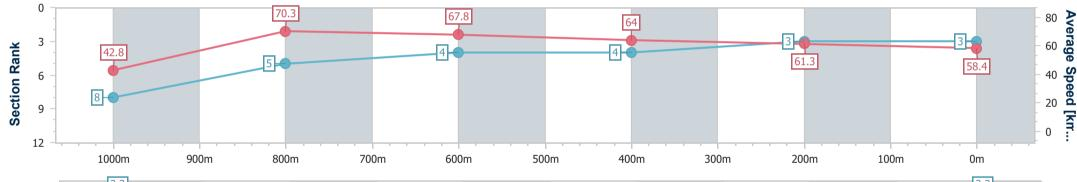


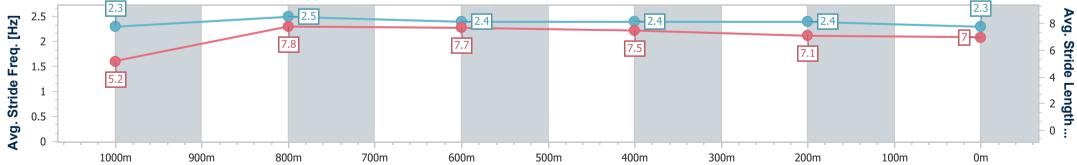
Aquis Park Gold Coast Poly QLD Professional

Race 1: THE PALMS SUPER SATURDAY BOOK NOW Maiden Handicap - 1100m

31 August 2024 - 12:45 Track Rating: Synthetic, Weather: Fine, Rail Position: True

Section	Overall	1000m	800m	600m	400m	200m				
Section Times	1:05.30 [3] (0:08.41)	0:56.89 [8] (0:10.37)	0:46.52 [5] (0:10.82)	0:35.70 [4] (0:11.48)	0:24.22 [4] (0:11.79)	0:12.43 [3] (0:12.43)				
Average Speed [km/h]	42.8	70.3	67.8	64.0	61.3	58.4				
Top Speed [km/h]	64.9	71.7	69.9	65.3	63.2	60.4				
Avg. Dist. to Rail [m]	7.5	3.9	3.8	3.6	3.8	5.5				
Avg. Stride Freq. [Hz]	2.3	2.5	2.4	2.4	2.4	2.3				
Avg. Stride Length [m]	5.2	7.8	7.7	7.5	7.1	7.0				





Report Created: Sat 31 August 2024 13:24 GMT+10

Ranking at each section and finish []

No data available at this section -0----

No data available NA



Page 4/9

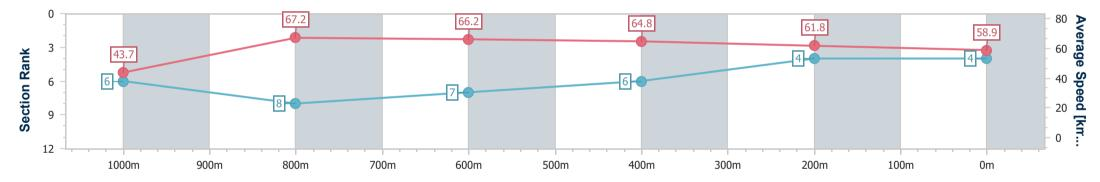
Horse/Jockey Name	Tango Spirit
Final Rank	4
Fastest Section Time (Section)	0:08.25 (Overall)
Top Speed [km/h] (Section)	68.8 (1000m)
Race State	Finished

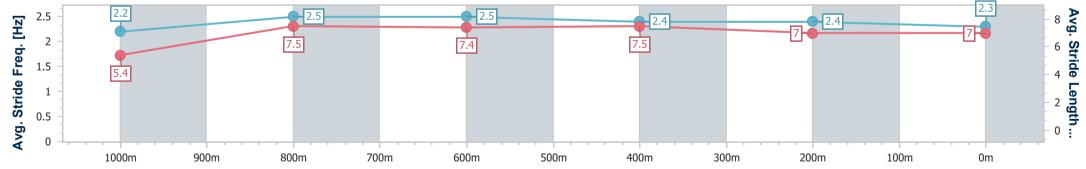


Race 1: THE PALMS SUPER SATURDAY BOOK NOW Maiden Handicap - 1100m

31 August 2024 - 12:45 Track Rating: Synthetic, Weather: Fine, Rail Position: True

Section	Overall	1000m	800m	600m	400m	200m				
Section Times	1:05.50 [4] (0:08.25)	0:57.25 [6] (0:10.73)	0:46.52 [8] (0:11.06)	0:35.46 [7] (0:11.38)	0:24.08 [6] (0:11.75)	0:12.33 [4] (0:12.33)				
Average Speed [km/h]	43.7	67.2	66.2	64.8	61.8	58.9				
Top Speed [km/h]	62.6	68.8	67.1	65.8	64.4	60.2				
Avg. Dist. to Rail [m]	1.3	1.2	2.5	4.8	5.6	7.4				
Avg. Stride Freq. [Hz]	2.2	2.5	2.5	2.4	2.4	2.3				
Avg. Stride Length [m]	5.4	7.5	7.4	7.5	7.0	7.0				





Report Created: Sat 31 August 2024 13:24 GMT+10

Ranking at each section and finish []

No data available at this section -0----

No data available NA



Page 5/9

7

Horse/Jockey Name	Starspangle Planet
Final Rank	5
Fastest Section Time (Section)	0:08.22 (Overall)
Top Speed [km/h] (Section)	71.1 (1000m)
Race State	Finished



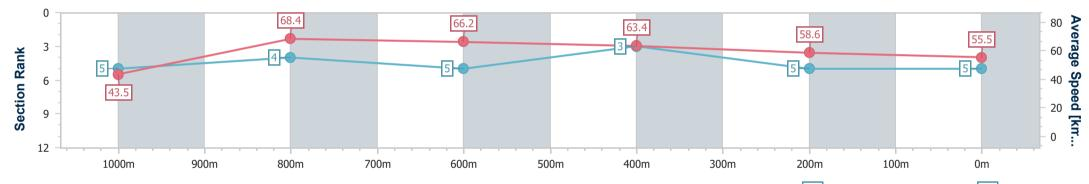
Aquis Park Gold Coast Poly QLD Professional

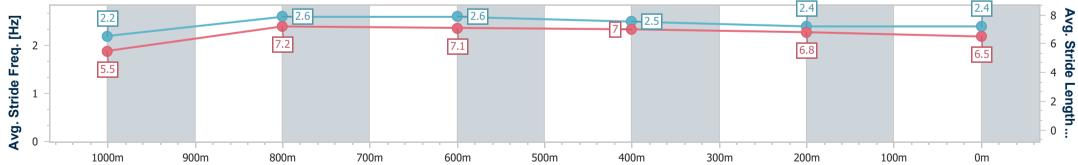
Race 1: THE PALMS SUPER SATURDAY BOOK NOW Maiden Handicap - 1100m



31 August 2024 - 12:45 Track Rating: Synthetic, Weather: Fine, Rail Position: True

Section	Overall	1000m	800m	600m	400m	200m				
Section Times	1:06.31 [5] (0:08.22)	0:58.09 [5] (0:10.55)	0:47.54 [4] (0:10.89)	0:36.65 [5] (0:11.35)	0:25.30 [3] (0:12.24)	0:13.06 [5] (0:13.06)				
Average Speed [km/h]	43.5	68.4	66.2	63.4	58.6	55.5				
Top Speed [km/h]	65.3	71.1	67.6	66.5	60.5	57.4				
Avg. Dist. to Rail [m]	0.8	0.8	0.5	0.2	1.0	1.5				
Avg. Stride Freq. [Hz]	2.2	2.6	2.6	2.5	2.4	2.4				
Avg. Stride Length [m]	5.5	7.2	7.1	7.0	6.8	6.5				





Report Created: Sat 31 August 2024 13:24 GMT+10

Ranking at each section and finish []


No data available at this section $\{a_i^*\}_{i=1,\dots,n-1}$

No data available NA



Page 6/9

Horse/Jockey Name	Revelling
Final Rank	6
Fastest Section Time (Section)	0:08.08 (Overall)
Top Speed [km/h] (Section)	70.2 (1000m)
Race State	Finished

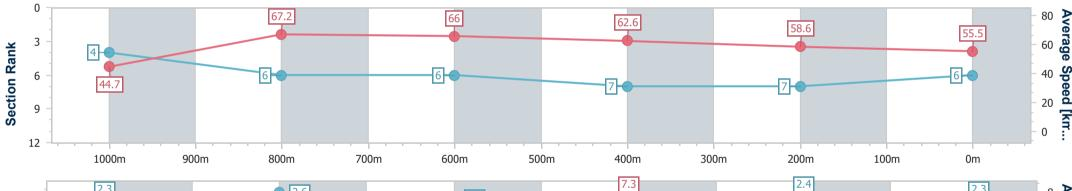


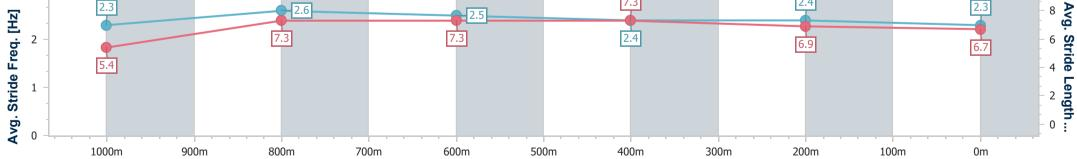
Race 1: THE PALMS SUPER SATURDAY BOOK NOW Maiden Handicap - 1100m



31 August 2024 - 12:45 Track Rating: Synthetic, Weather: Fine, Rail Position: True

Section	Overall	1000m	800m	600m	400m	200m				
Section Times	1:06.80 [6] (0:08.08)	0:58.72 [4] (0:10.74)	0:47.98 [6] (0:11.05)	0:36.93 [6] (0:11.55)	0:25.38 [7] (0:12.33)	0:13.05 [7] (0:13.05)				
Average Speed [km/h]	44.7	67.2	66.0	62.6	58.6	55.5				
Top Speed [km/h]	64.8	70.2	67.4	64.7	60.9	56.7				
Avg. Dist. to Rail [m]	5.8	2.7	2.0	0.9	1.7	4.5				
Avg. Stride Freq. [Hz]	2.3	2.6	2.5	2.4	2.4	2.3				
Avg. Stride Length [m]	5.4	7.3	7.3	7.3	6.9	6.7				





Report Created: Sat 31 August 2024 13:24 GMT+10

Ranking at each section and finish []


No data available at this section -0----

No data available NA



Page 7/9

Horse/Jockey Name	Lazulite
Final Rank	7
Fastest Section Time (Section)	0:08.02 (Overall)
Top Speed [km/h] (Section)	71.1 (1000m)
Race State	Finished

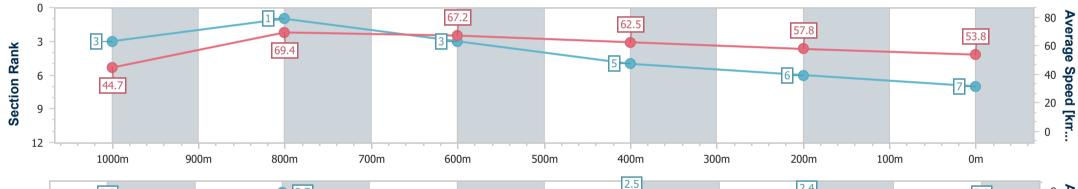


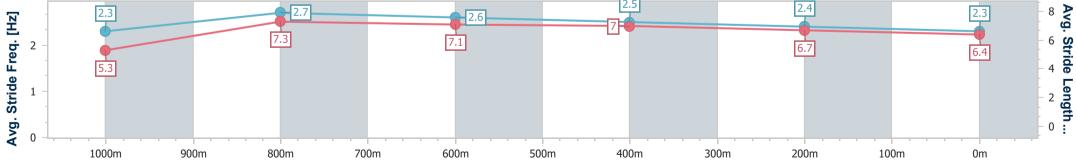
Race 1: THE PALMS SUPER SATURDAY BOOK NOW Maiden Handicap - 1100m



31 August 2024 - 12:45 Track Rating: Synthetic, Weather: Fine, Rail Position: True

Section	Overall	1000m	800m	600m	400m	200m				
Section Times	1:07.15 [7] (0:08.02)	0:59.13 [3] (0:10.49)	0:48.64 [1] (0:10.95)	0:37.69 [3] (0:11.70)	0:25.99 [5] (0:12.53)	0:13.46 [6] (0:13.46)				
Average Speed [km/h]	44.7	69.4	67.2	62.5	57.8	53.8				
Top Speed [km/h]	65.5	71.1	69.5	65.7	60.6	55.6				
Avg. Dist. to Rail [m]	6.9	3.8	3.8	2.9	2.9	6.5				
Avg. Stride Freq. [Hz]	2.3	2.7	2.6	2.5	2.4	2.3				
Avg. Stride Length [m]	5.3	7.3	7.1	7.0	6.7	6.4				





Report Created: Sat 31 August 2024 13:24 GMT+10

Ranking at each section and finish []

No data available at this section $\{a_i^*\}_{i=1,\dots,n-1}$

No data available NA



Page 8/9

Horse/Jockey Name	Handsome Prince
Final Rank	8
Fastest Section Time (Section)	0:08.29 (Overall)
Top Speed [km/h] (Section)	70.0 (1000m)
Race State	Finished

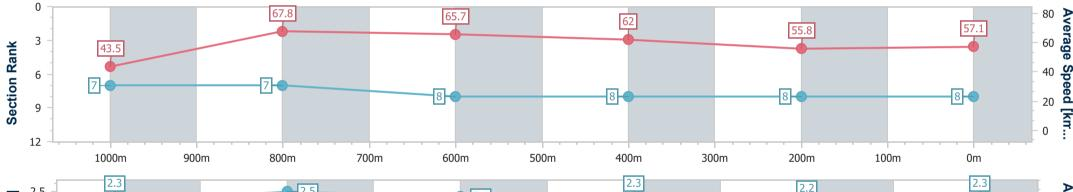


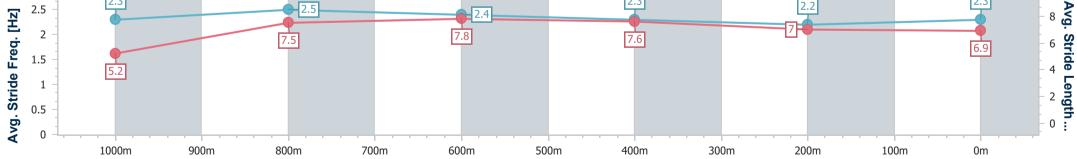
Race 1: THE PALMS SUPER SATURDAY BOOK NOW Maiden Handicap - 1100m



31 August 2024 - 12:45 Track Rating: Synthetic, Weather: Fine, Rail Position: True

Section	Overall	1000m	800m	600m	400m	200m			
Section Times	1:07.77 [8] (0:08.29)	0:59.48 [7] (0:10.68)	0:48.80 [7] (0:11.27)	0:37.53 [8] (0:11.84)	0:25.69 [8] (0:13.05)	0:12.64 [8] (0:12.64)			
Average Speed [km/h]	43.5	67.8	65.7	62.0	55.8	57.1			
Top Speed [km/h]	63.9	70.0	67.9	65.9	57.9	58.5			
Avg. Dist. to Rail [m]	4.9	2.8	4.8	4.2	5.2	6.4			
Avg. Stride Freq. [Hz]	2.3	2.5	2.4	2.3	2.2	2.3			
Avg. Stride Length [m]	5.2	7.5	7.8	7.6	7.0	6.9			





Report Created: Sat 31 August 2024 13:24 GMT+10

Ranking at each section and finish []

No data available at this section -0----

No data available NA



Page 9/9



Race 2: LIFEFLIGHT LOTTERIES BENCHMARK 62 Handicap - 1200m

31 August 2024 - 13:20



Track Rating: Synthetic, Weather: Fine, Rail Position: True

Sectio Field		5				Overall 1:09.01 (0:12.08)	1000m 0:56.93 (0:10.50)	800m 0:46.43 (0:11.18)	600m 0:35.25 (0:11.20)	400m 0:24.05 (0:11.69)	200m 0:12.36 (0:12.36)		Last 600m 0:35.25	
Rank	TAB	B Horse/Jockey	Barrier	Top Speed [km/h]	Fastest Section							Margin		Distance Travelled [m]
1	6	GERRYMANDER	7	70.0	0:10.56	1:09.01 [1]	0:56.84 [2]	0:46.28 [2]	0:35.17 [2]	0:24.05 [1]	0:12.36 [1]	1:09.01	0:35.17	
		Casey Waddell		1000m	1000m	(0:12.17)	(0:10.56)	(0:11.11)	(0:11.12)	(0:11.69)	(0:12.36)			
2	3	NEOCLASSICISM	6	69.9	0:10.53	1:09.11 [2]	0:56.81 [3]	0:46.28 [3]	0:35.14 [4]	0:23.78 [6]	0:12.24 [4]	0.5L	0:35.14	+0
		Dan McGillivray		Overall	1000m	(0:12.30)	(0:10.53)	(0:11.14)	(0:11.36)	(0:11.54)	(0:12.24)			
3	4	GHOST HUNTER	5	70.1	0:10.50	1:09.24 [3]	0:57.16 [1]	0:46.66 [1]	0:35.48 [1]	0:24.27 [2]	0:12.54 [2]	1L	0:35.48	-2
		Ryan Wiggins		1000m	1000m	(0:12.08)	(0:10.50)	(0:11.18)	(0:11.21)	(0:11.73)	(0:12.54)			
4	2	AHEADOFHISTIME	4	69.9	0:10.55	1:09.24 [4]	0:56.65 [6]	0:46.10 [6]	0:35.09 [6]	0:24.06 [5]	0:12.36 [5]	1.1L	0:35.09	-1
		Jace McMurray		1000m	1000m	(0:12.59)	(0:10.55)	(0:11.01)	(0:11.03)	(0:11.70)	(0:12.36)			
5	5	COUNT NICHOLAS	3	70.8	0:10.54	1:09.56 [5]	0:57.15 [4]	0:46.61 [5]	0:35.56 [5]	0:24.39 [4]	0:12.64 [6]	2.9L	0:35.56	-4
		Paul Hammersley		1000m	1000m	(0:12.41)	(0:10.54)	(0:11.05)	(0:11.17)	(0:11.75)	(0:12.64)			
6	1	I AM VOODOO	2	69.6	0:10.44	1:09.67 [6]	0:57.24 [5]	0:46.80 [4]	0:35.74 [3]	0:24.59 [3]	0:12.91 [3]	3.4L	0:35.74	-7
		Corey Sutherland		1000m	1000m	(0:12.43)	(0:10.44)	(0:11.06)	(0:11.15)	(0:11.68)	(0:12.91)			
7	7	MARLEEDOONE	1	68.6	0:10.69	1:10.21 [7]	0:57.49 [7]	0:46.80 [7]	0:35.76 [7]	0:24.53 [7]	0:12.86 [7]	6.4L	0:35.76	-2
		Michael Cahill		1000m	1000m	(0:12.72)	(0:10.69)	(0:11.04)	(0:11.23)	(0:11.67)	(0:12.86)			

Report Created: Sat 31 August 2024 13:38 GMT+1 (Note: Timing is based on position data)

[] Ranking at each section and finish

-:--- No data available at this section

NA No data available

SCN Saddle cloth number

DNF Did not finish

DNT Did not track



Page 1/8

Horse/Jockey Name	Gerrymander
Final Rank	1
Fastest Section Time (Section)	0:10.56 (1000m)
Top Speed [km/h] (Section)	70.0 (1000m)
Race State	Finished



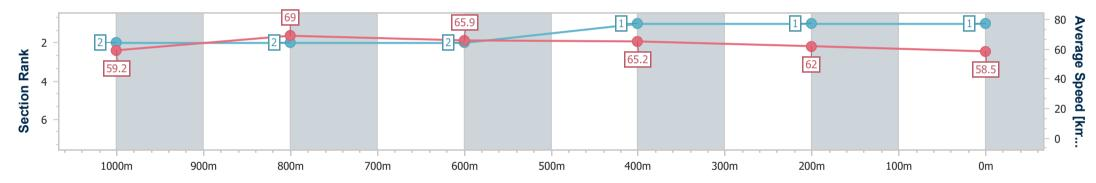
Aguis Park Gold Coast Poly QLD Professional

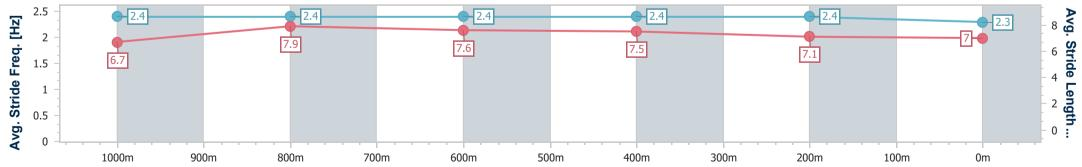
Race 2: LIFEFLIGHT LOTTERIES BENCHMARK 62 Handicap - AQUIS PARK 1200m



31 August 2024 - 13:20 Track Rating: Synthetic, Weather: Fine, Rail Position: True

Section	Overall	1000m	800m	600m	400m	200m				
Section Times	1:09.01 [1] (0:12.17)	0:56.84 [2] (0:10.56)	0:46.28 [2] (0:11.11)	0:35.17 [2] (0:11.12)	0:24.05 [1] (0:11.69)	0:12.36 [1] (0:12.36)				
Average Speed [km/h]	59.2	69.0	65.9	65.2	62.0	58.5				
Top Speed [km/h]	69.9	70.0	67.4	67.5	62.7	61.2				
Avg. Dist. to Rail [m]	5.8	2.5	3.2	2.4	2.4	4.4				
Avg. Stride Freq. [Hz]	2.4	2.4	2.4	2.4	2.4	2.3				
Avg. Stride Length [m]	6.7	7.9	7.6	7.5	7.1	7.0				





Report Created: Sat 31 August 2024 13:38 GMT+10

Ranking at each section and finish []

No data available at this section $\{a_i^*\}_{i=1,\dots,n-1}$

No data available NA



Page 2/8

7

Horse/Jockey Name	Neoclassicism
Final Rank	2
Fastest Section Time (Section)	0:10.53 (1000m)
Top Speed [km/h] (Section)	69.9 (Overall)
Race State	Finished

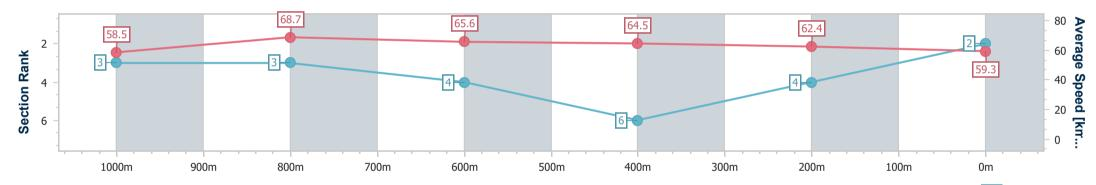
Aquis Park Gold Coast Poly QLD Professional

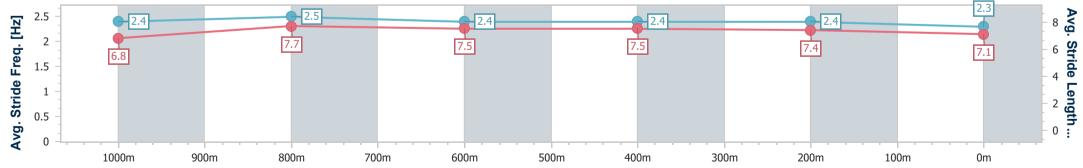
Race 2: LIFEFLIGHT LOTTERIES BENCHMARK 62 Handicap - AQUIS PARK 1200m

31 August 2024 - 13:20

Track Rating: Synthetic, Weather: Fine, Rail Position: True

Section	Overall	1000m	800m	600m	400m	200m				
Section Times	1:09.11 [2] (0:12.30)	0:56.81 [3] (0:10.53)	0:46.28 [3] (0:11.14)	0:35.14 [4] (0:11.36)	0:23.78 [6] (0:11.54)	0:12.24 [4] (0:12.24)				
Average Speed [km/h]	58.5	68.7	65.6	64.5	62.4	59.3				
Top Speed [km/h]	69.9	69.7	66.9	66.2	64.8	61.2				
Avg. Dist. to Rail [m]	1.4	1.0	3.0	3.1	2.4	5.7				
Avg. Stride Freq. [Hz]	2.4	2.5	2.4	2.4	2.4	2.3				
Avg. Stride Length [m]	6.8	7.7	7.5	7.5	7.4	7.1				





Report Created: Sat 31 August 2024 13:38 GMT+10

Ranking at each section and finish []

No data available at this section -0----

No data available NA



Page 3/8

E

Т

Ghost Hunter
3
0:10.50 (1000m)
70.1 (1000m)
Finished



Race 2: LIFEFLIGHT LOTTERIES BENCHMARK 62 Handicap - AQUIS PARK 1200m

31 August 2024 - 13:20

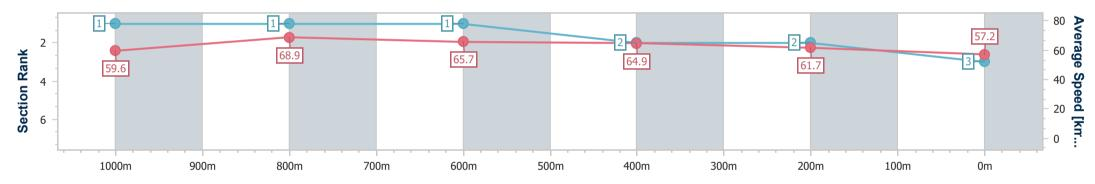
Page 4/8

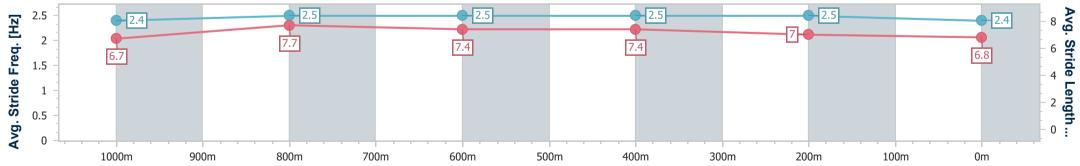
TRIPLESDATA

Track Rating: Synthetic, Weather: Fine, Rail Position: True

data processed by

Section	Overall	1000m	800m	600m	400m	200m				
Section Times	1:09.24 [3] (0:12.08)	0:57.16 [1] (0:10.50)	0:46.66 [1] (0:11.18)	0:35.48 [1] (0:11.21)	0:24.27 [2] (0:11.73)	0:12.54 [2] (0:12.54)				
Average Speed [km/h]	59.6	68.9	65.7	64.9	61.7	57.2				
Top Speed [km/h]	69.8	70.1	66.5	66.6	63.1	60.8				
Avg. Dist. to Rail [m]	4.8	1.5	3.2	2.6	3.1	4.4				
Avg. Stride Freq. [Hz]	2.4	2.5	2.5	2.5	2.5	2.4				
Avg. Stride Length [m]	6.7	7.7	7.4	7.4	7.0	6.8				





Report Created: Sat 31 August 2024 13:38 GMT+10

Ranking at each section and finish []

No data available at this section $\{a_i^*\}_{i=1,\dots,n-1}$

No data available NA

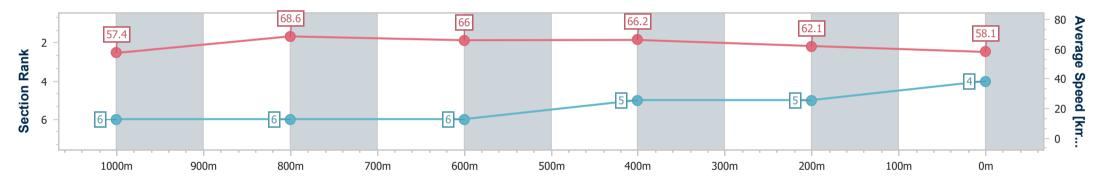
Horse/Jockey Name	Aheadofhistime
Final Rank	4
Fastest Section Time (Section)	0:10.55 (1000m)
Top Speed [km/h] (Section)	69.9 (1000m)
Race State	Finished

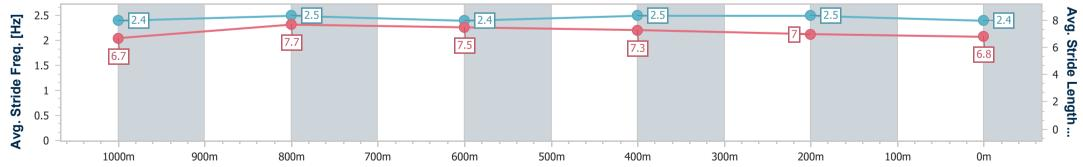
Race 2: LIFEFLIGHT LOTTERIES BENCHMARK 62 Handicap - AQUIS PARK 1200m

31 August 2024 - 13:20

Track Rating: Synthetic, Weather: Fine, Rail Position: True

Section	Overall	1000m	800m	600m	400m	200m				
Section Times	1:09.24 [4] (0:12.59)	0:56.65 [6] (0:10.55)	0:46.10 [6] (0:11.01)	0:35.09 [6] (0:11.03)	0:24.06 [5] (0:11.70)	0:12.36 [5] (0:12.36)				
Average Speed [km/h]	57.4	68.6	66.0	66.2	62.1	58.1				
Top Speed [km/h]	69.0	69.9	68.0	67.3	65.5	60.5				
Avg. Dist. to Rail [m]	3.2	1.9	1.9	3.3	5.0	8.7				
Avg. Stride Freq. [Hz]	2.4	2.5	2.4	2.5	2.5	2.4				
Avg. Stride Length [m]	6.7	7.7	7.5	7.3	7.0	6.8				





Report Created: Sat 31 August 2024 13:38 GMT+10

Ranking at each section and finish []

No data available at this section -0----

No data available NA



Page 5/8

Horse/Jockey Name	Count Nicholas
Final Rank	5
Fastest Section Time (Section)	0:10.54 (1000m)
Top Speed [km/h] (Section)	70.8 (1000m)
Race State	Finished

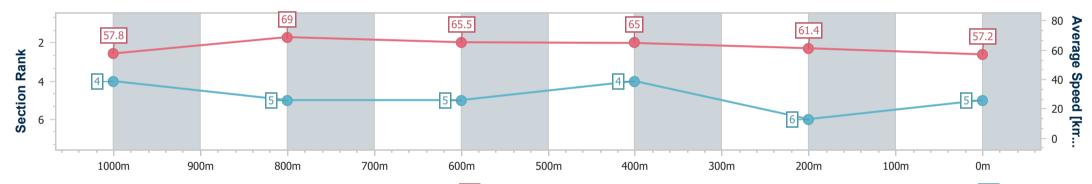
Aguis Park Gold Coast Poly QLD Professional

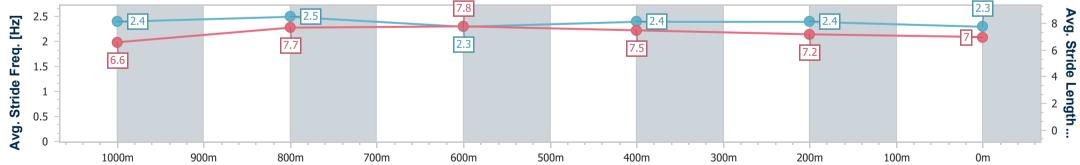
Race 2: LIFEFLIGHT LOTTERIES BENCHMARK 62 Handicap - AQUIS PARK 1200m

31 August 2024 - 13:20

Track Rating: Synthetic, Weather: Fine, Rail Position: True

Section	Overall	1000m	800m	600m	400m	200m				
Section Times	1:09.56 [5] (0:12.41)	0:57.15 [4] (0:10.54)	0:46.61 [5] (0:11.05)	0:35.56 [5] (0:11.17)	0:24.39 [4] (0:11.75)	0:12.64 [6] (0:12.64)				
Average Speed [km/h]	57.8	69.0	65.5	65.0	61.4	57.2				
Top Speed [km/h]	70.7	70.8	66.5	66.9	62.6	59.7				
Avg. Dist. to Rail [m]	2.6	1.6	1.2	1.4	2.1	3.6				
Avg. Stride Freq. [Hz]	2.4	2.5	2.3	2.4	2.4	2.3				
Avg. Stride Length [m]	6.6	7.7	7.8	7.5	7.2	7.0				





Report Created: Sat 31 August 2024 13:38 GMT+10

Ranking at each section and finish []

No data available at this section -0----

No data available NA



Page 6/8

E

Т

lorse/Jockey Name	I Am Voodoo
Final Rank	6
astest Section Time (Section)	0:10.44 (1000m)
op Speed [km/h] (Section)	69.6 (1000m)
Race State	Finished

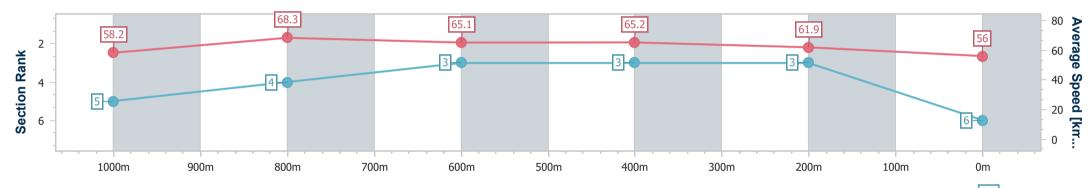


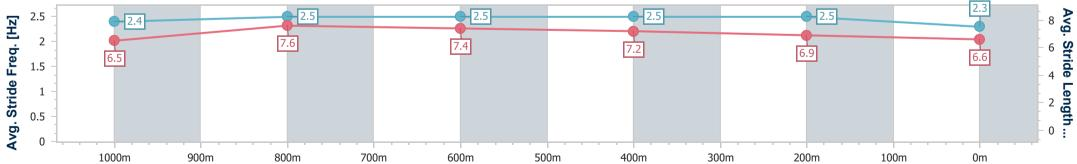
Race 2: LIFEFLIGHT LOTTERIES BENCHMARK 62 Handicap - AQUIS PARK 1200m



31 August 2024 - 13:20 Track Rating: Synthetic, Weather: Fine, Rail Position: True

Section	Overall	1000m	800m	600m	400m	200m			
Section Times	1:09.67 [6] (0:12.43)	0:57.24 [5] (0:10.44)	0:46.80 [4] (0:11.06)	0:35.74 [3] (0:11.15)	0:24.59 [3] (0:11.68)	0:12.91 [3] (0:12.91)			
Average Speed [km/h]	58.2	68.3	65.1	65.2	61.9	56.0			
Top Speed [km/h]	69.4	69.6	67.0	66.2	63.0	61.2			
Avg. Dist. to Rail [m]	0.6	1.9	0.8	1.9	1.8	3.1			
Avg. Stride Freq. [Hz]	2.4	2.5	2.5	2.5	2.5	2.3			
Avg. Stride Length [m]	6.5	7.6	7.4	7.2	6.9	6.6			





Report Created: Sat 31 August 2024 13:38 GMT+10

Ranking at each section and finish []


No data available at this section -0----

No data available NA



Page 7/8

Horse/Jockey Name	Marleedoone
Final Rank	7
Fastest Section Time (Section)	0:10.69 (1000m)
Top Speed [km/h] (Section)	68.6 (1000m)
Race State	Finished

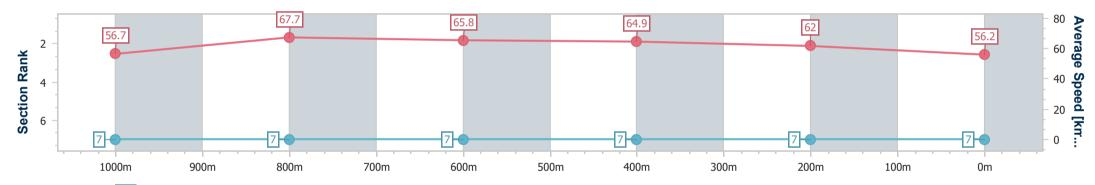


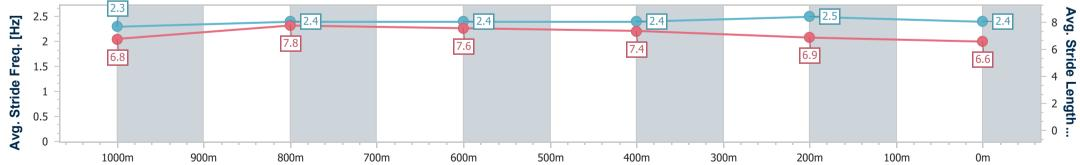
Race 2: LIFEFLIGHT LOTTERIES BENCHMARK 62 Handicap - AQUIS PARK 1200m



31 August 2024 - 13:20 Track Rating: Synthetic, Weather: Fine, Rail Position: True

Section	Overall	1000m	800m	600m	400m	200m				
Section Times	1:10.21 [7] (0:12.72)	0:57.49 [7] (0:10.69)	0:46.80 [7] (0:11.04)	0:35.76 [7] (0:11.23)	0:24.53 [7] (0:11.67)	0:12.86 [7] (0:12.86)				
Average Speed [km/h]	56.7	67.7	65.8	64.9	62.0	56.2				
Top Speed [km/h]	67.8	68.6	66.8	66.1	63.4	61.2				
Avg. Dist. to Rail [m]	1.2	1.6	1.8	2.6	3.7	7.0				
Avg. Stride Freq. [Hz]	2.3	2.4	2.4	2.4	2.5	2.4				
Avg. Stride Length [m]	6.8	7.8	7.6	7.4	6.9	6.6				





Report Created: Sat 31 August 2024 13:38 GMT+10

Ranking at each section and finish []

No data available at this section -0----

No data available NA



Page 8/8



Race 3: TAB WE'RE ON BENCHMARK 68 Handicap - 1540m

31 August 2024 - 13:54



Track Rating: Synthetic, Weather: Fine, Rail Position: True

Section Field		S				Overall 1:31.22 (0:09.64)	1400m 1:21.58 (0:11.90)	1200m 1:09.68 (0:11.53)	1000m 0:58.15 (0:11.21)	800m 0:46.94 (0:11.13)	600m 0:35.81 (0:11.63)	400m 0:24.18 (0:11.75)	Last 600m 0:35.81	
Rank	TAE	3 Horse/Jockey	Barrier	Top Speed [km/h]	Fastest Section									Distance Travelled [m]
1	2	GOOD LIEUTENANT	6	64.8	0:09.73	1:31.22 [1]	1:21.49 [2]	1:09.68 [1]	0:58.15 [1]	0:46.94 [1]	0:35.79 [2]	0:24.16 [2]	0:35.79	
		Michael Cahill		800m	Overall	(0:09.73)	(0:11.81)	(0:11.53)	(0:11.21)	(0:11.15)	(0:11.63)	(0:11.73)		
2	1	SILVER WARRIOR	1	65.1	0:09.73	1:31.56 [2]	1:21.83 [3]	1:09.93 [2]	0:58.20 [4]	0:47.04 [3]	0:35.96 [3]	0:24.39 [3]	0:35.96	-5
		Jace McMurray		800m	Overall	(0:09.73)	(0:11.90)	(0:11.73)	(0:11.16)	(0:11.08)	(0:11.57)	(0:11.93)		
3	6	SCOTTISH PRINCE	7	65.9	0:10.03	1:31.94 [3]	1:21.91 [5]	1:10.21 [4]	0:58.84 [2]	0:47.66 [2]	0:36.53 [1]	0:24.90 [1]	0:36.53	+1
		Shania Willis		800m	Overall	(0:10.03)	(0:11.70)	(0:11.37)	(0:11.18)	(0:11.13)	(0:11.63)	(0:12.11)		
4	3	MENSA MAESTRO	3	65.6	0:10.16	1:32.80 [4]	1:22.64 [6]	1:11.00 [5]	0:59.34 [6]	0:48.14 [5]	0:36.94 [5]	0:25.46 [4]	0:36.94	-4
		Dan McGillivray		800m	Overall	(0:10.16)	(0:11.64)	(0:11.66)	(0:11.20)	(0:11.20)	(0:11.48)	(0:12.09)		
5	5	NOBLE STYLE	2	65.0	0:09.64	1:33.38 [5]	1:23.74 [1]	1:11.73 [3]	1:00.04 [3]	0:48.83 [4]	0:37.57 [4]	0:25.82 [5]	0:37.57	-1
		Amy Graham		1000m	Overall	(0:09.64)	(0:12.01)	(0:11.69)	(0:11.21)	(0:11.26)	(0:11.75)	(0:12.45)		
6	7	EMMY REGINA	8	65.3	0:09.93	1:33.90 [6]	1:23.97 [4]	1:12.06 [6]	1:00.45 [5]	0:49.23 [6]	0:38.00 [6]	0:26.26 [6]	0:38.00	+4
		Micheal Hellyer		800m	Overall	(0:09.93)	(0:11.91)	(0:11.61)	(0:11.22)	(0:11.23)	(0:11.74)	(0:12.70)		

Scratched: Midnight Boom (#8), Hulkamania (#4)

Report Created: Sat 31 August 2024 14:06 GMT+1 (Note: Timing is based on position data)

- [] Ranking at each section and finish
- -:--- No data available at this section

NA No data available

SCN Saddle cloth number DNF Did not finish

DNT Did not track



Page 1/8



Race 3: TAB WE'RE ON BENCHMARK 68 Handicap - 1540m

31 August 2024 - 13:54



Track Rating: Synthetic, Weather: Fine, Rail Position: True

Sectio Field		5				200m 0:12.43 (0:12.43)			Last 600m 0:35.81	
Rank	ТАВ	B Horse/Jockey	Barrier	Top Speed [km/h]	Fastest Section		Margin			Distance Travelled [m]
1	2	GOOD LIEUTENANT	6	64.8	0:09.73	0:12.43 [1]	1:31.22		0:35.79	
		Michael Cahill		800m	Overall	(0:12.43)				
2	1	SILVER WARRIOR	1	65.1	0:09.73	0:12.46 [2]	1.8L		0:35.96	-5
		Jace McMurray		800m	Overall	(0:12.46)				
3	6	SCOTTISH PRINCE	7	65.9	0:10.03	0:12.79 [3]	3.8L		0:36.53	+1
		Shania Willis		800m	Overall	(0:12.79)				
4	3	MENSA MAESTRO	3	65.6	0:10.16	0:13.37 [4]	8.8L		0:36.94	-4
		Dan McGillivray		800m	Overall	(0:13.37)				
5	5	NOBLE STYLE	2	65.0	0:09.64	0:13.37 [5]	12.1L		0:37.57	-1
		Amy Graham		1000m	Overall	(0:13.37)				
6	7	EMMY REGINA	8	65.3	0:09.93	0:13.56 [6]	15.1L		0:38.00	+4
		Micheal Hellyer		800m	Overall	(0:13.56)				

Scratched: Midnight Boom (#8), Hulkamania (#4)

Report Created: Sat 31 August 2024 14:06 GMT+1 (Note: Timing is based on position data)

- [] Ranking at each section and finish
- -:--- No data available at this section

NA No data available

SCN Saddle cloth number DNF Did not finish

T Did not finish

DNT Did not track



Page 2/8

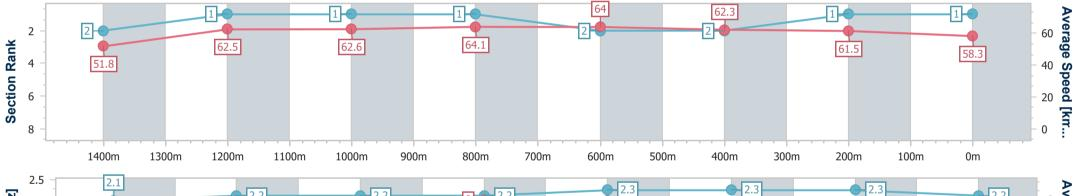
Horse/Jockey Name	Good Lieutenant
Final Rank	1
Fastest Section Time (Section)	0:09.73 (Overall)
Top Speed [km/h] (Section)	64.8 (800m)
Race State	Finished

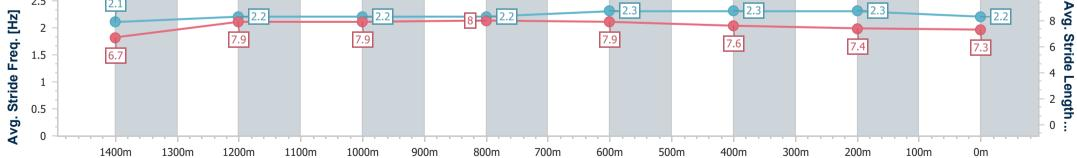
Race 3: TAB WE'RE ON BENCHMARK 68 Handicap - 1540m



31 August 2024 - 13:54 Track Rating: Synthetic, Weather: Fine, Rail Position: True

Section	Overall	1400m	1200m	1000m	800m	600m	400m	200m			
Section Times	1:31.22 [1] (0:09.73)	1:21.49 [2] (0:11.81)	1:09.68 [1] (0:11.53)	0:58.15 [1] (0:11.21)	0:46.94 [1] (0:11.15)	0:35.79 [2] (0:11.63)	0:24.16 [2] (0:11.73)	0:12.43 [1] (0:12.43)			
Average Speed [km/h]	51.8	62.5	62.6	64.1	64.0	62.3	61.5	58.3			
Top Speed [km/h]	61.9	63.8	64.7	64.4	64.8	63.8	62.9	59.8			
Avg. Dist. to Rail [m]	4.2	3.4	2.6	0.4	1.4	1.5	1.4	0.4			
Avg. Stride Freq. [Hz]	2.1	2.2	2.2	2.2	2.3	2.3	2.3	2.2			
Avg. Stride Length [m]	6.7	7.9	7.9	8.0	7.9	7.6	7.4	7.3			





Report Created: Sat 31 August 2024 14:06 GMT+10

[] Ranking at each section and finish

-:--- No data available at this section

NA No data available



Page 3/8

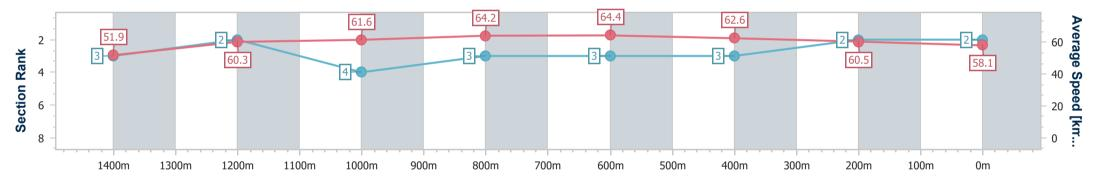
Horse/Jockey Name	Silver Warrior
Final Rank	2
Fastest Section Time (Section)	0:09.73 (Overall)
Top Speed [km/h] (Section)	65.1 (800m)
Race State	Finished

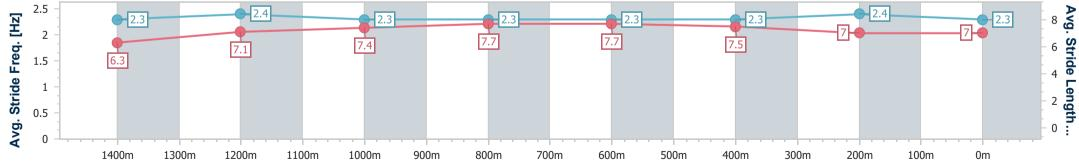
Race 3: TAB WE'RE ON BENCHMARK 68 Handicap - 1540m



31 August 2024 - 13:54 Track Rating: Synthetic, Weather: Fine, Rail Position: True

Section	Overall	1400m	1200m	1000m	800m	600m	400m	200m			
Section Times	1:31.56 [2] (0:09.73)	1:21.83 [3] (0:11.90)	1:09.93 [2] (0:11.73)	0:58.20 [4] (0:11.16)	0:47.04 [3] (0:11.08)	0:35.96 [3] (0:11.57)	0:24.39 [3] (0:11.93)	0:12.46 [2] (0:12.46)			
Average Speed [km/h]	51.9	60.3	61.6	64.2	64.4	62.6	60.5	58.1			
Top Speed [km/h]	60.4	61.6	63.7	64.9	65.1	63.9	61.9	60.3			
Avg. Dist. to Rail [m]	1.8	0.3	0.1	0.5	1.5	0.9	2.6	3.0			
Avg. Stride Freq. [Hz]	2.3	2.4	2.3	2.3	2.3	2.3	2.4	2.3			
Avg. Stride Length [m]	6.3	7.1	7.4	7.7	7.7	7.5	7.0	7.0			





Report Created: Sat 31 August 2024 14:06 GMT+10

[] Ranking at each section and finish

-:--- No data available at this section

NA No data available



Page 4/8

1	
- 12	

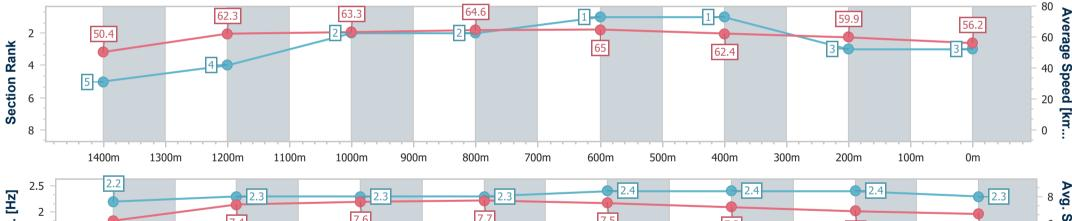
Horse/Jockey Name	Scottish Prince
Final Rank	3
Fastest Section Time (Section)	0:10.03 (Overall)
Top Speed [km/h] (Section)	65.9 (800m)
Race State	Finished

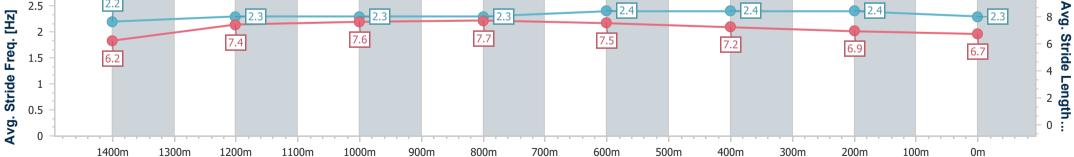
Race 3: TAB WE'RE ON BENCHMARK 68 Handicap - 1540m



31 August 2024 - 13:54 Track Rating: Synthetic, Weather: Fine, Rail Position: True

Section	Overall	1400m	1200m	1000m	800m	600m	400m	200m			
Section Times	1:31.94 [3] (0:10.03)	1:21.91 [5] (0:11.70)	1:10.21 [4] (0:11.37)	0:58.84 [2] (0:11.18)	0:47.66 [2] (0:11.13)	0:36.53 [1] (0:11.63)	0:24.90 [1] (0:12.11)	0:12.79 [3] (0:12.79)			
Average Speed [km/h]	50.4	62.3	63.3	64.6	65.0	62.4	59.9	56.2			
Top Speed [km/h]	61.5	62.9	64.5	65.3	65.9	64.6	60.7	58.4			
Avg. Dist. to Rail [m]	4.5	1.6	1.7	0.8	0.7	2.2	2.0	1.6			
Avg. Stride Freq. [Hz]	2.2	2.3	2.3	2.3	2.4	2.4	2.4	2.3			
Avg. Stride Length [m]	6.2	7.4	7.6	7.7	7.5	7.2	6.9	6.7			





Report Created: Sat 31 August 2024 14:06 GMT+10

[] Ranking at each section and finish

-:--- No data available at this section

NA No data available



Page 5/8

|--|

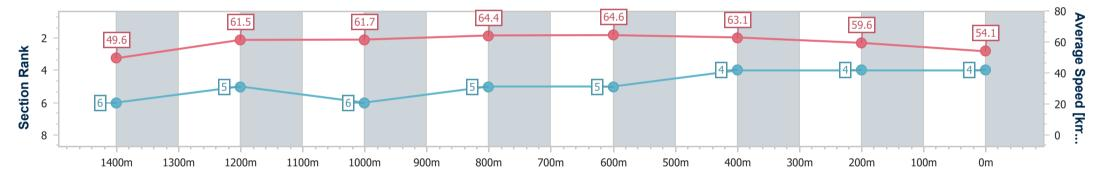
Horse/Jockey Name	Mensa Maestro						
Final Rank	4						
Fastest Section Time (Section)	0:10.16 (Overall)						
Top Speed [km/h] (Section)	65.6 (800m)						
Race State	Finished						

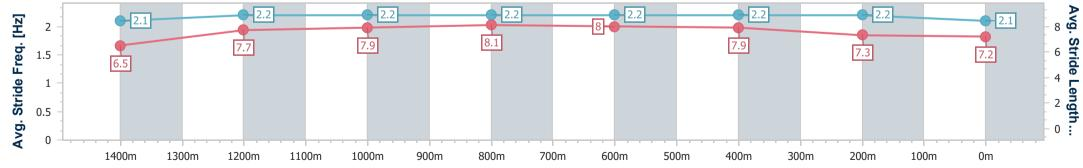
Race 3: TAB WE'RE ON BENCHMARK 68 Handicap - 1540m



31 August 2024 - 13:54 Track Rating: Synthetic, Weather: Fine, Rail Position: True

Section	Overall	1400m	1200m	1000m	800m	600m	400m	200m			
Section Times	1:32.80 [4] (0:10.16)	1:22.64 [6] (0:11.64)	1:11.00 [5] (0:11.66)	0:59.34 [6] (0:11.20)	0:48.14 [5] (0:11.20)	0:36.94 [5] (0:11.48)	0:25.46 [4] (0:12.09)	0:13.37 [4] (0:13.37)			
Average Speed [km/h]	49.6	61.5	61.7	64.4	64.6	63.1	59.6	54.1			
Top Speed [km/h]	61.0	62.4	62.4	65.6	65.6	64.4	61.9	57.4			
Avg. Dist. to Rail [m]	1.7	0.5	0.7	0.4	1.1	1.5	0.6	0.3			
Avg. Stride Freq. [Hz]	2.1	2.2	2.2	2.2	2.2	2.2	2.2	2.1			
Avg. Stride Length [m]	6.5	7.7	7.9	8.1	8.0	7.9	7.3	7.2			





Report Created: Sat 31 August 2024 14:06 GMT+10

[] Ranking at each section and finish

-:--- No data available at this section

NA No data available



Page 6/8

Horse/Jockey Name	Noble Style
Final Rank	5
Fastest Section Time (Section)	0:09.64 (Overall)
Top Speed [km/h] (Section)	65.0 (1000m)
Race State	Finished

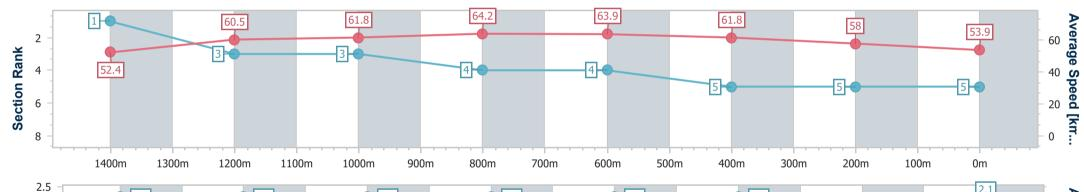
Aguis Park Gold Coast Poly QLD Professional

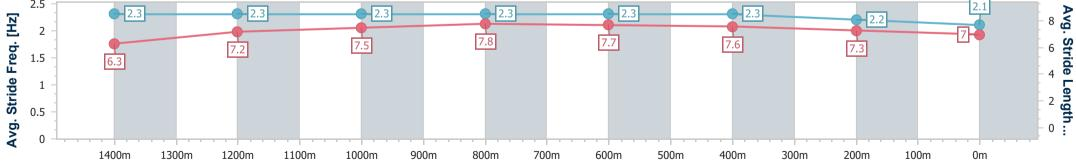
Race 3: TAB WE'RE ON BENCHMARK 68 Handicap - 1540m



31 August 2024 - 13:54 Track Rating: Synthetic, Weather: Fine, Rail Position: True

Section	Overall	1400m	1200m	1000m	800m	600m	400m	200m			
Section Times	1:33.38 [5] (0:09.64)	1:23.74 [1] (0:12.01)	1:11.73 [3] (0:11.69)	1:00.04 [3] (0:11.21)	0:48.83 [4] (0:11.26)	0:37.57 [4] (0:11.75)	0:25.82 [5] (0:12.45)	0:13.37 [5] (0:13.37)			
Average Speed [km/h]	52.4	60.5	61.8	64.2	63.9	61.8	58.0	53.9			
Top Speed [km/h]	61.6	61.6	63.7	65.0	64.4	64.4	59.2	56.1			
Avg. Dist. to Rail [m]	2.8	1.3	0.7	0.6	0.9	2.0	1.2	2.3			
Avg. Stride Freq. [Hz]	2.3	2.3	2.3	2.3	2.3	2.3	2.2	2.1			
Avg. Stride Length [m]	6.3	7.2	7.5	7.8	7.7	7.6	7.3	7.0			





Report Created: Sat 31 August 2024 14:06 GMT+10

Ranking at each section and finish []

No data available at this section $\{a_i^*\}_{i=1,\dots,n-1}$

No data available NA



Page 7/8

Horse/Jockey Name	Emmy Regina
Final Rank	6
Fastest Section Time (Section)	0:09.93 (Overall)
Top Speed [km/h] (Section)	65.3 (800m)
Race State	Finished

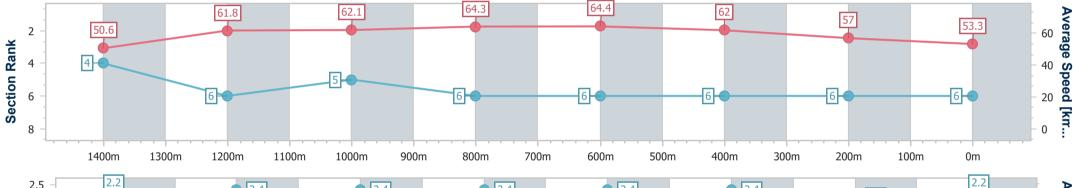
Aguis Park Gold Coast Poly QLD Professional

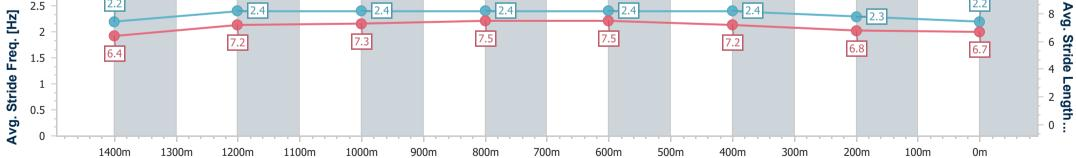
Race 3: TAB WE'RE ON BENCHMARK 68 Handicap - 1540m



31 August 2024 - 13:54 Track Rating: Synthetic, Weather: Fine, Rail Position: True

Section	Overall	1400m	1200m	1000m	800m	600m	400m	200m			
Section Times	1:33.90 [6] (0:09.93)	1:23.97 [4] (0:11.91)	1:12.06 [6] (0:11.61)	1:00.45 [5] (0:11.22)	0:49.23 [6] (0:11.23)	0:38.00 [6] (0:11.74)	0:26.26 [6] (0:12.70)	0:13.56 [6] (0:13.56)			
Average Speed [km/h]	50.6	61.8	62.1	64.3	64.4	62.0	57.0	53.3			
Top Speed [km/h]	61.4	63.1	63.0	65.1	65.3	64.9	58.8	55.5			
Avg. Dist. to Rail [m]	6.0	2.9	2.8	1.3	1.4	2.2	2.4	4.1			
Avg. Stride Freq. [Hz]	2.2	2.4	2.4	2.4	2.4	2.4	2.3	2.2			
Avg. Stride Length [m]	6.4	7.2	7.3	7.5	7.5	7.2	6.8	6.7			





Report Created: Sat 31 August 2024 14:06 GMT+10

Ranking at each section and finish []

No data available at this section $\{a_i^*\}_{i=1,\dots,n-1}$

No data available NA



Page 8/8



Aquis Park Gold Coast Poly QLD Professional Race 4: SILKS UNDER THE STARS 20TH DECEMBER QTIS Three-Year-Old Maiden Plate - 1050m 31 August 2024 - 14:30



Track Rating: Synthetic, Weather: Fine, Rail Position: True

Section Field		;				Overall 0:59.41 (0:03.54)	1000m 0:55.87 (0:10.83)	800m 0:45.04 (0:10.76)	600m 0:34.28 (0:11.30)	400m 0:22.98 (0:11.54)	200m 0:11.44 (0:11.44)		Last 600m 0:34.28	
Rank	TAB	Horse/Jockey	Barrier	Top Speed [km/h]	Fastest Section							Margin		Distance Travelled [m]
1	10	READY TO SCHIPP	3	71.0	0:03.79	0:59.41 [1]	0:55.62 [4]	0:45.04 [1]	0:34.28 [1]	0:22.95 [3]	0:11.44 [1]	0:59.41	0:34.28	
		Sean Cormack		1000m	Overall	(0:03.79)	(0:10.58)	(0:10.76)	(0:11.33)	(0:11.51)	(0:11.44)			
2	2	HE'S A WEAPON	5	70.6	0:03.68	1:00.23 [2]	0:56.55 [3]	0:45.80 [4]	0:34.95 [4]	0:23.79 [2]	0:12.07 [2]	4.8L	0:34.95	+4
		Rob Thorburn		1000m	Overall	(0:03.68)	(0:10.75)	(0:10.85)	(0:11.16)	(0:11.72)	(0:12.07)			
3	6	AIMA SUN	6	69.8	0:03.88	1:00.77 [3]	0:56.89 [6]	0:46.05 [5]	0:35.35 [6]	0:24.14 [4]	0:12.28 [4]	7.8L	0:35.35	+4
		Nozi Tomizawa		800m	Overall	(0:03.88)	(0:10.84)	(0:10.70)	(0:11.21)	(0:11.86)	(0:12.28)			
4	3	NIRVANA THE STORM	2	70.2	0:03.66	1:00.92 [4]	0:57.26 [2]	0:46.54 [2]	0:35.72 [2]	0:24.49 [1]	0:12.67 [3]	8.6L	0:35.72	-5
		Dan McGillivray		1000m	Overall	(0:03.66)	(0:10.72)	(0:10.82)	(0:11.23)	(0:11.82)	(0:12.67)			
5	1	CABO CASANOVA	8	71.3	0:04.18	1:01.04 [5]	0:56.86 [8]	0:46.14 [6]	0:35.69 [5]	0:24.34 [6]	0:12.49 [5]	9.1L	0:35.69	-1
		Brooke Ainsworth		1000m	Overall	(0:04.18)	(0:10.72)	(0:10.45)	(0:11.35)	(0:11.85)	(0:12.49)			
6	5	STEEVEE WONDERFUL	10	70.0	0:03.54	1:01.23 [6]	0:57.69 [1]	0:46.82 [3]	0:35.96 [3]	0:24.60 [5]	0:12.47 [7]	10.1L	0:35.96	+8
		Jace McMurray		1000m	Overall	(0:03.54)	(0:10.87)	(0:10.86)	(0:11.36)	(0:12.13)	(0:12.47)			
7	4	SIDLED	7	70.1	0:03.82	1:01.25 [7]	0:57.43 [5]	0:46.27 [7]	0:35.52 [8]	0:24.46 [7]	0:12.47 [8]	10.2L	0:35.52	+8
		Chris Meehan		600m	Overall	(0:03.82)	(0:11.16)	(0:10.75)	(0:11.06)	(0:11.99)	(0:12.47)			
8	11	SECRET CAVIAR	9	70.9	0:04.01	1:01.30 [8]	0:57.29 [7]	0:46.32 [8]	0:35.79 [7]	0:24.49 [8]	0:12.56 [6]	10.4L	0:35.79	+4
		Girish Goomany		1000m	Overall	(0:04.01)	(0:10.97)	(0:10.53)	(0:11.30)	(0:11.93)	(0:12.56)			

Scratched: Little Iffy (#8), One Dream Away (#9), Joy A Plenty (#7)

Report Created: Sat 31 August 2024 14:48 GMT+1 (Note: Timing is based on position data)

- [] Ranking at each section and finish
- -:--- No data available at this section

NA No data available

SCN Saddle cloth number

DNF Did not finish

DNT Did not track



Page 1/9

A	
- 11	

Horse/Jockey Name	Ready To Schipp
Final Rank	1
Fastest Section Time (Section)	0:03.79 (Overall)
Top Speed [km/h] (Section)	71.0 (1000m)
Race State	Finished

Aquis Park Gold Coast Poly QLD Professional

Race 4: SILKS UNDER THE STARS 20TH DECEMBER QTIS Three-Year-Old Maiden Plate - 1050m



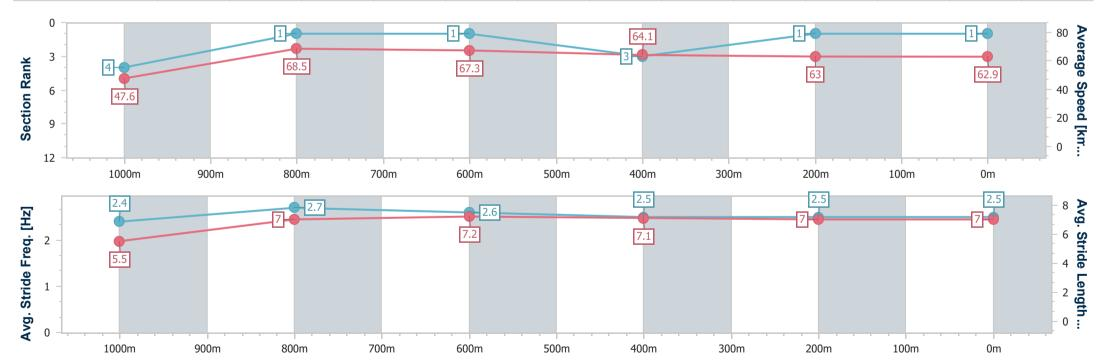
Page 2/9

TRIPLESDATA

31 August 2024 - 14:30 Track Rating: Synthetic, Weather: Fine, Rail Position: True

data processed by

Section	Overall	1000m	800m	600m	400m	200m				
Section Times	0:59.41 [1] (0:03.79)	0:55.62 [4] (0:10.58)	0:45.04 [1] (0:10.76)	0:34.28 [1] (0:11.33)	0:22.95 [3] (0:11.51)	0:11.44 [1] (0:11.44)				
Average Speed [km/h]	47.6	68.5	67.3	64.1	63.0	62.9				
Top Speed [km/h]	58.9	71.0	69.1	66.4	64.5	63.9				
Avg. Dist. to Rail [m]	2.2	1.4	1.5	1.7	4.0	4.0				
Avg. Stride Freq. [Hz]	2.4	2.7	2.6	2.5	2.5	2.5				
Avg. Stride Length [m]	5.5	7.0	7.2	7.1	7.0	7.0				



Report Created: Sat 31 August 2024 14:48 GMT+10

Ranking at each section and finish []

No data available at this section $\{a_i^*\}_{i=1,\dots,n-1}$

No data available NA

Horse/Jockey Name	He's A Weapon
Final Rank	2
Fastest Section Time (Section)	0:03.68 (Overall)
Top Speed [km/h] (Section)	70.6 (1000m)
Race State	Finished

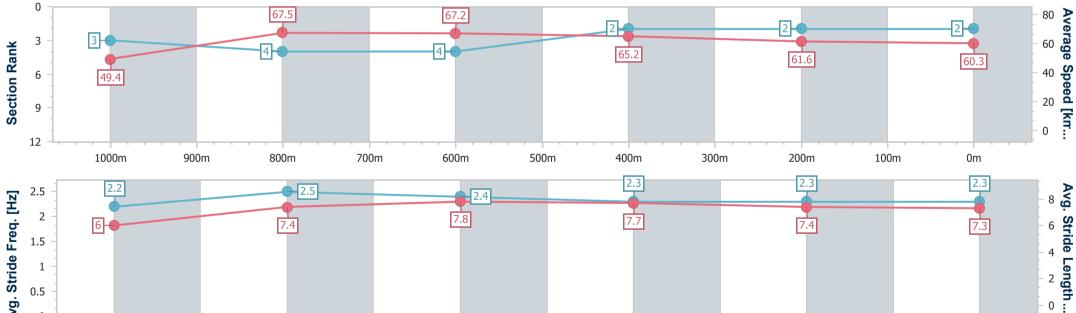


Race 4: SILKS UNDER THE STARS 20TH DECEMBER QTIS Three-Year-Old Maiden Plate - 1050m



31 August 2024 - 14:30 Track Rating: Synthetic, Weather: Fine, Rail Position: True

Section	Overall	1000m	800m	600m	400m	200m				
Section Times	1:00.23 [2] (0:03.68)	0:56.55 [3] (0:10.75)	0:45.80 [4] (0:10.85)	0:34.95 [4] (0:11.16)	0:23.79 [2] (0:11.72)	0:12.07 [2] (0:12.07)				
Average Speed [km/h]	49.4	67.5	67.2	65.2	61.6	60.3				
Top Speed [km/h]	57.0	70.6	68.3	67.5	63.0	61.5				
Avg. Dist. to Rail [m]	3.8	3.2	2.1	2.4	3.6	4.4				
Avg. Stride Freq. [Hz]	2.2	2.5	2.4	2.3	2.3	2.3				
Avg. Stride Length [m]	6.0	7.4	7.8	7.7	7.4	7.3				



Avg. Stride Freq. [Hz] 1 0.5 0 1000m 900m 800m 700m 600m 500m 400m 300m 200m 100m 0m

Report Created: Sat 31 August 2024 14:48 GMT+10

Ranking at each section and finish []

No data available at this section $\{a_i^*\}_{i=1,\dots,n-1}$

NA No data available



Page 3/9

E

Т

Aima Sun
3
0:03.88 (Overall)
69.8 (800m)
Finished

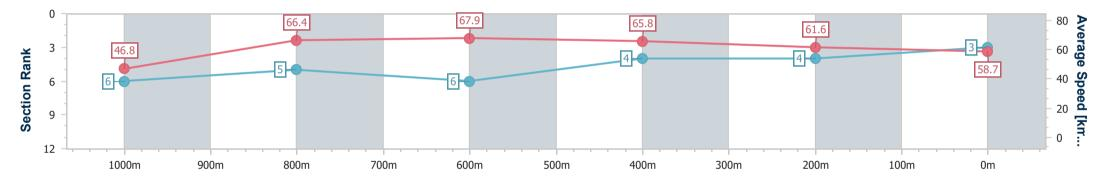


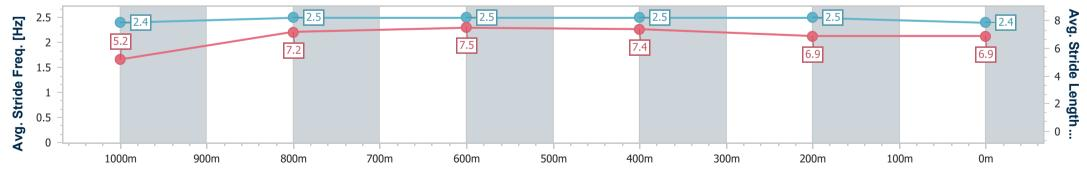
Race 4: SILKS UNDER THE STARS 20TH DECEMBER QTIS Three-Year-Old Maiden Plate - 1050m



31 August 2024 - 14:30 Track Rating: Synthetic, Weather: Fine, Rail Position: True

Section	Overall	1000m	800m	600m	400m	200m				
Section Times	1:00.77 [3] (0:03.88)	0:56.89 [6] (0:10.84)	0:46.05 [5] (0:10.70)	0:35.35 [6] (0:11.21)	0:24.14 [4] (0:11.86)	0:12.28 [4] (0:12.28)				
Average Speed [km/h]	46.8	66.4	67.9	65.8	61.6	58.7				
Top Speed [km/h]	57.8	69.7	69.8	68.0	63.4	60.3				
Avg. Dist. to Rail [m]	2.3	1.2	1.8	4.3	6.7	6.1				
Avg. Stride Freq. [Hz]	2.4	2.5	2.5	2.5	2.5	2.4				
Avg. Stride Length [m]	5.2	7.2	7.5	7.4	6.9	6.9				





Report Created: Sat 31 August 2024 14:48 GMT+10

[] Ranking at each section and finish

-:--- No data available at this section

NA No data available



Page 4/9

A	
- 11	

Horse/Jockey Name	Nirvana The Storm
Final Rank	4
Fastest Section Time (Section)	0:03.66 (Overall)
Top Speed [km/h] (Section)	70.2 (1000m)
Race State	Finished

Aquis Park Gold Coast Poly QLD Professional

Race 4: SILKS UNDER THE STARS 20TH DECEMBER QTIS Three-Year-Old Maiden Plate - 1050m



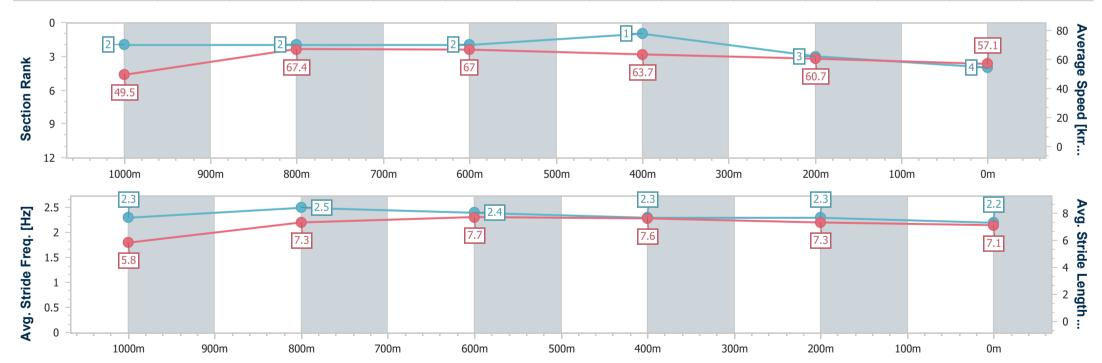
Page 5/9

TRIPLESDATA

31 August 2024 - 14:30 Track Rating: Synthetic, Weather: Fine, Rail Position: True

data processed by

Section	Overall	1000m	800m	600m	400m	200m				
Section Times	1:00.92 [4] (0:03.66)	0:57.26 [2] (0:10.72)	0:46.54 [2] (0:10.82)	0:35.72 [2] (0:11.23)	0:24.49 [1] (0:11.82)	0:12.67 [3] (0:12.67)				
Average Speed [km/h]	49.5	67.4	67.0	63.7	60.7	57.1				
Top Speed [km/h]	57.5	70.2	67.9	67.3	62.7	59.7				
Avg. Dist. to Rail [m]	0.6	0.5	1.2	1.2	1.6	1.7				
Avg. Stride Freq. [Hz]	2.3	2.5	2.4	2.3	2.3	2.2				- 10
Avg. Stride Length [m]	5.8	7.3	7.7	7.6	7.3	7.1				



Report Created: Sat 31 August 2024 14:48 GMT+10

[] Ranking at each section and finish

No data available at this section $\{a_i^*\}_{i=1,\dots,n-1}$

NA No data available

Horse/Jockey Name	Cabo Casanova
Final Rank	5
Fastest Section Time (Section)	0:04.18 (Overall)
Top Speed [km/h] (Section)	71.3 (1000m)
Race State	Finished

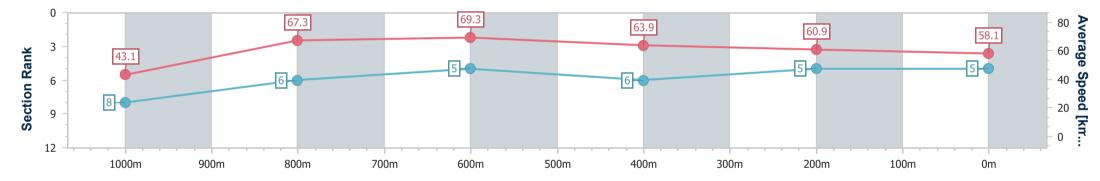


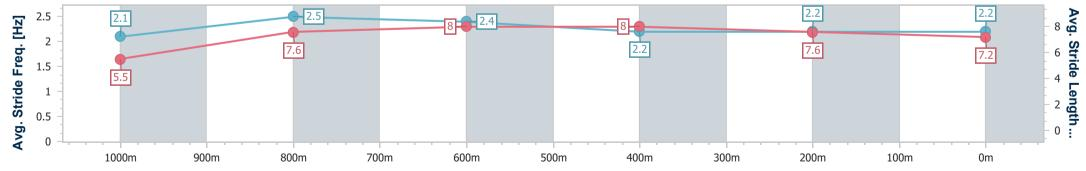
Race 4: SILKS UNDER THE STARS 20TH DECEMBER QTIS Three-Year-Old Maiden Plate - 1050m



31 August 2024 - 14:30 Track Rating: Synthetic, Weather: Fine, Rail Position: True

Section	Overall	1000m	800m	600m	400m	200m				
Section Times	1:01.04 [5] (0:04.18)	0:56.86 [8] (0:10.72)	0:46.14 [6] (0:10.45)	0:35.69 [5] (0:11.35)	0:24.34 [6] (0:11.85)	0:12.49 [5] (0:12.49)				
Average Speed [km/h]	43.1	67.3	69.3	63.9	60.9	58.1				
Top Speed [km/h]	54.3	71.3	71.3	66.9	61.7	59.6				
Avg. Dist. to Rail [m]	5.5	1.5	0.9	1.4	1.9	0.4				
Avg. Stride Freq. [Hz]	2.1	2.5	2.4	2.2	2.2	2.2				
Avg. Stride Length [m]	5.5	7.6	8.0	8.0	7.6	7.2				





Report Created: Sat 31 August 2024 14:48 GMT+10

Ranking at each section and finish []

No data available at this section -0----

No data available NA



Page 6/9

Horse/Jockey Name	Steevee Wonderful
Final Rank	6
Fastest Section Time (Section)	0:03.54 (Overall)
Top Speed [km/h] (Section)	70.0 (1000m)
Race State	Finished

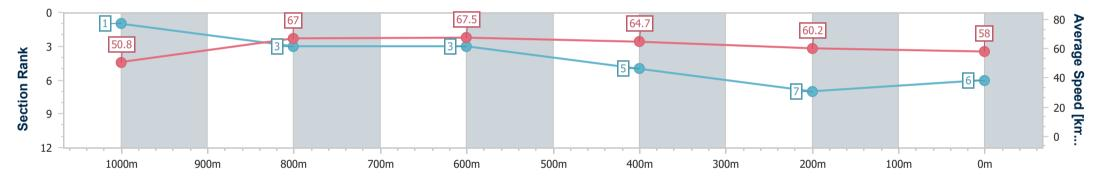


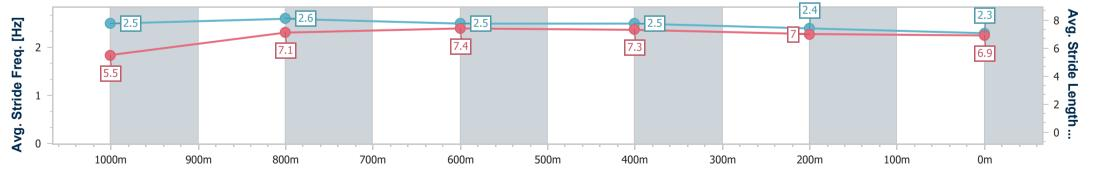
Race 4: SILKS UNDER THE STARS 20TH DECEMBER QTIS Three-Year-Old Maiden Plate - 1050m



31 August 2024 - 14:30 Track Rating: Synthetic, Weather: Fine, Rail Position: True

Section	Overall	1000m	800m	600m	400m	200m				
Section Times	1:01.23 [6] (0:03.54)	0:57.69 [1] (0:10.87)	0:46.82 [3] (0:10.86)	0:35.96 [3] (0:11.36)	0:24.60 [5] (0:12.13)	0:12.47 [7] (0:12.47)				
Average Speed [km/h]	50.8	67.0	67.5	64.7	60.2	58.0				
Top Speed [km/h]	56.6	70.0	68.7	67.1	61.9	59.6				
Avg. Dist. to Rail [m]	8.0	4.7	3.5	4.2	5.9	6.1				
Avg. Stride Freq. [Hz]	2.5	2.6	2.5	2.5	2.4	2.3				
Avg. Stride Length [m]	5.5	7.1	7.4	7.3	7.0	6.9				





Report Created: Sat 31 August 2024 14:48 GMT+10

Ranking at each section and finish []

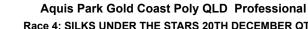
No data available at this section $\{a_i^*\}_{i=1,\dots,n-1}$

No data available NA



Page 7/9

Horse/Jockey Name	Sidled
Final Rank	7
Fastest Section Time (Section)	0:03.82 (Overall)
Top Speed [km/h] (Section)	70.1 (600m)
Race State	Finished

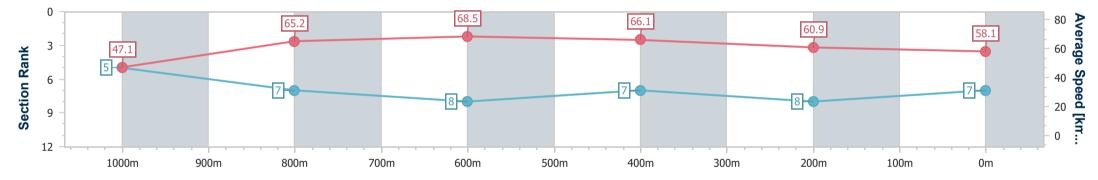


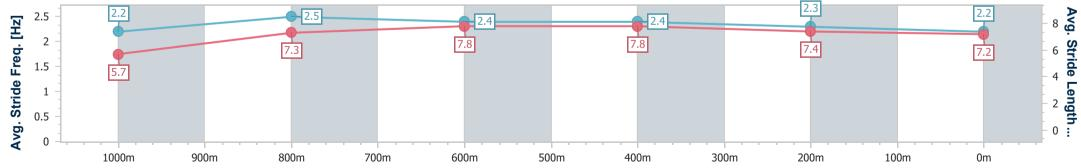
Race 4: SILKS UNDER THE STARS 20TH DECEMBER QTIS Three-Year-Old Maiden Plate - 1050m



31 August 2024 - 14:30 Track Rating: Synthetic, Weather: Fine, Rail Position: True

Section	Overall	1000m	800m	600m	400m	200m				
Section Times	1:01.25 [7] (0:03.82)	0:57.43 [5] (0:11.16)	0:46.27 [7] (0:10.75)	0:35.52 [8] (0:11.06)	0:24.46 [7] (0:11.99)	0:12.47 [8] (0:12.47)				
Average Speed [km/h]	47.1	65.2	68.5	66.1	60.9	58.1				
Top Speed [km/h]	55.6	69.7	69.3	70.1	63.3	59.2				
Avg. Dist. to Rail [m]	5.4	4.1	3.6	3.6	7.7	8.2				
Avg. Stride Freq. [Hz]	2.2	2.5	2.4	2.4	2.3	2.2				
Avg. Stride Length [m]	5.7	7.3	7.8	7.8	7.4	7.2				





Report Created: Sat 31 August 2024 14:48 GMT+10

[] Ranking at each section and finish

-:--- No data available at this section

NA No data available



Page 8/9

Horse/Jockey Name	Secret Caviar
Final Rank	8
Fastest Section Time (Section)	0:04.01 (Overall)
Top Speed [km/h] (Section)	70.9 (1000m)
Race State	Finished

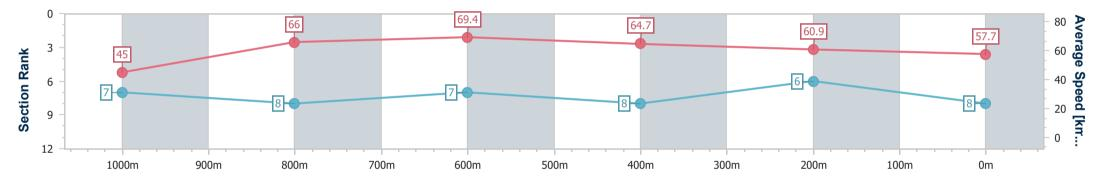


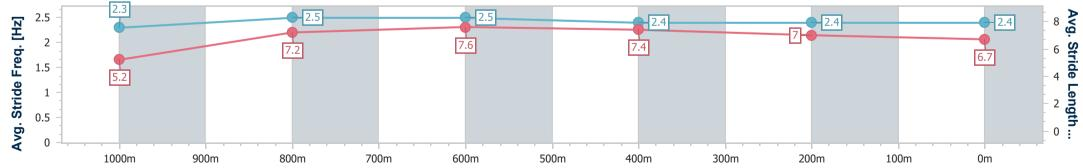
Race 4: SILKS UNDER THE STARS 20TH DECEMBER QTIS Three-Year-Old Maiden Plate - 1050m



31 August 2024 - 14:30 Track Rating: Synthetic, Weather: Fine, Rail Position: True

Section	Overall	1000m	800m	600m	400m	200m				
Section Times	1:01.30 [8] (0:04.01)	0:57.29 [7] (0:10.97)	0:46.32 [8] (0:10.53)	0:35.79 [7] (0:11.30)	0:24.49 [8] (0:11.93)	0:12.56 [6] (0:12.56)				
Average Speed [km/h]	45.0	66.0	69.4	64.7	60.9	57.7				
Top Speed [km/h]	55.7	70.9	70.0	68.4	63.2	59.9				
Avg. Dist. to Rail [m]	6.4	3.3	2.6	2.8	3.8	3.9				
Avg. Stride Freq. [Hz]	2.3	2.5	2.5	2.4	2.4	2.4				
Avg. Stride Length [m]	5.2	7.2	7.6	7.4	7.0	6.7				





Report Created: Sat 31 August 2024 14:48 GMT+10

Ranking at each section and finish []

No data available at this section -0----

No data available NA



Page 9/9



Race 5: PINK RIBBON RACEDAY BOOK NOW Maiden Plate - 1540m

31 August 2024 - 15:04



Track Rating: Synthetic, Weather: Fine, Rail Position: True

Sectio Field		3				Overall 1:32.93 (0:09.45)	1400m 1:23.48 (0:11.26)	1200m 1:12.22 (0:11.27)	1000m 1:00.95 (0:11.59)	800m 0:49.36 (0:11.79)	600m 0:37.57 (0:12.17)	400m 0:25.40 (0:12.58)	Last 600m 0:37.57	
Rank	TAE	Horse/Jockey	Barrier	Top Speed [km/h]	Fastest Section									Distance Travelled [m]
1	1	CAPITAL BOSS	11	65.5	0:09.85	1:32.93 [1]	1:23.08 [7]	1:11.75 [7]	1:00.40 [7]	0:48.86 [7]	0:37.18 [5]	0:25.21 [2]	0:37.18	
		Micheal Hellyer		1400m	Overall	(0:09.85)	(0:11.33)	(0:11.35)	(0:11.54)	(0:11.68)	(0:11.97)	(0:12.39)		
2	9	AUTORA	3	65.1	0:09.72	1:33.45 [2]	1:23.73 [6]	1:12.37 [6]	1:01.07 [6]	0:49.43 [6]	0:37.56 [7]	0:25.27 [4]	0:37.56	+1
		Ryan Wiggins		1400m	Overall	(0:09.72)	(0:11.36)	(0:11.30)	(0:11.64)	(0:11.87)	(0:12.29)	(0:12.47)		
3	7	SEEYA LATER GATER	5	65.6	0:09.98	1:33.86 [3]	1:23.88 [8]	1:12.54 [8]	1:01.27 [8]	0:49.65 [8]	0:37.85 [8]	0:25.50 [8]	0:37.85	-4
		Nozi Tomizawa		1400m	Overall	(0:09.98)	(0:11.34)	(0:11.27)	(0:11.62)	(0:11.80)	(0:12.35)	(0:12.74)		
4	4	FLYING ASTERN	6	66.8	0:09.58	1:34.20 [4]	1:24.62 [4]	1:13.46 [2]	1:02.22 [1]	0:50.63 [1]	0:38.84 [1]	0:26.67 [1]	0:38.84	-10
		Jace McMurray		1400m	Overall	(0:09.58)	(0:11.16)	(0:11.24)	(0:11.59)	(0:11.79)	(0:12.17)	(0:12.94)		
5	11	SHORT APPROACH	10	65.4	0:09.51	1:34.38 [5]	1:24.87 [2]	1:13.30 [5]	1:02.05 [5]	0:50.46 [4]	0:38.70 [4]	0:26.44 [3]	0:38.70	+2
		Casey Waddell		1200m	Overall	(0:09.51)	(0:11.57)	(0:11.25)	(0:11.59)	(0:11.76)	(0:12.26)	(0:12.92)		
6	10	DIVINE CHARM	13	67.0	0:10.74	1:34.51 [6]	1:23.77 [11]	1:12.20 [11]	1:01.22 [10]	0:49.72 [11]	0:38.09 [10]	0:25.94 [10]	0:38.09	-13
		Dan McGillivray		1200m	Overall	(0:10.74)	(0:11.57)	(0:10.98)	(0:11.50)	(0:11.63)	(0:12.15)	(0:12.91)		
7	2	CARDIATIC	12	66.9	0:10.31	1:34.87 [7]	1:24.56 [10]	1:12.61 [10]	1:01.58 [11]	0:50.18 [10]	0:38.38 [11]	0:26.36 [9]	0:38.38	-1
		Jason Taylor		1200m	Overall	(0:10.31)	(0:11.95)	(0:11.03)	(0:11.40)	(0:11.80)	(0:12.02)	(0:13.02)		
8	8	SENNACHIE	1	65.9	0:09.58	1:35.18 [8]	1:25.60 [5]	1:14.33 [3]	1:02.92 [4]	0:51.21 [5]	0:39.35 [6]	0:26.93 [6]	0:39.35	-11
		Amy Graham		1200m	Overall	(0:09.58)	(0:11.27)	(0:11.41)	(0:11.71)	(0:11.86)	(0:12.42)	(0:13.08)		
9	13	HOT PEACH	7	65.0	0:10.02	1:35.61 [9]	1:25.59 [9]	1:14.12 [9]	1:02.77 [9]	0:51.14 [9]	0:39.36 [9]	0:27.02 [11]	0:39.36	-3
		Brooke Ainsworth		1400m	Overall	(0:10.02)	(0:11.47)	(0:11.35)	(0:11.63)	(0:11.78)	(0:12.34)	(0:13.31)		
10	3	CASINO COAST	9	67.1	0:09.45	1:36.65 [10]	1:27.20 [1]	1:15.69 [4]	1:04.52 [3]	0:52.96 [3]	0:41.11 [2]	0:28.41 [5]	0:41.11	+8
		Corey Sutherland		1400m	Overall	(0:09.45)	(0:11.51)	(0:11.17)	(0:11.56)	(0:11.85)	(0:12.70)	(0:13.47)		

Scratched: Kotoni (#6), Enterprise Valour (#12)

Report Created: Sat 31 August 2024 15:48 GMT+1 (Note: Timing is based on position data)

- [] Ranking at each section and finish
- No data available at this section -0-----
- No data available NA

Saddle cloth number DNF Did not finish

SCN

DNT Did not track



Page 1/15



Race 5: PINK RIBBON RACEDAY BOOK NOW Maiden Plate - 1540m

31 August 2024 - 15:04



Track Rating: Synthetic, Weather: Fine, Rail Position: True

Section Field		5				Overall 1:32.93 (0:09.45)	1400m 1:23.48 (0:11.26)	1200m 1:12.22 (0:11.27)	1000m 1:00.95 (0:11.59)	800m 0:49.36 (0:11.79)	600m 0:37.57 (0:12.17)	400m 0:25.40 (0:12.58)	Last 600m 0:37.57	
Rank	TAE	B Horse/Jockey	Barrier	Top Speed [km/h]	Fastest Section									Distance Travelled [m]
11	5	KLANG BOY	2	66.4	0:09.51	1:37.14 [11]	1:27.63 [3]	1:16.43 [1]	1:05.10 [2]	0:53.50 [2]	0:41.57 [3]	0:28.84 [7]	0:41.57	-4
		Nathan Thomas		1400m	Overall	(0:09.51)	(0:11.20)	(0:11.33)	(0:11.60)	(0:11.93)	(0:12.73)	(0:14.01)		

Scratched: Kotoni (#6), Enterprise Valour (#12)

Report Created: Sat 31 August 2024 15:48 GMT+1 (Note: Timing is based on position data)

- [] Ranking at each section and finish
- -:--- No data available at this section

NA No data available

SCN Saddle cloth number DNF Did not finish

DNT Did not track



Page 2/15



Race 5: PINK RIBBON RACEDAY BOOK NOW Maiden Plate - 1540m

31 August 2024 - 15:04



Track Rating: Synthetic, Weather: Fine, Rail Position: True

Section Field		S				200m 0:12.82 (0:12.82)			Last 600m 0:37.57	
Rank	TAI	3 Horse/Jockey	Barrier	Top Speed [km/h]	Fastest Section		Margin			Distance Travelled [m]
1	1	CAPITAL BOSS	11	65.5	0:09.85	0:12.82 [1]	1:32.93		0:37.18	
		Micheal Hellyer		1400m	Overall	(0:12.82)				
2	9	AUTORA	3	65.1	0:09.72	0:12.80 [3]	3L		0:37.56	+1
		Ryan Wiggins		1400m	Overall	(0:12.80)				
3	7	SEEYA LATER GATER	5	65.6	0:09.98	0:12.76 [5]	5.3L		0:37.85	-4
		Nozi Tomizawa		1400m	Overall	(0:12.76)				
4	4	FLYING ASTERN	6	66.8	0:09.58	0:13.73 [2]	7.1L		0:38.84	-10
		Jace McMurray		1400m	Overall	(0:13.73)				
5	11	SHORT APPROACH	10	65.4	0:09.51	0:13.52 [4]	8.1L		0:38.70	+2
		Casey Waddell		1200m	Overall	(0:13.52)				
6	10	DIVINE CHARM	13	67.0	0:10.74	0:13.03 [7]	8.6L		0:38.09	-13
		Dan McGillivray		1200m	Overall	(0:13.03)				
7	2	CARDIATIC	12	66.9	0:10.31	0:13.34 [8]	10.6L		0:38.38	-1
		Jason Taylor		1200m	Overall	(0:13.34)				
8	8	SENNACHIE	1	65.9	0:09.58	0:13.85 [6]	12.4L		0:39.35	-11
		Amy Graham		1200m	Overall	(0:13.85)				
9	13	HOT PEACH	7	65.0	0:10.02	0:13.71 [10]	14.9L		0:39.36	-3
		Brooke Ainsworth		1400m	Overall	(0:13.71)				
10	3	CASINO COAST	9	67.1	0:09.45	0:14.94 [9]	20.9L		0:41.11	+8
		Corey Sutherland		1400m	Overall	(0:14.94)				

Scratched: Kotoni (#6), Enterprise Valour (#12)

Report Created: Sat 31 August 2024 15:48 GMT+1 (Note: Timing is based on position data)

- [] Ranking at each section and finish
- -:--- No data available at this section

NA No data available

- SCN Saddle cloth number DNF Did not finish

DNT Did not track



Page 3/15



Race 5: PINK RIBBON RACEDAY BOOK NOW Maiden Plate - 1540m

31 August 2024 - 15:04



Track Rating: Synthetic, Weather: Fine, Rail Position: True

Section Field Times			200m 0:12.82 (0:12.82)		Last 600m 0:37.57				
Rank	TAE	B Horse/Jockey	Barrier	Top Speed [km/h]	Fastest Section		Margin		Distance Travelled [m]
11	5	KLANG BOY	2	66.4	0:09.51	0:14.83 [11]	23.7L	0:41.57	-4
		Nathan Thomas		1400m	Overall	(0:14.83)			

Scratched: Kotoni (#6), Enterprise Valour (#12)

Report Created: Sat 31 August 2024 15:48 GMT+1 (Note: Timing is based on position data)

- [] Ranking at each section and finish
- No data available at this section -0-----

No data available NA

SCN Saddle cloth number DNF Did not finish

DNT

Did not track



Page 4/15

Horse/Jockey Name	Capital Boss
Final Rank	1
Fastest Section Time (Section)	0:09.85 (Overall)
Top Speed [km/h] (Section)	65.5 (1400m)
Race State	Finished

Race 5: PINK RIBBON RACEDAY BOOK NOW Maiden Plate - AQUIS PARK

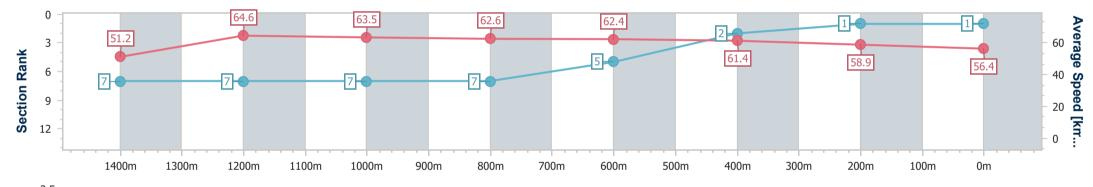
1540m 31 August 2024 - 15:04

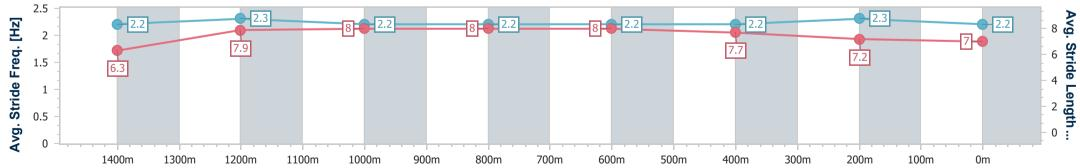


Track Rating: Synthetic, Weather: Fine, Rail Position: True

Section	Overall	1400m	1200m	1000m	800m	600m	400m	200m			
Section Times	1:32.93 [1] (0:09.85)	1:23.08 [7] (0:11.33)	1:11.75 [7] (0:11.35)	1:00.40 [7] (0:11.54)	0:48.86 [7] (0:11.68)	0:37.18 [5] (0:11.97)	0:25.21 [2] (0:12.39)	0:12.82 [1] (0:12.82)			
Average Speed [km/h]	51.2	64.6	63.5	62.6	62.4	61.4	58.9	56.4			
Top Speed [km/h]	64.3	65.5	64.4	63.4	62.7	62.6	60.2	58.7			
Avg. Dist. to Rail [m]	7.5	2.4	1.8	1.3	2.2	4.5	5.1	7.3			
Avg. Stride Freq. [Hz]	2.2	2.3	2.2	2.2	2.2	2.2	2.3	2.2			
Avg. Stride Length [m]	6.3	7.9	8.0	8.0	8.0	7.7	7.2	7.0			

RACING





Report Created: Sat 31 August 2024 15:48 GMT+10

[] Ranking at each section and finish

No data available at this section $\{a_i^*\}_{i=1,\dots,n-1}$

NA No data available



Page 5/15

Horse/Jockey Name	Autora
Final Rank	2
Fastest Section Time (Section)	0:09.72 (Overall)
Top Speed [km/h] (Section)	65.1 (1400m)
Race State	Finished



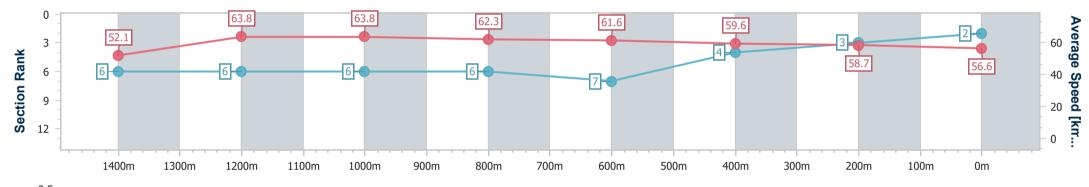
Race 5: PINK RIBBON RACEDAY BOOK NOW Maiden Plate - AQUIS PARK 1540m

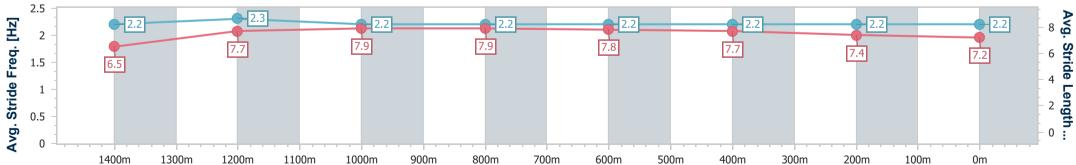
31 August 2024 - 15:04



Track Rating: Synthetic, Weather: Fine, Rail Position: True

Section	Overall	1400m	1200m	1000m	800m	600m	400m	200m	
Section Times	1:33.45 [2] (0:09.72)	1:23.73 [6] (0:11.36)	1:12.37 [6] (0:11.30)	1:01.07 [6] (0:11.64)	0:49.43 [6] (0:11.87)	0:37.56 [7] (0:12.29)	0:25.27 [4] (0:12.47)	0:12.80 [3] (0:12.80)	
Average Speed [km/h]	52.1	63.8	63.8	62.3	61.6	59.6	58.7	56.6	
Top Speed [km/h]	62.7	65.1	64.6	63.5	62.5	61.9	59.7	58.4	
Avg. Dist. to Rail [m]	3.8	1.4	2.6	2.5	2.8	3.8	7.0	8.7	
Avg. Stride Freq. [Hz]	2.2	2.3	2.2	2.2	2.2	2.2	2.2	2.2	
Avg. Stride Length [m]	6.5	7.7	7.9	7.9	7.8	7.7	7.4	7.2	





Report Created: Sat 31 August 2024 15:48 GMT+10

[] Ranking at each section and finish

No data available at this section $\{a_i^*\}_{i=1,\dots,n-1}$

NA No data available



Page 6/15

Horse/Jockey Name	Seeya Later Gater
Final Rank	3
Fastest Section Time (Section)	0:09.98 (Overall)
Top Speed [km/h] (Section)	65.6 (1400m)
Race State	Finished

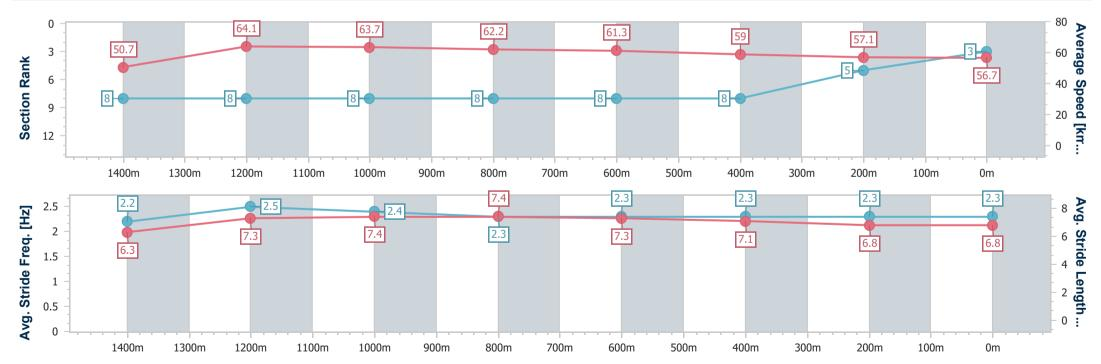


Aguis Park Gold Coast Poly QLD Professional Race 5: PINK RIBBON RACEDAY BOOK NOW Maiden Plate - AQUIS PARK 1540m



31 August 2024 - 15:04 Track Rating: Synthetic, Weather: Fine, Rail Position: True

Section	Overall	1400m	1200m	1000m	800m	600m	400m	200m			
Section Times	1:33.86 [3] (0:09.98)	1:23.88 [8] (0:11.34)	1:12.54 [8] (0:11.27)	1:01.27 [8] (0:11.62)	0:49.65 [8] (0:11.80)	0:37.85 [8] (0:12.35)	0:25.50 [8] (0:12.74)	0:12.76 [5] (0:12.76)			
Average Speed [km/h]	50.7	64.1	63.7	62.2	61.3	59.0	57.1	56.7			
Top Speed [km/h]	63.4	65.6	65.2	63.0	62.7	62.1	57.8	57.5			
Avg. Dist. to Rail [m]	4.9	1.4	1.5	1.2	1.1	2.0	4.9	7.0			
Avg. Stride Freq. [Hz]	2.2	2.5	2.4	2.3	2.3	2.3	2.3	2.3			
Avg. Stride Length [m]	6.3	7.3	7.4	7.4	7.3	7.1	6.8	6.8			



Report Created: Sat 31 August 2024 15:48 GMT+10

[] Ranking at each section and finish

No data available at this section $\{a_i^*\}_{i=1,\dots,n-1}$

NA No data available



Page 7/15

Horse/Jockey Name	Flying Astern
Final Rank	4
Fastest Section Time (Section)	0:09.58 (Overall)
Top Speed [km/h] (Section)	66.8 (1400m)
Race State	Finished

Race 5: PINK RIBBON RACEDAY BOOK NOW Maiden Plate - AQUIS PARK 1540m

31 August 2024 - 15:04

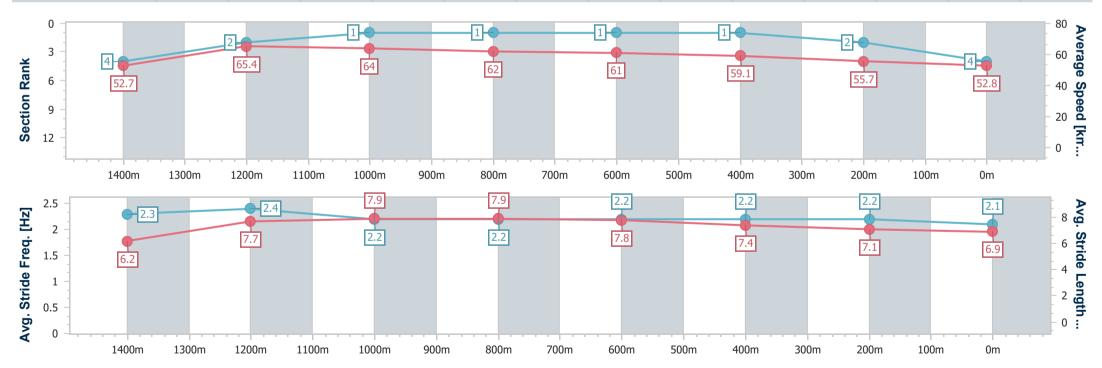


Page 8/15

data processed by

Track Rating: Synthetic, Weather: Fine, Rail Position: True

Section	Overall	1400m	1200m	1000m	800m	600m	400m	200m			
Section Times	1:34.20 [4] (0:09.58)	1:24.62 [4] (0:11.16)	1:13.46 [2] (0:11.24)	1:02.22 [1] (0:11.59)	0:50.63 [1] (0:11.79)	0:38.84 [1] (0:12.17)	0:26.67 [1] (0:12.94)	0:13.73 [2] (0:13.73)			
Average Speed [km/h]	52.7	65.4	64.0	62.0	61.0	59.1	55.7	52.8			
Top Speed [km/h]	65.0	66.8	65.9	63.4	61.8	61.3	57.2	54.3			
Avg. Dist. to Rail [m]	6.0	1.8	1.0	0.3	0.6	0.3	1.2	2.6			
Avg. Stride Freq. [Hz]	2.3	2.4	2.2	2.2	2.2	2.2	2.2	2.1			
Avg. Stride Length [m]	6.2	7.7	7.9	7.9	7.8	7.4	7.1	6.9			



Report Created: Sat 31 August 2024 15:48 GMT+10

[] Ranking at each section and finish

No data available at this section $\{a_i^*\}_{i=1,\dots,n-1}$

NA No data available

Horse/Jockey Name	Short Approach
Final Rank	5
Fastest Section Time (Section)	0:09.51 (Overall)
Top Speed [km/h] (Section)	65.4 (1200m)
Race State	Finished

Race 5: PINK RIBBON RACEDAY BOOK NOW Maiden Plate - AQUIS PARK 1540m

31 August 2024 - 15:04

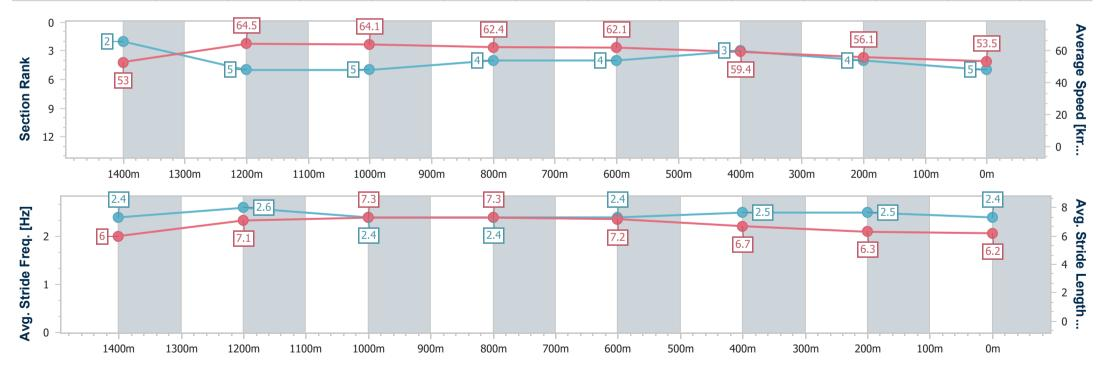


Page 9/15

data processed by

Track Rating: Synthetic, Weather: Fine, Rail Position: True

Section	Overall	1400m	1200m	1000m	800m	600m	400m	200m	
Section Times	1:34.38 [5] (0:09.51)	1:24.87 [2] (0:11.57)	1:13.30 [5] (0:11.25)	1:02.05 [5] (0:11.59)	0:50.46 [4] (0:11.76)	0:38.70 [4] (0:12.26)	0:26.44 [3] (0:12.92)	0:13.52 [4] (0:13.52)	
Average Speed [km/h]	53.0	64.5	64.1	62.4	62.1	59.4	56.1	53.5	
Top Speed [km/h]	64.2	65.0	65.4	63.5	62.7	62.1	58.1	55.4	
Avg. Dist. to Rail [m]	8.4	4.5	4.0	2.5	2.5	3.4	2.2	4.4	
Avg. Stride Freq. [Hz]	2.4	2.6	2.4	2.4	2.4	2.5	2.5	2.4	
Avg. Stride Length [m]	6.0	7.1	7.3	7.3	7.2	6.7	6.3	6.2	



Report Created: Sat 31 August 2024 15:48 GMT+10

Ranking at each section and finish []

No data available at this section $\{a_i^*\}_{i=1,\dots,n-1}$

NA No data available

Horse/Jockey Name	Divine Charm
Final Rank	6
Fastest Section Time (Section)	0:10.74 (Overall)
Top Speed [km/h] (Section)	67.0 (1200m)
Race State	Finished

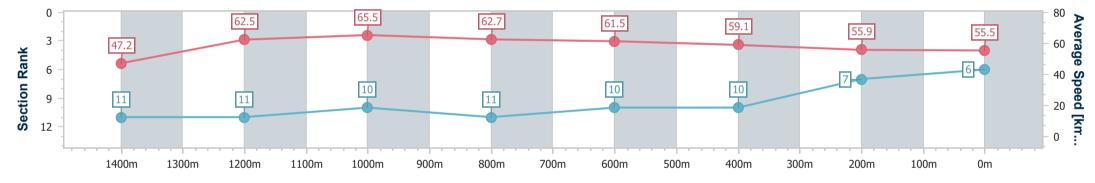
Race 5: PINK RIBBON RACEDAY BOOK NOW Maiden Plate - AQUIS PARK 1540m

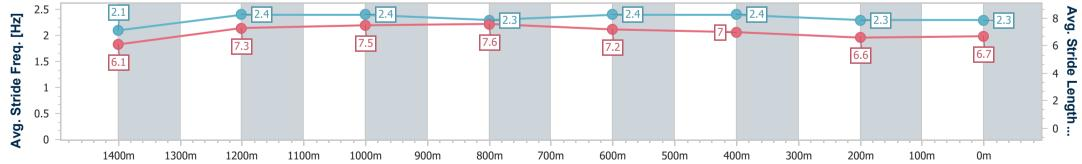
31 August 2024 - 15:04



Track Rating: Synthetic, Weather: Fine, Rail Position: True

Section	Overall	1400m	1200m	1000m	800m	600m	400m	200m			
Section Times	1:34.51 [6] (0:10.74)	1:23.77 [11] (0:11.57)	1:12.20 [11] (0:10.98)	1:01.22 [10] (0:11.50)	0:49.72 [11] (0:11.63)	0:38.09 [10] (0:12.15)	0:25.94 [10] (0:12.91)	0:13.03 [7] (0:13.03)			
Average Speed [km/h]	47.2	62.5	65.5	62.7	61.5	59.1	55.9	55.5			
Top Speed [km/h]	59.7	65.3	67.0	65.1	63.2	63.1	57.6	56.4			
Avg. Dist. to Rail [m]	8.5	0.7	0.7	0.3	0.9	0.3	2.0	6.6			
Avg. Stride Freq. [Hz]	2.1	2.4	2.4	2.3	2.4	2.4	2.3	2.3			
Avg. Stride Length [m]	6.1	7.3	7.5	7.6	7.2	7.0	6.6	6.7			





Report Created: Sat 31 August 2024 15:48 GMT+10

[] Ranking at each section and finish

No data available at this section $\{a_i^*\}_{i=1,\dots,n-1}$

NA No data available



Page 10/15

Horse/Jockey Name	Cardiatic
Final Rank	7
Fastest Section Time (Section)	0:10.31 (Overall)
Top Speed [km/h] (Section)	66.9 (1200m)
Race State	Finished



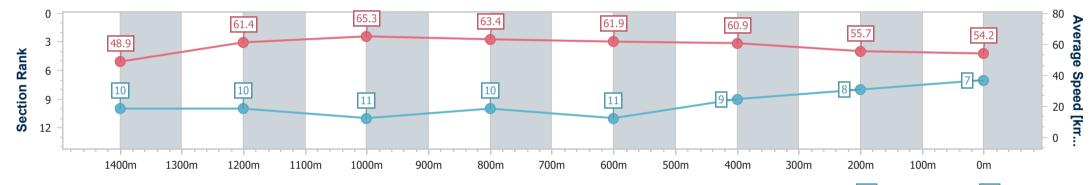
Race 5: PINK RIBBON RACEDAY BOOK NOW Maiden Plate - AQUIS PARK 1540m

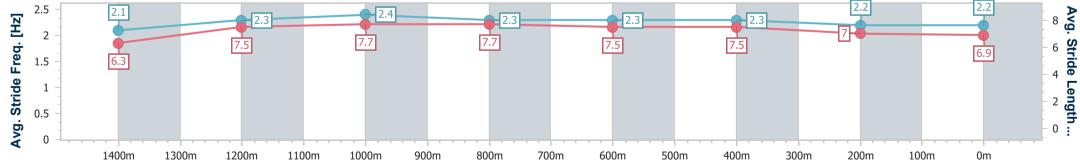
31 August 2024 - 15:04



Track Rating: Synthetic, Weather: Fine, Rail Position: True

Section	Overall	1400m	1200m	1000m	800m	600m	400m	200m			
Section Times	1:34.87 [7] (0:10.31)	1:24.56 [10] (0:11.95)	1:12.61 [10] (0:11.03)	1:01.58 [11] (0:11.40)	0:50.18 [10] (0:11.80)	0:38.38 [11] (0:12.02)	0:26.36 [9] (0:13.02)	0:13.34 [8] (0:13.34)			
Average Speed [km/h]	48.9	61.4	65.3	63.4	61.9	60.9	55.7	54.2			
Top Speed [km/h]	60.1	63.5	66.9	65.3	63.3	63.3	57.8	55.8			
Avg. Dist. to Rail [m]	8.4	2.4	3.3	2.3	2.1	3.2	5.5	7.6			
Avg. Stride Freq. [Hz]	2.1	2.3	2.4	2.3	2.3	2.3	2.2	2.2			
Avg. Stride Length [m]	6.3	7.5	7.7	7.7	7.5	7.5	7.0	6.9			





Report Created: Sat 31 August 2024 15:48 GMT+10

[] Ranking at each section and finish

No data available at this section $\{a_i^*\}_{i=1,\dots,n-1}$

NA No data available



Page 11/15

Horse/Jockey Name	Sennachie
Final Rank	8
Fastest Section Time (Section)	0:09.58 (Overall)
Top Speed [km/h] (Section)	65.9 (1200m)
Race State	Finished



Aguis Park Gold Coast Poly QLD Professional Race 5: PINK RIBBON RACEDAY BOOK NOW Maiden Plate - AQUIS PARK 1540m

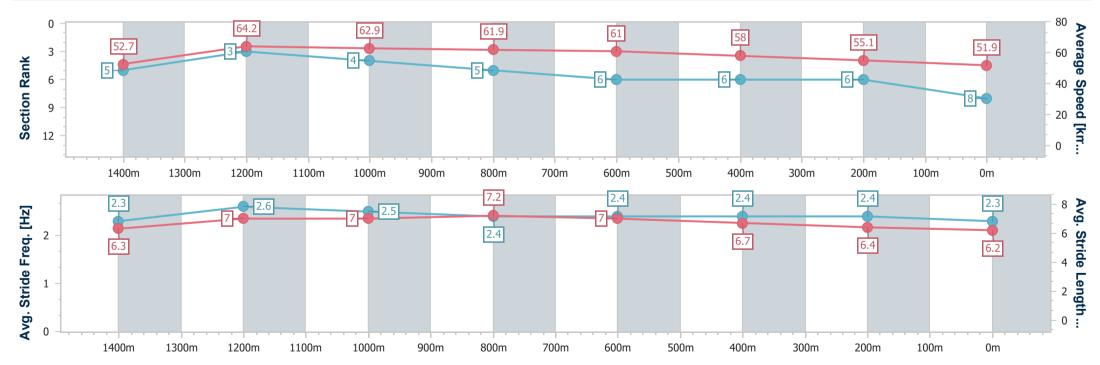


Page 12/15

data processed by

31 August 2024 - 15:04 Track Rating: Synthetic, Weather: Fine, Rail Position: True

Section	Overall	1400m	1200m	1000m	800m	600m	400m	200m			
Section Times	1:35.18 [8] (0:09.58)	1:25.60 [5] (0:11.27)	1:14.33 [3] (0:11.41)	1:02.92 [4] (0:11.71)	0:51.21 [5] (0:11.86)	0:39.35 [6] (0:12.42)	0:26.93 [6] (0:13.08)	0:13.85 [6] (0:13.85)			
Average Speed [km/h]	52.7	64.2	62.9	61.9	61.0	58.0	55.1	51.9			
Top Speed [km/h]	64.6	65.5	65.9	63.8	62.8	60.8	56.9	53.5			
Avg. Dist. to Rail [m]	1.2	0.8	2.2	1.8	0.8	1.2	1.6	3.9			
Avg. Stride Freq. [Hz]	2.3	2.6	2.5	2.4	2.4	2.4	2.4	2.3			
Avg. Stride Length [m]	6.3	7.0	7.0	7.2	7.0	6.7	6.4	6.2			



Report Created: Sat 31 August 2024 15:48 GMT+10

Ranking at each section and finish []

No data available at this section $\{a_i^*\}_{i=1,\dots,n-1}$

No data available NA

Horse/Jockey Name	Hot Peach
Final Rank	9
Fastest Section Time (Section)	0:10.02 (Overall)
Top Speed [km/h] (Section)	65.0 (1400m)
Race State	Finished

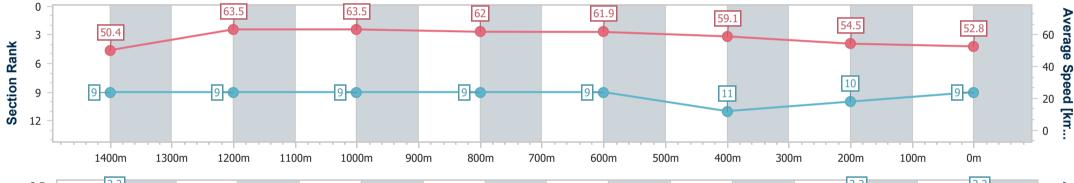
Race 5: PINK RIBBON RACEDAY BOOK NOW Maiden Plate - AQUIS PARK 1540m

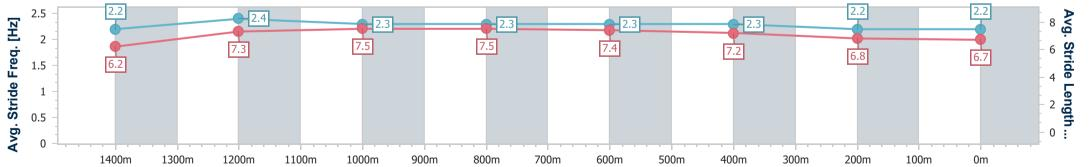
31 August 2024 - 15:04



Track Rating: Synthetic, Weather: Fine, Rail Position: True

Section	Overall	1400m	1200m	1000m	800m	600m	400m	200m			
Section Times	1:35.61 [9] (0:10.02)	1:25.59 [9] (0:11.47)	1:14.12 [9] (0:11.35)	1:02.77 [9] (0:11.63)	0:51.14 [9] (0:11.78)	0:39.36 [9] (0:12.34)	0:27.02 [11] (0:13.31)	0:13.71 [10] (0:13.71)			
Average Speed [km/h]	50.4	63.5	63.5	62.0	61.9	59.1	54.5	52.8			
Top Speed [km/h]	62.3	65.0	64.4	63.4	62.5	62.2	56.4	54.5			
Avg. Dist. to Rail [m]	6.3	1.7	1.6	0.9	2.2	3.4	5.8	8.4			
Avg. Stride Freq. [Hz]	2.2	2.4	2.3	2.3	2.3	2.3	2.2	2.2			
Avg. Stride Length [m]	6.2	7.3	7.5	7.5	7.4	7.2	6.8	6.7			





Report Created: Sat 31 August 2024 15:48 GMT+10

[] Ranking at each section and finish

No data available at this section $\{a_i^*\}_{i=1,\dots,n-1}$

NA No data available



Page 13/15

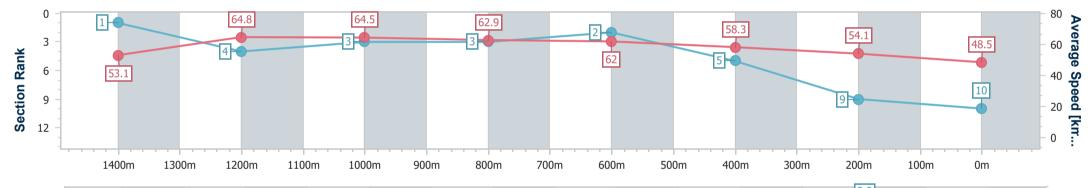
Horse/Jockey Name	Casino Coast
Final Rank	10
Fastest Section Time (Section)	0:09.45 (Overall)
Top Speed [km/h] (Section)	67.1 (1400m)
Race State	Finished

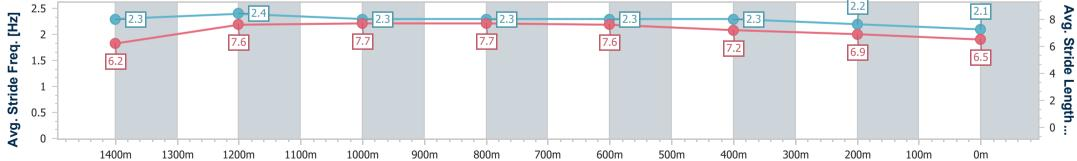
Race 5: PINK RIBBON RACEDAY BOOK NOW Maiden Plate - AQUIS PARK 1540m



31 August 2024 - 15:04 Track Rating: Synthetic, Weather: Fine, Rail Position: True

Section	Overall	1400m	1200m	1000m	800m	600m	400m	200m			
Section Times	1:36.65 [10] (0:09.45)	1:27.20 [1] (0:11.51)	1:15.69 [4] (0:11.17)	1:04.52 [3] (0:11.56)	0:52.96 [3] (0:11.85)	0:41.11 [2] (0:12.70)	0:28.41 [5] (0:13.47)	0:14.94 [9] (0:14.94)			
Average Speed [km/h]	53.1	53.1 64.8 64.5 62.9 62.0		62.0	58.3	54.1 48.5	54.1 48.5				
Top Speed [km/h]	64.1	67.1	65.4	63.5	63.0	61.6	55.8	54.0			
Avg. Dist. to Rail [m]	7.2	7.2	7.2	7.2 4.3	5.1	3.3	4.1	5.8	6.1	6.8	
Avg. Stride Freq. [Hz]	2.3	2.4	2.3	2.3	2.3	2.3	2.2	2.1			
Avg. Stride Length [m]	6.2	7.6	7.7	7.7	7.6	7.2	6.9	6.5			





Report Created: Sat 31 August 2024 15:48 GMT+10

[] Ranking at each section and finish

No data available at this section $\{a_i^*\}_{i=1,\dots,n-1}$

NA No data available



Page 14/15

Horse/Jockey Name	Klang Boy
Final Rank	11
Fastest Section Time (Section)	0:09.51 (Overall)
Top Speed [km/h] (Section)	66.4 (1400m)
Race State	Finished



Aguis Park Gold Coast Poly QLD Professional Race 5: PINK RIBBON RACEDAY BOOK NOW Maiden Plate - AQUIS PARK 1540m

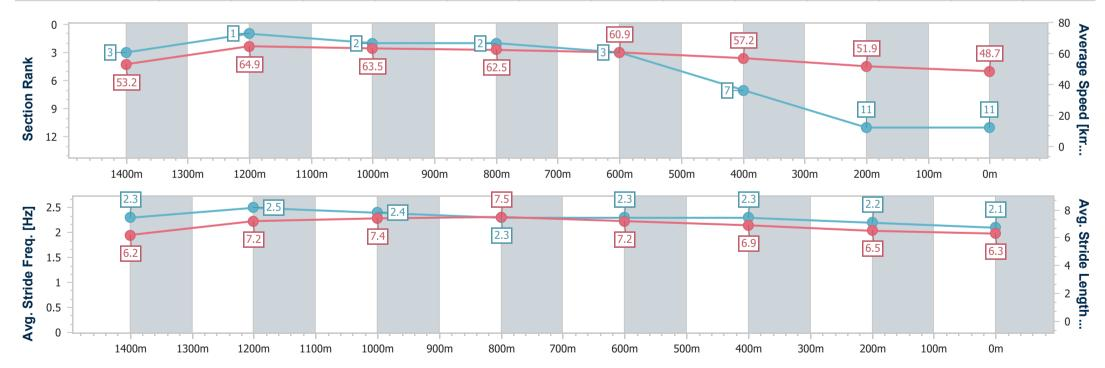


Page 15/15

data processed by

31 August 2024 - 15:04 Track Rating: Synthetic, Weather: Fine, Rail Position: True

Section	Overall	1400m	1200m	1000m	800m	600m	400m	200m					
Section Times	1:37.14 [11] (0:09.51)	1:27.63 [3] (0:11.20)	1:16.43 [1] (0:11.33)	1:05.10 [2] (0:11.60)	0:53.50 [2] (0:11.93)	0:41.57 [3] (0:12.73)	0:28.84 [7] (0:14.01)	0:14.83 [11] (0:14.83)					
Average Speed [km/h]	53.2	64.9	63.5	62.5	60.9	60.9 57.2 51.9		48.7	48.7				
Top Speed [km/h]	66.2	66.4	64.6	63.1	61.9	60.2	54.2	50.3					
Avg. Dist. to Rail [m]	3.2	1.7	1.9	1.7	2.1	2.7	3.4	3.3					
Avg. Stride Freq. [Hz]	2.3	2.5	2.4	2.3	2.3	2.3	2.2	2.1					
Avg. Stride Length [m]	6.2	7.2	7.4	7.5	7.2	6.9	6.5	6.3					



Report Created: Sat 31 August 2024 15:48 GMT+10

[] Ranking at each section and finish

No data available at this section $\{a_i^*\}_{i=1,\dots,n-1}$

NA No data available



Race 6: TAB BENCHMARK 55 Handicap - 1540m

31 August 2024 - 15:40



Track Rating: Synthetic, Weather: Fine, Rail Position: True

Sectio Field		5				Overall 1:32.28 (0:09.53)	1400m 1:22.75 (0:11.55)	1200m 1:11.20 (0:11.22)	1000m 0:59.98 (0:11.43)	800m 0:48.55 (0:11.62)	600m 0:36.93 (0:11.81)	400m 0:25.12 (0:12.33)	Last 600m 0:36.93	
Rank	TAE	3 Horse/Jockey	Barrier	Top Speed [km/h]	Fastest Section									Distance Travelled [m]
1	6	BIRMINGHAM	7	64.5	0:09.58	1:32.28 [1]	1:22.70 [2]	1:11.20 [1]	0:59.91 [2]	0:48.49 [2]	0:36.87 [2]	0:25.05 [2]	0:36.87	
		Dan McGillivray		1200m	Overall	(0:09.58)	(0:11.50)	(0:11.29)	(0:11.42)	(0:11.62)	(0:11.82)	(0:12.27)		
2	5	STEP ON FIRE	10	64.8	0:09.83	1:32.74 [2]	1:22.91 [5]	1:11.04 [7]	0:59.74 [7]	0:48.34 [7]	0:36.75 [7]	0:25.07 [4]	0:36.75	+2
		Amy Graham		1200m	Overall	(0:09.83)	(0:11.87)	(0:11.30)	(0:11.40)	(0:11.59)	(0:11.68)	(0:12.34)		
3	10	MIDNIGHT BOOM	3	64.7	0:09.86	1:32.79 [3]	1:22.93 [6]	1:11.33 [5]	1:00.00 [5]	0:48.61 [4]	0:37.07 [3]	0:25.20 [3]	0:37.07	-3
		Sean Cormack		1200m	Overall	(0:09.86)	(0:11.60)	(0:11.33)	(0:11.39)	(0:11.54)	(0:11.87)	(0:12.42)		
4	9	BETTER STRINGS	2	64.5	0:09.98	1:32.84 [4]	1:22.86 [8]	1:11.25 [6]	0:59.88 [6]	0:48.49 [6]	0:36.91 [6]	0:25.06 [7]	0:36.91	-6
		Micheal Hellyer		1200m	Overall	(0:09.98)	(0:11.61)	(0:11.37)	(0:11.39)	(0:11.58)	(0:11.85)	(0:12.32)		
5	2	BELLE'S BOY	6	65.2	0:09.53	1:32.86 [5]	1:23.33 [1]	1:11.78 [2]	1:00.56 [1]	0:49.13 [1]	0:37.51 [1]	0:25.70 [1]	0:37.51	-7
		Ryan Wiggins		1200m	Overall	(0:09.53)	(0:11.55)	(0:11.22)	(0:11.43)	(0:11.62)	(0:11.81)	(0:12.33)		
6	1	CORDOZAR	4	65.7	0:09.77	1:33.61 [6]	1:23.84 [4]	1:12.23 [3]	1:00.92 [3]	0:49.40 [5]	0:37.77 [5]	0:25.93 [5]	0:37.77	+2
		Jace McMurray		1400m	Overall	(0:09.77)	(0:11.61)	(0:11.31)	(0:11.52)	(0:11.63)	(0:11.84)	(0:12.55)		
7	8	THE LOVE OF MARY	1	64.5	0:09.76	1:34.42 [7]	1:24.66 [3]	1:12.98 [4]	1:01.64 [4]	0:50.34 [3]	0:38.69 [4]	0:26.66 [6]	0:38.69	-10
		Rob Thorburn		1000m	Overall	(0:09.76)	(0:11.68)	(0:11.34)	(0:11.30)	(0:11.65)	(0:12.03)	(0:12.80)		
8	4	PERFECT POINT	11	64.7	0:10.32	1:34.48 [8]	1:24.16 [9]	1:12.45 [9]	1:01.05 [9]	0:49.69 [9]	0:38.05 [9]	0:26.09 [8]	0:38.05	-8
		Corey Sutherland		1200m	Overall	(0:10.32)	(0:11.71)	(0:11.40)	(0:11.36)	(0:11.64)	(0:11.96)	(0:12.67)		
9	7	TOMBOY'S SPIRIT	8	64.2	0:09.96	1:34.99 [9]	1:25.03 [7]	1:13.00 [8]	1:01.64 [8]	0:50.27 [8]	0:38.56 [8]	0:26.49 [9]	0:38.56	-1
		Zac Sprie		1000m	Overall	(0:09.96)	(0:12.03)	(0:11.36)	(0:11.37)	(0:11.71)	(0:12.07)	(0:12.65)		

Scratched: Epauvescent (#11), Italian Award (#3)

Report Created: Sat 31 August 2024 16:00 GMT+1 (Note: Timing is based on position data)

[] Ranking at each section and finish

-:--.- No data available at this section

NA No data available

SCN Saddle cloth number

DNF Did not finish

DNT Did not track



Page 1/11



Race 6: TAB BENCHMARK 55 Handicap - 1540m

31 August 2024 - 15:40



Track Rating: Synthetic, Weather: Fine, Rail Position: True

Sectio Field 1		S				200m 0:12.79 (0:12.79)			Last 600m 0:36.93	
Rank	TAE	3 Horse/Jockey	Barrier	Top Speed [km/h]	Fastest Section		Margin			Distance Travelled [m]
1	6	BIRMINGHAM	7	64.5	0:09.58	0:12.78 [2]	1:32.28		0:36.87	
		Dan McGillivray		1200m	Overall	(0:12.78)				
2	5	STEP ON FIRE	10	64.8	0:09.83	0:12.73 [3]	2.5L		0:36.75	+2
		Amy Graham		1200m	Overall	(0:12.73)				
3	10	MIDNIGHT BOOM	3	64.7	0:09.86	0:12.78 [4]	2.7L		0:37.07	-3
		Sean Cormack		1200m	Overall	(0:12.78)				
4	9	BETTER STRINGS	2	64.5	0:09.98	0:12.74 [5]	2.9L		0:36.91	-6
		Micheal Hellyer		1200m	Overall	(0:12.74)				
5	2	BELLE'S BOY	6	65.2	0:09.53	0:13.37 [1]	3L		0:37.51	-7
		Ryan Wiggins		1200m	Overall	(0:13.37)				
6	1	CORDOZAR	4	65.7	0:09.77	0:13.38 [6]	7.3L		0:37.77	+2
		Jace McMurray		1400m	Overall	(0:13.38)				
7	8	THE LOVE OF MARY	1	64.5	0:09.76	0:13.86 [7]	11.8L		0:38.69	-10
		Rob Thorburn		1000m	Overall	(0:13.86)				
8	4	PERFECT POINT	11	64.7	0:10.32	0:13.42 [8]	12L		0:38.05	-8
		Corey Sutherland		1200m	Overall	(0:13.42)				
9	7	TOMBOY'S SPIRIT	8	64.2	0:09.96	0:13.84 [9]	15L		0:38.56	-1
		Zac Sprie		1000m	Overall	(0:13.84)				

Scratched: Epauvescent (#11), Italian Award (#3)

Report Created: Sat 31 August 2024 16:00 GMT+1 (Note: Timing is based on position data)

[] Ranking at each section and finish

-:--.-- No data available at this section

NA No data available

SCN Saddle cloth number DNF Did not finish

NT Did not finis

DNT Did not track



Page 2/11

Horse/Jockey Name	Birmingham
Final Rank	1
Fastest Section Time (Section)	0:09.58 (Overall)
Top Speed [km/h] (Section)	64.5 (1200m)
Race State	Finished

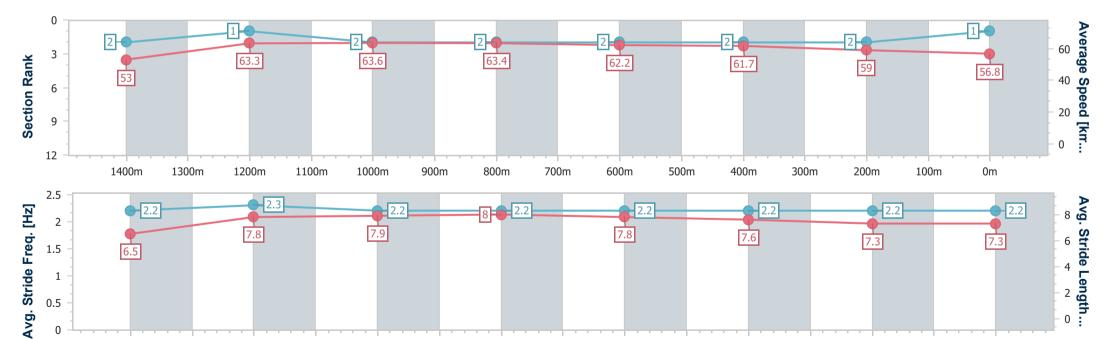
Aguis Park Gold Coast Poly QLD Professional

Race 6: TAB BENCHMARK 55 Handicap - 1540m



31 August 2024 - 15:40 Track Rating: Synthetic, Weather: Fine, Rail Position: True

Section	Overall	1400m	1200m	1000m	800m	600m	400m	200m			
Section Times	1:32.28 [1] (0:09.58)	1:22.70 [2] (0:11.50)	1:11.20 [1] (0:11.29)	0:59.91 [2] (0:11.42)	0:48.49 [2] (0:11.62)	0:36.87 [2] (0:11.82)	0:25.05 [2] (0:12.27)	0:12.78 [2] (0:12.78)			
Average Speed [km/h]	53.0	63.3	63.6	63.4	62.2	61.7	59.0	56.8			
Top Speed [km/h]	62.3	64.0	64.5	63.7	63.1	62.7	60.4	58.9			
Avg. Dist. to Rail [m]	6.6	1.5	2.2	1.5	1.4	2.2	3.3	3.1			
Avg. Stride Freq. [Hz]	2.2	2.3	2.2	2.2	2.2	2.2	2.2	2.2			
Avg. Stride Length [m]	6.5	7.8	7.9	8.0	7.8	7.6	7.3	7.3			



700m

600m

500m

400m

300m

200m

100m

data processed by

0m

Page 3/11

Report Created: Sat 31 August 2024 16:00 GMT+10

1300m

1200m

1100m

1000m

900m

800m

Ranking at each section and finish []

No data available at this section $\{a_i^*\}_{i=1,\dots,n-1}$

1400m

No data available NA

Horse/Jockey Name	Step On Fire
Final Rank	2
Fastest Section Time (Section)	0:09.83 (Overall)
Top Speed [km/h] (Section)	64.8 (1200m)
Race State	Finished

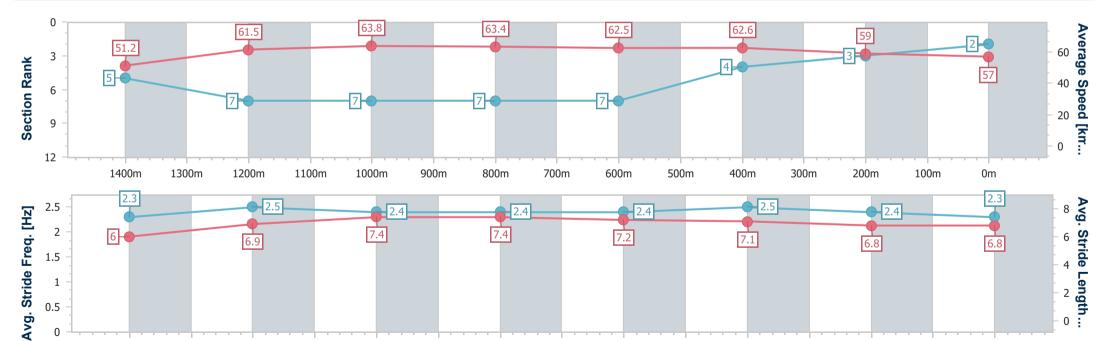
Aguis Park Gold Coast Poly QLD Professional

Race 6: TAB BENCHMARK 55 Handicap - 1540m



31 August 2024 - 15:40 Track Rating: Synthetic, Weather: Fine, Rail Position: True

Section	Overall	1400m	1200m	1000m	800m	600m	400m	200m
Section Times	1:32.74 [2] (0:09.83)	1:22.91 [5] (0:11.87)	1:11.04 [7] (0:11.30)	0:59.74 [7] (0:11.40)	0:48.34 [7] (0:11.59)	0:36.75 [7] (0:11.68)	0:25.07 [4] (0:12.34)	0:12.73 [3] (0:12.73)
Average Speed [km/h]	51.2	61.5	63.8	63.4	62.5	62.6	59.0	57.0
Top Speed [km/h]	60.8	64.2	64.8	64.2	64.0	64.1	59.8	58.4
Avg. Dist. to Rail [m]	8.3	1.8	1.9	1.3	1.8	3.5	6.0	8.2
Avg. Stride Freq. [Hz]	2.3	2.5	2.4	2.4	2.4	2.5	2.4	2.3
Avg. Stride Length [m]	6.0	6.9	7.4	7.4	7.2	7.1	6.8	6.8



700m

600m

500m

400m

300m

200m

Report Created: Sat 31 August 2024 16:00 GMT+10

1300m

1200m

1100m

1000m

900m

800m

Ranking at each section and finish []

No data available at this section $\{a_i^*\}_{i=1,\dots,n-1}$

1400m

No data available NA

0



100m

0m

Page 4/11

7	

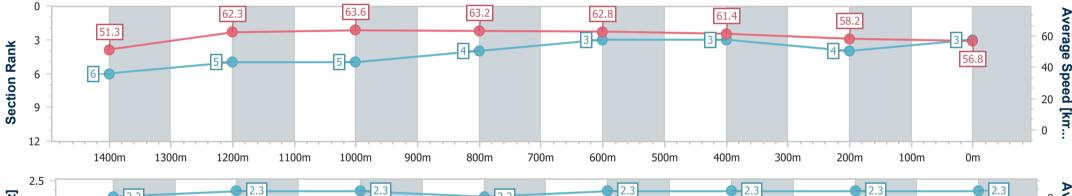
Horse/Jockey Name	Midnight Boom
Final Rank	3
Fastest Section Time (Section)	0:09.86 (Overall)
Top Speed [km/h] (Section)	64.7 (1200m)
Race State	Finished

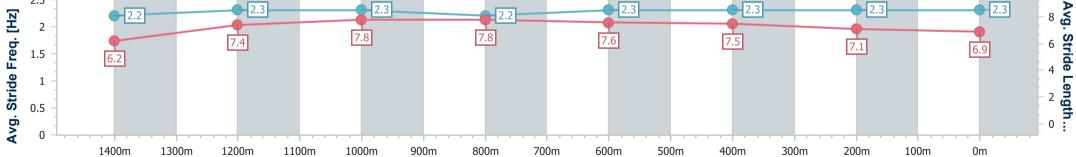
Race 6: TAB BENCHMARK 55 Handicap - 1540m



31 August 2024 - 15:40 Track Rating: Synthetic, Weather: Fine, Rail Position: True

Section	Overall	1400m	1200m	1000m	800m	600m	400m	200m			
Section Times	1:32.79 [3] (0:09.86)	1:22.93 [6] (0:11.60)	1:11.33 [5] (0:11.33)	1:00.00 [5] (0:11.39)	0:48.61 [4] (0:11.54)	0:37.07 [3] (0:11.87)	0:25.20 [3] (0:12.42)	0:12.78 [4] (0:12.78)			
Average Speed [km/h]	51.3	62.3	63.6	63.2	62.8	61.4	58.2	56.8			
Top Speed [km/h]	61.1	64.5	64.7	63.9	63.4	63.7	60.5	57.6			
Avg. Dist. to Rail [m]	4.5	0.8	0.9	1.0	1.4	2.0	3.5	6.0			
Avg. Stride Freq. [Hz]	2.2	2.3	2.3	2.2	2.3	2.3	2.3	2.3			
Avg. Stride Length [m]	6.2	7.4	7.8	7.8	7.6	7.5	7.1	6.9			





Report Created: Sat 31 August 2024 16:00 GMT+10

[] Ranking at each section and finish

-:--- No data available at this section

NA No data available



Page 5/11

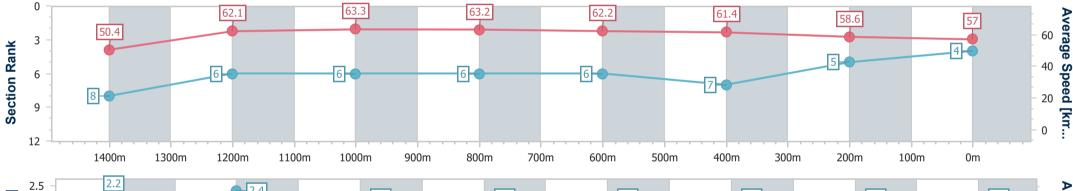
Horse/Jockey Name	Better Strings
Final Rank	4
Fastest Section Time (Section)	0:09.98 (Overall)
Top Speed [km/h] (Section)	64.5 (1200m)
Race State	Finished

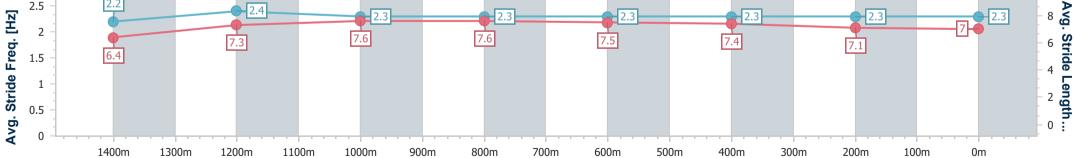
Race 6: TAB BENCHMARK 55 Handicap - 1540m



31 August 2024 - 15:40 Track Rating: Synthetic, Weather: Fine, Rail Position: True

Section	n	Overall	1400m	1200m	1000m	800m	600m	400m	200m
Section Ti	mes	1:32.84 [4] (0:09.98)	1:22.86 [8] (0:11.61)	1:11.25 [6] (0:11.37)	0:59.88 [6] (0:11.39)	0:48.49 [6] (0:11.58)	0:36.91 [6] (0:11.85)	0:25.06 [7] (0:12.32)	0:12.74 [5] (0:12.74)
Average Spee	d [km/h]	50.4	62.1	63.3	63.2	62.2	61.4	58.6	57.0
Top Speed	[km/h]	60.6	63.9	64.5	64.0	63.4	63.2	59.3	58.3
Avg. Dist. to	Rail [m]	3.3	0.4	0.3	0.9	0.4	1.8	2.2	3.8
Avg. Stride Fi	eq. [Hz]	2.2	2.4	2.3	2.3	2.3	2.3	2.3	2.3
Avg. Stride Le	ngth [m]	6.4	7.3	7.6	7.6	7.5	7.4	7.1	7.0





Report Created: Sat 31 August 2024 16:00 GMT+10

[] Ranking at each section and finish

-:--- No data available at this section

NA No data available



Page 6/11

Horse/Jockey Name	Belle's Boy
Final Rank	5
Fastest Section Time (Section)	0:09.53 (Overall)
Top Speed [km/h] (Section)	65.2 (1200m)
Race State	Finished

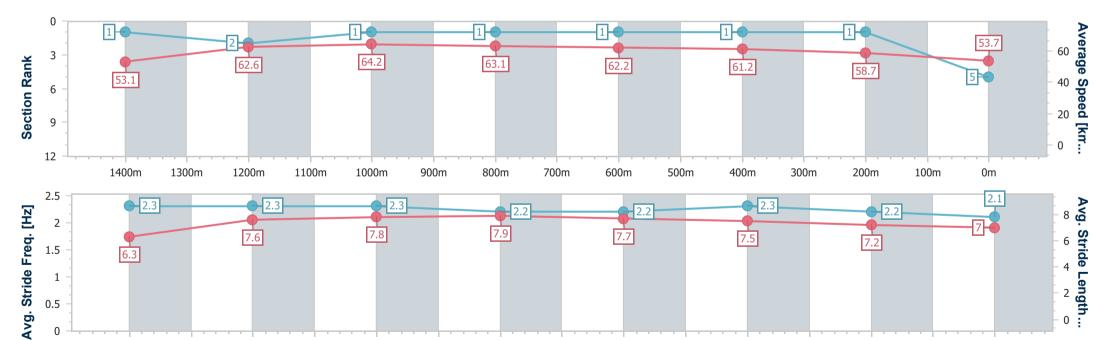
Aguis Park Gold Coast Poly QLD Professional

Race 6: TAB BENCHMARK 55 Handicap - 1540m



31 August 2024 - 15:40 Track Rating: Synthetic, Weather: Fine, Rail Position: True

Section	Overall	1400m	1200m	1000m	800m	600m	400m	200m			
Section Times	1:32.86 [5] (0:09.53)	1:23.33 [1] (0:11.55)	1:11.78 [2] (0:11.22)	1:00.56 [1] (0:11.43)	0:49.13 [1] (0:11.62)	0:37.51 [1] (0:11.81)	0:25.70 [1] (0:12.33)	0:13.37 [1] (0:13.37)			
Average Speed [km/h]	53.1	62.6	64.2	63.1	62.2	61.2	58.7	53.7			
Top Speed [km/h]	63.2	63.3	65.2	64.1	62.9	62.4	59.9	57.3			
Avg. Dist. to Rail [m]	5.6	0.4	1.4	1.3	0.7	1.4	1.6	1.6			
Avg. Stride Freq. [Hz]	2.3	2.3	2.3	2.2	2.2	2.3	2.2	2.1			
Avg. Stride Length [m]	6.3	7.6	7.8	7.9	7.7	7.5	7.2	7.0			



700m

600m

500m

400m

300m

200m

100m

data processed by

0m

Page 7/11

Report Created: Sat 31 August 2024 16:00 GMT+10

1300m

1200m

1100m

1000m

900m

800m

1400m

Ranking at each section and finish []

No data available at this section $\{a_i^*\}_{i=1,\dots,n-1}$

No data available NA

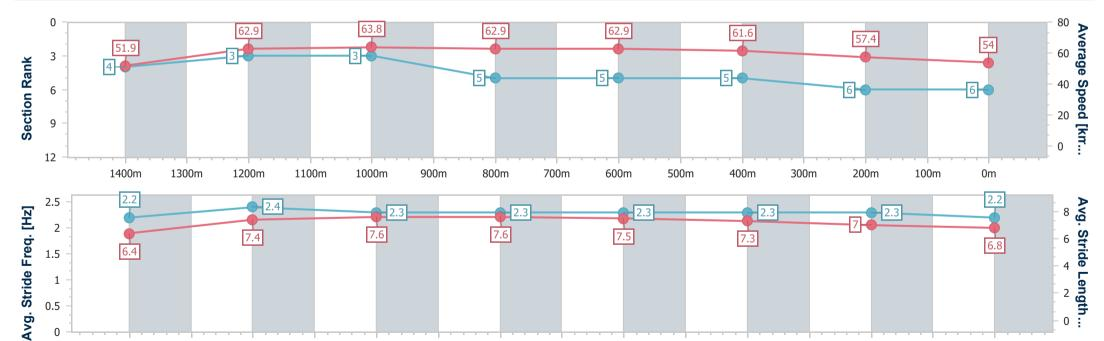
Horse/Jockey Name	Cordozar
Final Rank	6
Fastest Section Time (Section)	0:09.77 (Overall)
Top Speed [km/h] (Section)	65.7 (1400m)
Race State	Finished

Race 6: TAB BENCHMARK 55 Handicap - 1540m



31 August 2024 - 15:40 Track Rating: Synthetic, Weather: Fine, Rail Position: True

Section	Overall	1400m	1200m	1000m	800m	600m	400m	200m			
Section Times	1:33.61 [6] (0:09.77)	1:23.84 [4] (0:11.61)	1:12.23 [3] (0:11.31)	1:00.92 [3] (0:11.52)	0:49.40 [5] (0:11.63)	0:37.77 [5] (0:11.84)	0:25.93 [5] (0:12.55)	0:13.38 [6] (0:13.38)			
Average Speed [km/h]	51.9	62.9	63.8	62.9	62.9	61.6	57.4	54.0			
Top Speed [km/h]	62.1	65.7	64.6	63.7	64.1	63.3	59.0	56.0			
Avg. Dist. to Rail [m]	5.6	2.2	2.9	3.1	2.9	2.4	3.3	6.8			
Avg. Stride Freq. [Hz]	2.2	2.4	2.3	2.3	2.3	2.3	2.3	2.2			
Avg. Stride Length [m]	6.4	7.4	7.6	7.6	7.5	7.3	7.0	6.8			



700m

600m

500m

400m

300m

200m

100m

data processed by

0m

Page 8/11

Report Created: Sat 31 August 2024 16:00 GMT+10

1300m

1200m

1100m

1000m

900m

800m

1400m

[] Ranking at each section and finish

-:--- No data available at this section

NA No data available

7	

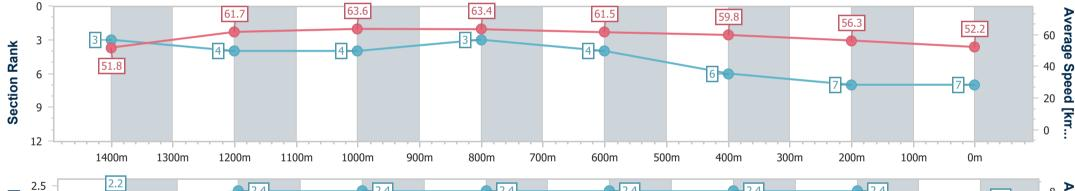
Horse/Jockey Name	The Love Of Mary
Final Rank	7
Fastest Section Time (Section)	0:09.76 (Overall)
Top Speed [km/h] (Section)	64.5 (1000m)
Race State	Finished

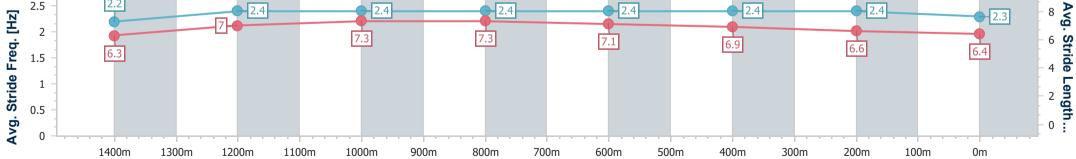
Race 6: TAB BENCHMARK 55 Handicap - 1540m



31 August 2024 - 15:40 Track Rating: Synthetic, Weather: Fine, Rail Position: True

Section	Overall	1400m	1200m	1000m	800m	600m	400m	200m
Section Times	1:34.42 [7] (0:09.76)	1:24.66 [3] (0:11.68)	1:12.98 [4] (0:11.34)	1:01.64 [4] (0:11.30)	0:50.34 [3] (0:11.65)	0:38.69 [4] (0:12.03)	0:26.66 [6] (0:12.80)	0:13.86 [7] (0:13.86)
Average Speed [km/h]	51.8	61.7	63.6	63.4	61.5	59.8	56.3	52.2
Top Speed [km/h]	62.8	63.1	64.4	64.5	63.4	61.3	57.6	55.0
Avg. Dist. to Rail [m]	2.0	0.2	0.3	0.7	1.0	0.3	0.3	0.3
Avg. Stride Freq. [Hz]	2.2	2.4	2.4	2.4	2.4	2.4	2.4	2.3
Avg. Stride Length [m]	6.3	7.0	7.3	7.3	7.1	6.9	6.6	6.4





Report Created: Sat 31 August 2024 16:00 GMT+10

[] Ranking at each section and finish

-:--- No data available at this section

NA No data available



Page 9/11

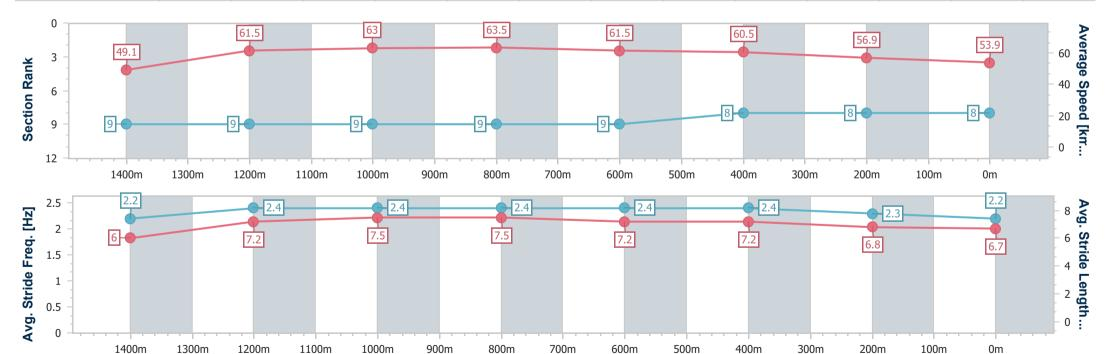
Horse/Jockey Name	Perfect Point
Final Rank	8
Fastest Section Time (Section)	0:10.32 (Overall)
Top Speed [km/h] (Section)	64.7 (1200m)
Race State	Finished

Race 6: TAB BENCHMARK 55 Handicap - 1540m



31 August 2024 - 15:40 Track Rating: Synthetic, Weather: Fine, Rail Position: True

Section	Overall	1400m	1200m	1000m	800m	600m	400m	200m		
Section Times	1:34.48 [8] (0:10.32)	1:24.16 [9] (0:11.71)	1:12.45 [9] (0:11.40)	1:01.05 [9] (0:11.36)	0:49.69 [9] (0:11.64)	0:38.05 [9] (0:11.96)	0:26.09 [8] (0:12.67)	0:13.42 [8] (0:13.42)		
Average Speed [km/h]	49.1	61.5	63.0	63.5	61.5	60.5	56.9	53.9		
Top Speed [km/h]	61.6	63.1	64.7	64.6	63.9	62.9	58.0	55.3		
Avg. Dist. to Rail [m]	6.8	0.3	1.2	0.5	0.9	1.2	1.9	4.5		
Avg. Stride Freq. [Hz]	2.2	2.4	2.4	2.4	2.4	2.4	2.3	2.2		
Avg. Stride Length [m]	6.0	7.2	7.5	7.5	7.2	7.2	6.8	6.7		



Report Created: Sat 31 August 2024 16:00 GMT+10

[] Ranking at each section and finish

-:--- No data available at this section

NA No data available



Page 10/11

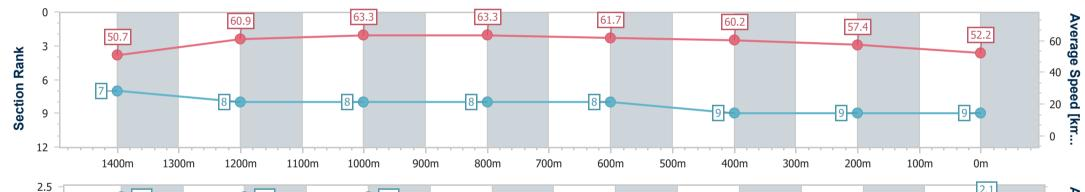
Horse/Jockey Name	Tomboy's Spirit
Final Rank	9
Fastest Section Time (Section)	0:09.96 (Overall)
Top Speed [km/h] (Section)	64.2 (1000m)
Race State	Finished

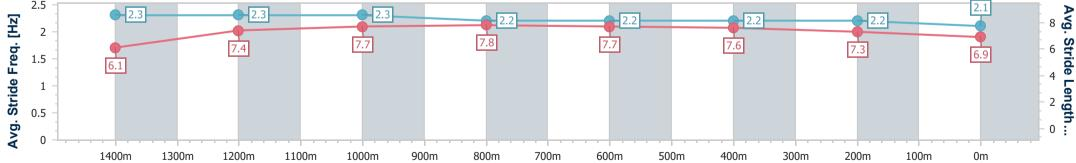
Race 6: TAB BENCHMARK 55 Handicap - 1540m



31 August 2024 - 15:40 Track Rating: Synthetic, Weather: Fine, Rail Position: True

Section		Overall	1400m	1200m	1000m	800m	600m	400m	200m
Section Time	S	1:34.99 [9] (0:09.96)	1:25.03 [7] (0:12.03)	1:13.00 [8] (0:11.36)	1:01.64 [8] (0:11.37)	0:50.27 [8] (0:11.71)	0:38.56 [8] (0:12.07)	0:26.49 [9] (0:12.65)	0:13.84 [9] (0:13.84)
Average Speed [k	km/h]	50.7	60.9	63.3	63.3	61.7	60.2	57.4	52.2
Top Speed [km	ı/h]	59.6	63.2	64.2	64.2	62.3	61.7	58.9	55.9
Avg. Dist. to Rail	l [m]	7.2	1.9	2.2	0.9	0.6	2.5	4.2	5.7
Avg. Stride Freq.	[Hz]	2.3	2.3	2.3	2.2	2.2	2.2	2.2	2.1
Avg. Stride Lengt	th [m]	6.1	7.4	7.7	7.8	7.7	7.6	7.3	6.9





Report Created: Sat 31 August 2024 16:00 GMT+10

[] Ranking at each section and finish

-:--- No data available at this section

NA No data available



Page 11/11



Aquis Park Gold Coast Poly QLD Professional Race 7: FAMILY FUN DAY 7TH SEPTEMBER BENCHMARK 58 Handicap -1900m

31 August 2024 - 16:20



Track Rating: Synthetic, Weather: Fine, Rail Position: True

Secti Field		s				Overall 1:56.93 (0:07.45)	1800m 1:49.48 (0:11.31)	1600m 1:38.17 (0:11.23)	1400m 1:26.94 (0:11.70)	1200m 1:15.24 (0:11.95)	1000m 1:03.29 (0:11.94)	800m 0:51.35 (0:12.28)	Last 600m 0:39.07	
Rank	TAI	3 Horse/Jockey	Barrier	Top Speed [km/h]	Fastest Section									Distance Travelled [m]
1	8	TORQUE LEICA STAR	2	65.2	0:07.69	1:56.93 [1]	1:49.24 [7]	1:37.99 [6]	1:26.47 [7]	1:14.58 [7]	1:02.52 [9]	0:50.58 [7]	0:38.29	
		Rob Thorburn		1800m	Overall	(0:07.69)	(0:11.25)	(0:11.52)	(0:11.89)	(0:12.06)	(0:11.94)	(0:12.29)		
2	9	HELL FOLLOWS	11	65.7	0:07.92	1:57.01 [2]	1:49.09 [10]	1:37.71 [10]	1:26.07 [11]	1:14.28 [10]	1:02.29 [10]	0:50.54 [10]	0:38.43	+1
		Ryan Wiggins		1800m	Overall	(0:07.92)	(0:11.38)	(0:11.64)	(0:11.79)	(0:11.99)	(0:11.75)	(0:12.11)		
3	1	HULKAMANIA	9	66.1	0:07.45	1:57.40 [3]	1:49.95 [1]	1:38.60 [3]	1:27.32 [2]	1:15.54 [2]	1:03.71 [2]	0:51.56 [3]	0:39.54	+14
		Jace McMurray		1800m	Overall	(0:07.45)	(0:11.35)	(0:11.28)	(0:11.78)	(0:11.83)	(0:12.15)	(0:12.02)		
4	6	MAN OF HEART	4	66.7	0:08.92	1:57.72 [4]	1:48.80 [12]	1:36.97 [12]	1:25.76 [12]	1:14.27 [12]	1:02.67 [12]	0:50.96 [11]	0:38.97	+7
		Corey Sutherland		1600m	Overall	(0:08.92)	(0:11.83)	(0:11.21)	(0:11.49)	(0:11.60)	(0:11.71)	(0:11.99)		
5	14	BUMP'N'RUN	14	66.0	0:07.56	1:57.86 [5]	1:50.30 [4]	1:38.90 [7]	1:27.46 [6]	1:15.66 [5]	1:04.04 [3]	0:52.16 [2]	0:39.80	+14
		Amy Graham		1800m	Overall	(0:07.56)	(0:11.40)	(0:11.44)	(0:11.80)	(0:11.62)	(0:11.88)	(0:12.36)		
6	7	SPILLS	8	66.6	0:07.55	1:58.11 [6]	1:50.56 [3]	1:39.20 [4]	1:27.77 [5]	1:15.92 [4]	1:04.03 [5]	0:51.99 [5]	0:39.69	+12
		Jason Taylor		1800m	Overall	(0:07.55)	(0:11.36)	(0:11.43)	(0:11.85)	(0:11.89)	(0:12.04)	(0:12.30)		
7	10	MATTE BLACK	12	65.0	0:07.62	1:58.72 [7]	1:51.10 [5]	1:39.60 [8]	1:28.14 [8]	1:16.16 [8]	1:04.40 [6]	0:52.45 [6]	0:40.27	+18
		Sean Cormack		1600m	Overall	(0:07.62)	(0:11.50)	(0:11.46)	(0:11.98)	(0:11.76)	(0:11.95)	(0:12.18)		
8	12	GODRA	3	65.4	0:07.69	1:59.14 [8]	1:51.45 [9]	1:40.22 [5]	1:28.80 [4]	1:16.79 [6]	1:04.82 [7]	0:52.75 [9]	0:40.46	-8
		Dan McGillivray		1800m	Overall	(0:07.69)	(0:11.23)	(0:11.42)	(0:12.01)	(0:11.97)	(0:12.07)	(0:12.29)		
9	13	THE WELLIAN	1	66.5	0:07.53	1:59.18 [9]	1:51.65 [2]	1:40.41 [2]	1:29.03 [3]	1:17.25 [3]	1:05.22 [4]	0:53.12 [4]	0:40.88	-4
		Zac Sprie		1800m	Overall	(0:07.53)	(0:11.24)	(0:11.38)	(0:11.78)	(0:12.03)	(0:12.10)	(0:12.24)		
10	5	FIREBOLT	7	65.4	0:08.04	1:59.36 [10]	1:51.32 [11]	1:39.84 [11]	1:28.49 [10]	1:16.58 [11]	1:04.96 [8]	0:52.98 [8]	0:40.84	+17
		Paul Hammersley		1800m	Overall	(0:08.04)	(0:11.48)	(0:11.35)	(0:11.91)	(0:11.62)	(0:11.98)	(0:12.14)		

Scratched: Cordozar (#3), Subaqua (#2)

Report Created: Sat 31 August 2024 16:35 GMT+1 (Note: Timing is based on position data)

- [] Ranking at each section and finish
- -:--- No data available at this section

NA No data available

SCN Saddle cloth number

DNF Did not finish

DNT Did not track



Page 1/16



Aquis Park Gold Coast Poly QLD Professional Race 7: FAMILY FUN DAY 7TH SEPTEMBER BENCHMARK 58 Handicap -

1900m

31 August 2024 - 16:20



Track Rating: Synthetic, Weather: Fine, Rail Position: True

Section Field		5				Overall 1:56.93 (0:07.45)	1800m 1:49.48 (0:11.31)	1600m 1:38.17 (0:11.23)	1400m 1:26.94 (0:11.70)	1200m 1:15.24 (0:11.95)	1000m 1:03.29 (0:11.94)	800m 0:51.35 (0:12.28)	Last 600m 0:39.07	
Rank	TAE	B Horse/Jockey	Barrier	Top Speed [km/h]	Fastest Section									Distance Travelled [m]
11	4	EMBOLDEN	5	67.0	0:07.67	1:59.69 [11]	1:52.02 [6]	1:40.93 [1]	1:29.70 [1]	1:18.00 [1]	1:06.05 [1]	0:54.11 [1]	0:41.69	+6
		Michael Cahill		1800m	Overall	(0:07.67)	(0:11.09)	(0:11.23)	(0:11.70)	(0:11.95)	(0:11.94)	(0:12.42)		
12	11	SUPER FENKEL	6	64.4	0:07.69	2:14.65 [12]	2:06.96 [8]	1:55.49 [9]	1:44.03 [9]	1:32.02 [9]	1:19.90 [11]	1:07.24 [12]	0:53.60	+1
		Casey Waddell		1800m	Overall	(0:07.69)	(0:11.47)	(0:11.46)	(0:12.01)	(0:12.12)	(0:12.66)	(0:13.64)		

Scratched: Cordozar (#3), Subaqua (#2)

Report Created: Sat 31 August 2024 16:35 GMT+1 (Note: Timing is based on position data)

- [] Ranking at each section and finish
- -:--- No data available at this section

NA No data available

SCN Saddle cloth number DNF Did not finish

DNT Did not track



Page 2/16



Aquis Park Gold Coast Poly QLD Professional Race 7: FAMILY FUN DAY 7TH SEPTEMBER BENCHMARK 58 Handicap -

1900m

31 August 2024 - 16:20



Track Rating: Synthetic, Weather: Fine, Rail Position: True

Secti Field		5				600m 0:39.07 (0:12.87)	400m 0:26.20 (0:13.25)	200m 0:12.95 (0:12.95)		Last 600m 0:39.07	
Rank	TAI	3 Horse/Jockey	Barrier	Top Speed [km/h]	Fastest Section				Margin		Distance Travelled [m]
1	8	TORQUE LEICA STAR	2	65.2	0:07.69	0:38.29 [9]	0:25.79 [4]	0:12.78 [3]	1:56.93	0:38.29	
		Rob Thorburn		1800m	Overall	(0:12.50)	(0:13.01)	(0:12.78)			
2	9	HELL FOLLOWS	11	65.7	0:07.92	0:38.43 [8]	0:25.85 [6]	0:12.91 [2]	0.4L	0:38.43	+1
		Ryan Wiggins		1800m	Overall	(0:12.58)	(0:12.94)	(0:12.91)			
3	1	HULKAMANIA	9	66.1	0:07.45	0:39.54 [1]	0:26.67 [1]	0:13.42 [1]	2.7L	0:39.54	+14
		Jace McMurray		1800m	Overall	(0:12.87)	(0:13.25)	(0:13.42)			
4	6	MAN OF HEART	4	66.7	0:08.92	0:38.97 [11]	0:26.45 [9]	0:13.27 [5]	4.5L	0:38.97	+7
		Corey Sutherland		1600m	Overall	(0:12.52)	(0:13.18)	(0:13.27)			
5	14	BUMP'N'RUN	14	66.0	0:07.56	0:39.80 [3]	0:26.91 [2]	0:13.53 [4]	5.3L	0:39.80	+14
		Amy Graham		1800m	Overall	(0:12.89)	(0:13.38)	(0:13.53)			
6	7	SPILLS	8	66.6	0:07.55	0:39.69 [5]	0:26.95 [5]	0:13.40 [6]	6.6L	0:39.69	+12
		Jason Taylor		1800m	Overall	(0:12.74)	(0:13.55)	(0:13.40)			
7	10	MATTE BLACK	12	65.0	0:07.62	0:40.27 [6]	0:27.52 [7]	0:14.01 [7]	10.1L	0:40.27	+18
		Sean Cormack		1600m	Overall	(0:12.75)	(0:13.51)	(0:14.01)			
8	12	GODRA	3	65.4	0:07.69	0:40.46 [10]	0:27.69 [11]	0:14.12 [10]	12.6L	0:40.46	-8
		Dan McGillivray		1800m	Overall	(0:12.77)	(0:13.57)	(0:14.12)			
9	13	THE WELLIAN	1	66.5	0:07.53	0:40.88 [4]	0:27.93 [8]	0:13.94 [11]	12.8L	0:40.88	-4
		Zac Sprie		1800m	Overall	(0:12.95)	(0:13.99)	(0:13.94)			
10	5	FIREBOLT	7	65.4	0:08.04	0:40.84 [7]	0:28.00 [10]	0:14.36 [9]	13.8L	0:40.84	+17
		Paul Hammersley		1800m	Overall	(0:12.84)	(0:13.64)	(0:14.36)			

Scratched: Cordozar (#3), Subaqua (#2)

Report Created: Sat 31 August 2024 16:35 GMT+1 (Note: Timing is based on position data)

- [] Ranking at each section and finish
- -:--.- No data available at this section

NA No data available

SCN Saddle cloth number DNF Did not finish

NT Did not fine

DNT Did not track



Page 3/16



Aquis Park Gold Coast Poly QLD Professional Race 7: FAMILY FUN DAY 7TH SEPTEMBER BENCHMARK 58 Handicap -1900m 31 August 2024 - 16:20



Track Rating: Synthetic, Weather: Fine, Rail Position: True

Secti Field		s				600m 0:39.07 (0:12.87)	400m 0:26.20 (0:13.25)	200m 0:12.95 (0:12.95)		Last 600m 0:39.07	
Rank	TAI	B Horse/Jockey	Barrier	Top Speed [km/h]	Fastest Section				Margin		Distance Travelled [m]
11	4	EMBOLDEN	5	67.0	0:07.67	0:41.69 [2]	0:28.74 [3]	0:14.79 [8]	15.6L	0:41.69	+6
		Michael Cahill		1800m	Overall	(0:12.95)	(0:13.95)	(0:14.79)			
12	11	SUPER FENKEL	6	64.4	0:07.69	0:53.60 [12]	0:38.58 [12]	0:20.48 [12]	103.4L	0:53.60	+1
		Casey Waddell		1800m	Overall	(0:15.02)	(0:18.10)	(0:20.48)			

Scratched: Cordozar (#3), Subaqua (#2)

Report Created: Sat 31 August 2024 16:35 GMT+1 (Note: Timing is based on position data)

- [] Ranking at each section and finish
- -:--- No data available at this section

NA No data available

SCN Saddle cloth number DNF Did not finish

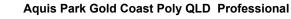
DNT Did not track



Page 4/16

1	

Horse/Jockey Name	Torque Leica Star
Final Rank	1
Fastest Section Time (Section)	0:07.69 (Overall)
Top Speed [km/h] (Section)	65.2 (1800m)
Race State	Finished

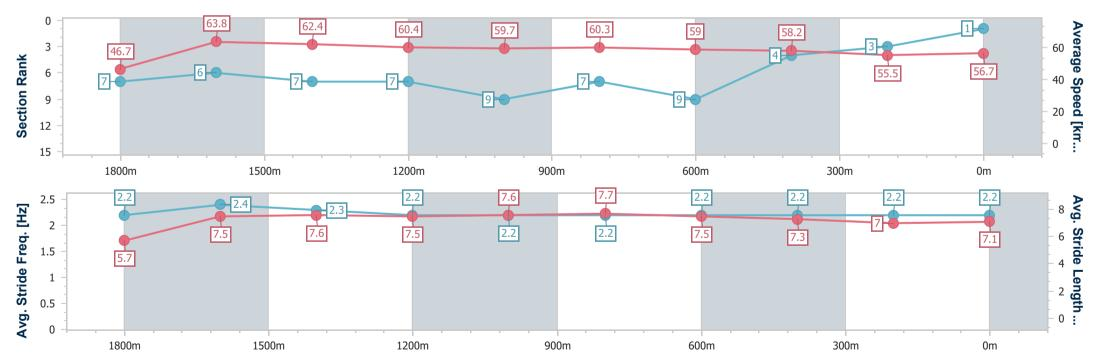


Race 7: FAMILY FUN DAY 7TH SEPTEMBER BENCHMARK 58 AQUIS PARK Handicap - 1900m



31 August 2024 - 16:20 Track Rating: Synthetic, Weather: Fine, Rail Position: True

Section	Overall	1800m	1600m	1400m	1200m	1000m	800m	600m	400m	200m		
Section Times	1:56.93 [1] (0:07.69)	1:49.24 [7] (0:11.25)	1:37.99 [6] (0:11.52)	1:26.47 [7] (0:11.89)	1:14.58 [7] (0:12.06)	1:02.52 [9] (0:11.94)	0:50.58 [7] (0:12.29)	0:38.29 [9] (0:12.50)	0:25.79 [4] (0:13.01)	0:12.78 [3] (0:12.78)		
Average Speed [km/h]	46.7	63.8	62.4	60.4	59.7	60.3	59.0	58.2	55.5	56.7		
Top Speed [km/h]	62.3	65.2	63.6	63.1	60.7	61.1	60.7	61.1	56.7	57.3		
Avg. Dist. to Rail [m]	2.0	0.5	1.0	1.0	1.5	1.2	1.2	2.0	0.6	1.1		
Avg. Stride Freq. [Hz]	2.2	2.4	2.3	2.2	2.2	2.2	2.2	2.2	2.2	2.2		
Avg. Stride Length [m]	5.7	7.5	7.6	7.5	7.6	7.7	7.5	7.3	7.0	7.1		



Report Created: Sat 31 August 2024 16:35 GMT+10

Ranking at each section and finish []

No data available at this section -0----

No data available NA



Page 5/16

Horse/Jockey Name	Hell Follows
Final Rank	2
Fastest Section Time (Section)	0:07.92 (Overall)
Top Speed [km/h] (Section)	65.7 (1800m)
Race State	Finished

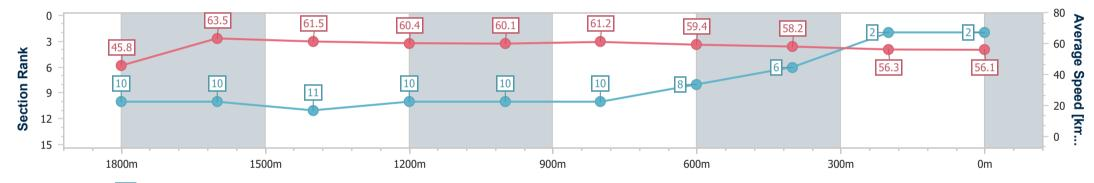
Aquis Park Gold Coast Poly QLD Professional

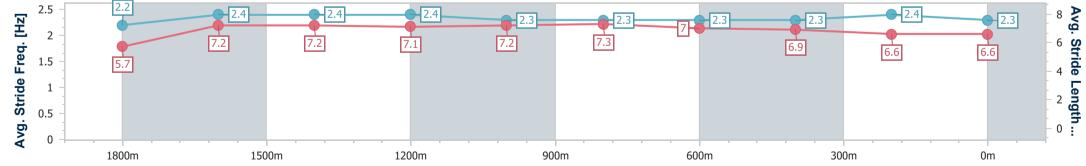
Race 7: FAMILY FUN DAY 7TH SEPTEMBER BENCHMARK 58 AQUIS PARK Handicap - 1900m



31 August 2024 - 16:20 Track Rating: Synthetic, Weather: Fine, Rail Position: True

Section	Overall	1800m	1600m	1400m	1200m	1000m	800m	600m	400m	200m		
Section Times	1:57.01 [2] (0:07.92)	1:49.09 [10] (0:11.38)	1:37.71 [10] (0:11.64)	1:26.07 [11] (0:11.79)	1:14.28 [10] (0:11.99)	1:02.29 [10] (0:11.75)	0:50.54 [10] (0:12.11)	0:38.43 [8] (0:12.58)	0:25.85 [6] (0:12.94)	0:12.91 [2] (0:12.91)		
Average Speed [km/h]	45.8	63.5	61.5	60.4	60.1	61.2	59.4	58.2	56.3	56.1		
Top Speed [km/h]	59.4	65.7	63.6	62.5	61.6	62.4	60.3	60.9	58.5	57.4		
Avg. Dist. to Rail [m]	7.1	1.7	0.5	1.4	0.5	0.8	0.7	2.9	6.0	5.5		
Avg. Stride Freq. [Hz]	2.2	2.4	2.4	2.4	2.3	2.3	2.3	2.3	2.4	2.3		
Avg. Stride Length [m]	5.7	7.2	7.2	7.1	7.2	7.3	7.0	6.9	6.6	6.6		





Report Created: Sat 31 August 2024 16:35 GMT+10

Ranking at each section and finish []

No data available at this section $\{a_i^*\}_{i=1,\dots,n-1}$

No data available NA



Page 6/16



Horse/Jockey Name	Hulkamania
Final Rank	3
Fastest Section Time (Section)	0:07.45 (Overall)
Top Speed [km/h] (Section)	66.1 (1800m)
Race State	Finished

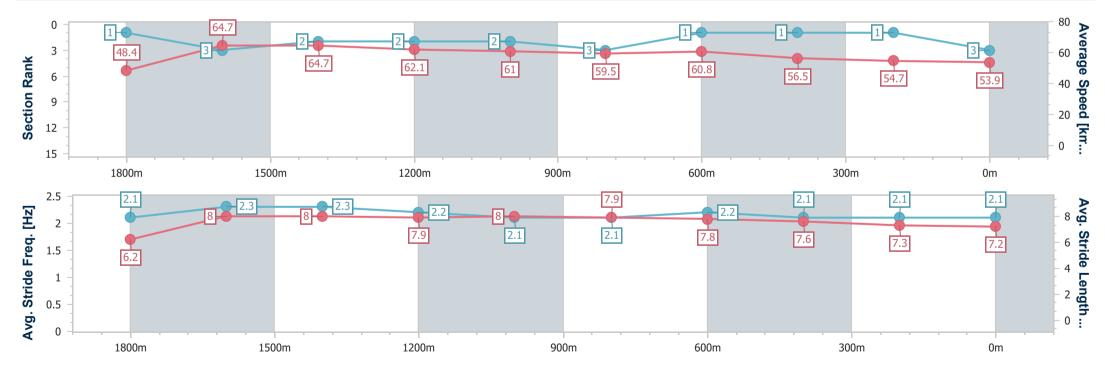


Aguis Park Gold Coast Poly QLD Professional

Race 7: FAMILY FUN DAY 7TH SEPTEMBER BENCHMARK 58 AQUIS PARK Handicap - 1900m

31 August 2024 - 16:20 Track Rating: Synthetic, Weather: Fine, Rail Position: True

Section	Overall	1800m	1600m	1400m	1200m	1000m	800m	600m	400m	200m		
Section Times	1:57.40 [3] (0:07.45)	1:49.95 [1] (0:11.35)	1:38.60 [3] (0:11.28)	1:27.32 [2] (0:11.78)	1:15.54 [2] (0:11.83)	1:03.71 [2] (0:12.15)	0:51.56 [3] (0:12.02)	0:39.54 [1] (0:12.87)	0:26.67 [1] (0:13.25)	0:13.42 [1] (0:13.42)		
Average Speed [km/h]	48.4	64.7	64.7	62.1	61.0	59.5	60.8	56.5	54.7	53.9		
Top Speed [km/h]	60.9	66.1	65.8	63.8	61.4	61.2	61.7	60.8	55.4	55.0		
Avg. Dist. to Rail [m]	7.7	5.8	3.9	2.2	2.8	2.3	3.1	2.4	1.9	2.9		
Avg. Stride Freq. [Hz]	2.1	2.3	2.3	2.2	2.1	2.1	2.2	2.1	2.1	2.1		
Avg. Stride Length [m]	6.2	8.0	8.0	7.9	8.0	7.9	7.8	7.6	7.3	7.2		



Report Created: Sat 31 August 2024 16:35 GMT+10

Ranking at each section and finish []

No data available at this section $\{a_i^*\}_{i=1,\dots,n-1}$

No data available NA



Page 7/16

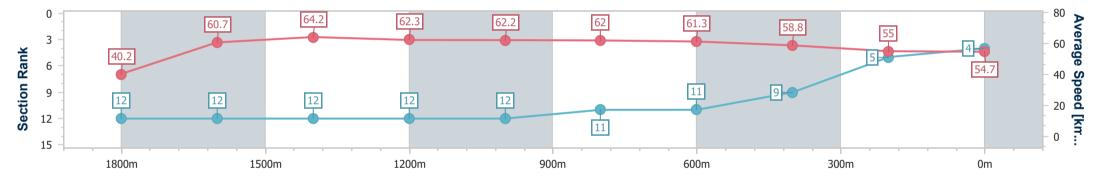
Horse/Jockey Name	Man Of Heart
Final Rank	4
Fastest Section Time (Section)	0:08.92 (Overall)
Top Speed [km/h] (Section)	66.7 (1600m)
Race State	Finished

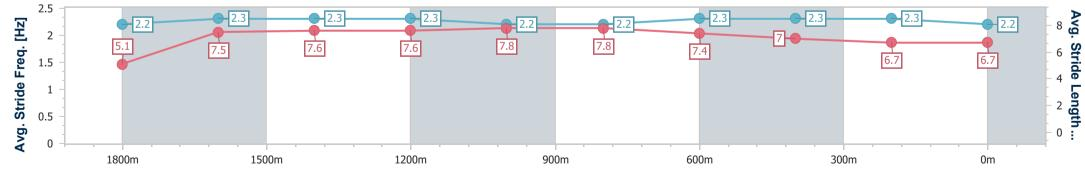
Race 7: FAMILY FUN DAY 7TH SEPTEMBER BENCHMARK 58 AQUIS PARK Handicap - 1900m



31 August 2024 - 16:20 Track Rating: Synthetic, Weather: Fine, Rail Position: True

Section	Overall	1800m	1600m	1400m	1200m	1000m	800m	600m	400m	200m		
Section Times	1:57.72 [4] (0:08.92)	1:48.80 [12] (0:11.83)	1:36.97 [12] (0:11.21)	1:25.76 [12] (0:11.49)	1:14.27 [12] (0:11.60)	1:02.67 [12] (0:11.71)	0:50.96 [11] (0:11.99)	0:38.97 [11] (0:12.52)	0:26.45 [9] (0:13.18)	0:13.27 [5] (0:13.27)		
Average Speed [km/h]	40.2	60.7	64.2	62.3	62.2	62.0	61.3	58.8	55.0	54.7		
Top Speed [km/h]	58.0	62.6	66.7	64.9	62.8	63.8	62.9	60.6	56.3	57.3		
Avg. Dist. to Rail [m]	2.9	1.3	0.4	0.7	2.5	3.2	4.2	4.9	4.4	6.8		
Avg. Stride Freq. [Hz]	2.2	2.3	2.3	2.3	2.2	2.2	2.3	2.3	2.3	2.2		
Avg. Stride Length [m]	5.1	7.5	7.6	7.6	7.8	7.8	7.4	7.0	6.7	6.7		





Report Created: Sat 31 August 2024 16:35 GMT+10

Ranking at each section and finish []

No data available at this section $\{a_i^*\}_{i=1,\dots,n-1}$

No data available NA



Page 8/16



Horse/Jockey Name	Bump'n'run
Final Rank	5
Fastest Section Time (Section)	0:07.56 (Overall)
Top Speed [km/h] (Section)	66.0 (1800m)
Race State	Finished

Aguis Park Gold Coast Poly QLD Professional

Race 7: FAMILY FUN DAY 7TH SEPTEMBER BENCHMARK 58 AQUIS PARK Handicap - 1900m



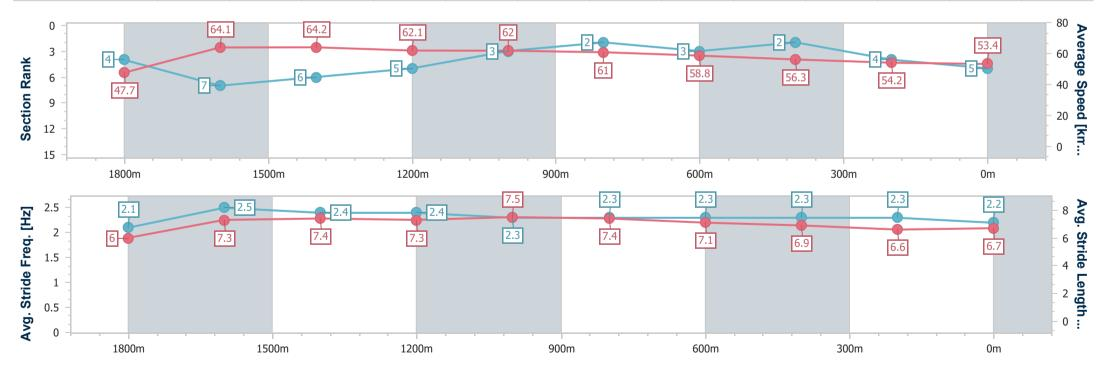
Page 9/16

TRIPLESDATA

31 August 2024 - 16:20 Track Rating: Synthetic, Weather: Fine, Rail Position: True

data processed by

Section	Overall	1800m	1600m	1400m	1200m	1000m	800m	600m	400m	200m	
Section Times	1:57.86 [5] (0:07.56)	1:50.30 [4] (0:11.40)	1:38.90 [7] (0:11.44)	1:27.46 [6] (0:11.80)	1:15.66 [5] (0:11.62)	1:04.04 [3] (0:11.88)	0:52.16 [2] (0:12.36)	0:39.80 [3] (0:12.89)	0:26.91 [2] (0:13.38)	0:13.53 [4] (0:13.53)	
Average Speed [km/h]	47.7	64.1	64.2	62.1	62.0	61.0	58.8	56.3	54.2	53.4	
Top Speed [km/h]	60.8	66.0	65.2	64.7	62.6	62.3	59.4	58.6	55.0	54.0	
Avg. Dist. to Rail [m]	9.8	6.3	4.3	2.7	4.1	3.5	1.7	2.0	4.0	5.5	
Avg. Stride Freq. [Hz]	2.1	2.5	2.4	2.4	2.3	2.3	2.3	2.3	2.3	2.2	
Avg. Stride Length [m]	6.0	7.3	7.4	7.3	7.5	7.4	7.1	6.9	6.6	6.7	



Report Created: Sat 31 August 2024 16:35 GMT+10

Ranking at each section and finish []

No data available at this section $\{a_i^*\}_{i=1,\dots,n-1}$

No data available NA



Horse/Jockey Name	Spills
Final Rank	6
Fastest Section Time (Section)	0:07.55 (Overall)
Top Speed [km/h] (Section)	66.6 (1800m)
Race State	Finished

Race 7: FAMILY FUN DAY 7TH SEPTEMBER BENCHMARK 58 AQUIS PARK Handicap - 1900m

0m

TRIPLESDATA

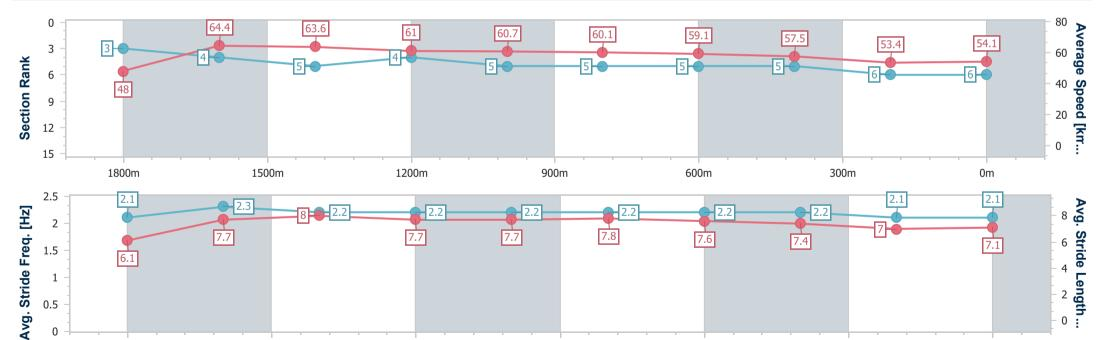
Page 10/16

31 August 2024 - 16:20 Track Rating: Synthetic, Weather: Fine, Rail Position: True

300m

data processed by

Section	Overall	1800m	1600m	1400m	1200m	1000m	800m	600m	400m	200m		
Section Times	1:58.11 [6] (0:07.55)	1:50.56 [3] (0:11.36)	1:39.20 [4] (0:11.43)	1:27.77 [5] (0:11.85)	1:15.92 [4] (0:11.89)	1:04.03 [5] (0:12.04)	0:51.99 [5] (0:12.30)	0:39.69 [5] (0:12.74)	0:26.95 [5] (0:13.55)	0:13.40 [6] (0:13.40)		
Average Speed [km/h]	48.0	64.4	63.6	61.0	60.7	60.1	59.1	57.5	53.4	54.1		
Top Speed [km/h]	61.0	66.6	64.6	63.3	61.9	61.2	60.0	59.6	54.9	54.2		
Avg. Dist. to Rail [m]	7.1	5.3	2.7	0.8	2.1	1.9	2.6	2.9	2.8	3.2		
Avg. Stride Freq. [Hz]	2.1	2.3	2.2	2.2	2.2	2.2	2.2	2.2	2.1	2.1		
Avg. Stride Length [m]	6.1	7.7	8.0	7.7	7.7	7.8	7.6	7.4	7.0	7.1		



900m

600m

Report Created: Sat 31 August 2024 16:35 GMT+10

1500m

1200m

Ranking at each section and finish []

1800m

No data available at this section $\{a_i^*\}_{i=1,\dots,n-1}$

No data available NA

0



Horse/Jockey Name	Matte Black
Final Rank	7
Fastest Section Time (Section)	0:07.62 (Overall)
Top Speed [km/h] (Section)	65.0 (1600m)
Race State	Finished



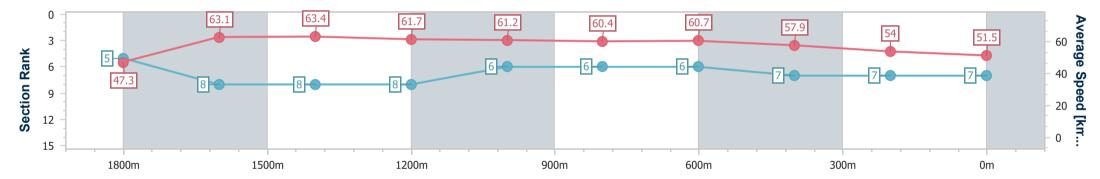
Aquis Park Gold Coast Poly QLD Professional

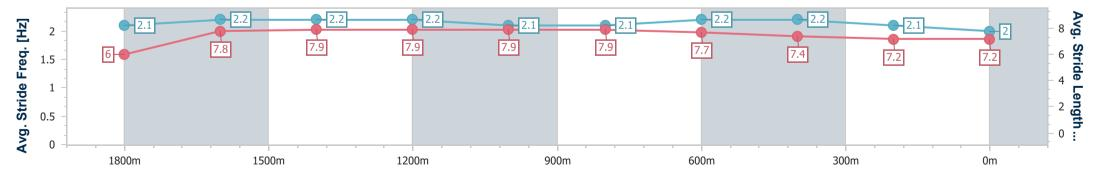
Race 7: FAMILY FUN DAY 7TH SEPTEMBER BENCHMARK 58 AQUIS PARK Handicap - 1900m



31 August 2024 - 16:20 Track Rating: Synthetic, Weather: Fine, Rail Position: True

Section	Overall	1800m	1600m	1400m	1200m	1000m	800m	600m	400m	200m	
Section Times	1:58.72 [7] (0:07.62)	1:51.10 [5] (0:11.50)	1:39.60 [8] (0:11.46)	1:28.14 [8] (0:11.98)	1:16.16 [8] (0:11.76)	1:04.40 [6] (0:11.95)	0:52.45 [6] (0:12.18)	0:40.27 [6] (0:12.75)	0:27.52 [7] (0:13.51)	0:14.01 [7] (0:14.01)	·
Average Speed [km/h]	47.3	63.1	63.4	61.7	61.2	60.4	60.7	57.9	54.0	51.5	
Top Speed [km/h]	59.7	64.7	65.0	62.9	62.4	61.8	61.7	60.3	56.1	52.9	
Avg. Dist. to Rail [m]	8.7	4.6	2.4	3.0	3.3	2.7	4.3	6.0	4.6	6.2	
Avg. Stride Freq. [Hz]	2.1	2.2	2.2	2.2	2.1	2.1	2.2	2.2	2.1	2.0	
Avg. Stride Length [m]	6.0	7.8	7.9	7.9	7.9	7.9	7.7	7.4	7.2	7.2	





Report Created: Sat 31 August 2024 16:35 GMT+10

Ranking at each section and finish []

No data available at this section $\{a_i^*\}_{i=1,\dots,n-1}$

No data available NA



Page 11/16



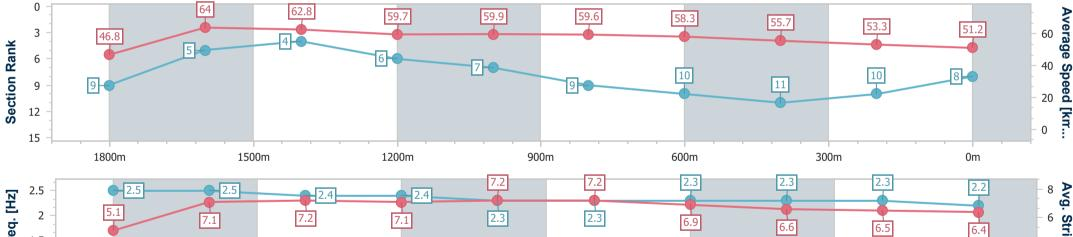
Horse/Jockey Name	Godra
Final Rank	8
Fastest Section Time (Section)	0:07.69 (Overall)
Top Speed [km/h] (Section)	65.4 (1800m)
Race State	Finished



Race 7: FAMILY FUN DAY 7TH SEPTEMBER BENCHMARK 58 AQUIS PARK Handicap - 1900m

31 August 2024 - 16:20 Track Rating: Synthetic, Weather: Fine, Rail Position: True

Section	Overall	1800m	1600m	1400m	1200m	1000m	800m	600m	400m	200m		
Section Times	1:59.14 [8] (0:07.69)	1:51.45 [9] (0:11.23)	1:40.22 [5] (0:11.42)	1:28.80 [4] (0:12.01)	1:16.79 [6] (0:11.97)	1:04.82 [7] (0:12.07)	0:52.75 [9] (0:12.29)	0:40.46 [10] (0:12.77)	0:27.69 [11] (0:13.57)	0:14.12 [10] (0:14.12)		
Average Speed [km/h]	46.8	64.0	62.8	59.7	59.9	59.6	58.3	55.7	53.3	51.2		
Top Speed [km/h]	63.3	65.4	64.1	61.7	61.3	60.6	60.2	58.5	53.9	52.0		
Avg. Dist. to Rail [m]	3.1	1.4	0.8	0.8	1.1	0.9	1.2	1.7	2.1	3.8		
Avg. Stride Freq. [Hz]	2.5	2.5	2.4	2.4	2.3	2.3	2.3	2.3	2.3	2.2		
Avg. Stride Length [m]	5.1	7.1	7.2	7.1	7.2	7.2	6.9	6.6	6.5	6.4		



Avg. Stride Length ... Avg. Stride Freq. [Hz] 1.5 1 0.5 0 1800m 1500m 1200m 900m 600m 300m 0m

Report Created: Sat 31 August 2024 16:35 GMT+10

Ranking at each section and finish []

No data available at this section -0----

No data available NA



Page 12/16



Horse/Jockey Name	The Wellian
Final Rank	9
Fastest Section Time (Section)	0:07.53 (Overall)
Top Speed [km/h] (Section)	66.5 (1800m)
Race State	Finished

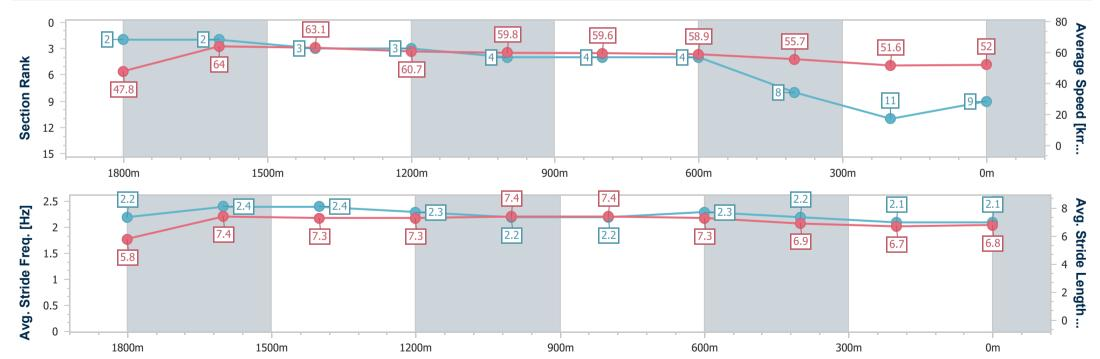


Aquis Park Gold Coast Poly QLD Professional

Race 7: FAMILY FUN DAY 7TH SEPTEMBER BENCHMARK 58 AQUIS PARK Handicap - 1900m

31 August 2024 - 16:20 Track Rating: Synthetic, Weather: Fine, Rail Position: True

Section	Overall	1800m	1600m	1400m	1200m	1000m	800m	600m	400m	200m		
Section Times	1:59.18 [9] (0:07.53)	1:51.65 [2] (0:11.24)	1:40.41 [2] (0:11.38)	1:29.03 [3] (0:11.78)	1:17.25 [3] (0:12.03)	1:05.22 [4] (0:12.10)	0:53.12 [4] (0:12.24)	0:40.88 [4] (0:12.95)	0:27.93 [8] (0:13.99)	0:13.94 [11] (0:13.94)		
Average Speed [km/h]	47.8	64.0	63.1	60.7	59.8	59.6	58.9	55.7	51.6	52.0		
Top Speed [km/h]	62.1	66.5	65.7	63.8	61.1	60.7	59.7	58.1	53.3	52.7		
Avg. Dist. to Rail [m]	0.7	0.6	0.6	1.0	0.3	0.3	0.7	0.9	0.9	5.4		
Avg. Stride Freq. [Hz]	2.2	2.4	2.4	2.3	2.2	2.2	2.3	2.2	2.1	2.1		
Avg. Stride Length [m]	5.8	7.4	7.3	7.3	7.4	7.4	7.3	6.9	6.7	6.8		



Report Created: Sat 31 August 2024 16:35 GMT+10

Ranking at each section and finish []

No data available at this section $\{a_i^*\}_{i=1,\dots,n-1}$

No data available NA



Page 13/16



Horse/Jockey Name	Firebolt
Final Rank	10
Fastest Section Time (Section)	0:08.04 (Overall)
Top Speed [km/h] (Section)	65.4 (1800m)
Race State	Finished

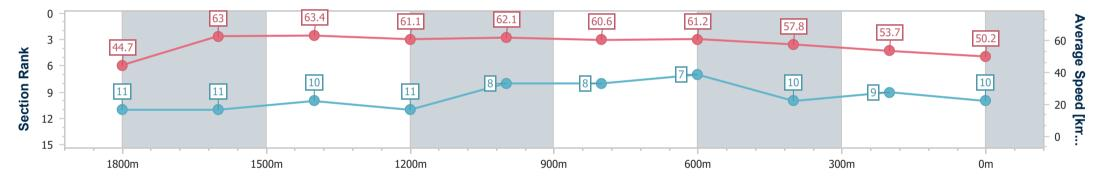


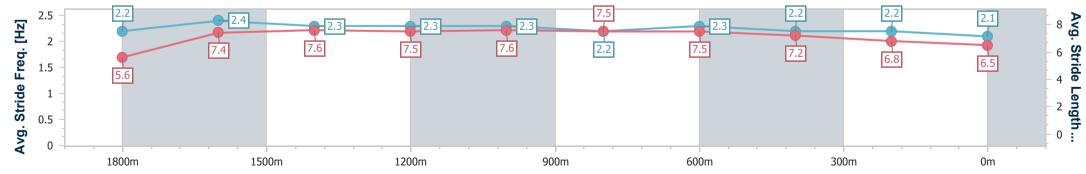
Race 7: FAMILY FUN DAY 7TH SEPTEMBER BENCHMARK 58 AQUIS PARK Handicap - 1900m



31 August 2024 - 16:20 Track Rating: Synthetic, Weather: Fine, Rail Position: True

Section	Overall	1800m	1600m	1400m	1200m	1000m	800m	600m	400m	200m		
Section Times	1:59.36 [10] (0:08.04)	1:51.32 [11] (0:11.48)	1:39.84 [11] (0:11.35)	1:28.49 [10] (0:11.91)	1:16.58 [11] (0:11.62)	1:04.96 [8] (0:11.98)	0:52.98 [8] (0:12.14)	0:40.84 [7] (0:12.84)	0:28.00 [10] (0:13.64)	0:14.36 [9] (0:14.36)		
Average Speed [km/h]	44.7	63.0	63.4	61.1	62.1	60.6	61.2	57.8	53.7	50.2		
Top Speed [km/h]	57.7	65.4	64.9	63.3	63.3	61.6	62.7	59.3	54.7	53.9		
Avg. Dist. to Rail [m]	5.2	1.1	0.6	1.8	4.9	3.9	5.7	6.7	6.1	7.5		
Avg. Stride Freq. [Hz]	2.2	2.4	2.3	2.3	2.3	2.2	2.3	2.2	2.2	2.1		
Avg. Stride Length [m]	5.6	7.4	7.6	7.5	7.6	7.5	7.5	7.2	6.8	6.5		





Report Created: Sat 31 August 2024 16:35 GMT+10

Ranking at each section and finish []

No data available at this section $\{a_i^*\}_{i=1,\dots,n-1}$

No data available NA



Page 14/16



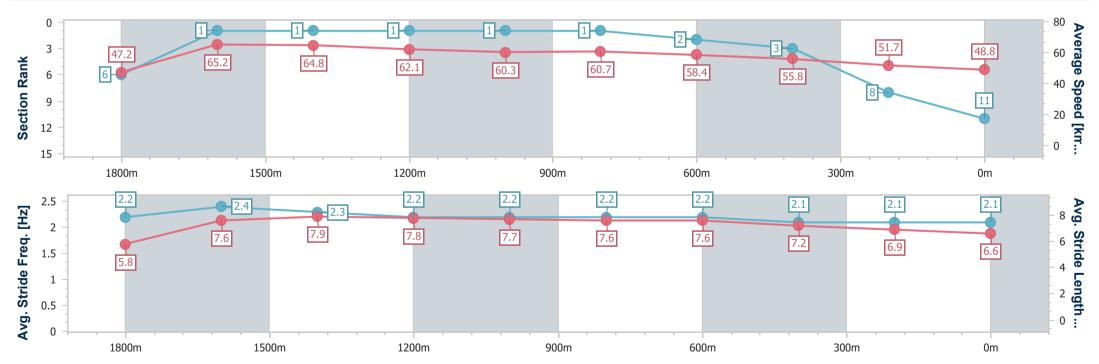
Horse/Jockey Name	Embolden
Final Rank	11
Fastest Section Time (Section)	0:07.67 (Overall)
Top Speed [km/h] (Section)	67.0 (1800m)
Race State	Finished



Race 7: FAMILY FUN DAY 7TH SEPTEMBER BENCHMARK 58 AQUIS PARK Handicap - 1900m

31 August 2024 - 16:20 Track Rating: Synthetic, Weather: Fine, Rail Position: True

Section	Overall	1800m	1600m	1400m	1200m	1000m	800m	600m	400m	200m		
Section Times	1:59.69 [11] (0:07.67)	1:52.02 [6] (0:11.09)	1:40.93 [1] (0:11.23)	1:29.70 [1] (0:11.70)	1:18.00 [1] (0:11.95)	1:06.05 [1] (0:11.94)	0:54.11 [1] (0:12.42)	0:41.69 [2] (0:12.95)	0:28.74 [3] (0:13.95)	0:14.79 [8] (0:14.79)		
Average Speed [km/h]	47.2	65.2	64.8	62.1	60.3	60.7	58.4	55.8	51.7	48.8		
Top Speed [km/h]	61.8	67.0	65.8	63.9	61.1	61.3	59.4	58.3	53.1	50.8		
Avg. Dist. to Rail [m]	4.5	2.6	2.0	1.9	2.8	2.0	1.7	1.3	0.8	2.0		
Avg. Stride Freq. [Hz]	2.2	2.4	2.3	2.2	2.2	2.2	2.2	2.1	2.1	2.1		
Avg. Stride Length [m]	5.8	7.6	7.9	7.8	7.7	7.6	7.6	7.2	6.9	6.6		



Report Created: Sat 31 August 2024 16:35 GMT+10

Ranking at each section and finish []

No data available at this section $\{a_i^*\}_{i=1,\dots,n-1}$

No data available NA



Page 15/16



Horse/Jockey Name	Super Fenkel
Final Rank	12
Fastest Section Time (Section)	0:07.69 (Overall)
Top Speed [km/h] (Section)	64.4 (1800m)
Race State	Finished

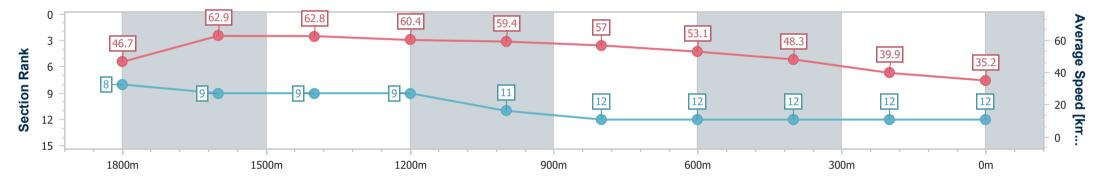


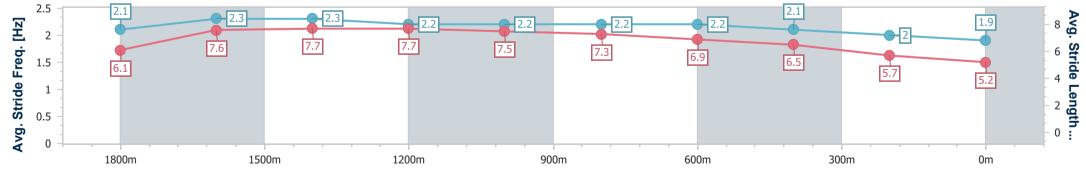
Aguis Park Gold Coast Poly QLD Professional

Race 7: FAMILY FUN DAY 7TH SEPTEMBER BENCHMARK 58 AQUIS PARK Handicap - 1900m

31 August 2024 - 16:20 Track Rating: Synthetic, Weather: Fine, Rail Position: True

Section	Overall	1800m	1600m	1400m	1200m	1000m	800m	600m	400m	200m		
Section Times	2:14.65 [12] (0:07.69)	2:06.96 [8] (0:11.47)	1:55.49 [9] (0:11.46)	1:44.03 [9] (0:12.01)	1:32.02 [9] (0:12.12)	1:19.90 [11] (0:12.66)	1:07.24 [12] (0:13.64)	0:53.60 [12] (0:15.02)	0:38.58 [12] (0:18.10)	0:20.48 [12] (0:20.48)		
Average Speed [km/h]	46.7	62.9	62.8	60.4	59.4	57.0	53.1	48.3	39.9	35.2		
Top Speed [km/h]	61.0	64.4	63.7	62.8	60.3	58.2	55.5	50.5	45.2	38.0		
Avg. Dist. to Rail [m]	5.4	2.9	0.4	0.6	2.6	1.9	1.6	1.4	1.1	1.8		
Avg. Stride Freq. [Hz]	2.1	2.3	2.3	2.2	2.2	2.2	2.2	2.1	2.0	1.9		
Avg. Stride Length [m]	6.1	7.6	7.7	7.7	7.5	7.3	6.9	6.5	5.7	5.2		





Report Created: Sat 31 August 2024 16:35 GMT+10

Ranking at each section and finish []

No data available at this section -0----

No data available NA



Page 16/16



Aquis Park Gold Coast Poly QLD Professional

Race 8: XXXX ALLSTARS BOOK NOW Class 1 Handicap - 1050m

31 August 2024 - 16:55



Track Rating: Synthetic, Weather: Fine, Rail Position: True

Sectio Field		S				Overall 1:00.58 (0:03.87)	1000m 0:56.71 (0:10.77)	800m 0:45.94 (0:10.88)	600m 0:35.06 (0:11.28)	400m 0:23.78 (0:11.59)	200m 0:12.19 (0:12.19)		Last 600m 0:35.06	
Rank	TAI	3 Horse/Jockey	Barrier	Top Speed [km/h]	Fastest Section							Margin		Distance Travelled [m]
1	2	STEEL KING	5	70.1	0:04.12	1:00.58 [1]	0:56.46 [7]	0:45.58 [4]	0:34.85 [3]	0:23.63 [3]	0:12.03 [2]	1:00.58	0:34.85	
		Jace McMurray		1000m	Overall	(0:04.12)	(0:10.88)	(0:10.73)	(0:11.22)	(0:11.60)	(0:12.03)			
2	6	SAY WHEN SUTTY	9	69.2	0:03.87	1:00.96 [2]	0:57.09 [1]	0:46.28 [2]	0:35.41 [2]	0:24.16 [1]	0:12.57 [1]	2.3L	0:35.41	-6
		Rob Thorburn		1000m	Overall	(0:03.87)	(0:10.81)	(0:10.87)	(0:11.25)	(0:11.59)	(0:12.57)			
3	3	LITTLE CHARMER	11	70.1	0:04.15	1:00.99 [3]	0:56.84 [8]	0:45.98 [5]	0:35.05 [7]	0:23.73 [7]	0:11.94 [7]	2.4L	0:35.05	+3
		Brooke Ainsworth		1000m	Overall	(0:04.15)	(0:10.86)	(0:10.93)	(0:11.32)	(0:11.79)	(0:11.94)			
4	4	LITTLEMISSCANCAN	3	68.9	0:03.99	1:01.22 [4]	0:57.23 [4]	0:46.20 [6]	0:35.25 [8]	0:24.00 [6]	0:12.25 [6]	3.7L	0:35.25	-3
		Dan McGillivray		1000m	Overall	(0:03.99)	(0:11.03)	(0:10.95)	(0:11.25)	(0:11.75)	(0:12.25)			
5	7	SIDE SHOW SALLY	10	70.4	0:03.96	1:01.26 [5]	0:57.30 [3]	0:46.62 [1]	0:35.74 [1]	0:24.43 [2]	0:12.50 [3]	3.9L	0:35.74	-1
		Sean Cormack		1000m	Overall	(0:03.96)	(0:10.68)	(0:10.88)	(0:11.31)	(0:11.93)	(0:12.50)			
6	10	ALBION SQUARE	7	70.4	0:04.07	1:01.35 [6]	0:57.28 [5]	0:46.33 [7]	0:35.52 [4]	0:24.34 [4]	0:12.51 [4]	4.4L	0:35.52	+4
		Micheal Hellyer		1000m	Overall	(0:04.07)	(0:10.95)	(0:10.81)	(0:11.18)	(0:11.83)	(0:12.51)			
7	1	LASER BEAM	1	68.8	0:03.93	1:01.46 [7]	0:57.53 [2]	0:46.54 [3]	0:35.57 [5]	0:24.31 [5]	0:12.52 [5]	4.9L	0:35.57	-6
		Michael Cahill		800m	Overall	(0:03.93)	(0:10.99)	(0:10.97)	(0:11.26)	(0:11.79)	(0:12.52)			
8	9	THE WHITE MOUSE	8	69.3	0:04.26	1:01.48 [8]	0:57.22 [9]	0:46.13 [9]	0:35.38 [9]	0:24.15 [8]	0:12.41 [8]	5L	0:35.38	-6
		Amy Graham		800m	Overall	(0:04.26)	(0:11.09)	(0:10.75)	(0:11.23)	(0:11.74)	(0:12.41)			
9	11	BERAKAHQUINN	12	69.9	0:04.08	1:01.86 [9]	0:57.78 [6]	0:46.80 [8]	0:35.93 [6]	0:24.52 [9]	0:12.47 [9]	7L	0:35.93	+10
		Nathan Thomas		800m	Overall	(0:04.08)	(0:10.98)	(0:10.87)	(0:11.41)	(0:12.05)	(0:12.47)			

Scratched: Rasheed (#12), On The Target (#8), Gallery Master (#5)

Report Created: Sat 31 August 2024 17:14 GMT+1 (Note: Timing is based on position data)

- [] Ranking at each section and finish
- -:--- No data available at this section

NA No data available

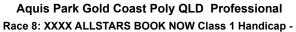
SCN Saddle cloth number DNF Did not finish

DNT Did not track



Page 1/10

Horse/Jockey Name	Steel King
Final Rank	1
Fastest Section Time (Section)	0:04.12 (Overall)
Top Speed [km/h] (Section)	70.1 (1000m)
Race State	Finished

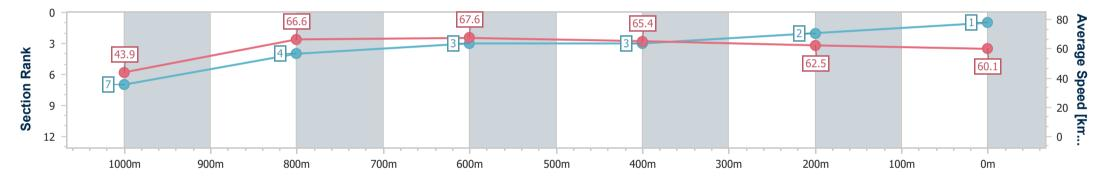


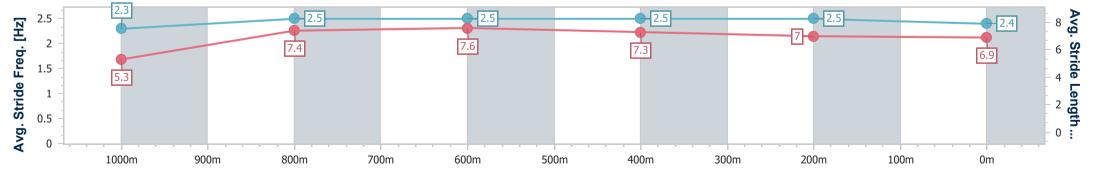
1050m 31 August 2024 - 16:55



Track Rating: Synthetic, Weather: Fine, Rail Position: True

Section	Overall	1000m	800m	600m	400m	200m				
Section Times	1:00.58 [1] (0:04.12)	0:56.46 [7] (0:10.88)	0:45.58 [4] (0:10.73)	0:34.85 [3] (0:11.22)	0:23.63 [3] (0:11.60)	0:12.03 [2] (0:12.03)				
Average Speed [km/h]	43.9	66.6	67.6	65.4	62.5	60.1				
Top Speed [km/h]	55.7	70.1	69.9	67.3	63.3	63.3				
Avg. Dist. to Rail [m]	3.0	1.9	2.3	3.2	3.9	4.1				
Avg. Stride Freq. [Hz]	2.3	2.5	2.5	2.5	2.5	2.4				
Avg. Stride Length [m]	5.3	7.4	7.6	7.3	7.0	6.9				





Report Created: Sat 31 August 2024 17:14 GMT+10

[] Ranking at each section and finish


-:--- No data available at this section

NA No data available



Page 2/10

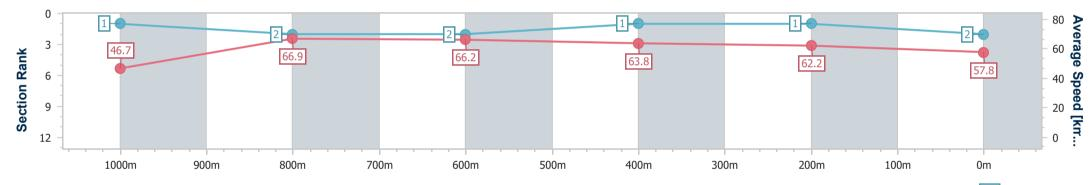
Horse/Jockey Name	Say When Sutty
Final Rank	2
Fastest Section Time (Section)	0:03.87 (Overall)
Top Speed [km/h] (Section)	69.2 (1000m)
Race State	Finished

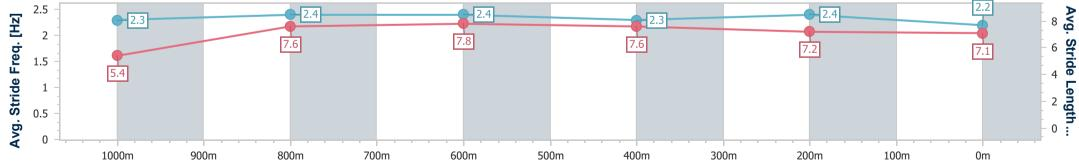




31 August 2024 - 16:55 Track Rating: Synthetic, Weather: Fine, Rail Position: True

Section	Overall	1000m	800m	600m	400m	200m			
Section Times	1:00.96 [2] (0:03.87)	0:57.09 [1] (0:10.81)	0:46.28 [2] (0:10.87)	0:35.41 [2] (0:11.25)	0:24.16 [1] (0:11.59)	0:12.57 [1] (0:12.57)			
Average Speed [km/h]	46.7	66.9	66.2	63.8	62.2	57.8			
Top Speed [km/h]	57.4	69.2	68.3	65.8	63.2	60.6			
Avg. Dist. to Rail [m]	5.9	3.1	0.3	0.4	1.0	2.5			
Avg. Stride Freq. [Hz]	2.3	2.4	2.4	2.3	2.4	2.2			
Avg. Stride Length [m]	5.4	7.6	7.8	7.6	7.2	7.1			





Report Created: Sat 31 August 2024 17:14 GMT+10

Ranking at each section and finish []

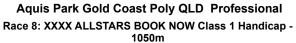
No data available at this section -0----

No data available NA



Page 3/10

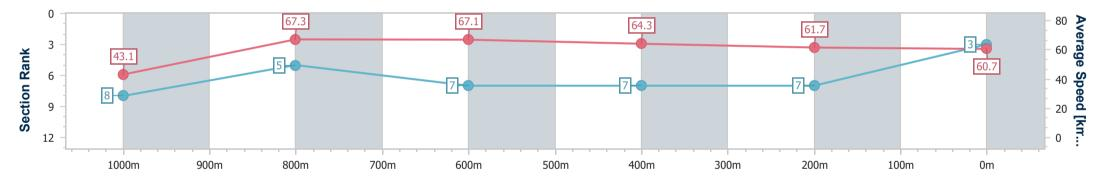
Little Charmer
3
0:04.15 (Overall)
70.1 (1000m)
Finished

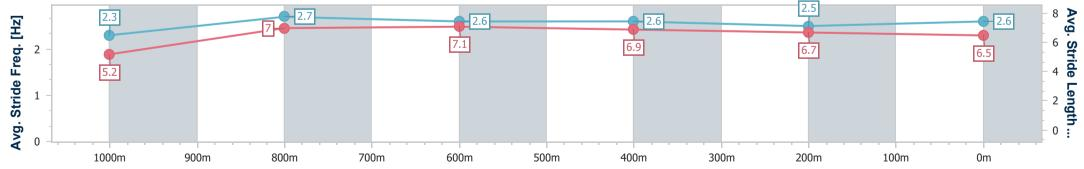




31 August 2024 - 16:55 Track Rating: Synthetic, Weather: Fine, Rail Position: True

Section	Overall	1000m	800m	600m	400m	200m				
Section Times	1:00.99 [3] (0:04.15)	0:56.84 [8] (0:10.86)	0:45.98 [5] (0:10.93)	0:35.05 [7] (0:11.32)	0:23.73 [7] (0:11.79)	0:11.94 [7] (0:11.94)				
Average Speed [km/h]	43.1	67.3	67.1	64.3	61.7	60.7				
Top Speed [km/h]	55.7	70.1	70.1	66.9	62.9	61.5				
Avg. Dist. to Rail [m]	7.8	5.4	3.5	2.9	5.1	6.6				
Avg. Stride Freq. [Hz]	2.3	2.7	2.6	2.6	2.5	2.6				
Avg. Stride Length [m]	5.2	7.0	7.1	6.9	6.7	6.5				





Report Created: Sat 31 August 2024 17:14 GMT+10

[] Ranking at each section and finish

-:--- No data available at this section

NA No data available



Page 4/10

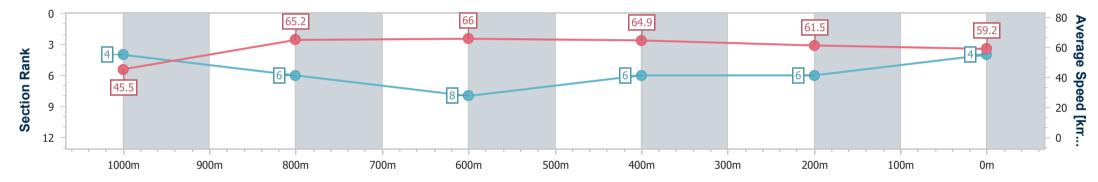
Horse/Jockey Name	Littlemisscancan
Final Rank	4
Fastest Section Time (Section)	0:03.99 (Overall)
Top Speed [km/h] (Section)	68.9 (1000m)
Race State	Finished

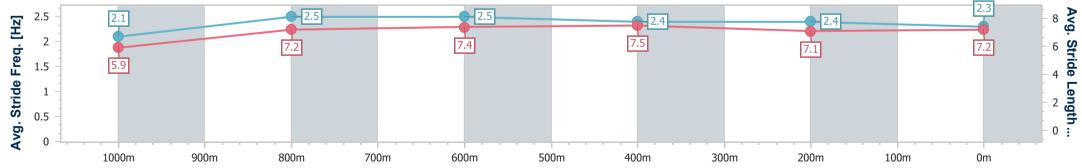
Aquis Park Gold Coast Poly QLD Professional Race 8: XXXX ALLSTARS BOOK NOW Class 1 Handicap -1050m



31 August 2024 - 16:55 Track Rating: Synthetic, Weather: Fine, Rail Position: True

Section	Overall	1000m	800m	600m	400m	200m				
Section Times	1:01.22 [4] (0:03.99)	0:57.23 [4] (0:11.03)	0:46.20 [6] (0:10.95)	0:35.25 [8] (0:11.25)	0:24.00 [6] (0:11.75)	0:12.25 [6] (0:12.25)				
Average Speed [km/h]	45.5	65.2	66.0	64.9	61.5	59.2				
Top Speed [km/h]	54.5	68.9	67.2	66.9	63.2	62.0				
Avg. Dist. to Rail [m]	2.1	0.7	0.8	2.0	3.3	3.0				
Avg. Stride Freq. [Hz]	2.1	2.5	2.5	2.4	2.4	2.3				
Avg. Stride Length [m]	5.9	7.2	7.4	7.5	7.1	7.2				





Report Created: Sat 31 August 2024 17:14 GMT+10

Ranking at each section and finish []


No data available at this section -0----

No data available NA



Page 5/10

Horse/Jockey Name	Side Show Sally
Final Rank	5
Fastest Section Time (Section)	0:03.96 (Overall)
Top Speed [km/h] (Section)	70.4 (1000m)
Race State	Finished



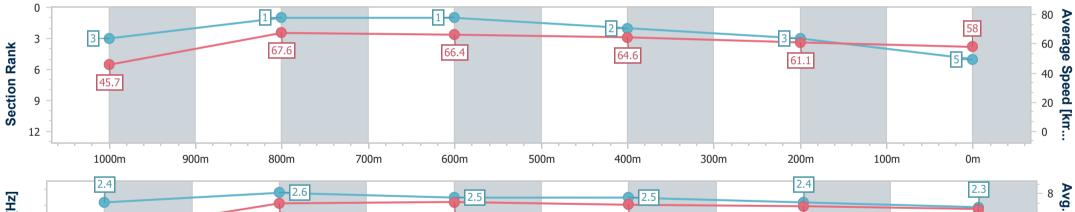


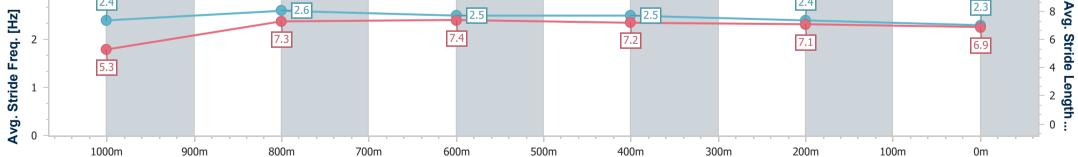
Page 6/10

data processed by

31 August 2024 - 16:55 Track Rating: Synthetic, Weather: Fine, Rail Position: True

Section	Overall	1000m	800m	600m	400m	200m				
Section Times	1:01.26 [5] (0:03.96)	0:57.30 [3] (0:10.68)	0:46.62 [1] (0:10.88)	0:35.74 [1] (0:11.31)	0:24.43 [2] (0:11.93)	0:12.50 [3] (0:12.50)				
Average Speed [km/h]	45.7	67.6	66.4	64.6	61.1	58.0				
Top Speed [km/h]	57.8	70.4	69.6	66.5	62.0	59.6				
Avg. Dist. to Rail [m]	5.9	2.9	1.2	3.0	4.1	4.8				
Avg. Stride Freq. [Hz]	2.4	2.6	2.5	2.5	2.4	2.3				
Avg. Stride Length [m]	5.3	7.3	7.4	7.2	7.1	6.9				





Report Created: Sat 31 August 2024 17:14 GMT+10

Ranking at each section and finish []

No data available at this section -0----

No data available NA

|--|

Horse/Jockey Name	Albion Square
Final Rank	6
Fastest Section Time (Section)	0:04.07 (Overall)
Top Speed [km/h] (Section)	70.4 (1000m)
Race State	Finished



Race 8: XXXX ALLSTARS BOOK NOW Class 1 Handicap -1050m

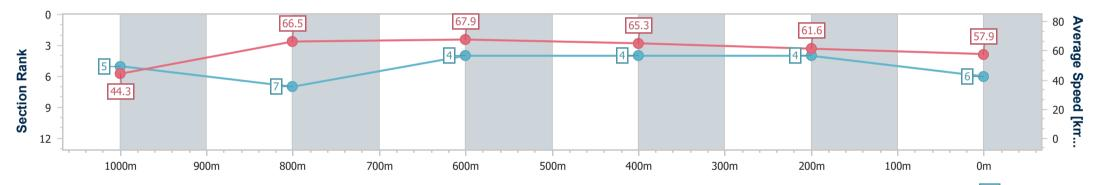


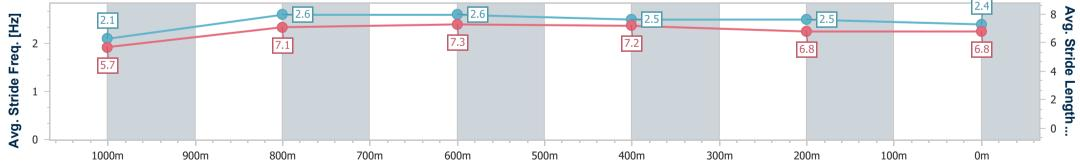
Page 7/10

data processed by

31 August 2024 - 16:55 Track Rating: Synthetic, Weather: Fine, Rail Position: True

Section	Overall	1000m	800m	600m	400m	200m				
Section Times	1:01.35 [6] (0:04.07)	0:57.28 [5] (0:10.95)	0:46.33 [7] (0:10.81)	0:35.52 [4] (0:11.18)	0:24.34 [4] (0:11.83)	0:12.51 [4] (0:12.51)				
Average Speed [km/h]	44.3	66.5	67.9	65.3	61.6	57.9				
Top Speed [km/h]	56.1	70.4	69.4	68.1	63.1	60.3				
Avg. Dist. to Rail [m]	4.1	4.0	3.1	3.4	5.1	5.9				
Avg. Stride Freq. [Hz]	2.1	2.6	2.6	2.5	2.5	2.4				
Avg. Stride Length [m]	5.7	7.1	7.3	7.2	6.8	6.8				





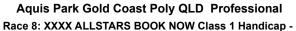
Report Created: Sat 31 August 2024 17:14 GMT+10

Ranking at each section and finish []

No data available at this section -0----

No data available NA

Horse/Jockey Name	Laser Beam
Final Rank	7
Fastest Section Time (Section)	0:03.93 (Overall)
Top Speed [km/h] (Section)	68.8 (800m)
Race State	Finished

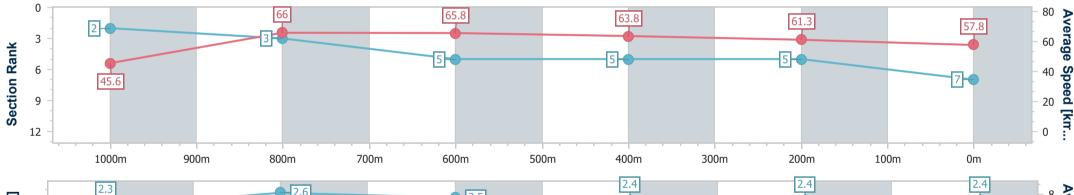


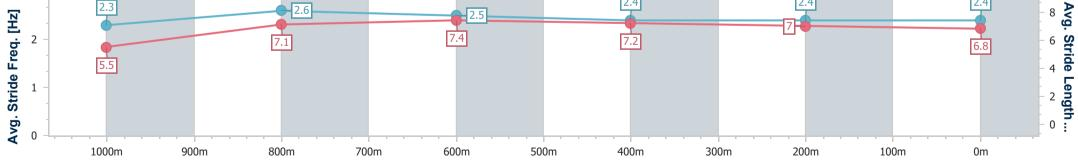
1050m 31 August 2024 - 16:55



Track Rating: Synthetic, Weather: Fine, Rail Position: True

Section	Overall	1000m	800m	600m	400m	200m				
Section Times	1:01.46 [7] (0:03.93)	0:57.53 [2] (0:10.99)	0:46.54 [3] (0:10.97)	0:35.57 [5] (0:11.26)	0:24.31 [5] (0:11.79)	0:12.52 [5] (0:12.52)				
Average Speed [km/h]	45.6	66.0	65.8	63.8	61.3	57.8				
Top Speed [km/h]	55.9	68.8	68.8	66.3	62.5	61.2				
Avg. Dist. to Rail [m]	1.2	1.3	0.6	0.3	1.8	2.4				
Avg. Stride Freq. [Hz]	2.3	2.6	2.5	2.4	2.4	2.4				
Avg. Stride Length [m]	5.5	7.1	7.4	7.2	7.0	6.8				





Report Created: Sat 31 August 2024 17:14 GMT+10

[] Ranking at each section and finish

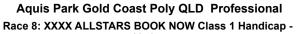
-:--- No data available at this section

NA No data available



Page 8/10

Horse/Jockey Name	The White Mouse
Final Rank	8
Fastest Section Time (Section)	0:04.26 (Overall)
Top Speed [km/h] (Section)	69.3 (800m)
Race State	Finished

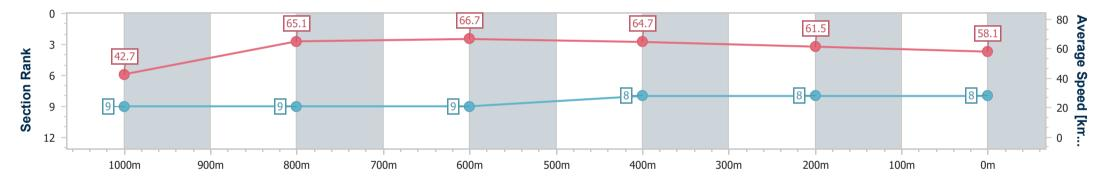


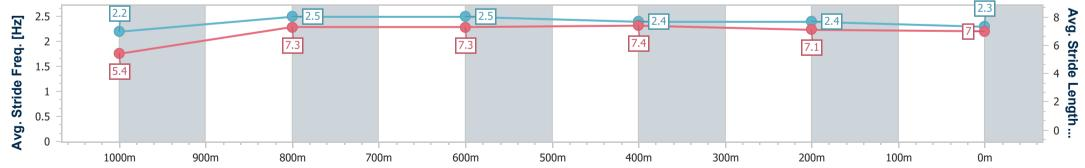
1050m 31 August 2024 - 16:55



Track Rating: Synthetic, Weather: Fine, Rail Position: True

Section	Overall	1000m	800m	600m	400m	200m				
Section Times	1:01.48 [8] (0:04.26)	0:57.22 [9] (0:11.09)	0:46.13 [9] (0:10.75)	0:35.38 [9] (0:11.23)	0:24.15 [8] (0:11.74)	0:12.41 [8] (0:12.41)				
Average Speed [km/h]	42.7	65.1	66.7	64.7	61.5	58.1				
Top Speed [km/h]	56.4	69.1	69.3	66.9	63.0	61.0				
Avg. Dist. to Rail [m]	3.3	2.2	0.7	1.1	3.2	4.4				
Avg. Stride Freq. [Hz]	2.2	2.5	2.5	2.4	2.4	2.3				
Avg. Stride Length [m]	5.4	7.3	7.3	7.4	7.1	7.0				





Report Created: Sat 31 August 2024 17:14 GMT+10

Ranking at each section and finish []


No data available at this section -0----

No data available NA



Page 9/10

Horse/Jockey Name	Berakahquinn
Final Rank	9
Fastest Section Time (Section)	0:04.08 (Overall)
Top Speed [km/h] (Section)	69.9 (800m)
Race State	Finished

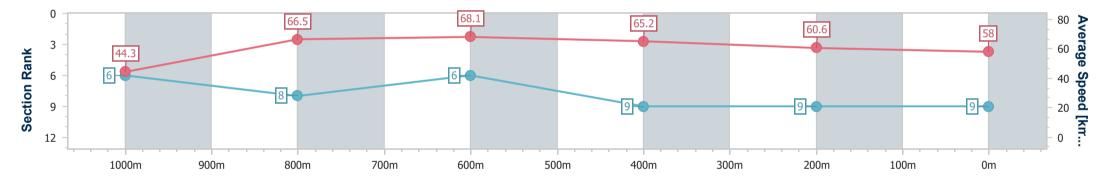


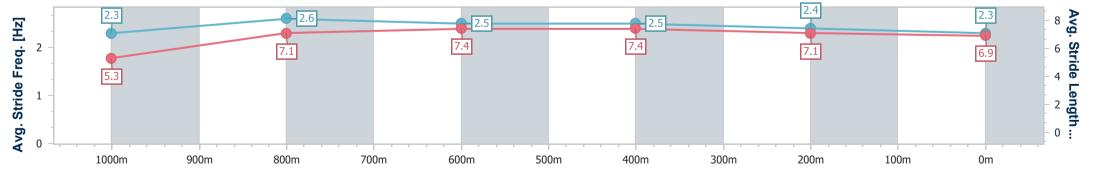
1050m 31 August 2024 - 16:55



Track Rating: Synthetic, Weather: Fine, Rail Position: True

Section	Overall	1000m	800m	600m	400m	200m				
Section Times	1:01.86 [9] (0:04.08)	0:57.78 [6] (0:10.98)	0:46.80 [8] (0:10.87)	0:35.93 [6] (0:11.41)	0:24.52 [9] (0:12.05)	0:12.47 [9] (0:12.47)				
Average Speed [km/h]	44.3	66.5	68.1	65.2	60.6	58.0				
Top Speed [km/h]	55.8	69.7	69.9	67.4	62.3	59.8				
Avg. Dist. to Rail [m]	9.2	6.6	5.3	6.5	6.9	3.2				
Avg. Stride Freq. [Hz]	2.3	2.6	2.5	2.5	2.4	2.3				
Avg. Stride Length [m]	5.3	7.1	7.4	7.4	7.1	6.9				





Report Created: Sat 31 August 2024 17:14 GMT+10

Ranking at each section and finish []

No data available at this section -0----

No data available NA



Page 10/10