



29 August 2024 - 11:08

## Track Rating: Soft 5, Weather: Fine, Rail Position: +8m Entire

Sectio Field		5				Overall 1:10.75 (0:12.85)	1000m 0:57.90 (0:11.64)	800m 0:46.26 (0:11.68)	600m 0:34.58 (0:11.31)	400m 0:23.27 (0:11.29)	200m 0:11.98 (0:11.98)		Last 600m 0:34.58	
Rank	TAE	B Horse/Jockey	Barrier	Top Speed [km/h]	Fastest Section							Margin		Distance Travelled [m]
1	6	SUN WORSHIPPER	5	66.6	0:11.18	1:10.75 [1]	0:57.66 [2]	0:46.18 [2]	0:34.41 [2]	0:23.16 [2]	0:11.98 [1]	1:10.75	0:34.41	
		Melea Castle		400m	400m	(0:13.09)	(0:11.48)	(0:11.77)	(0:11.25)	(0:11.18)	(0:11.98)			
2	1	ASK ME MATE	2	66.5	0:11.28	1:10.85 [2]	0:57.63 [3]	0:46.14 [3]	0:34.42 [4]	0:23.11 [3]	0:11.83 [4]	0.56L	0:34.42	-1
		Justin Stanley		400m	400m	(0:13.22)	(0:11.49)	(0:11.72)	(0:11.31)	(0:11.28)	(0:11.83)			
3	3	ELECTRIC BRAE	1	68.0	0:11.05	1:11.08 [3]	0:57.72 [7]	0:46.00 [7]	0:34.32 [7]	0:23.12 [7]	0:12.07 [3]	1.97L	0:34.32	+0
		Warwick Satherley		400m	400m	(0:13.36)	(0:11.72)	(0:11.68)	(0:11.20)	(0:11.05)	(0:12.07)			
4	7	ROCKY BLONDE	4	65.5	0:11.30	1:11.13 [4]	0:58.28 [1]	0:46.64 [1]	0:34.96 [1]	0:23.65 [1]	0:12.35 [2]	2.23L	0:34.96	-4
		Samantha Collett		600m	400m	(0:12.85)	(0:11.64)	(0:11.68)	(0:11.31)	(0:11.30)	(0:12.35)			
5	2	SCRUB CHAIN	6	66.3	0:11.06	1:11.42 [5]	0:58.10 [5]	0:46.46 [6]	0:34.74 [6]	0:23.68 [4]	0:12.39 [5]	3.96L	0:34.74	+5
		Justin Huxtable		600m	600m	(0:13.32)	(0:11.64)	(0:11.72)	(0:11.06)	(0:11.29)	(0:12.39)			
6	5	CARACRISTI	8	65.9	0:11.40	1:11.81 [6]	0:58.54 [4]	0:47.10 [4]	0:35.39 [3]	0:23.99 [5]	0:12.44 [7]	6.23L	0:35.39	+2
		Sean Cormack		Overall	600m	(0:13.27)	(0:11.44)	(0:11.71)	(0:11.40)	(0:11.55)	(0:12.44)			
7	4	MISHANI DESTINY	3	65.2	0:11.24	1:11.88 [7]	0:58.55 [6]	0:47.08 [5]	0:35.30 [5]	0:24.06 [6]	0:12.61 [6]	6.67L	0:35.30	+0
		Ron Stewart		600m	600m	(0:13.33)	(0:11.47)	(0:11.78)	(0:11.24)	(0:11.45)	(0:12.61)			
8	8	SECRET BOOM	7	64.0	0:11.53	1:17.57 [8]	1:03.94 [8]	0:52.19 [8]	0:40.66 [8]	0:29.13 [8]	0:16.31 [8]	40.15L	0:40.66	-1
		Tahlia Fenlon		800m	800m	(0:13.63)	(0:11.75)	(0:11.53)	(0:11.53)	(0:12.82)	(0:16.31)			

Report Created: Thu 29 August 2024 12:02 GMT+1 (Note: Timing is based on position data)

- [] Ranking at each section and finish
- -:--- No data available at this section

NA No data available

SCN Saddle cloth number

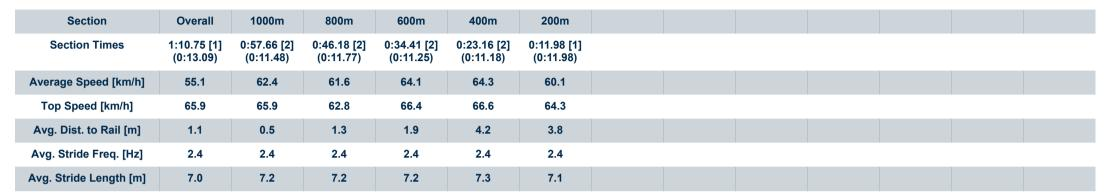
**DNF** Did not finish

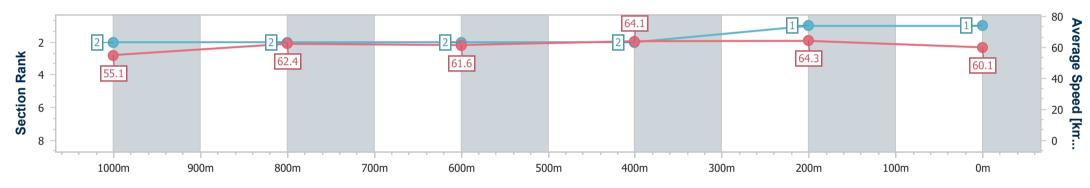
DNT Did not track

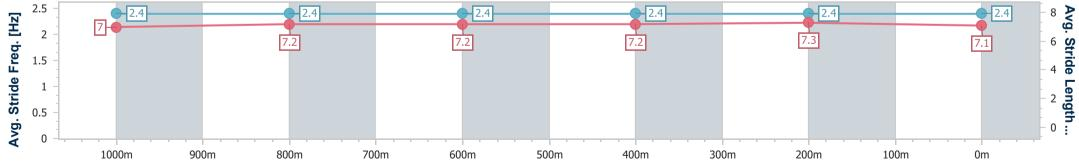


Page 1/9

Horse/Jockey Name	Sun Worshipper		
Final Rank	1	$\sim$	Rockhampton QLD Professional
Fastest Section Time (Section)	0:11.18 (400m)	U U	Race 1: RJC GALA INDUSTRY AWARDS NEXT SATURDAY QTI Three-Year-Old Class 2 Handicap - 1200m
Top Speed [km/h] (Section)	66.6 (400m)	RACING	29 August 2024 - 11:08
Race State	Finished	QUEENSLAND	Track Rating: Soft 5, Weather: Fine, Rail Position: +8m Entire







[] Ranking at each section and finish

-:--- No data available at this section

NA No data available



Page 2/9

Callaghan Park

Horse/Jockey Name	Ask Me Mate	
Final Rank	2	
Fastest Section Time (Section)	0:11.28 (400m)	Ú
Top Speed [km/h] (Section)	66.5 (400m)	RACING
Race State	Finished	QUEENSLAND



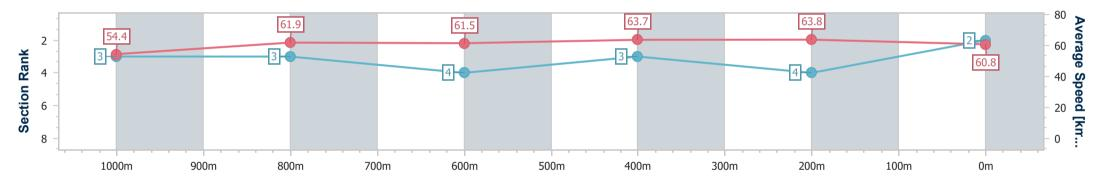
Page 3/9

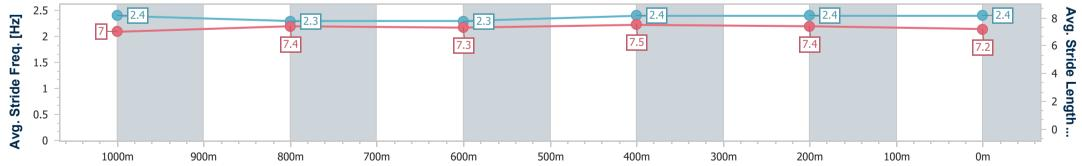
TRIPLESDATA

Track Rating: Soft 5, Weather: Fine, Rail Position: +8m Entire

data processed by

Section	Overall	1000m	800m	600m	400m	200m				
Section Times	1:10.85 [2] (0:13.22)	0:57.63 [3] (0:11.49)	0:46.14 [3] (0:11.72)	0:34.42 [4] (0:11.31)	0:23.11 [3] (0:11.28)	0:11.83 [4] (0:11.83)				
Average Speed [km/h]	54.4	61.9	61.5	63.7	63.8	60.8				
Top Speed [km/h]	64.7	63.5	64.0	66.2	66.5	64.1				
Avg. Dist. to Rail [m]	1.6	2.1	1.3	2.5	4.3	5.1				
Avg. Stride Freq. [Hz]	2.4	2.3	2.3	2.4	2.4	2.4				
Avg. Stride Length [m]	7.0	7.4	7.3	7.5	7.4	7.2				





Report Created: Thu 29 August 2024 12:02 GMT+10

[] Ranking at each section and finish

-:--- No data available at this section

NA No data available

	Horse/Jockey Name	Electric Brae	
	Final Rank	3	$\sim$
	Fastest Section Time (Section)	0:11.05 (400m)	Ũ
	Top Speed [km/h] (Section)	68.0 (400m)	RACING
	Race State	Finished	QUEENSLAND



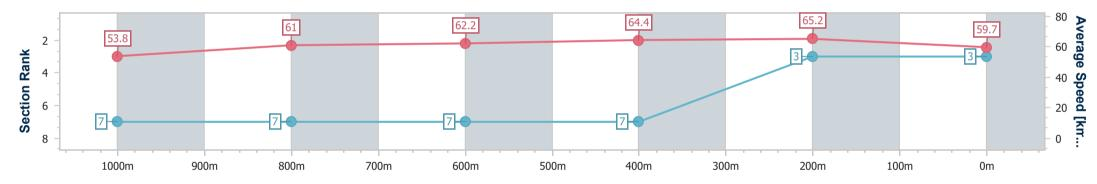
Page 4/9

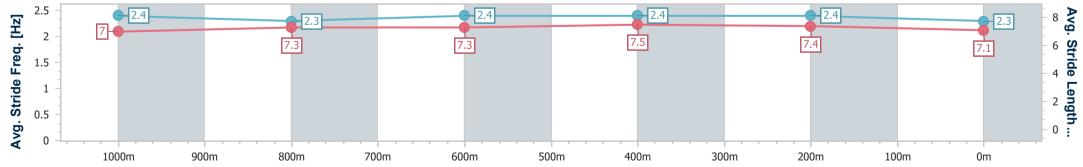
TRIPLESDATA

Track Rating: Soft 5, Weather: Fine, Rail Position: +8m Entire

data processed by

Section	Overall	1000m	800m	600m	400m	200m				
Section Times	1:11.08 [3] (0:13.36)	0:57.72 [7] (0:11.72)	0:46.00 [7] (0:11.68)	0:34.32 [7] (0:11.20)	0:23.12 [7] (0:11.05)	0:12.07 [3] (0:12.07)				
Average Speed [km/h]	53.8	61.0	62.2	64.4	65.2	59.7				
Top Speed [km/h]	63.8	63.6	64.1	66.0	68.0	63.2				
Avg. Dist. to Rail [m]	2.3	1.1	1.4	3.0	3.3	4.6				
Avg. Stride Freq. [Hz]	2.4	2.3	2.4	2.4	2.4	2.3				
Avg. Stride Length [m]	7.0	7.3	7.3	7.5	7.4	7.1				





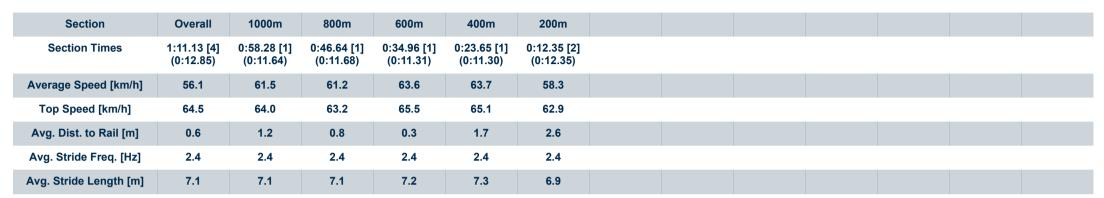
Report Created: Thu 29 August 2024 12:02 GMT+10

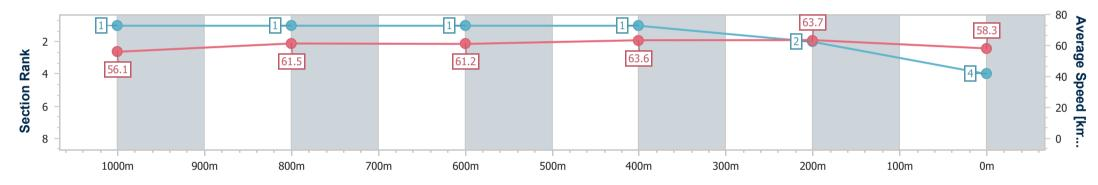
[] Ranking at each section and finish

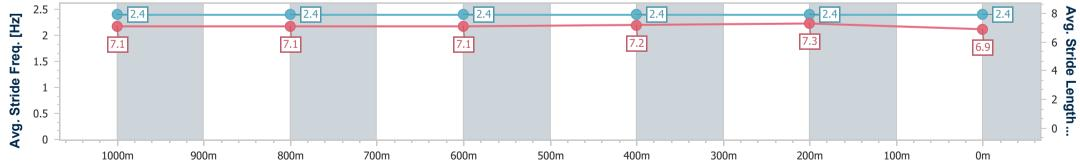
-:--- No data available at this section

NA No data available

Horse/Jockey Name	Rocky Blonde		
Final Rank	4		Rockhampton QLD Professional
Fastest Section Time (Section)	0:11.30 (400m)	U U	Race 1: RJC GALA INDUSTRY AWARDS NEXT SATURDAY QTIS Three-Year-Old Class 2 Handicap - 1200m
Top Speed [km/h] (Section)	65.5 (600m)	RACING	29 August 2024 - 11:08
Race State	Finished	QUEENSLAND	Track Rating: Soft 5, Weather: Fine, Rail Position: +8m Entire







[] Ranking at each section and finish

-:--.- No data available at this section

NA No data available



Page 5/9

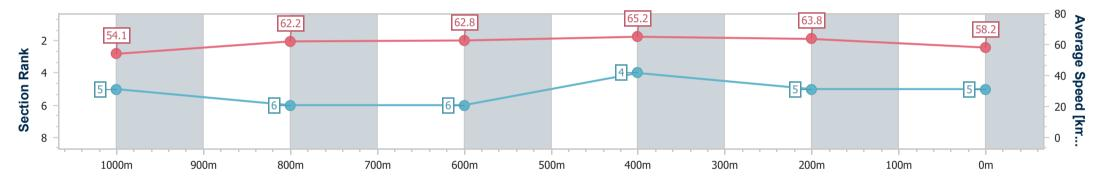
Callaghan Park

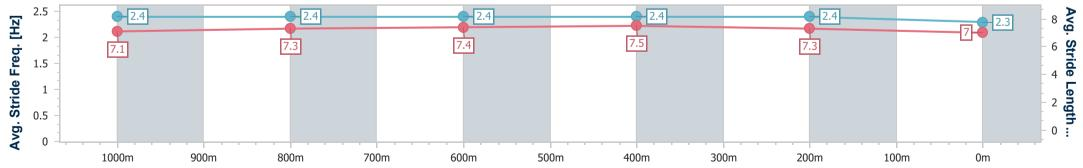
Horse/Jockey Name	Scrub Chain	
Final Rank	5	$\sim$
Fastest Section Time (Section)	0:11.06 (600m)	Ũ
Top Speed [km/h] (Section)	66.3 (600m)	RACING
Race State	Finished	QUEENSLAND



Track Rating: Soft 5, Weather: Fine, Rail Position: +8m Entire

Section	Overall	1000m	800m	600m	400m	200m				
Section Times	1:11.42 [5] (0:13.32)	0:58.10 [5] (0:11.64)	0:46.46 [6] (0:11.72)	0:34.74 [6] (0:11.06)	0:23.68 [4] (0:11.29)	0:12.39 [5] (0:12.39)				
Average Speed [km/h]	54.1	62.2	62.8	65.2	63.8	58.2				
Top Speed [km/h]	64.9	65.0	64.6	66.3	66.1	62.3				
Avg. Dist. to Rail [m]	1.5	0.9	2.8	5.3	7.0	7.1				
Avg. Stride Freq. [Hz]	2.4	2.4	2.4	2.4	2.4	2.3				
Avg. Stride Length [m]	7.1	7.3	7.4	7.5	7.3	7.0				





Report Created: Thu 29 August 2024 12:02 GMT+10

[] Ranking at each section and finish

-:--- No data available at this section

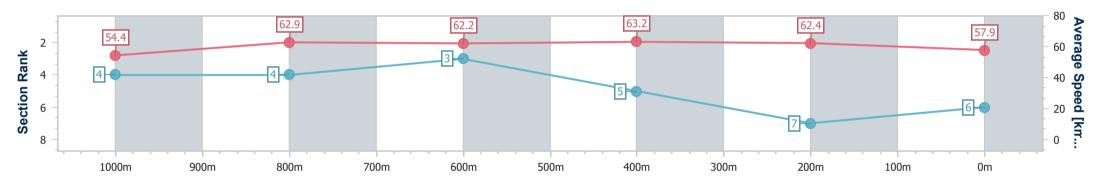
NA No data available

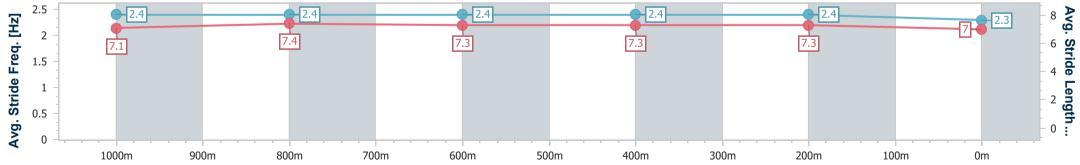


Page 6/9

Horse/Jockey Name	Caracristi			
Final Rank	6	$\sim$	Rockhampton QLD Professional	
Fastest Section Time (Section)	0:11.40 (600m)	Ú	Race 1: RJC GALA INDUSTRY AWARDS NEXT SATURDAY QTIS Three-Year-Old Class 2 Handicap - 1200m	i <b>Alexandre</b>
Top Speed [km/h] (Section)	65.9 (Overall)	RACING	29 August 2024 - 11:08	Callaghan Park
Race State	Finished	QUEENSLAND	Track Rating: Soft 5, Weather: Fine, Rail Position: +8m Entire	ROCKHAMPTON JOCKEY CLUB 🕮

Section	Overall	1000m	800m	600m	400m	200m
Section Times	1:11.81 [6] (0:13.27)	0:58.54 [4] (0:11.44)	0:47.10 [4] (0:11.71)	0:35.39 [3] (0:11.40)	0:23.99 [5] (0:11.55)	0:12.44 [7] (0:12.44)
Average Speed [km/h]	54.4	62.9	62.2	63.2	62.4	57.9
Top Speed [km/h]	65.9	65.9	64.3	64.7	64.4	61.0
Avg. Dist. to Rail [m]	2.5	0.4	1.5	3.5	5.9	6.4
Avg. Stride Freq. [Hz]	2.4	2.4	2.4	2.4	2.4	2.3
Avg. Stride Length [m]	7.1	7.4	7.3	7.3	7.3	7.0





[] Ranking at each section and finish

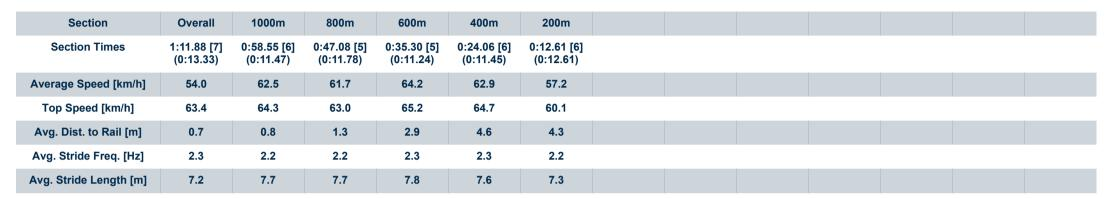
-:--.- No data available at this section

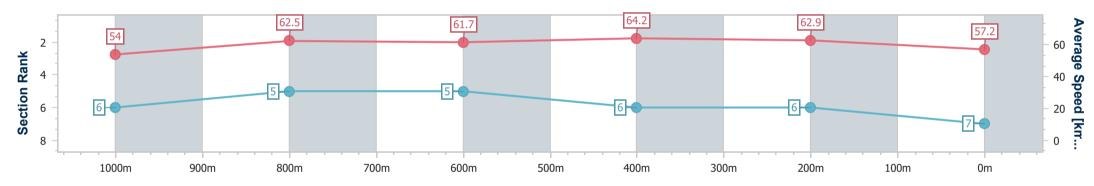
**NA** No data available

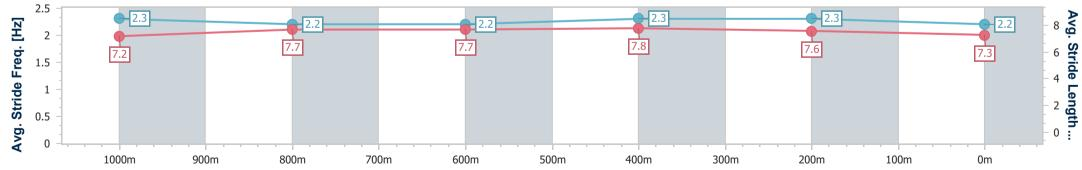


Page 7/9

Horse/Jockey Name	Mishani Destiny		
Final Rank	7		Rockhampton QLD Professional
Fastest Section Time (Section)	0:11.24 (600m)	U U	Race 1: RJC GALA INDUSTRY AWARDS NEXT SATURDAY QTIS Three-Year-Old Class 2 Handicap - 1200m
Top Speed [km/h] (Section)	65.2 (600m)	RACING	29 August 2024 - 11:08
Race State	Finished	QUEENSLAND	Track Rating: Soft 5, Weather: Fine, Rail Position: +8m Entire







[] Ranking at each section and finish

-:--- No data available at this section

NA No data available



Page 8/9

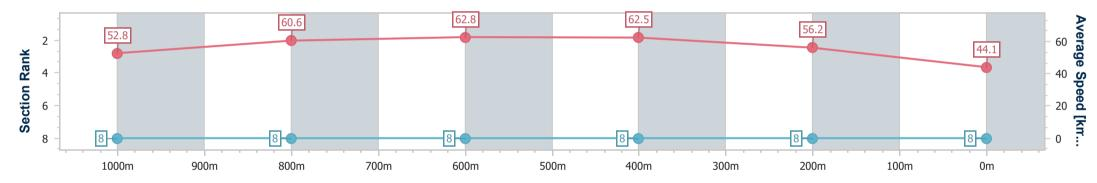
Callaghan Park

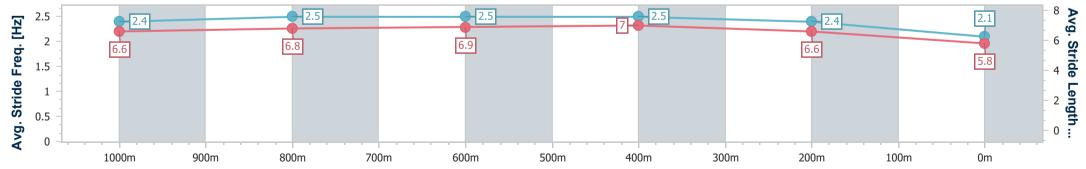
	Horse/Jockey Name	Secret Boom		
	Final Rank	8		
	Fastest Section Time (Section)	0:11.53 (800m)	i i i	Race 1: RJC Th
	Top Speed [km/h] (Section)	64.0 (800m)	RACING	
	Race State	Finished	QUEENSLAND	Track Rati



Track Rating: Soft 5, Weather: Fine, Rail Position: +8m Entire

Section	Overall	1000m	800m	600m	400m	200m				
Section Times	1:17.57 [8] (0:13.63)	1:03.94 [8] (0:11.75)	0:52.19 [8] (0:11.53)	0:40.66 [8] (0:11.53)	0:29.13 [8] (0:12.82)	0:16.31 [8] (0:16.31)				
Average Speed [km/h]	52.8	60.6	62.8	62.5	56.2	44.1				
Top Speed [km/h]	62.7	63.5	64.0	63.5	61.7	51.0				
Avg. Dist. to Rail [m]	2.0	1.8	1.0	1.7	2.4	2.9				
Avg. Stride Freq. [Hz]	2.4	2.5	2.5	2.5	2.4	2.1				
Avg. Stride Length [m]	6.6	6.8	6.9	7.0	6.6	5.8				





Report Created: Thu 29 August 2024 12:02 GMT+10

[] Ranking at each section and finish

-:--- No data available at this section

NA No data available



Page 9/9