

Race 5: FGF BITUMEN Class 4 Handicap - 950m

24 August 2024 - 15:06

Track Rating: Soft 7, Weather: Fine, Rail Position: True



Section Field		5				Overall 0:55.33 (0:10.08)	800m 0:45.25 (0:10.25)	600m 0:35.00 (0:11.12)	400m 0:23.88 (0:11.61)	200m 0:12.27 (0:12.27)		Last 600m 0:35.00	
Rank	TAB	3 Horse/Jockey	Barrier	Top Speed [km/h]	Fastest Section						Margin		Distance Travelled [m]
1	7	VIBURNUM	7	71.6	0:10.14	0:55.33 [1]	0:45.19 [3]	0:35.00 [1]	0:23.88 [1]	0:12.27 [1]	0:55.33	0:35.00	
		Tyler Leslight		800m	Overall	(0:10.14)	(0:10.19)	(0:11.12)	(0:11.61)	(0:12.27)			
2	12	NEVETON	4	71.4	0:10.34	0:55.51 [2]	0:45.14 [7]	0:34.80 [8]	0:23.43 [8]	0:11.85 [4]	1.07L	0:34.80	-5
		Lacey Morrison		800m	800m	(0:10.37)	(0:10.34)	(0:11.37)	(0:11.58)	(0:11.85)			
3	11	YAMABUSHI	10	70.9	0:10.27	0:55.53 [3]	0:45.19 [6]	0:34.92 [5]	0:23.84 [3]	0:12.03 [3]	1.21L	0:34.92	-1
		Nathan Thomas		800m	800m	(0:10.34)	(0:10.27)	(0:11.08)	(0:11.81)	(0:12.03)			
4	9	BAKERSFIELD	11	72.1	0:10.16	0:55.55 [4]	0:45.28 [5]	0:35.12 [2]	0:23.90 [2]	0:12.34 [2]	1.28L	0:35.12	+1
		Sean Cormack		800m	800m	(0:10.27)	(0:10.16)	(0:11.22)	(0:11.56)	(0:12.34)			
5	5	ZI WIN	13	71.2	0:10.41	0:55.85 [5]	0:45.18 [11]	0:34.77 [12]	0:23.55 [11]	0:11.85 [11]	3.06L	0:34.77	-4
		Graham Kliese		800m	800m	(0:10.67)	(0:10.41)	(0:11.22)	(0:11.70)	(0:11.85)			
6	8	DELUXE LEGEND	8	70.1	0:10.46	0:55.86 [6]	0:45.30 [9]	0:34.84 [10]	0:23.67 [10]	0:11.97 [9]	3.11L	0:34.84	-3
		Frank Edwards		800m	800m	(0:10.56)	(0:10.46)	(0:11.17)	(0:11.70)	(0:11.97)			
7	10	SOUTHERN FRONT	14	70.3	0:10.40	0:56.06 [7]	0:45.41 [10]	0:35.01 [11]	0:23.72 [12]	0:11.99 [12]	4.29L	0:35.01	-1
		Jackson Murphy		800m	800m	(0:10.65)	(0:10.40)	(0:11.29)	(0:11.73)	(0:11.99)			
8	4	MEMPHIS SHADOW	15	71.3	0:10.22	0:56.11 [8]	0:45.41 [12]	0:35.19 [9]	0:23.98 [9]	0:12.38 [5]	4.6L	0:35.19	+1
		Ryan Wiggins		800m	800m	(0:10.70)	(0:10.22)	(0:11.21)	(0:11.60)	(0:12.38)			
9	2	ARCHIE'S LAW	1	69.8	0:10.08	0:56.29 [9]	0:46.21 [1]	0:35.74 [4]	0:24.47 [4]	0:12.52 [6]	5.64L	0:35.74	-8
		Zac Sprie		800m	Overall	(0:10.08)	(0:10.47)	(0:11.27)	(0:11.95)	(0:12.52)			
10	6	BRING THE RABBLE	3	72.0	0:10.25	0:56.73 [10]	0:46.36 [8]	0:36.11 [6]	0:24.86 [6]	0:12.86 [8]	8.23L	0:36.11	-5
		Chelsea Jokic		800m	800m	(0:10.37)	(0:10.25)	(0:11.25)	(0:12.00)	(0:12.86)			

Scratched: Rose Of Athens (#15), Guapo (#14), Bean Warrior (#13), Golden Charles (#16)

Report Created: Sat 24 August 2024 15:26 GMT+1 (Note: Timing is based on position data)

[] Ranking at each section and finish No data available at this section

No data available

NA

SCN Saddle cloth number DNF Did not finish

DNT Did not track





Race 5: FGF BITUMEN Class 4 Handicap - 950m

24 August 2024 - 15:06



Track Rating: Soft 7, Weather: Fine, Rail Position: True

Section Field		s				Overall 0:55.33 (0:10.08)	800m 0:45.25 (0:10.25)	600m 0:35.00 (0:11.12)	400m 0:23.88 (0:11.61)	200m 0:12.27 (0:12.27)		Last 600m 0:35.00	
Rank	TA	B Horse/Jockey	Barrier	Top Speed [km/h]	Fastest Section						Margin		Distance Travelled [m]
11	3	NAZORIAN	2	70.4	0:10.12	0:56.78 [11]	0:46.66 [2]	0:36.24 [3]	0:24.79 [7]	0:12.88 [10]	8.56L	0:36.24	-4
		Nathan Day		Overall	Overall	(0:10.12)	(0:10.42)	(0:11.45)	(0:11.91)	(0:12.88)			
12	1	POMADE	6	70.3	0:10.25	0:56.86 [12]	0:46.61 [4]	0:36.23 [7]	0:25.01 [5]	0:13.03 [7]	9L	0:36.23	-8
		Georgina Cartwright		800m	Overall	(0:10.25)	(0:10.38)	(0:11.22)	(0:11.98)	(0:13.03)			

Scratched: Rose Of Athens (#15), Guapo (#14), Bean Warrior (#13), Golden Charles (#16)

Report Created: Sat 24 August 2024 15:26 GMT+1 (Note: Timing is based on position data)

[] Ranking at each section and finish:---- No data available at this sectionNA No data available

SCN Saddle cloth number
DNF Did not finish
DNT Did not track

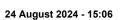




Horse/Jockey Name	Viburnum
Final Rank	1
Fastest Section Time (Section)	0:10.14 (Overall)
Top Speed [km/h] (Section)	71.6 (800m)
Race State	Finished



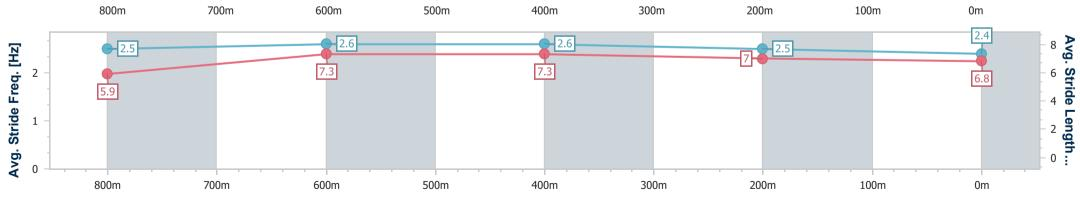
Race 5: FGF BITUMEN Class 4 Handicap - 950m







rtuoo (· illionou				Track Rating. Soit 7, Weather. Fine, Rail Position. True						
Section	Overall	800m	600m	400m	200m								
Section Times	0:55.33 [1] (0:10.14)	0:45.19 [3] (0:10.19)	0:35.00 [1] (0:11.12)	0:23.88 [1] (0:11.61)	0:12.27 [1] (0:12.27)								
Average Speed [km/h]	53.1	70.7	67.1	63.8	58.6								
Top Speed [km/h]	69.3	71.6	69.3	65.0	62.7								
Avg. Dist. to Rail [m]	8.8	5.3	5.3	8.7	5.6								
Avg. Stride Freq. [Hz]	2.5	2.6	2.6	2.5	2.4								
Avg. Stride Length [m]	5.9	7.3	7.3	7.0	6.8								
0 - 3 - 5 - 53.1 10 - 15 - 15 - 15 - 15 - 15 - 15 - 15			70.7			67.1			63.8			58.6	- 80 - 60 - 40 - 20 - 0



Report Created: Sat 24 August 2024 15:26 GMT+10

[] Ranking at each section and finish

-:--- No data available at this section

NA No data available

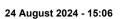




Horse/Jockey Name	Neveton						
Final Rank	2						
Fastest Section Time (Section)	0:10.34 (800m)						
Top Speed [km/h] (Section)	71.4 (800m)						
Race State	Finished						



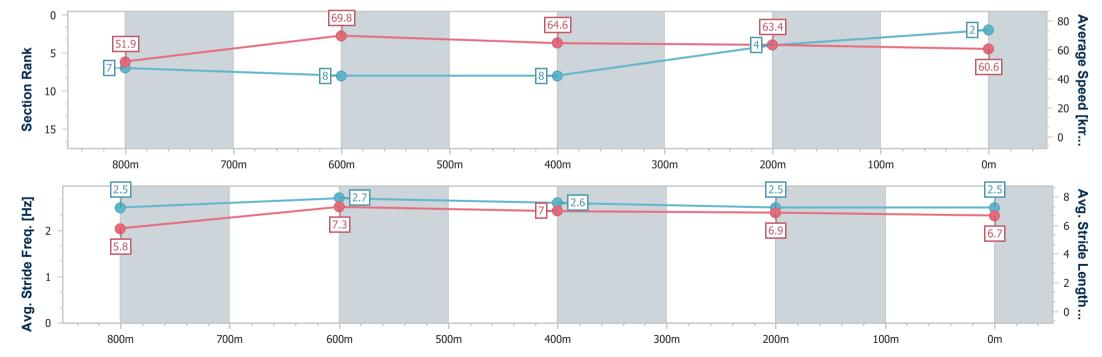
Race 5: FGF BITUMEN Class 4 Handicap - 950m



Track Rating: Soft 7, Weather: Fine, Rail Position: True



Section	Overall	800m	600m	400m	200m	
Section Times	0:55.51 [2] (0:10.37)	0:45.14 [7] (0:10.34)	0:34.80 [8] (0:11.37)	0:23.43 [8] (0:11.58)	0:11.85 [4] (0:11.85)	
Average Speed [km/h]	51.9	69.8	64.6	63.4	60.6	
Top Speed [km/h]	68.5	71.4	68.2	65.1	63.9	
Avg. Dist. to Rail [m]	3.8	1.8	3.0	8.3	6.2	
Avg. Stride Freq. [Hz]	2.5	2.7	2.6	2.5	2.5	
Avg. Stride Length [m]	5.8	7.3	7.0	6.9	6.7	



Report Created: Sat 24 August 2024 15:26 GMT+10

[] Ranking at each section and finish

-:--- No data available at this section

NA No data available



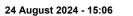
Page 4/14



Horse/Jockey Name	Yamabushi
Final Rank	3
Fastest Section Time (Section)	0:10.27 (800m)
Top Speed [km/h] (Section)	70.9 (800m)
Race State	Finished



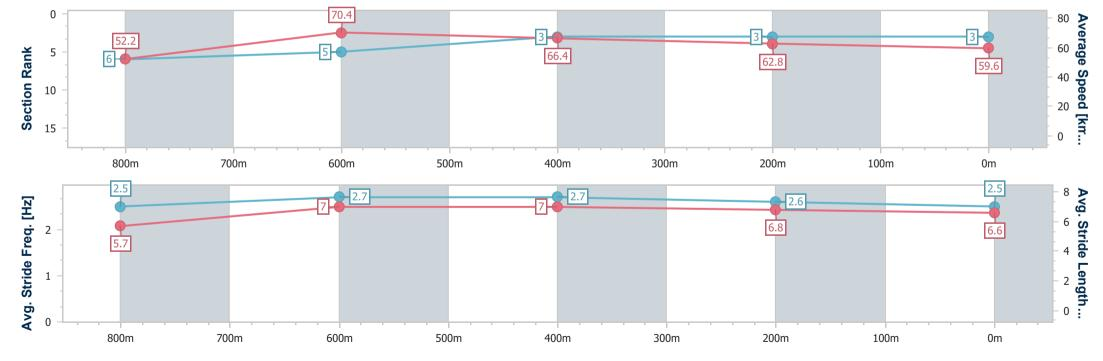
Race 5: FGF BITUMEN Class 4 Handicap - 950m



Track Rating: Soft 7, Weather: Fine, Rail Position: True



Section	Overall	800m	600m	400m	200m
Section Times	0:55.53 [3] (0:10.34)	0:45.19 [6] (0:10.27)	0:34.92 [5] (0:11.08)	0:23.84 [3] (0:11.81)	0:12.03 [3] (0:12.03)
Average Speed [km/h]	52.2	70.4	66.4	62.8	59.6
Top Speed [km/h]	69.7	70.9	69.1	64.3	62.2
Avg. Dist. to Rail [m]	8.0	4.0	3.9	9.3	6.6
Avg. Stride Freq. [Hz]	2.5	2.7	2.7	2.6	2.5
Avg. Stride Length [m]	5.7	7.0	7.0	6.8	6.6



Report Created: Sat 24 August 2024 15:26 GMT+10

[] Ranking at each section and finish

-:--.- No data available at this section

No data available

NA



Page 5/14



Horse/Jockey Name Final Rank Fastest Section Time (Section) Top Speed [km/h] (Section) Race State Bakersfield 4 0:10.16 (800m) 72.1 (800m) Finished



Ladbrokes Cannon Park QLD Professional

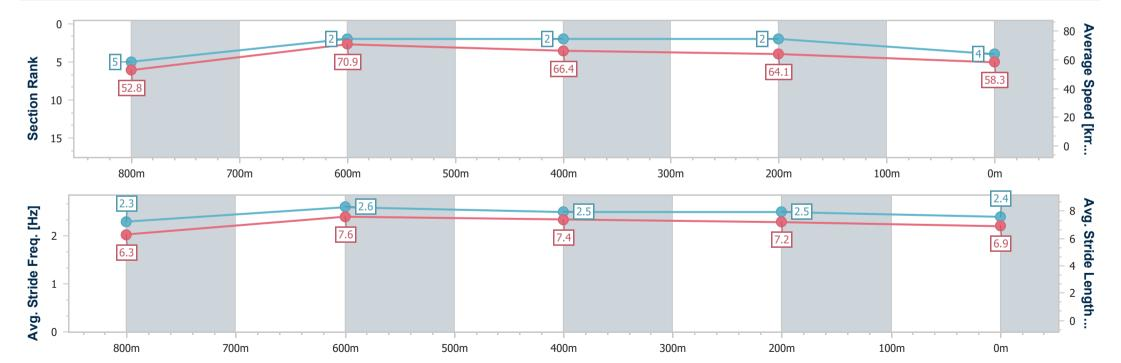
Race 5: FGF BITUMEN Class 4 Handicap - 950m



24 August 2024 - 15:06

Track Rating: Soft 7, Weather: Fine, Rail Position: True

Section	Overall	800m	600m	400m	200m			
Section Times	0:55.55 [4] (0:10.27)	0:45.28 [5] (0:10.16)	0:35.12 [2] (0:11.22)	0:23.90 [2] (0:11.56)	0:12.34 [2] (0:12.34)			
Average Speed [km/h]	52.8	70.9	66.4	64.1	58.3			
Top Speed [km/h]	69.5	72.1	70.0	64.8	62.3			
Avg. Dist. to Rail [m]	8.8	6.5	5.5	9.9	7.6			
Avg. Stride Freq. [Hz]	2.3	2.6	2.5	2.5	2.4			
Avg. Stride Length [m]	6.3	7.6	7.4	7.2	6.9			



Report Created: Sat 24 August 2024 15:26 GMT+10

[] Ranking at each section and finish

-:--- No data available at this section

NA No data available



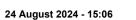
Page 6/14



Horse/Jockey Name	Zi Win
Final Rank	5
Fastest Section Time (Section)	0:10.41 (800m)
Top Speed [km/h] (Section)	71.2 (800m)
Race State	Finished

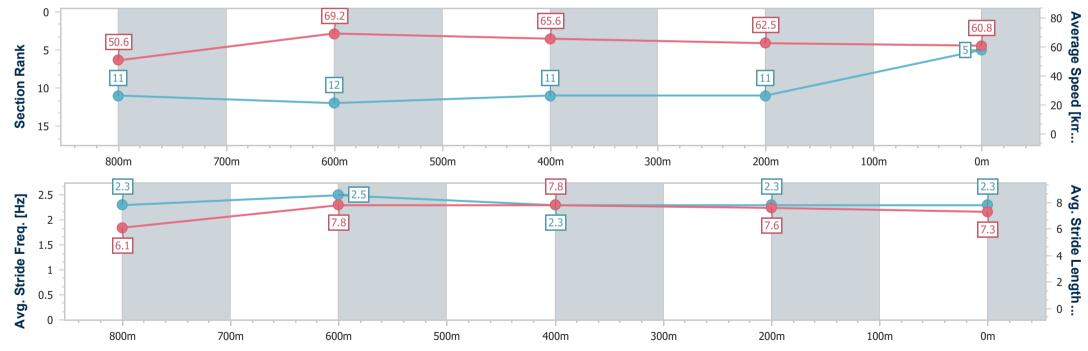


Race 5: FGF BITUMEN Class 4 Handicap - 950m



Track Rating: Soft 7, Weather: Fine, Rail Position: True





Report Created: Sat 24 August 2024 15:26 GMT+10

[] Ranking at each section and finish

-:--- No data available at this section

NA No data available



Page 7/14

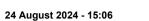


Horse/Jockey Name Peluxe Legend Final Rank Fastest Section Time (Section) Top Speed [km/h] (Section) Race State Deluxe Legend 6 70.10.46 (800m) 70.1 (800m) Finished



Ladbrokes Cannon Park QLD Professional

Race 5: FGF BITUMEN Class 4 Handicap - 950m



Track Rating: Soft 7, Weather: Fine, Rail Position: True



Section	Overall	800m	600m	400m	200m						
Section Times	0:55.86 [6] (0:10.56)	0:45.30 [9] (0:10.46)	0:34.84 [10] (0:11.17)	0:23.67 [10] (0:11.70)	0:11.97 [9] (0:11.97)						
Average Speed [km/h]	51.0	68.8	65.8	63.0	60.2						
Top Speed [km/h]	67.1	70.1	69.7	64.0	62.4						
Avg. Dist. to Rail [m]	6.0	3.6	3.5	10.1	12.4						
Avg. Stride Freq. [Hz]	2.4	2.5	2.5	2.4	2.2						
Avg. Stride Length [m]	5.9	7.6	7.5	7.2	7.6						
Section Rank 10 10 15			10			65.8		9		60.2	80 Average Speed [km
800m 2.5 2 1.5 0.5 0.5		00m	600m		Om	400m 2.5 7.5	300m	200m 2.4 7.2	100m	7.6 2.2	Avg. Stride Length

400m

300m

200m

Report Created: Sat 24 August 2024 15:26 GMT+10

700m

600m

500m

[] Ranking at each section and finish

-:--- No data available at this section

800m

NA No data available



0m

Page 8/14

100m

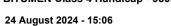


Horse/Jockey Name Final Rank 7 Fastest Section Time (Section) Top Speed [km/h] (Section) Race State Southern Front 7 0:10.40 (800m) 70.3 (800m) Finished



Ladbrokes Cannon Park QLD Professional

Race 5: FGF BITUMEN Class 4 Handicap - 950m







Se	ection	Overall	800m	600m	400m	200m							
Section	on Times	0:56.06 [7] (0:10.65)	0:45.41 [10] (0:10.40)	0:35.01 [11] (0:11.29)	0:23.72 [12] (0:11.73)	0:11.99 [12] (0:11.99)						·	
Average \$	Speed [km/h]	50.6	69.4	65.5	63.1	60.0							
Top Sp	peed [km/h]	67.4	70.3	68.2	64.6	64.0				·			
Avg. Dis	t. to Rail [m]	10.6	3.7	3.5	10.7	8.0							
Avg. Stri	ide Freq. [Hz]	2.3	2.4	2.4	2.4	2.3							
Avg. Strid	de Length [m]	6.3	7.9	7.6	7.4	7.2							
Section Rank 10 - 115 -	50.6 10	70	00m	69.4 111 600m	51	00m	65.5 12 400m	300m		63.1 12 200m	100m	7 Om	80 Average Speed [km
Avg. Stride Freq. [Hz] 1.5 - 1 - 1 - 1 - 1 - 1 - 1 - 1 - 1 - 1 -	2.3			7.9			7.6			7.4		7.2	8 8 8 1 4 4 1 2 2 0 1
4 °	800m	7	'00m	600m	5	00m	400m	300r	n	200m	100m	0m	-

Report Created: Sat 24 August 2024 15:26 GMT+10

[] Ranking at each section and finish

-:--- No data available at this section

NA No data available

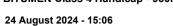




Horse/Jockey Name	Memphis Shadow
Final Rank	8
Fastest Section Time (Section)	0:10.22 (800m)
Top Speed [km/h] (Section)	71.3 (800m)
Race State	Finished



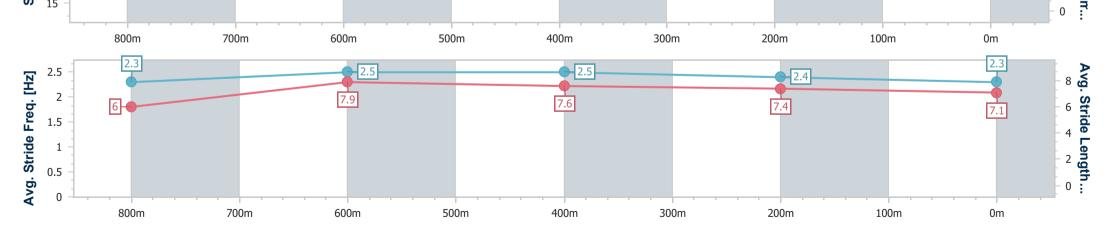
Race 5: FGF BITUMEN Class 4 Handicap - 950m







Section	Overall	800m	600m	400m	200m						
Section Times	0:56.11 [8] (0:10.70)	0:45.41 [12] (0:10.22)	0:35.19 [9] (0:11.21)	0:23.98 [9] (0:11.60)	0:12.38 [5] (0:12.38)						
Average Speed [km/h]	50.5	70.5	66.8	63.8	58.0						
Top Speed [km/h]	67.7	71.3	69.3	66.0	60.9						
Avg. Dist. to Rail [m]	11.2	5.6	5.9	10.8	9.4						
Avg. Stride Freq. [Hz]	2.3	2.5	2.5	2.4	2.3						
Avg. Stride Length [m]	6.0	7.9	7.6	7.4	7.1						
0 - Section Rank 10 - 10 - 12 - 12 - 12 - 12 - 12 - 12 -			70.5			66.8		5		58	- 80 - 60 6 - 40 -



Report Created: Sat 24 August 2024 15:26 GMT+10

[] Ranking at each section and finish

-:--- No data available at this section

NA No data available



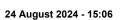
Page 10/14



Horse/Jockey Name	Archie's Law
Final Rank	9
Fastest Section Time (Section)	0:10.08 (Overall)
Top Speed [km/h] (Section)	69.8 (800m)
Race State	Finished



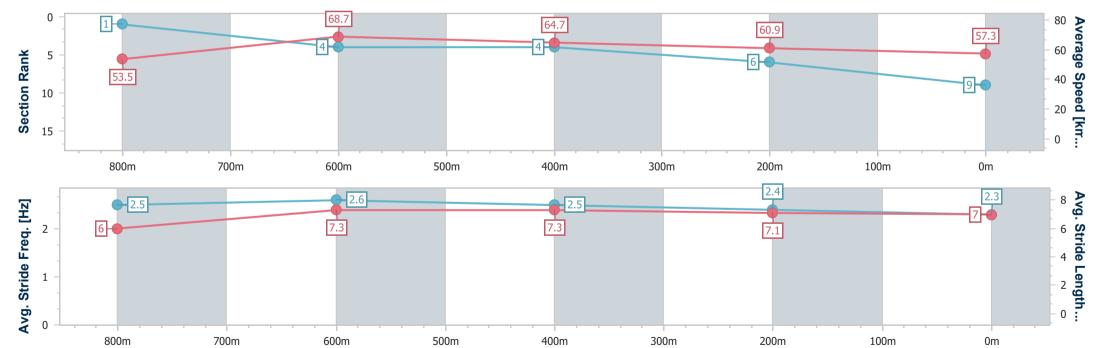
Race 5: FGF BITUMEN Class 4 Handicap - 950m



Track Rating: Soft 7, Weather: Fine, Rail Position: True



Section	Overall	800m	600m	400m	200m
Section Times	0:56.29 [9] (0:10.08)	0:46.21 [1] (0:10.47)	0:35.74 [4] (0:11.27)	0:24.47 [4] (0:11.95)	0:12.52 [6] (0:12.52)
Average Speed [km/h]	53.5	68.7	64.7	60.9	57.3
Top Speed [km/h]	69.4	69.8	68.3	62.8	59.0
Avg. Dist. to Rail [m]	0.4	0.3	1.6	5.1	5.1
Avg. Stride Freq. [Hz]	2.5	2.6	2.5	2.4	2.3
Avg. Stride Length [m]	6.0	7.3	7.3	7.1	7.0



Report Created: Sat 24 August 2024 15:26 GMT+10

[] Ranking at each section and finish

-:--- No data available at this section

NA No data available



Page 11/14

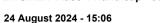


Horse/Jockey Name **Bring The Rabble Final Rank** 10 **Fastest Section Time (Section)** 0:10.25 (800m) Top Speed [km/h] (Section) 72.0 (800m) Race State Finished



Ladbrokes Cannon Park QLD Professional

Race 5: FGF BITUMEN Class 4 Handicap - 950m



Track Rating: Soft 7, Weather: Fine, Rail Position: True

200m

300m



Race	State		rinisnea					Track	Rating: Soft 7,	Weather: Fine,	, Rail Position:	True	
Section	Overall	800m	600m	400m	200m								
Section Times	0:56.73 [10] (0:10.37)	0:46.36 [8] (0:10.25)	0:36.11 [6] (0:11.25)	0:24.86 [6] (0:12.00)	0:12.86 [8] (0:12.86)								
Average Speed [km/h]	52.5	70.0	65.2	61.0	55.9								
Top Speed [km/h]	69.6	72.0	68.2	62.3	60.0								
Avg. Dist. to Rail [m]	5.6	4.3	2.7	7.1	9.5								
Avg. Stride Freq. [Hz]	2.3	2.5	2.5	2.4	2.3								
Avg. Stride Length [m]	6.3	7.7	7.4	7.1	6.8								
5 - 8 - 10 - 15 -			6			6			8			10	- 80 - 60 - 40 - 20 - 0
800m	70	00m	600m	50	00m	400m	300	0m	200m	1	00m	0m	
2.5 2 - 1.5 - 6.3 1 - 0.5 -			7.7]		7.4			7.1]		2.3	- 8 - 6 - 4 - 2

400m



700m

600m

500m

Ranking at each section and finish []

No data available at this section -:----

800m

No data available NA

Avg. Stride Freq.

0



0m

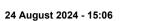
100m



Horse/Jockey Name	Nazorian
Final Rank	11
Fastest Section Time (Section)	0:10.12 (Overall)
Top Speed [km/h] (Section)	70.4 (Overall)
Race State	Finished



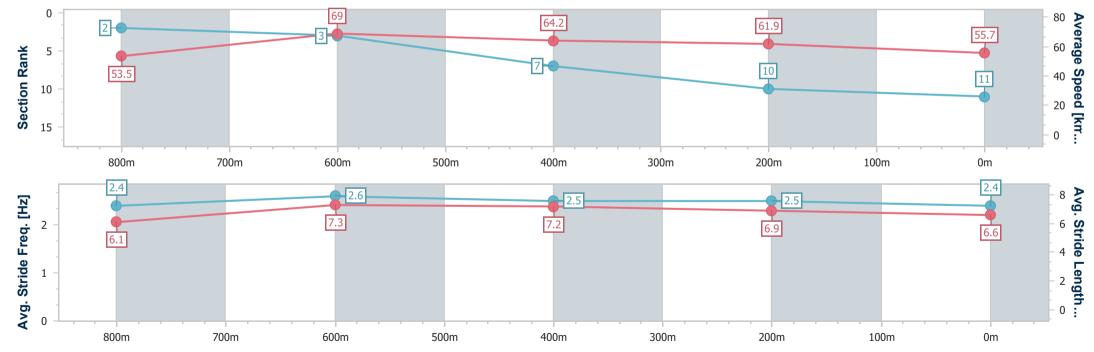
Race 5: FGF BITUMEN Class 4 Handicap - 950m



Track Rating: Soft 7, Weather: Fine, Rail Position: True



Section	Overall	800m	600m	400m	200m
Section Times	0:56.78 [11] (0:10.12)	0:46.66 [2] (0:10.42)	0:36.24 [3] (0:11.45)	0:24.79 [7] (0:11.91)	0:12.88 [10] (0:12.88)
Average Speed [km/h]	53.5	69.0	64.2	61.9	55.7
Top Speed [km/h]	70.4	70.3	66.1	63.0	62.0
Avg. Dist. to Rail [m]	3.1	2.3	3.4	6.3	5.5
Avg. Stride Freq. [Hz]	2.4	2.6	2.5	2.5	2.4
Avg. Stride Length [m]	6.1	7.3	7.2	6.9	6.6



Report Created: Sat 24 August 2024 15:26 GMT+10

Ranking at each section and finish [] No data available at this section

NA No data available

-:----

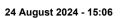




Horse/Jockey Name	Pomade
Final Rank	12
Fastest Section Time (Section)	0:10.25 (Overall)
Top Speed [km/h] (Section)	70.3 (800m)
Race State	Finished



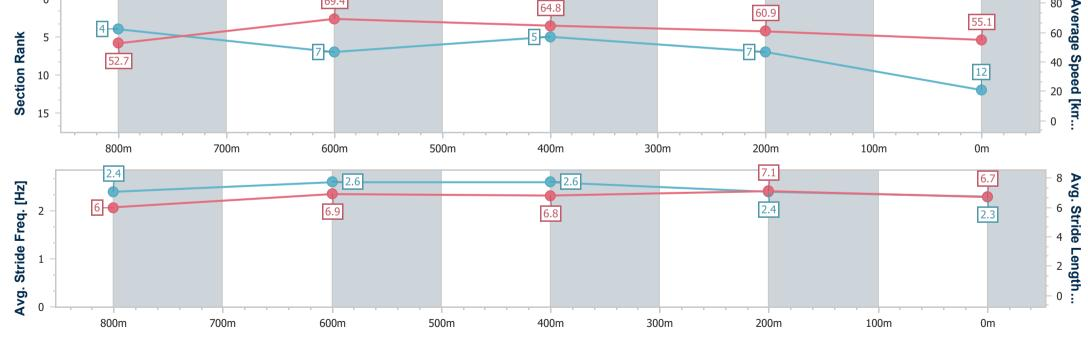
Race 5: FGF BITUMEN Class 4 Handicap - 950m



Track Rating: Soft 7, Weather: Fine, Rail Position: True



Section	Overall	800m	600m	400m	200m			
Section Times	0:56.86 [12] (0:10.25)	0:46.61 [4] (0:10.38)	0:36.23 [7] (0:11.22)	0:25.01 [5] (0:11.98)	0:13.03 [7] (0:13.03)			
Average Speed [km/h]	52.7	69.4	64.8	60.9	55.1			
Top Speed [km/h]	69.3	70.3	67.4	63.7	58.9	·		
Avg. Dist. to Rail [m]	6.8	4.2	2.1	6.2	9.6			
Avg. Stride Freq. [Hz]	2.4	2.6	2.6	2.4	2.3	'		
Avg. Stride Length [m]	6.0	6.9	6.8	7.1	6.7			



Report Created: Sat 24 August 2024 15:26 GMT+10

[] Ranking at each section and finish

-:--- No data available at this section

NA No data available



Page 14/14