



Track Rating: soft 5, Weather: Fine, Rail Position: True

| Section Field | | S | | | | Overall 0:54.32 (0:10.09) | 800m 0:44.23 (0:10.08) | 600m 0:34.15 (0:10.94) | 400m 0:23.21 (0:11.28) | 200m 0:11.93 (0:11.93) | | Last 600m 0:34.15 | |
|------------------|-----|-----------------|---------|---------------------|--------------------|---------------------------------|------------------------------|------------------------------|------------------------------|------------------------------|---------|----------------------|---------------------------|
| Rank | TAI | 3 Horse/Jockey | Barrier | Top Speed [km/h] | Fastest Section | | | | | | Margin | | Distance Travelled [m] |
| 1 | 2 | BAKERSFIELD | 9 | 72.3 | 0:10.08 | 0:54.32 [1] | 0:44.23 [1] | 0:34.15 [1] | 0:23.21 [1] | 0:11.93 [1] | 0:54.32 | 0:34.15 | |
| | | Justin Huxtable | | 800m | 800m | (0:10.09) | (0:10.08) | (0:10.94) | (0:11.28) | (0:11.93) | | | |
| 2 | 1 | GUAPO | 10 | 72.1 | 0:10.15 | 0:54.68 [2] | 0:44.37 [5] | 0:34.22 [3] | 0:23.36 [3] | 0:12.01 [2] | 2.11L | 0:34.22 | +5 |
| | | Ashley Butler | | 800m | 800m | (0:10.31) | (0:10.15) | (0:10.86) | (0:11.35) | (0:12.01) | | | |
| 3 | 9 | EARTHA | 5 | 71.1 | 0:10.16 | 0:54.74 [3] | 0:44.58 [2] | 0:34.26 [4] | 0:23.40 [4] | 0:12.04 [3] | 2.52L | 0:34.26 | -2 |
| | | Lacey Morrison | | 800m | Overall | (0:10.16) | (0:10.32) | (0:10.86) | (0:11.36) | (0:12.04) | | | |
| 4 | 7 | THE WALLET | 7 | 70.8 | 0:10.30 | 0:54.85 [4] | 0:44.55 [4] | 0:34.23 [5] | 0:23.33 [5] | 0:11.84 [6] | 3.15L | 0:34.23 | +1 |
| | | Justin Stanley | | 800m | Overall | (0:10.30) | (0:10.32) | (0:10.90) | (0:11.49) | (0:11.84) | | | |
| 5 | 10 | NIC'S DREAM | 1 | 71.7 | 0:10.21 | 0:54.88 [5] | 0:44.64 [3] | 0:34.43 [2] | 0:23.56 [2] | 0:12.16 [4] | 3.3L | 0:34.43 | -1 |
| | | Jackson Murphy | | 800m | 800m | (0:10.24) | (0:10.21) | (0:10.87) | (0:11.40) | (0:12.16) | | | |
| 6 | 8 | ROSE OF ATHENS | 11 | 71.6 | 0:10.36 | 0:55.08 [6] | 0:44.62 [8] | 0:34.26 [7] | 0:23.34 [8] | 0:12.01 [7] | 4.48L | 0:34.26 | +0 |
| | | Scott Sheargold | | 800m | 800m | (0:10.46) | (0:10.36) | (0:10.92) | (0:11.33) | (0:12.01) | | | |
| 7 | 4 | DENIMS | 3 | 70.1 | 0:10.41 | 0:55.18 [7] | 0:44.55 [10] | 0:34.14 [8] | 0:23.46 [7] | 0:12.21 [5] | 5.07L | 0:34.14 | +0 |
| | | Tyler Leslight | | 800m | 800m | (0:10.63) | (0:10.41) | (0:10.68) | (0:11.25) | (0:12.21) | | | |
| 8 | 6 | GOLDEN CHARLES | 2 | 70.7 | 0:10.32 | 0:55.75 [8] | 0:45.43 [6] | 0:35.11 [6] | 0:24.10 [6] | 0:12.47 [8] | 8.41L | 0:35.11 | +0 |
| | | Nathan Thomas | | 800m | Overall | (0:10.32) | (0:10.32) | (0:11.01) | (0:11.63) | (0:12.47) | | | |
| 9 | 5 | PUTERE | 8 | 69.3 | 0:10.49 | 0:56.16 [9] | 0:45.54 [9] | 0:35.05 [9] | 0:23.79 [10] | 0:11.88 [9] | 10.83L | 0:35.05 | +3 |
| | | Nathan Day | | 800m | 800m | (0:10.62) | (0:10.49) | (0:11.26) | (0:11.91) | (0:11.88) | | | |
| 10 | 11 | TANOSHI | 4 | 68.6 | 0:10.43 | 0:56.53 [10] | 0:46.10 [7] | 0:35.41 [10] | 0:24.25 [9] | 0:12.25 [10] | 13.05L | 0:35.41 | +1 |
| | | Chris Whiteley | | 800m | Overall | (0:10.43) | (0:10.69) | (0:11.16) | (0:12.00) | (0:12.25) | | | |

Report Created: Sat 17 August 2024 12:32 GMT+1 (Note: Timing is based on position data)

- [] Ranking at each section and finish
- -:--- No data available at this section

NA No data available

SCN Saddle cloth number

DNF Did not finish

DNT Did not track



Page 1/13





Track Rating: soft 5, Weather: Fine, Rail Position: True

| Secti Field | | nes | | | | | Overall 0:54.32 (0:10.09) | 800m 0:44.23 (0:10.08) | 600m 0:34.15 (0:10.94) | 400m 0:23.21 (0:11.28) | 200m 0:11.93 (0:11.93) | | Last 600m 0:34.15 | |
|----------------|------|------|-----------------------------------|---------|---------------------|------------------------|----------------------------------|----------------------------------|----------------------------------|----------------------------------|----------------------------------|--------|----------------------|---------------------------|
| Rank | κ T. | AB H | lorse/Jockey | Barrier | Top Speed [km/h] | Fastest Section | | | | | | Margin | | Distance Travelled [m] |
| 11 | | - | PREMIUM STAR Campbell Rawiller | 6 | 66.8 800m | 0:10.93 800m | 1:03.02 [11] (0:11.19) | 0:51.83 [11] (0:10.93) | 0:40.90 [11] (0:11.93) | 0:28.97 [11] (0:13.89) | 0:15.08 [11] (0:15.08) | 51.22L | 0:40.90 | +4 |

Report Created: Sat 17 August 2024 12:32 GMT+1 (Note: Timing is based on position data)

- [] Ranking at each section and finish
- -:--- No data available at this section

NA No data available

SCN Saddle cloth number DNF Did not finish

DNT Did not track



Page 2/13

| Bakersfield |
|----------------|
| 1 |
| 0:10.08 (800m) |
| 72.3 (800m) |
| Finished |
| |



Ladbrokes Cannon Park QLD Professional Race 1: CORAL COAST CATERING RATINGS BAND 0 - 55 Handicap - 950m 17 August 2024 - 12:14



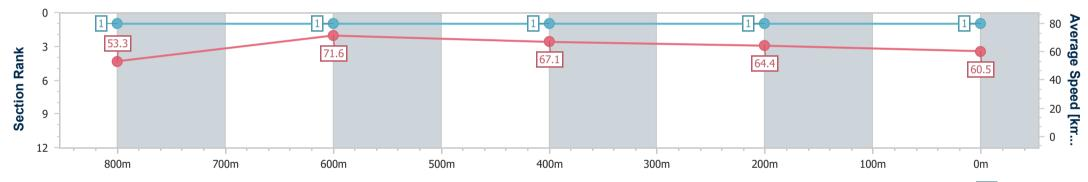
Page 3/13

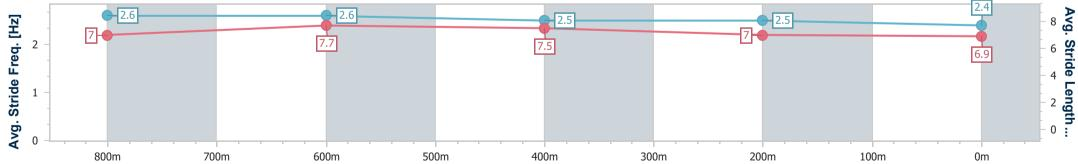
TRIPLESDATA

Track Rating: soft 5, Weather: Fine, Rail Position: True

data processed by

| Section | Overall | 800m | 600m | 400m | 200m | | | | |
|------------------------|--------------------------|--------------------------|--------------------------|--------------------------|--------------------------|--|--|--|--|
| Section Times | 0:54.32 [1] (0:10.09) | 0:44.23 [1] (0:10.08) | 0:34.15 [1] (0:10.94) | 0:23.21 [1] (0:11.28) | 0:11.93 [1] (0:11.93) | | | | |
| Average Speed [km/h] | 53.3 | 71.6 | 67.1 | 64.4 | 60.5 | | | | |
| Top Speed [km/h] | 72.0 | 72.3 | 69.4 | 65.7 | 63.1 | | | | |
| Avg. Dist. to Rail [m] | 7.4 | 2.7 | 2.9 | 5.3 | 6.7 | | | | |
| Avg. Stride Freq. [Hz] | 2.6 | 2.6 | 2.5 | 2.5 | 2.4 | | | | |
| Avg. Stride Length [m] | 7.0 | 7.7 | 7.5 | 7.0 | 6.9 | | | | |





Report Created: Sat 17 August 2024 12:32 GMT+10

[] Ranking at each section and finish

-:--- No data available at this section

| Horse/Jockey Name | Guapo |
|--------------------------------|----------------|
| Final Rank | 2 |
| Fastest Section Time (Section) | 0:10.15 (800m) |
| Top Speed [km/h] (Section) | 72.1 (800m) |
| Race State | Finished |





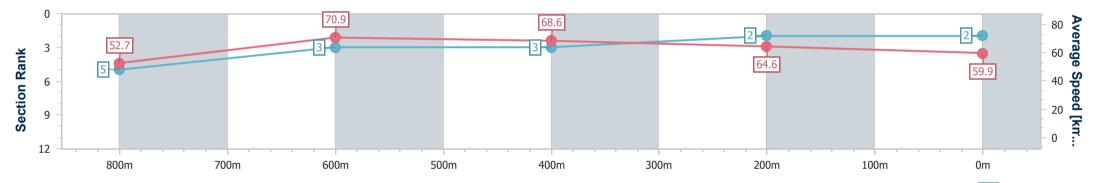
Page 4/13

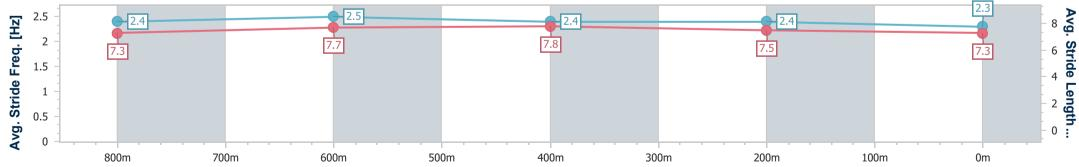
TRIPLESDATA

Track Rating: soft 5, Weather: Fine, Rail Position: True

data processed by

| Section | Overall | 800m | 600m | 400m | 200m | | | | |
|------------------------|--------------------------|--------------------------|--------------------------|--------------------------|--------------------------|--|--|--|--|
| Section Times | 0:54.68 [2] (0:10.31) | 0:44.37 [5] (0:10.15) | 0:34.22 [3] (0:10.86) | 0:23.36 [3] (0:11.35) | 0:12.01 [2] (0:12.01) | | | | |
| Average Speed [km/h] | 52.7 | 70.9 | 68.6 | 64.6 | 59.9 | | | | |
| Top Speed [km/h] | 69.3 | 72.1 | 71.3 | 66.8 | 62.7 | | | | |
| Avg. Dist. to Rail [m] | 10.5 | 7.4 | 5.8 | 7.8 | 9.0 | | | | |
| Avg. Stride Freq. [Hz] | 2.4 | 2.5 | 2.4 | 2.4 | 2.3 | | | | |
| Avg. Stride Length [m] | 7.3 | 7.7 | 7.8 | 7.5 | 7.3 | | | | |





Report Created: Sat 17 August 2024 12:32 GMT+10

[] Ranking at each section and finish

-:--- No data available at this section

| Horse/Jockey Name | Eartha |
|--------------------------------|-------------------|
| Final Rank | 3 |
| Fastest Section Time (Section) | 0:10.16 (Overall) |
| Гор Speed [km/h] (Section) | 71.1 (800m) |
| Race State | Finished |



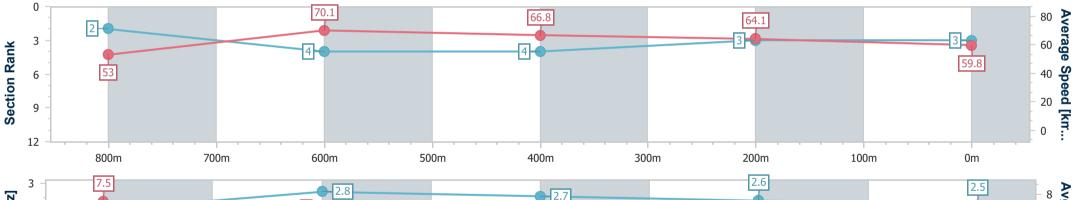


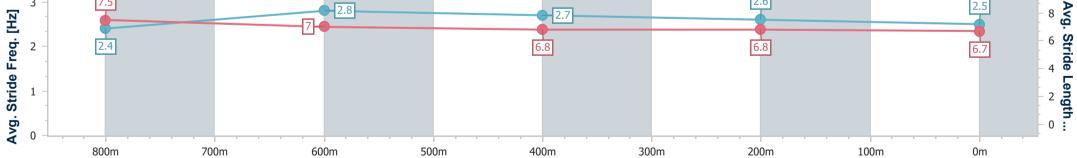
Page 5/13

data processed by

Track Rating: soft 5, Weather: Fine, Rail Position: True

| Section | Overall | 800m | 600m | 400m | 200m |
|------------------------|--------------------------|--------------------------|--------------------------|--------------------------|--------------------------|
| Section Times | 0:54.74 [3] (0:10.16) | 0:44.58 [2] (0:10.32) | 0:34.26 [4] (0:10.86) | 0:23.40 [4] (0:11.36) | 0:12.04 [3] (0:12.04) |
| Average Speed [km/h] | 53.0 | 70.1 | 66.8 | 64.1 | 59.8 |
| Top Speed [km/h] | 69.4 | 71.1 | 69.8 | 66.3 | 61.9 |
| Avg. Dist. to Rail [m] | 3.2 | 0.4 | 1.4 | 5.6 | 6.9 |
| Avg. Stride Freq. [Hz] | 2.4 | 2.8 | 2.7 | 2.6 | 2.5 |
| Avg. Stride Length [m] | 7.5 | 7.0 | 6.8 | 6.8 | 6.7 |





Report Created: Sat 17 August 2024 12:32 GMT+10

[] Ranking at each section and finish

-:--- No data available at this section

| Horse/Jockey Name | The Wallet |
|--------------------------------|-------------------|
| Final Rank | 4 |
| Fastest Section Time (Section) | 0:10.30 (Overall) |
| Top Speed [km/h] (Section) | 70.8 (800m) |
| Race State | Finished |
| | |



Ladbrokes Cannon Park QLD Professional Race 1: CORAL COAST CATERING RATINGS BAND 0 - 55 Handicap - 950m 17 August 2024 - 12:14



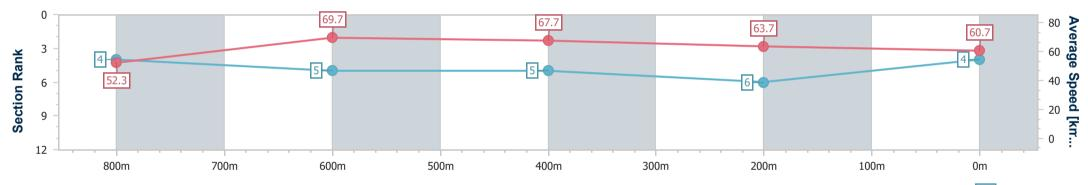
Page 6/13

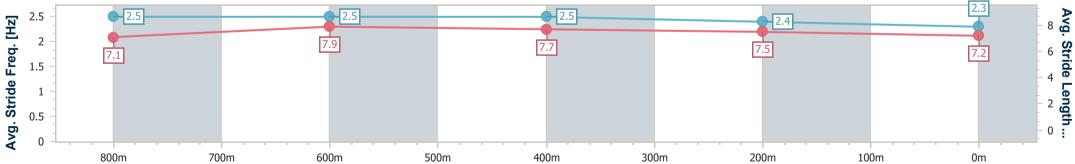
TRIPLESDATA

Track Rating: soft 5, Weather: Fine, Rail Position: True

data processed by

| Section | Overall | 800m | 600m | 400m | 200m |
|------------------------|--------------------------|--------------------------|--------------------------|--------------------------|--------------------------|
| Section Times | 0:54.85 [4] (0:10.30) | 0:44.55 [4] (0:10.32) | 0:34.23 [5] (0:10.90) | 0:23.33 [5] (0:11.49) | 0:11.84 [6] (0:11.84) |
| Average Speed [km/h] | 52.3 | 69.7 | 67.7 | 63.7 | 60.7 |
| Top Speed [km/h] | 68.9 | 70.8 | 70.3 | 65.3 | 63.5 |
| Avg. Dist. to Rail [m] | 6.5 | 3.1 | 3.5 | 5.1 | 5.7 |
| Avg. Stride Freq. [Hz] | 2.5 | 2.5 | 2.5 | 2.4 | 2.3 |
| Avg. Stride Length [m] | 7.1 | 7.9 | 7.7 | 7.5 | 7.2 |





Report Created: Sat 17 August 2024 12:32 GMT+10

[] Ranking at each section and finish

-:--- No data available at this section

| ' | |
|---|--|
| | |

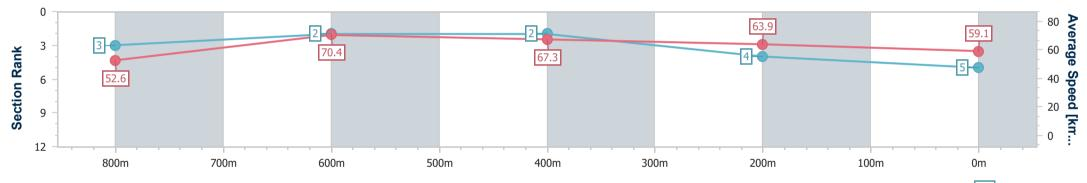
| Nic's Dream |
|----------------|
| 5 |
| 0:10.21 (800m) |
| 71.7 (800m) |
| Finished |
| |

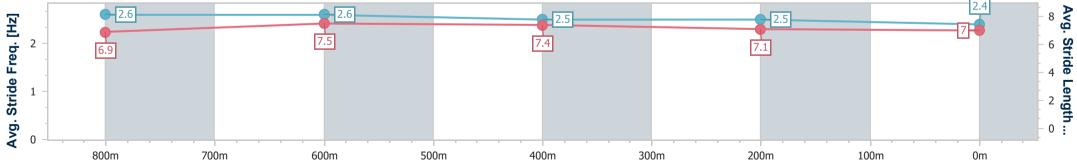




Track Rating: soft 5, Weather: Fine, Rail Position: True

| Section | Overall | 800m | 600m | 400m | 200m | | | | |
|------------------------|--------------------------|--------------------------|--------------------------|--------------------------|--------------------------|--|--|--|--|
| Section Times | 0:54.88 [5] (0:10.24) | 0:44.64 [3] (0:10.21) | 0:34.43 [2] (0:10.87) | 0:23.56 [2] (0:11.40) | 0:12.16 [4] (0:12.16) | | | | |
| Average Speed [km/h] | 52.6 | 70.4 | 67.3 | 63.9 | 59.1 | | | | |
| Top Speed [km/h] | 70.6 | 71.7 | 69.6 | 64.8 | 63.4 | | | | |
| Avg. Dist. to Rail [m] | 1.3 | 0.3 | 1.7 | 4.6 | 3.9 | | | | |
| Avg. Stride Freq. [Hz] | 2.6 | 2.6 | 2.5 | 2.5 | 2.4 | | | | |
| Avg. Stride Length [m] | 6.9 | 7.5 | 7.4 | 7.1 | 7.0 | | | | |





Report Created: Sat 17 August 2024 12:32 GMT+10

[] Ranking at each section and finish

-:--- No data available at this section

NA No data available



Page 7/13

| 1 | |
|---|--|
| | |

| Horse/Jockey Name | Rose Of Athens |
|--------------------------------|----------------|
| Final Rank | 6 |
| Fastest Section Time (Section) | 0:10.36 (800m) |
| Top Speed [km/h] (Section) | 71.6 (800m) |
| Race State | Finished |

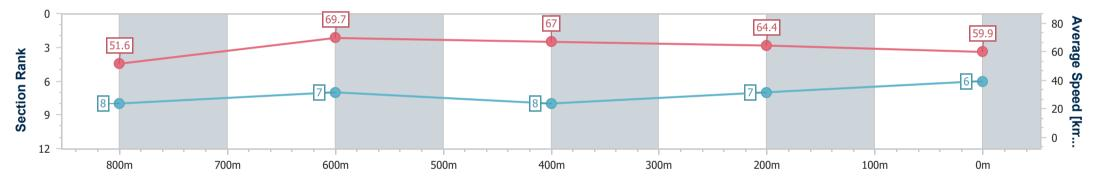


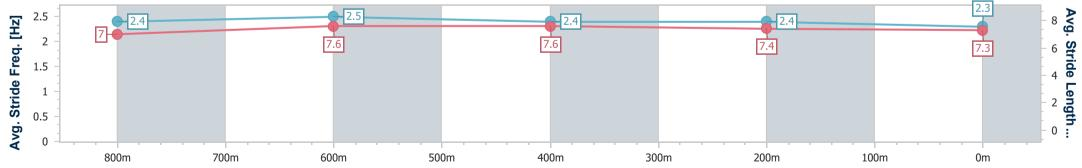
Ladbrokes Cannon Park QLD Professional Race 1: CORAL COAST CATERING RATINGS BAND 0 - 55 Handicap - 950m 17 August 2024 - 12:14



Track Rating: soft 5, Weather: Fine, Rail Position: True

| Section | Overall | 800m | 600m | 400m | 200m | | | | |
|------------------------|--------------------------|--------------------------|--------------------------|--------------------------|--------------------------|--|--|--|--|
| Section Times | 0:55.08 [6] (0:10.46) | 0:44.62 [8] (0:10.36) | 0:34.26 [7] (0:10.92) | 0:23.34 [8] (0:11.33) | 0:12.01 [7] (0:12.01) | | | | |
| Average Speed [km/h] | 51.6 | 69.7 | 67.0 | 64.4 | 59.9 | | | | |
| Top Speed [km/h] | 71.6 | 71.6 | 69.4 | 65.5 | 62.9 | | | | |
| Avg. Dist. to Rail [m] | 7.6 | 2.4 | 2.8 | 5.1 | 6.7 | | | | |
| Avg. Stride Freq. [Hz] | 2.4 | 2.5 | 2.4 | 2.4 | 2.3 | | | | |
| Avg. Stride Length [m] | 7.0 | 7.6 | 7.6 | 7.4 | 7.3 | | | | |





Report Created: Sat 17 August 2024 12:32 GMT+10

Ranking at each section and finish []

No data available at this section -0----

NA No data available



Page 8/13

| Horse/Jockey Name | Denims |
|--------------------------------|----------------|
| Final Rank | 7 |
| Fastest Section Time (Section) | 0:10.41 (800m) |
| Top Speed [km/h] (Section) | 70.1 (800m) |
| Race State | Finished |



Ladbrokes Cannon Park QLD Professional Race 1: CORAL COAST CATERING RATINGS BAND 0 - 55 Handicap - 950m 17 August 2024 - 12:14



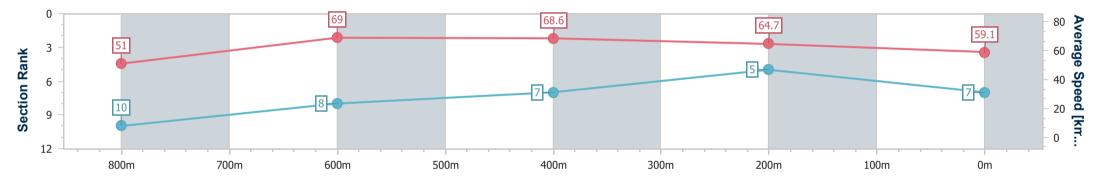
Page 9/13

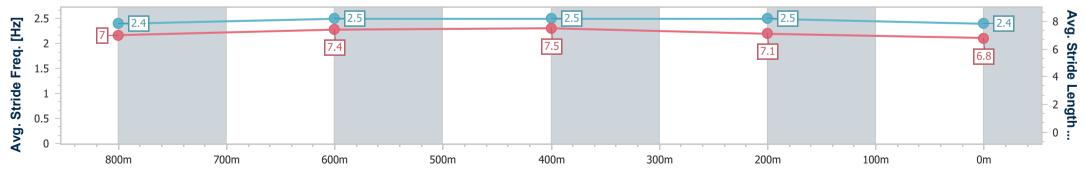
TRIPLESDATA

data processed by

Track Rating: soft 5, Weather: Fine, Rail Position: True

| Section | Overall | 800m | 600m | 400m | 200m | | | | |
|------------------------|--------------------------|---------------------------|--------------------------|--------------------------|--------------------------|--|--|--|--|
| Section Times | 0:55.18 [7] (0:10.63) | 0:44.55 [10] (0:10.41) | 0:34.14 [8] (0:10.68) | 0:23.46 [7] (0:11.25) | 0:12.21 [5] (0:12.21) | | | | |
| Average Speed [km/h] | 51.0 | 69.0 | 68.6 | 64.7 | 59.1 | | | | |
| Top Speed [km/h] | 68.6 | 70.1 | 69.5 | 66.4 | 63.0 | | | | |
| Avg. Dist. to Rail [m] | 4.5 | 1.4 | 2.7 | 3.0 | 1.7 | | | | |
| Avg. Stride Freq. [Hz] | 2.4 | 2.5 | 2.5 | 2.5 | 2.4 | | | | |
| Avg. Stride Length [m] | 7.0 | 7.4 | 7.5 | 7.1 | 6.8 | | | | |





Report Created: Sat 17 August 2024 12:32 GMT+10

[] Ranking at each section and finish

-:--- No data available at this section

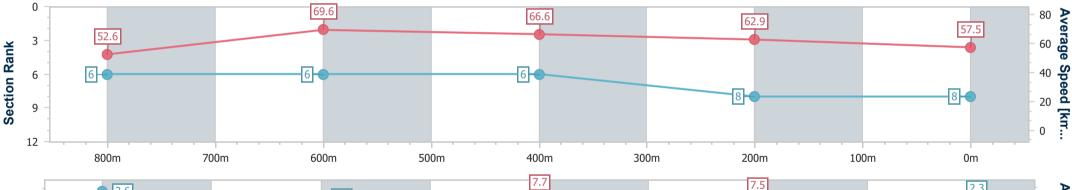
| Horse/Jockey Name Golden Charles | |
|--|--|
| Final Rank 8 | |
| Fastest Section Time (Section) 0:10.32 (Overall) | |
| Top Speed [km/h] (Section) 70.7 (800m) | |
| Race State Finished | |

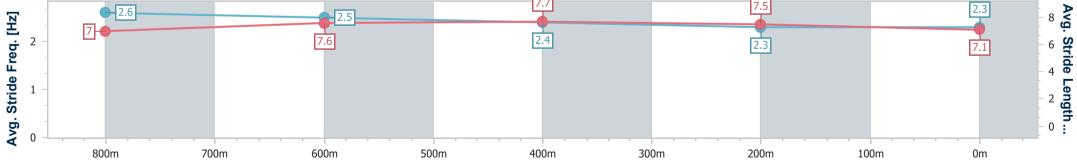




Track Rating: soft 5, Weather: Fine, Rail Position: True

| Section | Overall | 800m | 600m | 400m | 200m |
|------------------------|--------------------------|--------------------------|--------------------------|--------------------------|--------------------------|
| Section Times | 0:55.75 [8] (0:10.32) | 0:45.43 [6] (0:10.32) | 0:35.11 [6] (0:11.01) | 0:24.10 [6] (0:11.63) | 0:12.47 [8] (0:12.47) |
| Average Speed [km/h] | 52.6 | 69.6 | 66.6 | 62.9 | 57.5 |
| Top Speed [km/h] | 69.3 | 70.7 | 69.7 | 64.1 | 61.4 |
| Avg. Dist. to Rail [m] | 2.0 | 0.6 | 2.4 | 4.2 | 3.5 |
| Avg. Stride Freq. [Hz] | 2.6 | 2.5 | 2.4 | 2.3 | 2.3 |
| Avg. Stride Length [m] | 7.0 | 7.6 | 7.7 | 7.5 | 7.1 |





Report Created: Sat 17 August 2024 12:32 GMT+10

[] Ranking at each section and finish

-:--- No data available at this section

NA No data available



Page 10/13

E

Т

| Horse/Jockey Name Putere | |
|---|--|
| Final Rank 9 | |
| Fastest Section Time (Section) 0:10.49 (800m) | |
| Top Speed [km/h] (Section) 69.3 (800m) | |
| Race State Finished | |





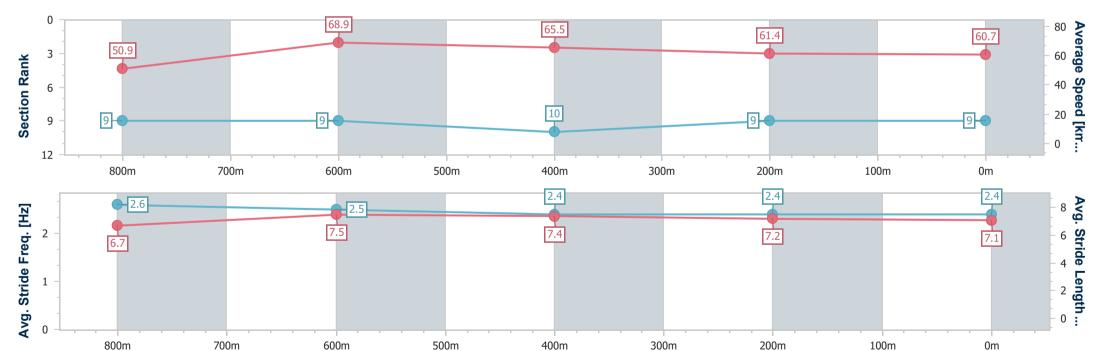
Page 11/13

TRIPLESDATA

data processed by

Track Rating: soft 5, Weather: Fine, Rail Position: True

| Section | Overall | 800m | 600m | 400m | 200m | | | | |
|------------------------|--------------------------|--------------------------|--------------------------|---------------------------|--------------------------|--|--|--|--|
| Section Times | 0:56.16 [9] (0:10.62) | 0:45.54 [9] (0:10.49) | 0:35.05 [9] (0:11.26) | 0:23.79 [10] (0:11.91) | 0:11.88 [9] (0:11.88) | | | | |
| Average Speed [km/h] | 50.9 | 68.9 | 65.5 | 61.4 | 60.7 | | | | |
| Top Speed [km/h] | 68.2 | 69.3 | 68.9 | 62.4 | 62.6 | | | | |
| Avg. Dist. to Rail [m] | 6.9 | 2.9 | 4.2 | 5.8 | 5.8 | | | | |
| Avg. Stride Freq. [Hz] | 2.6 | 2.5 | 2.4 | 2.4 | 2.4 | | | | |
| Avg. Stride Length [m] | 6.7 | 7.5 | 7.4 | 7.2 | 7.1 | | | | |



Report Created: Sat 17 August 2024 12:32 GMT+10

[] Ranking at each section and finish

-:--- No data available at this section

| Tanoshi |
|-------------------|
| 10 |
| 0:10.43 (Overall) |
| 68.6 (800m) |
| Finished |
| |



Ladbrokes Cannon Park QLD Professional Race 1: CORAL COAST CATERING RATINGS BAND 0 - 55 Handicap - 950m 17 August 2024 - 12:14



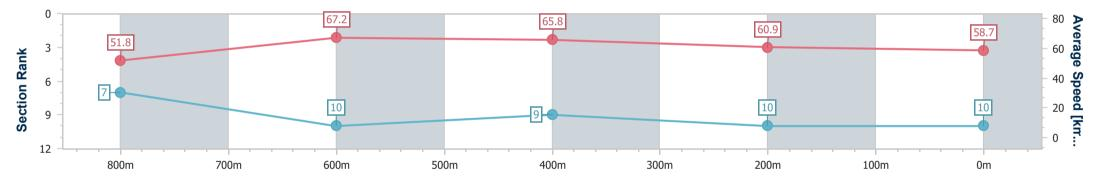
Page 12/13

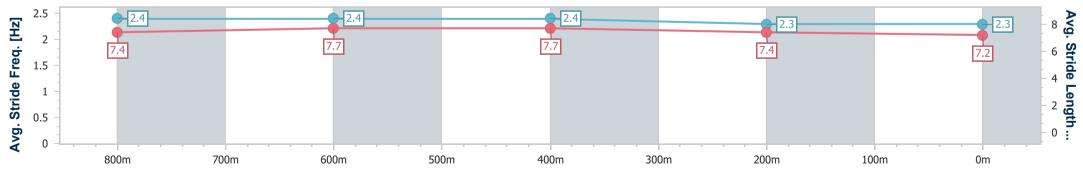
TRIPLESDATA

Track Rating: soft 5, Weather: Fine, Rail Position: True

data processed by

| Section | | Overall | 800m | 600m | 400m | 200m |
|-------------------|--------|---------------------------|--------------------------|---------------------------|--------------------------|---------------------------|
| Section Time | es | 0:56.53 [10] (0:10.43) | 0:46.10 [7] (0:10.69) | 0:35.41 [10] (0:11.16) | 0:24.25 [9] (0:12.00) | 0:12.25 [10] (0:12.25) |
| Average Speed [| km/h] | 51.8 | 67.2 | 65.8 | 60.9 | 58.7 |
| Top Speed [km | n/h] | 66.3 | 68.6 | 68.6 | 62.2 | 61.9 |
| Avg. Dist. to Rai | il [m] | 5.0 | 1.3 | 2.6 | 4.3 | 4.2 |
| Avg. Stride Freq. | . [Hz] | 2.4 | 2.4 | 2.4 | 2.3 | 2.3 |
| Avg. Stride Lengt | th [m] | 7.4 | 7.7 | 7.7 | 7.4 | 7.2 |





Report Created: Sat 17 August 2024 12:32 GMT+10

[] Ranking at each section and finish

-:--- No data available at this section

| Premium Star |
|----------------|
| 11 |
| 0:10.93 (800m) |
| 66.8 (800m) |
| Finished |
| |



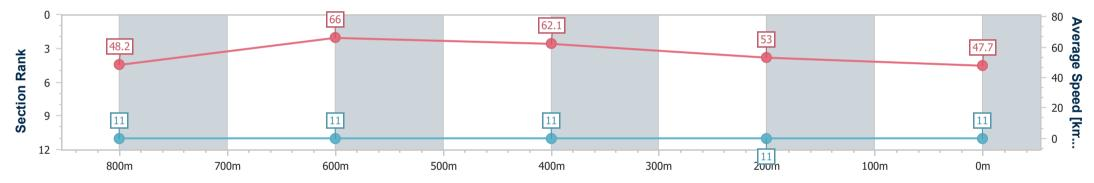


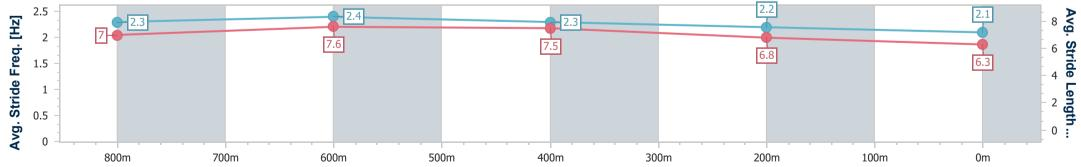
Page 13/13

data processed by

Track Rating: soft 5, Weather: Fine, Rail Position: True

| Section | Overall | 800m | 600m | 400m | 200m | | | | |
|------------------------|---------------------------|---------------------------|---------------------------|---------------------------|---------------------------|--|--|--|--|
| Section Times | 1:03.02 [11] (0:11.19) | 0:51.83 [11] (0:10.93) | 0:40.90 [11] (0:11.93) | 0:28.97 [11] (0:13.89) | 0:15.08 [11] (0:15.08) | | | | |
| Average Speed [km/h] | 48.2 | 66.0 | 62.1 | 53.0 | 47.7 | | | | |
| Top Speed [km/h] | 64.9 | 66.8 | 66.0 | 56.8 | 50.6 | | | | |
| Avg. Dist. to Rail [m] | 3.5 | 0.7 | 3.9 | 7.1 | 3.7 | | | | |
| Avg. Stride Freq. [Hz] | 2.3 | 2.4 | 2.3 | 2.2 | 2.1 | | | | |
| Avg. Stride Length [m] | 7.0 | 7.6 | 7.5 | 6.8 | 6.3 | | | | |





Report Created: Sat 17 August 2024 12:32 GMT+10

[] Ranking at each section and finish

-:--- No data available at this section