



Track Rating: Heavy 8, Weather: Fine, Rail Position: +6.5m Entire

Sectio Field		\$				Overall 1:11.21 (0:12.88)	1000m 0:58.33 (0:11.16)	800m 0:47.17 (0:11.82)	600m 0:35.35 (0:11.45)	400m 0:23.90 (0:11.53)	200m 0:12.37 (0:12.37)		Last 600m 0:35.35	
Rank	TAE	Horse/Jockey	Barrier	Top Speed [km/h]	Fastest Section							Margin		Distance Travelled [m]
1	1	SCRUB CHAIN	4	65.7	0:11.20	1:11.21 [1]	0:57.95 [5]	0:46.66 [5]	0:34.90 [5]	0:23.70 [4]	0:12.37 [1]	1:11.21	0:34.90	
		Justin Huxtable		Overall	600m	(0:13.26)	(0:11.29)	(0:11.76)	(0:11.20)	(0:11.33)	(0:12.37)			
2	5	LITTLE PINKER	1	65.0	0:11.27	1:11.73 [2]	0:58.64 [3]	0:47.33 [3]	0:35.65 [2]	0:24.38 [3]	0:12.77 [2]	3.03L	0:35.65	-2
		Justin Stanley		1000m	600m	(0:13.09)	(0:11.31)	(0:11.68)	(0:11.27)	(0:11.61)	(0:12.77)			
3	3	GOTTA HERO	3	66.2	0:11.16	1:12.05 [3]	0:59.17 [1]	0:48.01 [1]	0:36.19 [1]	0:24.74 [1]	0:13.08 [3]	4.93L	0:36.19	+2
		Jackson Murphy		1000m	1000m	(0:12.88)	(0:11.16)	(0:11.82)	(0:11.45)	(0:11.66)	(0:13.08)			
4	2	SUPEEDO GONZALES	2	65.3	0:11.33	1:12.10 [4]	0:58.75 [7]	0:47.42 [6]	0:35.65 [6]	0:24.32 [6]	0:12.65 [5]	5.24L	0:35.65	+2
		Sean Cormack		1000m	1000m	(0:13.35)	(0:11.33)	(0:11.77)	(0:11.33)	(0:11.67)	(0:12.65)			
5	7	BETTER THAN WORDS	5	64.6	0:11.39	1:12.21 [5]	0:58.84 [8]	0:47.41 [8]	0:35.60 [8]	0:24.21 [8]	0:12.47 [7]	5.87L	0:35.60	+2
		Zac Sprie		1000m	600m	(0:13.37)	(0:11.43)	(0:11.81)	(0:11.39)	(0:11.74)	(0:12.47)			
6	8	CATMISS	6	66.1	0:11.22	1:12.50 [6]	0:59.49 [2]	0:48.11 [2]	0:36.38 [3]	0:25.16 [2]	0:13.31 [4]	7.58L	0:36.38	+2
		Les Tilley		1000m	600m	(0:13.01)	(0:11.38)	(0:11.73)	(0:11.22)	(0:11.85)	(0:13.31)			
7	6	RUN FREDA RUN	9	65.3	0:11.34	1:12.58 [7]	0:59.25 [6]	0:47.78 [7]	0:35.98 [7]	0:24.64 [7]	0:12.98 [6]	8.03L	0:35.98	+9
		Chris Whiteley		800m	600m	(0:13.33)	(0:11.47)	(0:11.80)	(0:11.34)	(0:11.66)	(0:12.98)			
8	4	OFFANGO	7	64.8	0:11.31	1:15.83 [8]	1:02.73 [4]	0:51.42 [4]	0:39.61 [4]	0:28.10 [5]	0:15.92 [8]	27.13L	0:39.61	+6
		Ryan Wiggins		1000m	1000m	(0:13.10)	(0:11.31)	(0:11.81)	(0:11.51)	(0:12.18)	(0:15.92)			

Scratched: Ranrahrah (#9)

Report Created: Thu 15 August 2024 13:56 GMT+1 (Note: Timing is based on position data)

- [] Ranking at each section and finish
- -:--.-- No data available at this section

NA No data available

SCN Saddle cloth number

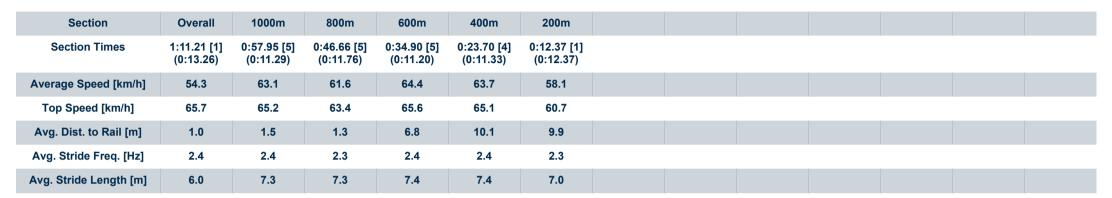
DNF Did not finish

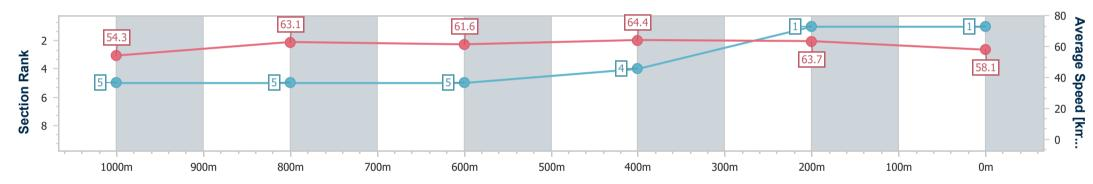
DNT Did not track

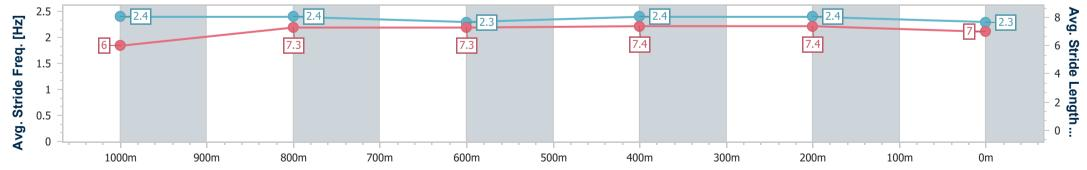


Page 1/9

Horse/Jockey Name	Scrub Chain		
Final Rank	1		Rockhampton QLD Professional
Fastest Section Time (Section)	0:11.20 (600m)	Ú	Race 1: GREAT NORTHERN QTIS Three-Year-Old Maiden Handicap - 1200m
Top Speed [km/h] (Section)	65.7 (Overall)	RACING	15 August 2024 - 13:26
Race State	Finished	QUEENSLAND	Track Rating: Heavy 8, Weather: Fine, Rail Position: +6.5m Entire







Report Created: Thu 15 August 2024 13:56 GMT+10

[] Ranking at each section and finish

-:--- No data available at this section

NA No data available



Page 2/9

Callaghan Park

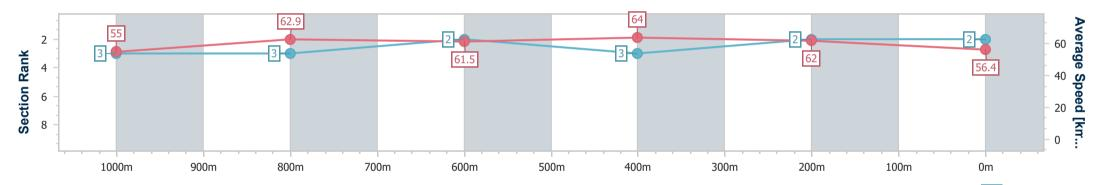
	Horse/Jockey Name	Little Pinker
	Final Rank	2
	Fastest Section Time (Section)	0:11.27 (600m)
	Top Speed [km/h] (Section)	65.0 (1000m)
	Race State	Finished

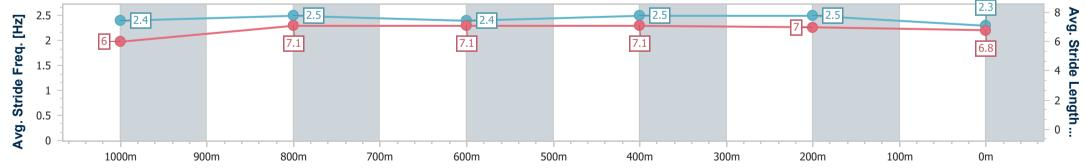




Track Rating: Heavy 8, Weather: Fine, Rail Position: +6.5m Entire

Section	Overall	1000m	800m	600m	400m	200m				
Section Times	1:11.73 [2] (0:13.09)	0:58.64 [3] (0:11.31)	0:47.33 [3] (0:11.68)	0:35.65 [2] (0:11.27)	0:24.38 [3] (0:11.61)	0:12.77 [2] (0:12.77)				
Average Speed [km/h]	55.0	62.9	61.5	64.0	62.0	56.4				
Top Speed [km/h]	64.7	65.0	63.6	64.9	64.0	60.0				
Avg. Dist. to Rail [m]	3.1	1.7	1.1	4.5	8.1	8.7				
Avg. Stride Freq. [Hz]	2.4	2.5	2.4	2.5	2.5	2.3				
Avg. Stride Length [m]	6.0	7.1	7.1	7.1	7.0	6.8				





Report Created: Thu 15 August 2024 13:56 GMT+10

[] Ranking at each section and finish

-:--- No data available at this section

NA No data available



Page 3/9

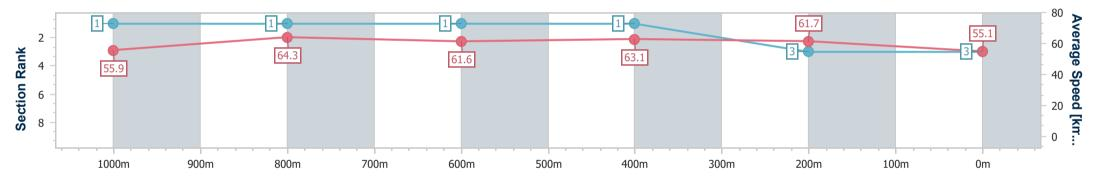
Horse/Jock
Final Rank
Fastest Sec
Top Speed
Race State

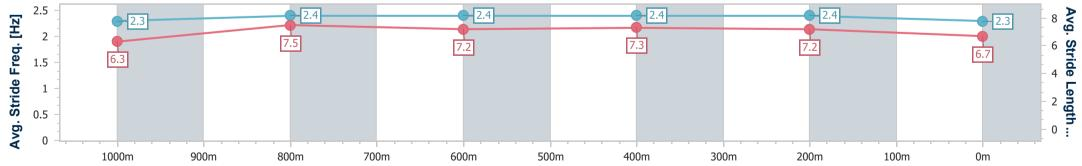
orse/Jockey Name	Gotta Hero	
inal Rank	3	
astest Section Time (Section)	0:11.16 (1000m)	Ũ
op Speed [km/h] (Section)	66.2 (1000m)	RACING
ace State	Finished	QUEENSLAND



Track Rating: Heavy 8, Weather: Fine, Rail Position: +6.5m Entire

Section	Overall	1000m	800m	600m	400m	200m				
Section Times	1:12.05 [3] (0:12.88)	0:59.17 [1] (0:11.16)	0:48.01 [1] (0:11.82)	0:36.19 [1] (0:11.45)	0:24.74 [1] (0:11.66)	0:13.08 [3] (0:13.08)				
Average Speed [km/h]	55.9	64.3	61.6	63.1	61.7	55.1				
Top Speed [km/h]	65.9	66.2	63.3	64.7	63.1	58.8				
Avg. Dist. to Rail [m]	1.0	0.7	1.4	3.9	6.7	7.2				
Avg. Stride Freq. [Hz]	2.3	2.4	2.4	2.4	2.4	2.3				
Avg. Stride Length [m]	6.3	7.5	7.2	7.3	7.2	6.7				





Report Created: Thu 15 August 2024 13:56 GMT+10

[] Ranking at each section and finish

-:--- No data available at this section

NA No data available



Page 4/9

Horse/Jockey Name	Supeedo Gonzales	
Final Rank	4	\sim
Fastest Section Time (Section)	0:11.33 (1000m)	U U
Top Speed [km/h] (Section)	65.3 (1000m)	RACING
Race State	Finished	QUEENSLAND



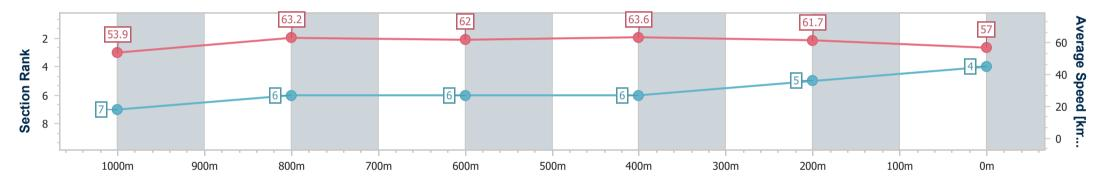
Page 5/9

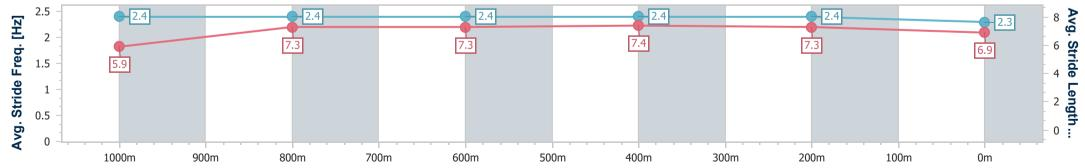
TRIPLESDATA

Track Rating: Heavy 8, Weather: Fine, Rail Position: +6.5m Entire

data processed by

Section	Overall	1000m	800m	600m	400m	200m				
Section Times	1:12.10 [4] (0:13.35)	0:58.75 [7] (0:11.33)	0:47.42 [6] (0:11.77)	0:35.65 [6] (0:11.33)	0:24.32 [6] (0:11.67)	0:12.65 [5] (0:12.65)				
Average Speed [km/h]	53.9	63.2	62.0	63.6	61.7	57.0				
Top Speed [km/h]	64.9	65.3	62.9	65.0	63.4	59.9				
Avg. Dist. to Rail [m]	1.7	0.9	1.6	5.4	8.5	8.5				
Avg. Stride Freq. [Hz]	2.4	2.4	2.4	2.4	2.4	2.3				
Avg. Stride Length [m]	5.9	7.3	7.3	7.4	7.3	6.9				





Report Created: Thu 15 August 2024 13:56 GMT+10

[] Ranking at each section and finish

-:--- No data available at this section

NA No data available

Horse/Jockey Name	Better Than Words		
Final Rank	5		
Fastest Section Time (Section)	0:11.39 (600m)	Ú	Race
Top Speed [km/h] (Section)	64.6 (1000m)	RACING	
Race State	Finished	QUEENSLAND	Track R



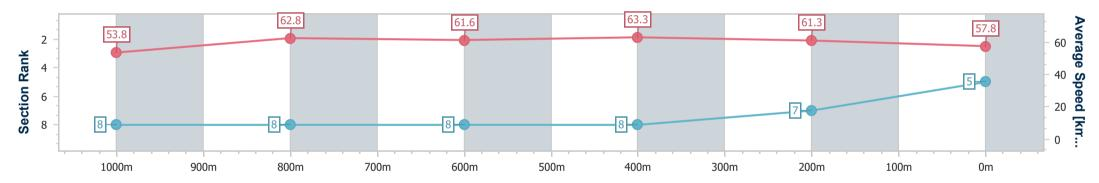
Page 6/9

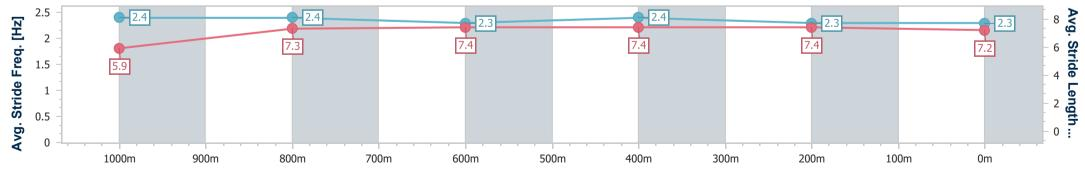
TRIPLESDATA

Track Rating: Heavy 8, Weather: Fine, Rail Position: +6.5m Entire

data processed by

Section	Overall	1000m	800m	600m	400m	200m				
Section Times	1:12.21 [5] (0:13.37)	0:58.84 [8] (0:11.43)	0:47.41 [8] (0:11.81)	0:35.60 [8] (0:11.39)	0:24.21 [8] (0:11.74)	0:12.47 [7] (0:12.47)				
Average Speed [km/h]	53.8	62.8	61.6	63.3	61.3	57.8				
Top Speed [km/h]	64.1	64.6	62.7	64.5	63.8	59.3				
Avg. Dist. to Rail [m]	0.6	0.6	1.4	5.9	8.8	10.6				
Avg. Stride Freq. [Hz]	2.4	2.4	2.3	2.4	2.3	2.3				
Avg. Stride Length [m]	5.9	7.3	7.4	7.4	7.4	7.2				





Report Created: Thu 15 August 2024 13:56 GMT+10

[] Ranking at each section and finish

-:--- No data available at this section

NA No data available

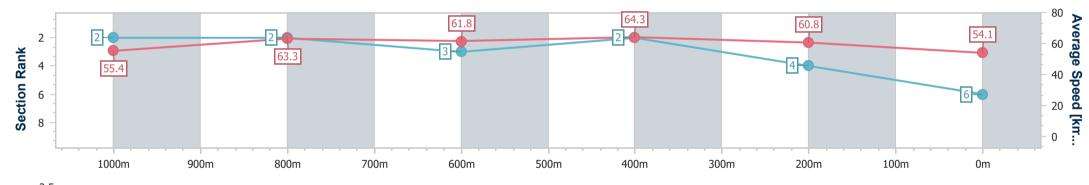
Horse/Jockey Name	Catmiss		
Final Rank	6		Rockhampton QLD Professional
Fastest Section Time (Section)	0:11.22 (600m)	U U	Race 1: GREAT NORTHERN QTIS Three-Year-Old Maiden Handicap - 1200m
Top Speed [km/h] (Section)	66.1 (1000m)	RACING	15 August 2024 - 13:26
Race State	Finished	QUEENSLAND	Track Rating: Heavy 8, Weather: Fine, Rail Position: +6.5m Entire

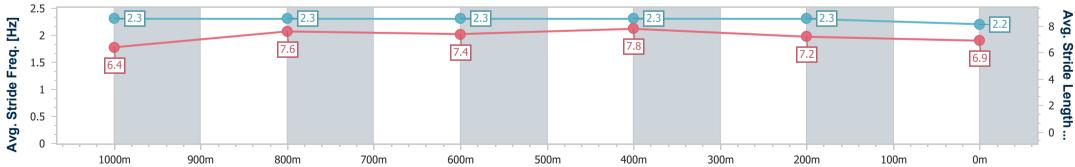


Page 7/9

data processed by

Section	Overall	1000m	800m	600m	400m	200m			
Section Times	1:12.50 [6] (0:13.01)	0:59.49 [2] (0:11.38)	0:48.11 [2] (0:11.73)	0:36.38 [3] (0:11.22)	0:25.16 [2] (0:11.85)	0:13.31 [4] (0:13.31)			
Average Speed [km/h]	55.4	63.3	61.8	64.3	60.8	54.1			
Top Speed [km/h]	65.9	66.1	63.2	65.2	64.2	57.2			
Avg. Dist. to Rail [m]	1.7	0.5	1.0	5.4	8.9	9.3			
Avg. Stride Freq. [Hz]	2.3	2.3	2.3	2.3	2.3	2.2			
Avg. Stride Length [m]	6.4	7.6	7.4	7.8	7.2	6.9			





Report Created: Thu 15 August 2024 13:56 GMT+10

Ranking at each section and finish 11

No data available at this section -0----

NA No data available

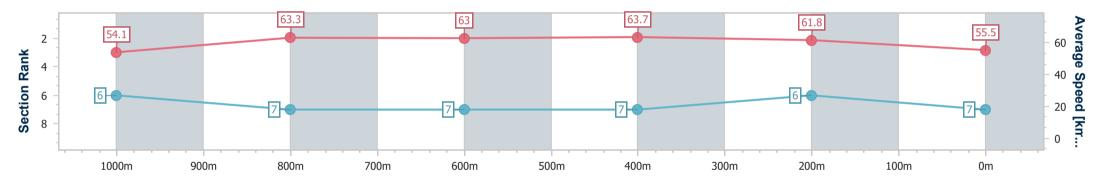
L

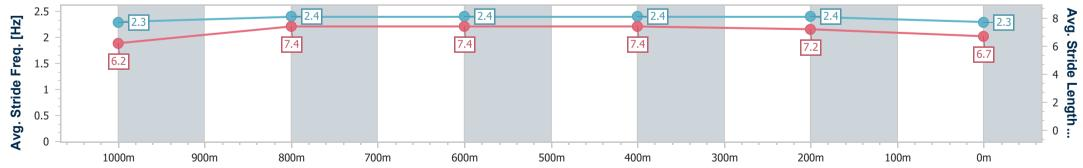
Horse/Jockey Name	Run Freda Run	
Final Rank	7	
Fastest Section Time (Section)	0:11.34 (600m)	Ũ
Top Speed [km/h] (Section)	65.3 (800m)	RACING
Race State	Finished	QUEENSLAND



Track Rating: Heavy 8, Weather: Fine, Rail Position: +6.5m Entire

Section	Overall	1000m	800m	600m	400m	200m				
Section Times	1:12.58 [7] (0:13.33)	0:59.25 [6] (0:11.47)	0:47.78 [7] (0:11.80)	0:35.98 [7] (0:11.34)	0:24.64 [7] (0:11.66)	0:12.98 [6] (0:12.98)				
Average Speed [km/h]	54.1	63.3	63.0	63.7	61.8	55.5				
Top Speed [km/h]	63.4	64.6	65.3	65.0	63.9	59.2				
Avg. Dist. to Rail [m]	3.7	1.6	4.1	8.1	10.5	10.8				
Avg. Stride Freq. [Hz]	2.3	2.4	2.4	2.4	2.4	2.3				
Avg. Stride Length [m]	6.2	7.4	7.4	7.4	7.2	6.7				





Report Created: Thu 15 August 2024 13:56 GMT+10

[] Ranking at each section and finish

-:--- No data available at this section

NA No data available



Page 8/9

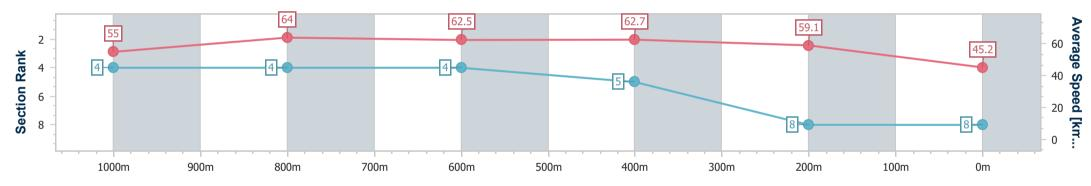
1	

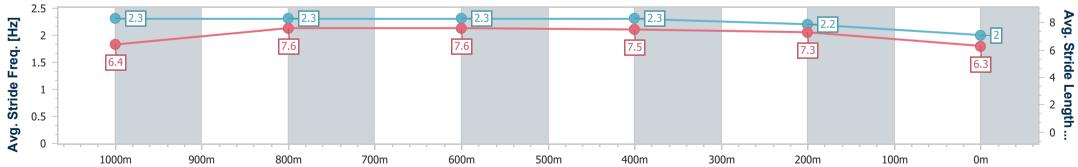
Horse/Jockey Name	Offango	
Final Rank	8	\sim
Fastest Section Time (Section)	0:11.31 (1000m)	Ũ
Top Speed [km/h] (Section)	64.8 (1000m)	RACING
Race State	Finished	QUEENSLAND



Track Rating: Heavy 8, Weather: Fine, Rail Position: +6.5m Entire

Section	Overall	1000m	800m	600m	400m	200m				
Section Times	1:15.83 [8] (0:13.10)	1:02.73 [4] (0:11.31)	0:51.42 [4] (0:11.81)	0:39.61 [4] (0:11.51)	0:28.10 [5] (0:12.18)	0:15.92 [8] (0:15.92)				
Average Speed [km/h]	55.0	64.0	62.5	62.7	59.1	45.2				
Top Speed [km/h]	64.8	64.8	63.2	63.5	61.7	53.9				
Avg. Dist. to Rail [m]	2.6	1.1	2.8	7.7	10.7	11.4				
Avg. Stride Freq. [Hz]	2.3	2.3	2.3	2.3	2.2	2.0				
Avg. Stride Length [m]	6.4	7.6	7.6	7.5	7.3	6.3				





Report Created: Thu 15 August 2024 13:56 GMT+10

[] Ranking at each section and finish

-:--- No data available at this section

NA No data available



Page 9/9