

# Race 1: DRIFTWOOD SOCIAL BENCHMARK 55 Handicap - 1050m



03 August 2024 - 12:45

Track Rating: Synthetic, Weather: Fine, Rail Position: True

Section Field Times			Overall 1:00.29 (0:04.84)	1000m 0:55.45 (0:11.17)	800m 0:44.28 (0:10.87)	600m 0:33.41 (0:10.83)	400m 0:22.58 (0:11.04)	200m 0:11.54 (0:11.54)		Last 600m 0:33.41				
Rank	TAE	B Horse/Jockey	Barrier	Top Speed [km/h]	Fastest Section							Margin		Distance Travelled [m]
1	1	COSMIC SERENADE	11	69.0	0:04.84	1:00.29 [1]	0:55.45 [1]	0:44.28 [1]	0:33.37 [2]	0:22.58 [1]	0:11.54 [1]	1:00.29	0:33.37	
		Corey Sutherland		600m	Overall	(0:04.84)	(0:11.17)	(0:10.91)	(0:10.79)	(0:11.04)	(0:11.54)			
2	12	LES GIRLS	3	69.0	0:04.93	1:00.54 [2]	0:55.61 [2]	0:44.48 [2]	0:33.66 [1]	0:22.70 [2]	0:11.47 [2]	1.3L	0:33.66	-1
		Micheal Hellyer		600m	Overall	(0:04.93)	(0:11.13)	(0:10.82)	(0:10.96)	(0:11.23)	(0:11.47)			
3	9	DOYLE	1	68.2	0:05.15	1:00.90 [3]	0:55.75 [7]	0:44.54 [5]	0:33.70 [4]	0:22.78 [4]	0:11.70 [3]	3.3L	0:33.70	-6
		Casey Waddell		600m	Overall	(0:05.15)	(0:11.21)	(0:10.84)	(0:10.92)	(0:11.08)	(0:11.70)			
4	11	MARLEEDOONE	2	67.3	0:05.00	1:00.91 [4]	0:55.91 [3]	0:44.50 [6]	0:33.34 [8]	0:22.28 [8]	0:11.40 [5]	3.4L	0:33.34	+0
		Girish Goomany		800m	Overall	(0:05.00)	(0:11.41)	(0:11.16)	(0:11.06)	(0:10.88)	(0:11.40)			
5	2	EMMY REGINA	6	67.9	0:05.00	1:01.02 [5]	0:56.02 [4]	0:44.82 [3]	0:33.74 [6]	0:22.72 [5]	0:11.47 [6]	3.9L	0:33.74	+0
		Dan McGillivray		600m	Overall	(0:05.00)	(0:11.20)	(0:11.08)	(0:11.02)	(0:11.25)	(0:11.47)			
6	6	ROMAN HUSSLER	8	68.0	0:05.34	1:01.06 [6]	0:55.72 [11]	0:44.20 [11]	0:33.24 [10]	0:22.20 [11]	0:11.09 [11]	4.1L	0:33.24	+5
		Paul Hammersley		600m	Overall	(0:05.34)	(0:11.52)	(0:10.96)	(0:11.04)	(0:11.11)	(0:11.09)			
7	13	CASH ARTIST	5	67.7	0:05.23	1:01.12 [7]	0:55.89 [10]	0:44.26 [10]	0:33.22 [11]	0:22.28 [10]	0:11.31 [9]	4.4L	0:33.22	-5
		Yvette Lewis		400m	Overall	(0:05.23)	(0:11.63)	(0:11.04)	(0:10.94)	(0:10.97)	(0:11.31)			
8	3	DEE STORMED	7	68.2	0:05.18	1:01.20 [8]	0:56.02 [9]	0:44.72 [8]	0:33.81 [7]	0:22.76 [7]	0:11.46 [8]	4.8L	0:33.81	-2
		Fiona Sandkuhl		600m	Overall	(0:05.18)	(0:11.30)	(0:10.91)	(0:11.05)	(0:11.30)	(0:11.46)			
9	8	GUS THE BUS	12	68.7	0:05.01	1:01.22 [9]	0:56.21 [5]	0:45.01 [4]	0:34.22 [3]	0:23.13 [3]	0:11.82 [4]	4.9L	0:34.22	+2
		Shania Willis		800m	Overall	(0:05.01)	(0:11.20)	(0:10.79)	(0:11.09)	(0:11.31)	(0:11.82)			
10	5	DUSKY DANCER	9	68.6	0:05.07	1:01.37 [10]	0:56.30 [6]	0:44.96 [7]	0:34.11 [5]	0:23.06 [6]	0:11.77 [7]	5.7L	0:34.11	+6
		Amy Graham		600m	Overall	(0:05.07)	(0:11.34)	(0:10.85)	(0:11.05)	(0:11.29)	(0:11.77)			

Scratched: Dominance (#4), Bull Dimple Rum (#7)

Report Created: Sat 3 August 2024 13:38 GMT+10 (Note: Timing is based on position data)

[] Ranking at each section and finish .:-..- No data available at this section

NA No data available

SCN Saddle cloth number
DNF Did not finish

DNT Did not track



Page 1/13



Race 1: DRIFTWOOD SOCIAL BENCHMARK 55 Handicap - 1050m



03 August 2024 - 12:45

Track Rating: Synthetic, Weather: Fine, Rail Position: True

Section Field Times				Overall 1:00.29 (0:04.84)	1000m 0:55.45 (0:11.17)	800m 0:44.28 (0:10.87)	600m 0:33.41 (0:10.83)	400m 0:22.58 (0:11.04)	200m 0:11.54 (0:11.54)		Last 600m 0:33.41		
Rank TA	AB Horse/Jockey	Barrier	Top Speed [km/h]	Fastest Section							Margin		Distance Travelled [m]
11 1	O GOING TO THE SUN	4	67.8	0:05.16	1:01.53 [11]	0:56.37 [8]	0:44.81 [9]	0:33.84 [9]	0:22.79 [9]	0:11.56 [10]	6.5L	0:33.84	+2
	Noriyuki Masuda		600m	Overall	(0:05.16)	(0:11.56)	(0:10.97)	(0:11.05)	(0:11.23)	(0:11.56)			

Scratched: Dominance (#4), Bull Dimple Rum (#7)

Report Created: Sat 3 August 2024 13:38 GMT+10 (Note: Timing is based on position data)

[] Ranking at each section and finish .:-..- No data available at this section

No data available

NA

DNF DNT

SCN Saddle cloth number
DNF Did not finish
DNT Did not track





Horse/Jockey Name	Cosmic Serenade
Final Rank	1
Fastest Section Time (Section)	0:04.84 (Overall)
Top Speed [km/h] (Section)	69.0 (600m)
Race State	Finished

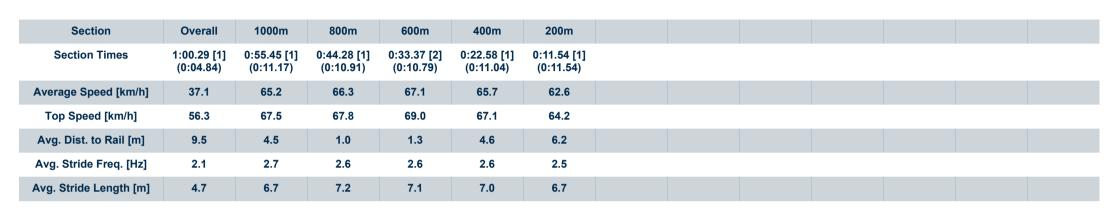


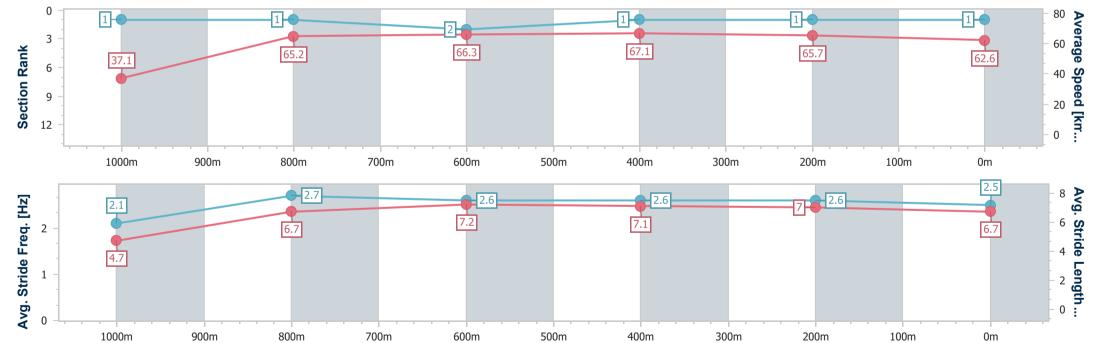
Race 1: DRIFTWOOD SOCIAL BENCHMARK 55 Handicap - 1050m



03 August 2024 - 12:45

Track Rating: Synthetic, Weather: Fine, Rail Position: True





Report Created: Sat 3 August 2024 13:38 GMT+10

[] Ranking at each section and finish

-:--- No data available at this section

NA No data available



Page 3/13



Horse/Jockey Name	Les Girls
Final Rank	2
Fastest Section Time (Section)	0:04.93 (Overall)
Top Speed [km/h] (Section)	69.0 (600m)
Race State	Finished

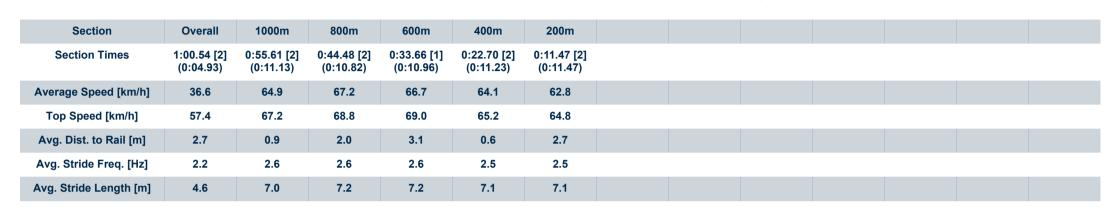


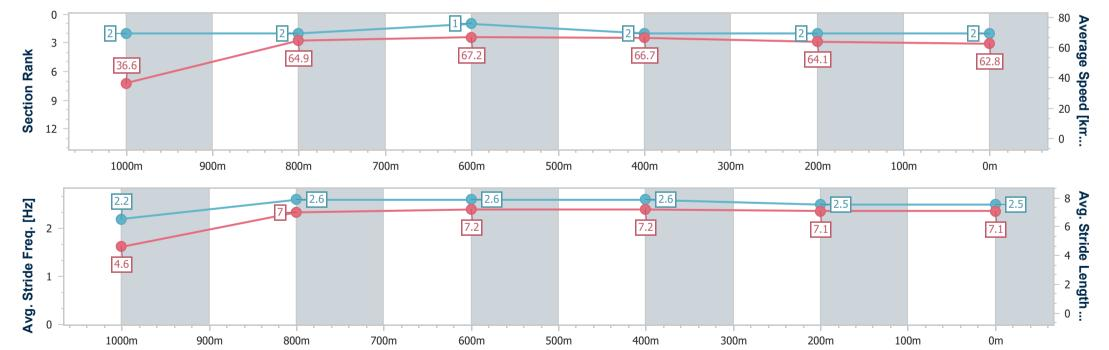
Race 1: DRIFTWOOD SOCIAL BENCHMARK 55 Handicap - 1050m



03 August 2024 - 12:45

Track Rating: Synthetic, Weather: Fine, Rail Position: True





Report Created: Sat 3 August 2024 13:38 GMT+10

[] Ranking at each section and finish

-:--.- No data available at this section

NA No data available



Page 4/13



Horse/Jockey Name	Doyle
Final Rank	3
Fastest Section Time (Section)	0:05.15 (Overall)
Top Speed [km/h] (Section)	68.2 (600m)
Race State	Finished

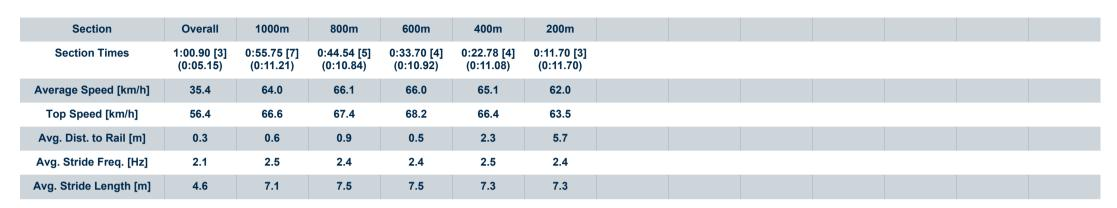


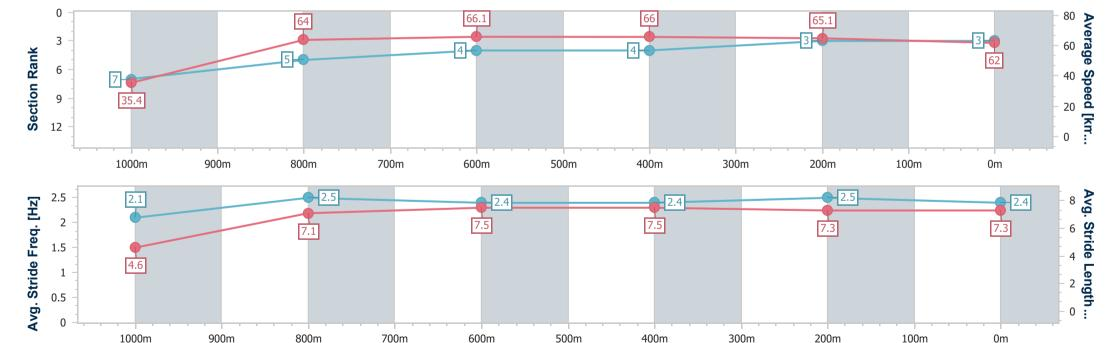
Race 1: DRIFTWOOD SOCIAL BENCHMARK 55 Handicap - 1050m



03 August 2024 - 12:45

Track Rating: Synthetic, Weather: Fine, Rail Position: True





Report Created: Sat 3 August 2024 13:38 GMT+10

[] Ranking at each section and finish

-:---- No data available at this section

NA No data available



Page 5/13



Horse/Jockey Name	Marleedoone
Final Rank	4
Fastest Section Time (Section)	0:05.00 (Overall)
Top Speed [km/h] (Section)	67.3 (800m)
Race State	Finished



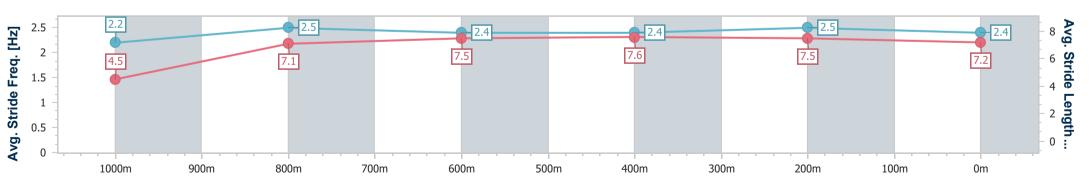
Race 1: DRIFTWOOD SOCIAL BENCHMARK 55 Handicap - 1050m



03 August 2024 - 12:45

Track Rating: Synthetic, Weather: Fine, Rail Position: True





Report Created: Sat 3 August 2024 13:38 GMT+10

[] Ranking at each section and finish

-:--.- No data available at this section





Horse/Jockey Name	Emmy Regina
Final Rank	5
Fastest Section Time (Section)	0:05.00 (Overall)
Top Speed [km/h] (Section)	67.9 (600m)
Race State	Finished

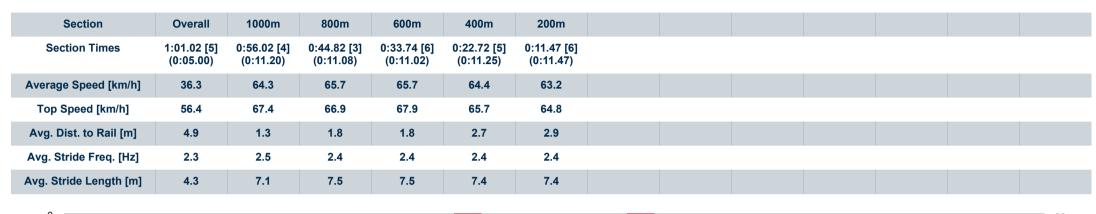


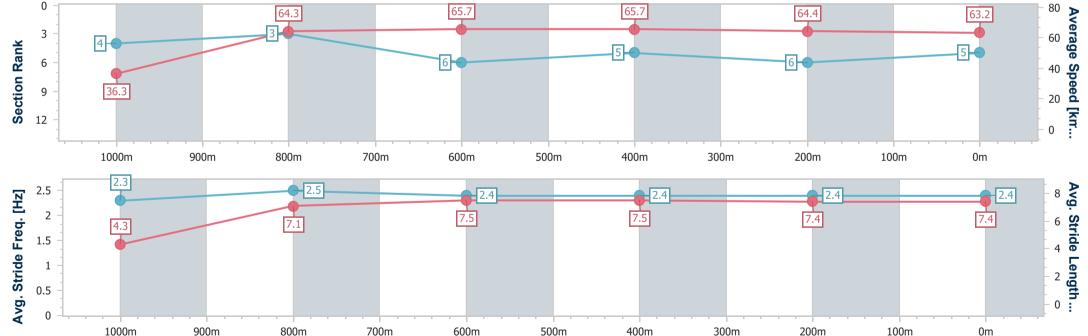
Race 1: DRIFTWOOD SOCIAL BENCHMARK 55 Handicap - 1050m



03 August 2024 - 12:45

Track Rating: Synthetic, Weather: Fine, Rail Position: True





Report Created: Sat 3 August 2024 13:38 GMT+10

[] Ranking at each section and finish

-:--.- No data available at this section NA No data available





Horse/Jockey Name	Roman Hussler
Final Rank	6
Fastest Section Time (Section)	0:05.34 (Overall)
Top Speed [km/h] (Section)	68.0 (600m)
Race State	Finished

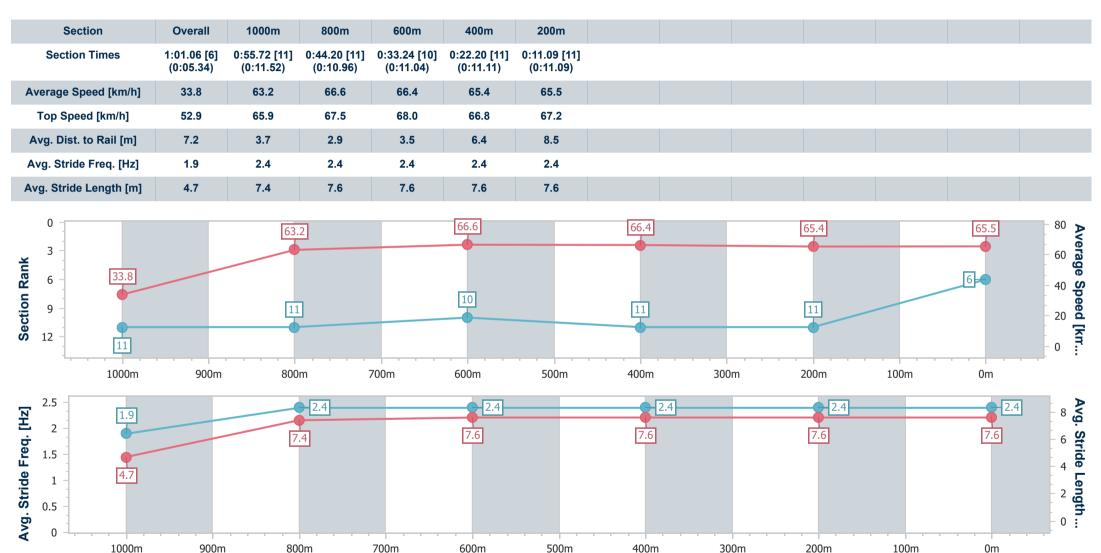


Race 1: DRIFTWOOD SOCIAL BENCHMARK 55 Handicap - 1050m



03 August 2024 - 12:45

Track Rating: Synthetic, Weather: Fine, Rail Position: True



Report Created: Sat 3 August 2024 13:38 GMT+10

[] Ranking at each section and finish

-:--- No data available at this section





Horse/Jockey Name	Cash Artist
Final Rank	7
Fastest Section Time (Section)	0:05.23 (Overall)
Top Speed [km/h] (Section)	67.7 (400m)
Race State	Finished

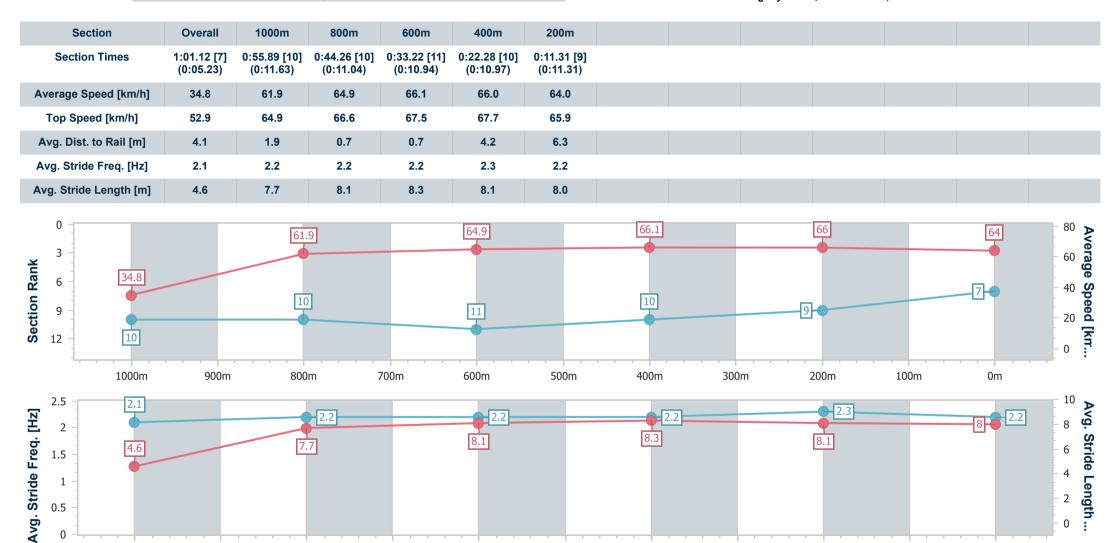


Race 1: DRIFTWOOD SOCIAL BENCHMARK 55 Handicap -1050m



03 August 2024 - 12:45

Track Rating: Synthetic, Weather: Fine, Rail Position: True



500m

400m

300m

200m

Report Created: Sat 3 August 2024 13:38 GMT+10

900m

800m

700m

600m

[] Ranking at each section and finish

No data available at this section -:----

1000m

NA No data available

0



0m

100m



Horse/Jockey Name	Dee Stormed
Final Rank	8
Fastest Section Time (Section)	0:05.18 (Overall)
Top Speed [km/h] (Section)	68.2 (600m)
Race State	Finished

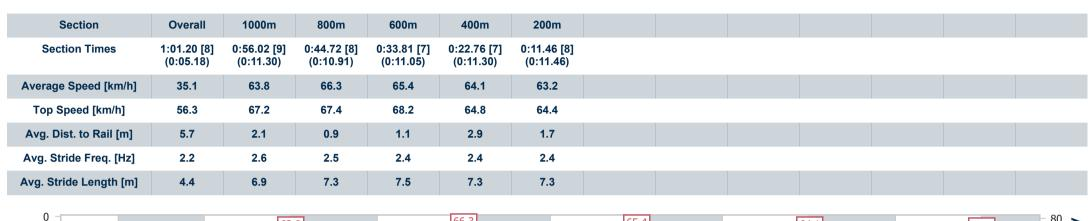


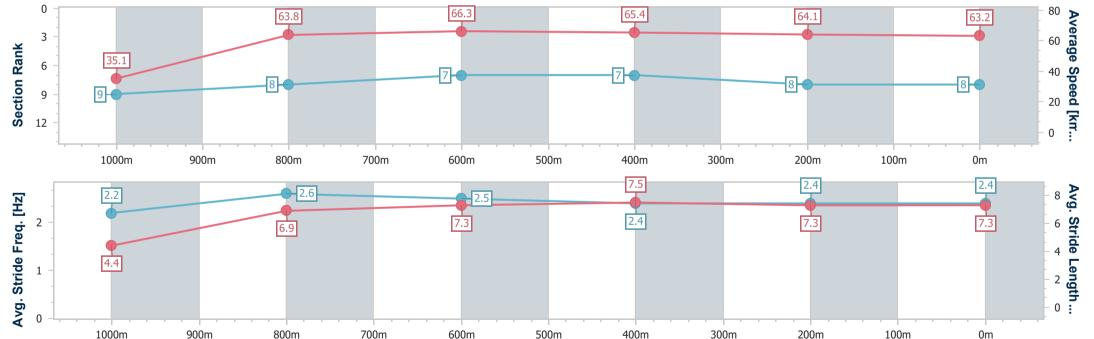
Race 1: DRIFTWOOD SOCIAL BENCHMARK 55 Handicap - 1050m



03 August 2024 - 12:45

Track Rating: Synthetic, Weather: Fine, Rail Position: True





Report Created: Sat 3 August 2024 13:38 GMT+10

[] Ranking at each section and finish

-:--- No data available at this section

NA No data available



Page 10/13



Horse/Jockey Name	Gus The Bus
Final Rank	9
Fastest Section Time (Section)	0:05.01 (Overall)
Top Speed [km/h] (Section)	68.7 (800m)
Race State	Finished

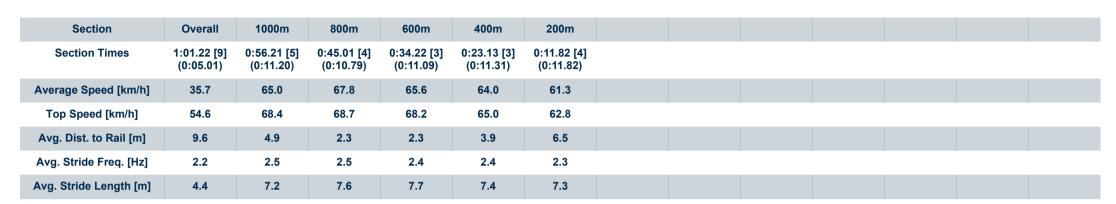


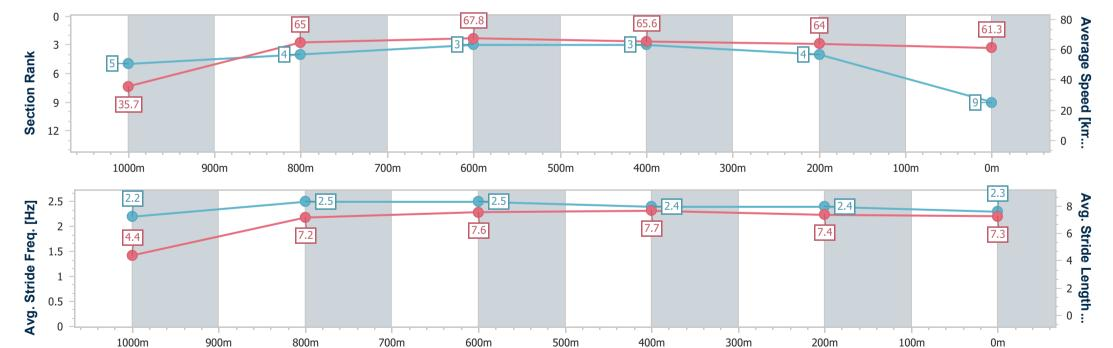
Race 1: DRIFTWOOD SOCIAL BENCHMARK 55 Handicap - 1050m



03 August 2024 - 12:45

Track Rating: Synthetic, Weather: Fine, Rail Position: True





Report Created: Sat 3 August 2024 13:38 GMT+10

[] Ranking at each section and finish

-:--- No data available at this section

NA No data available



Page 11/13



Horse/Jockey Name	Dusky Dancer
Final Rank	10
Fastest Section Time (Section)	0:05.07 (Overall)
Top Speed [km/h] (Section)	68.6 (600m)
Race State	Finished



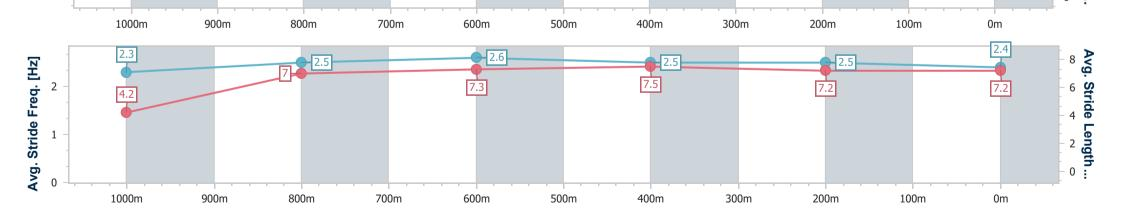
Race 1: DRIFTWOOD SOCIAL BENCHMARK 55 Handicap - 1050m



03 August 2024 - 12:45

Track Rating: Synthetic, Weather: Fine, Rail Position: True





Report Created: Sat 3 August 2024 13:38 GMT+10

[] Ranking at each section and finish

-:--- No data available at this section





Horse/Jockey Name	Going To The Sun
Final Rank	11
Fastest Section Time (Section)	0:05.16 (Overall)
Top Speed [km/h] (Section)	67.8 (600m)
Race State	Finished

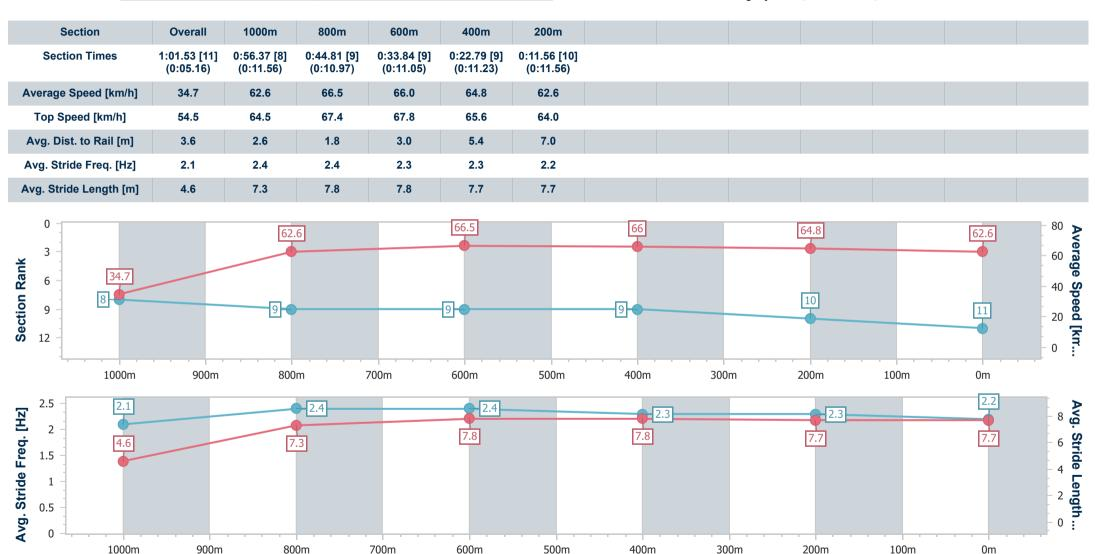


Race 1: DRIFTWOOD SOCIAL BENCHMARK 55 Handicap - 1050m



03 August 2024 - 12:45

Track Rating: Synthetic, Weather: Fine, Rail Position: True



Report Created: Sat 3 August 2024 13:38 GMT+10

[] Ranking at each section and finish

-:--- No data available at this section





# Race 2: TRAVEL + LEISURE BENCHMARK 55 Handicap - 1540m



03 August 2024 - 13:19

Track Rating: Synthetic, Weather: Fine, Rail Position: True

Ramin   Rami	Sectio Field 1						Overall 1:33.26 (0:09.96)	1400m 1:23.30 (0:11.60)	1200m 1:11.70 (0:12.03)	1000m 0:59.67 (0:12.47)	800m 0:47.20 (0:11.95)	600m 0:35.25 (0:11.47)	400m 0:23.78 (0:11.74)	Last 600m 0:35.25	
Paul Hammersley	Rank	TAB	Horse/Jockey	Barrier											
2 7 PAULI 9 65.2 0:10.37 1:33.43 [2] 1:23.06 [6] 1:11.21 [6] 0:59.24 [6] 0:46.65 [6] 0:34.66 [6] 0:23.26 [6] 0:34.66 +9 0.00	1	1	GREGARIOUS	5	66.0	0:09.96	1:33.26 [1]	1:23.30 [1]	1:11.69 [2]	0:59.67 [1]	0:47.20 [1]	0:35.25 [1]	0:23.78 [1]	0:35.25	
Dan McGillivray  600m  Overall  (0:10.37)  (0:11.85)  (0:11.97)  (0:12.59)  (0:11.99)  (0:11.90)  (0:11.40)  (0:11.64)  (0:11.64)  3 4 BIRMINGHAM  6 65.9 0:10.00 1:33.53 [3] 1:23.53 [3] 1:11.97 [1] 0:59.81 [2] 0:47.24 [2] 0:35.25 [2] 0:23.77 [2] 0:35.25 +3  Noriyuki Masuda  1400m  Overall  (0:10.00)  (0:10.00)  (0:11.56)  (0:12.16)  (0:12.57)  (0:11.99)  (0:11.99)  (0:11.48)  (0:11.66)  10:23.47 [5] 0:35.05 +0  Yvette Lewis  1400m  Overall  (0:10.23)  (0:10.23)  (0:11.76)  (0:12.04)  (0:12.54)  (0:11.94)  (0:11.94)  (0:11.58)  (0:11.59)  10:35.05 [4] 0:23.47 [5] 0:35.05 [4]  (0:11.59)  5 5 MISSAYTER  7 64.9 0:09.99 1:33.70 [5] 1:23.71 [2] 1:11.87 [4] 0:59.73 [4] 0:47.24 [3] 0:35.33 [3] 0:23.87 [3] 0:35.33 +6  Micheal Hellyer  600m  Overall  (0:09.99)  (0:11.84)  (0:11.87)  (0:12.04)  (0:12.49)  (0:11.91)  (0:11.91)  (0:11.48)  (0:11.66)  (0:11.66)  (0:11.69)  (0:11.69)  (0:11.69)  (0:11.69)  (0:11.69)  (0:11.69)  (0:11.69)  (0:11.60			Paul Hammersley		Overall	Overall	(0:09.96)	(0:11.61)	(0:12.02)	(0:12.47)	(0:11.95)	(0:11.47)	(0:11.74)		
3         4         BIRMINGHAM         6         65.9         0:10.00         1:33.53 [3]         1:23.53 [3]         1:11.97 [1]         0:59.81 [2]         0:47.24 [2]         0:23.77 [2]         0:35.25         +3           4         6         HELEN'S DREAM         2         63.4         0:10.23         1:33.56 [4]         1:23.33 [5]         1:11.57 [5]         0:59.53 [5]         0:46.99 [5]         0:35.05 [4]         0:23.47 [5]         0:35.05         +0           Yvette Lewis         1400m         Overall         (0:10.23)         (0:11.76)         (0:12.04)         (0:12.54)         (0:11.94)         (0:11.58)         0:35.05 [4]         0:23.47 [5]         0:35.05         +0           Yvette Lewis         1400m         Overall         (0:10.23)         (0:11.76)         (0:12.04)         (0:12.54)         (0:11.94)         (0:11.58)         0:35.05 [4]         0:23.47 [5]         0:35.05         +0           Micheal Hellyer         600m         Overall         (0:09.99)         (0:11.84)         (0:12.14)         (0:12.49)         (0:11.91)         (0:11.66)         0:23.72 [4]         0:35.24         -3           Corey Sutherland         600m         Overall         (0:10.03)         (0:11.75)         (0:12.10)         (0:12.59)         (0:	2	7	PAULI	9	65.2	0:10.37	1:33.43 [2]	1:23.06 [6]	1:11.21 [6]	0:59.24 [6]	0:46.65 [6]	0:34.66 [6]	0:23.26 [6]	0:34.66	+9
Noriyuki Masuda   1400m   Overall   (0:10.00)   (0:11.56)   (0:12.16)   (0:12.57)   (0:11.99)   (0:11.48)   (0:11.66)			Dan McGillivray		600m	Overall	(0:10.37)	(0:11.85)	(0:11.97)	(0:12.59)	(0:11.99)	(0:11.40)	(0:11.64)		
4 6 HELEN'S DREAM Yvette Lewis 1400m Overall (0:10.23 1:33.56 [4] 1:23.33 [5] 1:11.57 [5] 0:59.53 [5] 0:46.99 [5] 0:35.05 [4] 0:23.47 [5] 0:23.47 [5] 0:35.05 +0  Yvette Lewis 1400m Overall (0:10.23) (0:11.76) (0:12.04) (0:12.54) (0:11.94) (0:11.94) (0:11.58) (0:11.59)  5 5 MISSAYTER 7 64.9 0:09.99 1:33.70 [5] 1:23.71 [2] 1:11.87 [4] 0:59.73 [4] 0:47.24 [3] 0:35.33 [3] 0:23.87 [3] 0:35.33 +6  Micheal Hellyer 600m Overall (0:09.99) (0:11.84) (0:12.14) (0:12.49) (0:11.91) (0:11.91) (0:11.46) (0:11.66)  6 3 CHANCE WITH WOLVES 1 64.3 0:10.03 1:33.79 [6] 1:23.76 [4] 1:12.01 [3] 0:59.91 [3] 0:47.32 [4] 0:35.24 [5] 0:23.72 [4] 0:35.24 -3  Corey Sutherland 600m Overall (0:10.03) (0:11.75) (0:12.10) (0:12.59) (0:12.08) 0:46.90 [8] 0:34.98 [8] 0:23.34 [8] 0:34.98 +9  Girish Goomany 600m Overall (0:10.53) (0:10.53) (0:11.96) (0:12.02) (0:12.54) (0:11.92) (0:11.64) (0:11.64) (0:11.62)  8 2 MATTE BLACK 4 64.4 0:10.51 1:34.00 [8] 1:23.49 [7] 1:11.57 [5] 0:59.53 [5] 0:46.99 [5] 0:46.99 [5] 0:35.05 [4] 0:23.47 [5] 0:35.05 +0 0:11.59) (0:11.64) (0:11.64) (0:11.62)  8 2 MATTE BLACK 4 64.4 0:10.51 1:34.00 [8] 1:23.49 [7] 1:11.59 [7] 0:59.56 [7] 0:46.70 [9] 0:34.87 [9] 0:33.05 [4] 0:23.47 [5] 0:35.05 +0 0:11.59) 0:11.64) (0:11.64) (0:11.62)	3	4	BIRMINGHAM	6	65.9	0:10.00	1:33.53 [3]	1:23.53 [3]	1:11.97 [1]	0:59.81 [2]	0:47.24 [2]	0:35.25 [2]	0:23.77 [2]	0:35.25	+3
Yvette Lewis         1400m         Overall         (0:10.23)         (0:11.76)         (0:12.04)         (0:12.54)         (0:11.94)         (0:11.58)         (0:11.59)           5         MISSAYTER         7         64.9         0:09.99         1:33.70 [5]         1:23.71 [2]         1:11.87 [4]         0:59.73 [4]         0:47.24 [3]         0:35.33 [3]         0:23.87 [3]         0:35.33         +6           Micheal Hellyer         600m         Overall         (0:09.99)         (0:11.84)         (0:12.14)         (0:12.49)         (0:11.91)         (0:11.46)         (0:11.66)           6         3 CHANCE WITH WOLVES 1 64.3         0:10.03 1:33.79 [6]         1:23.76 [4]         1:12.01 [3] 0:59.91 [3] 0:47.32 [4] 0:35.24 [5] 0:23.72 [4] 0:35.24 [6] 0:35.24 [7] 0:35.24 [7]         -3           Corey Sutherland         600m Overall (0:10.03) (0:11.75) (0:12.10) (0:12.10) (0:12.59) (0:12.08) (0:11.52) (0:11.77)         (0:11.52) (0:11.77)           7         8 MAGIC OF MILLO 8 63.8 0:10.53 1:33.95 [7] 1:23.42 [8] 1:11.46 [8] 0:59.44 [8] 0:46.90 [8] 0:34.98 [8] 0:23.34 [8] 0:34.98 [9] 0:34.98 [9] 0:34.98 [9] 0:34.98 [9] 0:34.98 [9] 0:34.98 [9] 0:34.98 [9] 0:34.98 [9] 0:34.98 [9] 0:34.98 [9] 0:34.98 [9] 0:35.03 [7] 0:35.03 [			Noriyuki Masuda		1400m	Overall	(0:10.00)	(0:11.56)	(0:12.16)	(0:12.57)	(0:11.99)	(0:11.48)	(0:11.66)		
5         MISSAYTER         7         64.9         0:09.99         1:33.70 [5]         1:23.71 [2]         1:11.87 [4]         0:59.73 [4]         0:47.24 [3]         0:35.33 [3]         0:23.87 [3]         0:35.33         +6           Micheal Hellyer         600m         Overall         (0:09.99)         (0:11.84)         (0:12.14)         (0:12.49)         (0:11.91)         (0:11.46)         (0:11.66)           6         3         CHANCE WITH WOLVES         1         64.3         0:10.03         1:23.76 [4]         1:12.01 [3]         0:59.91 [3]         0:47.32 [4]         0:35.24 [5]         0:23.72 [4]         0:35.24         -3           Corey Sutherland         600m         Overall         (0:10.03)         (0:11.75)         (0:12.10)         (0:12.59)         (0:12.08)         (0:11.52)         (0:11.77)           7         8         MAGIC OF MILLO         8         63.8         0:10.53         1:33.95 [7]         1:23.42 [8]         1:11.46 [8]         0:59.44 [8]         0:46.90 [8]         0:34.98 [8]         0:23.34 [8]         0:34.98         +9           Girish Goomany         600m         Overall         (0:10.53)         (0:11.96)         (0:12.02)         (0:12.54)         (0:11.64)         (0:11.62)           8         2	4	6	HELEN'S DREAM	2	63.4	0:10.23	1:33.56 [4]	1:23.33 [5]	1:11.57 [5]	0:59.53 [5]	0:46.99 [5]	0:35.05 [4]	0:23.47 [5]	0:35.05	+0
Micheal Hellyer         600m         Overall         (0:09.99)         (0:11.84)         (0:12.14)         (0:12.49)         (0:11.91)         (0:11.46)         (0:11.66)           6         3 CHANCE WITH WOLVES         1         64.3         0:10.03         1:33.79 [6]         1:23.76 [4]         1:12.01 [3]         0:59.91 [3]         0:47.32 [4]         0:35.24 [5]         0:23.72 [4]         0:35.24         -3           Corey Sutherland         600m         Overall         (0:10.03)         (0:11.75)         (0:12.10)         (0:12.59)         (0:12.08)         (0:11.52)         (0:11.77)           7         8 MAGIC OF MILLO         8         63.8         0:10.53         1:33.95 [7]         1:23.42 [8]         1:11.46 [8]         0:46.90 [8]         0:34.98 [8]         0:23.34 [8]         0:34.98         +9           Girish Goomany         600m         Overall         (0:10.53)         (0:11.96)         (0:12.02)         (0:12.54)         (0:11.92)         (0:11.64)         (0:11.62)           8         2 MATTE BLACK         4         64.4         0:10.51         1:34.00 [8]         1:23.49 [7]         1:11.59 [7]         0:35.03 [7]         0:35.03 [7]         0:23.45 [7]         0:35.03         +2           Kirk Matheson         600m         Overa			Yvette Lewis		1400m	Overall	(0:10.23)	(0:11.76)	(0:12.04)	(0:12.54)	(0:11.94)	(0:11.58)	(0:11.59)		
6 3 CHANCE WITH WOLVES 1 64.3 0:10.03 1:33.79 [6] 1:23.76 [4] 1:12.01 [3] 0:59.91 [3] 0:47.32 [4] 0:35.24 [5] 0:23.72 [4] 0:35.24 -3 Corey Sutherland 600m Overall (0:10.03) (0:11.75) (0:12.10) (0:12.59) (0:12.08) (0:11.52) (0:11.77)  7 8 MAGIC OF MILLO 8 63.8 0:10.53 1:33.95 [7] 1:23.42 [8] 1:11.46 [8] 0:59.44 [8] 0:46.90 [8] 0:34.98 [8] 0:23.34 [8] 0:34.98 +9 Girish Goomany 600m Overall (0:10.53) (0:11.96) (0:12.02) (0:12.54) (0:11.92) (0:11.64) (0:11.62)  8 2 MATTE BLACK 4 64.4 0:10.51 1:34.00 [8] 1:23.49 [7] 1:11.59 [7] 0:59.56 [7] 0:46.97 [7] 0:35.03 [7] 0:23.45 [7] 0:35.03 +2 Kirk Matheson 600m Overall (0:10.51) (0:11.90) (0:12.03) (0:12.59) (0:11.94) (0:11.58) (0:11.70)  9 9 REAL MINT 10 65.0 0:10.58 1:34.05 [9] 1:23.47 [9] 1:11.33 [9] 0:59.25 [9] 0:46.70 [9] 0:34.87 [9] 0:23.22 [9] 0:34.87 +8	5	5	MISSAYTER	7	64.9	0:09.99	1:33.70 [5]	1:23.71 [2]	1:11.87 [4]	0:59.73 [4]	0:47.24 [3]	0:35.33 [3]	0:23.87 [3]	0:35.33	+6
Corey Sutherland 600m Overall (0:10.03) (0:11.75) (0:12.10) (0:12.59) (0:12.08) (0:11.52) (0:11.77)  7 8 MAGIC OF MILLO 8 63.8 0:10.53 1:33.95 [7] 1:23.42 [8] 1:11.46 [8] 0:59.44 [8] 0:46.90 [8] 0:34.98 [8] 0:23.34 [8] 0:34.98 +9  Girish Goomany 600m Overall (0:10.53) (0:11.96) (0:12.02) (0:12.54) (0:11.92) (0:11.64) (0:11.62)  8 2 MATTE BLACK 4 64.4 0:10.51 1:34.00 [8] 1:23.49 [7] 1:11.59 [7] 0:59.56 [7] 0:46.97 [7] 0:35.03 [7] 0:23.45 [7] 0:35.03 +2  Kirk Matheson 600m Overall (0:10.51) (0:11.90) (0:12.03) (0:12.59) (0:11.94) (0:11.58) (0:11.70)  9 9 REAL MINT 10 65.0 0:10.58 1:34.05 [9] 1:23.47 [9] 1:11.33 [9] 0:59.25 [9] 0:46.70 [9] 0:34.87 [9] 0:23.22 [9] 0:34.87 +8			Micheal Hellyer		600m	Overall	(0:09.99)	(0:11.84)	(0:12.14)	(0:12.49)	(0:11.91)	(0:11.46)	(0:11.66)		
7 8 MAGIC OF MILLO 8 63.8 0:10.53 1:33.95 [7] 1:23.42 [8] 1:11.46 [8] 0:59.44 [8] 0:46.90 [8] 0:34.98 [8] 0:23.34 [8] 0:34.98 +9  Girish Goomany 600m Overall (0:10.53) (0:11.96) (0:12.02) (0:12.54) (0:11.92) (0:11.64) (0:11.62)  8 2 MATTE BLACK 4 64.4 0:10.51 1:34.00 [8] 1:23.49 [7] 1:11.59 [7] 0:59.56 [7] 0:46.97 [7] 0:35.03 [7] 0:23.45 [7] 0:35.03 +2  Kirk Matheson 600m Overall (0:10.51) (0:11.90) (0:12.03) (0:12.59) (0:11.94) (0:11.58) (0:11.70)  9 9 REAL MINT 10 65.0 0:10.58 1:34.05 [9] 1:23.47 [9] 1:11.33 [9] 0:59.25 [9] 0:46.70 [9] 0:34.87 [9] 0:23.22 [9] 0:34.87 +8	6	3	CHANCE WITH WOLVES	1	64.3	0:10.03	1:33.79 [6]	1:23.76 [4]	1:12.01 [3]	0:59.91 [3]	0:47.32 [4]	0:35.24 [5]	0:23.72 [4]	0:35.24	-3
Girish Goomany 600m Overall (0:10.53) (0:11.96) (0:12.02) (0:12.54) (0:11.92) (0:11.64) (0:11.62)  8 2 MATTE BLACK 4 64.4 0:10.51 1:34.00 [8] 1:23.49 [7] 1:11.59 [7] 0:59.56 [7] 0:46.97 [7] 0:35.03 [7] 0:23.45 [7] 0:35.03 +2  Kirk Matheson 600m Overall (0:10.51) (0:11.90) (0:12.03) (0:12.59) (0:11.94) (0:11.58) (0:11.70)  9 9 REAL MINT 10 65.0 0:10.58 1:34.05 [9] 1:23.47 [9] 1:11.33 [9] 0:59.25 [9] 0:46.70 [9] 0:34.87 [9] 0:23.22 [9] 0:34.87 +8			Corey Sutherland		600m	Overall	(0:10.03)	(0:11.75)	(0:12.10)	(0:12.59)	(0:12.08)	(0:11.52)	(0:11.77)		
8 2 MATTE BLACK 4 64.4 0:10.51 1:34.00 [8] 1:23.49 [7] 1:11.59 [7] 0:59.56 [7] 0:46.97 [7] 0:35.03 [7] 0:23.45 [7] 0:35.03 +2  Kirk Matheson 600m Overall (0:10.51) (0:11.90) (0:12.03) (0:12.59) (0:11.94) (0:11.58) (0:11.70)  9 9 REAL MINT 10 65.0 0:10.58 1:34.05 [9] 1:23.47 [9] 1:11.33 [9] 0:59.25 [9] 0:46.70 [9] 0:34.87 [9] 0:23.22 [9] 0:34.87 +8	7	8	MAGIC OF MILLO	8	63.8	0:10.53	1:33.95 [7]	1:23.42 [8]	1:11.46 [8]	0:59.44 [8]	0:46.90 [8]	0:34.98 [8]	0:23.34 [8]	0:34.98	+9
Kirk Matheson 600m Overall (0:10.51) (0:11.90) (0:12.03) (0:12.59) (0:11.94) (0:11.58) (0:11.70)  9 9 REAL MINT 10 65.0 0:10.58 1:34.05 [9] 1:23.47 [9] 1:11.33 [9] 0:59.25 [9] 0:46.70 [9] 0:34.87 [9] 0:23.22 [9] 0:34.87 +8			Girish Goomany		600m	Overall	(0:10.53)	(0:11.96)	(0:12.02)	(0:12.54)	(0:11.92)	(0:11.64)	(0:11.62)		
9 9 REAL MINT 10 65.0 0:10.58 1:34.05 [9] 1:23.47 [9] 1:11.33 [9] 0:59.25 [9] 0:46.70 [9] 0:34.87 [9] 0:23.22 [9] 0:34.87 +8	8	2	MATTE BLACK	4	64.4	0:10.51	1:34.00 [8]	1:23.49 [7]	1:11.59 [7]	0:59.56 [7]	0:46.97 [7]	0:35.03 [7]	0:23.45 [7]	0:35.03	+2
			Kirk Matheson		600m	Overall	(0:10.51)	(0:11.90)	(0:12.03)	(0:12.59)	(0:11.94)	(0:11.58)	(0:11.70)		
Amy Graham 600m Overall (0:10.58) (0:12.14) (0:12.08) (0:12.55) (0:11.83) (0:11.65) (0:11.62)	9	9	REAL MINT	10	65.0	0:10.58	1:34.05 [9]	1:23.47 [9]	1:11.33 [9]	0:59.25 [9]	0:46.70 [9]	0:34.87 [9]	0:23.22 [9]	0:34.87	+8
			Amy Graham		600m	Overall	(0:10.58)	(0:12.14)	(0:12.08)	(0:12.55)	(0:11.83)	(0:11.65)	(0:11.62)		

Scratched: Midnight Boom (#10)

Report Created: Sat 3 August 2024 13:57 GMT+10 (Note: Timing is based on position data)

[] Ranking at each section and finish .:-..- No data available at this section

NA No data available

SCN Saddle cloth number
DNF Did not finish
DNT Did not track





# Race 2: TRAVEL + LEISURE BENCHMARK 55 Handicap - 1540m



03 August 2024 - 13:19

Track Rating: Synthetic, Weather: Fine, Rail Position: True

 
 Section
 200m
 Last 600m

 Field Times
 0:12.04 (0:12.04)
 0:35.25

						(0.12.04)			
Rank	TAB	Horse/Jockey	Barrier	Top Speed [km/h]	Fastest Section		Margin		Distance Travelled [m]
1	1	GREGARIOUS	5	66.0	0:09.96	0:12.04 [1]	1:33.26	0:35.25	
		Paul Hammersley		Overall	Overall	(0:12.04)			
2	7	PAULI	9	65.2	0:10.37	0:11.62 [5]	0.8L	0:34.66	+9
		Dan McGillivray		600m	Overall	(0:11.62)			
3	4	BIRMINGHAM	6	65.9	0:10.00	0:12.11 [2]	1.3L	0:35.25	+3
		Noriyuki Masuda		1400m	Overall	(0:12.11)			
4	6	HELEN'S DREAM	2	63.4	0:10.23	0:11.88 [4]	1.5L	0:35.05	+0
		Yvette Lewis		1400m	Overall	(0:11.88)			
5	5	MISSAYTER	7	64.9	0:09.99	0:12.21 [3]	2.3L	0:35.33	+6
		Micheal Hellyer		600m	Overall	(0:12.21)			
6	3	CHANCE WITH WOLVES	1	64.3	0:10.03	0:11.95 [6]	2.8L	0:35.24	-3
		Corey Sutherland		600m	Overall	(0:11.95)			
7	8	MAGIC OF MILLO	8	63.8	0:10.53	0:11.72 [7]	3.6L	0:34.98	+9
		Girish Goomany		600m	Overall	(0:11.72)			
8	2	MATTE BLACK	4	64.4	0:10.51	0:11.75 [8]	3.8L	0:35.03	+2
		Kirk Matheson		600m	Overall	(0:11.75)			
9	9	REAL MINT	10	65.0	0:10.58	0:11.60 [9]	4L	0:34.87	+8
		Amy Graham		600m	Overall	(0:11.60)			

Scratched: Midnight Boom (#10)

Report Created: Sat 3 August 2024 13:57 GMT+10 (Note: Timing is based on position data)

[] Ranking at each section and finish .:-..- No data available at this section

No data available

NA

SCN Saddle cloth number
DNF Did not finish
DNT Did not track





Horse/Jockey Name	Gregarious
Final Rank	1
Fastest Section Time (Section)	0:09.96 (Overall)
Top Speed [km/h] (Section)	66.0 (Overall)
Raco Stato	Finished



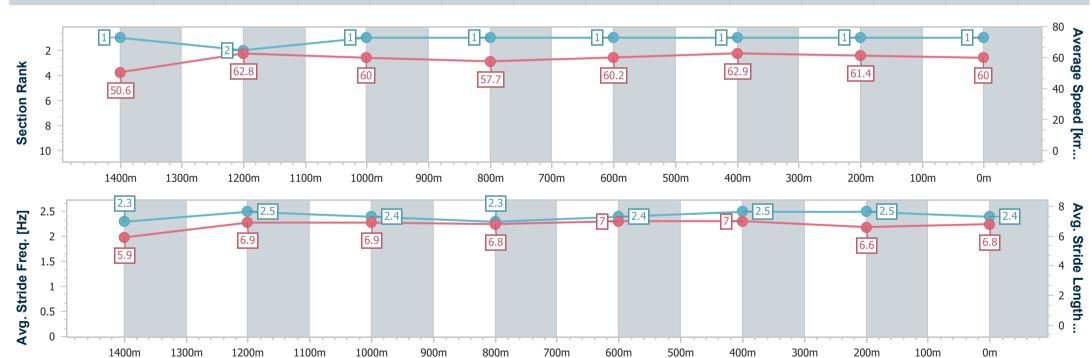
Race 2: TRAVEL + LEISURE BENCHMARK 55 Handicap - 1540m



03 August 2024 - 13:19

Track Rating: Synthetic, Weather: Fine, Rail Position: True

Section	Overall	1400m	1200m	1000m	800m	600m	400m	200m		
Section Times	1:33.26 [1] (0:09.96)	1:23.30 [1] (0:11.61)	1:11.69 [2] (0:12.02)	0:59.67 [1] (0:12.47)	0:47.20 [1] (0:11.95)	0:35.25 [1] (0:11.47)	0:23.78 [1] (0:11.74)	0:12.04 [1] (0:12.04)		
Average Speed [km/h]	50.6	62.8	60.0	57.7	60.2	62.9	61.4	60.0		
Top Speed [km/h]	66.0	65.4	62.1	58.7	62.8	63.7	62.2	61.9		
Avg. Dist. to Rail [m]	3.9	1.6	1.0	0.9	0.2	0.4	1.7	2.7		
Avg. Stride Freq. [Hz]	2.3	2.5	2.4	2.3	2.4	2.5	2.5	2.4		
Avg. Stride Length [m]	5.9	6.9	6.9	6.8	7.0	7.0	6.6	6.8		



Report Created: Sat 3 August 2024 13:57 GMT+10

[] Ranking at each section and finish

-:--- No data available at this section

NA No data available



Page 3/11



Horse/Jockey Name	Pauli
Final Rank	2
Fastest Section Time (Section)	0:10.37 (Overall)
Top Speed [km/h] (Section)	65.2 (600m)
Race State	Finished

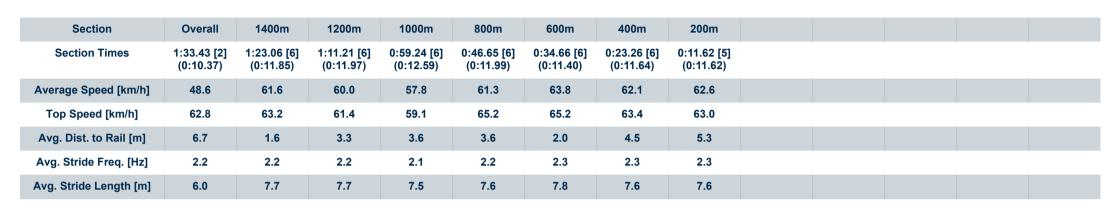


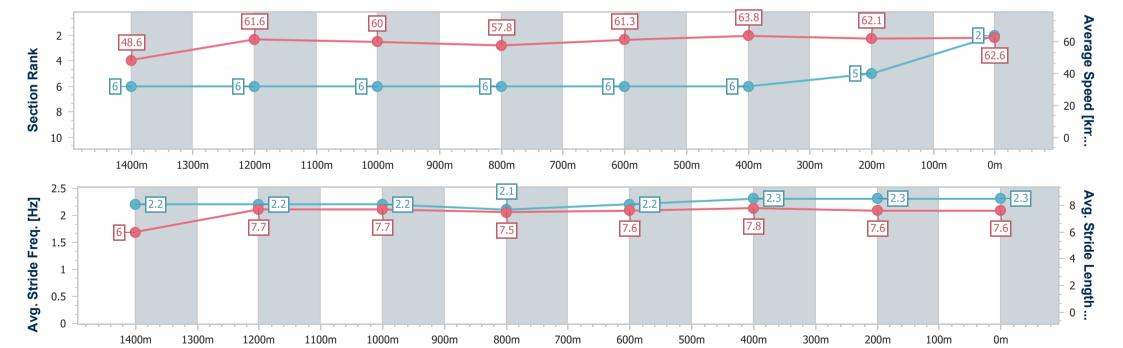
Race 2: TRAVEL + LEISURE BENCHMARK 55 Handicap - 1540m



03 August 2024 - 13:19

Track Rating: Synthetic, Weather: Fine, Rail Position: True





Report Created: Sat 3 August 2024 13:57 GMT+10

[] Ranking at each section and finish

-:--- No data available at this section

NA No data available



Page 4/11



Horse/Jockey Name	Birmingham
Final Rank	3
Fastest Section Time (Section)	0:10.00 (Overall)
Top Speed [km/h] (Section)	65.9 (1400m)
Race State	Finished



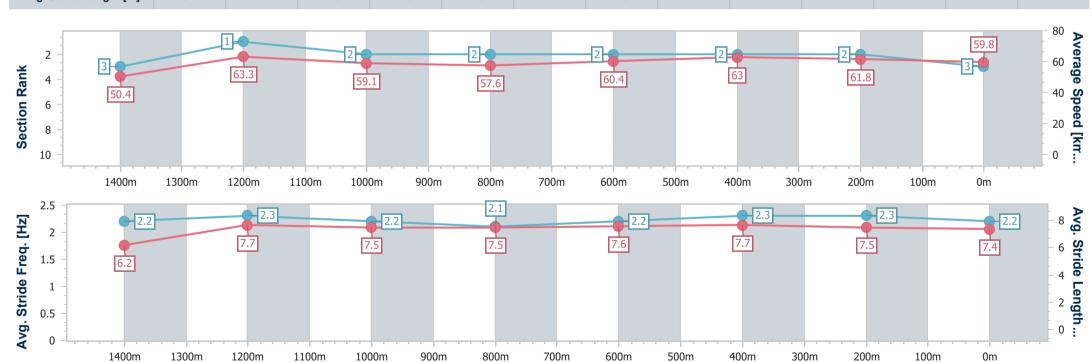
Race 2: TRAVEL + LEISURE BENCHMARK 55 Handicap - 1540m



03 August 2024 - 13:19

Track Rating: Synthetic, Weather: Fine, Rail Position: True

Section	Overall	1400m	1200m	1000m	800m	600m	400m	200m	
Section Times	1:33.53 [3] (0:10.00)	1:23.53 [3] (0:11.56)	1:11.97 [1] (0:12.16)	0:59.81 [2] (0:12.57)	0:47.24 [2] (0:11.99)	0:35.25 [2] (0:11.48)	0:23.77 [2] (0:11.66)	0:12.11 [2] (0:12.11)	
Average Speed [km/h]	50.4	63.3	59.1	57.6	60.4	63.0	61.8	59.8	
Top Speed [km/h]	64.9	65.9	60.6	58.5	63.2	64.1	62.4	61.4	
Avg. Dist. to Rail [m]	4.5	1.7	2.0	1.8	1.5	0.9	1.1	0.7	
Avg. Stride Freq. [Hz]	2.2	2.3	2.2	2.1	2.2	2.3	2.3	2.2	
Avg. Stride Length [m]	6.2	7.7	7.5	7.5	7.6	7.7	7.5	7.4	



Report Created: Sat 3 August 2024 13:57 GMT+10

[] Ranking at each section and finish

-:--- No data available at this section

NA No data available



Page 5/11



Horse/Jockey Name	Helen's Dream
Final Rank	4
Fastest Section Time (Section)	0:10.23 (Overall)
Top Speed [km/h] (Section)	63.4 (1400m)
Race State	Finished

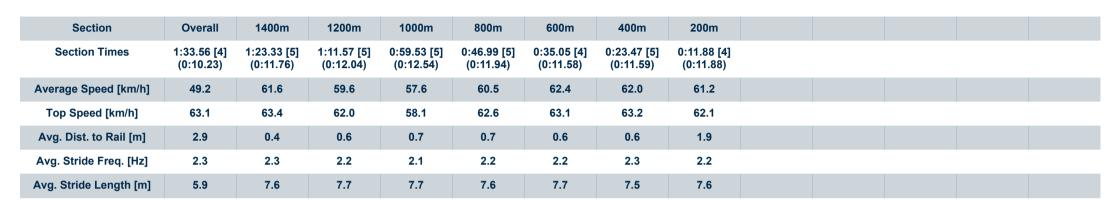


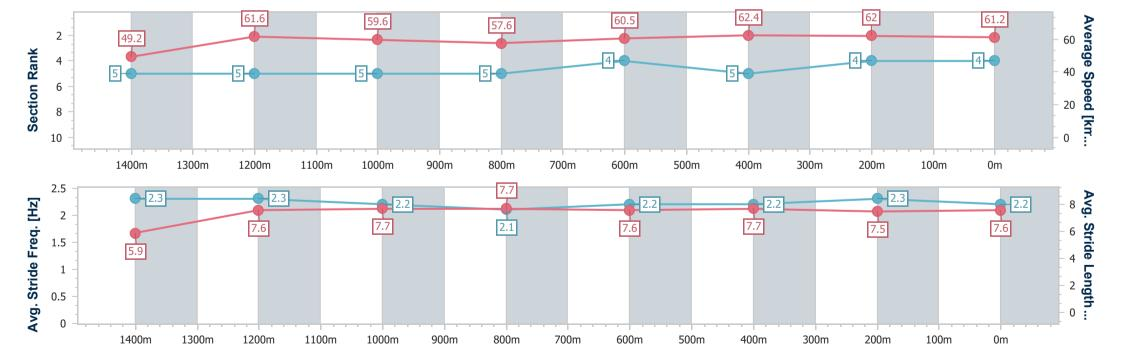
Race 2: TRAVEL + LEISURE BENCHMARK 55 Handicap - 1540m



03 August 2024 - 13:19

Track Rating: Synthetic, Weather: Fine, Rail Position: True





Report Created: Sat 3 August 2024 13:57 GMT+10

[] Ranking at each section and finish

-:--- No data available at this section

NA No data available



Page 6/11



Horse/Jockey Name	Missayter
Final Rank	5
Fastest Section Time (Section)	0:09.99 (Overall)
Top Speed [km/h] (Section)	64.9 (600m)
Race State	Finished



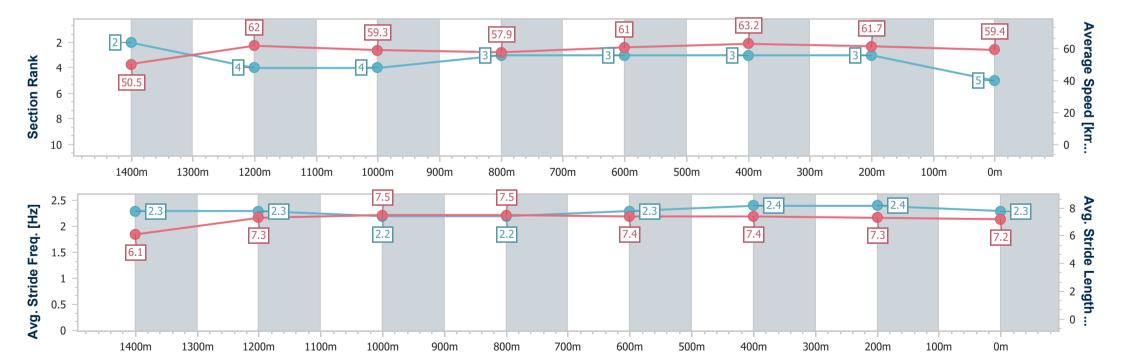
Race 2: TRAVEL + LEISURE BENCHMARK 55 Handicap - 1540m



03 August 2024 - 13:19

Track Rating: Synthetic, Weather: Fine, Rail Position: True

Section	Overall	1400m	1200m	1000m	800m	600m	400m	200m			
Section Times	1:33.70 [5] (0:09.99)	1:23.71 [2] (0:11.84)	1:11.87 [4] (0:12.14)	0:59.73 [4] (0:12.49)	0:47.24 [3] (0:11.91)	0:35.33 [3] (0:11.46)	0:23.87 [3] (0:11.66)	0:12.21 [3] (0:12.21)			
Average Speed [km/h]	50.5	62.0	59.3	57.9	61.0	63.2	61.7	59.4			
Top Speed [km/h]	63.4	63.5	61.5	59.3	64.1	64.9	63.0	61.6			
Avg. Dist. to Rail [m]	6.5	2.6	1.8	1.6	2.1	1.7	2.1	4.3			
Avg. Stride Freq. [Hz]	2.3	2.3	2.2	2.2	2.3	2.4	2.4	2.3			
Avg. Stride Length [m]	6.1	7.3	7.5	7.5	7.4	7.4	7.3	7.2			



Report Created: Sat 3 August 2024 13:57 GMT+10

[] Ranking at each section and finish

-:--- No data available at this section





Horse/Jockey Name	Chance With Wolves
Final Rank	6
Fastest Section Time (Section)	0:10.03 (Overall)
Top Speed [km/h] (Section)	64.3 (600m)
Pace State	Finished



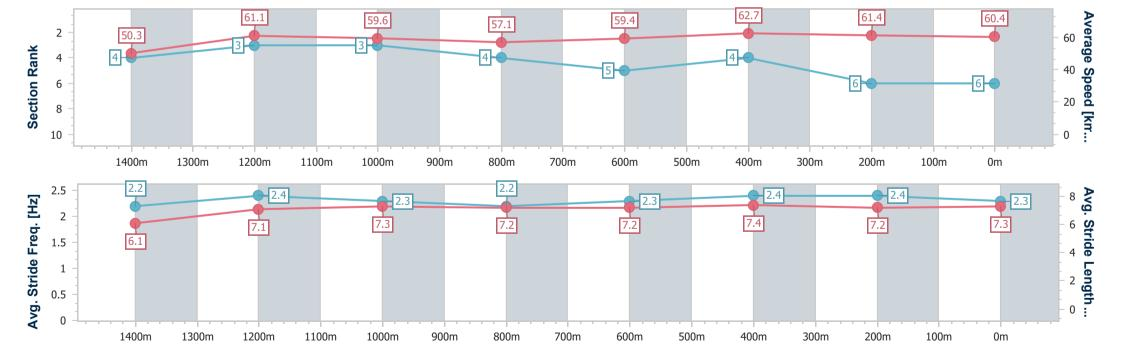
Race 2: TRAVEL + LEISURE BENCHMARK 55 Handicap - 1540m



03 August 2024 - 13:19

Track Rating: Synthetic, Weather: Fine, Rail Position: True

Section	Overall	1400m	1200m	1000m	800m	600m	400m	200m			
Section Times	1:33.79 [6] (0:10.03)	1:23.76 [4] (0:11.75)	1:12.01 [3] (0:12.10)	0:59.91 [3] (0:12.59)	0:47.32 [4] (0:12.08)	0:35.24 [5] (0:11.52)	0:23.72 [4] (0:11.77)	0:11.95 [6] (0:11.95)			
Average Speed [km/h]	50.3	61.1	59.6	57.1	59.4	62.7	61.4	60.4			
Top Speed [km/h]	63.6	63.2	61.0	58.1	62.8	64.3	62.1	61.9			
Avg. Dist. to Rail [m]	0.7	0.3	0.7	0.4	0.8	0.9	3.8	5.6			
Avg. Stride Freq. [Hz]	2.2	2.4	2.3	2.2	2.3	2.4	2.4	2.3			
Avg. Stride Length [m]	6.1	7.1	7.3	7.2	7.2	7.4	7.2	7.3			



Report Created: Sat 3 August 2024 13:57 GMT+10

[] Ranking at each section and finish

-:--- No data available at this section

NA No data available



Page 8/11



Horse/Jockey Name	Magic Of Millo
Final Rank	7
Fastest Section Time (Section)	0:10.53 (Overall)
Top Speed [km/h] (Section)	63.8 (600m)
Race State	Finished

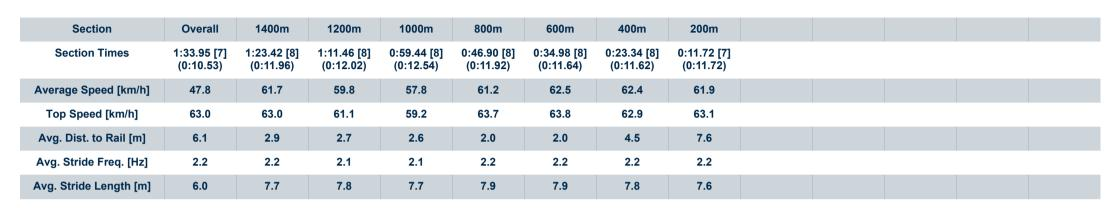


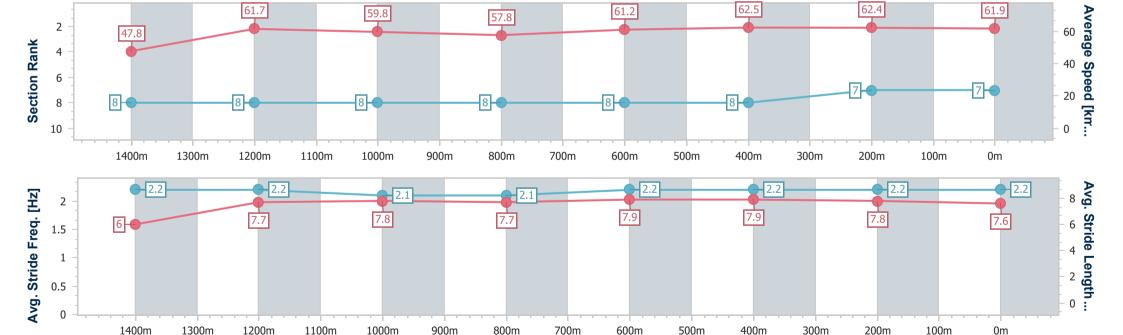
Race 2: TRAVEL + LEISURE BENCHMARK 55 Handicap -1540m



03 August 2024 - 13:19

Track Rating: Synthetic, Weather: Fine, Rail Position: True





Report Created: Sat 3 August 2024 13:57 GMT+10

[] Ranking at each section and finish No data available at this section

No data available NA

-:----



Page 9/11



Horse/Jockey Name	Matte Black
Final Rank	8
Fastest Section Time (Section)	0:10.51 (Overall)
Top Speed [km/h] (Section)	64.4 (600m)
Race State	Finished

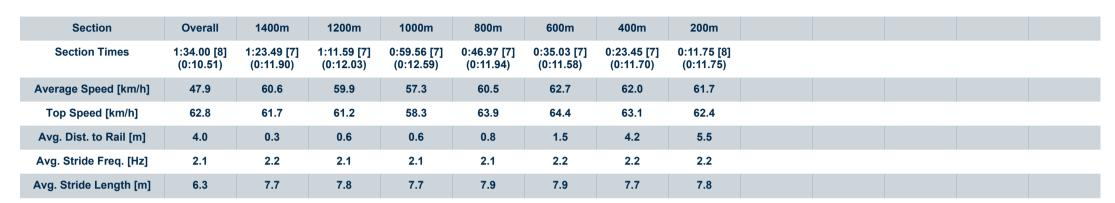


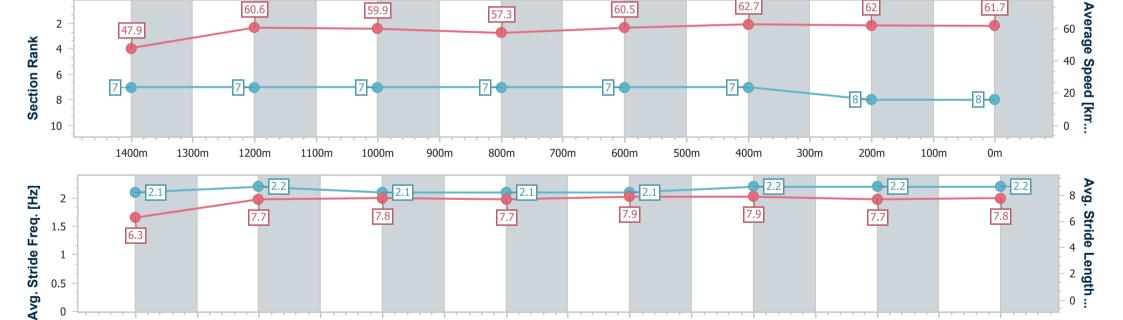
Race 2: TRAVEL + LEISURE BENCHMARK 55 Handicap - 1540m



03 August 2024 - 13:19

Track Rating: Synthetic, Weather: Fine, Rail Position: True





700m

600m

500m

400m

300m

200m

Report Created: Sat 3 August 2024 13:57 GMT+10

1300m

1200m

1100m

1000m

900m

800m

[] Ranking at each section and finish

-:--- No data available at this section

1400m

NA No data available



100m

0m

Page 10/11



Horse/Jockey Name	Real Mint
Final Rank	9
Fastest Section Time (Section)	0:10.58 (Overall)
Top Speed [km/h] (Section)	65.0 (600m)
Race State	Finished



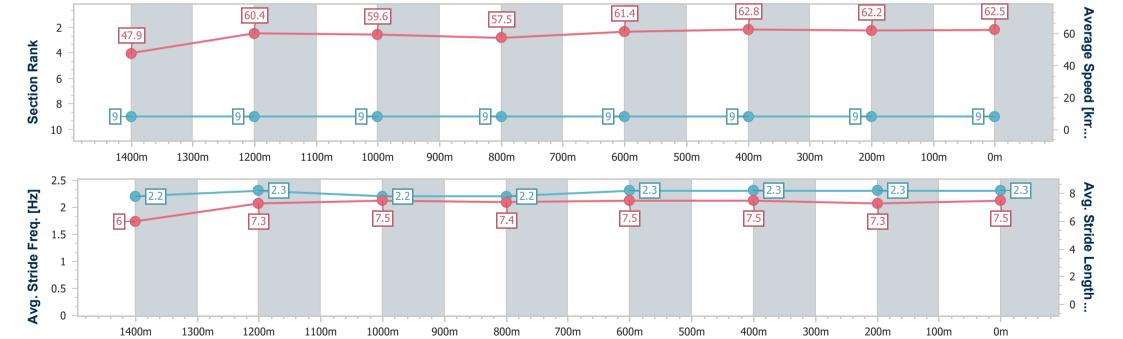
Race 2: TRAVEL + LEISURE BENCHMARK 55 Handicap - 1540m



03 August 2024 - 13:19

Track Rating: Synthetic, Weather: Fine, Rail Position: True

Section	Overall	1400m	1200m	1000m	800m	600m	400m	200m			
Section Times	1:34.05 [9] (0:10.58)	1:23.47 [9] (0:12.14)	1:11.33 [9] (0:12.08)	0:59.25 [9] (0:12.55)	0:46.70 [9] (0:11.83)	0:34.87 [9] (0:11.65)	0:23.22 [9] (0:11.62)	0:11.60 [9] (0:11.60)			
Average Speed [km/h]	47.9	60.4	59.6	57.5	61.4	62.8	62.2	62.5			
Top Speed [km/h]	62.4	62.5	60.9	59.4	63.4	65.0	63.6	63.2			
Avg. Dist. to Rail [m]	8.1	2.4	1.2	1.3	2.0	3.0	2.0	0.3			
Avg. Stride Freq. [Hz]	2.2	2.3	2.2	2.2	2.3	2.3	2.3	2.3			
Avg. Stride Length [m]	6.0	7.3	7.5	7.4	7.5	7.5	7.3	7.5			



Report Created: Sat 3 August 2024 13:57 GMT+10

[] Ranking at each section and finish

-:--- No data available at this section

NA No data available



Page 11/11



Race 3: SKYPOINT Class 3 Handicap - 1540m

03 August 2024 - 13:54



Track Rating: Synthetic, Weather: Fine, Rail Position: True

Section Field		5				Overall 1:32.34 (0:10.16)	1400m 1:22.18 (0:11.60)	1200m 1:10.58 (0:11.75)	1000m 0:58.83 (0:12.39)	800m 0:46.44 (0:11.63)	600m 0:34.81 (0:11.46)	400m 0:23.35 (0:11.49)	Last 600m 0:34.81	
Rank	TAE	3 Horse/Jockey	Barrier	Top Speed [km/h]	Fastest Section									Distance Travelled [m]
1	3	MENSA MAESTRO	11	64.6	0:10.22	1:32.34 [1]	1:22.12 [2]	1:10.53 [3]	0:58.83 [1]	0:46.44 [1]	0:34.81 [1]	0:23.35 [1]	0:34.81	
		Dan McGillivray		600m	Overall	(0:10.22)	(0:11.59)	(0:11.70)	(0:12.39)	(0:11.63)	(0:11.46)	(0:11.49)		
2	5	FRIEND IN NEED	9	64.7	0:10.32	1:33.13 [2]	1:22.81 [3]	1:11.37 [1]	0:59.38 [2]	0:47.09 [2]	0:35.45 [2]	0:23.83 [2]	0:35.45	+1
		Amy Graham		600m	Overall	(0:10.32)	(0:11.44)	(0:11.99)	(0:12.29)	(0:11.64)	(0:11.62)	(0:11.84)		
3	1	ARTZINO	1	65.2	0:10.87	1:33.32 [3]	1:22.45 [7]	1:10.39 [8]	0:58.83 [8]	0:46.69 [8]	0:34.86 [8]	0:23.42 [5]	0:34.86	+9
		Micheal Hellyer		600m	Overall	(0:10.87)	(0:12.06)	(0:11.56)	(0:12.14)	(0:11.83)	(0:11.44)	(0:11.64)		
4	11	BUMP'N'RUN	7	64.4	0:10.60	1:33.35 [4]	1:22.75 [4]	1:10.94 [4]	0:59.27 [5]	0:47.30 [3]	0:35.60 [3]	0:23.88 [3]	0:35.60	+5
		Casey Waddell		600m	Overall	(0:10.60)	(0:11.81)	(0:11.67)	(0:11.97)	(0:11.70)	(0:11.72)	(0:11.96)		
5	2	ROCKIN' ARTIE	5	65.0	0:10.16	1:33.52 [5]	1:23.36 [1]	1:11.72 [2]	0:59.72 [3]	0:47.24 [5]	0:35.57 [4]	0:23.89 [4]	0:35.57	+3
		Corey Sutherland		800m	Overall	(0:10.16)	(0:11.64)	(0:12.00)	(0:12.48)	(0:11.67)	(0:11.68)	(0:11.86)		
6	10	MIDNIGHT BOOM	2	63.5	0:10.82	1:34.04 [6]	1:23.22 [6]	1:11.42 [6]	0:59.77 [7]	0:47.66 [6]	0:35.67 [7]	0:24.05 [7]	0:35.67	+1
		Shania Willis		1200m	Overall	(0:10.82)	(0:11.80)	(0:11.65)	(0:12.11)	(0:11.99)	(0:11.62)	(0:11.82)		
7	8	DEVINE FALLS	3	62.8	0:10.71	1:34.04 [7]	1:23.33 [5]	1:11.48 [5]	0:59.85 [6]	0:47.64 [7]	0:35.88 [6]	0:24.14 [6]	0:35.88	+2
		Matthew Gray		800m	Overall	(0:10.71)	(0:11.85)	(0:11.63)	(0:12.21)	(0:11.76)	(0:11.74)	(0:11.85)		
8	9	KELLERS SHELTER	10	64.0	0:10.88	1:34.42 [8]	1:23.54 [8]	1:11.77 [7]	1:00.35 [4]	0:48.35 [4]	0:36.31 [5]	0:24.41 [8]	0:36.31	+7
		Rob Thorburn		1200m	Overall	(0:10.88)	(0:11.77)	(0:11.42)	(0:12.00)	(0:12.04)	(0:11.90)	(0:12.14)		

Scratched: Birmingham (#7), Gregarious (#4), Matte Black (#6)

Report Created: Sat 3 August 2024 14:17 GMT+10 (Note: Timing is based on position data)

[] Ranking at each section and finish .:-..- No data available at this section

No data available

NA

SCN Saddle cloth number
DNF Did not finish
DNT Did not track





Race 3: SKYPOINT Class 3 Handicap - 1540m



03 August 2024 - 13:54

Track Rating: Synthetic, Weather: Fine, Rail Position: True

Section	200m	Last 600m
Field Times	0:11.86	0:34.81
	(0:11.86)	

Rank	TAB	B Horse/Jockey	Barrier	Top Speed [km/h]	Fastest Section		Margin		Distance Travelled [m]
1	3	MENSA MAESTRO	11	64.6	0:10.22	0:11.86 [1]	1:32.34	0:34.8	1
		Dan McGillivray		600m	Overall	(0:11.86)			
2	5	FRIEND IN NEED	9	64.7	0:10.32	0:11.99 [2]	4.5L	0:35.4	5 +1
		Amy Graham		600m	Overall	(0:11.99)			
3	1	ARTZINO	1	65.2	0:10.87	0:11.78 [5]	5.5L	0:34.8	6 +9
		Micheal Hellyer		600m	Overall	(0:11.78)			
4	11	BUMP'N'RUN	7	64.4	0:10.60	0:11.92 [3]	5.7L	0:35.6	0 +5
		Casey Waddell		600m	Overall	(0:11.92)			
5	2	ROCKIN' ARTIE	5	65.0	0:10.16	0:12.03 [4]	6.5L	0:35.5	7 +3
		Corey Sutherland		800m	Overall	(0:12.03)			
6	10	MIDNIGHT BOOM	2	63.5	0:10.82	0:12.23 [7]	9.5L	0:35.6	7 +1
		Shania Willis		1200m	Overall	(0:12.23)			
7	8	DEVINE FALLS	3	62.8	0:10.71	0:12.29 [6]	9.6L	0:35.8	8 +2
		Matthew Gray		800m	Overall	(0:12.29)			
8	9	KELLERS SHELTER	10	64.0	0:10.88	0:12.27 [8]	11.6L	0:36.3	1 +7
		Rob Thorburn		1200m	Overall	(0:12.27)			

Scratched: Birmingham (#7), Gregarious (#4), Matte Black (#6)

Report Created: Sat 3 August 2024 14:17 GMT+10 (Note: Timing is based on position data)

[] Ranking at each section and finish .:-.- No data available at this section

No data available

NA

SCN Saddle cloth number
DNF Did not finish
DNT Did not track





# Horse/Jockey Name Final Rank 1 Fastest Section Time (Section) Top Speed [km/h] (Section) Race State Mensa Maestro 0:10.22 (Overall) 64.6 (600m) Finished



# Aquis Park Gold Coast Poly QLD Professional

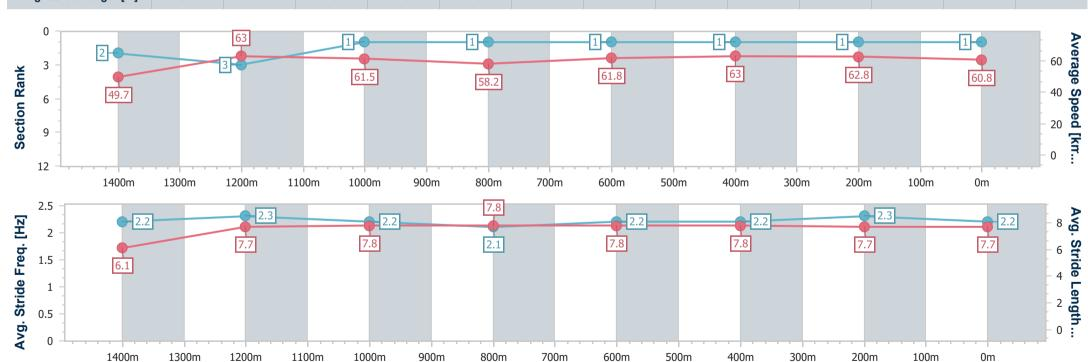
Race 3: SKYPOINT Class 3 Handicap - 1540m



03 August 2024 - 13:54

Track Rating: Synthetic, Weather: Fine, Rail Position: True

Section	Overall	1400m	1200m	1000m	800m	600m	400m	200m	
Section Times	1:32.34 [1] (0:10.22)	1:22.12 [2] (0:11.59)	1:10.53 [3] (0:11.70)	0:58.83 [1] (0:12.39)	0:46.44 [1] (0:11.63)	0:34.81 [1] (0:11.46)	0:23.35 [1] (0:11.49)	0:11.86 [1] (0:11.86)	
Average Speed [km/h]	49.7	63.0	61.5	58.2	61.8	63.0	62.8	60.8	
Top Speed [km/h]	63.7	64.2	63.0	60.7	62.7	64.6	63.7	62.2	
Avg. Dist. to Rail [m]	8.2	2.2	1.1	0.1	0.6	0.5	2.2	3.3	
Avg. Stride Freq. [Hz]	2.2	2.3	2.2	2.1	2.2	2.2	2.3	2.2	
Avg. Stride Length [m]	6.1	7.7	7.8	7.8	7.8	7.8	7.7	7.7	



Report Created: Sat 3 August 2024 14:17 GMT+10

[] Ranking at each section and finish

-:--- No data available at this section





# Horse/Jockey Name Friend In Need Final Rank 2 Fastest Section Time (Section) 0:10.32 (Overall) Top Speed [km/h] (Section) 64.7 (600m) Race State Finished



# Aquis Park Gold Coast Poly QLD Professional

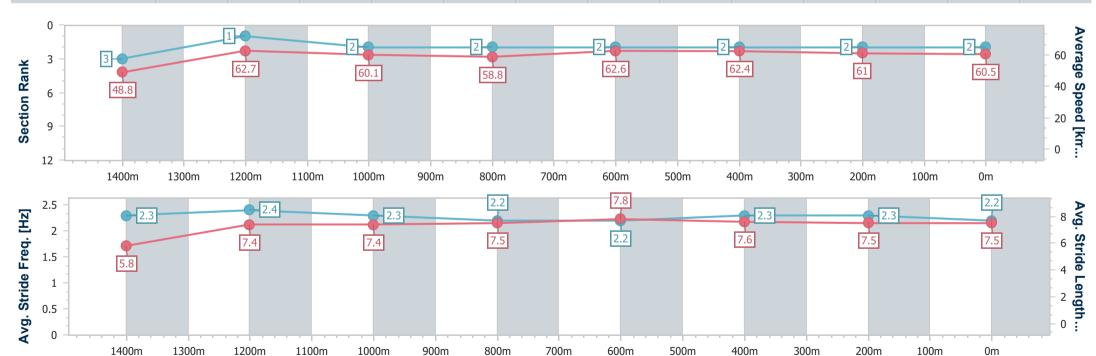
Race 3: SKYPOINT Class 3 Handicap - 1540m



03 August 2024 - 13:54

Track Rating: Synthetic, Weather: Fine, Rail Position: True

Section	Overall	1400m	1200m	1000m	800m	600m	400m	200m			
Section Times	1:33.13 [2] (0:10.32)	1:22.81 [3] (0:11.44)	1:11.37 [1] (0:11.99)	0:59.38 [2] (0:12.29)	0:47.09 [2] (0:11.64)	0:35.45 [2] (0:11.62)	0:23.83 [2] (0:11.84)	0:11.99 [2] (0:11.99)			
Average Speed [km/h]	48.8	62.7	60.1	58.8	62.6	62.4	61.0	60.5			
Top Speed [km/h]	63.1	64.0	60.8	61.1	64.4	64.7	61.7	60.9			
Avg. Dist. to Rail [m]	3.5	0.7	0.6	1.7	2.1	1.9	2.4	3.8			
Avg. Stride Freq. [Hz]	2.3	2.4	2.3	2.2	2.2	2.3	2.3	2.2			
Avg. Stride Length [m]	5.8	7.4	7.4	7.5	7.8	7.6	7.5	7.5			



Report Created: Sat 3 August 2024 14:17 GMT+10

[] Ranking at each section and finish

-:--- No data available at this section

NA No data available



Page 4/10



# Horse/Jockey Name Artzino Final Rank 3 Fastest Section Time (Section) 0:10.87 (Overall) Top Speed [km/h] (Section) 65.2 (600m) Race State Finished



# Aquis Park Gold Coast Poly QLD Professional

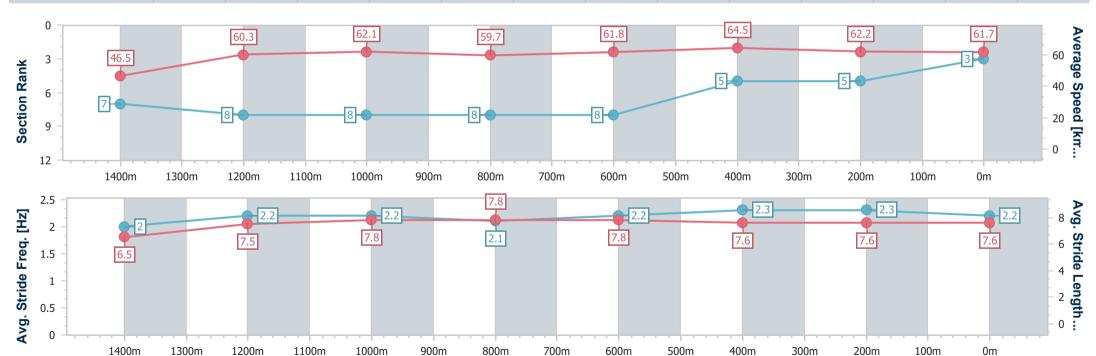
Race 3: SKYPOINT Class 3 Handicap - 1540m



03 August 2024 - 13:54

Track Rating: Synthetic, Weather: Fine, Rail Position: True

Section	Overall	1400m	1200m	1000m	800m	600m	400m	200m			
Section Times	1:33.32 [3] (0:10.87)	1:22.45 [7] (0:12.06)	1:10.39 [8] (0:11.56)	0:58.83 [8] (0:12.14)	0:46.69 [8] (0:11.83)	0:34.86 [8] (0:11.44)	0:23.42 [5] (0:11.64)	0:11.78 [5] (0:11.78)			
Average Speed [km/h]	46.5	60.3	62.1	59.7	61.8	64.5	62.2	61.7			
Top Speed [km/h]	59.3	63.2	63.6	61.1	64.6	65.2	63.0	61.9			
Avg. Dist. to Rail [m]	2.2	1.1	1.6	2.3	3.2	4.2	4.7	7.4			
Avg. Stride Freq. [Hz]	2.0	2.2	2.2	2.1	2.2	2.3	2.3	2.2			
Avg. Stride Length [m]	6.5	7.5	7.8	7.8	7.8	7.6	7.6	7.6			



Report Created: Sat 3 August 2024 14:17 GMT+10

[] Ranking at each section and finish

-:--- No data available at this section





# Horse/Jockey Name Final Rank Fastest Section Time (Section) Top Speed [km/h] (Section) Race State Bump'n'run 4 64.4 (600m) Finished



# Aquis Park Gold Coast Poly QLD Professional

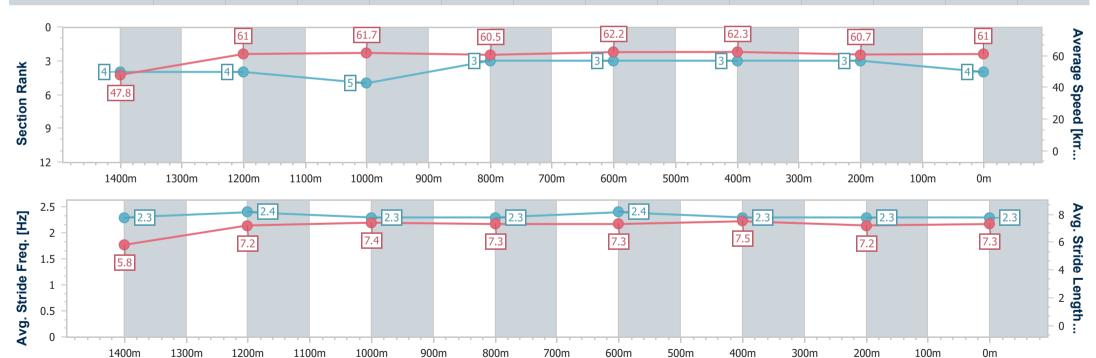
Race 3: SKYPOINT Class 3 Handicap - 1540m



03 August 2024 - 13:54

Track Rating: Synthetic, Weather: Fine, Rail Position: True

Section	Overall	1400m	1200m	1000m	800m	600m	400m	200m		
Section Times	1:33.35 [4] (0:10.60)	1:22.75 [4] (0:11.81)	1:10.94 [4] (0:11.67)	0:59.27 [5] (0:11.97)	0:47.30 [3] (0:11.70)	0:35.60 [3] (0:11.72)	0:23.88 [3] (0:11.96)	0:11.92 [3] (0:11.92)		
Average Speed [km/h]	47.8	61.0	61.7	60.5	62.2	62.3	60.7	61.0		
Top Speed [km/h]	61.9	62.4	62.6	61.8	64.1	64.4	62.3	63.6		
Avg. Dist. to Rail [m]	5.2	0.5	1.0	1.8	2.2	2.7	4.0	5.9		
Avg. Stride Freq. [Hz]	2.3	2.4	2.3	2.3	2.4	2.3	2.3	2.3		
Avg. Stride Length [m]	5.8	7.2	7.4	7.3	7.3	7.5	7.2	7.3		



Report Created: Sat 3 August 2024 14:17 GMT+10

[] Ranking at each section and finish

-:--- No data available at this section





# Horse/Jockey Name Final Rank Fastest Section Time (Section) Top Speed [km/h] (Section) Race State Rockin' Artie 5 0:10.16 (Overall) 65.0 (800m) Finished



# Aquis Park Gold Coast Poly QLD Professional

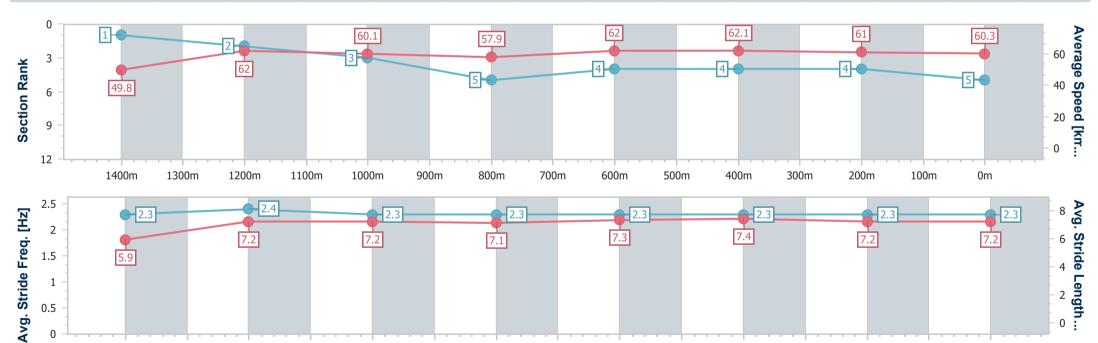
Race 3: SKYPOINT Class 3 Handicap - 1540m



03 August 2024 - 13:54

Track Rating: Synthetic, Weather: Fine, Rail Position: True

Section	Overall	1400m	1200m	1000m	800m	600m	400m	200m			
Section Times	1:33.52 [5] (0:10.16)	1:23.36 [1] (0:11.64)	1:11.72 [2] (0:12.00)	0:59.72 [3] (0:12.48)	0:47.24 [5] (0:11.67)	0:35.57 [4] (0:11.68)	0:23.89 [4] (0:11.86)	0:12.03 [4] (0:12.03)			
Average Speed [km/h]	49.8	62.0	60.1	57.9	62.0	62.1	61.0	60.3			
Top Speed [km/h]	63.5	63.7	61.1	59.4	65.0	64.3	62.1	61.7			
Avg. Dist. to Rail [m]	4.4	0.5	0.9	1.5	0.9	1.7	3.2	3.5			
Avg. Stride Freq. [Hz]	2.3	2.4	2.3	2.3	2.3	2.3	2.3	2.3			
Avg. Stride Length [m]	5.9	7.2	7.2	7.1	7.3	7.4	7.2	7.2			



700m

600m

500m

400m

300m

200m

Report Created: Sat 3 August 2024 14:17 GMT+10

1300m

1200m

1100m

1000m

900m

800m

[] Ranking at each section and finish

-:--- No data available at this section

1400m

NA No data available



100m

0m



# Horse/Jockey Name Midnight Boom Final Rank 6 Fastest Section Time (Section) 0:10.82 (Overall) Top Speed [km/h] (Section) 63.5 (1200m) Race State Finished



# Aquis Park Gold Coast Poly QLD Professional

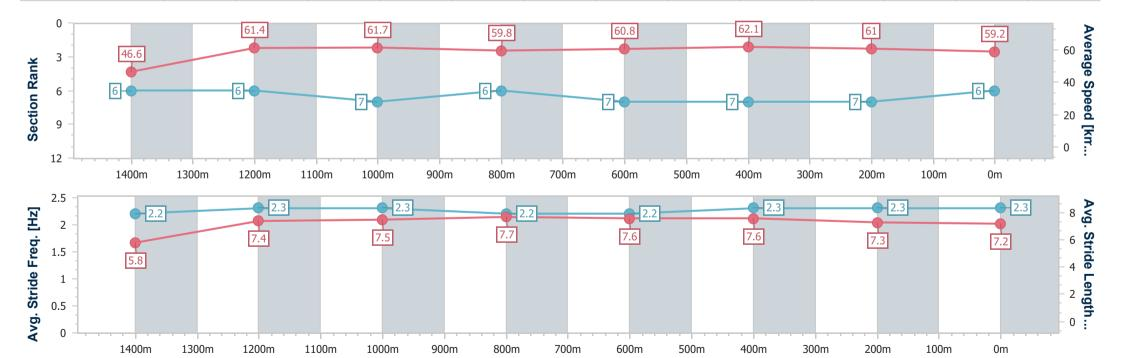
Race 3: SKYPOINT Class 3 Handicap - 1540m



03 August 2024 - 13:54

Track Rating: Synthetic, Weather: Fine, Rail Position: True

Section	Overall	1400m	1200m	1000m	800m	600m	400m	200m			
Section Times	1:34.04 [6] (0:10.82)	1:23.22 [6] (0:11.80)	1:11.42 [6] (0:11.65)	0:59.77 [7] (0:12.11)	0:47.66 [6] (0:11.99)	0:35.67 [7] (0:11.62)	0:24.05 [7] (0:11.82)	0:12.23 [7] (0:12.23)			
Average Speed [km/h]	46.6	61.4	61.7	59.8	60.8	62.1	61.0	59.2			
Top Speed [km/h]	59.2	62.8	63.5	61.3	62.3	63.2	61.5	60.9			
Avg. Dist. to Rail [m]	2.7	0.6	0.8	1.9	2.3	0.7	1.1	1.4			
Avg. Stride Freq. [Hz]	2.2	2.3	2.3	2.2	2.2	2.3	2.3	2.3			
Avg. Stride Length [m]	5.8	7.4	7.5	7.7	7.6	7.6	7.3	7.2			



Report Created: Sat 3 August 2024 14:17 GMT+10

[] Ranking at each section and finish

-:--- No data available at this section

NA No data available



Page 8/10



Horse/Jockey Name	Devine Falls
Final Rank	7
Fastest Section Time (Section)	0:10.71 (Overall)
Top Speed [km/h] (Section)	62.8 (800m)
Race State	Finished



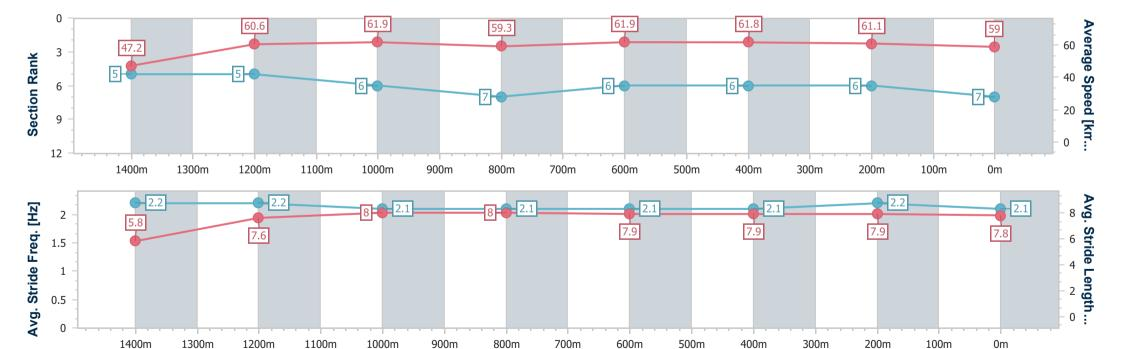
Race 3: SKYPOINT Class 3 Handicap - 1540m



03 August 2024 - 13:54

Track Rating: Synthetic, Weather: Fine, Rail Position: True

Section	Overall	1400m	1200m	1000m	800m	600m	400m	200m			
Section Times	1:34.04 [7] (0:10.71)	1:23.33 [5] (0:11.85)	1:11.48 [5] (0:11.63)	0:59.85 [6] (0:12.21)	0:47.64 [7] (0:11.76)	0:35.88 [6] (0:11.74)	0:24.14 [6] (0:11.85)	0:12.29 [6] (0:12.29)			
Average Speed [km/h]	47.2	60.6	61.9	59.3	61.9	61.8	61.1	59.0			
Top Speed [km/h]	61.5	61.9	62.7	60.9	62.8	62.8	61.8	61.0			
Avg. Dist. to Rail [m]	4.0	0.7	0.2	0.9	1.9	2.2	3.3	5.0			
Avg. Stride Freq. [Hz]	2.2	2.2	2.1	2.1	2.1	2.1	2.2	2.1			
Avg. Stride Length [m]	5.8	7.6	8.0	8.0	7.9	7.9	7.9	7.8			



Report Created: Sat 3 August 2024 14:17 GMT+10

[] Ranking at each section and finish

-:--- No data available at this section





# Horse/Jockey Name Final Rank Fastest Section Time (Section) Top Speed [km/h] (Section) Race State Kellers Shelter 8 0:10.88 (Overall) 64.0 (1200m) Finished



# Aquis Park Gold Coast Poly QLD Professional

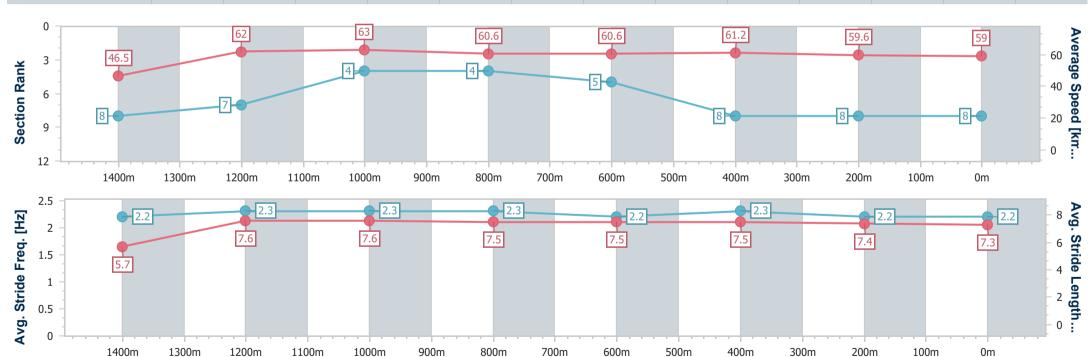
Race 3: SKYPOINT Class 3 Handicap - 1540m



03 August 2024 - 13:54

Track Rating: Synthetic, Weather: Fine, Rail Position: True

Section	Overall	1400m	1200m	1000m	800m	600m	400m	200m			
Section Times	1:34.42 [8] (0:10.88)	1:23.54 [8] (0:11.77)	1:11.77 [7] (0:11.42)	1:00.35 [4] (0:12.00)	0:48.35 [4] (0:12.04)	0:36.31 [5] (0:11.90)	0:24.41 [8] (0:12.14)	0:12.27 [8] (0:12.27)			
Average Speed [km/h]	46.5	62.0	63.0	60.6	60.6	61.2	59.6	59.0			
Top Speed [km/h]	60.6	63.7	64.0	61.7	61.9	62.4	60.3	59.9			
Avg. Dist. to Rail [m]	7.2	1.7	1.7	2.8	2.9	2.7	2.7	3.1			
Avg. Stride Freq. [Hz]	2.2	2.3	2.3	2.3	2.2	2.3	2.2	2.2			
Avg. Stride Length [m]	5.7	7.6	7.6	7.5	7.5	7.5	7.4	7.3			



Report Created: Sat 3 August 2024 14:17 GMT+10

[] Ranking at each section and finish

-:--- No data available at this section

NA No data available



Page 10/10



# Race 4: REEF UNLIMITED Maiden Handicap - 1540m





Track Rating: Synthetic, Weather: Fine, Rail Position: True

Section Field		5				Overall 1:33.57 (0:10.35)	1400m 1:23.22 (0:11.87)	1200m 1:11.35 (0:11.35)	1000m 1:00.00 (0:11.94)	800m 0:48.06 (0:11.91)	600m 0:36.15 (0:11.69)	400m 0:24.46 (0:12.22)	Last 600m 0:36.15	
Rank	TAB	B Horse/Jockey	Barrier	Top Speed [km/h]	Fastest Section									Distance Travelled [m]
1	6	EASTOWN	8	64.3	0:10.49	1:33.57 [1]	1:23.08 [4]	1:11.05 [7]	0:59.64 [7]	0:47.64 [7]	0:35.78 [6]	0:23.97 [5]	0:35.78	
		Yvette Lewis		1200m	Overall	(0:10.49)	(0:12.03)	(0:11.41)	(0:12.00)	(0:11.86)	(0:11.81)	(0:11.86)		
2	4	CAPITAL BOSS	6	63.8	0:10.80	1:33.61 [2]	1:22.81 [9]	1:10.86 [10]	0:59.44 [10]	0:47.40 [11]	0:35.48 [10]	0:23.88 [8]	0:35.48	-5
		Paul Hammersley		1200m	Overall	(0:10.80)	(0:11.95)	(0:11.42)	(0:12.04)	(0:11.92)	(0:11.60)	(0:11.79)		
3	13	OPTIMUS MAXIMUS	9	64.5	0:10.35	1:33.68 [3]	1:23.33 [1]	1:11.46 [1]	1:00.11 [1]	0:48.17 [1]	0:36.26 [1]	0:24.44 [2]	0:36.26	-4
		Shania Willis		1200m	Overall	(0:10.35)	(0:11.87)	(0:11.35)	(0:11.94)	(0:11.91)	(0:11.82)	(0:12.09)		
4	14	PRIDE OF PASSION	12	64.3	0:10.47	1:34.10 [4]	1:23.63 [3]	1:11.80 [2]	1:00.36 [3]	0:48.33 [5]	0:36.39 [5]	0:24.62 [4]	0:36.39	-4
		Dan McGillivray		1200m	Overall	(0:10.47)	(0:11.83)	(0:11.44)	(0:12.03)	(0:11.94)	(0:11.77)	(0:12.11)		
5	8	WINDY WHEELS	2	65.8	0:10.43	1:34.24 [5]	1:23.81 [2]	1:11.86 [3]	1:00.53 [2]	0:48.65 [2]	0:36.80 [2]	0:25.13 [1]	0:36.80	-10
		Wanderson D'Avila		1200m	Overall	(0:10.43)	(0:11.95)	(0:11.33)	(0:11.88)	(0:11.85)	(0:11.67)	(0:12.35)		
6	7	SWITZERLAND SUN	1	63.5	0:11.04	1:34.27 [6]	1:23.23 [11]	1:11.60 [8]	1:00.16 [8]	0:48.51 [4]	0:36.62 [4]	0:24.88 [3]	0:36.62	-12
		Girish Goomany		1200m	Overall	(0:11.04)	(0:11.63)	(0:11.44)	(0:11.65)	(0:11.89)	(0:11.74)	(0:12.23)		
7	10	HONOUR BRIGHT	7	64.3	0:11.00	1:34.49 [7]	1:23.49 [10]	1:11.64 [11]	1:00.11 [11]	0:48.36 [9]	0:36.58 [8]	0:24.78 [7]	0:36.58	-8
		Noriyuki Masuda		1200m	Overall	(0:11.00)	(0:11.85)	(0:11.53)	(0:11.75)	(0:11.78)	(0:11.80)	(0:12.31)		
8	5	SMOKIN MATCH	5	64.6	0:11.24	1:34.52 [8]	1:23.28 [12]	1:11.47 [12]	1:00.05 [12]	0:48.16 [12]	0:36.20 [12]	0:24.30 [12]	0:36.20	+3
		Kirk Matheson		1200m	Overall	(0:11.24)	(0:11.81)	(0:11.42)	(0:11.89)	(0:11.96)	(0:11.90)	(0:12.12)		
9	12	MIDNIGHT SEAS	10	64.4	0:10.71	1:34.62 [9]	1:23.91 [8]	1:11.87 [9]	1:00.49 [9]	0:48.47 [10]	0:36.49 [11]	0:24.44 [11]	0:36.49	+3
		Rob Thorburn		1200m	Overall	(0:10.71)	(0:12.04)	(0:11.38)	(0:12.02)	(0:11.98)	(0:12.05)	(0:12.24)		
10	2	TRAPEZE FLYER	13	65.0	0:10.57	1:34.91 [10]	1:24.34 [6]	1:12.45 [6]	1:01.11 [4]	0:49.21 [3]	0:37.32 [3]	0:25.21 [6]	0:37.32	+5
		Corey Sutherland		1200m	Overall	(0:10.57)	(0:11.89)	(0:11.34)	(0:11.90)	(0:11.89)	(0:12.11)	(0:12.40)		

Scratched: Loyalty Counts (#3), More Elements (#1)

Report Created: Sat 3 August 2024 14:47 GMT+10 (Note: Timing is based on position data)

[] Ranking at each section and finish .:-.-- No data available at this section

NA No data available

SCN Saddle cloth number

DNF Did not finishDNT Did not track



Page 1/16



# Race 4: REEF UNLIMITED Maiden Handicap - 1540m



03 August 2024 - 14:28

Track Rating: Synthetic, Weather: Fine, Rail Position: True

Section Field		3				Overall 1:33.57 (0:10.35)	1400m 1:23.22 (0:11.87)	1200m 1:11.35 (0:11.35)	1000m 1:00.00 (0:11.94)	800m 0:48.06 (0:11.91)	600m 0:36.15 (0:11.69)	400m 0:24.46 (0:12.22)	Last 600m 0:36.15	
Rank	TAB	B Horse/Jockey	Barrier	Top Speed [km/h]	Fastest Section									Distance Travelled [m]
11	9	MISS HONEYCOMB	4	64.2	0:10.66	1:36.90 [11]	1:26.24 [7]	1:14.47 [5]	1:02.98 [6]	0:50.97 [6]	0:39.02 [7]	0:26.76 [10]	0:39.02	+6
		Amy Graham		1200m	Overall	(0:10.66)	(0:11.77)	(0:11.49)	(0:12.01)	(0:11.95)	(0:12.26)	(0:12.95)		
12	11	A ROYAL SORT	3	64.3	0:10.53	1:37.24 [12]	1:26.71 [5]	1:14.82 [4]	1:03.34 [5]	0:51.24 [8]	0:39.15 [9]	0:27.23 [9]	0:39.15	-12
		Casey Waddell		600m	Overall	(0:10.53)	(0:11.89)	(0:11.48)	(0:12.10)	(0:12.09)	(0:11.92)	(0:12.79)		

Scratched: Loyalty Counts (#3), More Elements (#1)





NA

No data available at this section No data available

SCN Saddle cloth number DNF Did not finish



DNT



#### Race 4: REEF UNLIMITED Maiden Handicap - 1540m



03 August 2024 - 14:28

Track Rating: Synthetic, Weather: Fine, Rail Position: True

 
 Section
 200m
 Last 600m

 Field Times
 0:12.24 (0:12.24)
 0:36.15

						,			
Rank	TAB	Horse/Jockey	Barrier	Top Speed [km/h]	Fastest Section		Margin		Distance Travelled [m]
1	6	EASTOWN	8	64.3	0:10.49	0:12.11 [3]	1:33.57	0:35.78	
		Yvette Lewis		1200m	Overall	(0:12.11)			
2	4	CAPITAL BOSS	6	63.8	0:10.80	0:12.09 [4]	0.2L	0:35.48	-5
		Paul Hammersley		1200m	Overall	(0:12.09)			
3	13	OPTIMUS MAXIMUS	9	64.5	0:10.35	0:12.35 [1]	0.6L	0:36.26	-4
		Shania Willis		1200m	Overall	(0:12.35)			
4	14	PRIDE OF PASSION	12	64.3	0:10.47	0:12.51 [5]	2.9L	0:36.39	-4
		Dan McGillivray		1200m	Overall	(0:12.51)			
5	8	WINDY WHEELS	2	65.8	0:10.43	0:12.78 [2]	3.7L	0:36.80	-10
		Wanderson D'Avila		1200m	Overall	(0:12.78)			
6	7	SWITZERLAND SUN	1	63.5	0:11.04	0:12.65 [6]	3.9L	0:36.62	-12
		Girish Goomany		1200m	Overall	(0:12.65)			
7	10	HONOUR BRIGHT	7	64.3	0:11.00	0:12.47 [7]	5.2L	0:36.58	-8
		Noriyuki Masuda		1200m	Overall	(0:12.47)			
8	5	SMOKIN MATCH	5	64.6	0:11.24	0:12.18 [9]	5.4L	0:36.20	+3
		Kirk Matheson		1200m	Overall	(0:12.18)			
9	12	MIDNIGHT SEAS	10	64.4	0:10.71	0:12.20 [10]	5.9L	0:36.49	+3
		Rob Thorburn		1200m	Overall	(0:12.20)			
10	2	TRAPEZE FLYER	13	65.0	0:10.57	0:12.81 [8]	7.4L	0:37.32	+5
		Corey Sutherland		1200m	Overall	(0:12.81)			

Scratched: Loyalty Counts (#3), More Elements (#1)

Report Created: Sat 3 August 2024 14:47 GMT+10 (Note: Timing is based on position data)

[] Ranking at each section and finish .:-.-- No data available at this section

NA No data available

SCN Saddle cloth number
DNF Did not finish
DNT Did not track





#### Race 4: REEF UNLIMITED Maiden Handicap - 1540m



03 August 2024 - 14:28

Track Rating: Synthetic, Weather: Fine, Rail Position: True

 
 Section
 200m
 Last 600m

 Field Times
 0:12.24 (0:12.24)
 0:36.15

Rank	TAB	B Horse/Jockey	Barrier	Top Speed [km/h]	Fastest Section		Margin			Distance Travelled [m]
11	9	MISS HONEYCOMB	4	64.2	0:10.66	0:13.81 [12]	18.9L		0:39.02	+6
		Amy Graham		1200m	Overall	(0:13.81)				
12	11	A ROYAL SORT	3	64.3	0:10.53	0:14.44 [11]	20.9L		0:39.15	-12
		Casey Waddell		600m	Overall	(0:14.44)				

Scratched: Loyalty Counts (#3), More Elements (#1)







Horse/Jockey Name	Eastown
Final Rank	1
Fastest Section Time (Section)	0:10.49 (Overall)
Top Speed [km/h] (Section)	64.3 (1200m)
Race State	Finished



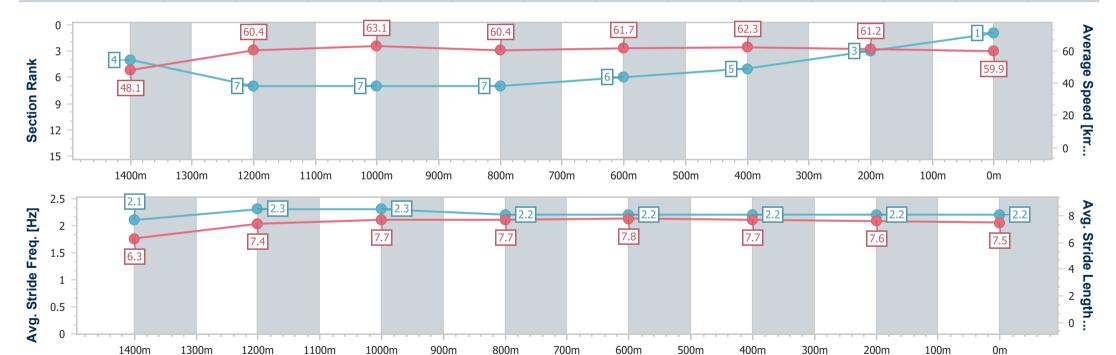
Race 4: REEF UNLIMITED Maiden Handicap - 1540m



03 August 2024 - 14:28

Track Rating: Synthetic, Weather: Fine, Rail Position: True

Section	Overall	1400m	1200m	1000m	800m	600m	400m	200m			
Section Times	1:33.57 [1] (0:10.49)	1:23.08 [4] (0:12.03)	1:11.05 [7] (0:11.41)	0:59.64 [7] (0:12.00)	0:47.64 [7] (0:11.86)	0:35.78 [6] (0:11.81)	0:23.97 [5] (0:11.86)	0:12.11 [3] (0:12.11)			
Average Speed [km/h]	48.1	60.4	63.1	60.4	61.7	62.3	61.2	59.9			
Top Speed [km/h]	61.3	61.8	64.3	63.0	62.4	63.2	61.9	60.9			
Avg. Dist. to Rail [m]	6.2	1.4	2.1	2.3	2.6	4.2	5.1	6.2			
Avg. Stride Freq. [Hz]	2.1	2.3	2.3	2.2	2.2	2.2	2.2	2.2			
Avg. Stride Length [m]	6.3	7.4	7.7	7.7	7.8	7.7	7.6	7.5			



Report Created: Sat 3 August 2024 14:47 GMT+10

[] Ranking at each section and finish

-:--- No data available at this section





Horse/Jockey Name	Capital Boss
Final Rank	2
Fastest Section Time (Section)	0:10.80 (Overall)
Top Speed [km/h] (Section)	63.8 (1200m)
Race State	Finished



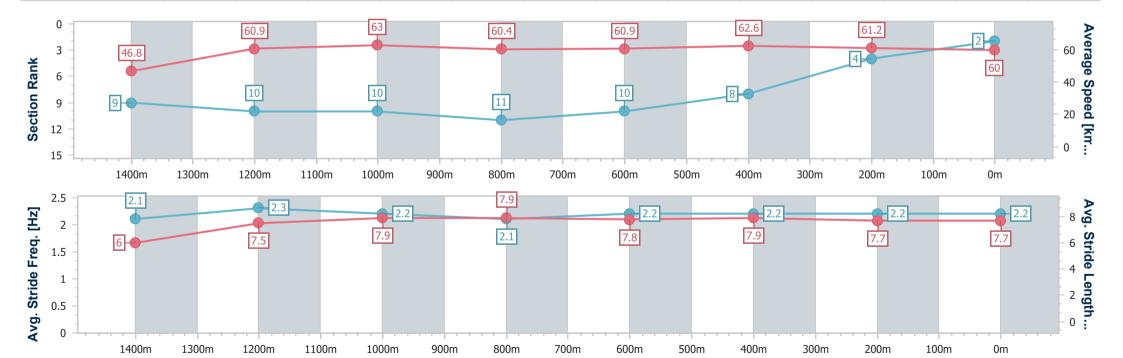
Race 4: REEF UNLIMITED Maiden Handicap - 1540m



03 August 2024 - 14:28

Track Rating: Synthetic, Weather: Fine, Rail Position: True

Section	Overall	1400m	1200m	1000m	800m	600m	400m	200m			
Section Times	1:33.61 [2] (0:10.80)	1:22.81 [9] (0:11.95)	1:10.86 [10] (0:11.42)	0:59.44 [10] (0:12.04)	0:47.40 [11] (0:11.92)	0:35.48 [10] (0:11.60)	0:23.88 [8] (0:11.79)	0:12.09 [4] (0:12.09)			
Average Speed [km/h]	46.8	60.9	63.0	60.4	60.9	62.6	61.2	60.0			
Top Speed [km/h]	60.1	63.1	63.8	63.4	63.0	63.2	61.9	60.3			
Avg. Dist. to Rail [m]	5.3	1.3	1.9	3.0	1.6	1.9	1.6	1.3			
Avg. Stride Freq. [Hz]	2.1	2.3	2.2	2.1	2.2	2.2	2.2	2.2			
Avg. Stride Length [m]	6.0	7.5	7.9	7.9	7.8	7.9	7.7	7.7			



Report Created: Sat 3 August 2024 14:47 GMT+10

[] Ranking at each section and finish

-:--- No data available at this section





# Horse/Jockey Name Optimus Maximus Final Rank 3 Fastest Section Time (Section) Top Speed [km/h] (Section) 64.5 (1200m) Race State Finished



# Aquis Park Gold Coast Poly QLD Professional

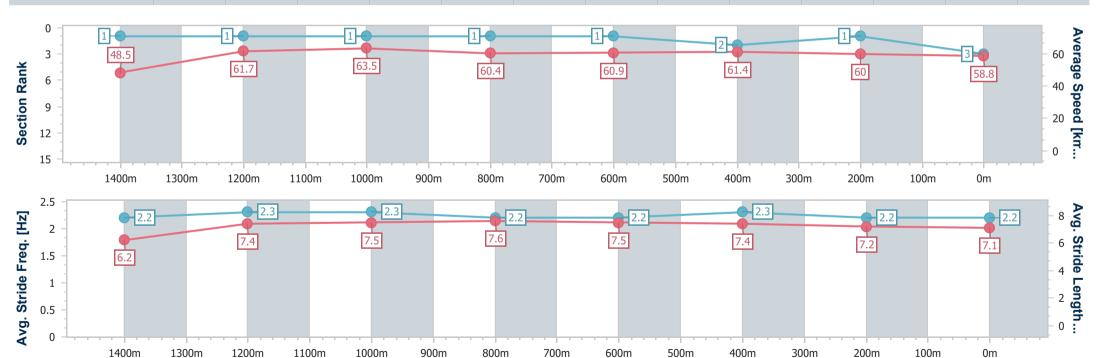
Race 4: REEF UNLIMITED Maiden Handicap - 1540m



03 August 2024 - 14:28

Track Rating: Synthetic, Weather: Fine, Rail Position: True

Section	Overall	1400m	1200m	1000m	800m	600m	400m	200m			
Section Times	1:33.68 [3] (0:10.35)	1:23.33 [1] (0:11.87)	1:11.46 [1] (0:11.35)	1:00.11 [1] (0:11.94)	0:48.17 [1] (0:11.91)	0:36.26 [1] (0:11.82)	0:24.44 [2] (0:12.09)	0:12.35 [1] (0:12.35)			
Average Speed [km/h]	48.5	61.7	63.5	60.4	60.9	61.4	60.0	58.8			
Top Speed [km/h]	62.8	62.9	64.5	62.2	62.4	62.8	60.3	59.6			
Avg. Dist. to Rail [m]	7.7	1.8	1.1	1.0	1.8	1.9	3.8	5.0			
Avg. Stride Freq. [Hz]	2.2	2.3	2.3	2.2	2.2	2.3	2.2	2.2			
Avg. Stride Length [m]	6.2	7.4	7.5	7.6	7.5	7.4	7.2	7.1			



Report Created: Sat 3 August 2024 14:47 GMT+10

[] Ranking at each section and finish

-:--- No data available at this section





# Horse/Jockey Name Pride Of Passion Final Rank 4 Fastest Section Time (Section) 0:10.47 (Overall) Top Speed [km/h] (Section) 64.3 (1200m) Race State Finished



# Aquis Park Gold Coast Poly QLD Professional

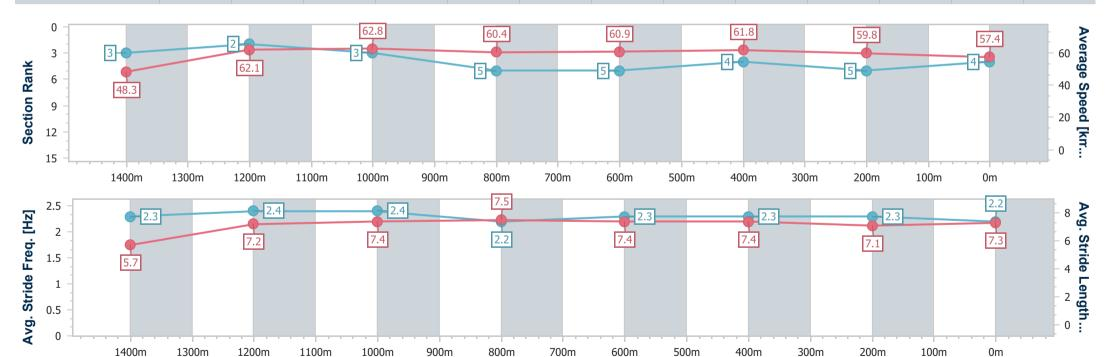
Race 4: REEF UNLIMITED Maiden Handicap - 1540m



03 August 2024 - 14:28

Track Rating: Synthetic, Weather: Fine, Rail Position: True

Section	Overall	1400m	1200m	1000m	800m	600m	400m	200m		
Section Times	1:34.10 [4] (0:10.47)	1:23.63 [3] (0:11.83)	1:11.80 [2] (0:11.44)	1:00.36 [3] (0:12.03)	0:48.33 [5] (0:11.94)	0:36.39 [5] (0:11.77)	0:24.62 [4] (0:12.11)	0:12.51 [5] (0:12.51)		
Average Speed [km/h]	48.3	62.1	62.8	60.4	60.9	61.8	59.8	57.4		
Top Speed [km/h]	61.7	62.8	64.3	61.5	62.5	63.7	61.7	58.4		
Avg. Dist. to Rail [m]	8.3	2.5	2.6	1.9	2.3	1.8	3.3	5.3		
Avg. Stride Freq. [Hz]	2.3	2.4	2.4	2.2	2.3	2.3	2.3	2.2		
Avg. Stride Length [m]	5.7	7.2	7.4	7.5	7.4	7.4	7.1	7.3		



Report Created: Sat 3 August 2024 14:47 GMT+10

[] Ranking at each section and finish

-:--- No data available at this section

NA No data available



Page 8/16



Horse/Jockey Name	Windy Wheels
Final Rank	5
Fastest Section Time (Section)	0:10.43 (Overall)
Top Speed [km/h] (Section)	65.8 (1200m)
Race State	Finished



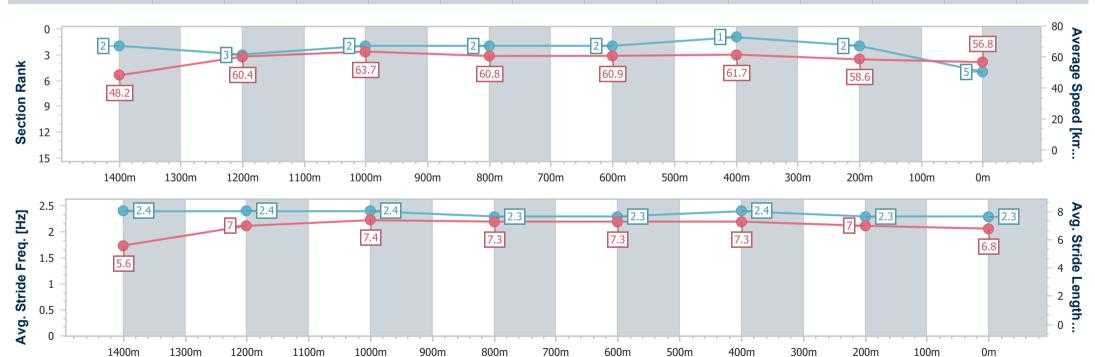
Race 4: REEF UNLIMITED Maiden Handicap - 1540m



03 August 2024 - 14:28

Track Rating: Synthetic, Weather: Fine, Rail Position: True

Section	Overall	1400m	1200m	1000m	800m	600m	400m	200m			
Section Times	1:34.24 [5] (0:10.43)	1:23.81 [2] (0:11.95)	1:11.86 [3] (0:11.33)	1:00.53 [2] (0:11.88)	0:48.65 [2] (0:11.85)	0:36.80 [2] (0:11.67)	0:25.13 [1] (0:12.35)	0:12.78 [2] (0:12.78)			
Average Speed [km/h]	48.2	60.4	63.7	60.8	60.9	61.7	58.6	56.8			
Top Speed [km/h]	62.4	61.8	65.8	62.4	61.7	63.4	60.3	58.7			
Avg. Dist. to Rail [m]	2.8	0.3	1.7	1.2	0.4	0.9	2.2	4.5			
Avg. Stride Freq. [Hz]	2.4	2.4	2.4	2.3	2.3	2.4	2.3	2.3			
Avg. Stride Length [m]	5.6	7.0	7.4	7.3	7.3	7.3	7.0	6.8			



Report Created: Sat 3 August 2024 14:47 GMT+10

[] Ranking at each section and finish

-:--- No data available at this section





Horse/Jockey Name	Switzerland Sun
Final Rank	6
Fastest Section Time (Section)	0:11.04 (Overall)
Top Speed [km/h] (Section)	63.5 (1200m)
Race State	Finished



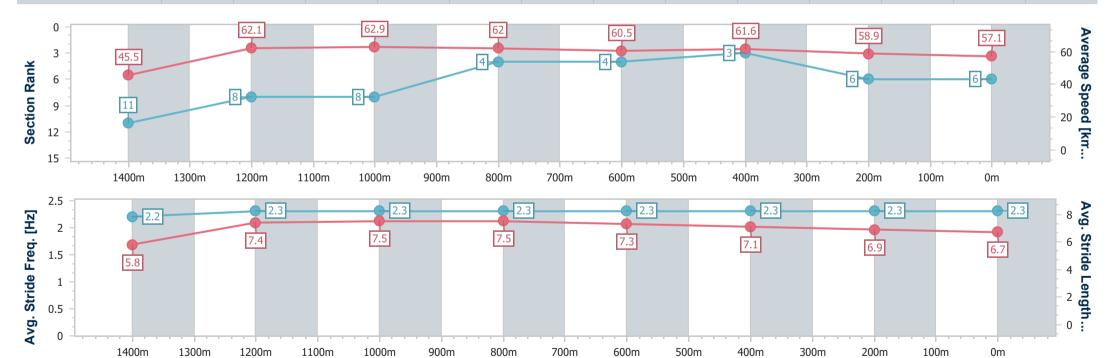
Race 4: REEF UNLIMITED Maiden Handicap - 1540m



03 August 2024 - 14:28

Track Rating: Synthetic, Weather: Fine, Rail Position: True

Section	Overall	1400m	1200m	1000m	800m	600m	400m	200m		
Section Times	1:34.27 [6] (0:11.04)	1:23.23 [11] (0:11.63)	1:11.60 [8] (0:11.44)	1:00.16 [8] (0:11.65)	0:48.51 [4] (0:11.89)	0:36.62 [4] (0:11.74)	0:24.88 [3] (0:12.23)	0:12.65 [6] (0:12.65)		
Average Speed [km/h]	45.5	62.1	62.9	62.0	60.5	61.6	58.9	57.1		
Top Speed [km/h]	60.4	63.3	63.5	63.3	61.8	62.3	60.4	58.4		
Avg. Dist. to Rail [m]	2.8	0.3	0.3	0.1	0.6	0.7	1.1	1.4		
Avg. Stride Freq. [Hz]	2.2	2.3	2.3	2.3	2.3	2.3	2.3	2.3		
Avg. Stride Length [m]	5.8	7.4	7.5	7.5	7.3	7.1	6.9	6.7		



Report Created: Sat 3 August 2024 14:47 GMT+10

[] Ranking at each section and finish

-:--- No data available at this section

NA No data available



Page 10/16



# Horse/Jockey Name Final Rank 7 Fastest Section Time (Section) Top Speed [km/h] (Section) Race State Honour Bright 7 64.3 (1200m) Finished



# Aquis Park Gold Coast Poly QLD Professional

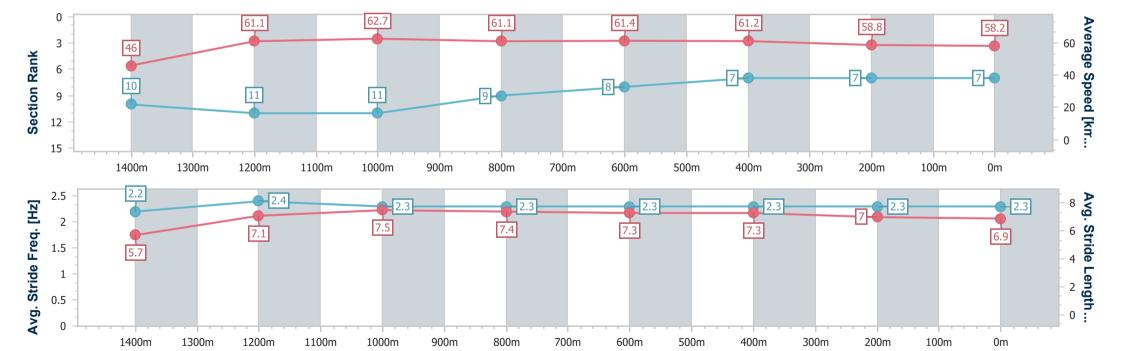
Race 4: REEF UNLIMITED Maiden Handicap - 1540m



03 August 2024 - 14:28

Track Rating: Synthetic, Weather: Fine, Rail Position: True

Section	Overall	1400m	1200m	1000m	800m	600m	400m	200m			
Section Times	1:34.49 [7] (0:11.00)	1:23.49 [10] (0:11.85)	1:11.64 [11] (0:11.53)	1:00.11 [11] (0:11.75)	0:48.36 [9] (0:11.78)	0:36.58 [8] (0:11.80)	0:24.78 [7] (0:12.31)	0:12.47 [7] (0:12.47)			
Average Speed [km/h]	46.0	61.1	62.7	61.1	61.4	61.2	58.8	58.2			
Top Speed [km/h]	60.4	62.8	64.3	63.0	62.3	62.9	59.9	59.1			
Avg. Dist. to Rail [m]	6.1	1.1	0.6	0.3	0.5	1.2	1.9	3.2			
Avg. Stride Freq. [Hz]	2.2	2.4	2.3	2.3	2.3	2.3	2.3	2.3			
Avg. Stride Length [m]	5.7	7.1	7.5	7.4	7.3	7.3	7.0	6.9			



Report Created: Sat 3 August 2024 14:47 GMT+10

[] Ranking at each section and finish

-:--- No data available at this section

NA No data available



Page 11/16



# Horse/Jockey Name Smokin Match Final Rank 8 Fastest Section Time (Section) 0:11.24 (Overall) Top Speed [km/h] (Section) 64.6 (1200m) Race State Finished



# Aquis Park Gold Coast Poly QLD Professional

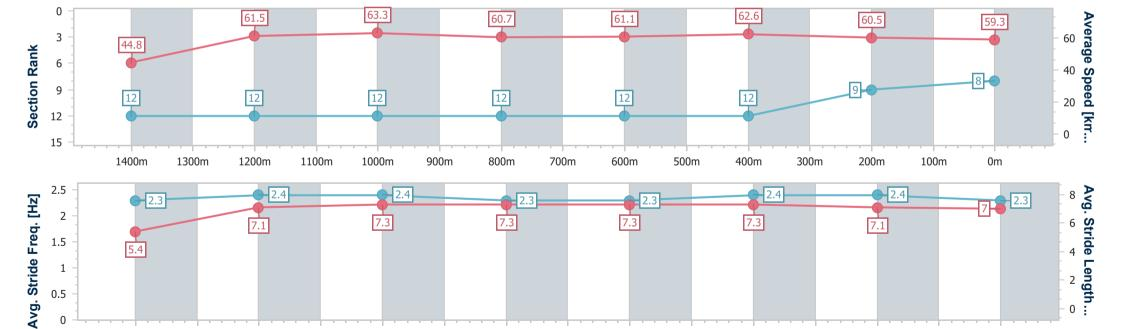
Race 4: REEF UNLIMITED Maiden Handicap - 1540m



03 August 2024 - 14:28

Track Rating: Synthetic, Weather: Fine, Rail Position: True

Section	Overall	1400m	1200m	1000m	800m	600m	400m	200m			
Section Times	1:34.52 [8] (0:11.24)	1:23.28 [12] (0:11.81)	1:11.47 [12] (0:11.42)	1:00.05 [12] (0:11.89)	0:48.16 [12] (0:11.96)	0:36.20 [12] (0:11.90)	0:24.30 [12] (0:12.12)	0:12.18 [9] (0:12.18)			
Average Speed [km/h]	44.8	61.5	63.3	60.7	61.1	62.6	60.5	59.3			
Top Speed [km/h]	58.7	64.0	64.6	64.1	63.0	63.8	61.4	60.5			
Avg. Dist. to Rail [m]	4.7	1.2	2.4	1.9	2.9	6.1	7.3	8.4			
Avg. Stride Freq. [Hz]	2.3	2.4	2.4	2.3	2.3	2.4	2.4	2.3			
Avg. Stride Length [m]	5.4	7.1	7.3	7.3	7.3	7.3	7.1	7.0			



700m

600m

500m

400m

300m

200m

Report Created: Sat 3 August 2024 14:47 GMT+10

1300m

1200m

1100m

1000m

900m

800m

[] Ranking at each section and finish

-:--- No data available at this section

1400m

NA No data available



100m

0m



# Horse/Jockey Name Midnight Seas Final Rank 9 Fastest Section Time (Section) 0:10.71 (Overall) Top Speed [km/h] (Section) 64.4 (1200m) Race State Finished



# Aquis Park Gold Coast Poly QLD Professional

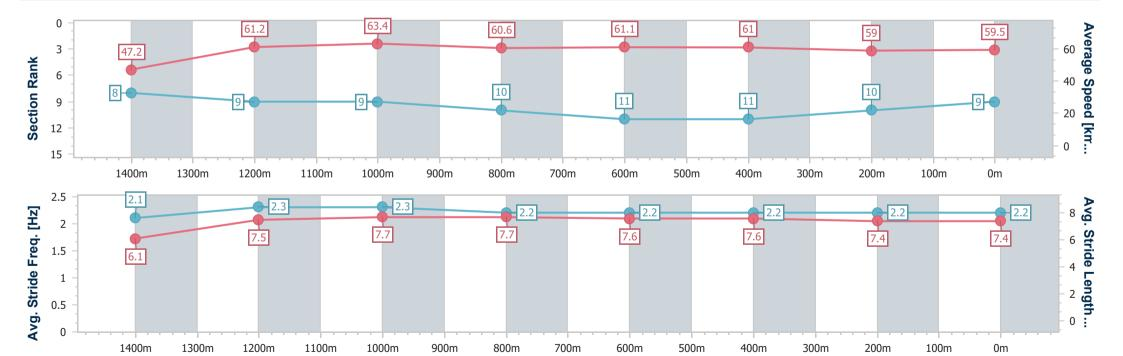
Race 4: REEF UNLIMITED Maiden Handicap - 1540m



03 August 2024 - 14:28

Track Rating: Synthetic, Weather: Fine, Rail Position: True

Section	Overall	1400m	1200m	1000m	800m	600m	400m	200m		
Section Times	1:34.62 [9] (0:10.71)	1:23.91 [8] (0:12.04)	1:11.87 [9] (0:11.38)	1:00.49 [9] (0:12.02)	0:48.47 [10] (0:11.98)	0:36.49 [11] (0:12.05)	0:24.44 [11] (0:12.24)	0:12.20 [10] (0:12.20)		
Average Speed [km/h]	47.2	61.2	63.4	60.6	61.1	61.0	59.0	59.5		
Top Speed [km/h]	61.4	63.0	64.4	63.3	63.0	63.5	59.9	60.3		
Avg. Dist. to Rail [m]	8.2	3.1	4.0	3.5	3.5	4.1	2.7	4.6		
Avg. Stride Freq. [Hz]	2.1	2.3	2.3	2.2	2.2	2.2	2.2	2.2		
Avg. Stride Length [m]	6.1	7.5	7.7	7.7	7.6	7.6	7.4	7.4		



Report Created: Sat 3 August 2024 14:47 GMT+10

[] Ranking at each section and finish

-:--- No data available at this section

NA No data available



Page 13/16



# Horse/Jockey Name Final Rank fastest Section Time (Section) Top Speed [km/h] (Section) Race State Trapeze Flyer 0:10.57 (Overall) 65.0 (1200m) Finished



# Aquis Park Gold Coast Poly QLD Professional

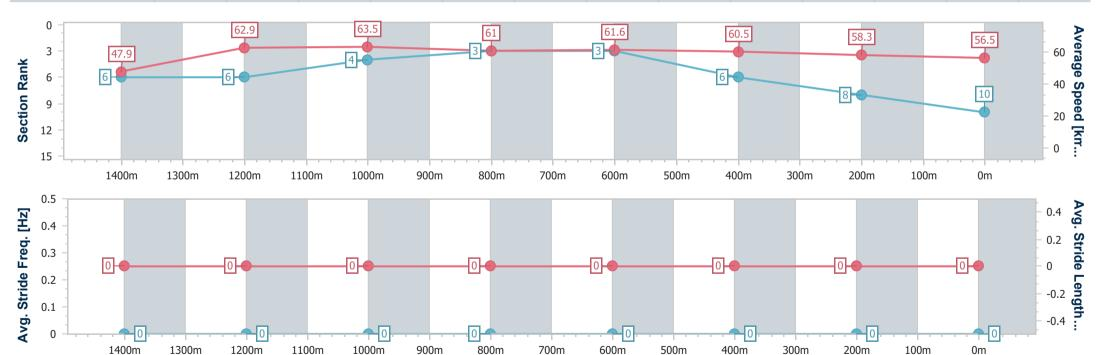
Race 4: REEF UNLIMITED Maiden Handicap - 1540m



03 August 2024 - 14:28

Track Rating: Synthetic, Weather: Fine, Rail Position: True

Section	Overall	1400m	1200m	1000m	800m	600m	400m	200m			
Section Times	1:34.91 [10] (0:10.57)	1:24.34 [6] (0:11.89)	1:12.45 [6] (0:11.34)	1:01.11 [4] (0:11.90)	0:49.21 [3] (0:11.89)	0:37.32 [3] (0:12.11)	0:25.21 [6] (0:12.40)	0:12.81 [8] (0:12.81)			
Average Speed [km/h]	47.9	62.9	63.5	61.0	61.6	60.5	58.3	56.5			
Top Speed [km/h]	61.5	64.4	65.0	62.4	62.5	62.2	59.3	57.9			
Avg. Dist. to Rail [m]	11.0	4.9	4.1	3.3	2.9	2.9	3.5	5.2			
Avg. Stride Freq. [Hz]											
Avg. Stride Length [m]		,-									



Report Created: Sat 3 August 2024 14:47 GMT+10

[] Ranking at each section and finish

-:--- No data available at this section





# Horse/Jockey Name Miss Honeycomb Final Rank 11 Fastest Section Time (Section) 0:10.66 (Overall) Top Speed [km/h] (Section) 64.2 (1200m) Race State Finished



# Aquis Park Gold Coast Poly QLD Professional

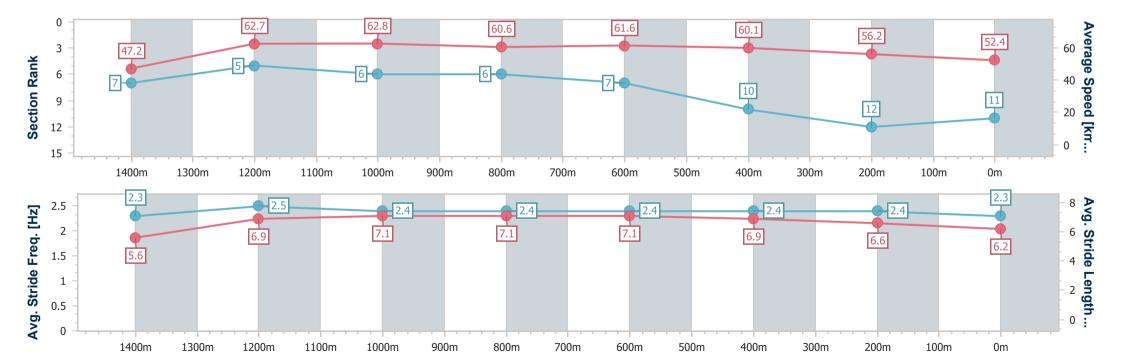
Race 4: REEF UNLIMITED Maiden Handicap - 1540m



03 August 2024 - 14:28

Track Rating: Synthetic, Weather: Fine, Rail Position: True

Section	Overall	1400m	1200m	1000m	800m	600m	400m	200m			
Section Times	1:36.90 [11] (0:10.66)	1:26.24 [7] (0:11.77)	1:14.47 [5] (0:11.49)	1:02.98 [6] (0:12.01)	0:50.97 [6] (0:11.95)	0:39.02 [7] (0:12.26)	0:26.76 [10] (0:12.95)	0:13.81 [12] (0:13.81)			
Average Speed [km/h]	47.2	62.7	62.8	60.6	61.6	60.1	56.2	52.4			
Top Speed [km/h]	62.9	63.6	64.2	61.9	63.2	63.2	58.5	54.9			
Avg. Dist. to Rail [m]	4.3	3.2	3.6	4.0	4.0	4.7	3.9	3.2			
Avg. Stride Freq. [Hz]	2.3	2.5	2.4	2.4	2.4	2.4	2.4	2.3			
Avg. Stride Length [m]	5.6	6.9	7.1	7.1	7.1	6.9	6.6	6.2			



Report Created: Sat 3 August 2024 14:47 GMT+10

[] Ranking at each section and finish

-:--- No data available at this section





# Horse/Jockey Name A Royal Sort Final Rank 12 Fastest Section Time (Section) 0:10.53 (Overall) Top Speed [km/h] (Section) 64.3 (600m) Race State Finished



# Aquis Park Gold Coast Poly QLD Professional

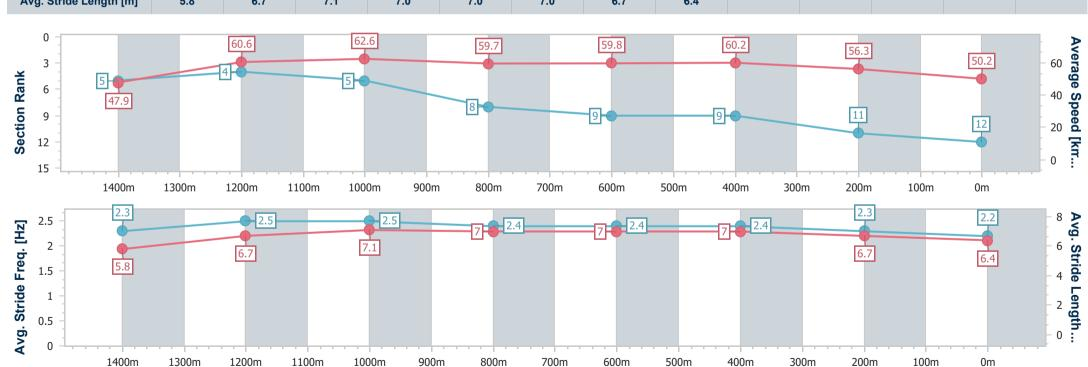
Race 4: REEF UNLIMITED Maiden Handicap - 1540m



03 August 2024 - 14:28

Track Rating: Synthetic, Weather: Fine, Rail Position: True

Section	Overall	1400m	1200m	1000m	800m	600m	400m	200m			
Section Times	1:37.24 [12] (0:10.53)	1:26.71 [5] (0:11.89)	1:14.82 [4] (0:11.48)	1:03.34 [5] (0:12.10)	0:51.24 [8] (0:12.09)	0:39.15 [9] (0:11.92)	0:27.23 [9] (0:12.79)	0:14.44 [11] (0:14.44)			
Average Speed [km/h]	47.9	60.6	62.6	59.7	59.8	60.2	56.3	50.2			
Top Speed [km/h]	61.4	62.9	63.9	61.7	61.5	64.3	58.0	53.0			
Avg. Dist. to Rail [m]	3.4	0.5	1.5	0.7	0.4	0.5	1.0	2.4			
Avg. Stride Freq. [Hz]	2.3	2.5	2.5	2.4	2.4	2.4	2.3	2.2			
Avg. Stride Length [m]	5.8	6.7	7.1	7.0	7.0	7.0	6.7	6.4			



Report Created: Sat 3 August 2024 14:47 GMT+10

[] Ranking at each section and finish

-:--- No data available at this section

NA No data available



Page 16/16



#### Race 5: VILLAGE ROADSHOW THEME PARKS Maiden Plate - 1050m



03 August 2024 - 15:03

Track Rating: Synthetic, Weather: Fine, Rail Position: True

Section Field		5				Overall 1:00.65 (0:04.95)	1000m 0:55.70 (0:10.77)	800m 0:44.93 (0:10.52)	600m 0:34.41 (0:10.75)	400m 0:23.66 (0:11.44)	200m 0:12.22 (0:12.22)		Last 600m 0:34.41	
Rank	TAE	B Horse/Jockey	Barrier	Top Speed [km/h]	Fastest Section							Margin		Distance Travelled [m]
1	1	FAST FUSION	2	70.7	0:04.95	1:00.65 [1]	0:55.70 [1]	0:44.93 [1]	0:34.41 [1]	0:23.66 [1]	0:12.22 [1]	1:00.65	0:34.41	
		Amy Graham		800m	Overall	(0:04.95)	(0:10.77)	(0:10.52)	(0:10.75)	(0:11.44)	(0:12.22)			
2	10	TANGO SPIRIT	9	70.5	0:05.17	1:00.81 [2]	0:55.64 [5]	0:44.32 [6]	0:33.73 [6]	0:22.93 [5]	0:11.67 [4]	0.8L	0:33.73	+2
		Kirk Matheson		800m	Overall	(0:05.17)	(0:11.32)	(0:10.59)	(0:10.80)	(0:11.26)	(0:11.67)			
3	2	JANNIK	8	70.8	0:05.00	1:00.88 [3]	0:55.88 [3]	0:45.06 [2]	0:34.59 [2]	0:23.72 [2]	0:12.23 [2]	1.1L	0:34.59	+4
		Wanderson D'Avila		1000m	Overall	(0:05.00)	(0:10.82)	(0:10.47)	(0:10.87)	(0:11.49)	(0:12.23)			
4	6	HEAVENWOOD	3	69.0	0:04.96	1:00.99 [4]	0:56.03 [2]	0:44.74 [4]	0:34.09 [4]	0:23.28 [4]	0:11.95 [3]	1.6L	0:34.09	+3
		Dan McGillivray		800m	Overall	(0:04.96)	(0:11.29)	(0:10.65)	(0:10.81)	(0:11.33)	(0:11.95)			
5	8	LITERACY	4	69.5	0:05.31	1:01.35 [5]	0:56.04 [6]	0:44.87 [5]	0:34.28 [5]	0:23.45 [6]	0:12.03 [6]	3.6L	0:34.28	-1
		Noriyuki Masuda		800m	Overall	(0:05.31)	(0:11.17)	(0:10.59)	(0:10.83)	(0:11.42)	(0:12.03)			
6	5	DEMES GIRL	1	69.5	0:05.01	1:01.78 [6]	0:56.77 [4]	0:45.90 [3]	0:35.10 [3]	0:24.20 [3]	0:12.59 [5]	5.9L	0:35.10	-1
		Micheal Hellyer		1000m	Overall	(0:05.01)	(0:10.87)	(0:10.80)	(0:10.90)	(0:11.61)	(0:12.59)			
7	7	IKNOWICANFLY	5	68.3	0:05.49	1:01.80 [7]	0:56.31 [7]	0:44.58 [8]	0:33.87 [8]	0:22.90 [8]	0:11.75 [8]	6L	0:33.87	+0
		Shania Willis		800m	Overall	(0:05.49)	(0:11.73)	(0:10.71)	(0:10.97)	(0:11.15)	(0:11.75)			
8	4	BRYDELICIOUS	6	70.2	0:05.61	1:01.85 [8]	0:56.24 [8]	0:45.05 [7]	0:34.47 [7]	0:23.56 [7]	0:12.11 [7]	6.2L	0:34.47	+0
		Rob Thorburn		800m	Overall	(0:05.61)	(0:11.19)	(0:10.58)	(0:10.91)	(0:11.45)	(0:12.11)			

Scratched: Short Approach (#9), Pedrolino (#3)

Report Created: Sat 3 August 2024 15:22 GMT+10 (Note: Timing is based on position data)

[] Ranking at each section and finish .:-..- No data available at this section

NA

No data available

SCN Saddle cloth number
DNF Did not finish
DNT Did not track





Horse/Jockey Name	Fast Fusion
Final Rank	1
Fastest Section Time (Section)	0:04.95 (Overall)
Top Speed [km/h] (Section)	70.7 (800m)
Race State	Finished



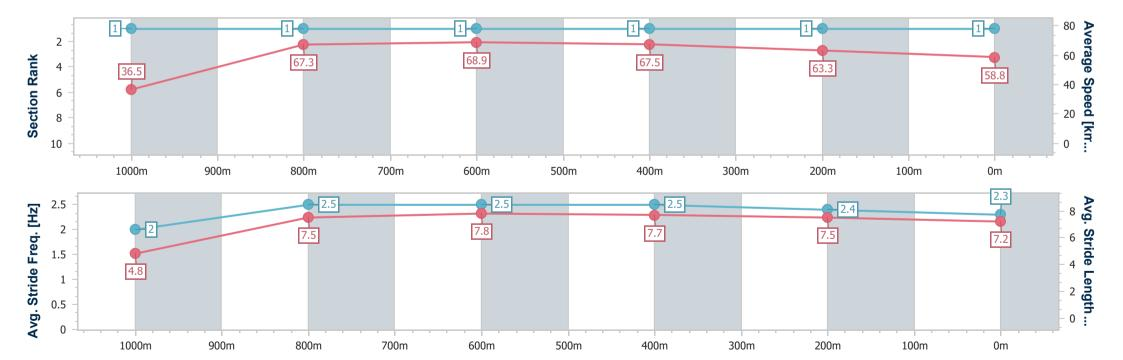
Race 5: VILLAGE ROADSHOW THEME PARKS Maiden Plate - AQUIS PARK
1050m



03 August 2024 - 15:03

Track Rating: Synthetic, Weather: Fine, Rail Position: True

Continu	Overell	4000	000	C00	400	200
Section	Overall	1000m	800m	600m	400m	200m
Section Times	1:00.65 [1] (0:04.95)	0:55.70 [1] (0:10.77)	0:44.93 [1] (0:10.52)	0:34.41 [1] (0:10.75)	0:23.66 [1] (0:11.44)	0:12.22 [1] (0:12.22)
Average Speed [km/h]	36.5	67.3	68.9	67.5	63.3	58.8
Top Speed [km/h]	58.8	69.5	70.7	68.8	65.0	60.2
Avg. Dist. to Rail [m]	1.8	1.4	1.8	1.7	2.5	2.3
Avg. Stride Freq. [Hz]	2.0	2.5	2.5	2.5	2.4	2.3
Avg. Stride Length [m]	4.8	7.5	7.8	7.7	7.5	7.2



Report Created: Sat 3 August 2024 15:22 GMT+10

Ranking at each section and finish []

No data available at this section -0----

No data available NA



Page 2/9



Horse/Jockey Name	Tango Spirit
Final Rank	2
Fastest Section Time (Section)	0:05.17 (Overall)
Top Speed [km/h] (Section)	70.5 (800m)
Race State	Finished



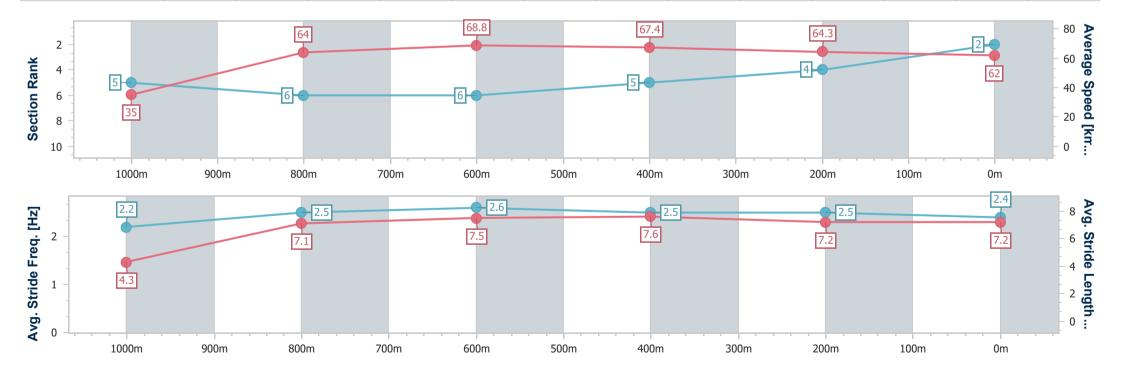
Race 5: VILLAGE ROADSHOW THEME PARKS Maiden Plate - AQUIS PARK
1050m



03 August 2024 - 15:03

Track Rating: Synthetic, Weather: Fine, Rail Position: True

Section	Overall	1000m	800m	600m	400m	200m
Section Times	1:00.81 [2] (0:05.17)	0:55.64 [5] (0:11.32)	0:44.32 [6] (0:10.59)	0:33.73 [6] (0:10.80)	0:22.93 [5] (0:11.26)	0:11.67 [4] (0:11.67)
Average Speed [km/h]	35.0	64.0	68.8	67.4	64.3	62.0
Top Speed [km/h]	55.5	66.8	70.5	69.7	65.8	64.7
Avg. Dist. to Rail [m]	8.0	3.6	2.0	2.3	4.3	7.9
Avg. Stride Freq. [Hz]	2.2	2.5	2.6	2.5	2.5	2.4
Avg. Stride Length [m]	4.3	7.1	7.5	7.6	7.2	7.2



Report Created: Sat 3 August 2024 15:22 GMT+10

Ranking at each section and finish []

No data available at this section -0----

No data available NA



Page 3/9



Horse/Jockey Name	Jannik
Final Rank	3
Fastest Section Time (Section)	0:05.00 (Overall)
Top Speed [km/h] (Section)	70.8 (1000m)
Race State	Finished



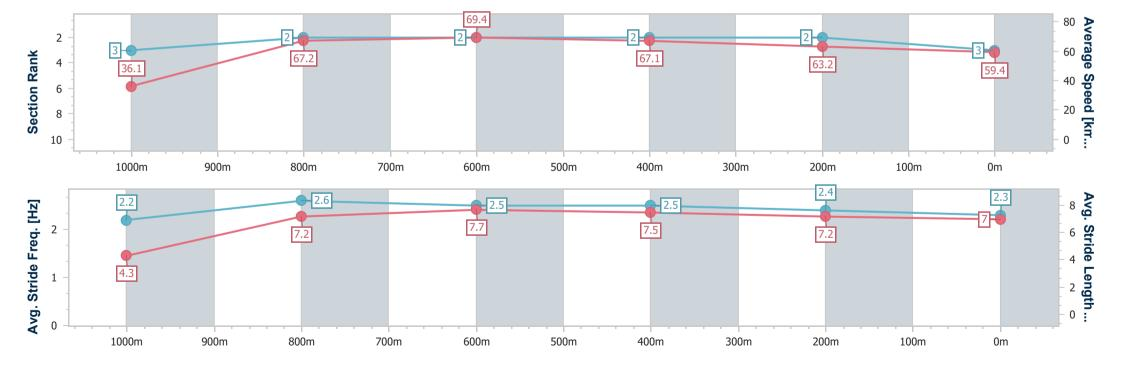
Race 5: VILLAGE ROADSHOW THEME PARKS Maiden Plate - AQUIS PARK
1050m



03 August 2024 - 15:03

Track Rating: Synthetic, Weather: Fine, Rail Position: True

Section	Overall	1000m	800m	600m	400m	200m
Section Times	1:00.88 [3] (0:05.00)	0:55.88 [3] (0:10.82)	0:45.06 [2] (0:10.47)	0:34.59 [2] (0:10.87)	0:23.72 [2] (0:11.49)	0:12.23 [2] (0:12.23)
Average Speed [km/h]	36.1	67.2	69.4	67.1	63.2	59.4
Top Speed [km/h]	57.0	70.8	70.6	69.0	66.0	61.4
Avg. Dist. to Rail [m]	5.5	2.6	1.9	2.6	3.8	6.7
Avg. Stride Freq. [Hz]	2.2	2.6	2.5	2.5	2.4	2.3
Avg. Stride Length [m]	4.3	7.2	7.7	7.5	7.2	7.0



Report Created: Sat 3 August 2024 15:22 GMT+10

Ranking at each section and finish []

No data available at this section -0----

No data available NA



Page 4/9



Horse/Jockey Name	Heavenwood
Final Rank	4
Fastest Section Time (Section)	0:04.96 (Overall)
Top Speed [km/h] (Section)	69.0 (800m)
Race State	Finished

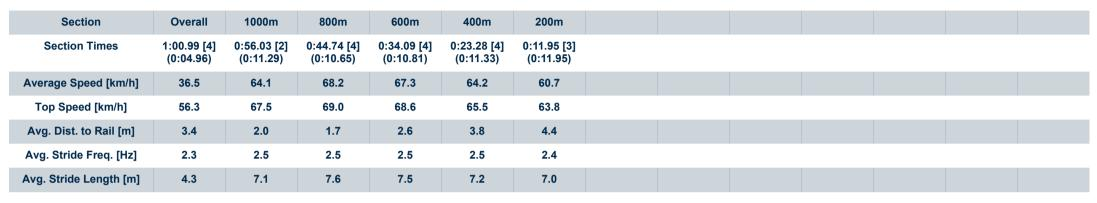


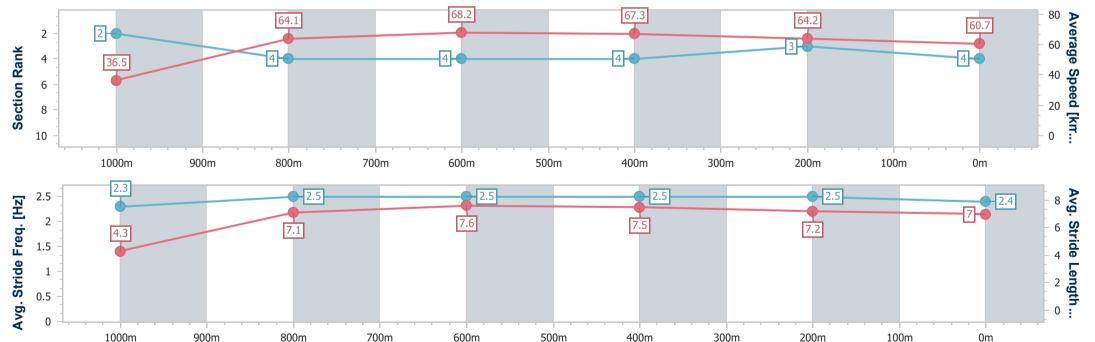
Race 5: VILLAGE ROADSHOW THEME PARKS Maiden Plate - AQUIS PARK 1050m



03 August 2024 - 15:03

Track Rating: Synthetic, Weather: Fine, Rail Position: True





Report Created: Sat 3 August 2024 15:22 GMT+10

[] Ranking at each section and finish

No data available at this section





Horse/Jockey Name	Literacy
Final Rank	5
Fastest Section Time (Section)	0:05.31 (Overall)
Top Speed [km/h] (Section)	69.5 (800m)
Race State	Finished

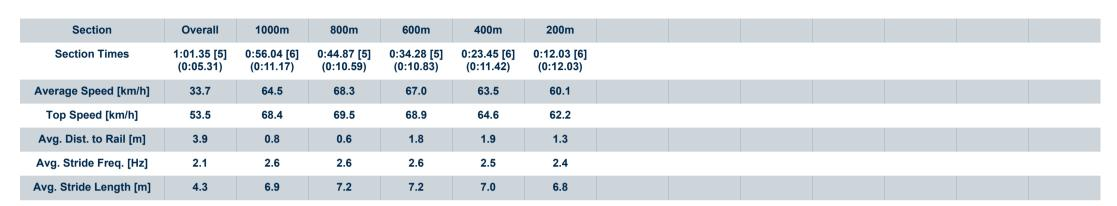


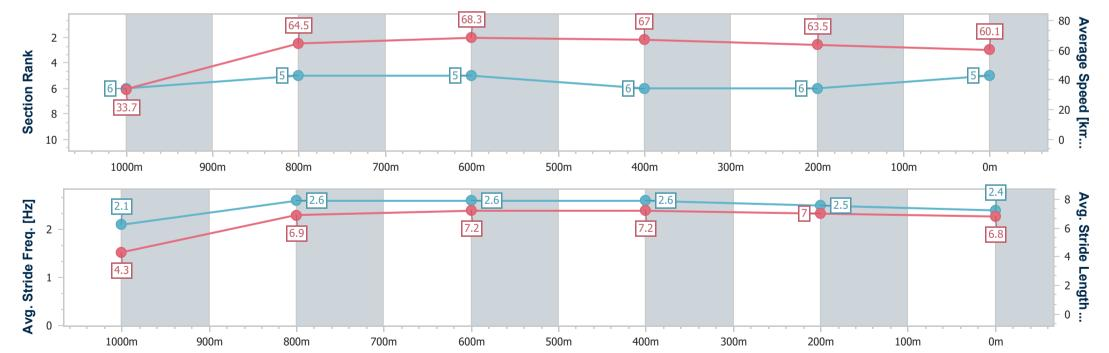
Race 5: VILLAGE ROADSHOW THEME PARKS Maiden Plate - AQUIS PARK 1050m



03 August 2024 - 15:03

Track Rating: Synthetic, Weather: Fine, Rail Position: True





Report Created: Sat 3 August 2024 15:22 GMT+10

[] Ranking at each section and finish

No data available at this section

NA No data available



Page 6/9



Horse/Jockey Name	Demes Girl
Final Rank	6
Fastest Section Time (Section)	0:05.01 (Overall)
Top Speed [km/h] (Section)	69.5 (1000m)
Race State	Finished

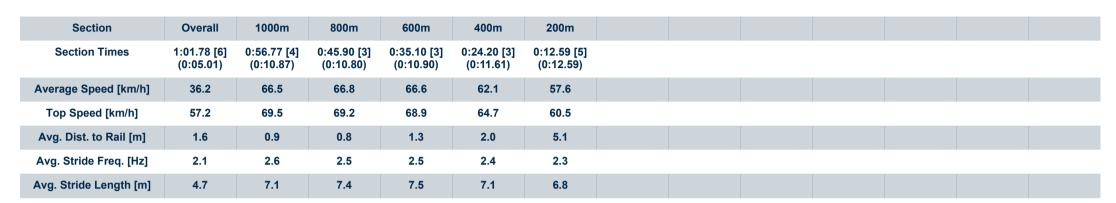


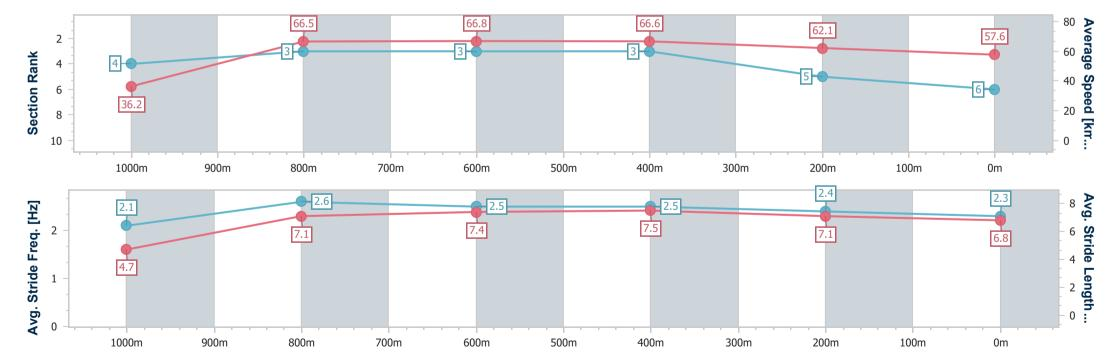
Race 5: VILLAGE ROADSHOW THEME PARKS Maiden Plate - AQUIS PARK 1050m



03 August 2024 - 15:03

Track Rating: Synthetic, Weather: Fine, Rail Position: True





Report Created: Sat 3 August 2024 15:22 GMT+10

[] Ranking at each section and finish

No data available at this section

NA No data available



Page 7/9



Horse/Jockey Name	Iknowicanfly
Final Rank	7
Fastest Section Time (Section)	0:05.49 (Overall)
Top Speed [km/h] (Section)	68.3 (800m)
Race State	Finished

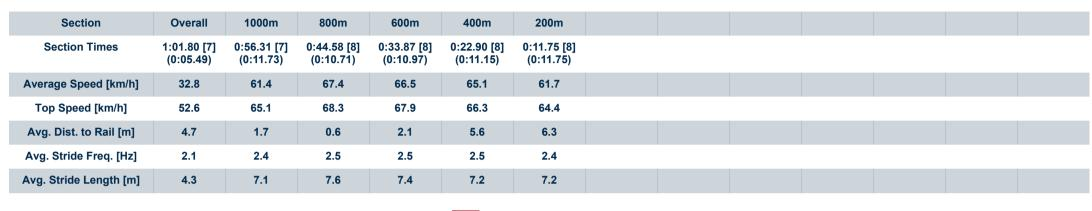


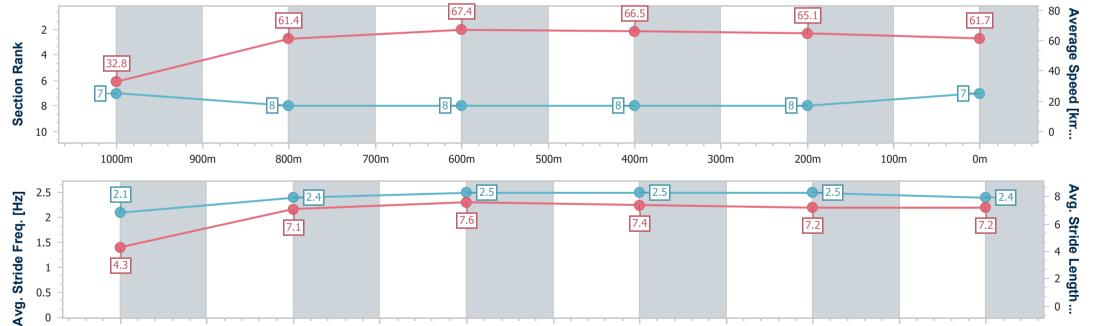
Race 5: VILLAGE ROADSHOW THEME PARKS Maiden Plate - AQUIS PARK 1050m



03 August 2024 - 15:03

Track Rating: Synthetic, Weather: Fine, Rail Position: True





500m

400m

300m

200m

Report Created: Sat 3 August 2024 15:22 GMT+10

900m

800m

700m

600m

[] Ranking at each section and finish

No data available at this section -:----

1000m

NA No data available



0m

Page 8/9

100m



Horse/Jockey Name	Brydelicious
Final Rank	8
Fastest Section Time (Section)	0:05.61 (Overall)
Top Speed [km/h] (Section)	70.2 (800m)
Race State	Finished

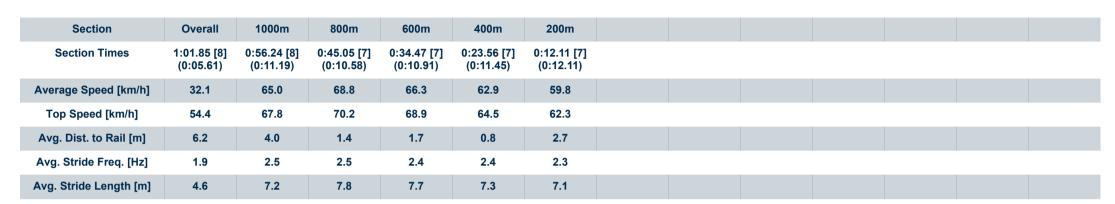


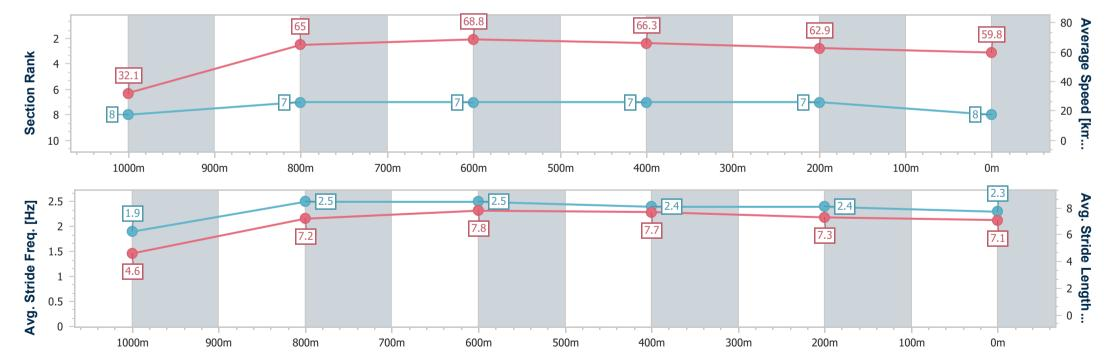
Race 5: VILLAGE ROADSHOW THEME PARKS Maiden Plate - AQUIS PARK 1050m



03 August 2024 - 15:03

Track Rating: Synthetic, Weather: Fine, Rail Position: True





Report Created: Sat 3 August 2024 15:22 GMT+10

[] Ranking at each section and finish

No data available at this section -:----

NA No data available



Page 9/9



# Race 6: SEA WORLD CRUISES BENCHMARK 65 Handicap - 1150m



03 August 2024 - 15:42

Track Rating: Synthetic, Weather: Fine, Rail Position: True

Section Field		s				Overall 1:06.17 (0:10.21)	1000m 0:55.96 (0:10.49)	800m 0:45.47 (0:10.59)	600m 0:34.88 (0:10.43)	400m 0:24.45 (0:11.54)	200m 0:12.91 (0:12.91)		Last 600m 0:34.88	
Rank	TAE	3 Horse/Jockey	Barrier	Top Speed [km/h]	Fastest Section							Margin		Distance Travelled [m]
1	3	SONNY DAZE	8	72.1	0:10.21	1:06.17 [1]	0:55.96 [1]	0:45.47 [1]	0:34.88 [1]	0:24.45 [1]	0:12.91 [1]	1:06.17	0:34.88	
		Corey Sutherland		600m	Overall	(0:10.21)	(0:10.49)	(0:10.59)	(0:10.43)	(0:11.54)	(0:12.91)			
2	6	NOBLE STYLE	3	70.5	0:10.45	1:06.58 [2]	0:56.13 [4]	0:45.66 [4]	0:34.90 [2]	0:23.96 [2]	0:12.45 [2]	2.3L	0:34.90	+0
		Amy Graham		1000m	Overall	(0:10.45)	(0:10.47)	(0:10.76)	(0:10.94)	(0:11.51)	(0:12.45)			
3	2	I AM VOODOO	1	71.1	0:10.28	1:06.84 [3]	0:56.13 [6]	0:45.85 [5]	0:35.03 [5]	0:23.95 [4]	0:12.53 [3]	3.8L	0:35.03	+5
		Matthew Gray		1000m	1000m	(0:10.71)	(0:10.28)	(0:10.82)	(0:11.08)	(0:11.42)	(0:12.53)			
4	4	GHOST HUNTER	6	70.7	0:10.42	1:07.15 [4]	0:56.73 [2]	0:46.29 [3]	0:35.39 [4]	0:24.17 [5]	0:12.53 [5]	5.6L	0:35.39	+12
		Yvette Lewis		1000m	Overall	(0:10.42)	(0:10.44)	(0:10.90)	(0:11.22)	(0:11.64)	(0:12.53)			
5	7	BOLD JULIUS	4	70.3	0:10.38	1:07.18 [5]	0:56.72 [5]	0:46.34 [2]	0:35.47 [3]	0:24.45 [3]	0:12.64 [4]	5.8L	0:35.47	+2
		Micheal Hellyer		1000m	1000m	(0:10.46)	(0:10.38)	(0:10.87)	(0:11.02)	(0:11.81)	(0:12.64)			
6	1	MY DOG DIESEL	7	70.2	0:10.44	1:07.36 [6]	0:56.92 [3]	0:46.28 [6]	0:35.29 [6]	0:24.32 [6]	0:12.67 [6]	6.8L	0:35.29	+11
		Kirk Matheson		1000m	Overall	(0:10.44)	(0:10.64)	(0:10.99)	(0:10.97)	(0:11.65)	(0:12.67)			

Scratched: Cosmic Serenade (#5), Dusky Dancer (#9), Granny's Reward (#8)



No data available

NA





Horse/Jockey Name	Sonny Daze
Final Rank	1
Fastest Section Time (Section)	0:10.21 (Overall)
Top Speed [km/h] (Section)	72.1 (600m)
Race State	Finished

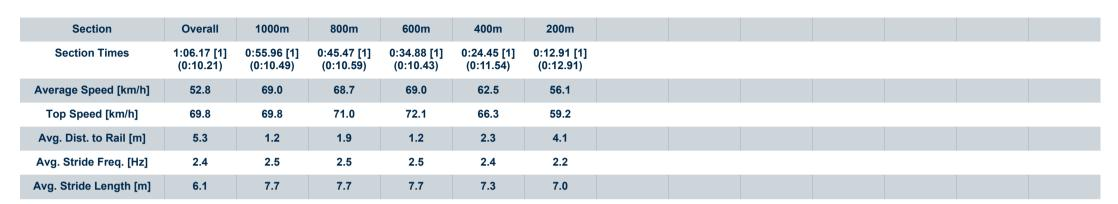


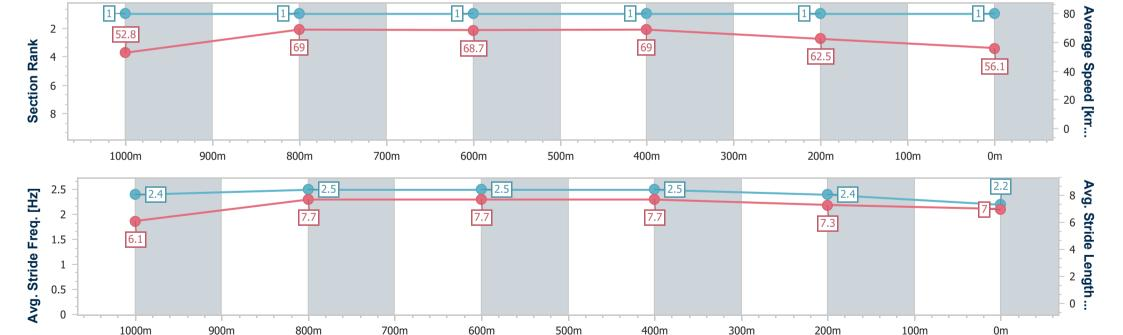
Race 6: SEA WORLD CRUISES BENCHMARK 65 Handicap - 1150m



03 August 2024 - 15:42

Track Rating: Synthetic, Weather: Fine, Rail Position: True





Report Created: Sat 3 August 2024 16:05 GMT+10

[] Ranking at each section and finish

-:--- No data available at this section





Horse/Jockey Name	Noble Style
Final Rank	2
Fastest Section Time (Section)	0:10.45 (Overall)
Top Speed [km/h] (Section)	70.5 (1000m)
Race State	Finished



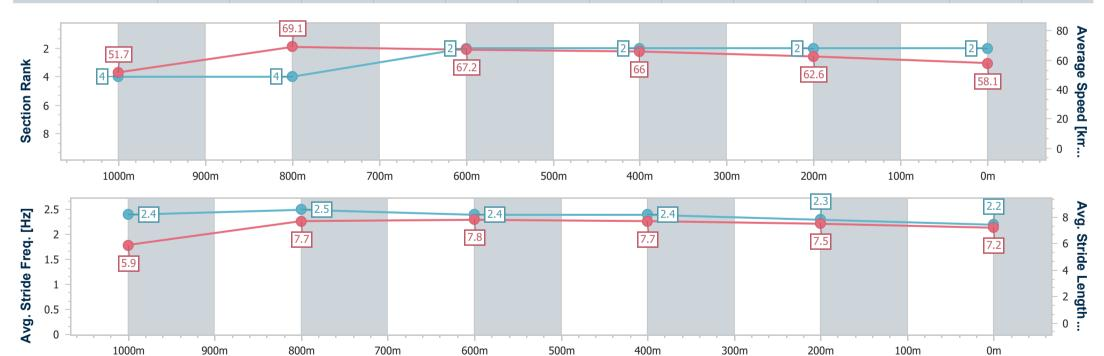
Race 6: SEA WORLD CRUISES BENCHMARK 65 Handicap - AQUIS PARK 1150m



03 August 2024 - 15:42

Track Rating: Synthetic, Weather: Fine, Rail Position: True

Section	Overall	1000m	800m	600m	400m	200m				
Section Times	1:06.58 [2] (0:10.45)	0:56.13 [4] (0:10.47)	0:45.66 [4] (0:10.76)	0:34.90 [2] (0:10.94)	0:23.96 [2] (0:11.51)	0:12.45 [2] (0:12.45)				
Average Speed [km/h]	51.7	69.1	67.2	66.0	62.6	58.1				
Top Speed [km/h]	70.0	70.5	69.2	68.7	64.0	61.1				
Avg. Dist. to Rail [m]	1.5	0.7	1.2	0.7	1.0	1.0				
Avg. Stride Freq. [Hz]	2.4	2.5	2.4	2.4	2.3	2.2				
Avg. Stride Length [m]	5.9	7.7	7.8	7.7	7.5	7.2				



Report Created: Sat 3 August 2024 16:05 GMT+10

Ranking at each section and finish []

No data available at this section -0----

No data available NA





Horse/Jockey Name	I Am Voodoo
Final Rank	3
Fastest Section Time (Section)	0:10.28 (1000m)
Top Speed [km/h] (Section)	71.1 (1000m)
Race State	Finished



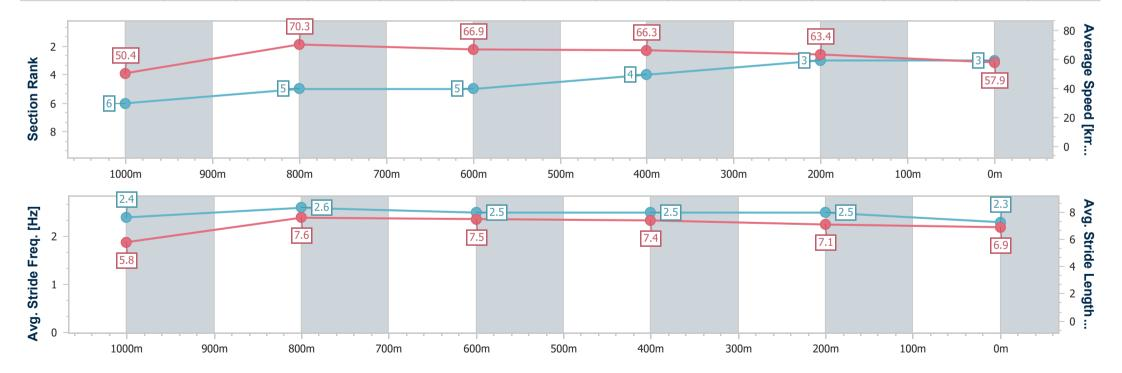
Race 6: SEA WORLD CRUISES BENCHMARK 65 Handicap - AQUIS PARK
1150m



03 August 2024 - 15:42

Track Rating: Synthetic, Weather: Fine, Rail Position: True

Section	Overall	1000m	800m	600m	400m	200m				
Section Times	1:06.84 [3] (0:10.71)	0:56.13 [6] (0:10.28)	0:45.85 [5] (0:10.82)	0:35.03 [5] (0:11.08)	0:23.95 [4] (0:11.42)	0:12.53 [3] (0:12.53)				
Average Speed [km/h]	50.4	70.3	66.9	66.3	63.4	57.9				
Top Speed [km/h]	70.4	71.1	67.6	68.9	65.9	61.5				
Avg. Dist. to Rail [m]	1.1	0.7	1.7	3.4	3.5	2.6				
Avg. Stride Freq. [Hz]	2.4	2.6	2.5	2.5	2.5	2.3				
Avg. Stride Length [m]	5.8	7.6	7.5	7.4	7.1	6.9				



Report Created: Sat 3 August 2024 16:05 GMT+10

Ranking at each section and finish []

No data available at this section -0----

No data available NA



Page 4/7



Horse/Jockey Name	Ghost Hunter
Final Rank	4
Fastest Section Time (Section)	0:10.42 (Overall)
Top Speed [km/h] (Section)	70.7 (1000m)
Race State	Finished

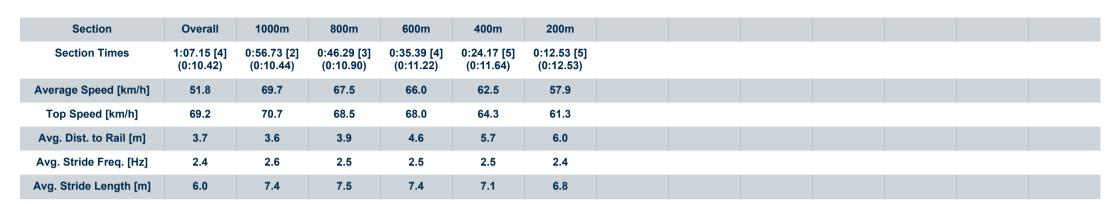


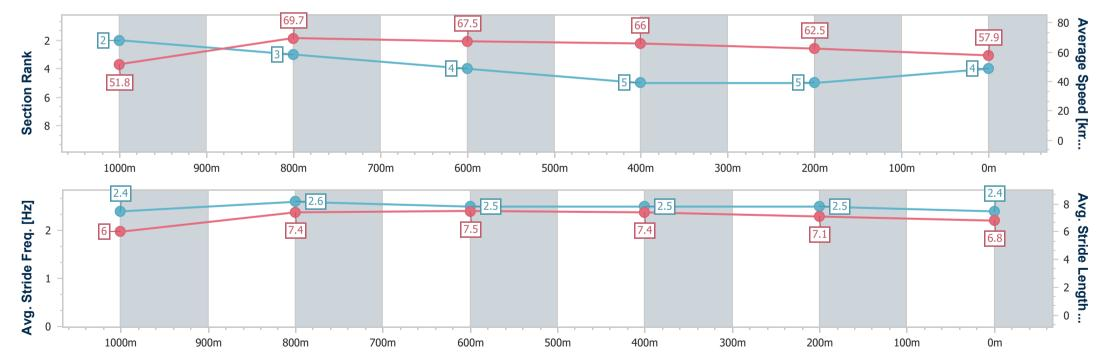
Race 6: SEA WORLD CRUISES BENCHMARK 65 Handicap - 1150m



03 August 2024 - 15:42

Track Rating: Synthetic, Weather: Fine, Rail Position: True





Report Created: Sat 3 August 2024 16:05 GMT+10

[] Ranking at each section and finish

-:--- No data available at this section

NA No data available



Page 5/7



Horse/Jockey Name	Bold Julius
Final Rank	5
Fastest Section Time (Section)	0:10.38 (1000m)
Top Speed [km/h] (Section)	70.3 (1000m)
Race State	Finished

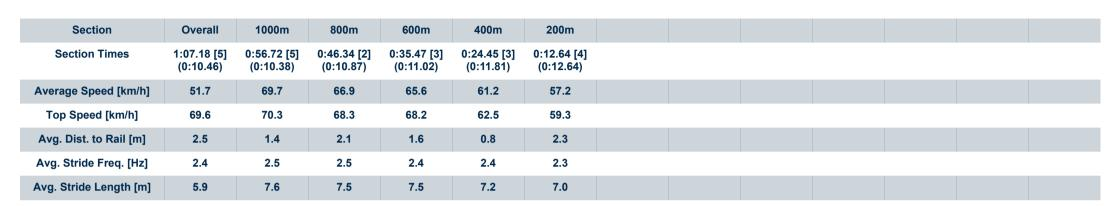


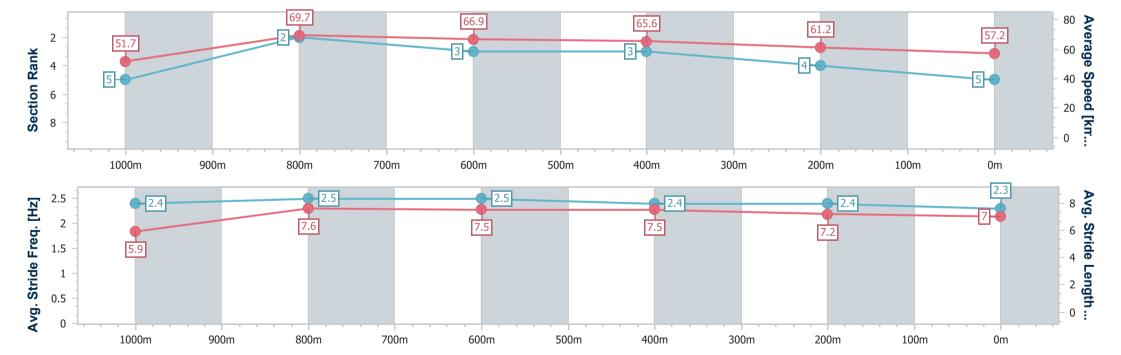
Race 6: SEA WORLD CRUISES BENCHMARK 65 Handicap - 1150m



03 August 2024 - 15:42

Track Rating: Synthetic, Weather: Fine, Rail Position: True





Report Created: Sat 3 August 2024 16:05 GMT+10

[] Ranking at each section and finish

-:--- No data available at this section

NA No data available



Page 6/7



Horse/Jockey Name	My Dog Diesel
Final Rank	6
Fastest Section Time (Section)	0:10.44 (Overall)
Top Speed [km/h] (Section)	70.2 (1000m)
Race State	Finished

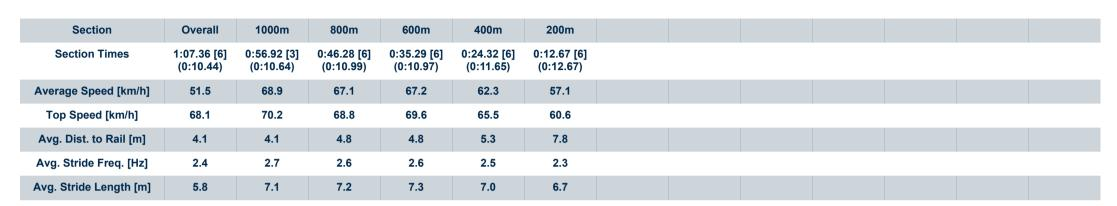


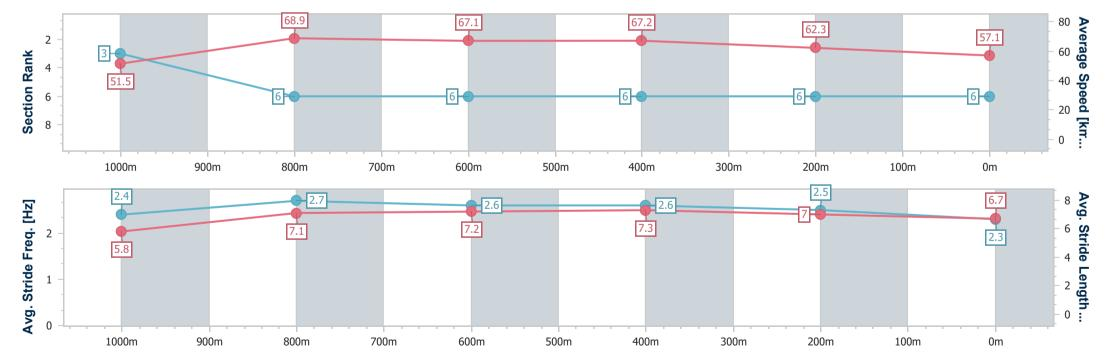
Race 6: SEA WORLD CRUISES BENCHMARK 65 Handicap - 1150m



03 August 2024 - 15:42

Track Rating: Synthetic, Weather: Fine, Rail Position: True





Report Created: Sat 3 August 2024 16:05 GMT+10

[] Ranking at each section and finish

-:--.- No data available at this section

NA No data available



Page 7/7



# Race 7: HOPSCOTCH DIGITAL BENCHMARK 55 Handicap - 1900m



03 August 2024 - 16:20

Track Rating: Synthetic, Weather: Fine, Rail Position: True

Section Field		5				Overall 1:57.57 (0:08.26)	1800m 1:49.31 (0:11.67)	1600m 1:37.64 (0:12.06)	1400m 1:25.58 (0:12.63)	1200m 1:12.95 (0:12.58)	1000m 1:00.37 (0:12.45)	800m 0:47.92 (0:11.89)	Last 600m 0:36.03	
Rank	TAB	Horse/Jockey	Barrier	Top Speed [km/h]	Fastest Section									Distance Travelled [m]
1	5	MAUI	5	64.1	0:08.47	1:57.57 [1]	1:49.10 [5]	1:37.61 [3]	1:25.58 [1]	1:12.95 [1]	1:00.37 [1]	0:47.92 [1]	0:36.03	
		Rob Thorburn		1800m	Overall	(0:08.47)	(0:11.49)	(0:12.03)	(0:12.63)	(0:12.58)	(0:12.45)	(0:11.89)		
2	9	GODRA	3	64.8	0:08.40	1:57.61 [2]	1:49.21 [4]	1:37.67 [2]	1:25.38 [3]	1:12.65 [3]	1:00.09 [3]	0:47.63 [3]	0:35.86	+0
		Dan McGillivray		1800m	Overall	(0:08.40)	(0:11.54)	(0:12.29)	(0:12.73)	(0:12.56)	(0:12.46)	(0:11.77)		
3	6	HELL FOLLOWS	2	63.7	0:08.67	1:57.61 [3]	1:48.94 [8]	1:37.35 [6]	1:25.02 [8]	1:12.37 [6]	0:59.81 [6]	0:47.31 [5]	0:35.40	-11
		Kirk Matheson		1800m	Overall	(0:08.67)	(0:11.59)	(0:12.33)	(0:12.65)	(0:12.56)	(0:12.50)	(0:11.91)		
4	11	KASEAR	11	63.4	0:08.26	1:58.16 [4]	1:49.90 [1]	1:38.01 [4]	1:25.81 [5]	1:13.09 [4]	1:00.55 [4]	0:48.04 [4]	0:36.16	+14
		Micheal Hellyer		1800m	Overall	(0:08.26)	(0:11.89)	(0:12.20)	(0:12.72)	(0:12.54)	(0:12.51)	(0:11.88)		
5	13	SHILLONG	7	63.5	0:08.59	1:58.22 [5]	1:49.63 [6]	1:37.85 [8]	1:25.75 [7]	1:12.79 [8]	1:00.21 [8]	0:47.58 [9]	0:35.81	+4
		Girish Goomany		1800m	Overall	(0:08.59)	(0:11.78)	(0:12.10)	(0:12.96)	(0:12.58)	(0:12.63)	(0:11.77)		
6	3	FIREBOLT	12	63.6	0:08.84	1:58.23 [6]	1:49.39 [11]	1:37.66 [11]	1:25.34 [11]	1:12.36 [11]	0:59.79 [11]	0:47.30 [11]	0:35.49	+14
		Fiona Sandkuhl		1800m	Overall	(0:08.84)	(0:11.73)	(0:12.32)	(0:12.98)	(0:12.57)	(0:12.49)	(0:11.81)		
7	7	SUPER FENKEL	9	64.0	0:08.36	1:58.23 [7]	1:49.87 [2]	1:38.30 [1]	1:26.09 [2]	1:13.34 [2]	1:00.77 [2]	0:48.31 [2]	0:36.37	+2
		Casey Waddell		1800m	Overall	(0:08.36)	(0:11.57)	(0:12.21)	(0:12.75)	(0:12.57)	(0:12.46)	(0:11.94)		
8	15	CYGNET RIVER	6	62.7	0:08.81	1:58.50 [8]	1:49.69 [10]	1:37.94 [10]	1:25.73 [10]	1:12.80 [10]	1:00.27 [10]	0:47.62 [10]	0:35.80	+0
		Noriyuki Masuda		1800m	Overall	(0:08.81)	(0:11.75)	(0:12.21)	(0:12.93)	(0:12.53)	(0:12.65)	(0:11.82)		
9	8	OCEAN SHORES	4	63.9	0:08.73	1:59.49 [9]	1:50.76 [9]	1:39.07 [9]	1:26.84 [9]	1:13.84 [9]	1:01.35 [9]	0:48.88 [8]	0:36.84	+6
		Amy Graham		1800m	Overall	(0:08.73)	(0:11.69)	(0:12.23)	(0:13.00)	(0:12.49)	(0:12.47)	(0:12.04)		
10	12	VANA STAR	16	63.9	0:08.66	1:59.77 [10]	1:51.11 [7]	1:39.48 [7]	1:27.38 [6]	1:14.40 [7]	1:01.84 [7]	0:49.27 [7]	0:37.29	+19
		Matthew Gray		1800m	Overall	(0:08.66)	(0:11.63)	(0:12.10)	(0:12.98)	(0:12.56)	(0:12.57)	(0:11.98)		

Scratched: Bump'n'run (#16), Better Than Love (#2), Gregarious (#4), Missayter (#10), Smokin Match (#14)

Report Created: Sat 3 August 2024 16:45 GMT+10 (Note: Timing is based on position data)

[] Ranking at each section and finish .:-..- No data available at this section

NA No data available

SCN Saddle cloth number
DNF Did not finish
DNT Did not track

data processed by TRIPLESDATA



# Race 7: HOPSCOTCH DIGITAL BENCHMARK 55 Handicap - 1900m



03 August 2024 - 16:20

Track Rating: Synthetic, Weather: Fine, Rail Position: True

Section Field Times				Overall 1:57.57 (0:08.26)	1800m 1:49.31 (0:11.67)	1600m 1:37.64 (0:12.06)	1400m 1:25.58 (0:12.63)	1200m 1:12.95 (0:12.58)	1000m 1:00.37 (0:12.45)	800m 0:47.92 (0:11.89)	Last 600m 0:36.03			
Rank	C TAI	3 Horse/Jockey	Barrier	Top Speed [km/h]	Fastest Section									Distance Travelled [m]
11	1	NO MORE RED	8	63.1	0:08.38	2:00.44 [11]	1:52.06 [3]	1:40.25 [5]	1:28.17 [4]	1:15.25 [5]	1:02.67 [5]	0:50.07 [6]	0:37.79	+11
		Corey Sutherland		1800m	Overall	(0:08.38)	(0:11.81)	(0:12.08)	(0:12.92)	(0:12.58)	(0:12.60)	(0:12.28)		

Scratched: Bump'n'run (#16), Better Than Love (#2), Gregarious (#4), Missayter (#10), Smokin Match (#14)







# Race 7: HOPSCOTCH DIGITAL BENCHMARK 55 Handicap - 1900m



03 August 2024 - 16:20

Track Rating: Synthetic, Weather: Fine, Rail Position: True

Section Field		3				600m 0:36.03 (0:11.81)	400m 0:24.22 (0:12.02)	200m 0:12.20 (0:12.20)		Last 600 0:36.0	
Rank	TAB	B Horse/Jockey	Barrier	Top Speed [km/h]	Fastest Section				Margin		Distance Travelled [m]
1	5	MAUI	5	64.1	0:08.47	0:36.03 [1]	0:24.22 [1]	0:12.20 [1]	1:57.57	0:36.0	3
		Rob Thorburn		1800m	Overall	(0:11.81)	(0:12.02)	(0:12.20)			
2	9	GODRA	3	64.8	0:08.40	0:35.86 [2]	0:24.00 [2]	0:12.11 [2]	0.2L	0:35.8	6 +0
		Dan McGillivray		1800m	Overall	(0:11.86)	(0:11.89)	(0:12.11)			
3	6	HELL FOLLOWS	2	63.7	0:08.67	0:35.40 [5]	0:23.71 [5]	0:11.87 [3]	0.3L	0:35.4	0 -11
		Kirk Matheson		1800m	Overall	(0:11.69)	(0:11.84)	(0:11.87)			
4	11	KASEAR	11	63.4	0:08.26	0:36.16 [4]	0:24.38 [3]	0:12.38 [4]	3.3L	0:36.1	6 +14
		Micheal Hellyer		1800m	Overall	(0:11.78)	(0:12.00)	(0:12.38)			
5	13	SHILLONG	7	63.5	0:08.59	0:35.81 [6]	0:23.98 [6]	0:12.01 [6]	3.6L	0:35.8	1 +4
		Girish Goomany		1800m	Overall	(0:11.83)	(0:11.97)	(0:12.01)			
6	3	FIREBOLT	12	63.6	0:08.84	0:35.49 [11]	0:23.65 [9]	0:11.98 [7]	3.7L	0:35.4	9 +14
		Fiona Sandkuhl		1800m	Overall	(0:11.84)	(0:11.67)	(0:11.98)			
7	7	SUPER FENKEL	9	64.0	0:08.36	0:36.37 [3]	0:24.42 [4]	0:12.25 [5]	3.8L	0:36.3	7 +2
		Casey Waddell		1800m	Overall	(0:11.95)	(0:12.17)	(0:12.25)			
8	15	CYGNET RIVER	6	62.7	0:08.81	0:35.80 [10]	0:24.01 [7]	0:12.13 [8]	5.3L	0:35.8	0 +0
		Noriyuki Masuda		1800m	Overall	(0:11.79)	(0:11.88)	(0:12.13)			
9	8	OCEAN SHORES	4	63.9	0:08.73	0:36.84 [9]	0:24.87 [10]	0:12.49 [10]	11.1L	0:36.8	4 +6
		Amy Graham		1800m	Overall	(0:11.97)	(0:12.38)	(0:12.49)			
10	12	VANA STAR	16	63.9	0:08.66	0:37.29 [7]	0:25.22 [8]	0:12.93 [9]	12.6L	0:37.2	9 +19
		Matthew Gray		1800m	Overall	(0:12.07)	(0:12.29)	(0:12.93)			

Scratched: Bump'n'run (#16), Better Than Love (#2), Gregarious (#4), Missayter (#10), Smokin Match (#14)

Report Created: Sat 3 August 2024 16:45 GMT+10 (Note: Timing is based on position data)

[] Ranking at each section and finish .:-..- No data available at this section

NA No data available

SCN Saddle cloth number
DNF Did not finish
DNT Did not track





# Race 7: HOPSCOTCH DIGITAL BENCHMARK 55 Handicap - 1900m



03 August 2024 - 16:20

Track Rating: Synthetic, Weather: Fine, Rail Position: True

Section Field		5				600m 0:36.03 (0:11.81)	400m 0:24.22 (0:12.02)	200m 0:12.20 (0:12.20)		Last 600m 0:36.03	
Rank	TAE	B Horse/Jockey	Barrier	Top Speed [km/h]	Fastest Section				Margin		Distance Travelled [m]
11	1	NO MORE RED	8	63.1	0:08.38	0:37.79 [8]	0:25.59 [11]	0:13.22 [11]	16.4L	0:37.79	+11
		Corey Sutherland		1800m	Overall	(0:12.20)	(0:12.37)	(0:13.22)			

Scratched: Bump'n'run (#16), Better Than Love (#2), Gregarious (#4), Missayter (#10), Smokin Match (#14)







Horse/Jockey Name	Maui
Final Rank	1
Fastest Section Time (Section)	0:08.47 (Overall)
Top Speed [km/h] (Section)	64.1 (1800m)
Race State	Finished



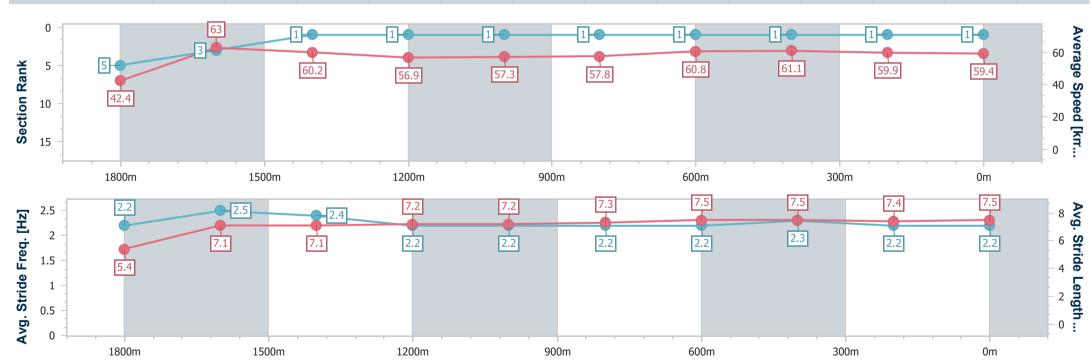
Race 7: HOPSCOTCH DIGITAL BENCHMARK 55 Handicap - 1900m



03 August 2024 - 16:20

Track Rating: Synthetic, Weather: Fine, Rail Position: True

Section	Overall	1800m	1600m	1400m	1200m	1000m	800m	600m	400m	200m		
Section Times	1:57.57 [1] (0:08.47)	1:49.10 [5] (0:11.49)	1:37.61 [3] (0:12.03)	1:25.58 [1] (0:12.63)	1:12.95 [1] (0:12.58)	1:00.37 [1] (0:12.45)	0:47.92 [1] (0:11.89)	0:36.03 [1] (0:11.81)	0:24.22 [1] (0:12.02)	0:12.20 [1] (0:12.20)		
Average Speed [km/h]	42.4	63.0	60.2	56.9	57.3	57.8	60.8	61.1	59.9	59.4		
Top Speed [km/h]	58.8	64.1	62.6	57.7	58.7	60.2	61.4	61.5	60.8	59.5		
Avg. Dist. to Rail [m]	3.3	1.8	1.5	0.2	0.5	0.2	0.7	0.8	2.1	3.5		
Avg. Stride Freq. [Hz]	2.2	2.5	2.4	2.2	2.2	2.2	2.2	2.3	2.2	2.2		
Avg. Stride Length [m]	5.4	7.1	7.1	7.2	7.2	7.3	7.5	7.5	7.4	7.5		



Report Created: Sat 3 August 2024 16:45 GMT+10

[] Ranking at each section and finish

-:--- No data available at this section





Horse/Jockey Name	Godra
Final Rank	2
Fastest Section Time (Section)	0:08.40 (Overall)
Top Speed [km/h] (Section)	64.8 (1800m)
Race State	Finished



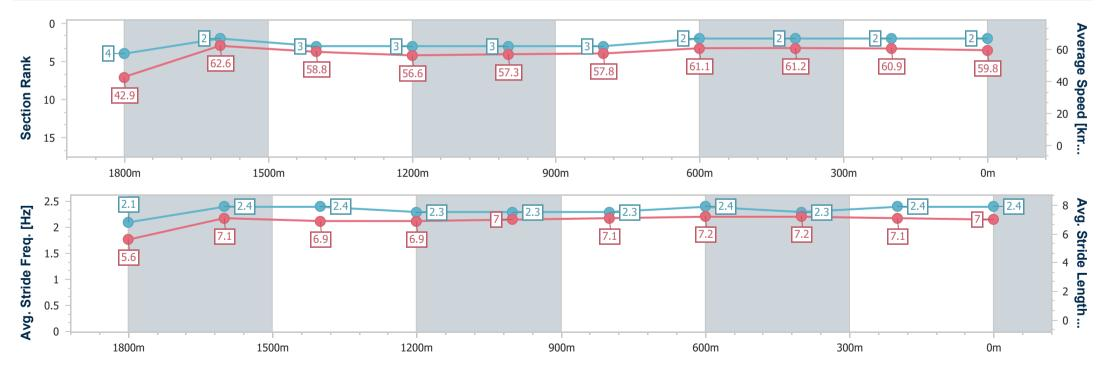
Race 7: HOPSCOTCH DIGITAL BENCHMARK 55 Handicap - 1900m



03 August 2024 - 16:20

Track Rating: Synthetic, Weather: Fine, Rail Position: True

Section	Overall	1800m	1600m	1400m	1200m	1000m	800m	600m	400m	200m		
Section Times	1:57.61 [2] (0:08.40)	1:49.21 [4] (0:11.54)	1:37.67 [2] (0:12.29)	1:25.38 [3] (0:12.73)	1:12.65 [3] (0:12.56)	1:00.09 [3] (0:12.46)	0:47.63 [3] (0:11.77)	0:35.86 [2] (0:11.86)	0:24.00 [2] (0:11.89)	0:12.11 [2] (0:12.11)		
Average Speed [km/h]	42.9	62.6	58.8	56.6	57.3	57.8	61.1	61.2	60.9	59.8		
Top Speed [km/h]	59.6	64.8	60.8	57.4	58.2	60.0	62.6	61.8	62.1	60.3		
Avg. Dist. to Rail [m]	1.6	1.0	1.2	0.6	0.4	0.3	0.3	1.2	3.3	5.8		
Avg. Stride Freq. [Hz]	2.1	2.4	2.4	2.3	2.3	2.3	2.4	2.3	2.4	2.4		
Avg. Stride Length [m]	5.6	7.1	6.9	6.9	7.0	7.1	7.2	7.2	7.1	7.0		



Report Created: Sat 3 August 2024 16:45 GMT+10

[] Ranking at each section and finish

-:--.- No data available at this section





Horse/Jockey Name	Hell Follows
Final Rank	3
Fastest Section Time (Section)	0:08.67 (Overall)
Top Speed [km/h] (Section)	63.7 (1800m)
Race State	Finished



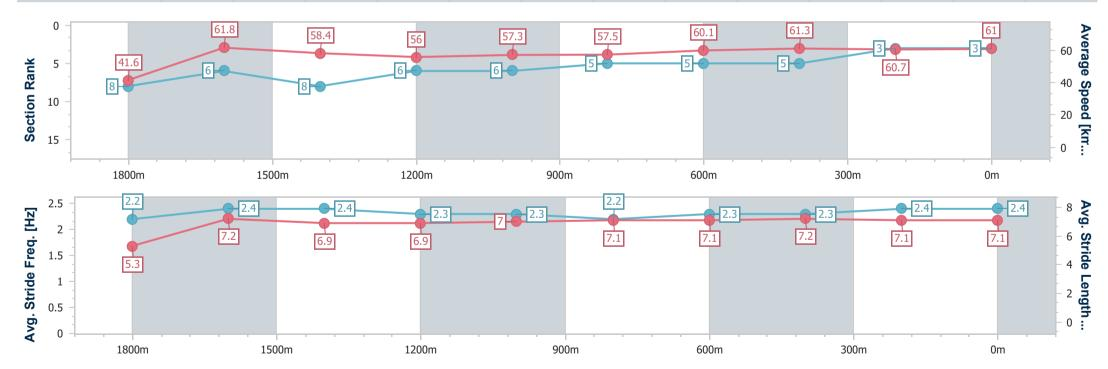
Race 7: HOPSCOTCH DIGITAL BENCHMARK 55 Handicap - 1900m



03 August 2024 - 16:20

Track Rating: Synthetic, Weather: Fine, Rail Position: True

Section	Overall	1800m	1600m	1400m	1200m	1000m	800m	600m	400m	200m		
Section Times	1:57.61 [3] (0:08.67)	1:48.94 [8] (0:11.59)	1:37.35 [6] (0:12.33)	1:25.02 [8] (0:12.65)	1:12.37 [6] (0:12.56)	0:59.81 [6] (0:12.50)	0:47.31 [5] (0:11.91)	0:35.40 [5] (0:11.69)	0:23.71 [5] (0:11.84)	0:11.87 [3] (0:11.87)		
Average Speed [km/h]	41.6	61.8	58.4	56.0	57.3	57.5	60.1	61.3	60.7	61.0		
Top Speed [km/h]	58.6	63.7	60.2	57.2	58.1	59.1	62.8	63.3	62.0	61.7		
Avg. Dist. to Rail [m]	0.8	0.6	0.3	1.8	1.5	1.5	0.9	0.7	0.9	1.0		
Avg. Stride Freq. [Hz]	2.2	2.4	2.4	2.3	2.3	2.2	2.3	2.3	2.4	2.4		
Avg. Stride Length [m]	5.3	7.2	6.9	6.9	7.0	7.1	7.1	7.2	7.1	7.1		



Report Created: Sat 3 August 2024 16:45 GMT+10

[] Ranking at each section and finish

-:--- No data available at this section

NA No data available



Page 7/15



Horse/Jockey Name	Kasear
Final Rank	4
Fastest Section Time (Section)	0:08.26 (Overall)
Top Speed [km/h] (Section)	63.4 (1800m)
Race State	Finished



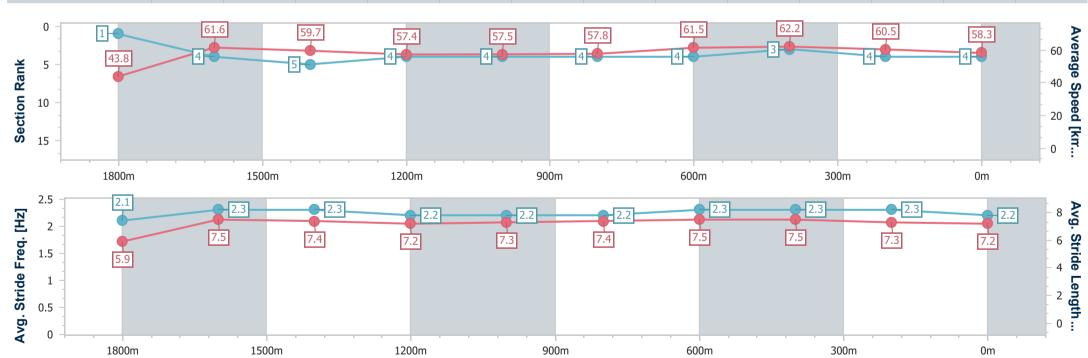
Race 7: HOPSCOTCH DIGITAL BENCHMARK 55 Handicap - 1900m



03 August 2024 - 16:20

Track Rating: Synthetic, Weather: Fine, Rail Position: True

Section	Overall	1800m	1600m	1400m	1200m	1000m	800m	600m	400m	200m		
Section Times	1:58.16 [4] (0:08.26)	1:49.90 [1] (0:11.89)	1:38.01 [4] (0:12.20)	1:25.81 [5] (0:12.72)	1:13.09 [4] (0:12.54)	1:00.55 [4] (0:12.51)	0:48.04 [4] (0:11.88)	0:36.16 [4] (0:11.78)	0:24.38 [3] (0:12.00)	0:12.38 [4] (0:12.38)		
Average Speed [km/h]	43.8	61.6	59.7	57.4	57.5	57.8	61.5	62.2	60.5	58.3		
Top Speed [km/h]	59.0	63.4	60.7	59.1	58.3	60.3	63.1	63.4	61.0	59.9		
Avg. Dist. to Rail [m]	8.6	5.6	3.6	1.7	2.3	2.0	2.7	3.6	4.8	5.4		
Avg. Stride Freq. [Hz]	2.1	2.3	2.3	2.2	2.2	2.2	2.3	2.3	2.3	2.2		
Avg. Stride Length [m]	5.9	7.5	7.4	7.2	7.3	7.4	7.5	7.5	7.3	7.2		



Report Created: Sat 3 August 2024 16:45 GMT+10

[] Ranking at each section and finish

-:--- No data available at this section





Horse/Jockey Name	Shillong
Final Rank	5
Fastest Section Time (Section)	0:08.59 (Overall)
Top Speed [km/h] (Section)	63.5 (1800m)
Race State	Finished



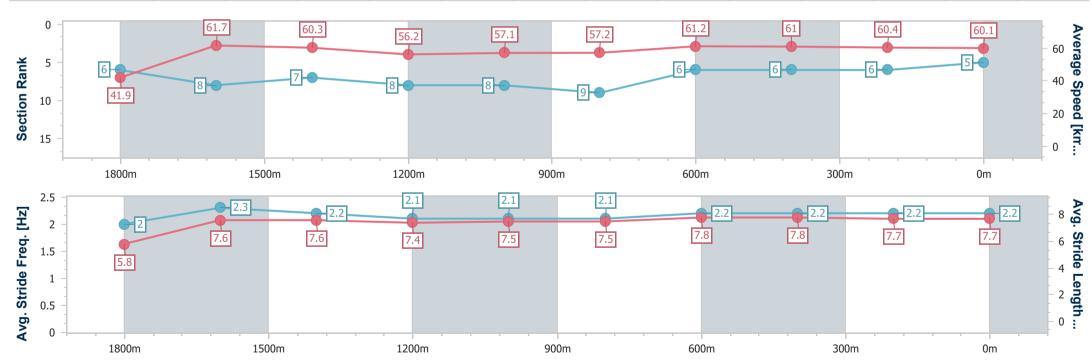
Race 7: HOPSCOTCH DIGITAL BENCHMARK 55 Handicap - 1900m



03 August 2024 - 16:20

Track Rating: Synthetic, Weather: Fine, Rail Position: True

Section	Overall	1800m	1600m	1400m	1200m	1000m	800m	600m	400m	200m		
Section Times	1:58.22 [5] (0:08.59)	1:49.63 [6] (0:11.78)	1:37.85 [8] (0:12.10)	1:25.75 [7] (0:12.96)	1:12.79 [8] (0:12.58)	1:00.21 [8] (0:12.63)	0:47.58 [9] (0:11.77)	0:35.81 [6] (0:11.83)	0:23.98 [6] (0:11.97)	0:12.01 [6] (0:12.01)		
Average Speed [km/h]	41.9	61.7	60.3	56.2	57.1	57.2	61.2	61.0	60.4	60.1		
Top Speed [km/h]	59.0	63.5	61.3	58.7	58.0	59.8	61.9	62.3	60.8	60.6		
Avg. Dist. to Rail [m]	5.5	3.6	2.7	1.8	1.4	0.6	0.6	0.6	1.1	1.3		
Avg. Stride Freq. [Hz]	2.0	2.3	2.2	2.1	2.1	2.1	2.2	2.2	2.2	2.2		
Avg. Stride Length [m]	5.8	7.6	7.6	7.4	7.5	7.5	7.8	7.8	7.7	7.7		



Report Created: Sat 3 August 2024 16:45 GMT+10

[] Ranking at each section and finish

-:--- No data available at this section

NA No data available



Page 9/15



Horse/Jockey Name	Firebolt
Final Rank	6
Fastest Section Time (Section)	0:08.84 (Overall)
Top Speed [km/h] (Section)	63.6 (1800m)
Race State	Finished



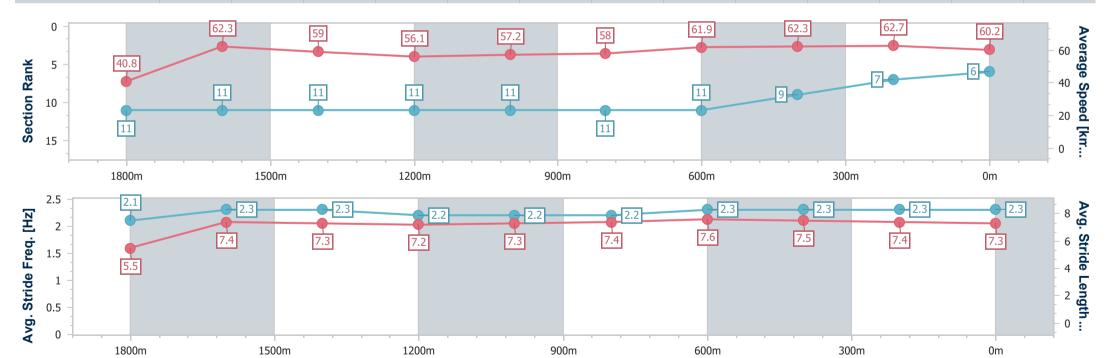
Race 7: HOPSCOTCH DIGITAL BENCHMARK 55 Handicap - 1900m



03 August 2024 - 16:20

Track Rating: Synthetic, Weather: Fine, Rail Position: True

Section	Overall	1800m	1600m	1400m	1200m	1000m	800m	600m	400m	200m		
Section Times	1:58.23 [6] (0:08.84)	1:49.39 [11] (0:11.73)	1:37.66 [11] (0:12.32)	1:25.34 [11] (0:12.98)	1:12.36 [11] (0:12.57)	0:59.79 [11] (0:12.49)	0:47.30 [11] (0:11.81)	0:35.49 [11] (0:11.84)	0:23.65 [9] (0:11.67)	0:11.98 [7] (0:11.98)		
Average Speed [km/h]	40.8	62.3	59.0	56.1	57.2	58.0	61.9	62.3	62.7	60.2		
Top Speed [km/h]	59.9	63.6	61.1	57.6	58.5	60.1	62.4	63.1	63.1	60.9		
Avg. Dist. to Rail [m]	8.5	4.5	2.2	1.5	2.3	2.0	3.0	4.6	6.8	7.8		
Avg. Stride Freq. [Hz]	2.1	2.3	2.3	2.2	2.2	2.2	2.3	2.3	2.3	2.3		
Avg. Stride Length [m]	5.5	7.4	7.3	7.2	7.3	7.4	7.6	7.5	7.4	7.3		



Report Created: Sat 3 August 2024 16:45 GMT+10

[] Ranking at each section and finish

-:--- No data available at this section





Horse/Jockey Name	Super Fenkel
Final Rank	7
Fastest Section Time (Section)	0:08.36 (Overall)
Top Speed [km/h] (Section)	64.0 (1800m)
Race State	Finished



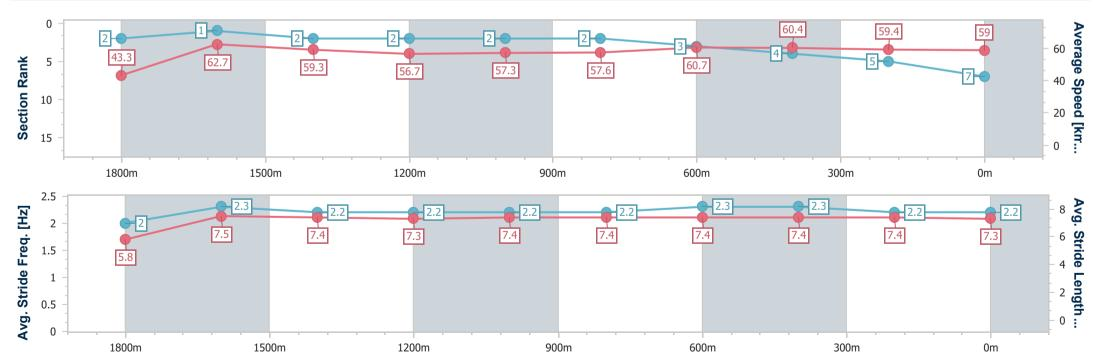
Race 7: HOPSCOTCH DIGITAL BENCHMARK 55 Handicap - 1900m



03 August 2024 - 16:20

Track Rating: Synthetic, Weather: Fine, Rail Position: True

Section	Overall	1800m	1600m	1400m	1200m	1000m	800m	600m	400m	200m		
Section Times	1:58.23 [7] (0:08.36)	1:49.87 [2] (0:11.57)	1:38.30 [1] (0:12.21)	1:26.09 [2] (0:12.75)	1:13.34 [2] (0:12.57)	1:00.77 [2] (0:12.46)	0:48.31 [2] (0:11.94)	0:36.37 [3] (0:11.95)	0:24.42 [4] (0:12.17)	0:12.25 [5] (0:12.25)		
Average Speed [km/h]	43.3	62.7	59.3	56.7	57.3	57.6	60.7	60.4	59.4	59.0		
Top Speed [km/h]	59.5	64.0	60.9	58.9	58.1	59.2	61.6	61.6	60.0	59.2		
Avg. Dist. to Rail [m]	7.6	3.9	2.6	0.5	0.7	0.4	1.2	1.5	2.6	4.1		
Avg. Stride Freq. [Hz]	2.0	2.3	2.2	2.2	2.2	2.2	2.3	2.3	2.2	2.2		
Avg. Stride Length [m]	5.8	7.5	7.4	7.3	7.4	7.4	7.4	7.4	7.4	7.3		



Report Created: Sat 3 August 2024 16:45 GMT+10

[] Ranking at each section and finish

-:--- No data available at this section

NA No data available



Page 11/15



Horse/Jockey Name	Cygnet River
Final Rank	8
Fastest Section Time (Section)	0:08.81 (Overall)
Top Speed [km/h] (Section)	62.7 (1800m)
Race State	Finished



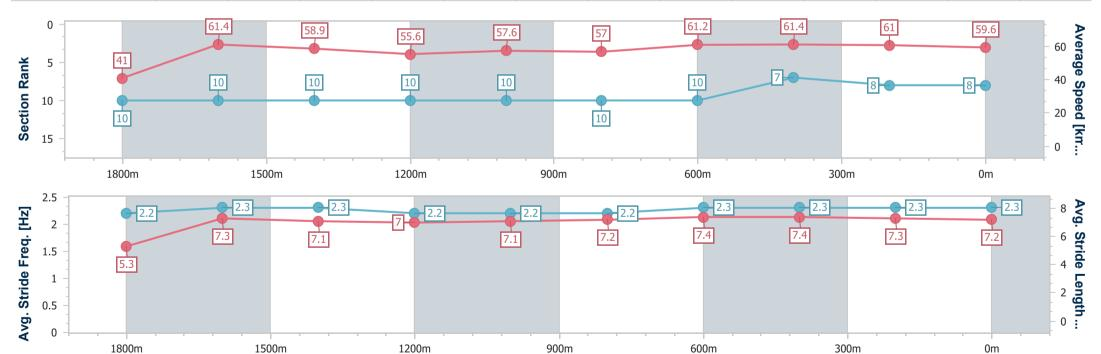
Race 7: HOPSCOTCH DIGITAL BENCHMARK 55 Handicap - 1900m



03 August 2024 - 16:20

Track Rating: Synthetic, Weather: Fine, Rail Position: True

Section	Overall	1800m	1600m	1400m	1200m	1000m	800m	600m	400m	200m		
Section Times	1:58.50 [8] (0:08.81)	1:49.69 [10] (0:11.75)	1:37.94 [10] (0:12.21)	1:25.73 [10] (0:12.93)	1:12.80 [10] (0:12.53)	1:00.27 [10] (0:12.65)	0:47.62 [10] (0:11.82)	0:35.80 [10] (0:11.79)	0:24.01 [7] (0:11.88)	0:12.13 [8] (0:12.13)		
Average Speed [km/h]	41.0	61.4	58.9	55.6	57.6	57.0	61.2	61.4	61.0	59.6		
Top Speed [km/h]	59.0	62.7	61.4	56.9	59.0	59.2	62.4	62.6	61.8	60.3		
Avg. Dist. to Rail [m]	3.0	1.0	0.4	0.3	0.6	0.7	1.1	1.2	3.1	5.3		
Avg. Stride Freq. [Hz]	2.2	2.3	2.3	2.2	2.2	2.2	2.3	2.3	2.3	2.3		
Avg. Stride Length [m]	5.3	7.3	7.1	7.0	7.1	7.2	7.4	7.4	7.3	7.2		



Report Created: Sat 3 August 2024 16:45 GMT+10

[] Ranking at each section and finish

-:--- No data available at this section





Horse/Jockey Name	Ocean Shores
Final Rank	9
Fastest Section Time (Section)	0:08.73 (Overall)
Top Speed [km/h] (Section)	63.9 (1800m)
Race State	Finished



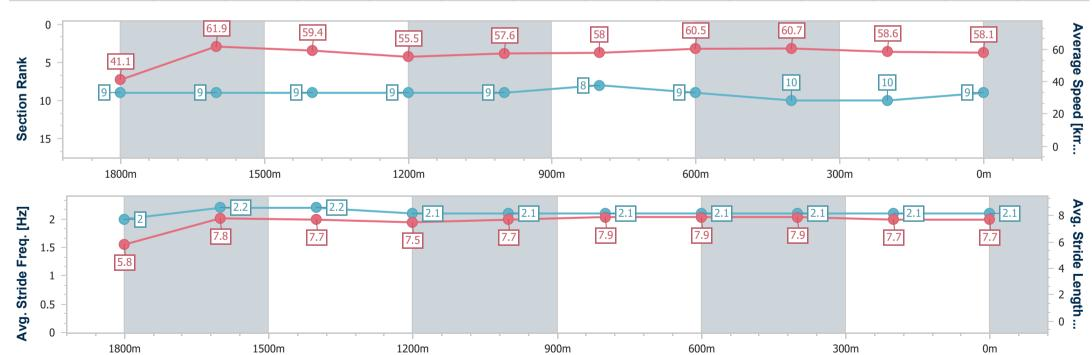
Race 7: HOPSCOTCH DIGITAL BENCHMARK 55 Handicap - 1900m



03 August 2024 - 16:20

Track Rating: Synthetic, Weather: Fine, Rail Position: True

Section	Overall	1800m	1600m	1400m	1200m	1000m	800m	600m	400m	200m		
Section Times	1:59.49 [9] (0:08.73)	1:50.76 [9] (0:11.69)	1:39.07 [9] (0:12.23)	1:26.84 [9] (0:13.00)	1:13.84 [9] (0:12.49)	1:01.35 [9] (0:12.47)	0:48.88 [8] (0:12.04)	0:36.84 [9] (0:11.97)	0:24.87 [10] (0:12.38)	0:12.49 [10] (0:12.49)		
Average Speed [km/h]	41.1	61.9	59.4	55.5	57.6	58.0	60.5	60.7	58.6	58.1		
Top Speed [km/h]	58.4	63.9	61.8	57.8	58.8	59.4	61.5	62.2	59.2	58.3		
Avg. Dist. to Rail [m]	2.3	1.6	1.9	0.6	1.6	1.2	1.9	2.5	2.5	2.5		
Avg. Stride Freq. [Hz]	2.0	2.2	2.2	2.1	2.1	2.1	2.1	2.1	2.1	2.1		
Avg. Stride Length [m]	5.8	7.8	7.7	7.5	7.7	7.9	7.9	7.9	7.7	7.7		



Report Created: Sat 3 August 2024 16:45 GMT+10

[] Ranking at each section and finish

-:--- No data available at this section





Horse/Jockey Name	Vana Star
Final Rank	10
Fastest Section Time (Section)	0:08.66 (Overall)
Top Speed [km/h] (Section)	63.9 (1800m)
Race State	Finished



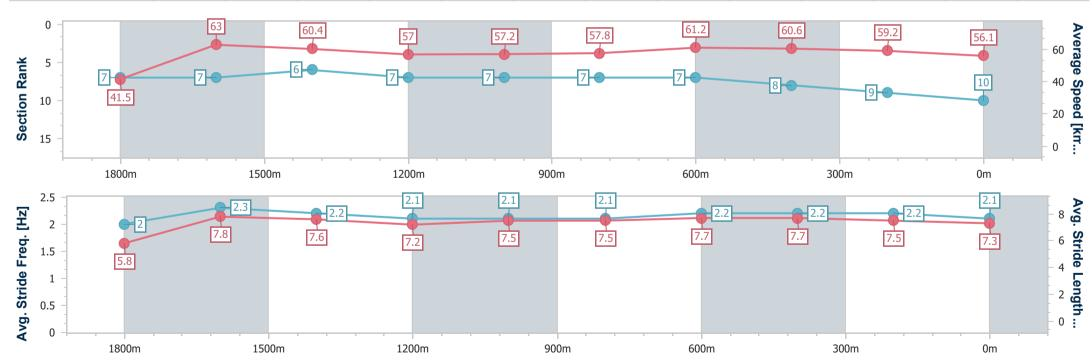
Race 7: HOPSCOTCH DIGITAL BENCHMARK 55 Handicap - 1900m



03 August 2024 - 16:20

Track Rating: Synthetic, Weather: Fine, Rail Position: True

Section	Overall	1800m	1600m	1400m	1200m	1000m	800m	600m	400m	200m		
Section Times	1:59.77 [10] (0:08.66)	1:51.11 [7] (0:11.63)	1:39.48 [7] (0:12.10)	1:27.38 [6] (0:12.98)	1:14.40 [7] (0:12.56)	1:01.84 [7] (0:12.57)	0:49.27 [7] (0:11.98)	0:37.29 [7] (0:12.07)	0:25.22 [8] (0:12.29)	0:12.93 [9] (0:12.93)		
Average Speed [km/h]	41.5	63.0	60.4	57.0	57.2	57.8	61.2	60.6	59.2	56.1		
Top Speed [km/h]	59.3	63.9	62.6	58.8	58.0	59.8	61.6	61.4	60.9	57.3		
Avg. Dist. to Rail [m]	10.9	6.3	4.6	3.3	3.6	3.0	3.4	3.8	4.3	4.4		
Avg. Stride Freq. [Hz]	2.0	2.3	2.2	2.1	2.1	2.1	2.2	2.2	2.2	2.1		
Avg. Stride Length [m]	5.8	7.8	7.6	7.2	7.5	7.5	7.7	7.7	7.5	7.3		



Report Created: Sat 3 August 2024 16:45 GMT+10

[] Ranking at each section and finish

-:--- No data available at this section





Horse/Jockey Name	No More Red
Final Rank	11
Fastest Section Time (Section)	0:08.38 (Overall)
Top Speed [km/h] (Section)	63.1 (1800m)
Race State	Finished



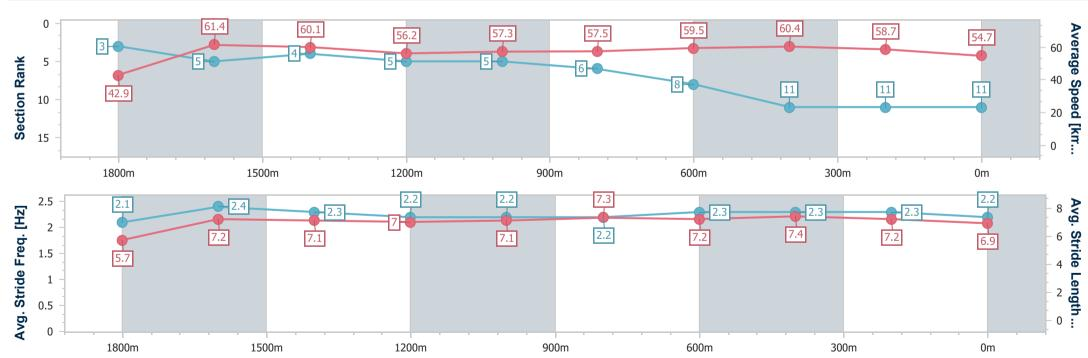
Race 7: HOPSCOTCH DIGITAL BENCHMARK 55 Handicap - 1900m



03 August 2024 - 16:20

Track Rating: Synthetic, Weather: Fine, Rail Position: True

Section	Overall	1800m	1600m	1400m	1200m	1000m	800m	600m	400m	200m		
Section Times	2:00.44 [11] (0:08.38)	1:52.06 [3] (0:11.81)	1:40.25 [5] (0:12.08)	1:28.17 [4] (0:12.92)	1:15.25 [5] (0:12.58)	1:02.67 [5] (0:12.60)	0:50.07 [6] (0:12.28)	0:37.79 [8] (0:12.20)	0:25.59 [11] (0:12.37)	0:13.22 [11] (0:13.22)		
Average Speed [km/h]	42.9	61.4	60.1	56.2	57.3	57.5	59.5	60.4	58.7	54.7		
Top Speed [km/h]	58.8	63.1	62.4	58.1	58.2	58.8	60.5	61.2	59.3	57.8		
Avg. Dist. to Rail [m]	6.2	3.0	2.1	1.4	2.4	1.5	3.4	4.3	5.3	6.9		
Avg. Stride Freq. [Hz]	2.1	2.4	2.3	2.2	2.2	2.2	2.3	2.3	2.3	2.2		
Avg. Stride Length [m]	5.7	7.2	7.1	7.0	7.1	7.3	7.2	7.4	7.2	6.9		



Report Created: Sat 3 August 2024 16:45 GMT+10

[] Ranking at each section and finish

-:--- No data available at this section

NA No data available



Page 15/15