

Race 2: EXPLORE PROPERTY MUNRO & CO QTIS Two-Year-Old and Three-Year-Old Maiden Handicap - 1000m

28 July 2024 - 13:12



Track Rating: Soft 5, Weather: Fine, Rail Position: True

Section Field		5				Overall 0:56.64 (0:12.66)	800m 0:43.98 (0:10.00)	600m 0:33.98 (0:10.62)	400m 0:23.36 (0:11.26)	200m 0:12.10 (0:12.10)		Last 600m 0:33.98	
Rank	TAB	B Horse/Jockey	Barrier	Top Speed [km/h]	Fastest Section						Margin		Distance Travelled [m]
1	2	COSMIC ATOM	1	70.2	0:10.07	0:56.64 [1]	0:43.91 [2]	0:33.84 [2]	0:23.21 [2]	0:12.07 [2]	0:56.64	0:33.84	
		Lacey Morrison		600m	800m	(0:12.73)	(0:10.07)	(0:10.63)	(0:11.14)	(0:12.07)			
2	8	MAGIC INTENT	12	71.3	0:10.00	0:56.85 [2]	0:44.19 [1]	0:34.19 [1]	0:23.57 [1]	0:12.31 [1]	1.22L	0:34.19	+4
		Graham Kliese		800m	800m	(0:12.66)	(0:10.00)	(0:10.62)	(0:11.26)	(0:12.31)			
3	15	WEBS	16	69.9	0:10.26	0:56.89 [3]	0:43.88 [6]	0:33.62 [5]	0:22.81 [5]	0:11.70 [5]	1.43L	0:33.62	+7
		Nathan Thomas		600m	800m	(0:13.01)	(0:10.26)	(0:10.81)	(0:11.11)	(0:11.70)			
4	18	LADY DE VEGA	3	70.6	0:10.09	0:56.94 [4]	0:44.19 [3]	0:34.10 [3]	0:23.39 [3]	0:12.03 [4]	1.72L	0:34.10	+6
		Justin Stanley		Overall	800m	(0:12.75)	(0:10.09)	(0:10.71)	(0:11.36)	(0:12.03)			
5	13	SUGAR QUEEN	4	69.6	0:10.63	0:57.19 [5]	0:44.25 [5]	0:33.62 [8]	0:22.89 [7]	0:11.85 [6]	3.19L	0:33.62	+4
		Chelsea Jokic		Overall	800m	(0:12.94)	(0:10.63)	(0:10.73)	(0:11.04)	(0:11.85)			
6	6	THE GENERAL TALKS	6	69.1	0:10.32	0:57.23 [6]	0:43.81 [11]	0:33.49 [10]	0:22.65 [9]	0:11.54 [8]	3.41L	0:33.49	+3
		Melea Castle		600m	800m	(0:13.42)	(0:10.32)	(0:10.84)	(0:11.11)	(0:11.54)			
7	5	LAKE VARNA	11	70.9	0:10.03	0:57.30 [7]	0:44.44 [4]	0:34.41 [4]	0:23.67 [4]	0:12.40 [3]	3.85L	0:34.41	+7
		Ron Stewart		800m	800m	(0:12.86)	(0:10.03)	(0:10.74)	(0:11.27)	(0:12.40)			
8	19	GABBY'S READY	14	69.1	0:10.26	0:57.60 [8]	0:44.31 [8]	0:34.05 [7]	0:23.23 [8]	0:11.96 [7]	5.61L	0:34.05	+5
		Warwick Satherley		800m	800m	(0:13.29)	(0:10.26)	(0:10.82)	(0:11.27)	(0:11.96)			
9	12	MISSYPIE	9	71.0	0:10.37	0:57.71 [9]	0:44.11 [13]	0:33.74 [12]	0:23.05 [11]	0:11.83 [10]	6.25L	0:33.74	+3
		Chris Whiteley		600m	800m	(0:13.60)	(0:10.37)	(0:10.69)	(0:11.22)	(0:11.83)			
10	17	HEROIC NIC	2	70.9	0:10.33	0:58.10 [10]	0:44.69 [10]	0:34.36 [9]	0:23.51 [10]	0:12.06 [11]	8.57L	0:34.36	+1
		Scott Sheargold		800m	800m	(0:13.41)	(0:10.33)	(0:10.85)	(0:11.45)	(0:12.06)			

Scratched: Catmiss (#14), Forgetaboutit (#3), Moscow City (#4), Superonic (#7), Power Of Katie (#10), Teleki (#16)

Report Created: Sun 28 July 2024 13:55 GMT+10 (Note: Timing is based on position data)

[] Ranking at each section and finish

NA

No data available at this section No data available SCN Saddle cloth number
DNF Did not finish
DNT Did not track





Race 2: EXPLORE PROPERTY MUNRO & CO QTIS Two-Year-Old and Three-Year-Old Maiden Handicap - 1000m

28 July 2024 - 13:12



Track Rating: Soft 5, Weather: Fine, Rail Position: True

Section Field		s				Overall 0:56.64 (0:12.66)	800m 0:43.98 (0:10.00)	600m 0:33.98 (0:10.62)	400m 0:23.36 (0:11.26)	200m 0:12.10 (0:12.10)		Last 600m 0:33.98	
Rank	TAE	B Horse/Jockey	Barrier	Top Speed [km/h]	Fastest Section						Margin		Distance Travelled [m]
11	9	MYSTERIOUS BAY	15	70.2	0:10.65	0:58.12 [11]	0:44.63 [12]	0:33.98 [13]	0:22.88 [13]	0:11.83 [12]	8.71L	0:33.98	+9
		Pietro Romeo		800m	800m	(0:13.49)	(0:10.65)	(0:11.10)	(0:11.05)	(0:11.83)			
12	1	TINDER SWINDLER	10	70.9	0:10.54	0:58.33 [12]	0:44.99 [9]	0:34.45 [11]	0:23.19 [12]	0:11.79 [13]	9.91L	0:34.45	+12
		Masayuki Abe		600m	800m	(0:13.34)	(0:10.54)	(0:11.26)	(0:11.40)	(0:11.79)			
13	11	RAZOR'S MAGIC	5	70.3	0:10.26	0:58.44 [13]	0:45.33 [7]	0:35.07 [6]	0:24.18 [6]	0:12.66 [9]	10.57L	0:35.07	+0
		Tyler Leslight		600m	800m	(0:13.11)	(0:10.26)	(0:10.89)	(0:11.52)	(0:12.66)			

Scratched: Catmiss (#14), Forgetaboutit (#3), Moscow City (#4), Superonic (#7), Power Of Katie (#10), Teleki (#16)



Page 2/15



Avg. Stride Freq. [Hz]

Avg. Stride Length [m]

2.5

6.2

2.6

7.6

Horse/Jockey Name **Cosmic Atom Final Rank Fastest Section Time (Section)** 0:10.07 (800m) Top Speed [km/h] (Section) 70.2 (600m) Race State Finished

2.5

7.6

2.4

7.5

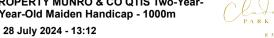
2.3

7.2



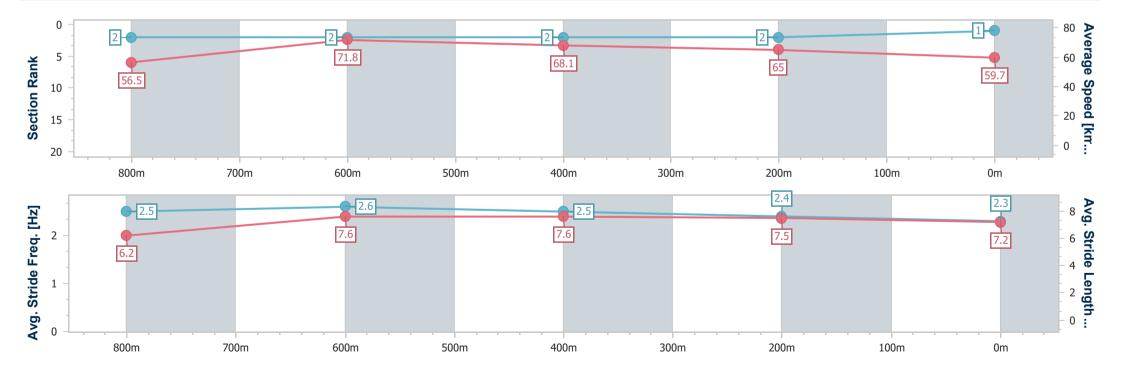
Townsville QLD Professional

Race 2: EXPLORE PROPERTY MUNRO & CO QTIS Two-Year-Old and Three-Year-Old Maiden Handicap - 1000m



Track Rating: Soft 5, Weather: Fine, Rail Position: True

Section	Overall	800m	600m	400m	200m
Section Times	0:56.64 [1] (0:12.73)	0:43.91 [2] (0:10.07)	0:33.84 [2] (0:10.63)	0:23.21 [2] (0:11.14)	0:12.07 [2] (0:12.07)
Average Speed [km/h]	56.5	71.8	68.1	65.0	59.7
Top Speed [km/h]	69.5	69.5	70.2	66.6	63.5
Avg. Dist. to Rail [m]	2.7	0.7	1.3	3.4	5.2



Report Created: Sun 28 July 2024 13:55 GMT+10

[] Ranking at each section and finish No data available at this section

NA No data available

-:----





Horse/Jockey Name Magic Intent **Final Rank** 2 **Fastest Section Time (Section)** 0:10.00 (800m) Top Speed [km/h] (Section) 71.3 (800m) Race State Finished



Townsville QLD Professional

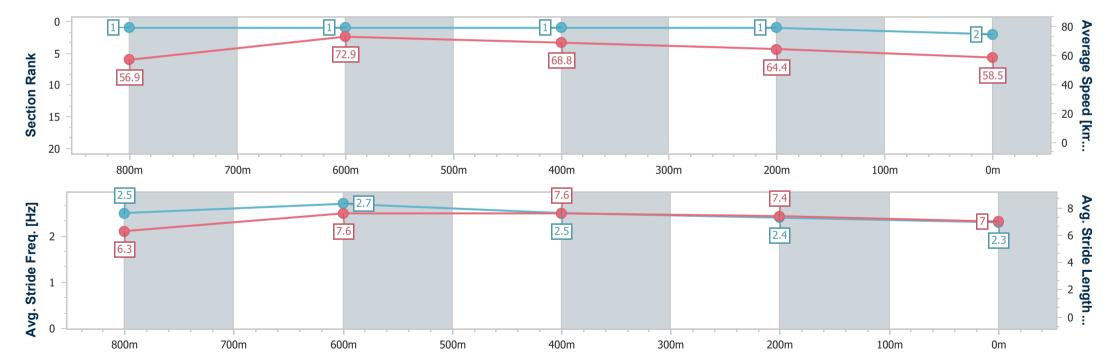
Race 2: EXPLORE PROPERTY MUNRO & CO QTIS Two-Year-Old and Three-Year-Old Maiden Handicap - 1000m



28 July 2024 - 13:12

Track Rating: Soft 5, Weather: Fine, Rail Position: True

Section	Overall	800m	600m	400m	200m
Section Times	0:56.85 [2] (0:12.66)	0:44.19 [1] (0:10.00)	0:34.19 [1] (0:10.62)	0:23.57 [1] (0:11.26)	0:12.31 [1] (0:12.31)
Average Speed [km/h]	56.9	72.9	68.8	64.4	58.5
Top Speed [km/h]	70.6	71.3	68.8	66.3	62.3
Avg. Dist. to Rail [m]	11.0	3.7	2.8	3.2	3.3
Avg. Stride Freq. [Hz]	2.5	2.7	2.5	2.4	2.3
Avg. Stride Length [m]	6.3	7.6	7.6	7.4	7.0



Report Created: Sun 28 July 2024 13:55 GMT+10

[] Ranking at each section and finish No data available at this section

NA No data available

-0----



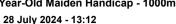


Horse/Jockey Name Webs **Final Rank** 3 **Fastest Section Time (Section)** 0:10.26 (800m) Top Speed [km/h] (Section) 69.9 (600m) Race State Finished



Townsville QLD Professional

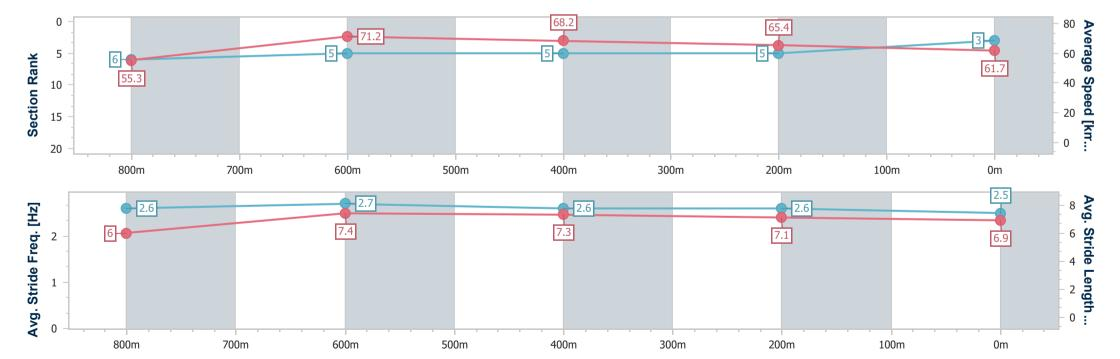
Race 2: EXPLORE PROPERTY MUNRO & CO QTIS Two-Year-Old and Three-Year-Old Maiden Handicap - 1000m





Track Rating: Soft 5, Weather: Fine, Rail Position: True

Section	Overall	800m	600m	400m	200m
Section Times	0:56.89 [3] (0:13.01)	0:43.88 [6] (0:10.26)	0:33.62 [5] (0:10.81)	0:22.81 [5] (0:11.11)	0:11.70 [5] (0:11.70)
Average Speed [km/h]	55.3	71.2	68.2	65.4	61.7
Top Speed [km/h]	68.4	69.1	69.9	67.7	64.7
Avg. Dist. to Rail [m]	13.3	3.7	4.8	6.0	7.2
Avg. Stride Freq. [Hz]	2.6	2.7	2.6	2.6	2.5
Avg. Stride Length [m]	6.0	7.4	7.3	7.1	6.9



Report Created: Sun 28 July 2024 13:55 GMT+10

[] Ranking at each section and finish No data available at this section

NA No data available

-0----



Page 5/15



Horse/Jockey Name Lady De Vega **Final Rank** 4 **Fastest Section Time (Section)** 0:10.09 (800m) Top Speed [km/h] (Section) 70.6 (Overall) Race State Finished



Townsville QLD Professional

Track Rating: Soft 5, Weather: Fine, Rail Position: True

200m



Section	Overall	800m	600m	400m	200m							
Section Times	0:56.94 [4] (0:12.75)	0:44.19 [3] (0:10.09)	0:34.10 [3] (0:10.71)	0:23.39 [3] (0:11.36)	0:12.03 [4] (0:12.03)							
Average Speed [km/h]	56.6	72.3	68.7	63.9	59.8							
Top Speed [km/h]	70.6	70.6	68.4	65.8	63.3							
Avg. Dist. to Rail [m]	7.5	3.7	4.2	4.1	4.9							
Avg. Stride Freq. [Hz]	2.4	2.6	2.5	2.4	2.4							
Avg. Stride Length [m]	6.3	7.5	7.6	7.3	7.0							
0 - 3 - 4 - 4 - 4 - 4 - 4 - 4 - 4 - 4 - 4			72.3			68.7			63.9		59.8	80 Average Speed [km
800m	7	00m	600m	50	00m	400m	300m	1	200m	100m	0m	
Avg. Stride Freq. [Hz]			7.5			7.6			7.3		7	Avg. Stride Length

400m

300m

500m

600m

Report Created: Sun 28 July 2024 13:55 GMT+10

700m

Ranking at each section and finish []

No data available at this section -:----

800m

No data available NA



0m

Page 6/15

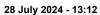


Horse/Jockey Name Sugar Queen 5 **Final Rank Fastest Section Time (Section)** 0:10.63 (800m) Top Speed [km/h] (Section) 69.6 (Overall) Race State Finished



Townsville QLD Professional

Race 2: EXPLORE PROPERTY MUNRO & CO QTIS Two-Year-Old and Three-Year-Old Maiden Handicap - 1000m







								3 ,			
Section	Overall	800m	600m	400m	200m						
Section Times	0:57.19 [5] (0:12.94)	0:44.25 [5] (0:10.63)	0:33.62 [8] (0:10.73)	0:22.89 [7] (0:11.04)	0:11.85 [6] (0:11.85)				'		
erage Speed [km/h]	55.7	68.3	68.1	65.8	60.9						
Гор Speed [km/h]	69.6	69.0	68.7	68.5	63.9						
/g. Dist. to Rail [m]	6.3	1.8	2.9	7.5	11.3						
g. Stride Freq. [Hz]	2.5	2.5	2.5	2.5	2.3						
g. Stride Length [m]	6.1	7.6	7.6	7.4	7.2						
0 - 5 - 5 - 10 - 15 - 20 -			68.3			7		65.8		5	- 80 - 60 - 40 - 20 - 0
800m	70	00m	600m	50	00m	400m	300m	200m	100m	0m	
2.5 - 2.5 2 - 1.5 - 6.1 1 - 0.5 -			7.6]		7.6		7.4		7.2	- 6 - 4 - 2
0 - 800m	7	700m	600m	5	00m	400m	300m	200m	100m	0m	

Report Created: Sun 28 July 2024 13:55 GMT+10

[] Ranking at each section and finish

No data available at this section -:----

NA No data available





Horse/Jockey Name	The General Talks
Final Rank	6
Fastest Section Time (Section)	0:10.32 (800m)
Top Speed [km/h] (Section)	69.1 (600m)
Race State	Finished



Race 2: EXPLORE PROPERTY MUNRO & CO QTIS Two-Year-Old and Three-Year-Old Maiden Handicap - 1000m



28 July 2024 - 13:12

Track Rating: Soft 5, Weather: Fine, Rail Position: True

Se	ection	Overall	800m	600m	400m	200m							
Section	on Times	0:57.23 [6] (0:13.42)	0:43.81 [11] (0:10.32)	0:33.49 [10] (0:10.84)	0:22.65 [9] (0:11.11)	0:11.54 [8] (0:11.54)							
Average S	Speed [km/h]	53.7	70.4	67.5	65.1	62.5							
Top Spe	eed [km/h]	67.7	68.8	69.1	66.6	65.0							
Avg. Dist	t. to Rail [m]	7.8	2.7	3.0	3.7	6.7							
Avg. Strid	de Freq. [Hz]	2.3	2.4	2.3	2.3	2.2							
Avg. Strid	le Length [m]	6.5	8.3	8.3	8.0	7.8							
5 - 10 - 15 - 20 - 20 - 20 - 20 - 20 - 20 - 20 - 2	53.7			70.4			9			8		62.5	- 80 - 60 - 40 - 20 - 0
	800m	7	00m	600m	50	00m	400m	30	00m	200m	100m	0m	
2.5	6.5			8.3			8.3			2.3		7.8	10 - 8 - 6 - 4

400m

300m

200m

Report Created: Sun 28 July 2024 13:55 GMT+10

700m

600m

500m

[] Ranking at each section and finish

-:--- No data available at this section

800m

NA No data available



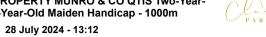
0m



Horse/Jockey Name	Lake Varna
Final Rank	7
Fastest Section Time (Section)	0:10.03 (800m)
Top Speed [km/h] (Section)	70.9 (800m)
Race State	Finished



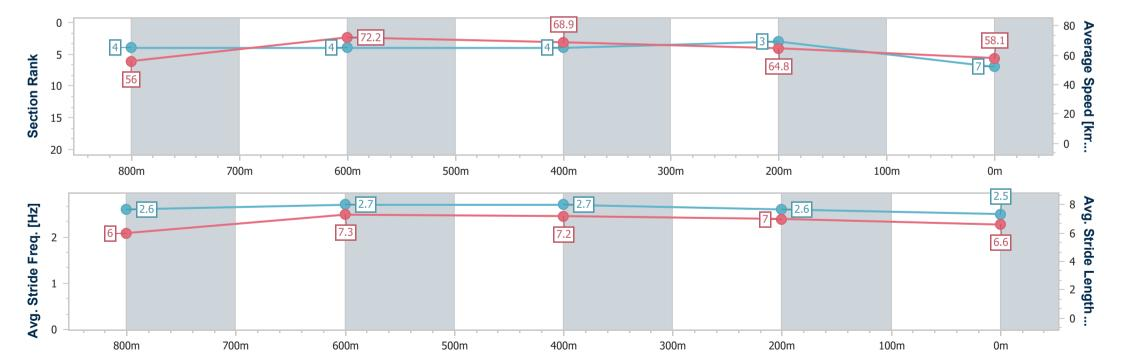
Race 2: EXPLORE PROPERTY MUNRO & CO QTIS Two-Year-Old and Three-Year-Old Maiden Handicap - 1000m





Track Rating: Soft 5, Weather: Fine, Rail Position: True

Section	Overall	800m	600m	400m	200m
Section Times	0:57.30 [7] (0:12.86)	0:44.44 [4] (0:10.03)	0:34.41 [4] (0:10.74)	0:23.67 [4] (0:11.27)	0:12.40 [3] (0:12.40)
Average Speed [km/h]	56.0	72.2	68.9	64.8	58.1
Top Speed [km/h]	67.0	70.9	70.6	66.9	61.4
Avg. Dist. to Rail [m]	8.4	2.1	5.4	7.9	9.3
Avg. Stride Freq. [Hz]	2.6	2.7	2.7	2.6	2.5
Avg. Stride Length [m]	6.0	7.3	7.2	7.0	6.6



Report Created: Sun 28 July 2024 13:55 GMT+10

[] Ranking at each section and finish .:-.- No data available at this section

NA No data available





Horse/Jockey Name	Gabby's Ready
Final Rank	8
Fastest Section Time (Section)	0:10.26 (800m)
Top Speed [km/h] (Section)	69.1 (800m)
Race State	Finished



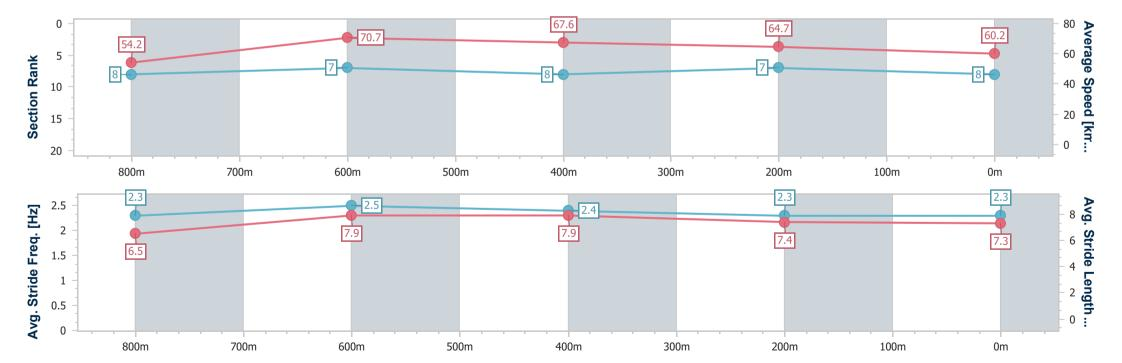
Race 2: EXPLORE PROPERTY MUNRO & CO QTIS Two-Year-Old and Three-Year-Old Maiden Handicap - 1000m



28 July 2024 - 13:12

Track Rating: Soft 5, Weather: Fine, Rail Position: True

Section	Overall	800m	600m	400m	200m
Section Times	0:57.60 [8] (0:13.29)	0:44.31 [8] (0:10.26)	0:34.05 [7] (0:10.82)	0:23.23 [8] (0:11.27)	0:11.96 [7] (0:11.96)
Average Speed [km/h]	54.2	70.7	67.6	64.7	60.2
Top Speed [km/h]	65.5	69.1	67.0	65.4	63.9
Avg. Dist. to Rail [m]	10.4	2.2	3.7	6.6	9.4
Avg. Stride Freq. [Hz]	2.3	2.5	2.4	2.3	2.3
Avg. Stride Length [m]	6.5	7.9	7.9	7.4	7.3



Report Created: Sun 28 July 2024 13:55 GMT+10

[] Ranking at each section and finish .:-.-- No data available at this section

NA No data available



Page 10/15



Horse/Jockey Name	Missypie
Final Rank	9
Fastest Section Time (Section)	0:10.37 (800m)
Top Speed [km/h] (Section)	71.0 (600m)
Race State	Finished



Race 2: EXPLORE PROPERTY MUNRO & CO QTIS Two-Year-Old and Three-Year-Old Maiden Handicap - 1000m



28 July 2024 - 13:12

Track Rating: Soft 5, Weather: Fine, Rail Position: True

Section		Overall 0:57.71 [9]	800m 0:44.11 [13]	600m 0:33.74 [12]	400m 0:23.05 [11]	200m 0:11.83 [10]							
		(0:13.60)	(0:10.37)	(0:10.69)	(0:11.22)	(0:11.83)							
Average Sp	eed [km/h]	52.9	70.0	68.2	64.6	61.0							
Top Spee	ed [km/h]	67.0	70.9	71.0	65.5	64.0							
Avg. Dist. t	to Rail [m]	9.5	2.3	2.8	5.3	11.1							
Avg. Stride	Freq. [Hz]	2.5	2.6	2.5	2.5	2.5							
Avg. Stride	Length [m]	5.8	7.5	7.5	7.1	6.9							
5 - 10 - 15 - 20 -	52.9			12			11			10		9	- 80 - 60 - 40 - 20 - 0
2 -	800m	70	00m	600m	50	00m	400m 2.5	30	00m	200m	100m	0m	- 8 - 6
	5.8												- 2

400m

300m

200m

Report Created: Sun 28 July 2024 13:55 GMT+10

700m

600m

500m

[] Ranking at each section and finish

-:--.- No data available at this section

800m

NA No data available



0m



Horse/Jockey Name Heroic Nic **Final Rank** 10 **Fastest Section Time (Section)** 0:10.33 (800m) Top Speed [km/h] (Section) 70.9 (800m) Race State Finished



Townsville QLD Professional

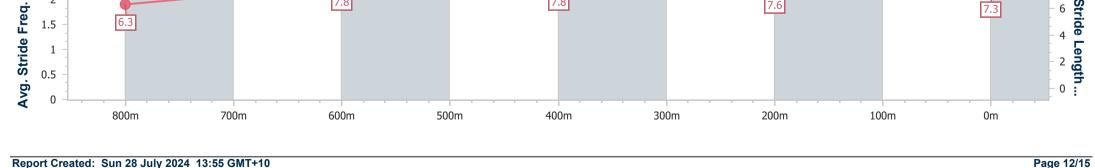
Race 2: EXPLORE PROPERTY MUNRO & CO QTIS Two-Year-Old and Three-Year-Old Maiden Handicap - 1000m



28 July 2024 - 13:12

Track Rating: Soft 5, Weather: Fine, Rail Position: True

	70.4	70.9	68.5	65.3	62.2							
t. to Rail [m]	5.5	0.6	2.0	3.8	5.7							
de Freq. [Hz]												
e Length [m]	6.3	7.8	7.8	7.6	7.3							
53.8			9			10		[6]	3.3		59.8	- 80 - 60 - 40 - 20
	Length [m]	Length [m] 6.3	Length [m] 6.3 7.8	Length [m] 6.3 7.8 7.8 69.9	Length [m] 6.3 7.8 7.6 69.9	Length [m] 6.3 7.8 7.6 7.3	Length [m] 6.3 7.8 7.6 7.3	D Length [m] 6.3 7.8 7.8 7.6 7.3	Description 6.3 7.8 7.6 7.3 69.9 67 69.9 67 69.9 67 69.9 67 69.9 67 69.9 67 69.9 67 69.9	Length [m] 6.3 7.8 7.6 7.3	Description 6.3 7.8 7.6 7.3 67 63.3 69.9 67 63.3 67 67 67 67 67 67 67 6	Description 6.3 7.8 7.6 7.3 69.9 67 63.3 59.8 67 67 67 67 67 67 67 6



Report Created: Sun 28 July 2024 13:55 GMT+10

[] Ranking at each section and finish

No data available at this section -:----

No data available NA





Horse/Jockey Name	Mysterious Bay
Final Rank	11
Fastest Section Time (Section)	0:10.65 (800m)
Top Speed [km/h] (Section)	70.2 (800m)
Race State	Finished



Race 2: EXPLORE PROPERTY MUNRO & CO QTIS Two-Year-Old and Three-Year-Old Maiden Handicap - 1000m



28 July 2024 - 13:12

Track Rating: Soft 5, Weather: Fine, Rail Position: True

Section	Overall	800m	600m	400m	200m							
Section Times	0:58.12 [11] (0:13.49)	0:44.63 [12] (0:10.65)	0:33.98 [13] (0:11.10)	0:22.88 [13] (0:11.05)	0:11.83 [12] (0:11.83)							
Average Speed [km/h]	53.4	68.8	66.7	66.1	60.9							
Top Speed [km/h]	66.2	70.2	68.4	67.5	64.8							
Avg. Dist. to Rail [m]	12.3	4.8	5.3	8.3	11.4							
Avg. Stride Freq. [Hz]	2.5	2.7	2.6	2.5	2.4							
Avg. Stride Length [m]	5.8	7.1	7.1	7.2	7.0							
0 - Section Rank 10 - 10 - 12 - 12 - 12 - 12 - 12 - 12 -			68.8			13			12		60.9	80 Average Speed [km
800m 2.5 1 -	70	00m	600m	50	00m	400m 2.6 7.1	300m	1	7.2 2.5	100m	0m	Avg. Stride Length

400m

300m

200m

Report Created: Sun 28 July 2024 13:55 GMT+10

700m

600m

500m

[] Ranking at each section and finish

-:--- No data available at this section

800m

NA No data available



0m



Horse/Jockey Name Tinder Swindler Final Rank 12 Fastest Section Time (Section) Top Speed [km/h] (Section) Race State Tinder Swindler 0:10.54 (800m) 70.9 (600m) Finished



Townsville QLD Professional

Race 2: EXPLORE PROPERTY MUNRO & CO QTIS Two-Year-Old and Three-Year-Old Maiden Handicap - 1000m



28 July 2024 - 13:12

Track Rating: Soft 5, Weather: Fine, Rail Position: True

Section	Overall	800m	600m	400m	200m							
Section Times	0:58.33 [12] (0:13.34)	0:44.99 [9] (0:10.54)	0:34.45 [11] (0:11.26)	0:23.19 [12] (0:11.40)	0:11.79 [13] (0:11.79)							
Average Speed [km/h]	54.0	69.6	66.3	64.3	61.1							
Top Speed [km/h]	66.6	67.7	70.9	65.2	63.0							
Avg. Dist. to Rail [m]	9.3	5.0	7.6	10.1	12.3							
Avg. Stride Freq. [Hz]	2.3	2.4	2.4	2.3	2.3							
Avg. Stride Length [m]	6.4	7.9	7.8	7.7	7.5							
Section Rank 10 15 20 800m	70	00m	69.6 111 600m	50	00m	66.3 12 400m	300	, , ,	64.3 13 200m	100m	 61.1 12 0m	80 Average Speed [km
2.5 - 2.1 de Lide	3		7.9]		7.8			7.7		7.5	Avg. Stride Length

400m

300m

200m

Report Created: Sun 28 July 2024 13:55 GMT+10

700m

600m

500m

[] Ranking at each section and finish

-:--- No data available at this section

800m

NA No data available



0m

Page 14/15



Horse/Jockey Name Razor's Magic **Final Rank** 13 **Fastest Section Time (Section)** 0:10.26 (800m) Top Speed [km/h] (Section) 70.3 (600m) Race State Finished



Townsville QLD Professional

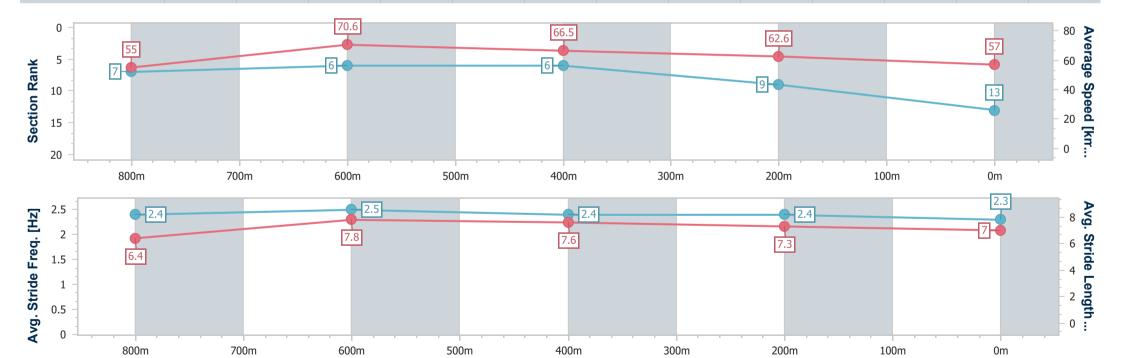
Race 2: EXPLORE PROPERTY MUNRO & CO QTIS Two-Year-Old and Three-Year-Old Maiden Handicap - 1000m



28 July 2024 - 13:12

Track Rating: Soft 5, Weather: Fine, Rail Position: True

Section	Overall	800m	600m	400m	2001
Section Times	0:58.44 [13] (0:13.11)	0:45.33 [7] (0:10.26)	0:35.07 [6] (0:10.89)	0:24.18 [6] (0:11.52)	0:12.66 [9] (0:12.66)
Average Speed [km/h]	55.0	70.6	66.5	62.6	57.0
Top Speed [km/h]	68.0	65.2	70.3	64.9	60.4
Avg. Dist. to Rail [m]	7.4	2.1	1.2	2.0	3.6
Avg. Stride Freq. [Hz]	2.4	2.5	2.4	2.4	2.3
Avg. Stride Length [m]	6.4	7.8	7.6	7.3	7.0



Report Created: Sun 28 July 2024 13:55 GMT+10

[] Ranking at each section and finish No data available at this section

NA No data available

-0----



Page 15/15