

Race 1: THE GRANT GOLDIE MEMORIAL Class 1 Plate - 1050m



27 July 2024 - 12:54

Track Rating: Synthetic, Weather: Fine, Rail Position: True

Section Field		5				Overall 1:00.86 (0:04.96)	1000m 0:55.90 (0:10.77)	800m 0:45.13 (0:10.42)	600m 0:34.71 (0:11.28)	400m 0:23.43 (0:11.57)	200m 0:11.86 (0:11.86)		Last 600m 0:34.71	
Rank	TAB	B Horse/Jockey	Barrier	Top Speed [km/h]	Fastest Section							Margin		Distance Travelled [m]
1	5	VELOCE METEOR	8	70.1	0:05.03	1:00.86 [1]	0:55.83 [3]	0:44.84 [5]	0:34.14 [5]	0:23.07 [3]	0:11.75 [3]	1:00.86	0:34.14	
		Paul Hammersley		1000m	Overall	(0:05.03)	(0:10.99)	(0:10.70)	(0:11.07)	(0:11.32)	(0:11.75)			
2	4	SPIRIT OF MAC	1	70.4	0:05.02	1:00.95 [2]	0:55.93 [2]	0:45.19 [2]	0:34.63 [2]	0:23.33 [2]	0:11.93 [2]	0.5L	0:34.63	-5
		Sean Cormack		800m	Overall	(0:05.02)	(0:10.74)	(0:10.56)	(0:11.30)	(0:11.40)	(0:11.93)			
3	8	REMLAPS ANGEL	9	71.0	0:05.16	1:01.40 [3]	0:56.24 [6]	0:45.67 [1]	0:35.25 [1]	0:23.97 [1]	0:12.40 [1]	3L	0:35.25	-5
		Micheal Hellyer		1000m	Overall	(0:05.16)	(0:10.57)	(0:10.42)	(0:11.28)	(0:11.57)	(0:12.40)			
4	6	LITTLE CHARMER	5	69.2	0:05.23	1:01.46 [4]	0:56.23 [7]	0:45.25 [6]	0:34.61 [6]	0:23.54 [5]	0:11.91 [4]	3.2L	0:34.61	-10
		Brooke Ainsworth		1000m	Overall	(0:05.23)	(0:10.98)	(0:10.64)	(0:11.07)	(0:11.63)	(0:11.91)			
5	2	FOREBEARS	7	67.5	0:05.03	1:01.93 [5]	0:56.90 [4]	0:45.71 [7]	0:34.79 [7]	0:23.62 [7]	0:12.02 [6]	6L	0:34.79	-3
		Corey Sutherland		800m	Overall	(0:05.03)	(0:11.19)	(0:10.92)	(0:11.17)	(0:11.60)	(0:12.02)			
6	1	DOMINANCE	6	69.5	0:04.96	1:02.05 [6]	0:57.09 [1]	0:46.22 [3]	0:35.38 [4]	0:24.03 [6]	0:12.35 [5]	6.5L	0:35.38	-2
		Kirk Matheson		1000m	Overall	(0:04.96)	(0:10.87)	(0:10.84)	(0:11.35)	(0:11.68)	(0:12.35)			
7	3	QICKWIT	2	71.7	0:05.10	1:02.51 [7]	0:57.41 [5]	0:46.63 [4]	0:35.94 [3]	0:24.60 [4]	0:12.58 [7]	9L	0:35.94	+0
		Michael Cahill		800m	Overall	(0:05.10)	(0:10.78)	(0:10.69)	(0:11.34)	(0:12.02)	(0:12.58)			

Scratched: Procyon Miss (#7), Capital Boss (#9)

Report Created: Sat 27 July 2024 13:18 GMT+10

Ranking at each section and finish No data available at this section

NA No data available

[]

SCN Saddle cloth number

(Note: Timing is based on position data)

DNF Did not finishDNT Did not track





Horse/Jockey Name	Veloce Meteor
Final Rank	1
Fastest Section Time (Section)	0:05.03 (Overall)
Top Speed [km/h] (Section)	70.1 (1000m)
Race State	Finished



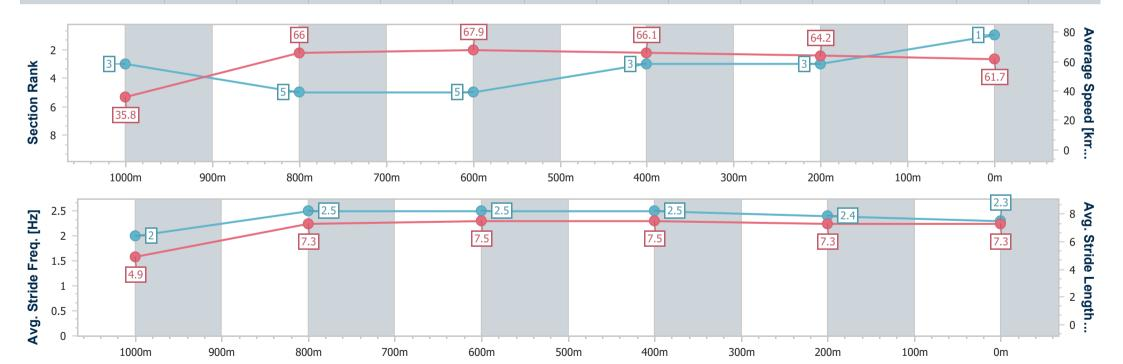
Race 1: THE GRANT GOLDIE MEMORIAL Class 1 Plate - 1050m AQUIS PARK



27 July 2024 - 12:54

Track Rating: Synthetic, Weather: Fine, Rail Position: True

Section	Overall	1000m	800m	600m	400m	200m
Section Times	1:00.86 [1] (0:05.03)	0:55.83 [3] (0:10.99)	0:44.84 [5] (0:10.70)	0:34.14 [5] (0:11.07)	0:23.07 [3] (0:11.32)	0:11.75 [3] (0:11.75)
Average Speed [km/h]	35.8	66.0	67.9	66.1	64.2	61.7
Top Speed [km/h]	54.8	70.1	68.3	68.4	65.1	63.6
Avg. Dist. to Rail [m]	4.8	3.4	1.7	3.4	3.4	2.9
Avg. Stride Freq. [Hz]	2.0	2.5	2.5	2.5	2.4	2.3
Avg. Stride Length [m]	4.9	7.3	7.5	7.5	7.3	7.3



Report Created: Sat 27 July 2024 13:18 GMT+10

Ranking at each section and finish []

No data available at this section -:----

No data available NA





Horse/Jockey Name	Spirit Of Mac
Final Rank	2
Fastest Section Time (Section)	0:05.02 (Overall)
Top Speed [km/h] (Section)	70.4 (800m)
Race State	Finished



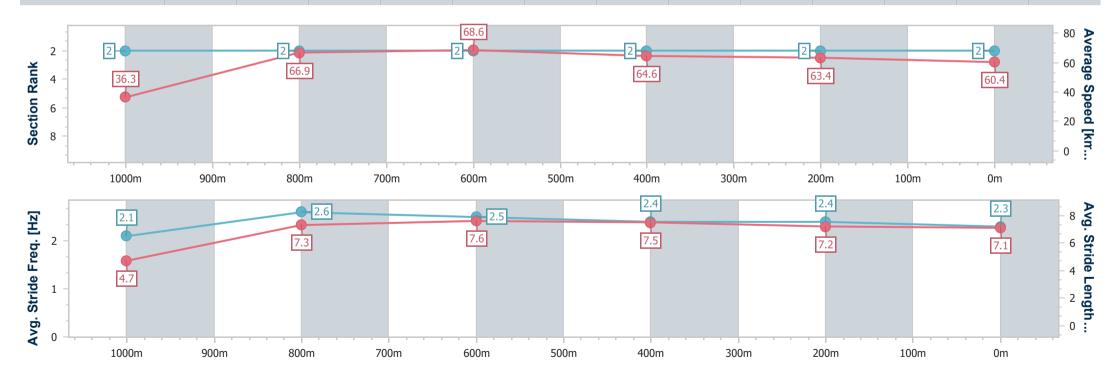
Race 1: THE GRANT GOLDIE MEMORIAL Class 1 Plate - 1050m AQUIS PARK



27 July 2024 - 12:54

Track Rating: Synthetic, Weather: Fine, Rail Position: True

Section	Overall	1000m	800m	600m	400m	200m			
Section Times	1:00.95 [2] (0:05.02)	0:55.93 [2] (0:10.74)	0:45.19 [2] (0:10.56)	0:34.63 [2] (0:11.30)	0:23.33 [2] (0:11.40)	0:11.93 [2] (0:11.93)			
Average Speed [km/h]	36.3	66.9	68.6	64.6	63.4	60.4			
Top Speed [km/h]	55.6	70.1	70.4	66.0	64.6	62.6			
Avg. Dist. to Rail [m]	0.4	0.4	1.9	2.2	1.9	1.7			
Avg. Stride Freq. [Hz]	2.1	2.6	2.5	2.4	2.4	2.3			
Avg. Stride Length [m]	4.7	7.3	7.6	7.5	7.2	7.1			



Report Created: Sat 27 July 2024 13:18 GMT+10

Ranking at each section and finish []

No data available at this section -:----

No data available NA



Page 3/8



Horse/Jockey Name	Remlaps Angel
Final Rank	3
Fastest Section Time (Section)	0:05.16 (Overall)
Top Speed [km/h] (Section)	71.0 (1000m)
Race State	Finished



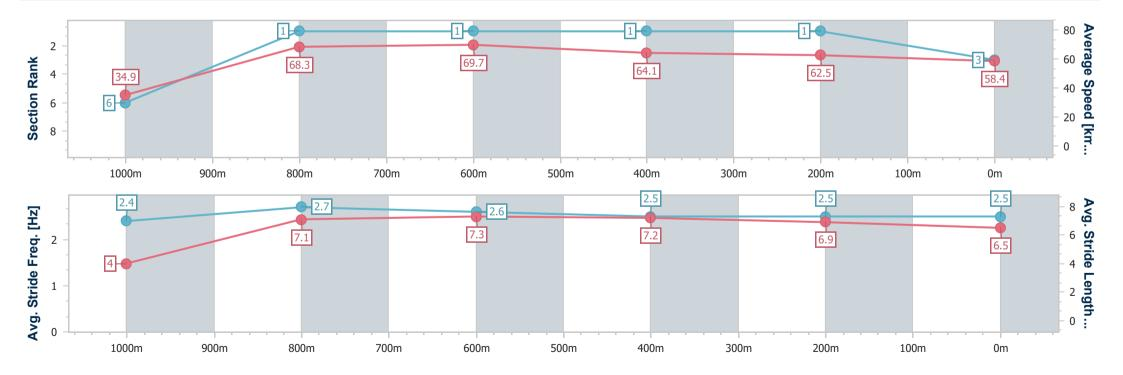
Race 1: THE GRANT GOLDIE MEMORIAL Class 1 Plate - 1050m AQUIS PARK



27 July 2024 - 12:54

Track Rating: Synthetic, Weather: Fine, Rail Position: True

Section	Overall	1000m	800m	600m	400m	200m
Section Times	1:01.40 [3] (0:05.16)	0:56.24 [6] (0:10.57)	0:45.67 [1] (0:10.42)	0:35.25 [1] (0:11.28)	0:23.97 [1] (0:11.57)	0:12.40 [1] (0:12.40)
Average Speed [km/h]	34.9	68.3	69.7	64.1	62.5	58.4
Top Speed [km/h]	59.0	71.0	70.5	68.4	63.9	63.3
Avg. Dist. to Rail [m]	4.8	2.6	1.3	0.9	2.6	2.0
Avg. Stride Freq. [Hz]	2.4	2.7	2.6	2.5	2.5	2.5
Avg. Stride Length [m]	4.0	7.1	7.3	7.2	6.9	6.5



Report Created: Sat 27 July 2024 13:18 GMT+10

Ranking at each section and finish []

No data available at this section -:----

No data available NA



Page 4/8



Horse/Jockey Name	Little Charmer
Final Rank	4
Fastest Section Time (Section)	0:05.23 (Overall)
Top Speed [km/h] (Section)	69.2 (1000m)
Race State	Finished



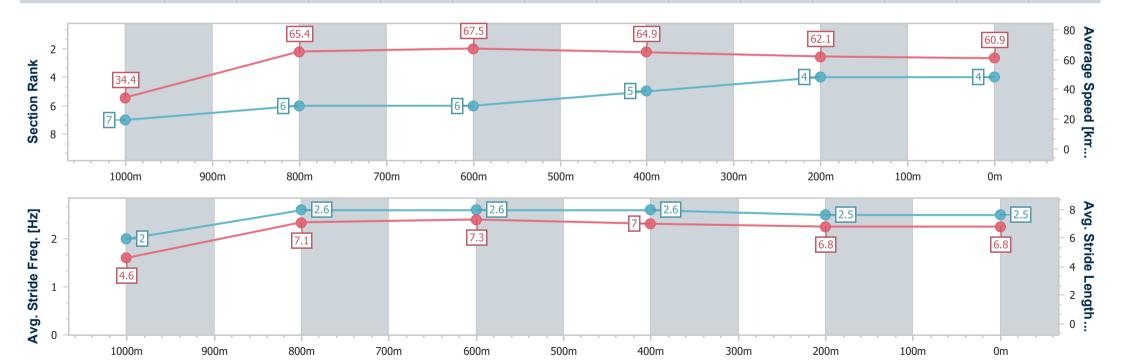
Race 1: THE GRANT GOLDIE MEMORIAL Class 1 Plate - 1050m AQUIS PARK



27 July 2024 - 12:54

Track Rating: Synthetic, Weather: Fine, Rail Position: True

Section	Overall	1000m	800m	600m	400m	200m			
Section Times	1:01.46 [4] (0:05.23)	0:56.23 [7] (0:10.98)	0:45.25 [6] (0:10.64)	0:34.61 [6] (0:11.07)	0:23.54 [5] (0:11.63)	0:11.91 [4] (0:11.91)			
Average Speed [km/h]	34.4	65.4	67.5	64.9	62.1	60.9			
Top Speed [km/h]	56.6	69.2	68.4	67.4	62.5	62.4			
Avg. Dist. to Rail [m]	2.0	1.1	0.7	0.4	1.6	3.6			
Avg. Stride Freq. [Hz]	2.0	2.6	2.6	2.6	2.5	2.5			
Avg. Stride Length [m]	4.6	7.1	7.3	7.0	6.8	6.8			



Report Created: Sat 27 July 2024 13:18 GMT+10

Ranking at each section and finish [] No data available at this section

No data available NA

-:----





Horse/Jockey Name	Forebears
Final Rank	5
Fastest Section Time (Section)	0:05.03 (Overall)
Top Speed [km/h] (Section)	67.5 (800m)
Race State	Finished



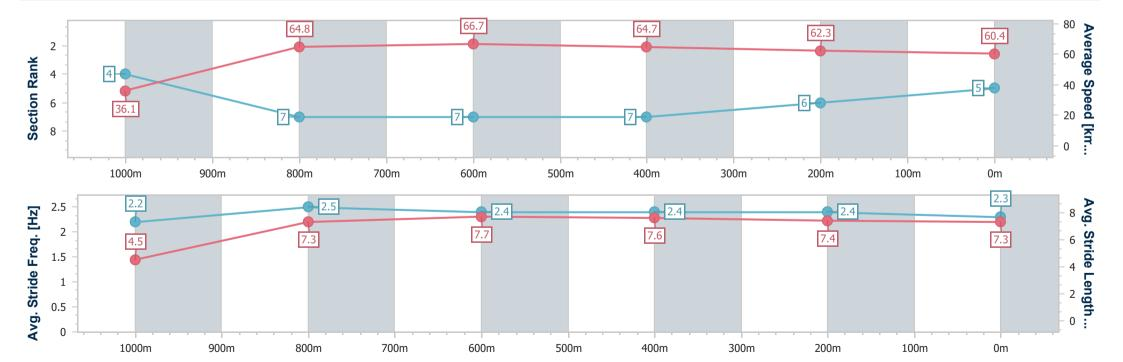
Race 1: THE GRANT GOLDIE MEMORIAL Class 1 Plate - 1050m AQUIS PARK



27 July 2024 - 12:54

Track Rating: Synthetic, Weather: Fine, Rail Position: True

Section	Overall	1000m	800m	600m	400m	200m
Section Times	1:01.93 [5] (0:05.03)	0:56.90 [4] (0:11.19)	0:45.71 [7] (0:10.92)	0:34.79 [7] (0:11.17)	0:23.62 [7] (0:11.60)	0:12.02 [6] (0:12.02)
Average Speed [km/h]	36.1	64.8	66.7	64.7	62.3	60.4
Top Speed [km/h]	56.1	67.4	67.5	67.5	62.8	62.4
Avg. Dist. to Rail [m]	4.4	3.0	2.1	1.1	1.8	1.5
Avg. Stride Freq. [Hz]	2.2	2.5	2.4	2.4	2.4	2.3
Avg. Stride Length [m]	4.5	7.3	7.7	7.6	7.4	7.3



Report Created: Sat 27 July 2024 13:18 GMT+10

Ranking at each section and finish []

No data available at this section -:----

No data available NA



Page 6/8



Horse/Jockey Name	Dominance
Final Rank	6
Fastest Section Time (Section)	0:04.96 (Overall)
Top Speed [km/h] (Section)	69.5 (1000m)
Race State	Finished



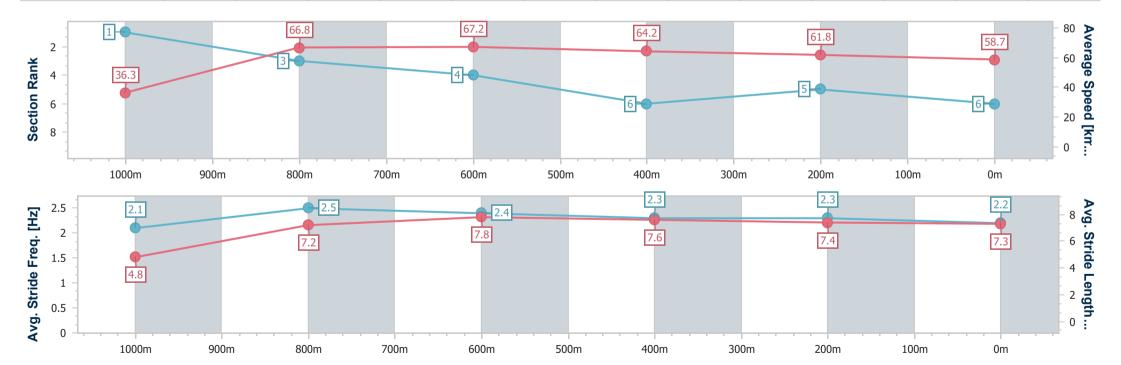
Race 1: THE GRANT GOLDIE MEMORIAL Class 1 Plate - 1050m AQUIS PARK



27 July 2024 - 12:54

Track Rating: Synthetic, Weather: Fine, Rail Position: True

Section	Overall	1000m	800m	600m	400m	200m			
Section Times	1:02.05 [6] (0:04.96)	0:57.09 [1] (0:10.87)	0:46.22 [3] (0:10.84)	0:35.38 [4] (0:11.35)	0:24.03 [6] (0:11.68)	0:12.35 [5] (0:12.35)			
Average Speed [km/h]	36.3	66.8	67.2	64.2	61.8	58.7			
Top Speed [km/h]	56.7	69.5	68.8	67.1	63.4	61.0			
Avg. Dist. to Rail [m]	3.4	2.9	2.4	1.8	2.9	3.2			
Avg. Stride Freq. [Hz]	2.1	2.5	2.4	2.3	2.3	2.2			
Avg. Stride Length [m]	4.8	7.2	7.8	7.6	7.4	7.3			



Report Created: Sat 27 July 2024 13:18 GMT+10

Ranking at each section and finish []

No data available at this section -:----

No data available NA





Horse/Jockey Name	Qickwit
Final Rank	7
Fastest Section Time (Section)	0:05.10 (Overall)
Top Speed [km/h] (Section)	71.7 (800m)
Race State	Finished



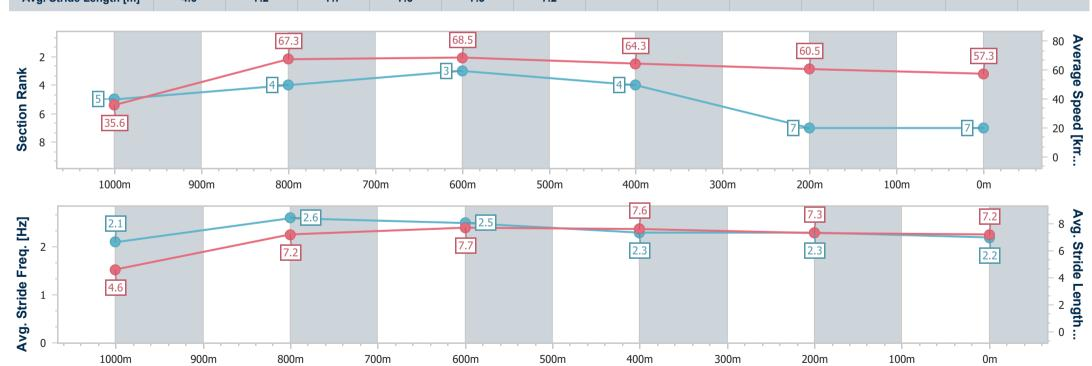
Race 1: THE GRANT GOLDIE MEMORIAL Class 1 Plate - 1050m AQUIS PARK



27 July 2024 - 12:54

Track Rating: Synthetic, Weather: Fine, Rail Position: True

Section	Overall	1000m	800m	600m	400m	200m
Section Times	1:02.51 [7] (0:05.10)	0:57.41 [5] (0:10.78)	0:46.63 [4] (0:10.69)	0:35.94 [3] (0:11.34)	0:24.60 [4] (0:12.02)	0:12.58 [7] (0:12.58)
Average Speed [km/h]	35.6	67.3	68.5	64.3	60.5	57.3
Top Speed [km/h]	55.9	71.4	71.7	67.1	61.7	59.5
Avg. Dist. to Rail [m]	2.5	3.0	3.2	3.0	3.7	2.9
Avg. Stride Freq. [Hz]	2.1	2.6	2.5	2.3	2.3	2.2
Avg. Stride Length [m]	4.6	7.2	7.7	7.6	7.3	7.2



Report Created: Sat 27 July 2024 13:18 GMT+10

Ranking at each section and finish []

No data available at this section -:----

No data available NA



Page 8/8



Race 2: MCCAIN SURECRISP - THEY'RE SUPER CRISPY QTIS Two-Year-Old Maiden Handicap - 1050m



27 July 2024 - 13:30

Track Rating: Synthetic, Weather: Fine, Rail Position: True

Rank TAB Horse/Jockey Barrier Top Speed Fastest Km/h Section Travelled [r 1 3 MR BUBBALUSKI 5 70.6 0.05.21 1.01.26 [1] 0.56.05 [7] 0.45.30 [5] 0.34.84 [4] 0.23.87 [4] 0.12.25 [1] 1.01.26 0.34.84 1 0.12.25 [1] 1.01.26 0.34.84 1 0.05.25	Section Field		5				Overall 1:01.26 (0:04.89)	1000m 0:56.37 (0:10.55)	800m 0:45.82 (0:10.43)	600m 0:35.39 (0:11.11)	400m 0:24.28 (0:12.03)	200m 0:12.25 (0:12.25)		Last 600m 0:35.39	
Micheal Hellyer 800m Overall (0:05.21) (0:10.75) (0:10.48) (0:10.97) (0:11.62) (0:11.25)	Rank	TAE	3 Horse/Jockey	Barrier									Margin		Distance Travelled [m]
2 2 HEADLINE LEGEND 4 69.6 0:05.33 1:01.35 [2] 0:56.02 [9] 0.45.03 [7] 0:23.46 [7] 0:11.93 [7] 0.5L 0:34.50 -1 Paul Hammersley 800m Overall (0:05.33) (0:10.99) (0:10.53) (0:11.04) (0.11.53) (0:11.94) (0:11.94) (0:11.94) (0:11.95) (0:11.	1	3	MR BUBBALUSKI	5	70.6	0:05.21	1:01.26 [1]	0:56.05 [7]	0:45.30 [5]	0:34.84 [4]	0:23.87 [4]	0:12.25 [1]	1:01.26	0:34.84	
Paul Hammersley 800m Overall (0:05.33) (0:10.99) (0:10.53) (0:11.04) (0:11.53) (0:11.93) 3 6 AIMA SUN 3 70.2 0:05.02 1:01.47 [3] 0:56.45 [4] 0:45.54 [4] 0:35.00 [5] 0:23.96 [5] 0:12.25 [4] 1.3L 0:35.00 +0 Nozi Tomizawa 800m Overall (0:05.02) (0:10.91) (0:10.54) (0:11.04) (0:11.71) (0:12.25) 4 1 TELL NO GOSSIP 2 69.3 0:05.17 1:01.51 [4] 0:56.34 [6] 0:45.47 [6] 0:34.87 [6] 0:23.72 [6] 0:12.17 [6] 1.5L 0:34.87 -5 Kirk Matheson 800m Overall (0:05.17) (0:10.87) (0:10.80) (0:11.15) (0:11.55) (0:12.17) 5 7 BLIND DESIRE 1 68.6 0:05.13 1:01.73 [5] 0:56.60 [5] 0:45.39 [8] 0:34.84 [8] 0:23.83 [8] 0:12.30 [8] 2.8L 0:34.84 -6 Michael Cahill 800m Overall (0:05.13) (0:11.21) (0:10.55) (0:11.01) (0:11.53) (0:12.30) 6 9 POINT TWO 6 71.0 0:04.89 1:01.93 [6] 0:57.04 [1] 0:46.40 [2] 0:35.99 [2] 0:24.90 [2] 0:12.91 [2] 3.8L 0:35.99 -4 Wanderson D'Avila 800m Overall (0:04.97) (0:10.64) (0:10.73) (0:10.60) (0:11.09) (0:11.09) (0:13.24) 8 12 MERRON DARCY 11 69.0 0:05.26 1:02.67 [8] 0:57.41 [8] 0:46.06 [9] 0:35.53 [9] 0:24.43 [9] 0:12.67 [9] 7.8L 0:35.53 +1 Madeleine Wishart 800m Overall (0:05.26) (0:11.35) (0:10.53) (0:11.10) (0:11.76) (0:12.67)			Micheal Hellyer		800m	Overall	(0:05.21)	(0:10.75)	(0:10.46)	(0:10.97)	(0:11.62)	(0:12.25)			
3 6 AIMA SUN 3 70.2 0:05.02 1:01.47 [3] 0:56.45 [4] 0:45.54 [4] 0:35.00 [5] 0:23.96 [5] 0:12.25 [4] 1.3L 0:35.00 +0 Nozi Tomizawa 800m Overall (0:05.02) (0:10.91) (0:10.91) (0:10.54) (0:11.04) (0:11.71) (0:12.25) 4 1 TELL NO GOSSIP 2 69.3 0:05.17 1:01.51 [4] 0:56.34 [6] 0:45.47 [6] 0:34.87 [6] 0:23.72 [6] 0:12.17 [6] 1.5L 0:34.87 -5 Kirk Matheson 800m Overall (0:05.17) (0:10.87) (0:10.80) (0:11.15) (0:11.55) (0:12.17) 5 7 BLIND DESIRE 1 68.6 0:05.13 1:01.73 [5] 0:56.80 [5] 0:45.39 [8] 0:34.84 [8] 0:23.83 [8] 0:12.30 [8] 2.8L 0:34.84 -6 Michael Cahill 800m Overall (0:05.13) (0:11.21) (0:10.55) (0:11.01) (0:11.53) (0:12.30) 6 9 POINT TWO 6 71.0 0:04.89 1:01.93 [6] 0:57.04 [1] 0:46.40 [2] 0:35.99 [2] 0:24.90 [2] 0:12.91 [2] 3.8L 0:35.99 -4 Wanderson D'Avila 800m Overall (0:04.97) (0:10.64) (0:10.73) (0:10.60) (0:11.09) (0:11.99) (0:12.91) 7 5 SOWILO SIREN 10 70.0 0:04.97 1:02.47 [7] 0:57.50 [3] 0:46.77 [3] 0:36.17 [3] 0:25.14 [3] 0:13.24 [5] 6.8L 0:36.17 -4 Adin Thompson 1000m Overall (0:04.97) (0:10.73) (0:10.60) (0:11.03) (0:11.09) (0:13.24) 8 12 MERRON DARCY 11 69.0 0:05.26 1:02.67 [8] 0:57.41 [8] 0:46.06 [9] 0:35.53 [9] 0:24.43 [9] 0:12.67 [9] 7.8L 0:35.53 +1 Madeleine Wishart 800m Overall (0:05.28) (0:11.35) (0:10.53) (0:11.10) (0:11.76) (0:12.67)	2	2	HEADLINE LEGEND	4	69.6	0:05.33	1:01.35 [2]	0:56.02 [9]	0:45.03 [7]	0:34.50 [7]	0:23.46 [7]	0:11.93 [7]	0.5L	0:34.50	-1
Nozi Tomizawa 800m Overall (0:05.02) (0:10.91) (0:10.54) (0:11.04) (0:11.71) (0:12.25)			Paul Hammersley		800m	Overall	(0:05.33)	(0:10.99)	(0:10.53)	(0:11.04)	(0:11.53)	(0:11.93)			
4 1 TELL NO GOSSIP Kirk Matheson 2 69.3 0:05.17 1:01.51 [4] 0:56.34 [6] 0:45.47 [6] 0:34.87 [6] 0:23.72 [6] 0:12.17 [6] 1.5L 0:34.87 -5 Kirk Matheson 800m Overall (0:05.17) (0:10.87) (0:10.60) (0:11.15) (0:11.55) (0:12.17) 0:34.87 -5 5 7 BLIND DESIRE 1 68.6 0:05.13 1:01.73 [5] 0:56.60 [5] 0:45.39 [8] 0:34.84 [8] 0:23.83 [8] 0:12.30 [8] 2.8L 0:34.84 -6 Michael Cahill 800m Overall (0:05.13) (0:11.21) (0:10.55) (0:11.03) (0:12.30 [8] 2.8L 0:34.84 -6 Michael Cahill 800m Overall (0:05.13) (0:11.21) (0:10.55) (0:11.01) (0:12.30 [8] 2.8L 0:34.84 -6 Wanderson D'Avila 6 71.0 0:04.89 1:01.93 [6] 0:57.04 [1] 0:46.40 [2] 0:35.99 [2] 0:24.90 [2] 0:12.91 [2] 3.8L 0:35.99	3	6	AIMA SUN	3	70.2	0:05.02	1:01.47 [3]	0:56.45 [4]	0:45.54 [4]	0:35.00 [5]	0:23.96 [5]	0:12.25 [4]	1.3L	0:35.00	+0
Kirk Matheson 800m Overall (0:05.17) (0:10.87) (0:10.60) (0:11.15) (0:11.55) (0:12.17)			Nozi Tomizawa		800m	Overall	(0:05.02)	(0:10.91)	(0:10.54)	(0:11.04)	(0:11.71)	(0:12.25)			
5 7 BLIND DESIRE 1 68.6 0:05.13 1:01.73 [5] 0:56.60 [5] 0:45.39 [8] 0:34.84 [8] 0:23.83 [8] 0:12.30 [8] 2.8L 0:34.84 -6 Michael Cahill 800m Overall (0:05.13) (0:11.21) (0:10.55) (0:11.01) (0:11.53) (0:12.30) 6 9 POINT TWO 6 71.0 0:04.89 1:01.93 [6] 0:57.04 [1] 0:46.40 [2] 0:35.99 [2] 0:24.90 [2] 0:12.91 [2] 3.8L 0:35.99 -4 Wanderson D'Avila 800m Overall (0:04.89) (0:10.64) (0:10.41) (0:11.09) (0:11.99) (0:12.91) 3.8L 0:35.99 -4 7 5 SOWILO SIREN 10 70.0 0:04.97 1:02.47 [7] 0:57.50 [3] 0:46.77 [3] 0:36.17 [3] 0:25.14 [3] 0:13.24 [5] 6.8L 0:36.17 -4 Adin Thompson 1000m Overall (0:04.97) (0:10.73) (0:10.60) (0:11.03) (0:11.90) (0:13.24) 8 12 MERRO	4	1	TELL NO GOSSIP	2	69.3	0:05.17	1:01.51 [4]	0:56.34 [6]	0:45.47 [6]	0:34.87 [6]	0:23.72 [6]	0:12.17 [6]	1.5L	0:34.87	-5
Michael Cahill 800m Overall (0:5.13) (0:11.21) (0:10.55) (0:11.01) (0:12.30) 6 9 POINT TWO Wanderson D'Avila 6 71.0 0:04.89 1:01.93 [6] 0:57.04 [1] 0:46.40 [2] 0:35.99 [2] 0:24.90 [2] 0:12.91 [2] 3.8L 0:35.99 -4 Wanderson D'Avila 800m Overall (0:04.89) (0:10.64) (0:10.41) (0:11.09) (0:11.99) (0:12.91) 7 5 SOWILO SIREN 10 70.0 0:04.97 1:02.47 [7] 0:57.50 [3] 0:46.77 [3] 0:36.17 [3] 0:25.14 [3] 0:13.24 [5] 6.8L 0:36.17 -4 Adin Thompson 1000m Overall (0:04.97) (0:10.73) (0:10.60) (0:11.03) (0:11.90) (0:13.24) 8 12 MERRON DARCY 11 69.0 0:05.26 1:02.67 [8] 0:57.41 [8] 0:46.06 [9] 0:35.53 [9] 0:24.43 [9] 0:12.67 [9] 7.8L 0:35.53 +1 Madeleine Wishart 800m Overall (0:05.26) (0:11.35)<			Kirk Matheson		800m	Overall	(0:05.17)	(0:10.87)	(0:10.60)	(0:11.15)	(0:11.55)	(0:12.17)			
6 9 POINT TWO 6 71.0 0:04.89 1:01.93 [6] 0:57.04 [1] 0:46.40 [2] 0:35.99 [2] 0:24.90 [2] 0:12.91 [2] 3.8L 0:35.99 -4 Wanderson D'Avila 800m Overall (0:04.89) (0:10.64) (0:10.41) (0:11.09) (0:11.09) (0:12.91) 7 5 SOWILO SIREN 10 70.0 0:04.97 1:02.47 [7] 0:57.50 [3] 0:46.77 [3] 0:36.17 [3] 0:25.14 [3] 0:13.24 [5] 6.8L 0:36.17 -4 Adin Thompson 1000m Overall (0:04.97) (0:10.73) (0:10.60) (0:11.03) (0:11.90) (0:13.24) 8 12 MERRON DARCY 11 69.0 0:05.26 1:02.67 [8] 0:57.41 [8] 0:46.06 [9] 0:35.53 [9] 0:24.43 [9] 0:12.67 [9] 7.8L 0:35.53 +1 Madeleine Wishart 800m Overall (0:05.26) (0:11.35) (0:10.53) (0:11.10) (0:11.76) (0:12.67) 9 4 UPTURN 9 71.7 0:04.89 1:03.18 [9] 0:58.29 [2] 0:47.74 [1] 0:37.31 [1] 0:26.20 [1] 0:13.99 [3] 10.8L 0:37.31 -2	5	7	BLIND DESIRE	1	68.6	0:05.13	1:01.73 [5]	0:56.60 [5]	0:45.39 [8]	0:34.84 [8]	0:23.83 [8]	0:12.30 [8]	2.8L	0:34.84	-6
Wanderson D'Avila 800m Overall (0:04.89) (0:10.64) (0:11.09) (0:11.09) (0:11.99) (0:12.91) 7 5 SOWILO SIREN 10 70.0 0:04.97 1:02.47 [7] 0:57.50 [3] 0:36.17 [3] 0:25.14 [3] 0:13.24 [5] 6.8L 0:36.17 -4 Adin Thompson 1000m Overall (0:04.97) (0:10.73) (0:10.60) (0:11.03) (0:11.90) (0:13.24) 8 12 MERRON DARCY 11 69.0 0:05.26 1:02.67 [8] 0:57.41 [8] 0:46.06 [9] 0:35.53 [9] 0:24.43 [9] 0:12.67 [9] 7.8L 0:35.53 +1 Madeleine Wishart 800m Overall (0:05.26) (0:11.35) (0:10.53) (0:11.10) (0:11.76) (0:12.67) 9 4 UPTURN 9 71.7 0:04.89 1:03.18 [9] 0:58.29 [2] 0:47.74 [1] 0:37.31 [1] 0:26.20 [1] 0:13.99 [3] 10.8L 0:37.31 -2			Michael Cahill		800m	Overall	(0:05.13)	(0:11.21)	(0:10.55)	(0:11.01)	(0:11.53)	(0:12.30)			
7 5 SOWILO SIREN 10 70.0 0:04.97 1:02.47 [7] 0:57.50 [3] 0:46.77 [3] 0:36.17 [3] 0:25.14 [3] 0:13.24 [5] 6.8L 0:36.17 -4 Adin Thompson 1000m Overall (0:04.97) (0:10.73) (0:10.60) (0:11.03) (0:11.90) (0:13.24) 8 12 MERRON DARCY 11 69.0 0:05.26 1:02.67 [8] 0:57.41 [8] 0:46.06 [9] 0:35.53 [9] 0:24.43 [9] 0:12.67 [9] 7.8L 0:35.53 +1 Madeleine Wishart 800m Overall (0:05.26) (0:11.35) (0:10.53) (0:11.10) (0:11.76) (0:12.67) 9 4 UPTURN 9 71.7 0:04.89 1:03.18 [9] 0:58.29 [2] 0:47.74 [1] 0:37.31 [1] 0:26.20 [1] 0:13.99 [3] 10.8L 0:37.31 -2	6	9	POINT TWO	6	71.0	0:04.89	1:01.93 [6]	0:57.04 [1]	0:46.40 [2]	0:35.99 [2]	0:24.90 [2]	0:12.91 [2]	3.8L	0:35.99	-4
Adin Thompson 1000m Overall (0:04.97) (0:10.73) (0:10.60) (0:11.03) (0:11.90) (0:13.24) 8 12 MERRON DARCY 11 69.0 0:05.26 1:02.67 [8] 0:57.41 [8] 0:46.06 [9] 0:35.53 [9] 0:24.43 [9] 0:12.67 [9] 7.8L 0:35.53 +1 Madeleine Wishart 800m Overall (0:05.26) (0:11.35) (0:10.53) (0:11.10) (0:11.76) (0:12.67) 9 4 UPTURN 9 71.7 0:04.89 1:03.18 [9] 0:58.29 [2] 0:47.74 [1] 0:37.31 [1] 0:26.20 [1] 0:13.99 [3] 10.8L 0:37.31 -2			Wanderson D'Avila		800m	Overall	(0:04.89)	(0:10.64)	(0:10.41)	(0:11.09)	(0:11.99)	(0:12.91)			
8 12 MERRON DARCY 11 69.0 0:05.26 1:02.67 [8] 0:57.41 [8] 0:46.06 [9] 0:35.53 [9] 0:24.43 [9] 0:12.67 [9] 7.8L 0:35.53 +1 Madeleine Wishart 800m Overall (0:05.26) (0:11.35) (0:10.53) (0:11.10) (0:11.76) (0:12.67) 9 4 UPTURN 9 71.7 0:04.89 1:03.18 [9] 0:58.29 [2] 0:47.74 [1] 0:37.31 [1] 0:26.20 [1] 0:13.99 [3] 10.8L 0:37.31 -2	7	5	SOWILO SIREN	10	70.0	0:04.97	1:02.47 [7]	0:57.50 [3]	0:46.77 [3]	0:36.17 [3]	0:25.14 [3]	0:13.24 [5]	6.8L	0:36.17	-4
Madeleine Wishart 800m Overall (0:05.26) (0:11.35) (0:10.53) (0:11.10) (0:11.76) (0:12.67) 9 4 UPTURN 9 71.7 0:04.89 1:03.18 [9] 0:58.29 [2] 0:47.74 [1] 0:37.31 [1] 0:26.20 [1] 0:13.99 [3] 10.8L 0:37.31 -2			Adin Thompson		1000m	Overall	(0:04.97)	(0:10.73)	(0:10.60)	(0:11.03)	(0:11.90)	(0:13.24)			
9 4 UPTURN 9 71.7 0:04.89 1:03.18 [9] 0:58.29 [2] 0:47.74 [1] 0:37.31 [1] 0:26.20 [1] 0:13.99 [3] 10.8L 0:37.31 -2	8	12	MERRON DARCY	11	69.0	0:05.26	1:02.67 [8]	0:57.41 [8]	0:46.06 [9]	0:35.53 [9]	0:24.43 [9]	0:12.67 [9]	7.8L	0:35.53	+1
			Madeleine Wishart		800m	Overall	(0:05.26)	(0:11.35)	(0:10.53)	(0:11.10)	(0:11.76)	(0:12.67)			
Jace McMurray 1000m Overall (0:04.89) (0:10.55) (0:10.43) (0:11.11) (0:12.21) (0:13.99)	9	4	UPTURN	9	71.7	0:04.89	1:03.18 [9]	0:58.29 [2]	0:47.74 [1]	0:37.31 [1]	0:26.20 [1]	0:13.99 [3]	10.8L	0:37.31	-2
			Jace McMurray		1000m	Overall	(0:04.89)	(0:10.55)	(0:10.43)	(0:11.11)	(0:12.21)	(0:13.99)			

Scratched: Trevatt Court (#11), Good Girl Polly (#8), Ready To Schipp (#10)

Report Created: Sat 27 July 2024 14:00 GMT+10 (Note: Timing is based on position data)

[] Ranking at each section and finish .:-..- No data available at this section

No data available

NA

SCN Saddle cloth number
DNF Did not finish
DNT Did not track





Horse/Jockey Name	Mr Bubbaluski
Final Rank	1
Fastest Section Time (Section)	0:05.21 (Overall)
Top Speed [km/h] (Section)	70.6 (800m)
Race State	Finished



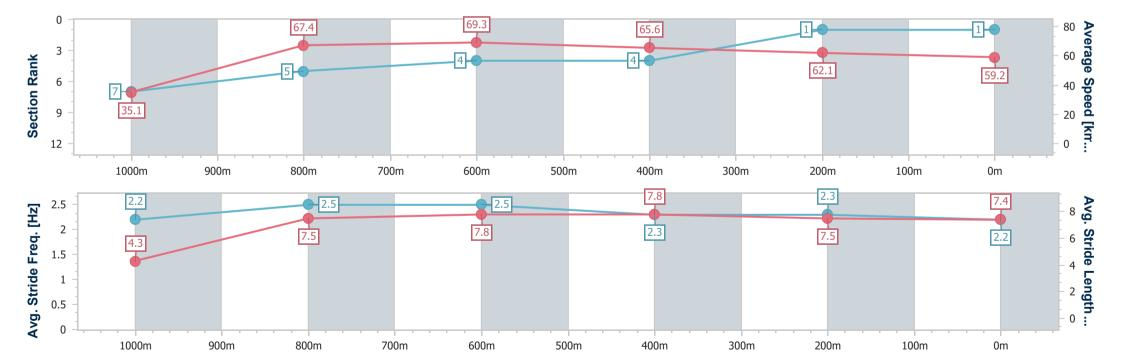
Race 2: MCCAIN SURECRISP - THEY'RE SUPER CRISPY QTIS AQUIS PARK Two-Year-Old Maiden Handicap - 1050m



27 July 2024 - 13:30

Track Rating: Synthetic, Weather: Fine, Rail Position: True

Section	Overall	1000m	800m	600m	400m	200m
Section Times	1:01.26 [1] (0:05.21)	0:56.05 [7] (0:10.75)	0:45.30 [5] (0:10.46)	0:34.84 [4] (0:10.97)	0:23.87 [4] (0:11.62)	0:12.25 [1] (0:12.25)
Average Speed [km/h]	35.1	67.4	69.3	65.6	62.1	59.2
Top Speed [km/h]	57.4	69.9	70.6	68.0	63.6	61.3
Avg. Dist. to Rail [m]	3.7	2.1	1.5	0.3	2.2	3.7
Avg. Stride Freq. [Hz]	2.2	2.5	2.5	2.3	2.3	2.2
Avg. Stride Length [m]	4.3	7.5	7.8	7.8	7.5	7.4



Report Created: Sat 27 July 2024 14:00 GMT+10

Ranking at each section and finish []

No data available at this section -0----

NA No data available



Page 2/10



Horse/Jockey Name	Headline Legend
Final Rank	2
Fastest Section Time (Section)	0:05.33 (Overall)
Top Speed [km/h] (Section)	69.6 (800m)
Race State	Finished



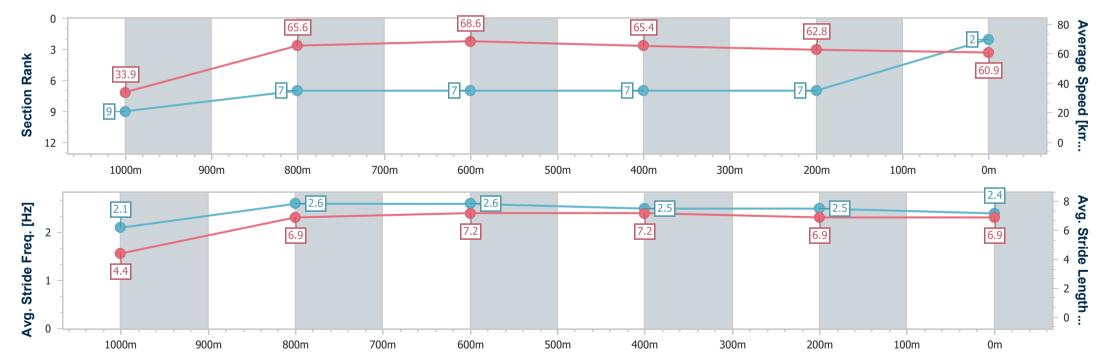
Race 2: MCCAIN SURECRISP - THEY'RE SUPER CRISPY QTIS AQUIS PARK Two-Year-Old Maiden Handicap - 1050m



27 July 2024 - 13:30

Track Rating: Synthetic, Weather: Fine, Rail Position: True

Section	Overall	1000m	800m	600m	400m	200m				
Section Times	1:01.35 [2] (0:05.33)	0:56.02 [9] (0:10.99)	0:45.03 [7] (0:10.53)	0:34.50 [7] (0:11.04)	0:23.46 [7] (0:11.53)	0:11.93 [7] (0:11.93)				
Average Speed [km/h]	33.9	65.6	68.6	65.4	62.8	60.9				
Top Speed [km/h]	57.1	69.0	69.6	69.3	63.6	63.0				
Avg. Dist. to Rail [m]	3.2	0.9	0.5	0.7	5.7	8.1				
Avg. Stride Freq. [Hz]	2.1	2.6	2.6	2.5	2.5	2.4				
Avg. Stride Length [m]	4.4	6.9	7.2	7.2	6.9	6.9				



Report Created: Sat 27 July 2024 14:00 GMT+10

Ranking at each section and finish []

No data available at this section -:----No data available NA



Page 3/10



Horse/Jockey Name	Aima Sun
Final Rank	3
Fastest Section Time (Section)	0:05.02 (Overall)
Top Speed [km/h] (Section)	70.2 (800m)
Race State	Finished



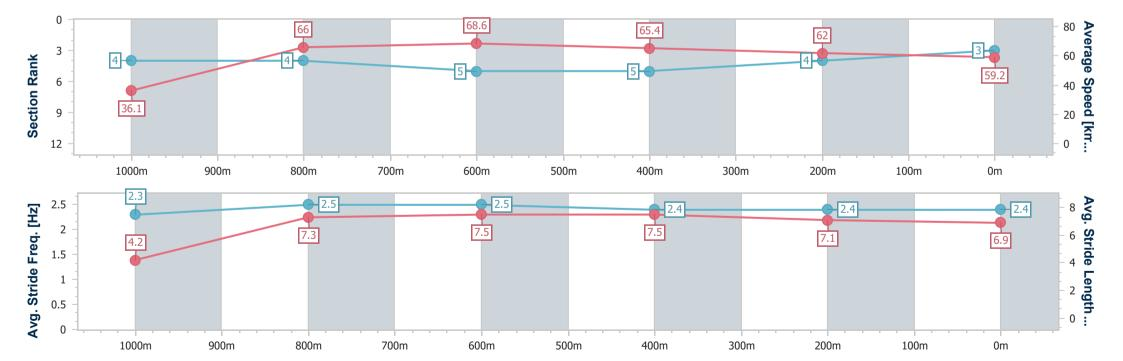
Race 2: MCCAIN SURECRISP - THEY'RE SUPER CRISPY QTIS AQUIS PARK Two-Year-Old Maiden Handicap - 1050m



27 July 2024 - 13:30

Track Rating: Synthetic, Weather: Fine, Rail Position: True

Section	Overall	1000m	800m	600m	400m	200m				
Section Times	1:01.47 [3] (0:05.02)	0:56.45 [4] (0:10.91)	0:45.54 [4] (0:10.54)	0:35.00 [5] (0:11.04)	0:23.96 [5] (0:11.71)	0:12.25 [4] (0:12.25)				
Average Speed [km/h]	36.1	66.0	68.6	65.4	62.0	59.2				
Top Speed [km/h]	56.1	69.9	70.2	66.6	63.4	61.1				
Avg. Dist. to Rail [m]	2.5	1.1	0.7	0.5	4.6	5.3				
Avg. Stride Freq. [Hz]	2.3	2.5	2.5	2.4	2.4	2.4				
Avg. Stride Length [m]	4.2	7.3	7.5	7.5	7.1	6.9				



Report Created: Sat 27 July 2024 14:00 GMT+10

[] Ranking at each section and finish

No data available at this section -0----

NA No data available



Page 4/10



Horse/Jockey Name	Tell No Gossip
Final Rank	4
Fastest Section Time (Section)	0:05.17 (Overall)
Top Speed [km/h] (Section)	69.3 (800m)
Race State	Finished

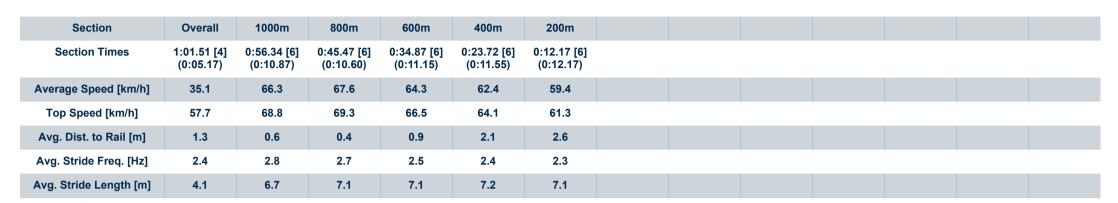


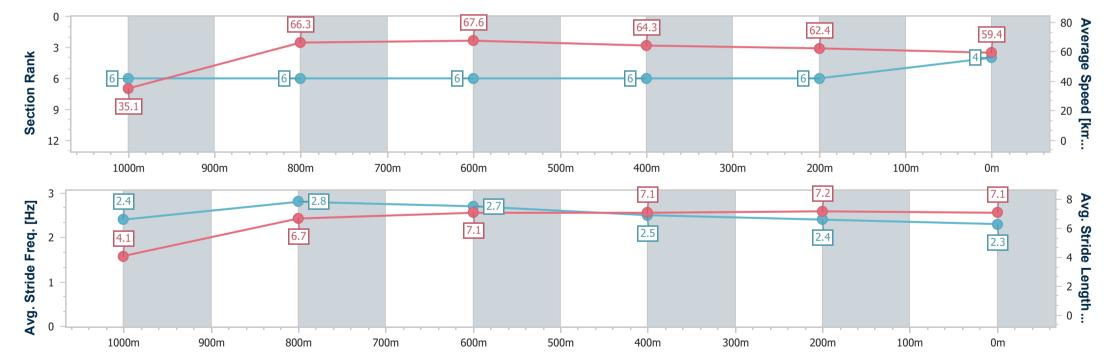
Race 2: MCCAIN SURECRISP - THEY'RE SUPER CRISPY QTIS AQUIS PARK Two-Year-Old Maiden Handicap - 1050m



27 July 2024 - 13:30

Track Rating: Synthetic, Weather: Fine, Rail Position: True





Report Created: Sat 27 July 2024 14:00 GMT+10

[] Ranking at each section and finish

No data available at this section

NA No data available



Page 5/10



Horse/Jockey Name	Blind Desire
Final Rank	5
Fastest Section Time (Section)	0:05.13 (Overall)
Top Speed [km/h] (Section)	68.6 (800m)
Race State	Finished



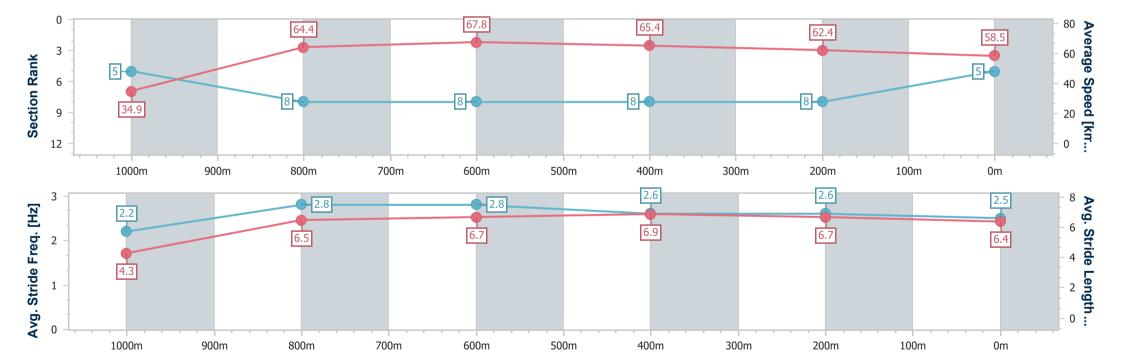
Race 2: MCCAIN SURECRISP - THEY'RE SUPER CRISPY QTIS AQUIS PARK Two-Year-Old Maiden Handicap - 1050m



27 July 2024 - 13:30

Track Rating: Synthetic, Weather: Fine, Rail Position: True

Section	Overall	1000m	800m	600m	400m	200m				
Section Times	1:01.73 [5] (0:05.13)	0:56.60 [5] (0:11.21)	0:45.39 [8] (0:10.55)	0:34.84 [8] (0:11.01)	0:23.83 [8] (0:11.53)	0:12.30 [8] (0:12.30)				
Average Speed [km/h]	34.9	64.4	67.8	65.4	62.4	58.5				
Top Speed [km/h]	56.1	67.7	68.6	67.7	63.8	62.0				
Avg. Dist. to Rail [m]	0.7	0.6	0.9	0.5	2.5	5.7				
Avg. Stride Freq. [Hz]	2.2	2.8	2.8	2.6	2.6	2.5				
Avg. Stride Length [m]	4.3	6.5	6.7	6.9	6.7	6.4				



Report Created: Sat 27 July 2024 14:00 GMT+10

Ranking at each section and finish []

No data available at this section -0----

NA No data available



Page 6/10



Horse/Jockey Name	Point Two
Final Rank	6
Fastest Section Time (Section)	0:04.89 (Overall)
Top Speed [km/h] (Section)	71.0 (800m)
Race State	Finished



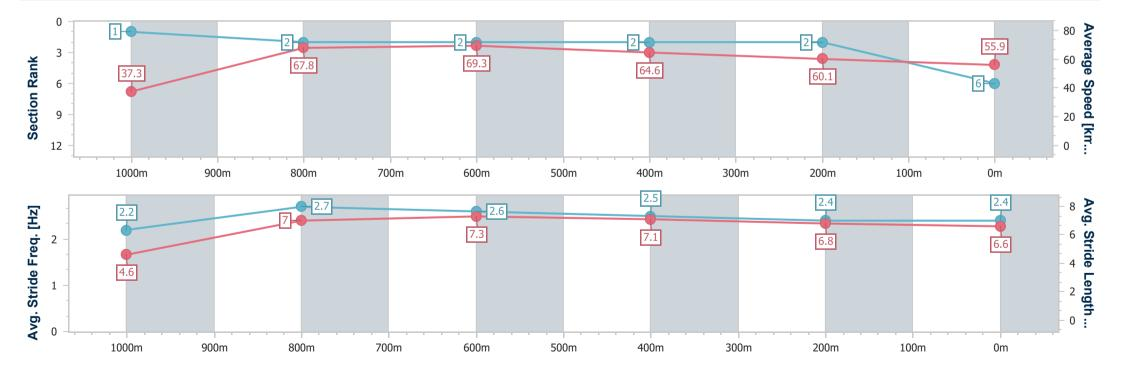
Race 2: MCCAIN SURECRISP - THEY'RE SUPER CRISPY QTIS AQUIS PARK Two-Year-Old Maiden Handicap - 1050m



27 July 2024 - 13:30

Track Rating: Synthetic, Weather: Fine, Rail Position: True

Section	Overall	1000m	800m	600m	400m	200m
Section Times	1:01.93 [6] (0:04.89)	0:57.04 [1] (0:10.64)	0:46.40 [2] (0:10.41)	0:35.99 [2] (0:11.09)	0:24.90 [2] (0:11.99)	0:12.91 [2] (0:12.91)
Average Speed [km/h]	37.3	67.8	69.3	64.6	60.1	55.9
Top Speed [km/h]	58.4	70.5	71.0	69.2	61.5	58.5
Avg. Dist. to Rail [m]	4.2	1.1	0.3	0.7	0.8	0.6
Avg. Stride Freq. [Hz]	2.2	2.7	2.6	2.5	2.4	2.4
Avg. Stride Length [m]	4.6	7.0	7.3	7.1	6.8	6.6



Report Created: Sat 27 July 2024 14:00 GMT+10

Ranking at each section and finish []

No data available at this section -0----

NA No data available



Page 7/10



Horse/Jockey Name	Sowilo Siren
Final Rank	7
Fastest Section Time (Section)	0:04.97 (Overall)
Top Speed [km/h] (Section)	70.0 (1000m)
Race State	Finished



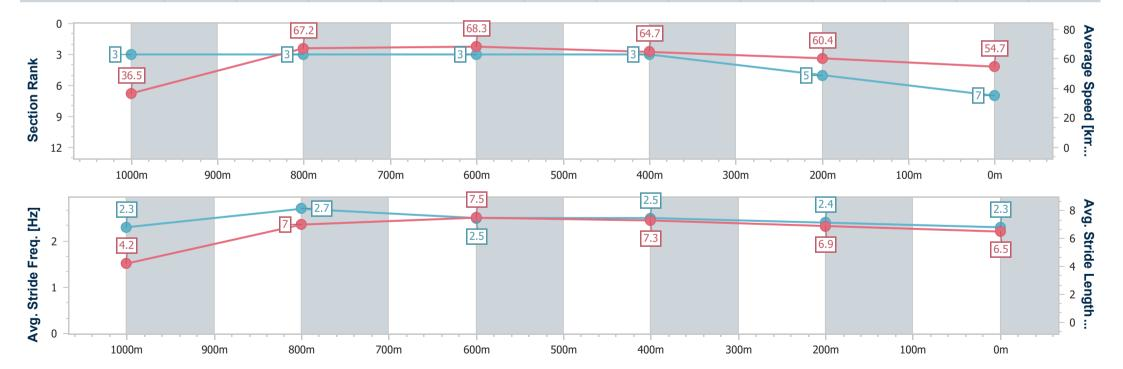
Race 2: MCCAIN SURECRISP - THEY'RE SUPER CRISPY QTIS AQUIS PARK Two-Year-Old Maiden Handicap - 1050m



27 July 2024 - 13:30

Track Rating: Synthetic, Weather: Fine, Rail Position: True

Section	Overall	1000m	800m	600m	400m	200m
Section Times	1:02.47 [7] (0:04.97)	0:57.50 [3] (0:10.73)	0:46.77 [3] (0:10.60)	0:36.17 [3] (0:11.03)	0:25.14 [3] (0:11.90)	0:13.24 [5] (0:13.24)
Average Speed [km/h]	36.5	67.2	68.3	64.7	60.4	54.7
Top Speed [km/h]	58.0	70.0	69.5	67.8	63.0	58.7
Avg. Dist. to Rail [m]	6.6	2.7	0.8	1.1	1.4	1.9
Avg. Stride Freq. [Hz]	2.3	2.7	2.5	2.5	2.4	2.3
Avg. Stride Length [m]	4.2	7.0	7.5	7.3	6.9	6.5



Report Created: Sat 27 July 2024 14:00 GMT+10

Ranking at each section and finish []

No data available at this section -0----

NA No data available



Page 8/10



Horse/Jockey Name	Merron Darcy
Final Rank	8
Fastest Section Time (Section)	0:05.26 (Overall)
Top Speed [km/h] (Section)	69.0 (800m)
Race State	Finished



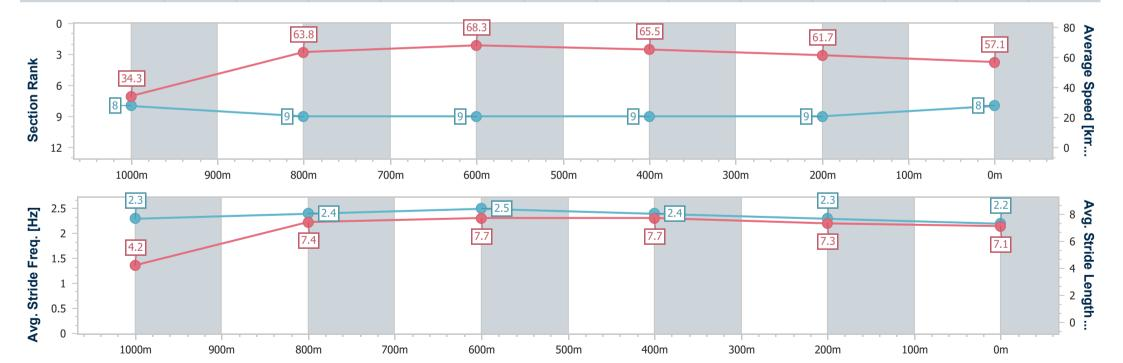
Race 2: MCCAIN SURECRISP - THEY'RE SUPER CRISPY QTIS AQUIS PARK Two-Year-Old Maiden Handicap - 1050m



27 July 2024 - 13:30

Track Rating: Synthetic, Weather: Fine, Rail Position: True

Section	Overall	1000m	800m	600m	400m	200m
Section Times	1:02.67 [8] (0:05.26)	0:57.41 [8] (0:11.35)	0:46.06 [9] (0:10.53)	0:35.53 [9] (0:11.10)	0:24.43 [9] (0:11.76)	0:12.67 [9] (0:12.67)
Average Speed [km/h]	34.3	63.8	68.3	65.5	61.7	57.1
Top Speed [km/h]	53.5	68.2	69.0	68.2	63.3	59.5
Avg. Dist. to Rail [m]	7.9	2.9	0.4	1.8	2.0	4.2
Avg. Stride Freq. [Hz]	2.3	2.4	2.5	2.4	2.3	2.2
Avg. Stride Length [m]	4.2	7.4	7.7	7.7	7.3	7.1



Report Created: Sat 27 July 2024 14:00 GMT+10

[] Ranking at each section and finish

No data available at this section -0----

NA No data available



Page 9/10



Horse/Jockey Name	Upturn
Final Rank	9
Fastest Section Time (Section)	0:04.89 (Overall)
Top Speed [km/h] (Section)	71.7 (1000m)
Race State	Finished



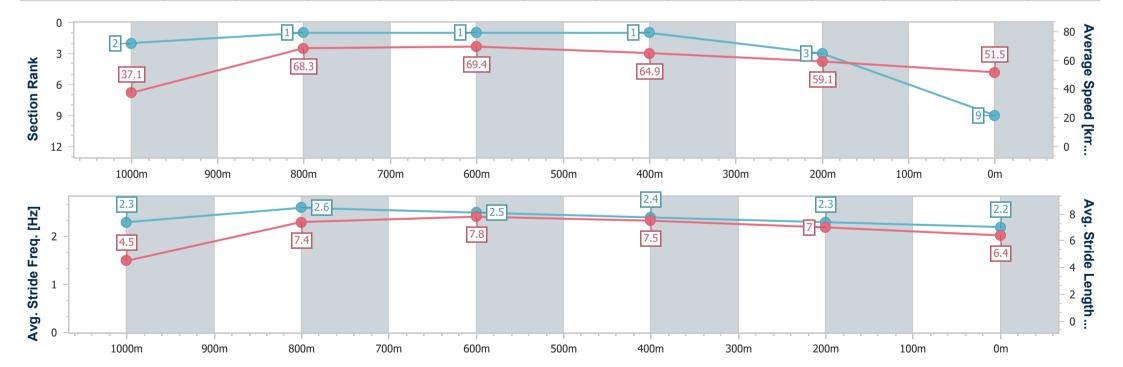
Race 2: MCCAIN SURECRISP - THEY'RE SUPER CRISPY QTIS AQUIS PARK Two-Year-Old Maiden Handicap - 1050m



27 July 2024 - 13:30

Track Rating: Synthetic, Weather: Fine, Rail Position: True

Section	Overall	1000m	800m	600m	400m	200m
Section Times	1:03.18 [9] (0:04.89)	0:58.29 [2] (0:10.55)	0:47.74 [1] (0:10.43)	0:37.31 [1] (0:11.11)	0:26.20 [1] (0:12.21)	0:13.99 [3] (0:13.99)
Average Speed [km/h]	37.1	68.3	69.4	64.9	59.1	51.5
Top Speed [km/h]	58.1	71.7	70.2	67.5	62.5	55.7
Avg. Dist. to Rail [m]	6.0	2.4	0.9	0.5	1.3	2.5
Avg. Stride Freq. [Hz]	2.3	2.6	2.5	2.4	2.3	2.2
Avg. Stride Length [m]	4.5	7.4	7.8	7.5	7.0	6.4



Report Created: Sat 27 July 2024 14:00 GMT+10

[] Ranking at each section and finish

No data available at this section -0----

NA No data available



Page 10/10



Race 3: THE CARL WAUGH QTIS Three-Year-Old Maiden Plate - 1200m



27 July 2024 - 14:05

Track Rating: Synthetic, Weather: Fine, Rail Position: True

Section Field		S				Overall 1:09.63 (0:13.23)	1000m 0:56.40 (0:10.11)	800m 0:46.29 (0:10.94)	600m 0:35.35 (0:11.46)	400m 0:23.89 (0:11.70)	200m 0:12.19 (0:12.19)		Last 600m 0:35.35	
Rank	TAB	3 Horse/Jockey	Barrier	Top Speed [km/h]	Fastest Section							Margin		Distance Travelled [m]
1	5	BEEN A SECRET	7	72.0	0:10.22	1:09.63 [1]	0:56.39 [2]	0:46.17 [2]	0:35.27 [2]	0:23.87 [2]	0:12.19 [1]	1:09.63	0:35.27	
		Sean Cormack		1000m	1000m	(0:13.24)	(0:10.22)	(0:10.90)	(0:11.40)	(0:11.68)	(0:12.19)			
2	6	BUCKS FIZZ	1	71.5	0:10.32	1:09.73 [2]	0:56.40 [5]	0:46.08 [3]	0:35.17 [3]	0:23.76 [4]	0:12.04 [3]	0.5L	0:35.17	-3
		Michael Cahill		1000m	1000m	(0:13.33)	(0:10.32)	(0:10.91)	(0:11.41)	(0:11.72)	(0:12.04)			
3	2	HOLLYWOOD EPIC	6	72.1	0:10.11	1:09.95 [3]	0:56.72 [1]	0:46.61 [1]	0:35.67 [1]	0:24.21 [1]	0:12.46 [2]	1.8L	0:35.67	-4
		Adin Thompson		1000m	1000m	(0:13.23)	(0:10.11)	(0:10.94)	(0:11.46)	(0:11.75)	(0:12.46)			
4	4	OPTIMUS MAXIMUS	4	70.6	0:10.45	1:10.64 [4]	0:56.98 [6]	0:46.53 [6]	0:35.71 [6]	0:24.28 [6]	0:12.50 [6]	5.8L	0:35.71	-5
		Corey Sutherland		1000m	1000m	(0:13.66)	(0:10.45)	(0:10.82)	(0:11.43)	(0:11.78)	(0:12.50)			
5	1	BRAVE COWBOY BILL	2	71.4	0:10.41	1:10.73 [5]	0:57.43 [3]	0:47.02 [4]	0:36.10 [4]	0:24.77 [3]	0:12.89 [4]	6.3L	0:36.10	-2
		Madeleine Wishart		1000m	1000m	(0:13.30)	(0:10.41)	(0:10.92)	(0:11.33)	(0:11.88)	(0:12.89)			
6	3	JOHN'S ROAD	5	69.8	0:10.50	1:11.01 [6]	0:57.69 [4]	0:47.19 [5]	0:36.36 [5]	0:25.02 [5]	0:12.88 [5]	7.8L	0:36.36	+1
		Kirk Matheson		1000m	1000m	(0:13.32)	(0:10.50)	(0:10.83)	(0:11.34)	(0:12.14)	(0:12.88)			

Scratched: Six Of One (#7)

Report Created: Sat 27 July 2024 14:15 GMT+10

[] Ranking at each section and finish .:-..- No data available at this section

NA No data available

SCN Saddle cloth number
DNF Did not finish
DNT Did not track

(Note: Timing is based on position data)





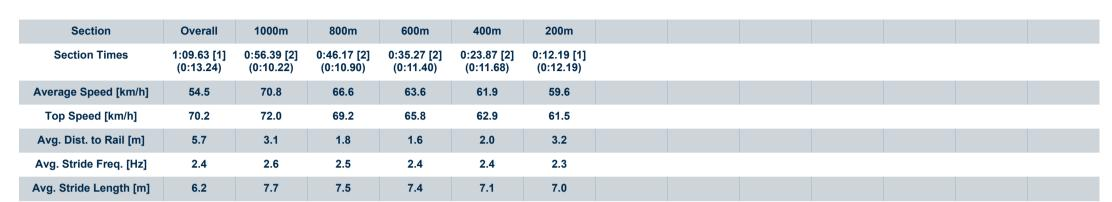
Horse/Jockey Name	Been A Secret
Final Rank	1
Fastest Section Time (Section)	0:10.22 (1000m)
Top Speed [km/h] (Section)	72.0 (1000m)
Race State	Finished

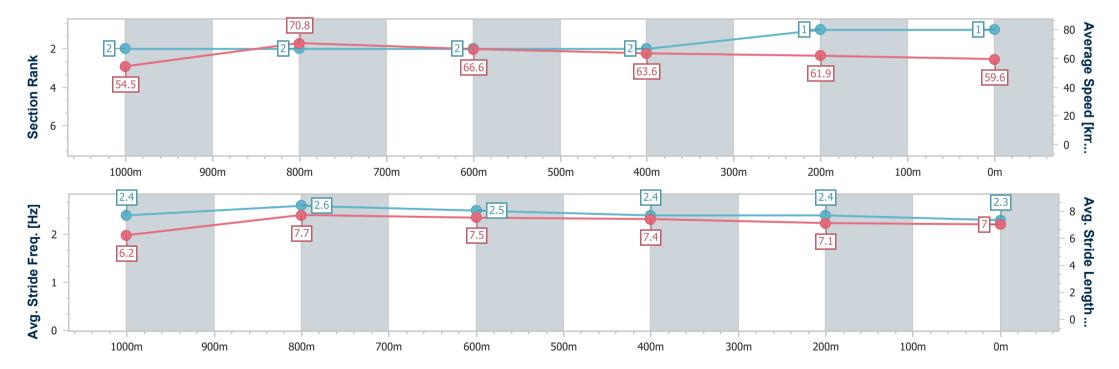


Race 3: THE CARL WAUGH QTIS Three-Year-Old Maiden Plate - AUUS PARK 1200m

27 July 2024 - 14:05

Track Rating: Synthetic, Weather: Fine, Rail Position: True





Report Created: Sat 27 July 2024 14:15 GMT+10

[] Ranking at each section and finish

-:--- No data available at this section

NA No data available





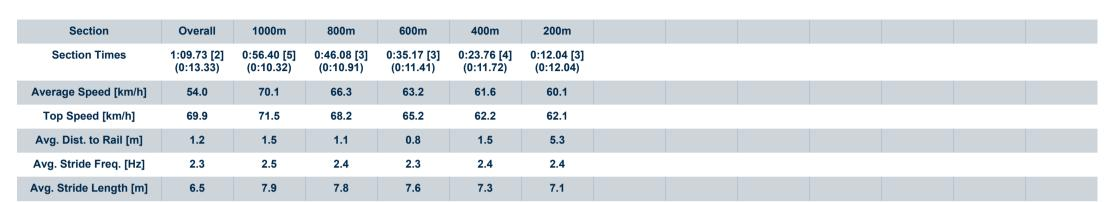
Horse/Jockey Name	Bucks Fizz
Final Rank	2
Fastest Section Time (Section)	0:10.32 (1000m)
Top Speed [km/h] (Section)	71.5 (1000m)
Race State	Finished

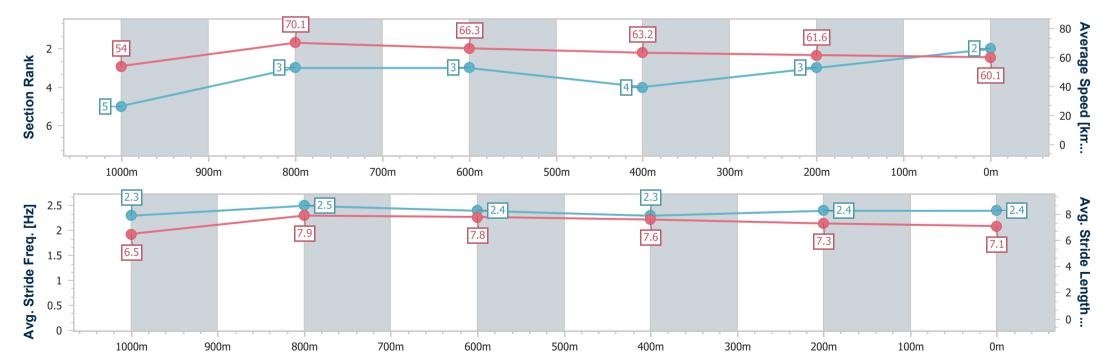


Race 3: THE CARL WAUGH QTIS Three-Year-Old Maiden Plate - AUUS PARK 1200m

27 July 2024 - 14:05

Track Rating: Synthetic, Weather: Fine, Rail Position: True





Report Created: Sat 27 July 2024 14:15 GMT+10

[] Ranking at each section and finish

-:---- No data available at this section

NA No data available





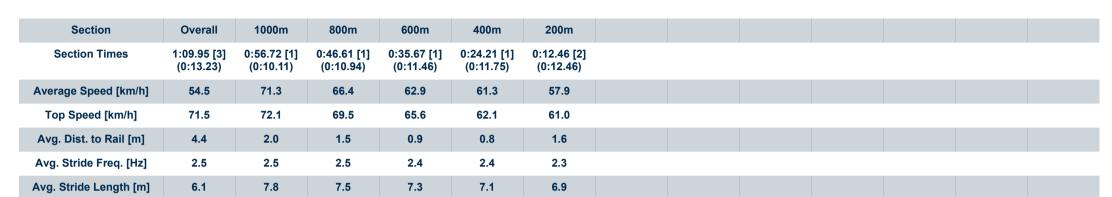
Horse/Jockey Name	Hollywood Epic
Final Rank	3
Fastest Section Time (Section)	0:10.11 (1000m)
Top Speed [km/h] (Section)	72.1 (1000m)
Race State	Finished

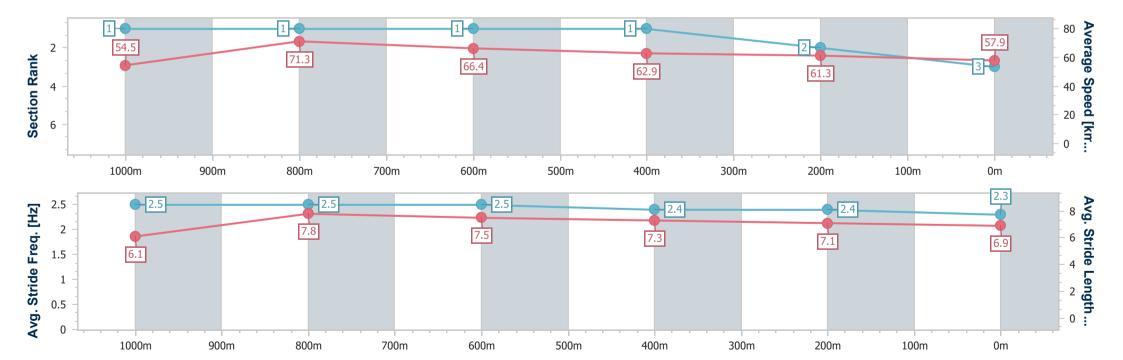


Race 3: THE CARL WAUGH QTIS Three-Year-Old Maiden Plate - AUUS PARK 1200m

27 July 2024 - 14:05

Track Rating: Synthetic, Weather: Fine, Rail Position: True





Report Created: Sat 27 July 2024 14:15 GMT+10

[] Ranking at each section and finish

:--.-- No data available at this section

NA No data available



Page 4/7



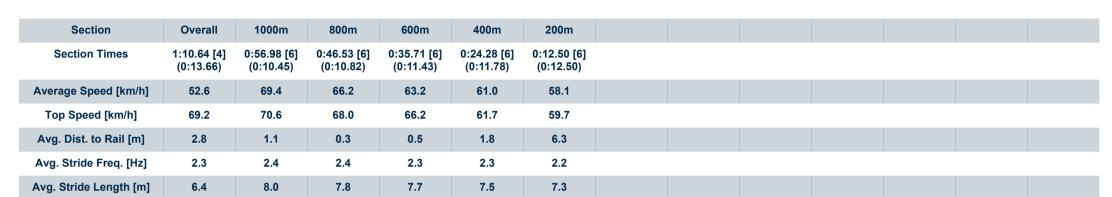
Horse/Jockey Name	Optimus Maximus
Final Rank	4
Fastest Section Time (Section)	0:10.45 (1000m)
Top Speed [km/h] (Section)	70.6 (1000m)
Race State	Finished

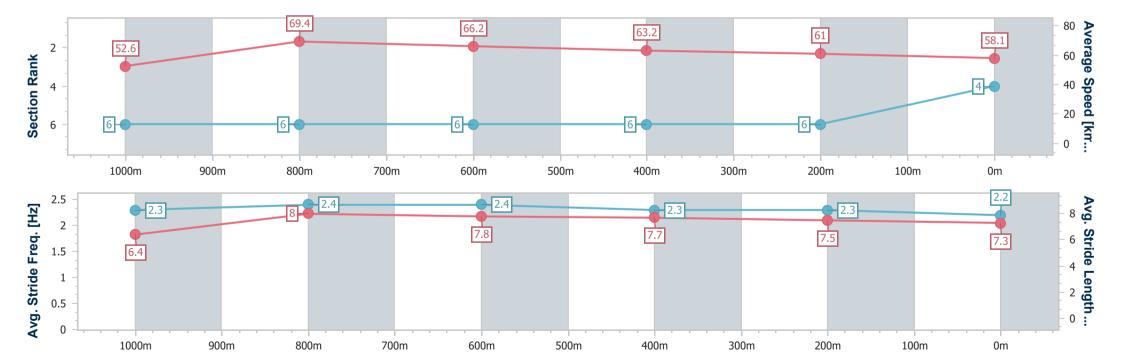


Race 3: THE CARL WAUGH QTIS Three-Year-Old Maiden Plate - AUUS PARK 1200m

27 July 2024 - 14:05

Track Rating: Synthetic, Weather: Fine, Rail Position: True





Report Created: Sat 27 July 2024 14:15 GMT+10

[] Ranking at each section and finish

:--.- No data available at this section

NA No data available



Page 5/7



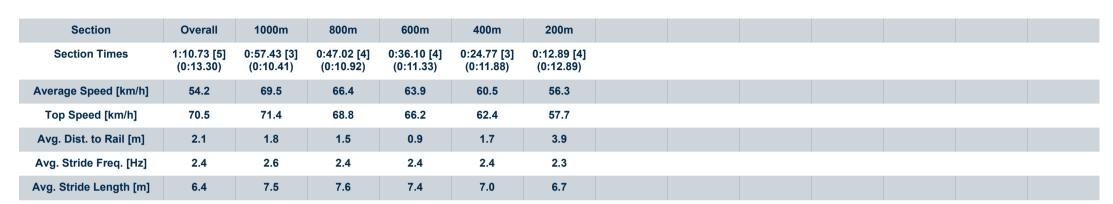
Horse/Jockey Name	Brave Cowboy Bill
Final Rank	5
Fastest Section Time (Section)	0:10.41 (1000m)
Top Speed [km/h] (Section)	71.4 (1000m)
Paca Stata	Finished

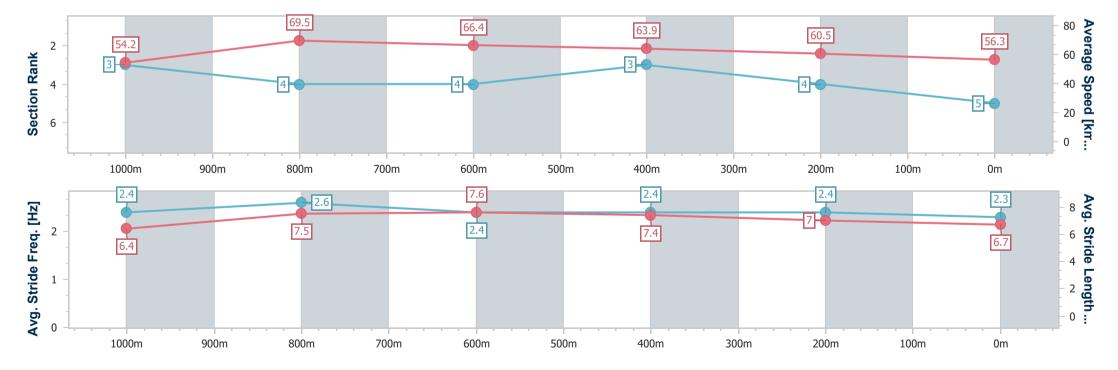


Race 3: THE CARL WAUGH QTIS Three-Year-Old Maiden Plate - AUUS PARK 1200m

27 July 2024 - 14:05

Track Rating: Synthetic, Weather: Fine, Rail Position: True





Report Created: Sat 27 July 2024 14:15 GMT+10

[] Ranking at each section and finish

:--.-- No data available at this section

NA No data available



Page 6/7



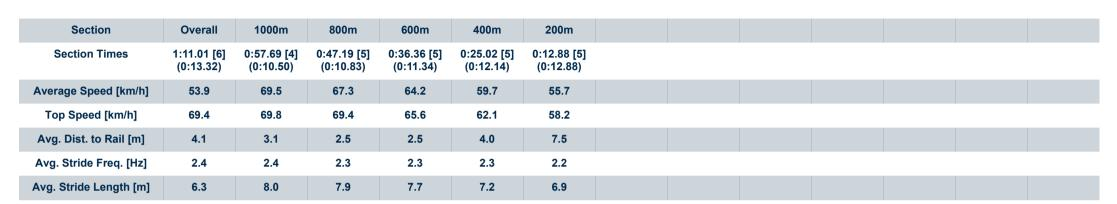
Horse/Jockey Name	John's Road
Final Rank	6
Fastest Section Time (Section)	0:10.50 (1000m)
Top Speed [km/h] (Section)	69.8 (1000m)
Race State	Finished

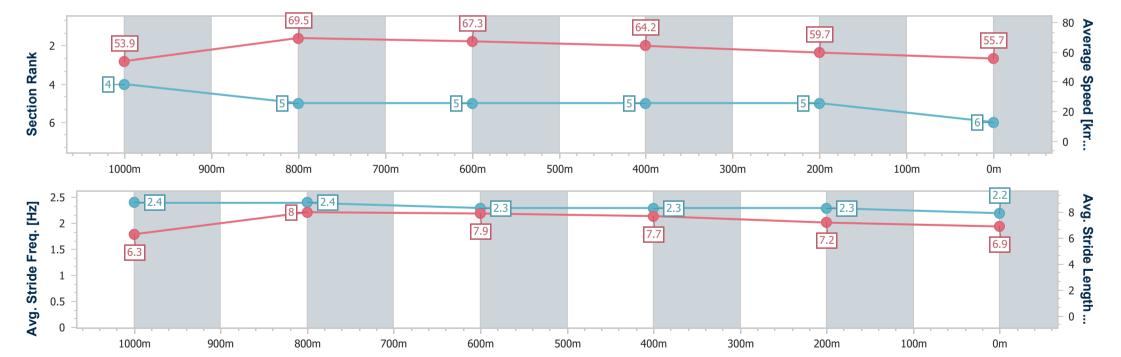


Race 3: THE CARL WAUGH QTIS Three-Year-Old Maiden Plate - AUUS PARK 1200m

27 July 2024 - 14:05

Track Rating: Synthetic, Weather: Fine, Rail Position: True





Report Created: Sat 27 July 2024 14:15 GMT+10

[] Ranking at each section and finish

-:--.- No data available at this section

NA No data available



Page 7/7



Race 4: EQUISSAGE THERAPY AUSTRALIA Maiden Plate - 1100m



27 July 2024 - 14:39

Track Rating: Synthetic, Weather: Fine, Rail Position: True

Section Field		S				Overall 1:04.28 (0:07.88)	1000m 0:56.40 (0:10.82)	800m 0:45.58 (0:11.10)	600m 0:34.48 (0:11.33)	400m 0:23.15 (0:11.31)	200m 0:11.84 (0:11.84)		Last 600m 0:34.48	
Rank	TAB	Horse/Jockey	Barrier	Top Speed [km/h]	Fastest Section							Margin		Distance Travelled [m]
1	6	FLYING TING LOK	2	67.6	0:07.91	1:04.28 [1]	0:56.37 [2]	0:45.58 [1]	0:34.48 [1]	0:23.15 [1]	0:11.84 [1]	1:04.28	0:34.48	
		Jace McMurray		1000m	Overall	(0:07.91)	(0:10.79)	(0:11.10)	(0:11.33)	(0:11.31)	(0:11.84)			
2	10	LUNAR EIGHT	4	68.2	0:08.04	1:04.38 [2]	0:56.34 [3]	0:45.42 [3]	0:34.27 [4]	0:22.96 [3]	0:11.57 [3]	0.5L	0:34.27	+1
		Scott Galloway		1000m	Overall	(0:08.04)	(0:10.92)	(0:11.15)	(0:11.31)	(0:11.39)	(0:11.57)			
3	7	DESERT COUGAR	10	68.3	0:08.56	1:04.53 [3]	0:55.97 [8]	0:45.00 [8]	0:33.95 [8]	0:22.63 [7]	0:11.60 [4]	1.3L	0:33.95	+8
		Sean Cormack		800m	Overall	(0:08.56)	(0:10.97)	(0:11.05)	(0:11.32)	(0:11.03)	(0:11.60)			
4	5	FLYING ASTERN	7	67.0	0:07.88	1:04.77 [4]	0:56.89 [1]	0:46.01 [2]	0:34.77 [2]	0:23.52 [2]	0:12.08 [2]	2.6L	0:34.77	+4
		Michael Cahill		1000m	Overall	(0:07.88)	(0:10.88)	(0:11.24)	(0:11.25)	(0:11.44)	(0:12.08)			
5	4	CAPITAL BOSS	6	69.0	0:08.46	1:05.11 [5]	0:56.65 [4]	0:45.75 [7]	0:34.84 [5]	0:23.38 [5]	0:11.86 [5]	4.6L	0:34.84	+8
		Paul Hammersley		800m	Overall	(0:08.46)	(0:10.90)	(0:10.91)	(0:11.46)	(0:11.52)	(0:11.86)			
6	1	COOL MAN SHOW	9	70.5	0:08.50	1:05.66 [6]	0:57.16 [7]	0:46.52 [4]	0:35.57 [3]	0:24.03 [4]	0:12.22 [6]	7.6L	0:35.57	+7
		Kirk Matheson		1000m	Overall	(0:08.50)	(0:10.64)	(0:10.95)	(0:11.54)	(0:11.81)	(0:12.22)			
7	3	SEEYA LATER GATER	3	69.4	0:08.49	1:05.88 [7]	0:57.39 [6]	0:46.74 [5]	0:35.55 [6]	0:24.08 [6]	0:12.39 [7]	8.9L	0:35.55	+1
		Corey Sutherland		1000m	Overall	(0:08.49)	(0:10.65)	(0:11.19)	(0:11.47)	(0:11.69)	(0:12.39)			
8	11	WINDFLOWER	5	67.9	0:08.47	1:06.26 [8]	0:57.79 [5]	0:46.97 [6]	0:35.89 [7]	0:24.19 [8]	0:12.42 [8]	10.9L	0:35.89	-4
		Adin Thompson		1000m	Overall	(0:08.47)	(0:10.82)	(0:11.08)	(0:11.70)	(0:11.77)	(0:12.42)			

Scratched: Mr Bubbaluski (#8), Short Approach (#9), Lord Louison (#2)

Report Created: Sat 27 July 2024 14:55 GMT+10

[] Ranking at each section and finish .:-..- No data available at this section

NA No data available

SCN Saddle cloth number

(Note: Timing is based on position data)

DNF Did not finishDNT Did not track





Horse/Jockey Name Flying Ting Lok Final Rank 1 Fastest Section Time (Section) Top Speed [km/h] (Section) Race State Flying Ting Lok 67.6 (1000m) Finished



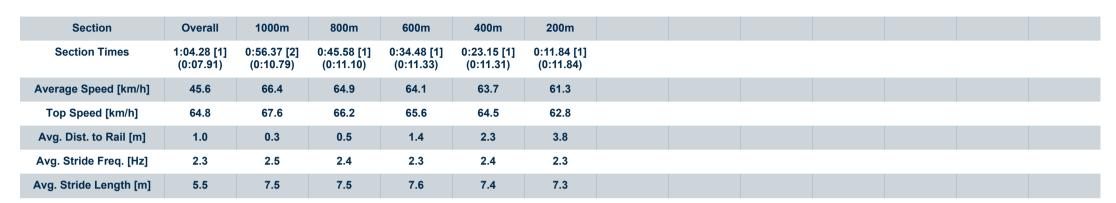
Aquis Park Gold Coast Poly QLD Professional

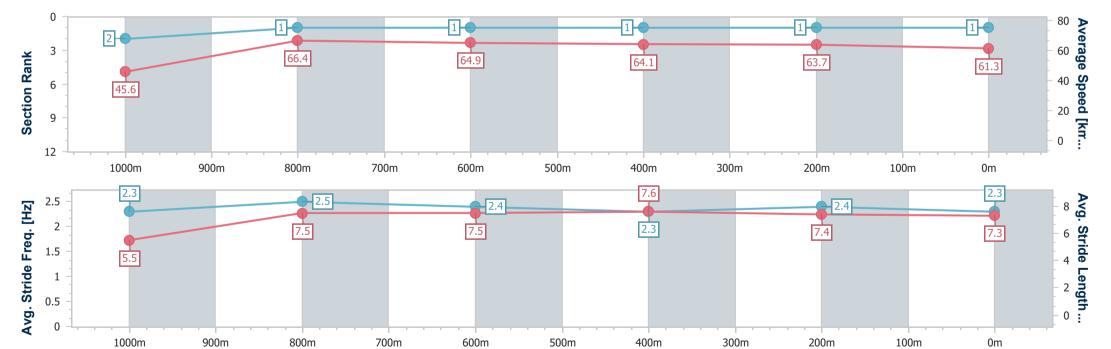
Race 4: EQUISSAGE THERAPY AUSTRALIA Maiden Plate - 1100m



27 July 2024 - 14:39

Track Rating: Synthetic, Weather: Fine, Rail Position: True





Report Created: Sat 27 July 2024 14:55 GMT+10

[] Ranking at each section and finish

-:--- No data available at this section

NA No data available





Horse/Jockey Name	Lunar Eight
Final Rank	2
Fastest Section Time (Section)	0:08.04 (Overall)
Top Speed [km/h] (Section)	68.2 (1000m)
Race State	Finished

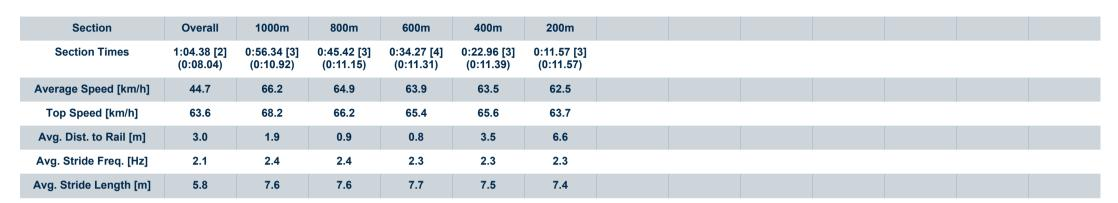


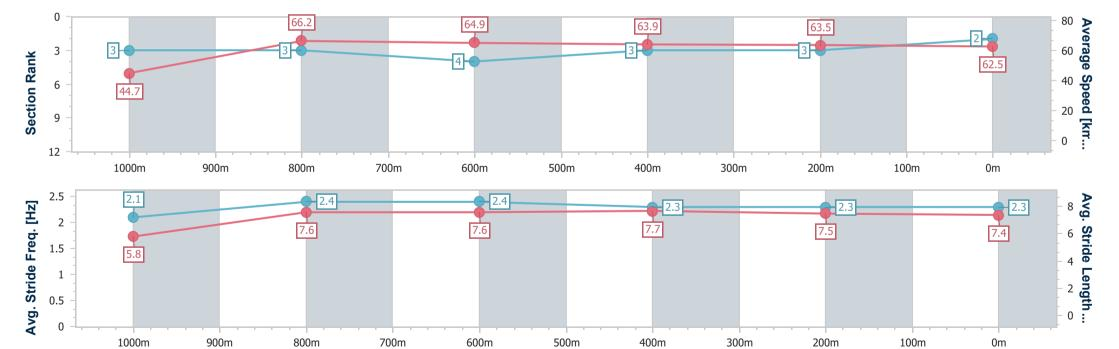
Race 4: EQUISSAGE THERAPY AUSTRALIA Maiden Plate - 1100m



27 July 2024 - 14:39

Track Rating: Synthetic, Weather: Fine, Rail Position: True





Report Created: Sat 27 July 2024 14:55 GMT+10

[] Ranking at each section and finish

:--.- No data available at this section

NA No data available



Page 3/9



Horse/Jockey Name	Desert Cougar
Final Rank	3
Fastest Section Time (Section)	0:08.56 (Overall)
Top Speed [km/h] (Section)	68.3 (800m)
Race State	Finished

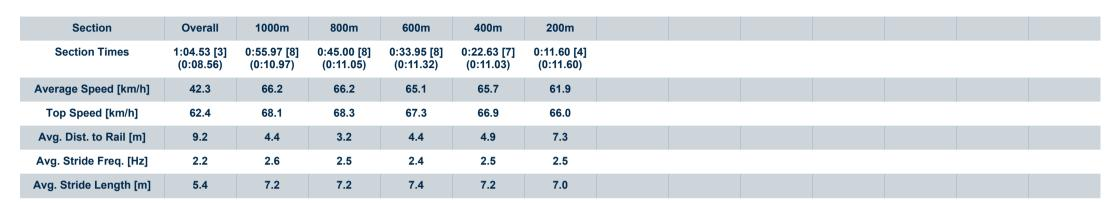


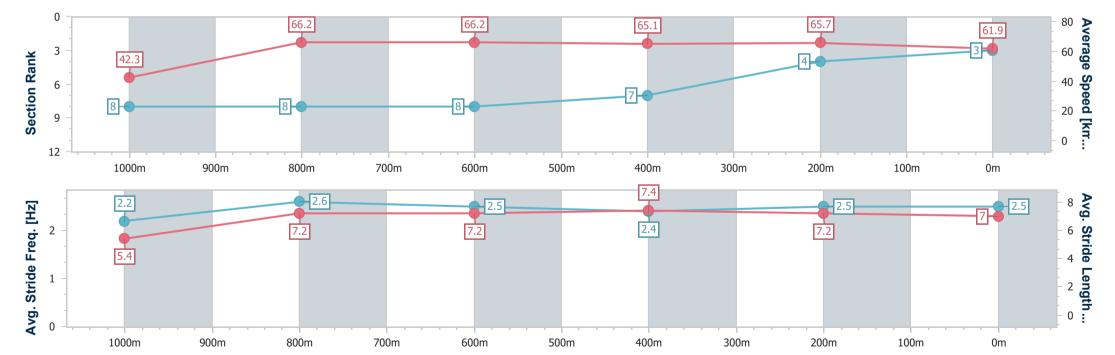
Race 4: EQUISSAGE THERAPY AUSTRALIA Maiden Plate - 1100m



27 July 2024 - 14:39

Track Rating: Synthetic, Weather: Fine, Rail Position: True





Report Created: Sat 27 July 2024 14:55 GMT+10

[] Ranking at each section and finish

-:--- No data available at this section

NA No data available



Page 4/9



Horse/Jockey Name	Flying Astern
Final Rank	4
Fastest Section Time (Section)	0:07.88 (Overall)
Top Speed [km/h] (Section)	67.0 (1000m)
Race State	Finished

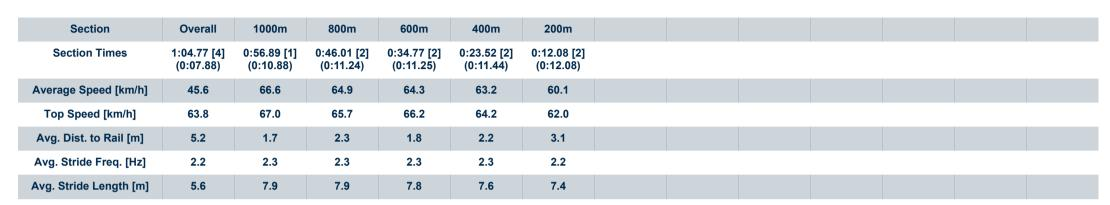


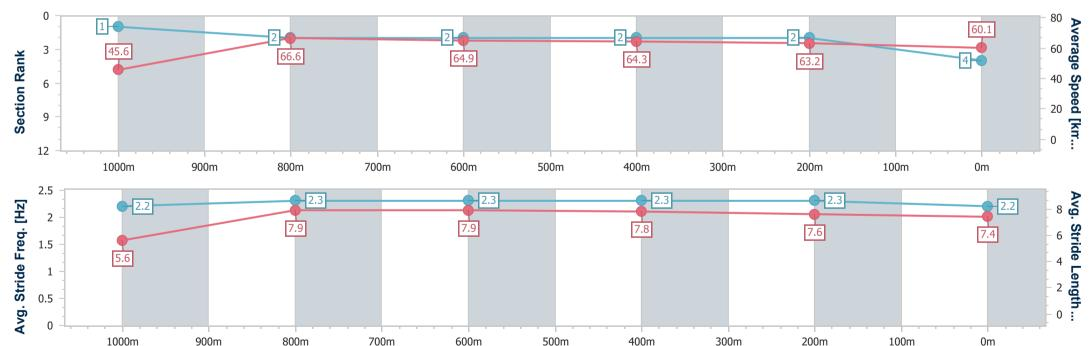
Race 4: EQUISSAGE THERAPY AUSTRALIA Maiden Plate - 1100m



27 July 2024 - 14:39

Track Rating: Synthetic, Weather: Fine, Rail Position: True





Report Created: Sat 27 July 2024 14:55 GMT+10

[] Ranking at each section and finish

-:--.- No data available at this section

NA No data available





Horse/Jockey Name	Capital Boss
Final Rank	5
Fastest Section Time (Section)	0:08.46 (Overall)
Top Speed [km/h] (Section)	69.0 (800m)
Race State	Finished

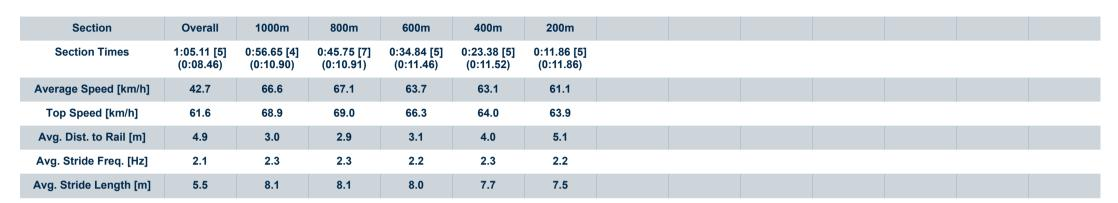


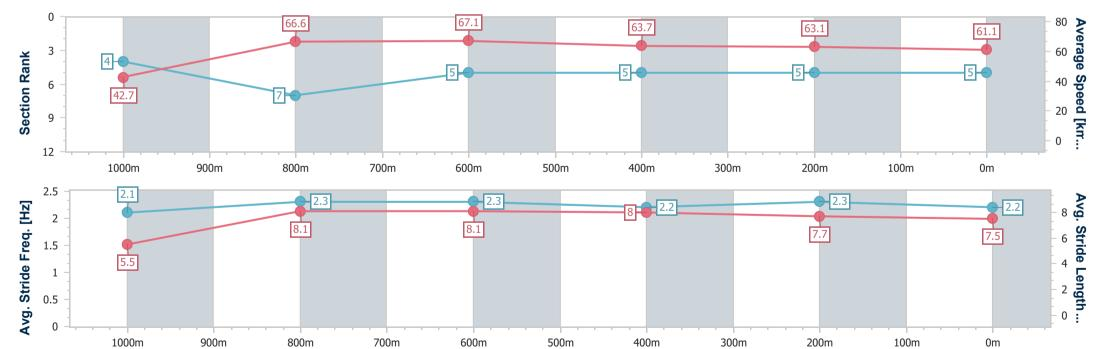
Race 4: EQUISSAGE THERAPY AUSTRALIA Maiden Plate - 1100m



27 July 2024 - 14:39

Track Rating: Synthetic, Weather: Fine, Rail Position: True





Report Created: Sat 27 July 2024 14:55 GMT+10

[] Ranking at each section and finish

-:--- No data available at this section

NA No data available



Page 6/9



Horse/Jockey Name	Cool Man Show
Final Rank	6
Fastest Section Time (Section)	0:08.50 (Overall)
Top Speed [km/h] (Section)	70.5 (1000m)
Race State	Finished

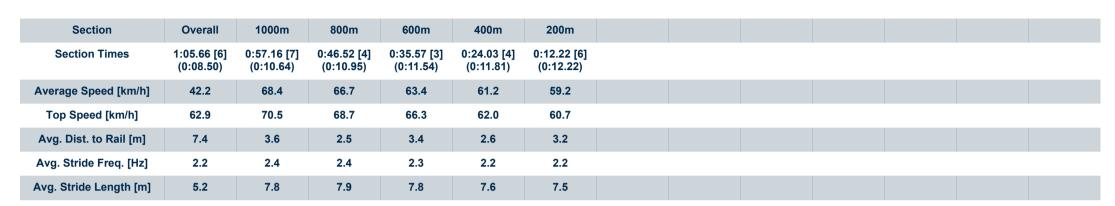


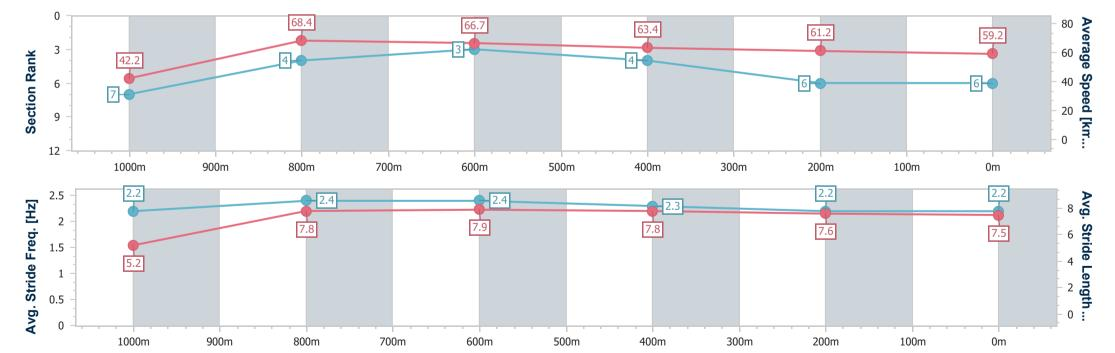
Race 4: EQUISSAGE THERAPY AUSTRALIA Maiden Plate - 1100m



27 July 2024 - 14:39

Track Rating: Synthetic, Weather: Fine, Rail Position: True





Report Created: Sat 27 July 2024 14:55 GMT+10

[] Ranking at each section and finish

-:--.- No data available at this section

NA No data available



Page 7/9



Horse/Jockey Name	Seeya Later Gater
Final Rank	7
Fastest Section Time (Section)	0:08.49 (Overall)
Top Speed [km/h] (Section)	69.4 (1000m)
Race State	Finished

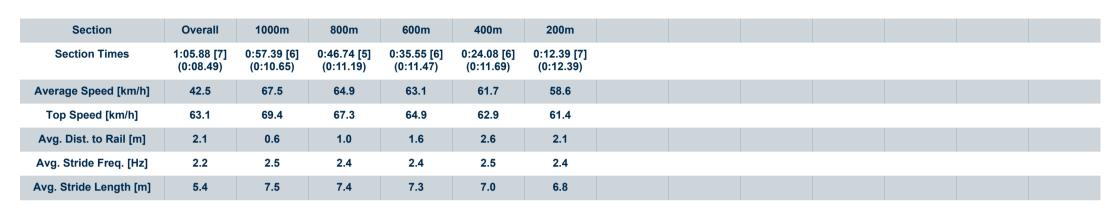


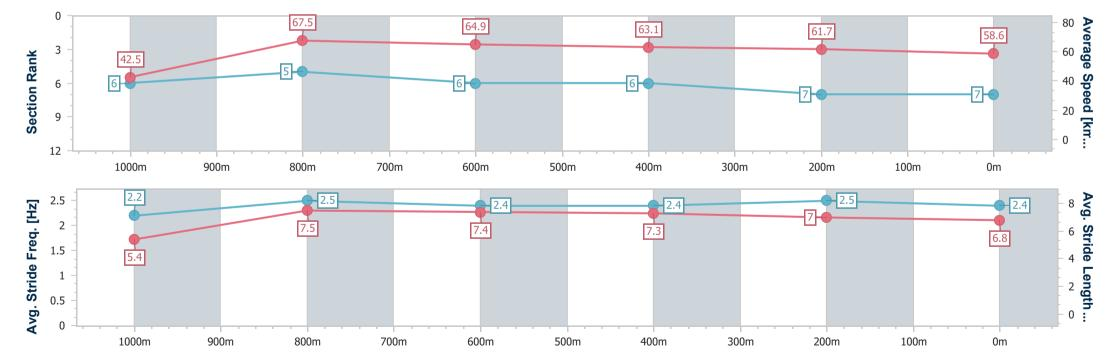
Race 4: EQUISSAGE THERAPY AUSTRALIA Maiden Plate - 1100m



27 July 2024 - 14:39

Track Rating: Synthetic, Weather: Fine, Rail Position: True





Report Created: Sat 27 July 2024 14:55 GMT+10

[] Ranking at each section and finish

-:--.- No data available at this section

NA No data available





Horse/Jockey Name	Windflower
Final Rank	8
Fastest Section Time (Section)	0:08.47 (Overall)
Top Speed [km/h] (Section)	67.9 (1000m)
Race State	Finished

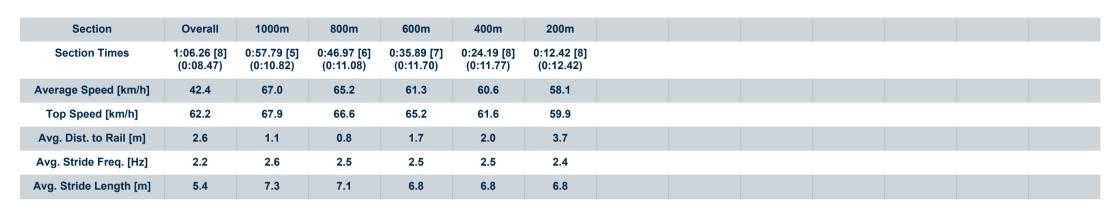


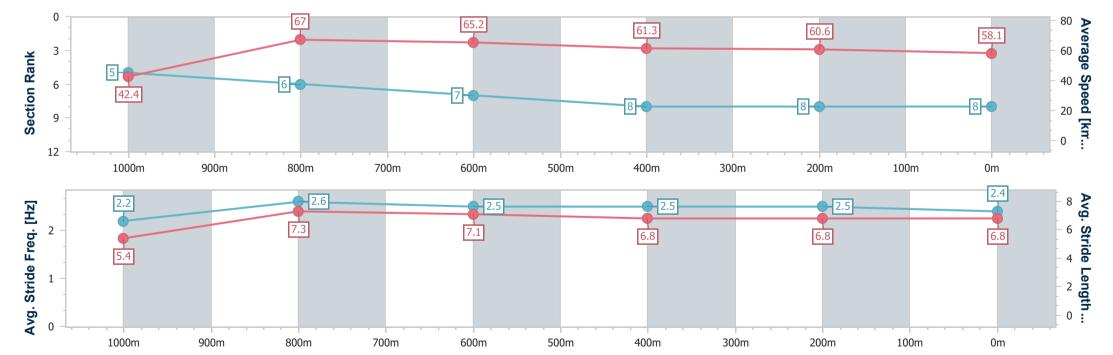
Race 4: EQUISSAGE THERAPY AUSTRALIA Maiden Plate - 1100m



27 July 2024 - 14:39

Track Rating: Synthetic, Weather: Fine, Rail Position: True





Report Created: Sat 27 July 2024 14:55 GMT+10

[] Ranking at each section and finish

-:--.- No data available at this section

NA No data available



Page 9/9



Aquis Park Gold Coast Poly QLD Professional Race 5: PETER 'PEDRO' GALLAGHER MEMORIAL BENCHMARK 70 Handicap - 1050m

AQUIS PARK

HOME OF THE GOLD COAST
TURE CLUB & EVENT CENTRE

27 July 2024 - 15:19

Track Rating: Synthetic, Weather: Fine, Rail Position: True

Section Field		3				Overall 1:00.40 (0:04.80)	1000m 0:55.60 (0:10.69)	800m 0:44.91 (0:10.68)	600m 0:34.23 (0:11.03)	400m 0:23.20 (0:11.34)	200m 0:11.86 (0:11.86)		Last 600m 0:34.23	
Rank	TAB	B Horse/Jockey	Barrier	Top Speed [km/h]	Fastest Section							Margin		Distance Travelled [m]
1	9	CADERAS	4	70.1	0:05.15	1:00.40 [1]	0:55.25 [6]	0:44.25 [8]	0:33.72 [7]	0:22.81 [6]	0:11.67 [4]	1:00.40	0:33.72	
		Jace McMurray		800m	Overall	(0:05.15)	(0:11.00)	(0:10.53)	(0:10.91)	(0:11.14)	(0:11.67)			
2	8	BULSARA	1	71.7	0:04.85	1:00.40 [2]	0:55.55 [2]	0:44.91 [1]	0:34.23 [1]	0:23.20 [1]	0:11.86 [1]	0.1L	0:34.23	-1
		Shania Willis		1000m	Overall	(0:04.85)	(0:10.64)	(0:10.68)	(0:11.03)	(0:11.34)	(0:11.86)			
3	4	CLOVER'S PRINCE	5	70.4	0:04.99	1:00.48 [3]	0:55.49 [4]	0:44.77 [3]	0:34.03 [3]	0:23.06 [4]	0:11.90 [2]	0.5L	0:34.03	+9
		Sean Cormack		1000m	Overall	(0:04.99)	(0:10.72)	(0:10.74)	(0:10.97)	(0:11.16)	(0:11.90)			
4	6	MY DOG DIESEL	3	69.2	0:04.91	1:00.67 [4]	0:55.76 [3]	0:44.90 [4]	0:34.21 [4]	0:23.26 [3]	0:11.93 [5]	1.5L	0:34.21	+1
		Casey Waddell		1000m	Overall	(0:04.91)	(0:10.86)	(0:10.69)	(0:10.95)	(0:11.33)	(0:11.93)			
5	1	PHANTOM SPIRIT	2	69.3	0:04.80	1:00.67 [5]	0:55.87 [1]	0:44.96 [2]	0:34.31 [2]	0:23.39 [2]	0:12.04 [3]	1.6L	0:34.31	-1
		Ryan Wiggins		1000m	Overall	(0:04.80)	(0:10.91)	(0:10.65)	(0:10.92)	(0:11.35)	(0:12.04)			
6	2	THE BILLIONAIRE	9	72.0	0:05.17	1:00.69 [6]	0:55.52 [7]	0:44.68 [7]	0:34.06 [5]	0:23.16 [5]	0:11.84 [6]	1.7L	0:34.06	+9
		Paul Hammersley		800m	Overall	(0:05.17)	(0:10.84)	(0:10.62)	(0:10.90)	(0:11.32)	(0:11.84)			
7	7	GHOST HUNTER	7	70.5	0:05.12	1:00.79 [7]	0:55.67 [5]	0:44.79 [6]	0:34.10 [8]	0:23.03 [8]	0:11.71 [7]	2.2L	0:34.10	+7
		Yvette Lewis		1000m	Overall	(0:05.12)	(0:10.88)	(0:10.69)	(0:11.07)	(0:11.32)	(0:11.71)			
8	3	DEEP BLAST	8	70.2	0:05.18	1:01.04 [8]	0:55.86 [8]	0:45.06 [5]	0:34.37 [6]	0:23.30 [7]	0:11.90 [8]	3.5L	0:34.37	+7
		Corey Sutherland		1000m	Overall	(0:05.18)	(0:10.80)	(0:10.69)	(0:11.07)	(0:11.40)	(0:11.90)			

Scratched: Tokyo Sins (#5)

NA

Report Created: Sat 27 July 2024 15:50 GMT+10 (Note: Timing is based on position data)

[] Ranking at each section and finish .:-.- No data available at this section

No data available

SCN Saddle cloth number
DNF Did not finish
DNT Did not track





Horse/Jockey Name	Caderas					
Final Rank	1					
Fastest Section Time (Section)	0:05.15 (Overall)					
Top Speed [km/h] (Section)	70.1 (800m)					
Race State	Finished					

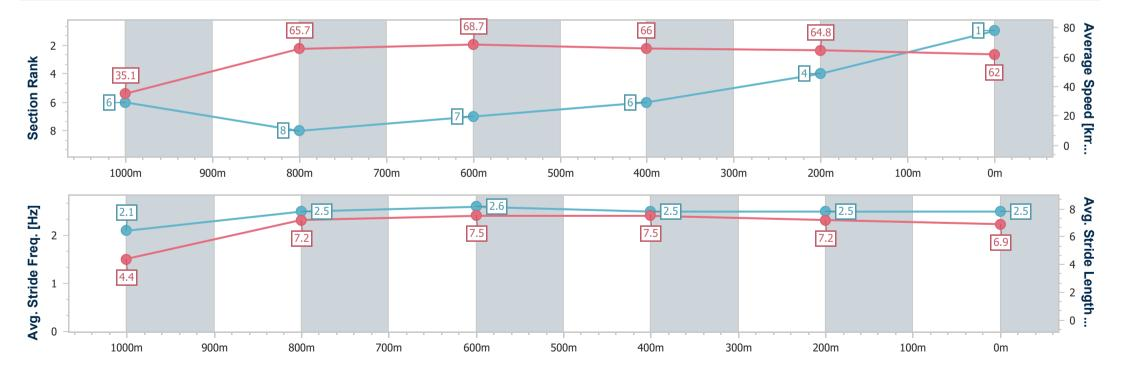


Race 5: PETER 'PEDRO' GALLAGHER MEMORIAL BENCHMARK 70 Handicap - 1050m



Track Rating: Synthetic, Weather: Fine, Rail Position: True

Section	Overall	1000m	800m	600m	400m	200m
Section Times	1:00.40 [1] (0:05.15)	0:55.25 [6] (0:11.00)	0:44.25 [8] (0:10.53)	0:33.72 [7] (0:10.91)	0:22.81 [6] (0:11.14)	0:11.67 [4] (0:11.67)
Average Speed [km/h]	35.1	65.7	68.7	66.0	64.8	62.0
Top Speed [km/h]	53.4	69.3	70.1	68.2	65.3	64.5
Avg. Dist. to Rail [m]	4.1	1.4	0.8	0.4	0.4	1.3
Avg. Stride Freq. [Hz]	2.1	2.5	2.6	2.5	2.5	2.5
Avg. Stride Length [m]	4.4	7.2	7.5	7.5	7.2	6.9



Report Created: Sat 27 July 2024 15:50 GMT+10

Ranking at each section and finish []

No data available at this section -:----

No data available NA





Horse/Jockey Name	Bulsara
Final Rank	2
Fastest Section Time (Section)	0:04.85 (Overall)
Top Speed [km/h] (Section)	71.7 (1000m)
Race State	Finished



Race 5: PETER 'PEDRO' GALLAGHER MEMORIAL BENCHMARK 70 Handicap - 1050m

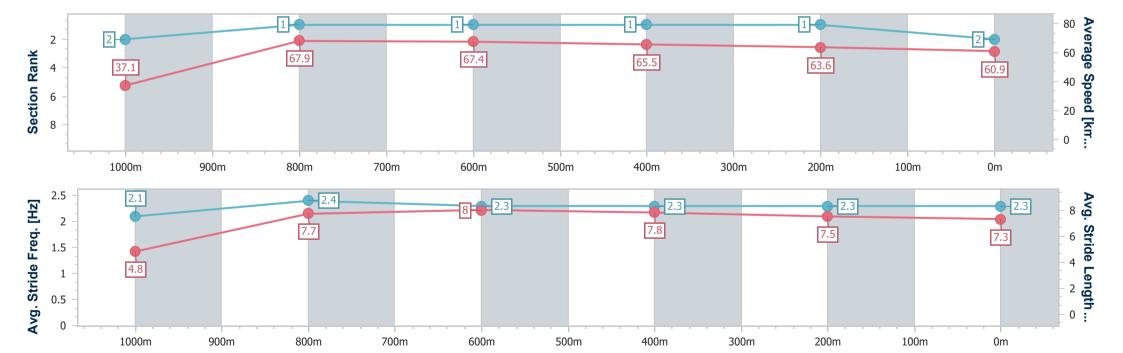


AQUIS PARK

27 July 2024 - 15:19

Track Rating: Synthetic, Weather: Fine, Rail Position: True

Section	Overall	1000m	800m	600m	400m	200m
Section Times	1:00.40 [2] (0:04.85)	0:55.55 [2] (0:10.64)	0:44.91 [1] (0:10.68)	0:34.23 [1] (0:11.03)	0:23.20 [1] (0:11.34)	0:11.86 [1] (0:11.86)
Average Speed [km/h]	37.1	67.9	67.4	65.5	63.6	60.9
Top Speed [km/h]	56.9	71.7	69.1	66.4	64.7	62.1
Avg. Dist. to Rail [m]	1.7	0.9	0.5	0.3	0.6	2.5
Avg. Stride Freq. [Hz]	2.1	2.4	2.3	2.3	2.3	2.3
Avg. Stride Length [m]	4.8	7.7	8.0	7.8	7.5	7.3



Report Created: Sat 27 July 2024 15:50 GMT+10

[] Ranking at each section and finish

-:--- No data available at this section

NA No data available





Horse/Jockey Name Clover's Prince Final Rank 3 Fastest Section Time (Section) Top Speed [km/h] (Section) Race State Clover's Prince 0:04.99 (Overall) 70.4 (1000m) Finished



Aquis Park Gold Coast Poly QLD Professional

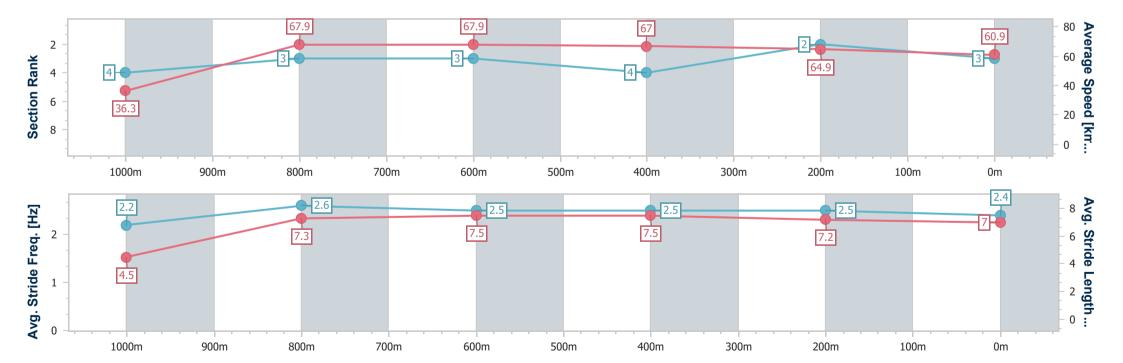
Race 5: PETER 'PEDRO' GALLAGHER MEMORIAL BENCHMARK 70 Handicap - 1050m



27 July 2024 - 15:19

Track Rating: Synthetic, Weather: Fine, Rail Position: True

Section	Overall	1000m	800m	600m	400m	200m			
Section Times	1:00.48 [3] (0:04.99)	0:55.49 [4] (0:10.72)	0:44.77 [3] (0:10.74)	0:34.03 [3] (0:10.97)	0:23.06 [4] (0:11.16)	0:11.90 [2] (0:11.90)			
Average Speed [km/h]	36.3	67.9	67.9	67.0	64.9	60.9			
Top Speed [km/h]	58.9	70.4	69.0	69.3	66.9	63.0			
Avg. Dist. to Rail [m]	4.8	3.3	3.3	3.7	3.8	5.3			
Avg. Stride Freq. [Hz]	2.2	2.6	2.5	2.5	2.5	2.4			
Avg. Stride Length [m]	4.5	7.3	7.5	7.5	7.2	7.0			



Report Created: Sat 27 July 2024 15:50 GMT+10

[] Ranking at each section and finish

-:--- No data available at this section

NA No data available



Page 4/9



Horse/Jockey Name	My Dog Diesel
Final Rank	4
Fastest Section Time (Section)	0:04.91 (Overall)
Top Speed [km/h] (Section)	69.2 (1000m)
Race State	Finished



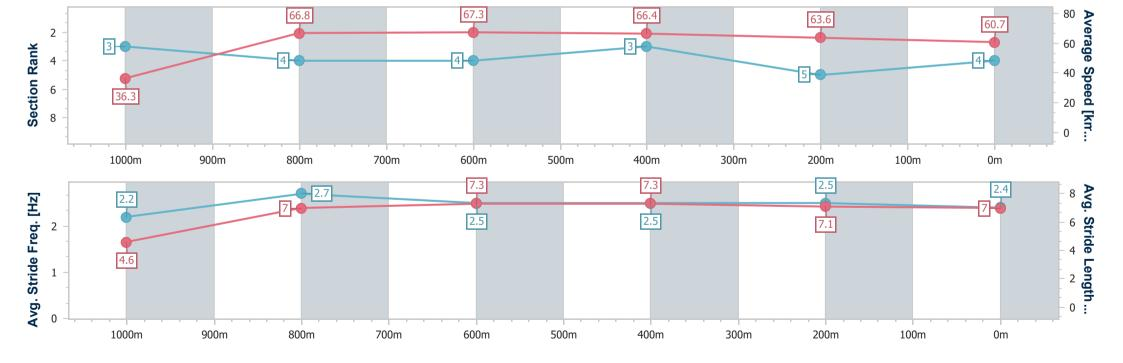
Race 5: PETER 'PEDRO' GALLAGHER MEMORIAL BENCHMARK 70 Handicap - 1050m



27 July 2024 - 15:19

Track Rating: Synthetic, Weather: Fine, Rail Position: True

0 (1		4000	000	200	400				
Section	Overall	1000m	800m	600m	400m	200m			
Section Times	1:00.67 [4] (0:04.91)	0:55.76 [3] (0:10.86)	0:44.90 [4] (0:10.69)	0:34.21 [4] (0:10.95)	0:23.26 [3] (0:11.33)	0:11.93 [5] (0:11.93)			
Average Speed [km/h]	36.3	66.8	67.3	66.4	63.6	60.7			
Top Speed [km/h]	57.1	69.2	68.6	68.4	64.8	62.1			
Avg. Dist. to Rail [m]	4.0	2.5	0.7	1.2	2.1	4.5			
Avg. Stride Freq. [Hz]	2.2	2.7	2.5	2.5	2.5	2.4			
Avg. Stride Length [m]	4.6	7.0	7.3	7.3	7.1	7.0			



Report Created: Sat 27 July 2024 15:50 GMT+10

[] Ranking at each section and finish

-:--- No data available at this section

NA No data available



Page 5/9



Horse/Jockey Name	Phantom Spirit
Final Rank	5
Fastest Section Time (Section)	0:04.80 (Overall)
Top Speed [km/h] (Section)	69.3 (1000m)
Race State	Finished



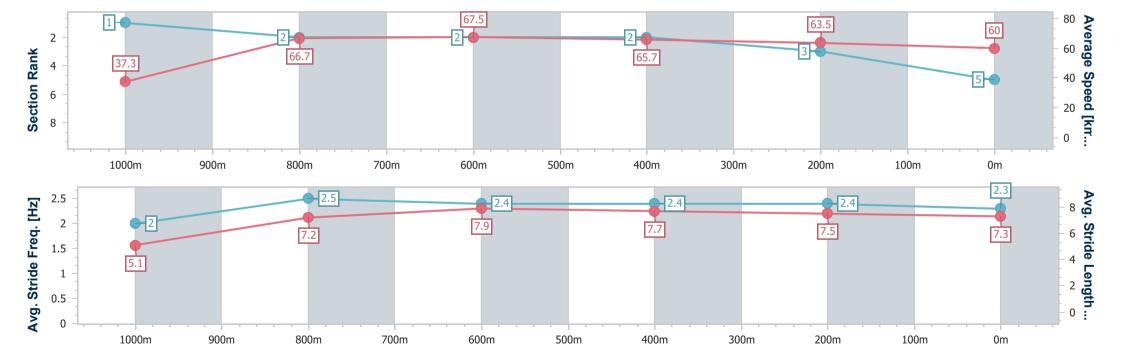
Race 5: PETER 'PEDRO' GALLAGHER MEMORIAL BENCHMARK 70 Handicap - 1050m



27 July 2024 - 15:19

Track Rating: Synthetic, Weather: Fine, Rail Position: True

Section	Overall	1000m	800m	600m	400m	200m			
Section Times	1:00.67 [5] (0:04.80)	0:55.87 [1] (0:10.91)	0:44.96 [2] (0:10.65)	0:34.31 [2] (0:10.92)	0:23.39 [2] (0:11.35)	0:12.04 [3] (0:12.04)			
Average Speed [km/h]	37.3	66.7	67.5	65.7	63.5	60.0			
Top Speed [km/h]	57.3	69.3	69.0	68.7	65.1	62.1			
Avg. Dist. to Rail [m]	2.9	2.8	0.4	0.2	1.1	3.5			
Avg. Stride Freq. [Hz]	2.0	2.5	2.4	2.4	2.4	2.3			
Avg. Stride Length [m]	5.1	7.2	7.9	7.7	7.5	7.3			



Report Created: Sat 27 July 2024 15:50 GMT+10

[] Ranking at each section and finish

-:--- No data available at this section

NA No data available



Page 6/9



Horse/Jockey Name	The Billionaire
Final Rank	6
Fastest Section Time (Section)	0:05.17 (Overall)
Top Speed [km/h] (Section)	72.0 (800m)
Race State	Finished



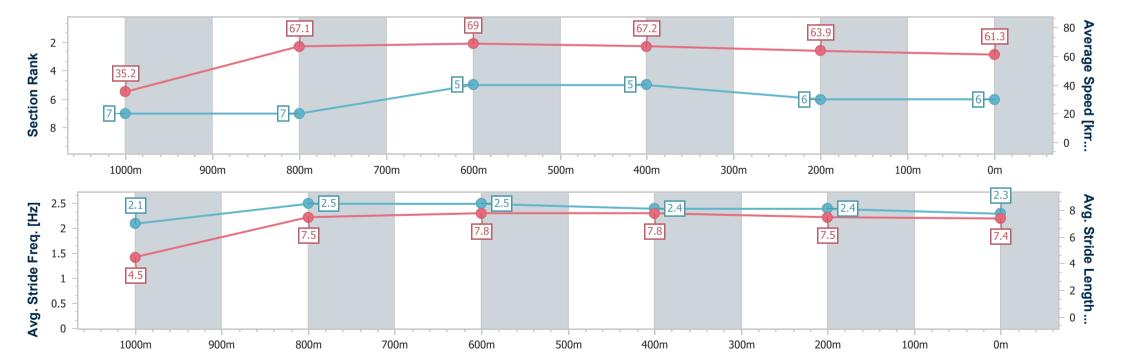
Race 5: PETER 'PEDRO' GALLAGHER MEMORIAL BENCHMARK 70 Handicap - 1050m



27 July 2024 - 15:19

Track Rating: Synthetic, Weather: Fine, Rail Position: True

Section	Overall	1000m	800m	600m	400m	200m
Section Times	1:00.69 [6] (0:05.17)	0:55.52 [7] (0:10.84)	0:44.68 [7] (0:10.62)	0:34.06 [5] (0:10.90)	0:23.16 [5] (0:11.32)	0:11.84 [6] (0:11.84)
Average Speed [km/h]	35.2	67.1	69.0	67.2	63.9	61.3
Top Speed [km/h]	56.7	71.2	72.0	68.4	66.2	63.0
Avg. Dist. to Rail [m]	7.4	4.9	3.5	3.2	4.0	6.3
Avg. Stride Freq. [Hz]	2.1	2.5	2.5	2.4	2.4	2.3
Avg. Stride Length [m]	4.5	7.5	7.8	7.8	7.5	7.4



Report Created: Sat 27 July 2024 15:50 GMT+10

[] Ranking at each section and finish

No data available at this section

NA No data available

-0----





Horse/Jockey Name	Ghost Hunter
Final Rank	7
Fastest Section Time (Section)	0:05.12 (Overall)
Top Speed [km/h] (Section)	70.5 (1000m)
Race State	Finished



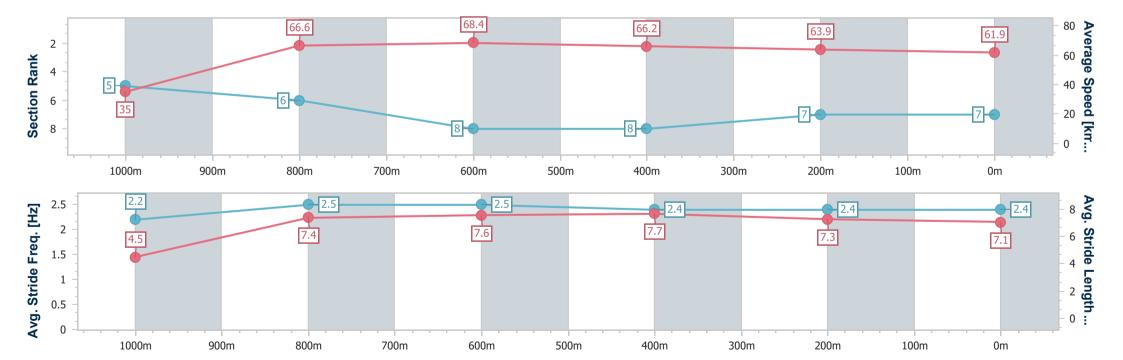
Race 5: PETER 'PEDRO' GALLAGHER MEMORIAL BENCHMARK 70 Handicap - 1050m



27 July 2024 - 15:19

Track Rating: Synthetic, Weather: Fine, Rail Position: True

Section	Overall	1000m	800m	600m	400m	200m
Section Times	1:00.79 [7] (0:05.12)	0:55.67 [5] (0:10.88)	0:44.79 [6] (0:10.69)	0:34.10 [8] (0:11.07)	0:23.03 [8] (0:11.32)	0:11.71 [7] (0:11.71)
Average Speed [km/h]	35.0	66.6	68.4	66.2	63.9	61.9
Top Speed [km/h]	55.7	70.5	70.3	67.9	64.7	63.5
Avg. Dist. to Rail [m]	5.5	2.6	3.5	2.9	3.9	7.1
Avg. Stride Freq. [Hz]	2.2	2.5	2.5	2.4	2.4	2.4
Avg. Stride Length [m]	4.5	7.4	7.6	7.7	7.3	7.1



Report Created: Sat 27 July 2024 15:50 GMT+10

Ranking at each section and finish []

No data available at this section -0----No data available

NA





Horse/Jockey Name	Deep Blast
Final Rank	8
Fastest Section Time (Section)	0:05.18 (Overall)
Top Speed [km/h] (Section)	70.2 (1000m)
Race State	Finished



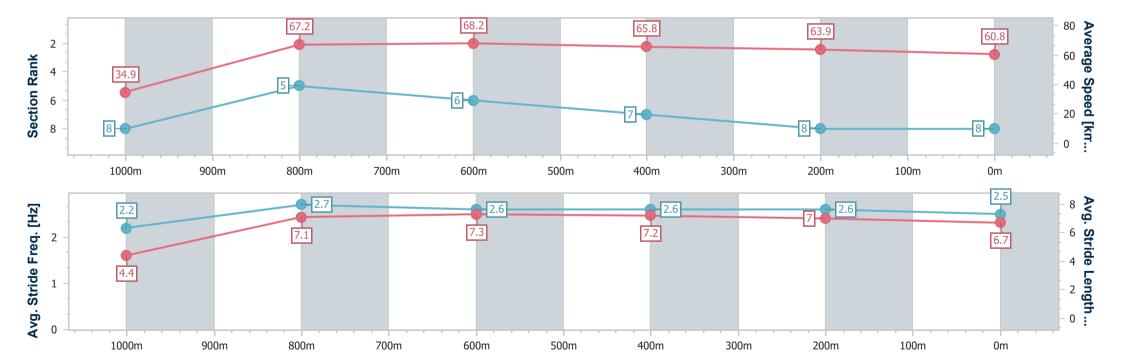
Race 5: PETER 'PEDRO' GALLAGHER MEMORIAL BENCHMARK 70 Handicap - 1050m



27 July 2024 - 15:19

Track Rating: Synthetic, Weather: Fine, Rail Position: True

Section	Overall	1000m	800m	600m	400m	200m			
Section Times	1:01.04 [8] (0:05.18)	0:55.86 [8] (0:10.80)	0:45.06 [5] (0:10.69)	0:34.37 [6] (0:11.07)	0:23.30 [7] (0:11.40)	0:11.90 [8] (0:11.90)			
Average Speed [km/h]	34.9	67.2	68.2	65.8	63.9	60.8			
Top Speed [km/h]	57.1	70.2	69.2	69.4	64.8	63.8			
Avg. Dist. to Rail [m]	7.0	4.4	2.5	2.9	4.5	7.4			
Avg. Stride Freq. [Hz]	2.2	2.7	2.6	2.6	2.6	2.5			
Avg. Stride Length [m]	4.4	7.1	7.3	7.2	7.0	6.7			



Report Created: Sat 27 July 2024 15:50 GMT+10

[] Ranking at each section and finish

-:--- No data available at this section

NA No data available



Page 9/9



Aquis Park Gold Coast Poly QLD Professional Race 6: INGHAMS FOODSERVICE - THE CHICKEN NUGGET BENCHMARK 62 Handicap - 1200m

AQUIS PARK

HOME OF THE SE GOLD COAST

27 July 2024 - 15:59

Track Rating: Synthetic, Weather: Fine, Rail Position: True

Section Field		s				Overall 1:09.50 (0:13.41)	1000m 0:56.09 (0:10.77)	800m 0:45.32 (0:11.19)	600m 0:34.13 (0:11.23)	400m 0:22.90 (0:11.26)	200m 0:11.64 (0:11.64)		Last 600m 0:34.13	
Rank	TAE	3 Horse/Jockey	Barrier	Top Speed [km/h]	Fastest Section							Margin		Distance Travelled [m]
1	2	LIVING FREE	4	69.0	0:10.78	1:09.50 [1]	0:56.02 [2]	0:45.24 [2]	0:34.06 [2]	0:22.90 [1]	0:11.64 [1]	1:09.50	0:34.06	
		Jace McMurray		1000m	1000m	(0:13.48)	(0:10.78)	(0:11.18)	(0:11.16)	(0:11.26)	(0:11.64)			
2	3	NEOCLASSICISM	13	69.5	0:10.61	1:09.93 [2]	0:56.01 [7]	0:45.40 [6]	0:34.27 [6]	0:23.02 [5]	0:11.70 [3]	2.5L	0:34.27	+7
		Casey Waddell		1000m	1000m	(0:13.92)	(0:10.61)	(0:11.13)	(0:11.25)	(0:11.32)	(0:11.70)			
3	10	PRIVATE TENDER	3	67.5	0:10.81	1:09.99 [3]	0:56.36 [3]	0:45.55 [4]	0:34.42 [3]	0:23.09 [4]	0:11.76 [3]	2.7L	0:34.42	+4
		Kirk Matheson		1000m	1000m	(0:13.63)	(0:10.81)	(0:11.13)	(0:11.33)	(0:11.33)	(0:11.76)			
4	4	SCRIPT WRITER	11	68.5	0:10.76	1:10.18 [4]	0:56.21 [8]	0:45.45 [9]	0:34.23 [9]	0:22.97 [8]	0:11.73 [7]	3.7L	0:34.23	+9
		Corey Sutherland		1000m	1000m	(0:13.97)	(0:10.76)	(0:11.22)	(0:11.26)	(0:11.24)	(0:11.73)			
5	14	LUCKY BEAN	10	68.4	0:10.69	1:10.25 [5]	0:56.27 [9]	0:45.58 [7]	0:34.43 [7]	0:23.21 [7]	0:11.92 [6]	4L	0:34.43	-2
		Micheal Hellyer		1000m	1000m	(0:13.98)	(0:10.69)	(0:11.15)	(0:11.22)	(0:11.29)	(0:11.92)			
6	8	EUPHRATES DREAM	6	69.1	0:10.69	1:10.31 [6]	0:56.55 [4]	0:45.86 [5]	0:34.66 [5]	0:23.45 [3]	0:12.07 [5]	4.2L	0:34.66	+1
		Adin Thompson		1000m	1000m	(0:13.76)	(0:10.69)	(0:11.20)	(0:11.21)	(0:11.38)	(0:12.07)			
7	13	PROCYON MISS	2	68.4	0:10.77	1:10.60 [7]	0:57.19 [1]	0:46.42 [1]	0:35.23 [1]	0:23.93 [2]	0:12.42 [2]	5.7L	0:35.23	-2
		Sean Cormack		1000m	1000m	(0:13.41)	(0:10.77)	(0:11.19)	(0:11.30)	(0:11.51)	(0:12.42)			
8	18	PRESS LIGHTLY	12	69.5	0:10.60	1:11.38 [8]	0:57.61 [5]	0:47.01 [3]	0:35.76 [4]	0:24.36 [6]	0:12.52 [8]	10.2L	0:35.76	+8
		Shania Willis		1000m	1000m	(0:13.77)	(0:10.60)	(0:11.25)	(0:11.40)	(0:11.84)	(0:12.52)			
9	17	DUSTYIAM	9	67.0	0:10.84	1:12.06 [9]	0:57.80 [10]	0:46.96 [10]	0:35.87 [10]	0:24.52 [10]	0:12.57 [9]	14.2L	0:35.87	+0
		Noriyuki Masuda		1000m	1000m	(0:14.26)	(0:10.84)	(0:11.09)	(0:11.35)	(0:11.95)	(0:12.57)			
10	7	BREMERS	7	68.1	0:10.90	1:14.08 [10]	1:00.28 [6]	0:49.38 [8]	0:38.16 [8]	0:26.74 [9]	0:14.51 [10]	26L	0:38.16	+4
		Scott Galloway		1000m	1000m	(0:13.80)	(0:10.90)	(0:11.22)	(0:11.42)	(0:12.23)	(0:14.51)			

Scratched: Gidget (#11), Spirit Of Mac (#5), Bold Julius (#6), Granny's Reward (#9), Dusky Dancer (#16), My Dog Diesel (#1), Double Scoop (#12), Veloce Meteor (#15)

Report Created: Sat 27 July 2024 16:26 GMT+10 (Note: Timing is based on position data)

[] Ranking at each section and finish .:-..- No data available at this section

NA No data available

SCN Saddle cloth number
DNF Did not finish
DNT Did not track



Page 1/11



Horse/Jockey Name	Living Free
Final Rank	1
Fastest Section Time (Section)	0:10.78 (1000m)
Top Speed [km/h] (Section)	69.0 (1000m)
Race State	Finished

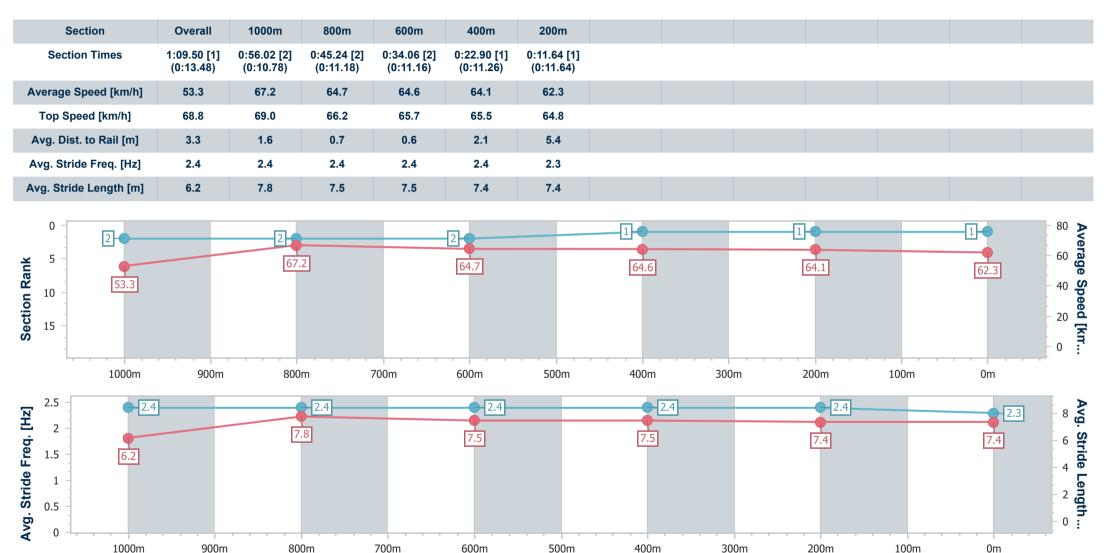


Race 6: INGHAMS FOODSERVICE - THE CHICKEN NUGGET BENCHMARK 62 Handicap - 1200m



27 July 2024 - 15:59

Track Rating: Synthetic, Weather: Fine, Rail Position: True



Report Created: Sat 27 July 2024 16:26 GMT+10

[] Ranking at each section and finish

-:--.- No data available at this section

NA No data available





Horse/Jockey Name	Neoclassicism
Final Rank	2
Fastest Section Time (Section)	0:10.61 (1000m)
Top Speed [km/h] (Section)	69.5 (1000m)
Race State	Finished

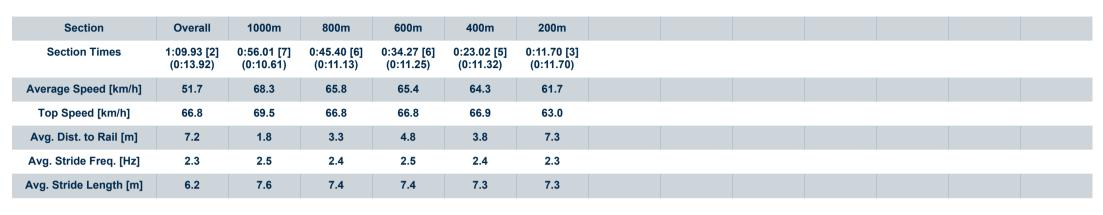


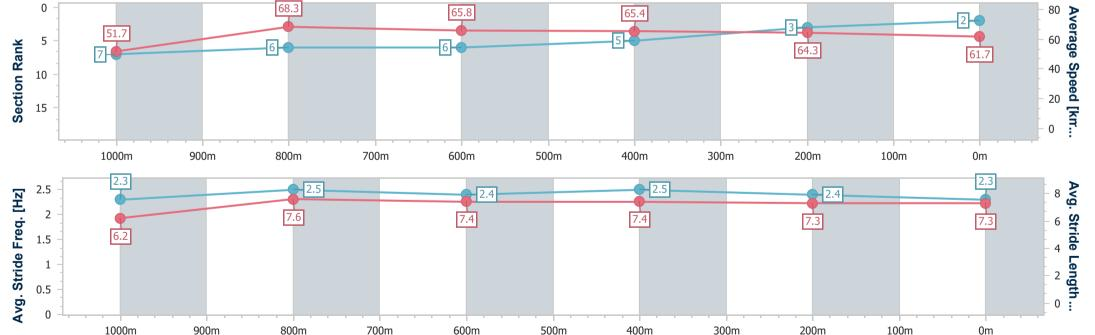
Race 6: INGHAMS FOODSERVICE - THE CHICKEN NUGGET BENCHMARK 62 Handicap - 1200m



27 July 2024 - 15:59

Track Rating: Synthetic, Weather: Fine, Rail Position: True





Report Created: Sat 27 July 2024 16:26 GMT+10

[] Ranking at each section and finish

:--.-- No data available at this section

NA No data available



Page 3/11



Horse/Jockey Name	Private Tender
Final Rank	3
Fastest Section Time (Section)	0:10.81 (1000m)
Top Speed [km/h] (Section)	67.5 (1000m)
Race State	Finished

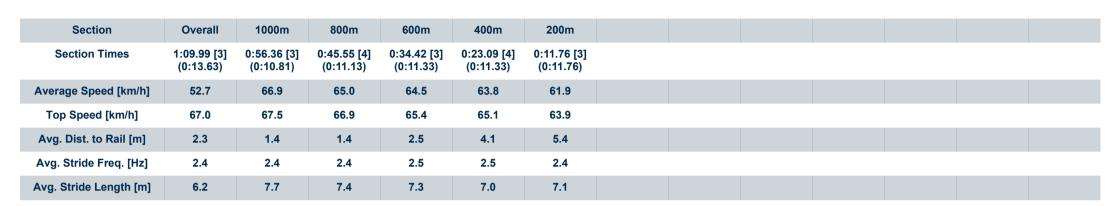


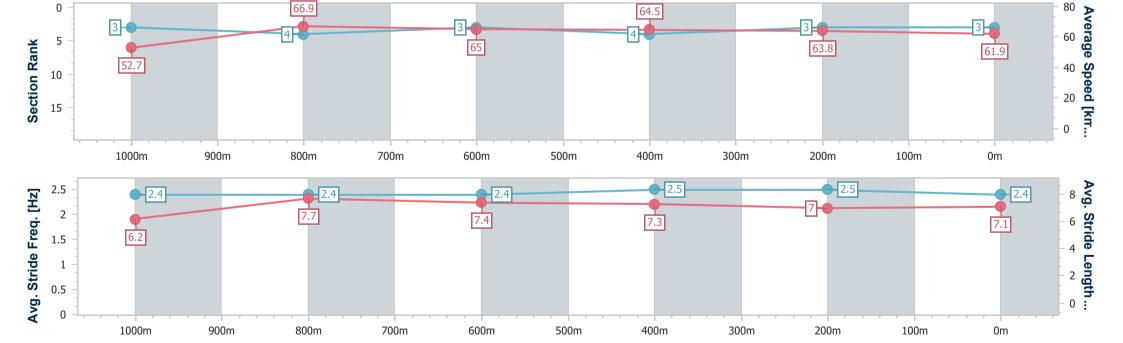
Race 6: INGHAMS FOODSERVICE - THE CHICKEN NUGGET BENCHMARK 62 Handicap - 1200m



27 July 2024 - 15:59

Track Rating: Synthetic, Weather: Fine, Rail Position: True





Report Created: Sat 27 July 2024 16:26 GMT+10

[] Ranking at each section and finish

-:--- No data available at this section

NA No data available



Page 4/11



Horse/Jockey Name	Script Writer
Final Rank	4
Fastest Section Time (Section)	0:10.76 (1000m)
Top Speed [km/h] (Section)	68.5 (1000m)
Race State	Finished



Race 6: INGHAMS FOODSERVICE - THE CHICKEN NUGGET BENCHMARK 62 Handicap - 1200m



27 July 2024 - 15:59

Track Rating: Synthetic, Weather: Fine, Rail Position: True



500m

400m

300m

200m

Report Created: Sat 27 July 2024 16:26 GMT+10

900m

800m

700m

600m

[] Ranking at each section and finish

No data available at this section

1000m

NA No data available

0



0m

100m



Horse/Jockey Name	Lucky Bean
Final Rank	5
Fastest Section Time (Section)	0:10.69 (1000m)
Top Speed [km/h] (Section)	68.4 (1000m)
Race State	Finished

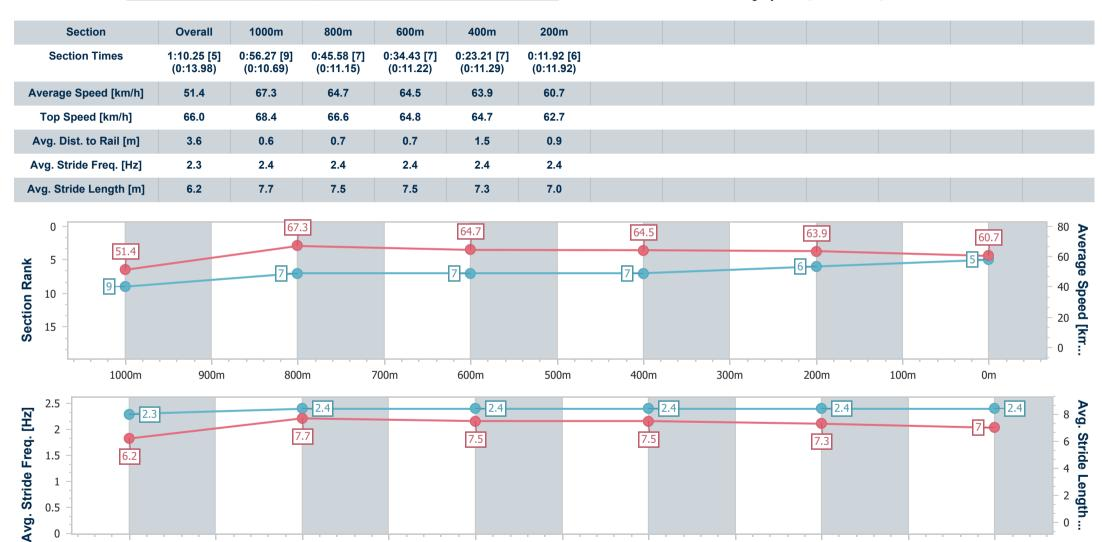


Race 6: INGHAMS FOODSERVICE - THE CHICKEN NUGGET BENCHMARK 62 Handicap - 1200m



27 July 2024 - 15:59

Track Rating: Synthetic, Weather: Fine, Rail Position: True



500m

400m

300m

200m

Report Created: Sat 27 July 2024 16:26 GMT+10

900m

800m

700m

600m

[] Ranking at each section and finish

-:--- No data available at this section

1000m

NA No data available



0m

Page 6/11

100m



Horse/Jockey Name	Euphrates Dream
Final Rank	6
Fastest Section Time (Section)	0:10.69 (1000m)
Top Speed [km/h] (Section)	69.1 (1000m)
Race State	Finished

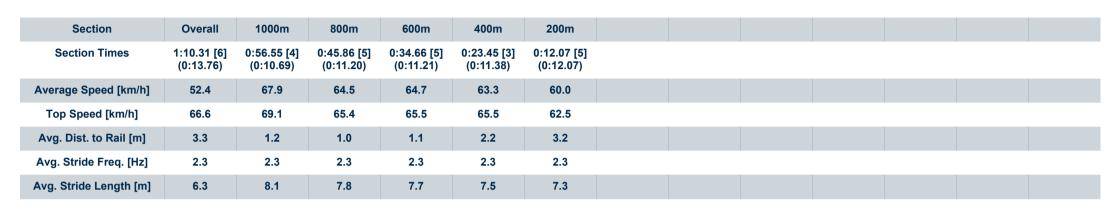


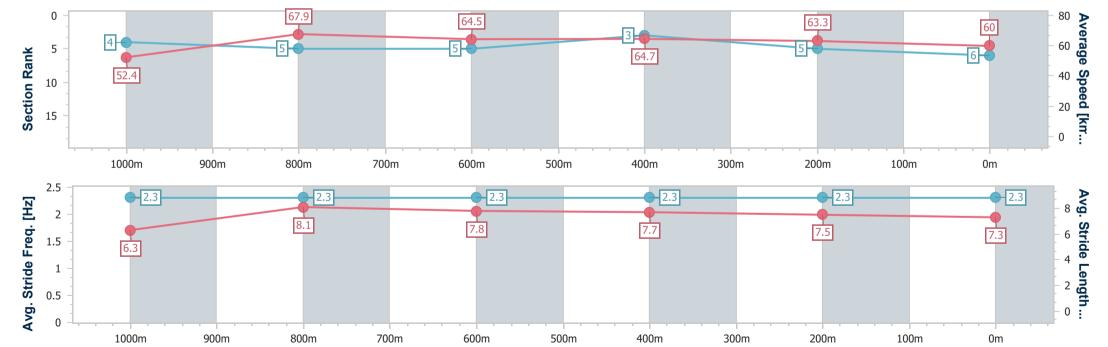
Race 6: INGHAMS FOODSERVICE - THE CHICKEN NUGGET BENCHMARK 62 Handicap - 1200m



27 July 2024 - 15:59

Track Rating: Synthetic, Weather: Fine, Rail Position: True





Report Created: Sat 27 July 2024 16:26 GMT+10

[] Ranking at each section and finish

-:--.- No data available at this section

NA No data available



Page 7/11



Horse/Jockey Name Procyon Miss Final Rank 7 Fastest Section Time (Section) 0:10.77 (1000m) Top Speed [km/h] (Section) 68.4 (1000m) Race State Finished



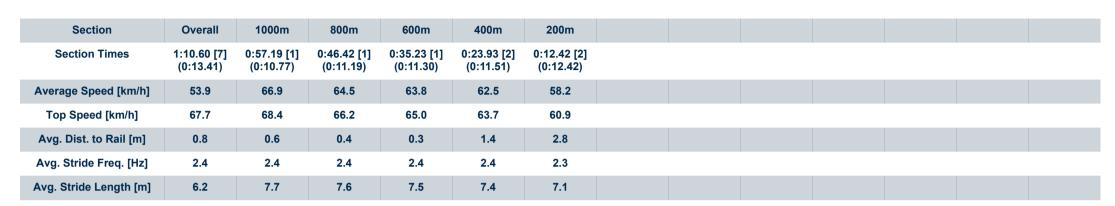
Aquis Park Gold Coast Poly QLD Professional

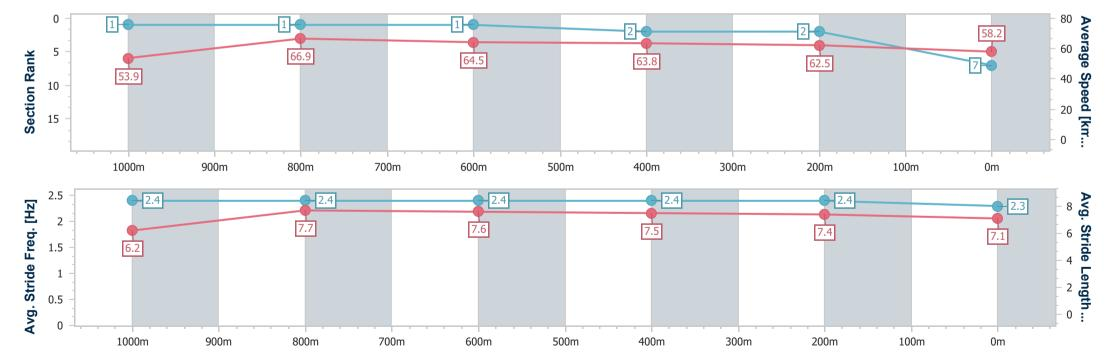
Race 6: INGHAMS FOODSERVICE - THE CHICKEN NUGGET BENCHMARK 62 Handicap - 1200m



27 July 2024 - 15:59

Track Rating: Synthetic, Weather: Fine, Rail Position: True





Report Created: Sat 27 July 2024 16:26 GMT+10

[] Ranking at each section and finish

-:--- No data available at this section

NA No data available



Page 8/11



Horse/Jockey Name	Press Lightly
Final Rank	8
Fastest Section Time (Section)	0:10.60 (1000m)
Top Speed [km/h] (Section)	69.5 (1000m)
Race State	Finished

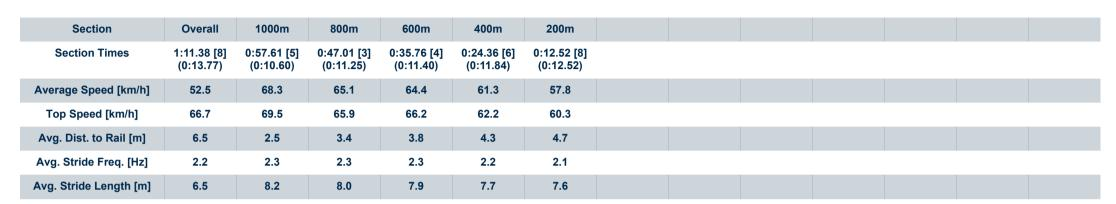


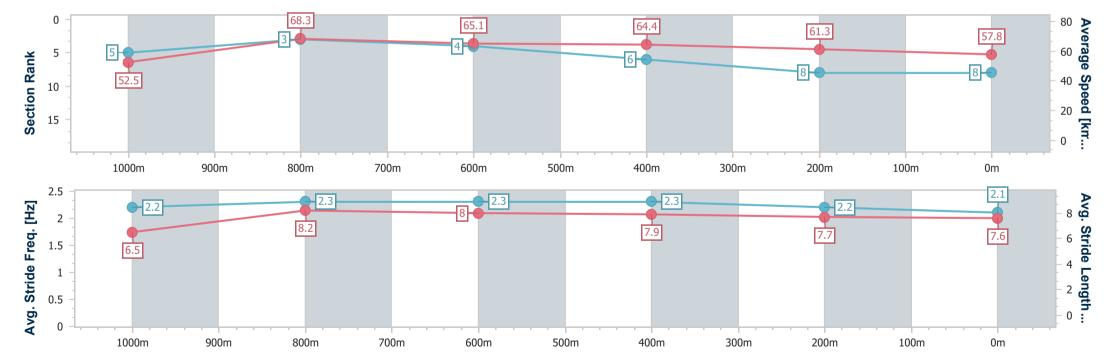
Race 6: INGHAMS FOODSERVICE - THE CHICKEN NUGGET BENCHMARK 62 Handicap - 1200m



27 July 2024 - 15:59

Track Rating: Synthetic, Weather: Fine, Rail Position: True





Report Created: Sat 27 July 2024 16:26 GMT+10

[] Ranking at each section and finish

-:--- No data available at this section

NA No data available



Page 9/11



Horse/Jockey Name	Dustyiam
Final Rank	9
Fastest Section Time (Section)	0:10.84 (1000m)
Top Speed [km/h] (Section)	67.0 (1000m)
Race State	Finished

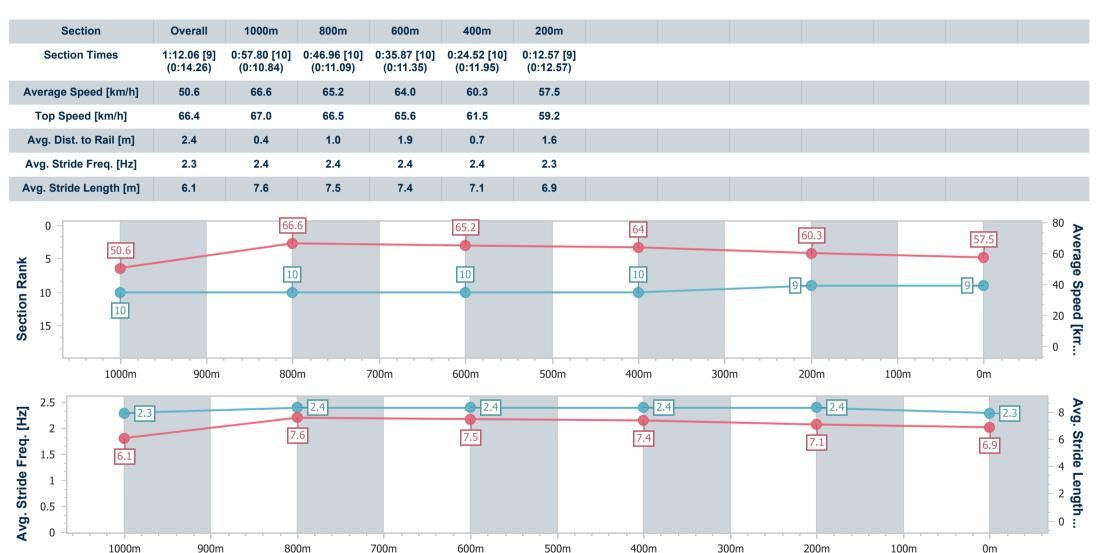


Race 6: INGHAMS FOODSERVICE - THE CHICKEN NUGGET BENCHMARK 62 Handicap - 1200m



27 July 2024 - 15:59

Track Rating: Synthetic, Weather: Fine, Rail Position: True



Report Created: Sat 27 July 2024 16:26 GMT+10

[] Ranking at each section and finish

-:--- No data available at this section

NA No data available



Page 10/11



Horse/Jockey Name	Bremers
Final Rank	10
Fastest Section Time (Section)	0:10.90 (1000m)
Top Speed [km/h] (Section)	68.1 (1000m)
Race State	Finished

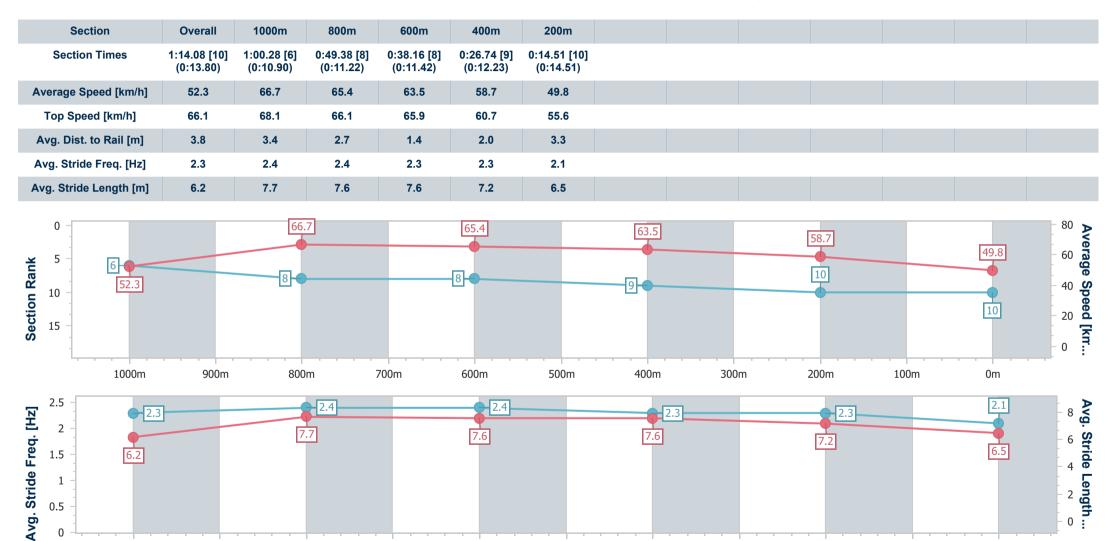


Race 6: INGHAMS FOODSERVICE - THE CHICKEN NUGGET BENCHMARK 62 Handicap - 1200m



27 July 2024 - 15:59

Track Rating: Synthetic, Weather: Fine, Rail Position: True



500m

400m

300m

200m

Report Created: Sat 27 July 2024 16:26 GMT+10

900m

800m

700m

600m

[] Ranking at each section and finish

No data available at this section

1000m

NA No data available

0



0m

100m



Aquis Park Gold Coast Poly QLD Professional Race 7: THE LUCAS MILLOTT MEMORIAL BENCHMARK 58 Handicap 1540m



27 July 2024 - 16:34

Track Rating: Synthetic, Weather: Fine, Rail Position: True

Section Field		5				Overall 1:31.70 (0:09.87)	1400m 1:21.83 (0:10.99)	1200m 1:10.84 (0:11.03)	1000m 0:59.81 (0:11.40)	800m 0:48.41 (0:11.70)	600m 0:36.71 (0:11.78)	400m 0:24.93 (0:12.17)	Last 600m 0:36.71	
Rank	TAE	B Horse/Jockey	Barrier	Top Speed [km/h]	Fastest Section									Distance Travelled [m]
1	8	GREGARIOUS	11	66.1	0:09.87	1:31.70 [1]	1:21.83 [1]	1:10.84 [1]	0:59.81 [1]	0:48.41 [1]	0:36.71 [1]	0:24.93 [1]	0:36.71	
		Adin Thompson		1400m	Overall	(0:09.87)	(0:10.99)	(0:11.03)	(0:11.40)	(0:11.70)	(0:11.78)	(0:12.17)		
2	1	GENETIC FREAK	13	67.1	0:10.14	1:32.12 [2]	1:21.98 [8]	1:10.78 [4]	0:59.53 [5]	0:48.06 [4]	0:36.50 [4]	0:24.80 [3]	0:36.50	+3
		Jace McMurray		1400m	Overall	(0:10.14)	(0:11.20)	(0:11.25)	(0:11.47)	(0:11.56)	(0:11.70)	(0:12.09)		
3	4	TUQIRI	3	65.5	0:10.07	1:32.13 [3]	1:22.06 [5]	1:10.75 [5]	0:59.56 [4]	0:48.04 [5]	0:36.29 [5]	0:24.39 [7]	0:36.29	-2
		Michael Cahill		1000m	Overall	(0:10.07)	(0:11.31)	(0:11.19)	(0:11.52)	(0:11.75)	(0:11.90)	(0:12.02)		
4	9	MISS SHU	18	67.6	0:10.00	1:32.14 [4]	1:22.14 [3]	1:11.00 [2]	1:00.03 [2]	0:48.63 [2]	0:36.86 [2]	0:25.03 [2]	0:36.86	+4
		Sean Cormack		1400m	Overall	(0:10.00)	(0:11.14)	(0:10.97)	(0:11.40)	(0:11.77)	(0:11.83)	(0:12.26)		
5	2	WATERMELON	14	67.2	0:10.70	1:32.44 [5]	1:21.74 [11]	1:10.34 [9]	0:59.37 [8]	0:48.02 [7]	0:36.42 [7]	0:24.81 [5]	0:36.42	+5
		Paul Hammersley		1200m	Overall	(0:10.70)	(0:11.40)	(0:10.97)	(0:11.35)	(0:11.60)	(0:11.61)	(0:12.13)		
6	10	KASEAR	6	65.0	0:10.13	1:32.55 [6]	1:22.42 [7]	1:10.55 [8]	0:59.27 [9]	0:47.85 [9]	0:36.24 [9]	0:24.42 [10]	0:36.24	+3
		Shania Willis		1200m	Overall	(0:10.13)	(0:11.87)	(0:11.28)	(0:11.42)	(0:11.61)	(0:11.82)	(0:11.97)		
7	7	COME ON EILEEN	19	65.9	0:10.93	1:32.64 [7]	1:21.71 [12]	1:09.98 [12]	0:58.86 [12]	0:47.52 [12]	0:35.92 [12]	0:24.25 [12]	0:35.92	+4
		Noriyuki Masuda		1200m	Overall	(0:10.93)	(0:11.73)	(0:11.12)	(0:11.34)	(0:11.60)	(0:11.67)	(0:11.99)		
8	5	BELLE'S BOY	17	66.2	0:09.96	1:32.71 [8]	1:22.75 [2]	1:11.49 [3]	1:00.27 [3]	0:48.82 [3]	0:37.25 [3]	0:25.34 [4]	0:37.25	-2
		Amy Graham		1400m	Overall	(0:09.96)	(0:11.26)	(0:11.22)	(0:11.45)	(0:11.57)	(0:11.91)	(0:12.33)		
9	3	BAUHAUS	16	66.1	0:10.07	1:32.92 [9]	1:22.85 [4]	1:11.47 [6]	1:00.22 [6]	0:48.75 [6]	0:37.06 [6]	0:25.20 [6]	0:37.06	+8
		Scott Galloway		1400m	Overall	(0:10.07)	(0:11.38)	(0:11.25)	(0:11.47)	(0:11.69)	(0:11.86)	(0:12.32)		
10	11	DANCE BABE	7	65.7	0:10.48	1:33.02 [10]	1:22.54 [9]	1:10.80 [10]	0:59.54 [10]	0:48.10 [10]	0:36.63 [10]	0:25.02 [8]	0:36.63	+5
		Casey Waddell		1400m	Overall	(0:10.48)	(0:11.74)	(0:11.26)	(0:11.44)	(0:11.47)	(0:11.61)	(0:12.15)		

Scratched: Real Mint (#15), Pauli (#16), Midnight Boom (#17), Avoid The Misstres (#12), Pride Of Passion (#19), Outwitted (#6), Matsuyama (#18)

Report Created: Sat 27 July 2024 16:55 GMT+10 (Note: Timing is based on position data)

[] Ranking at each section and finish .:-..- No data available at this section

NA No data available

SCN Saddle cloth number
DNF Did not finish
DNT Did not track





Aquis Park Gold Coast Poly QLD Professional 7: THE LUCAS MILL OTT MEMORIAL BENCHMARK 58 Handica

Race 7: THE LUCAS MILLOTT MEMORIAL BENCHMARK 58 Handicap - 1540m



27 July 2024 - 16:34

Track Rating: Synthetic, Weather: Fine, Rail Position: True

Section Field		s				Overall 1:31.70 (0:09.87)	1400m 1:21.83 (0:10.99)	1200m 1:10.84 (0:11.03)	1000m 0:59.81 (0:11.40)	800m 0:48.41 (0:11.70)	600m 0:36.71 (0:11.78)	400m 0:24.93 (0:12.17)	Last 600m 0:36.71	
Rank	TAE	3 Horse/Jockey	Barrier	Top Speed [km/h]	Fastest Section									Distance Travelled [m]
11	14	LYNDALL	4	64.8	0:10.66	1:33.39 [11]	1:22.73 [10]	1:11.12 [11]	0:59.86 [11]	0:48.35 [11]	0:36.81 [11]	0:25.15 [11]	0:36.81	-8
		Micheal Hellyer		1200m	Overall	(0:10.66)	(0:11.61)	(0:11.26)	(0:11.51)	(0:11.54)	(0:11.66)	(0:12.17)		
12	13	JUMEIRAH TRIANGLE	5	64.9	0:10.13	1:33.46 [12]	1:23.33 [6]	1:11.80 [7]	1:00.47 [7]	0:48.98 [8]	0:37.34 [8]	0:25.42 [9]	0:37.34	-3
		Chris Meehan		1200m	Overall	(0:10.13)	(0:11.53)	(0:11.33)	(0:11.49)	(0:11.64)	(0:11.92)	(0:12.34)		

Scratched: Real Mint (#15), Pauli (#16), Midnight Boom (#17), Avoid The Misstres (#12), Pride Of Passion (#19), Outwitted (#6), Matsuyama (#18)

Report Created: Sat 27 July 2024 16:55 GMT+10

Ranking at each section and finish No data available at this section

No data available

[]

NA

SCN Saddle cloth number
DNF Did not finish
DNT Did not track

(Note: Timing is based on position data)





Aquis Park Gold Coast Poly QLD Professional Race 7: THE LUCAS MILLOTT MEMORIAL BENCHMARK 58 Handicap 1540m



27 July 2024 - 16:34

Track Rating: Synthetic, Weather: Fine, Rail Position: True

 Section
 200m
 Last 600m

 Field Times
 0:12.76 (0:12.76)
 0:36.71

						(0:12.76)			
Rank	TAB	Horse/Jockey	Barrier	Top Speed [km/h]	Fastest Section		Margin		Distance Travelled [m]
1	8	GREGARIOUS	11	66.1	0:09.87	0:12.76 [1]	1:31.70	0:36.71	
		Adin Thompson		1400m	Overall	(0:12.76)			
2	1	GENETIC FREAK	13	67.1	0:10.14	0:12.71 [3]	2.3L	0:36.50	+3
		Jace McMurray		1400m	Overall	(0:12.71)			
3	4	TUQIRI	3	65.5	0:10.07	0:12.37 [6]	2.4L	0:36.29	-2
		Michael Cahill		1000m	Overall	(0:12.37)			
4	9	MISS SHU	18	67.6	0:10.00	0:12.77 [2]	2.5L	0:36.86	+4
		Sean Cormack		1400m	Overall	(0:12.77)			
5	2	WATERMELON	14	67.2	0:10.70	0:12.68 [5]	4L	0:36.42	+5
		Paul Hammersley		1200m	Overall	(0:12.68)			
6	10	KASEAR	6	65.0	0:10.13	0:12.45 [8]	4.5L	0:36.24	+3
		Shania Willis		1200m	Overall	(0:12.45)			
7	7	COME ON EILEEN	19	65.9	0:10.93	0:12.26 [11]	5L	0:35.92	+4
		Noriyuki Masuda		1200m	Overall	(0:12.26)			
8	5	BELLE'S BOY	17	66.2	0:09.96	0:13.01 [4]	5.3L	0:37.25	-2
		Amy Graham		1400m	Overall	(0:13.01)			
9	3	BAUHAUS	16	66.1	0:10.07	0:12.88 [7]	6.6L	0:37.06	+8
		Scott Galloway		1400m	Overall	(0:12.88)			
10	11	DANCE BABE	7	65.7	0:10.48	0:12.87 [9]	7.1L	0:36.63	+5
		Casey Waddell		1400m	Overall	(0:12.87)			

Scratched: Real Mint (#15), Pauli (#16), Midnight Boom (#17), Avoid The Misstres (#12), Pride Of Passion (#19), Outwitted (#6), Matsuyama (#18)

Report Created: Sat 27 July 2024 16:55 GMT+10 (Note: Timing is based on position data)

[] Ranking at each section and finish .:-..- No data available at this section

NA No data available

SCN Saddle cloth number
DNF Did not finish
DNT Did not track



Page 3/16



Race 7: THE LUCAS MILLOTT MEMORIAL BENCHMARK 58 Handicap - 1540m



27 July 2024 - 16:34

Track Rating: Synthetic, Weather: Fine, Rail Position: True

 Section
 200m
 Last 600m

 Field Times
 0:12.76 (0:12.76)
 0:36.71

Rank	TAB	Horse/Jockey	Barrier	Top Speed [km/h]	Fastest Section		Margin		Distance Travelled [m]
11	14	LYNDALL	4	64.8	0:10.66	0:12.98 [12]	9.1L	0:36.81	-8
		Micheal Hellyer		1200m	Overall	(0:12.98)			
12	13	JUMEIRAH TRIANGLE	5	64.9	0:10.13	0:13.08 [10]	9.4L	0:37.34	-3
		Chris Meehan		1200m	Overall	(0:13.08)			

Scratched: Real Mint (#15), Pauli (#16), Midnight Boom (#17), Avoid The Misstres (#12), Pride Of Passion (#19), Outwitted (#6), Matsuyama (#18)

Report Created: Sat 27 July 2024 16:55 GMT+10 (Note: Timing is based on position data)

Ranking at each section and finish

No data available at this section

No data available

[]

NA

SCN Saddle cloth number
DNF Did not finish
DNT Did not track





Horse/Jockey Name	Gregarious
Final Rank	1
Fastest Section Time (Section)	0:09.87 (Overall)
Top Speed [km/h] (Section)	66.1 (1400m)
Race State	Finished

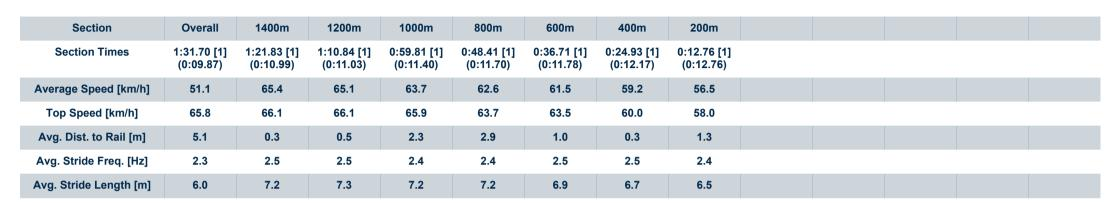


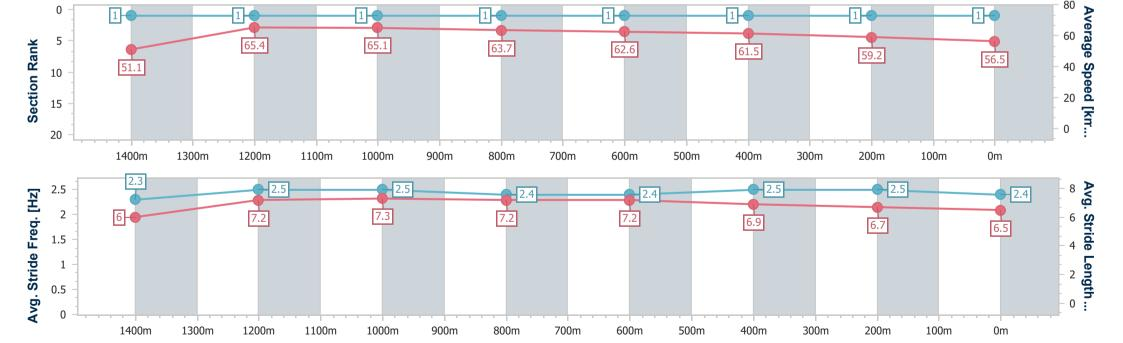
Race 7: THE LUCAS MILLOTT MEMORIAL BENCHMARK 58 Handicap - 1540m



27 July 2024 - 16:34

Track Rating: Synthetic, Weather: Fine, Rail Position: True





Report Created: Sat 27 July 2024 16:55 GMT+10

[] Ranking at each section and finish

-:--- No data available at this section

NA No data available



Page 5/16



Horse/Jockey Name	Genetic Freak
Final Rank	2
Fastest Section Time (Section)	0:10.14 (Overall)
Top Speed [km/h] (Section)	67.1 (1400m)
Race State	Finished

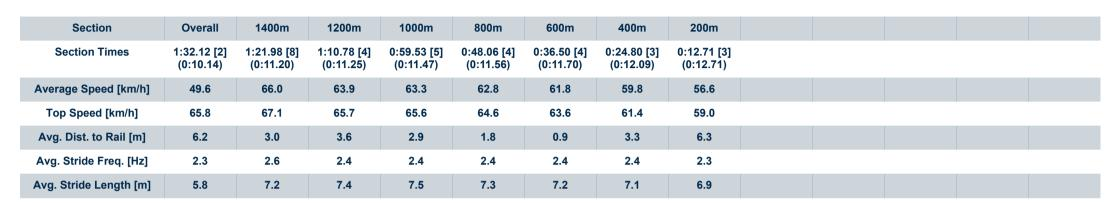


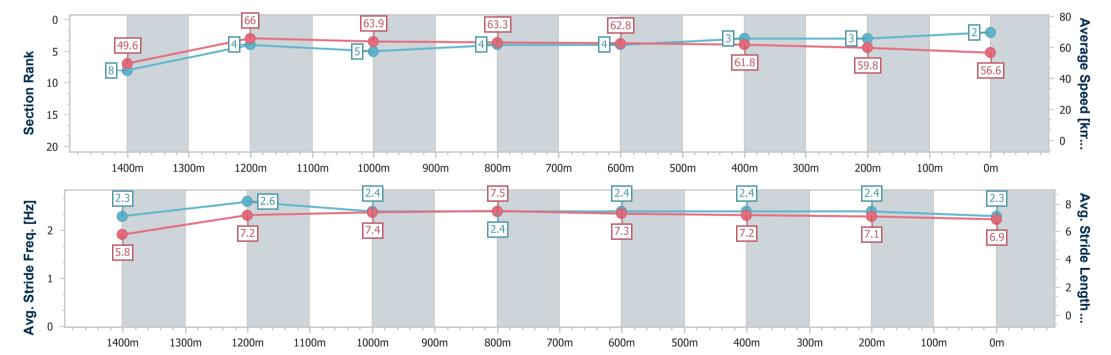
Race 7: THE LUCAS MILLOTT MEMORIAL BENCHMARK 58 Handicap - 1540m



27 July 2024 - 16:34

Track Rating: Synthetic, Weather: Fine, Rail Position: True





Report Created: Sat 27 July 2024 16:55 GMT+10

[] Ranking at each section and finish

-:--- No data available at this section

NA No data available



Page 6/16



Horse/Jockey Name Tuqiri Final Rank 3 Fastest Section Time (Section) Top Speed [km/h] (Section) Race State Tuqiri 65.5 (10.07 (Overall) Finished



Aquis Park Gold Coast Poly QLD Professional

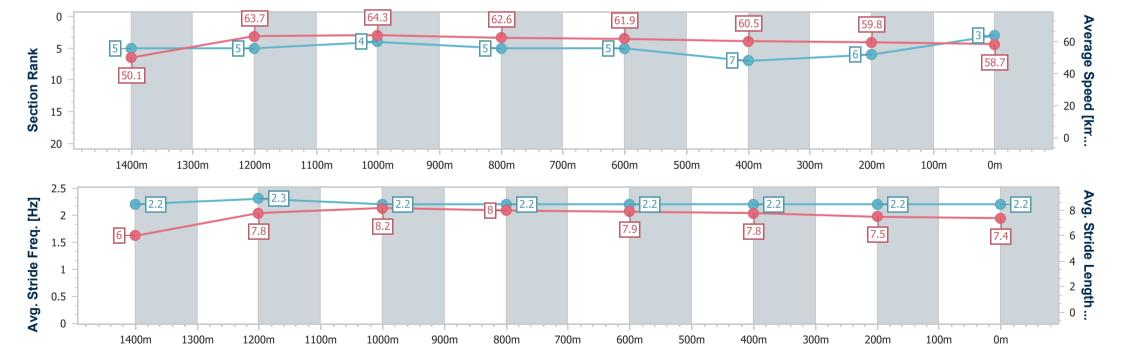
Race 7: THE LUCAS MILLOTT MEMORIAL BENCHMARK 58 Handicap - 1540m



27 July 2024 - 16:34

Track Rating: Synthetic, Weather: Fine, Rail Position: True

Section	Overall	1400m	1200m	1000m	800m	600m	400m	200m			
Section Times	1:32.13 [3] (0:10.07)	1:22.06 [5] (0:11.31)	1:10.75 [5] (0:11.19)	0:59.56 [4] (0:11.52)	0:48.04 [5] (0:11.75)	0:36.29 [5] (0:11.90)	0:24.39 [7] (0:12.02)	0:12.37 [6] (0:12.37)			
Average Speed [km/h]	50.1	63.7	64.3	62.6	61.9	60.5	59.8	58.7			
Top Speed [km/h]	64.4	64.8	65.1	65.5	63.0	62.1	60.4	60.4			
Avg. Dist. to Rail [m]	1.9	0.3	0.4	1.0	1.2	0.5	1.3	2.1			
Avg. Stride Freq. [Hz]	2.2	2.3	2.2	2.2	2.2	2.2	2.2	2.2			
Avg. Stride Length [m]	6.0	7.8	8.2	8.0	7.9	7.8	7.5	7.4			



Report Created: Sat 27 July 2024 16:55 GMT+10

[] Ranking at each section and finish

-:--- No data available at this section

NA No data available



Page 7/16



Horse/Jockey Name	Miss Shu
Final Rank	4
Fastest Section Time (Section)	0:10.00 (Overall)
Top Speed [km/h] (Section)	67.6 (1400m)
Race State	Finished

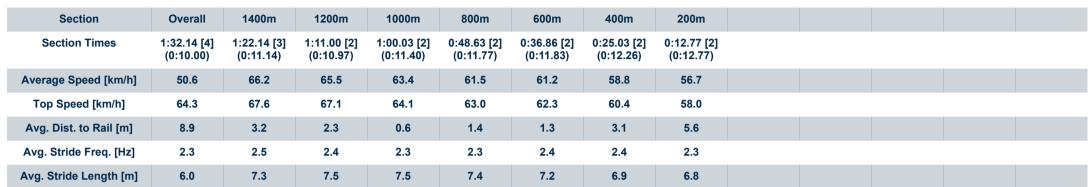


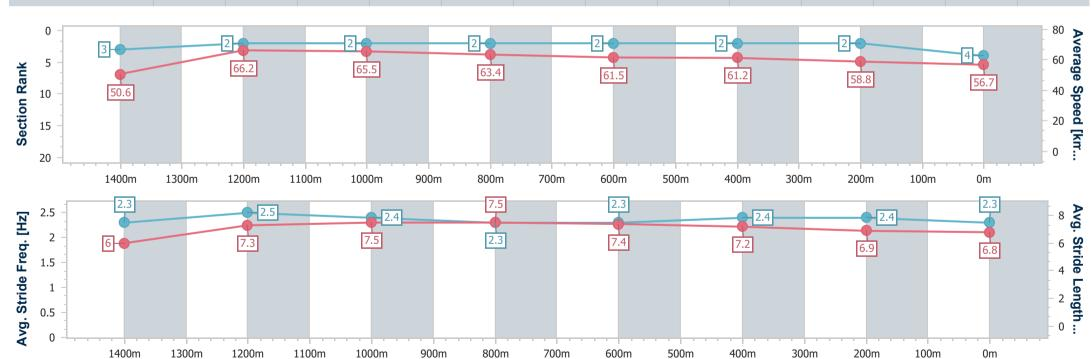
Race 7: THE LUCAS MILLOTT MEMORIAL BENCHMARK 58 Handicap - 1540m



27 July 2024 - 16:34

Track Rating: Synthetic, Weather: Fine, Rail Position: True





Report Created: Sat 27 July 2024 16:55 GMT+10

[] Ranking at each section and finish

-:--- No data available at this section

NA

No data available at this sec No data available



Page 8/16



Horse/Jockey Name	Watermelon
Final Rank	5
Fastest Section Time (Section)	0:10.70 (Overall)
Top Speed [km/h] (Section)	67.2 (1200m)
Race State	Finished



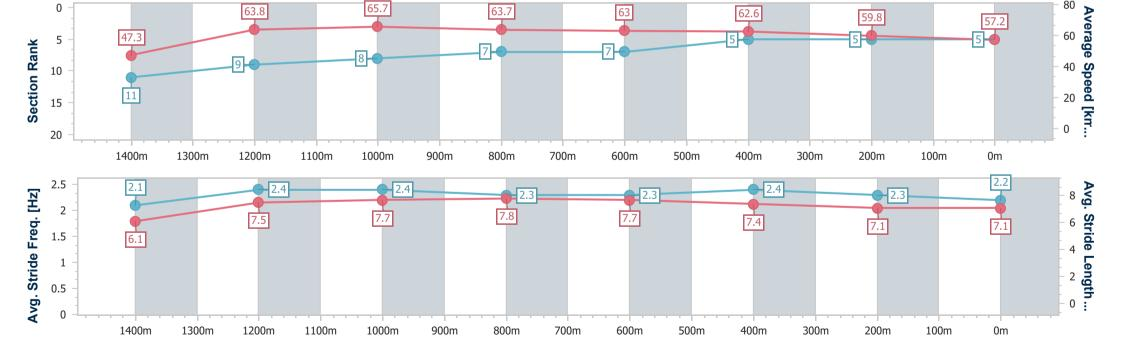
Race 7: THE LUCAS MILLOTT MEMORIAL BENCHMARK 58 Handicap - 1540m



27 July 2024 - 16:34

Track Rating: Synthetic, Weather: Fine, Rail Position: True

Section	Overall	1400m	1200m	1000m	800m	600m	400m	200m	
Section Times	1:32.44 [5] (0:10.70)	1:21.74 [11] (0:11.40)	1:10.34 [9] (0:10.97)	0:59.37 [8] (0:11.35)	0:48.02 [7] (0:11.60)	0:36.42 [7] (0:11.61)	0:24.81 [5] (0:12.13)	0:12.68 [5] (0:12.68)	
Average Speed [km/h]	47.3	63.8	65.7	63.7	63.0	62.6	59.8	57.2	
Top Speed [km/h]	61.4	67.0	67.2	64.6	64.2	64.6	61.9	58.6	
Avg. Dist. to Rail [m]	6.3	1.5	3.4	2.5	2.2	2.5	4.3	6.8	
Avg. Stride Freq. [Hz]	2.1	2.4	2.4	2.3	2.3	2.4	2.3	2.2	
Avg. Stride Length [m]	6.1	7.5	7.7	7.8	7.7	7.4	7.1	7.1	



Report Created: Sat 27 July 2024 16:55 GMT+10

[] Ranking at each section and finish

-:--- No data available at this section

NA No data available



Page 9/16



Horse/Jockey Name	Kasear						
Final Rank	6						
Fastest Section Time (Section)	0:10.13 (Overall)						
Top Speed [km/h] (Section)	65.0 (1200m)						
Race State	Finished						



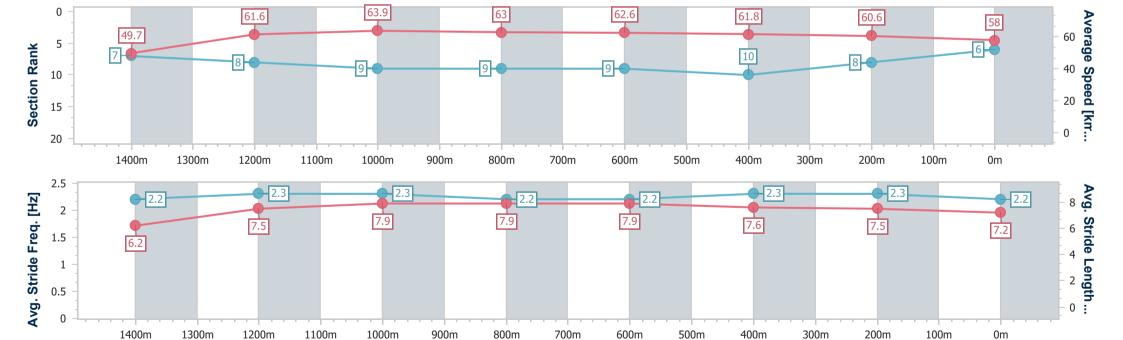
Race 7: THE LUCAS MILLOTT MEMORIAL BENCHMARK 58 Handicap - 1540m



27 July 2024 - 16:34

Track Rating: Synthetic, Weather: Fine, Rail Position: True

Section	Overall	1400m	1200m	1000m	800m	600m	400m	200m	
Section Times	1:32.55 [6] (0:10.13)	1:22.42 [7] (0:11.87)	1:10.55 [8] (0:11.28)	0:59.27 [9] (0:11.42)	0:47.85 [9] (0:11.61)	0:36.24 [9] (0:11.82)	0:24.42 [10] (0:11.97)	0:12.45 [8] (0:12.45)	
Average Speed [km/h]	49.7	61.6	63.9	63.0	62.6	61.8	60.6	58.0	
Top Speed [km/h]	63.4	64.0	65.0	63.7	63.5	63.6	61.6	59.7	
Avg. Dist. to Rail [m]	4.2	1.7	2.2	0.6	1.6	3.2	4.4	6.1	
Avg. Stride Freq. [Hz]	2.2	2.3	2.3	2.2	2.2	2.3	2.3	2.2	
Avg. Stride Length [m]	6.2	7.5	7.9	7.9	7.9	7.6	7.5	7.2	



Report Created: Sat 27 July 2024 16:55 GMT+10

[] Ranking at each section and finish

-:--- No data available at this section

NA No data available



Page 10/16



Horse/Jockey Name Come On Eileen 7 Fastest Section Time (Section) Cop Speed [km/h] (Section) Cop State Come On Eileen 65.9 (10.93 (Overall) 65.9 (1200m) Finished



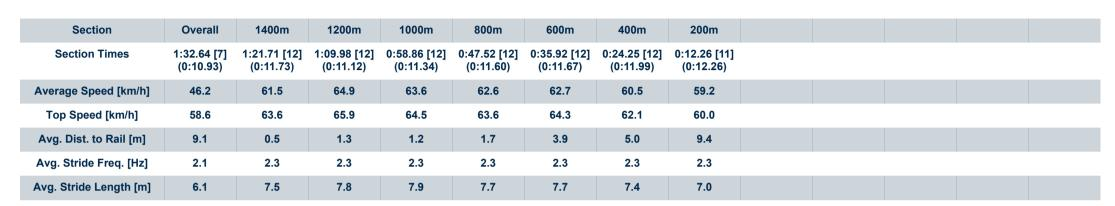
Aquis Park Gold Coast Poly QLD Professional

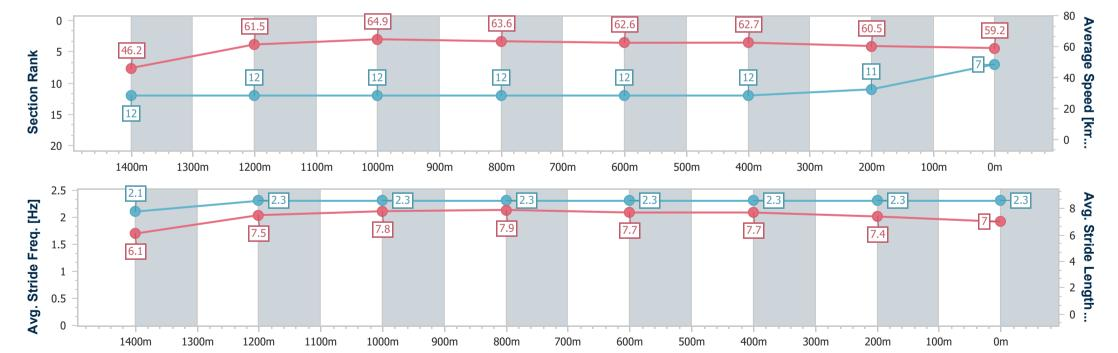
Race 7: THE LUCAS MILLOTT MEMORIAL BENCHMARK 58 Handicap - 1540m



27 July 2024 - 16:34

Track Rating: Synthetic, Weather: Fine, Rail Position: True





Report Created: Sat 27 July 2024 16:55 GMT+10

[] Ranking at each section and finish

-:--- No data available at this section

NA No data available



Page 11/16



Horse/Jockey Name	Belle's Boy
Final Rank	8
Fastest Section Time (Section)	0:09.96 (Overall)
Top Speed [km/h] (Section)	66.2 (1400m)
Race State	Finished



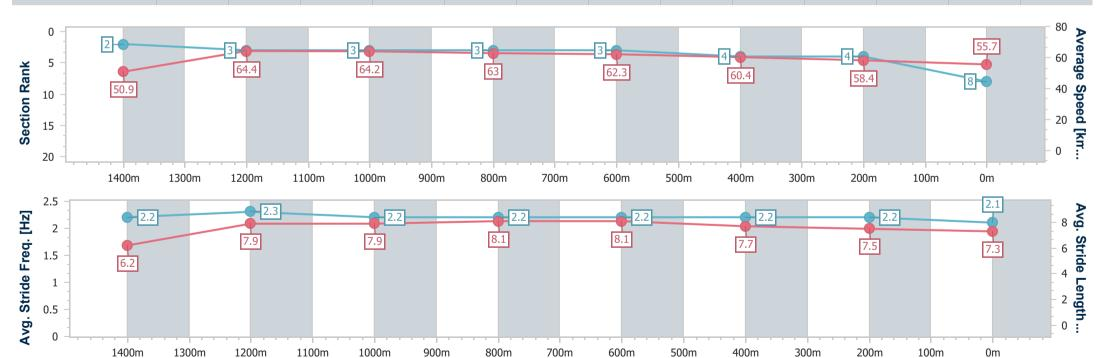
Race 7: THE LUCAS MILLOTT MEMORIAL BENCHMARK 58 Handicap - 1540m



27 July 2024 - 16:34

Track Rating: Synthetic, Weather: Fine, Rail Position: True

Section	Overall	1400m	1200m	1000m	800m	600m	400m	200m			
Section Times	1:32.71 [8] (0:09.96)	1:22.75 [2] (0:11.26)	1:11.49 [3] (0:11.22)	1:00.27 [3] (0:11.45)	0:48.82 [3] (0:11.57)	0:37.25 [3] (0:11.91)	0:25.34 [4] (0:12.33)	0:13.01 [4] (0:13.01)			
Average Speed [km/h]	50.9	64.4	64.2	63.0	62.3	60.4	58.4	55.7			
Top Speed [km/h]	66.0	66.2	65.4	64.8	63.5	62.3	59.5	57.2			
Avg. Dist. to Rail [m]	8.7	1.1	2.0	1.3	0.3	0.3	0.4	0.6			
Avg. Stride Freq. [Hz]	2.2	2.3	2.2	2.2	2.2	2.2	2.2	2.1			
Avg. Stride Length [m]	6.2	7.9	7.9	8.1	8.1	7.7	7.5	7.3			



Report Created: Sat 27 July 2024 16:55 GMT+10

[] Ranking at each section and finish

-:--- No data available at this section

NA No data available



Page 12/16



Horse/Jockey Name	Bauhaus
Final Rank	9
Fastest Section Time (Section)	0:10.07 (Overall)
Top Speed [km/h] (Section)	66.1 (1400m)
Race State	Finished



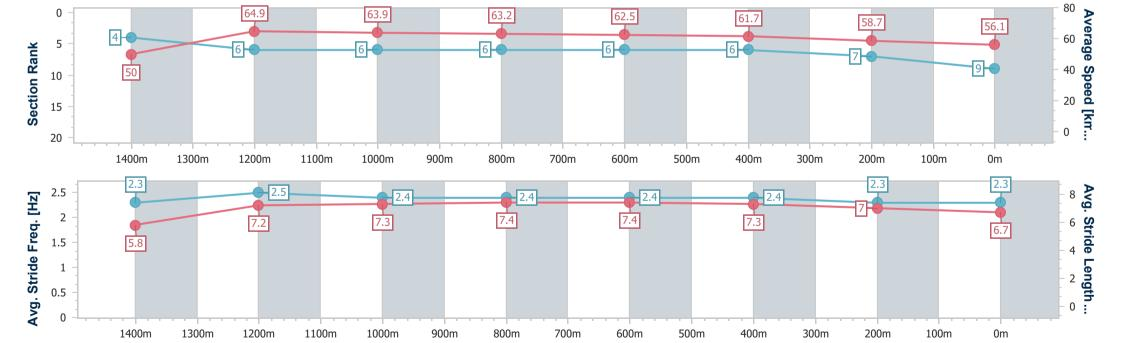
Race 7: THE LUCAS MILLOTT MEMORIAL BENCHMARK 58 Handicap - 1540m



27 July 2024 - 16:34

Track Rating: Synthetic, Weather: Fine, Rail Position: True

Section	Overall	1400m	1200m	1000m	800m	600m	400m	200m	
Section Times	1:32.92 [9] (0:10.07)	1:22.85 [4] (0:11.38)	1:11.47 [6] (0:11.25)	1:00.22 [6] (0:11.47)	0:48.75 [6] (0:11.69)	0:37.06 [6] (0:11.86)	0:25.20 [6] (0:12.32)	0:12.88 [7] (0:12.88)	
Average Speed [km/h]	50.0	64.9	63.9	63.2	62.5	61.7	58.7	56.1	
Top Speed [km/h]	64.3	66.1	65.7	65.3	63.6	64.7	60.3	58.8	
Avg. Dist. to Rail [m]	7.8	3.1	3.6	2.4	2.2	3.5	2.8	3.7	
Avg. Stride Freq. [Hz]	2.3	2.5	2.4	2.4	2.4	2.4	2.3	2.3	
Avg. Stride Length [m]	5.8	7.2	7.3	7.4	7.4	7.3	7.0	6.7	



Report Created: Sat 27 July 2024 16:55 GMT+10

[] Ranking at each section and finish

-:--- No data available at this section

NA No data available



Page 13/16



Horse/Jockey Name	Dance Babe
Final Rank	10
Fastest Section Time (Section)	0:10.48 (Overall)
Top Speed [km/h] (Section)	65.7 (1400m)
Race State	Finished

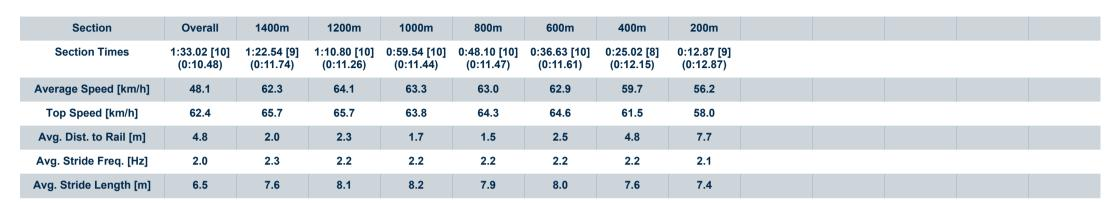


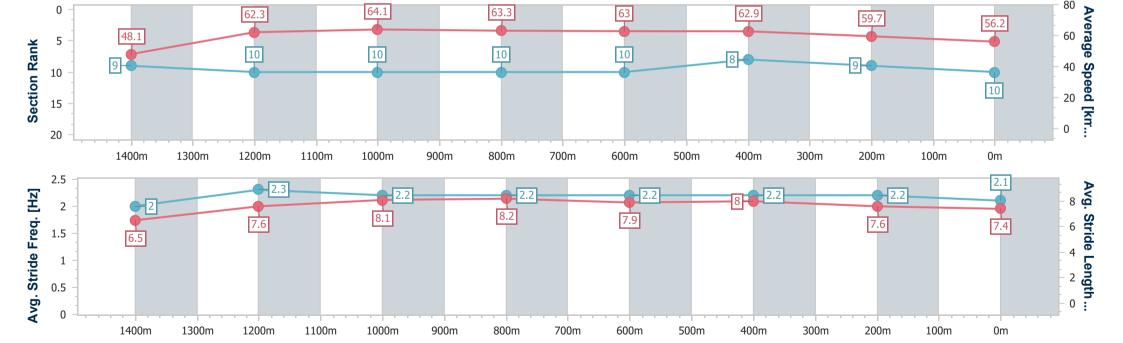
Race 7: THE LUCAS MILLOTT MEMORIAL BENCHMARK 58 Handicap - 1540m



27 July 2024 - 16:34

Track Rating: Synthetic, Weather: Fine, Rail Position: True





Report Created: Sat 27 July 2024 16:55 GMT+10

[] Ranking at each section and finish

-:--- No data available at this section

NA No data available



Page 14/16



Horse/Jockey Name Lyndall Final Rank 11 Fastest Section Time (Section) Top Speed [km/h] (Section) Race State Lyndall 61.66 (Overall) 64.8 (1200m) Finished



Aquis Park Gold Coast Poly QLD Professional

Race 7: THE LUCAS MILLOTT MEMORIAL BENCHMARK 58 Handicap - 1540m



27 July 2024 - 16:34

Track Rating: Synthetic, Weather: Fine, Rail Position: True

Section Section Times	Overall 1:33.39 [11] (0:10.66)	1400m 1:22.73 [10] (0:11.61)	1200m 1:11.12 [11] (0:11.26)	1000m 0:59.86 [11] (0:11.51)	800m 0:48.35 [11] (0:11.54)	600m 0:36.81 [11] (0:11.66)	400m 0:25.15 [11] (0:12.17)	200m 0:12.98 [12] (0:12.98)					
Average Speed [km/h]	47.4	62.1	63.9	62.5	62.2	61.3	59.1	55.7					
Top Speed [km/h]	61.6	64.2	64.8	63.2	63.3	62.5	60.5	58.9					
Avg. Dist. to Rail [m]	2.6	0.5	0.4	0.2	0.6	1.0	2.1	3.5					
Avg. Stride Freq. [Hz]	2.3	2.4	2.3	2.3	2.3	2.3	2.3	2.2					
Avg. Stride Length [m]	5.6	7.1	7.5	7.6	7.4	7.3	7.1	7.0					
0 - 47.4 10 - 10 15 - 20 - 1400m	1300m	62.1 11 1200m 1	100m 100		62.5 11 800m	700m	62.2 11 600m		61.3 11 400m 300	59.1 12 m 200m	100m	55.7 11	Average Speed [km
2.5 - 2.3 2 - 1.5 - 5.6 1 - 0.5 - 0		7.1		2.3		2.3	7.4		7.3	7.1		2.2	Avg. Stride Length

Report Created: Sat 27 July 2024 16:55 GMT+10

1300m

1200m

1100m

1000m

900m

800m

700m

600m

500m

400m

300m

200m

[] Ranking at each section and finish

-:--- No data available at this section

1400m

NA No data available



100m

0m

Page 15/16



Horse/Jockey Name	Jumeirah Triangle
Final Rank	12
Fastest Section Time (Section)	0:10.13 (Overall)
Top Speed [km/h] (Section)	64.9 (1200m)
Race State	Finished



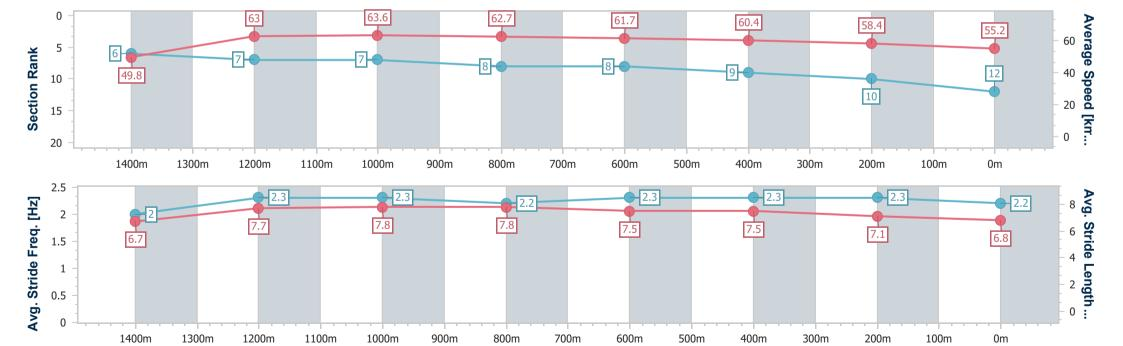
Race 7: THE LUCAS MILLOTT MEMORIAL BENCHMARK 58 Handicap - 1540m

ENCHMARK 58 AQUIS PARK

27 July 2024 - 16:34

Track Rating: Synthetic, Weather: Fine, Rail Position: True

Section	Overall	1400m	1200m	1000m	800m	600m	400m	200m			
Section Times	1:33.46 [12] (0:10.13)	1:23.33 [6] (0:11.53)	1:11.80 [7] (0:11.33)	1:00.47 [7] (0:11.49)	0:48.98 [8] (0:11.64)	0:37.34 [8] (0:11.92)	0:25.42 [9] (0:12.34)	0:13.08 [10] (0:13.08)			
Average Speed [km/h]	49.8	63.0	63.6	62.7	61.7	60.4	58.4	55.2			
Top Speed [km/h]	62.1	64.5	64.9	63.7	62.7	62.3	60.0	57.5			
Avg. Dist. to Rail [m]	3.7	1.1	0.3	0.3	0.2	0.4	0.9	1.3			
Avg. Stride Freq. [Hz]	2.0	2.3	2.3	2.2	2.3	2.3	2.3	2.2			
Avg. Stride Length [m]	6.7	7.7	7.8	7.8	7.5	7.5	7.1	6.8			



Report Created: Sat 27 July 2024 16:55 GMT+10

[] Ranking at each section and finish

-:--- No data available at this section

NA No data available



Page 16/16