



Track Rating: Soft 5, Weather: Fine, Rail Position: +4.5m Entire

| Section Field | | s | | | | Overall 1:10.28 (0:12.97) | 1000m 0:57.31 (0:11.12) | 800m 0:46.19 (0:11.84) | 600m 0:34.35 (0:11.17) | 400m 0:23.18 (0:11.25) | 200m 0:11.93 (0:11.93) | | Last 600m 0:34.35 | |
|---------------|----|---------------------|---------|---------------------|--------------------|---------------------------------|-------------------------------|------------------------------|------------------------------|------------------------------|------------------------------|---------|----------------------|---------------------------|
| Rank | TA | B Horse/Jockey | Barrier | Top Speed [km/h] | Fastest Section | | | | | | | Margin | | Distance Travelled [m] |
| 1 | 10 | RUN AWAY RENEE | 6 | 66.4 | 0:11.09 | 1:10.28 [1] | 0:57.30 [2] | 0:45.95 [4] | 0:34.12 [2] | 0:23.03 [2] | 0:11.93 [1] | 1:10.28 | 0:34.12 | |
| | | Justin Stanley | | Overall | 600m | (0:12.98) | (0:11.35) | (0:11.83) | (0:11.09) | (0:11.10) | (0:11.93) | | | |
| 2 | 9 | LITTLE PINKER | 2 | 66.4 | 0:11.08 | 1:10.71 [2] | 0:57.59 [3] | 0:46.41 [2] | 0:34.39 [3] | 0:23.31 [4] | 0:11.96 [4] | 2.56L | 0:34.39 | +0 |
| | | Georgina Cartwright | | 600m | 600m | (0:13.12) | (0:11.18) | (0:12.02) | (0:11.08) | (0:11.35) | (0:11.96) | | | |
| 3 | 5 | OFFANGO | 4 | 67.5 | 0:11.12 | 1:10.81 [3] | 0:57.84 [1] | 0:46.72 [1] | 0:34.88 [1] | 0:23.71 [1] | 0:12.39 [2] | 3.12L | 0:34.88 | -7 |
| | | Ryan Wiggins | | 1000m | 1000m | (0:12.97) | (0:11.12) | (0:11.84) | (0:11.17) | (0:11.32) | (0:12.39) | | | |
| 4 | 2 | SCRUB CHAIN | 8 | 66.0 | 0:11.11 | 1:10.96 [4] | 0:57.38 [8] | 0:46.10 [8] | 0:34.37 [7] | 0:23.10 [6] | 0:11.99 [5] | 4L | 0:34.37 | -4 |
| | | Jackson Murphy | | 400m | 400m | (0:13.58) | (0:11.28) | (0:11.73) | (0:11.27) | (0:11.11) | (0:11.99) | | | |
| 5 | 4 | FRASER'S RIDGE | 10 | 67.4 | 0:10.88 | 1:11.36 [5] | 0:57.80 [7] | 0:46.57 [7] | 0:34.85 [5] | 0:23.97 [3] | 0:12.66 [3] | 6.37L | 0:34.85 | -4 |
| | | Justin Huxtable | | 600m | 600m | (0:13.56) | (0:11.23) | (0:11.72) | (0:10.88) | (0:11.31) | (0:12.66) | | | |
| 6 | 11 | MY PEPPERJACK | 3 | 66.3 | 0:11.12 | 1:11.59 [6] | 0:58.08 [6] | 0:46.96 [6] | 0:35.02 [6] | 0:23.58 [7] | 0:12.19 [7] | 7.74L | 0:35.02 | -8 |
| | | Shania Willis | | 1000m | 1000m | (0:13.51) | (0:11.12) | (0:11.94) | (0:11.44) | (0:11.39) | (0:12.19) | | | |
| 7 | 3 | BEEARETEE | 5 | 66.6 | 0:11.15 | 1:11.65 [7] | 0:58.18 [5] | 0:47.03 [5] | 0:34.96 [8] | 0:23.59 [8] | 0:12.12 [8] | 8.08L | 0:34.96 | +1 |
| | | Warwick Satherley | | Overall | 1000m | (0:13.47) | (0:11.15) | (0:12.07) | (0:11.37) | (0:11.47) | (0:12.12) | | | |
| 8 | 7 | DALT JAZ | 11 | 66.2 | 0:11.13 | 1:12.42 [8] | 0:59.25 [4] | 0:48.12 [3] | 0:36.09 [4] | 0:24.75 [5] | 0:13.23 [6] | 12.61L | 0:36.09 | -1 |
| | | Nathan Thomas | | Overall | 1000m | (0:13.17) | (0:11.13) | (0:12.03) | (0:11.34) | (0:11.52) | (0:13.23) | | | |

Scratched: Just Bingo (#1), Silverado Miss (#6), Like Smoke (#8)

Report Created: Tue 23 July 2024 14:41 GMT+10 (Note: Timing is based on position data)

- [] Ranking at each section and finish
- -:--- No data available at this section

NA No data available

SCN Saddle cloth number DNF Did not finish

DNT Did not track



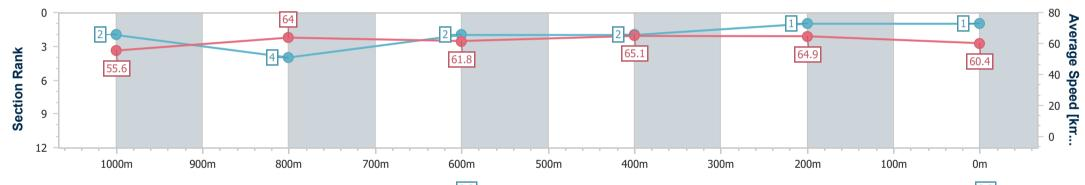
Page 1/9

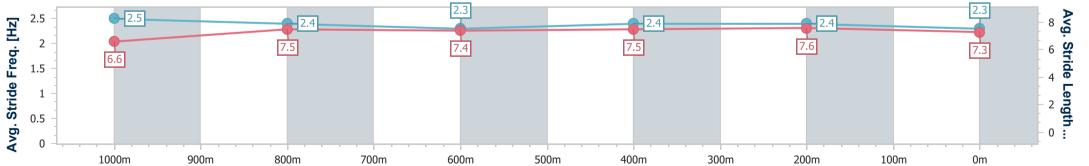
| Horse/Jockey Name | Run Away Renee | |
|--------------------------------|----------------|------------|
| Final Rank | 1 | |
| Fastest Section Time (Section) | 0:11.09 (600m) | Ũ |
| Top Speed [km/h] (Section) | 66.4 (Overall) | RACING |
| Race State | Finished | QUEENSLAND |



Track Rating: Soft 5, Weather: Fine, Rail Position: +4.5m Entire

| Section | Overall | 1000m | 800m | 600m | 400m | 200m | | | |
|------------------------|--------------------------|--------------------------|--------------------------|--------------------------|--------------------------|--------------------------|--|--|--|
| Section Times | 1:10.28 [1] (0:12.98) | 0:57.30 [2] (0:11.35) | 0:45.95 [4] (0:11.83) | 0:34.12 [2] (0:11.09) | 0:23.03 [2] (0:11.10) | 0:11.93 [1] (0:11.93) | | | |
| Average Speed [km/h] | 55.6 | 64.0 | 61.8 | 65.1 | 64.9 | 60.4 | | | |
| Top Speed [km/h] | 66.4 | 66.2 | 63.4 | 66.4 | 65.6 | 62.9 | | | |
| Avg. Dist. to Rail [m] | 3.4 | 1.5 | 2.0 | 2.7 | 5.0 | 6.7 | | | |
| Avg. Stride Freq. [Hz] | 2.5 | 2.4 | 2.3 | 2.4 | 2.4 | 2.3 | | | |
| Avg. Stride Length [m] | 6.6 | 7.5 | 7.4 | 7.5 | 7.6 | 7.3 | | | |





Report Created: Tue 23 July 2024 14:41 GMT+10

[] Ranking at each section and finish

-:--- No data available at this section

NA No data available



Page 2/9

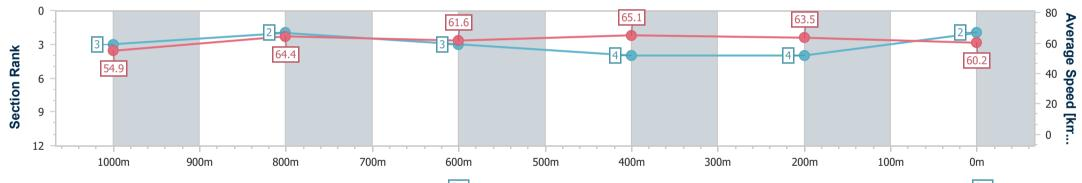
| 7 |
|---|
| |

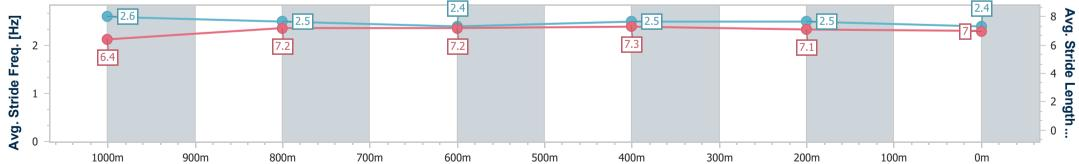
| Horse/Jockey Name | Little Pinker | |
|--------------------------------|----------------|------------|
| Final Rank | 2 | |
| Fastest Section Time (Section) | 0:11.08 (600m) | Ũ |
| Top Speed [km/h] (Section) | 66.4 (600m) | RACING |
| Race State | Finished | QUEENSLAND |



Track Rating: Soft 5, Weather: Fine, Rail Position: +4.5m Entire

| Section | Overall | 1000m | 800m | 600m | 400m | 200m | | | |
|------------------------|--------------------------|--------------------------|--------------------------|--------------------------|--------------------------|--------------------------|--|--|--|
| Section Times | 1:10.71 [2] (0:13.12) | 0:57.59 [3] (0:11.18) | 0:46.41 [2] (0:12.02) | 0:34.39 [3] (0:11.08) | 0:23.31 [4] (0:11.35) | 0:11.96 [4] (0:11.96) | | | |
| Average Speed [km/h] | 54.9 | 64.4 | 61.6 | 65.1 | 63.5 | 60.2 | | | |
| Top Speed [km/h] | 65.6 | 66.0 | 63.1 | 66.4 | 64.6 | 63.7 | | | |
| Avg. Dist. to Rail [m] | 0.9 | 0.9 | 3.6 | 1.3 | 2.1 | 4.9 | | | |
| Avg. Stride Freq. [Hz] | 2.6 | 2.5 | 2.4 | 2.5 | 2.5 | 2.4 | | | |
| Avg. Stride Length [m] | 6.4 | 7.2 | 7.2 | 7.3 | 7.1 | 7.0 | | | |





Report Created: Tue 23 July 2024 14:41 GMT+10

[] Ranking at each section and finish

-:--- No data available at this section

NA No data available



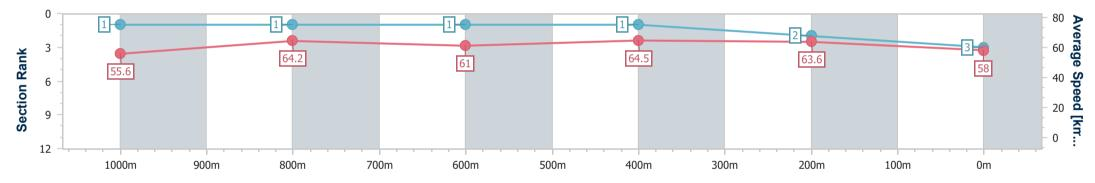
Page 3/9

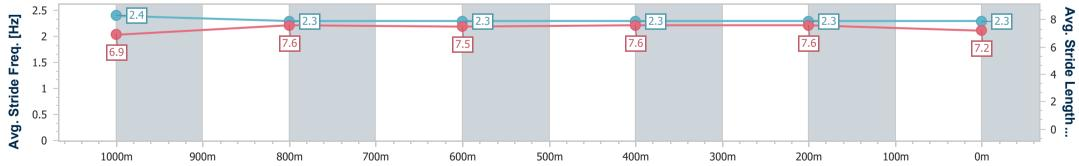
| Horse/Jockey Name | Offango | |
|--------------------------------|-----------------|------------|
| Final Rank | 3 | \sim |
| Fastest Section Time (Section) | 0:11.12 (1000m) | Ũ |
| Top Speed [km/h] (Section) | 67.5 (1000m) | RACING |
| Race State | Finished | QUEENSLAND |



Track Rating: Soft 5, Weather: Fine, Rail Position: +4.5m Entire

| Section | Overall | 1000m | 800m | 600m | 400m | 200m | | | | |
|------------------------|--------------------------|--------------------------|--------------------------|--------------------------|--------------------------|--------------------------|--|--|--|--|
| Section Times | 1:10.81 [3] (0:12.97) | 0:57.84 [1] (0:11.12) | 0:46.72 [1] (0:11.84) | 0:34.88 [1] (0:11.17) | 0:23.71 [1] (0:11.32) | 0:12.39 [2] (0:12.39) | | | | |
| Average Speed [km/h] | 55.6 | 64.2 | 61.0 | 64.5 | 63.6 | 58.0 | | | | |
| Top Speed [km/h] | 67.1 | 67.5 | 62.7 | 65.7 | 65.6 | 61.1 | | | | |
| Avg. Dist. to Rail [m] | 1.5 | 1.5 | 0.9 | 0.8 | 1.4 | 4.2 | | | | |
| Avg. Stride Freq. [Hz] | 2.4 | 2.3 | 2.3 | 2.3 | 2.3 | 2.3 | | | | |
| Avg. Stride Length [m] | 6.9 | 7.6 | 7.5 | 7.6 | 7.6 | 7.2 | | | | |





Report Created: Tue 23 July 2024 14:41 GMT+10

[] Ranking at each section and finish

-:--- No data available at this section

NA No data available



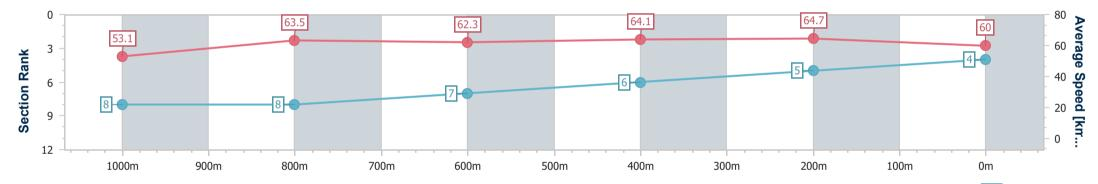
Page 4/9

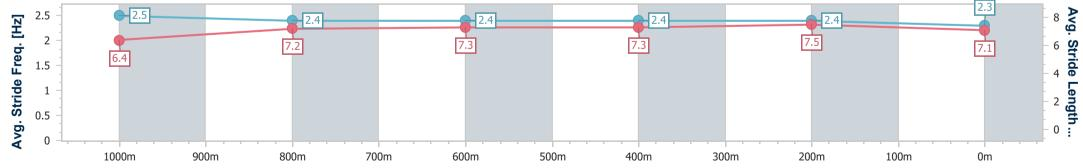
| Horse/Jockey Name | Scrub Chain | |
|--------------------------------|----------------|------------|
| Final Rank | 4 | |
| Fastest Section Time (Section) | 0:11.11 (400m) | Ũ |
| Top Speed [km/h] (Section) | 66.0 (400m) | RACING |
| Race State | Finished | QUEENSLAND |



Track Rating: Soft 5, Weather: Fine, Rail Position: +4.5m Entire

| Section | Overall | 1000m | 800m | 600m | 400m | 200m | | | | |
|------------------------|--------------------------|--------------------------|--------------------------|--------------------------|--------------------------|--------------------------|--|--|--|--|
| Section Times | 1:10.96 [4] (0:13.58) | 0:57.38 [8] (0:11.28) | 0:46.10 [8] (0:11.73) | 0:34.37 [7] (0:11.27) | 0:23.10 [6] (0:11.11) | 0:11.99 [5] (0:11.99) | | | | |
| Average Speed [km/h] | 53.1 | 63.5 | 62.3 | 64.1 | 64.7 | 60.0 | | | | |
| Top Speed [km/h] | 65.4 | 65.4 | 63.8 | 65.5 | 66.0 | 62.7 | | | | |
| Avg. Dist. to Rail [m] | 2.8 | 0.8 | 2.1 | 4.0 | 5.3 | 7.6 | | | | |
| Avg. Stride Freq. [Hz] | 2.5 | 2.4 | 2.4 | 2.4 | 2.4 | 2.3 | | | | |
| Avg. Stride Length [m] | 6.4 | 7.2 | 7.3 | 7.3 | 7.5 | 7.1 | | | | |





Report Created: Tue 23 July 2024 14:41 GMT+10

[] Ranking at each section and finish

-:--- No data available at this section

NA No data available



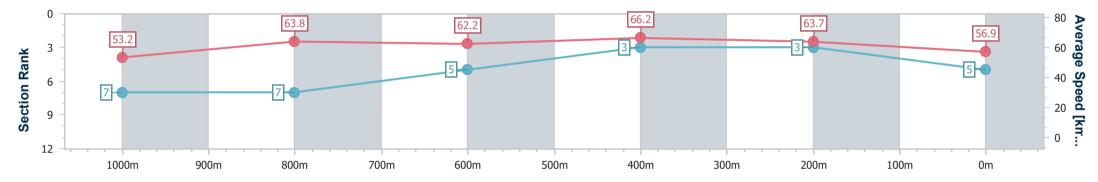
Page 5/9

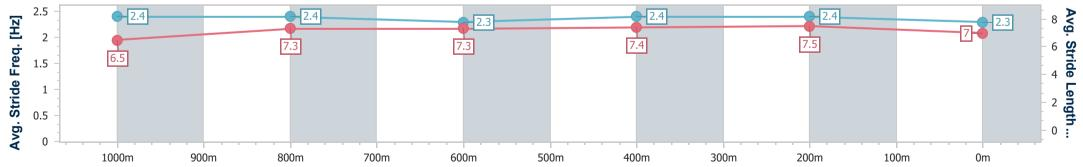
| Horse/Jockey Name | Fraser's Ridge | |
|--------------------------------|----------------|------------|
| Final Rank | 5 | |
| Fastest Section Time (Section) | 0:10.88 (600m) | Ũ |
| Top Speed [km/h] (Section) | 67.4 (600m) | RACING |
| Race State | Finished | QUEENSLAND |



Track Rating: Soft 5, Weather: Fine, Rail Position: +4.5m Entire

| Section | Overall | 1000m | 800m | 600m | 400m | 200m | | | | |
|------------------------|--------------------------|--------------------------|--------------------------|--------------------------|--------------------------|--------------------------|--|--|--|--|
| Section Times | 1:11.36 [5] (0:13.56) | 0:57.80 [7] (0:11.23) | 0:46.57 [7] (0:11.72) | 0:34.85 [5] (0:10.88) | 0:23.97 [3] (0:11.31) | 0:12.66 [3] (0:12.66) | | | | |
| Average Speed [km/h] | 53.2 | 63.8 | 62.2 | 66.2 | 63.7 | 56.9 | | | | |
| Top Speed [km/h] | 66.7 | 66.3 | 63.2 | 67.4 | 67.0 | 60.3 | | | | |
| Avg. Dist. to Rail [m] | 4.1 | 0.6 | 1.3 | 3.3 | 4.6 | 5.8 | | | | |
| Avg. Stride Freq. [Hz] | 2.4 | 2.4 | 2.3 | 2.4 | 2.4 | 2.3 | | | | |
| Avg. Stride Length [m] | 6.5 | 7.3 | 7.3 | 7.4 | 7.5 | 7.0 | | | | |





Report Created: Tue 23 July 2024 14:41 GMT+10

[] Ranking at each section and finish

-:--- No data available at this section

NA No data available



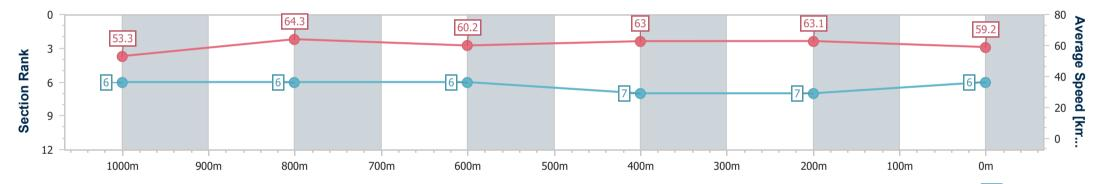
Page 6/9

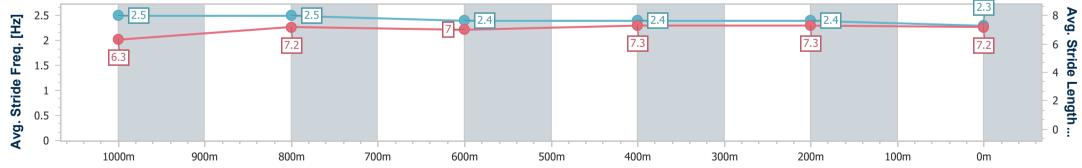
| Horse/Jockey Name | My Pepperjack | |
|--------------------------------|-----------------|------------|
| Final Rank | 6 | |
| Fastest Section Time (Section) | 0:11.12 (1000m) | Ũ |
| Top Speed [km/h] (Section) | 66.3 (1000m) | RACING |
| Race State | Finished | QUEENSLAND |



Track Rating: Soft 5, Weather: Fine, Rail Position: +4.5m Entire

| Section | Overall | 1000m | 800m | 600m | 400m | 200m | | | | |
|------------------------|--------------------------|--------------------------|--------------------------|--------------------------|--------------------------|--------------------------|--|--|--|---|
| Section Times | 1:11.59 [6] (0:13.51) | 0:58.08 [6] (0:11.12) | 0:46.96 [6] (0:11.94) | 0:35.02 [6] (0:11.44) | 0:23.58 [7] (0:11.39) | 0:12.19 [7] (0:12.19) | | | | |
| Average Speed [km/h] | 53.3 | 64.3 | 60.2 | 63.0 | 63.1 | 59.2 | | | | |
| Top Speed [km/h] | 66.2 | 66.3 | 62.7 | 64.2 | 64.6 | 61.3 | | | | |
| Avg. Dist. to Rail [m] | 1.2 | 1.1 | 0.6 | 0.3 | 0.2 | 0.4 | | | | |
| Avg. Stride Freq. [Hz] | 2.5 | 2.5 | 2.4 | 2.4 | 2.4 | 2.3 | | | | |
| Avg. Stride Length [m] | 6.3 | 7.2 | 7.0 | 7.3 | 7.3 | 7.2 | | | | I |





Report Created: Tue 23 July 2024 14:41 GMT+10

[] Ranking at each section and finish

-:--- No data available at this section

NA No data available



Page 7/9

| 7 |
|---|
| |

| Horse/Jockey Name | Beearetee | |
|--------------------------------|-----------------|------------|
| Final Rank | 7 | |
| Fastest Section Time (Section) | 0:11.15 (1000m) | Ũ |
| Top Speed [km/h] (Section) | 66.6 (Overall) | RACING |
| Race State | Finished | QUEENSLAND |



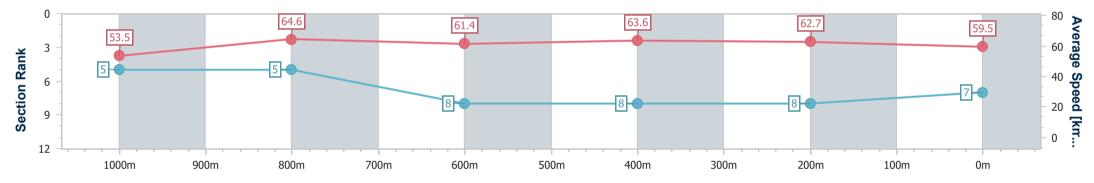
Page 8/9

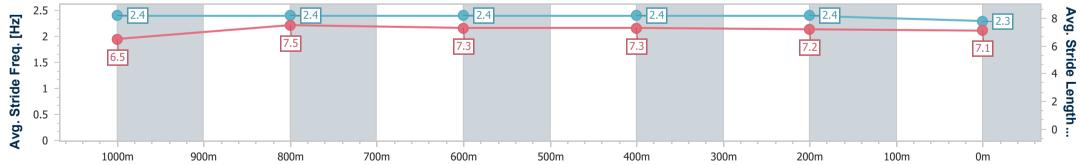
TRIPLESDATA

Track Rating: Soft 5, Weather: Fine, Rail Position: +4.5m Entire

data processed by

| Section | Overall | 1000m | 800m | 600m | 400m | 200m | | | |
|------------------------|--------------------------|--------------------------|--------------------------|--------------------------|--------------------------|--------------------------|--|--|--|
| Section Times | 1:11.65 [7] (0:13.47) | 0:58.18 [5] (0:11.15) | 0:47.03 [5] (0:12.07) | 0:34.96 [8] (0:11.37) | 0:23.59 [8] (0:11.47) | 0:12.12 [8] (0:12.12) | | | |
| Average Speed [km/h] | 53.5 | 64.6 | 61.4 | 63.6 | 62.7 | 59.5 | | | |
| Top Speed [km/h] | 66.6 | 66.3 | 63.2 | 65.6 | 65.2 | 61.2 | | | |
| Avg. Dist. to Rail [m] | 1.6 | 0.3 | 3.8 | 5.2 | 6.4 | 7.3 | | | |
| Avg. Stride Freq. [Hz] | 2.4 | 2.4 | 2.4 | 2.4 | 2.4 | 2.3 | | | |
| Avg. Stride Length [m] | 6.5 | 7.5 | 7.3 | 7.3 | 7.2 | 7.1 | | | |





Report Created: Tue 23 July 2024 14:41 GMT+10

[] Ranking at each section and finish

-:--- No data available at this section

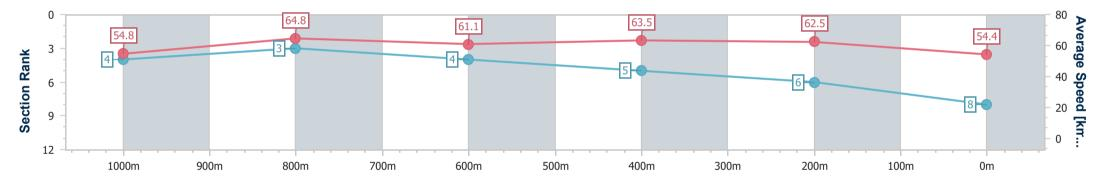
NA No data available

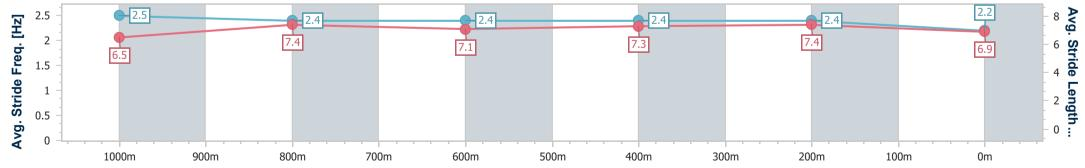
| Horse/Jockey Name | Dalt Jaz | |
|--------------------------------|-----------------|------------|
| Final Rank | 8 | |
| Fastest Section Time (Section) | 0:11.13 (1000m) | Ũ |
| Top Speed [km/h] (Section) | 66.2 (Overall) | RACING |
| Race State | Finished | QUEENSLAND |



Track Rating: Soft 5, Weather: Fine, Rail Position: +4.5m Entire

| Section | Overall | 1000m | 800m | 600m | 400m | 200m | | | | |
|------------------------|--------------------------|--------------------------|--------------------------|--------------------------|--------------------------|--------------------------|--|--|--|--|
| Section Times | 1:12.42 [8] (0:13.17) | 0:59.25 [4] (0:11.13) | 0:48.12 [3] (0:12.03) | 0:36.09 [4] (0:11.34) | 0:24.75 [5] (0:11.52) | 0:13.23 [6] (0:13.23) | | | | |
| Average Speed [km/h] | 54.8 | 64.8 | 61.1 | 63.5 | 62.5 | 54.4 | | | | |
| Top Speed [km/h] | 66.2 | 65.9 | 62.7 | 65.8 | 65.9 | 59.3 | | | | |
| Avg. Dist. to Rail [m] | 4.5 | 0.5 | 2.6 | 1.8 | 3.0 | 4.7 | | | | |
| Avg. Stride Freq. [Hz] | 2.5 | 2.4 | 2.4 | 2.4 | 2.4 | 2.2 | | | | |
| Avg. Stride Length [m] | 6.5 | 7.4 | 7.1 | 7.3 | 7.4 | 6.9 | | | | |





Report Created: Tue 23 July 2024 14:41 GMT+10

[] Ranking at each section and finish

-:--- No data available at this section

NA No data available



Page 9/9