

Race 7: TAB QTIS Three-Year-Old BENCHMARK 58 Handicap - 1350m

19 July 2024 - 15:57



Track Rating: Good 4, Weather: Fine, Rail Position: +8m Entire

Section Field		S				Overall 1:20.69 (0:11.24)	1200m 1:09.45 (0:10.67)	1000m 0:58.78 (0:11.05)	800m 0:47.73 (0:11.88)	600m 0:35.85 (0:12.30)	400m 0:23.55 (0:11.72)	Last 600m 0:35.85	
Rank	TAI	3 Horse/Jockey	Barrier	Top Speed [km/h]	Fastest Section								Distance Travelled [m]
1	2	KING TARIK	15	67.5	0:10.93	1:20.69 [1]	1:09.37 [3]	0:58.44 [6]	0:47.25 [4]	0:35.40 [4]	0:23.35 [3]	0:35.40	
		Justin Huxtable		1200m	1200m	(0:11.32)	(0:10.93)	(0:11.19)	(0:11.85)	(0:12.05)	(0:11.52)		
2	8	MISS MIRIAM	6	67.8	0:10.73	1:20.76 [2]	1:09.05 [9]	0:58.32 [7]	0:46.87 [9]	0:35.11 [9]	0:23.00 [9]	0:35.11	-1
		Damien Thornton		1200m	1200m	(0:11.71)	(0:10.73)	(0:11.45)	(0:11.76)	(0:12.11)	(0:11.53)		
3	12	SUNSHINE HIGHWAY	16	68.0	0:10.85	1:20.85 [3]	1:09.24 [7]	0:58.39 [9]	0:47.07 [8]	0:35.40 [7]	0:23.33 [5]	0:35.40	-1
		Boris Thornton		1200m	1200m	(0:11.61)	(0:10.85)	(0:11.32)	(0:11.67)	(0:12.07)	(0:11.49)		
4	4	MALARINA	19	67.5	0:10.85	1:20.94 [4]	1:09.18 [10]	0:58.33 [10]	0:46.89 [10]	0:35.29 [10]	0:23.19 [8]	0:35.29	+2
		Jag Guthmann-Chester		1000m	1200m	(0:11.76)	(0:10.85)	(0:11.44)	(0:11.60)	(0:12.10)	(0:11.62)		
5	15	TYPHOON TIP	12	67.2	0:10.89	1:21.08 [5]	1:09.17 [11]	0:58.28 [11]	0:46.79 [11]	0:35.21 [11]	0:23.12 [11]	0:35.21	+0
		Jai Williams		1200m	1200m	(0:11.91)	(0:10.89)	(0:11.49)	(0:11.58)	(0:12.09)	(0:11.49)		
6	10	CRIMSON WARNING	1	68.8	0:10.80	1:21.56 [6]	1:10.18 [5]	0:59.38 [5]	0:47.84 [6]	0:35.93 [8]	0:23.66 [10]	0:35.93	-5
		Les Tilley		1200m	1200m	(0:11.38)	(0:10.80)	(0:11.54)	(0:11.91)	(0:12.27)	(0:11.77)		
7	5	OUTWITTED	2	68.3	0:10.69	1:21.60 [7]	1:10.24 [4]	0:59.55 [4]	0:48.14 [5]	0:36.19 [5]	0:23.88 [7]	0:36.19	-4
		Angela Jones		1200m	1200m	(0:11.36)	(0:10.69)	(0:11.41)	(0:11.95)	(0:12.31)	(0:11.82)		
7	11	PARIS ART	18	68.1	0:10.78	1:21.60 [7]	1:09.93 [8]	0:59.15 [8]	0:47.87 [7]	0:36.15 [6]	0:24.04 [6]	0:36.15	+2
		Kyle Wilson-Taylor		1200m	1200m	(0:11.67)	(0:10.78)	(0:11.28)	(0:11.72)	(0:12.11)	(0:11.92)		
9	17	BEAN ALL OVA	14	68.9	0:10.64	1:21.78 [9]	1:10.51 [2]	0:59.87 [1]	0:48.71 [2]	0:36.79 [2]	0:24.60 [2]	0:36.79	+1
		Michael Rodd		1200m	1200m	(0:11.27)	(0:10.64)	(0:11.16)	(0:11.92)	(0:12.19)	(0:12.13)		
10	14	MILEY'S MEMORY	5	69.0	0:10.59	1:21.90 [10]	1:10.48 [6]	0:59.89 [3]	0:48.60 [3]	0:36.68 [3]	0:24.46 [4]	0:36.68	-3
		Michael Cahill		1200m	1200m	(0:11.42)	(0:10.59)	(0:11.29)	(0:11.92)	(0:12.22)	(0:12.15)		

Scratched: Epic Flash (#3), Reign Of Power (#6), Bovidae (#18), On The Veuve (#20), Born Fearless (#19), Belyaev (#9), Luton Hoo (#16), Bright Blonde (#7)

Report Created: Fri 19 July 2024 16:13 GMT+10 (Note: Timing is based on position data)

- [] Ranking at each section and finish
- -:--- No data available at this section

NA No data available

SCN Saddle cloth number DNF Did not finish

DNT Did not track

Page 1/16



Race 7: TAB QTIS Three-Year-Old BENCHMARK 58 Handicap - 1350m

19 July 2024 - 15:57



Track Rating: Good 4, Weather: Fine, Rail Position: +8m Entire

Section Field		5				Overall 1:20.69 (0:11.24)	1200m 1:09.45 (0:10.67)	1000m 0:58.78 (0:11.05)	800m 0:47.73 (0:11.88)	600m 0:35.85 (0:12.30)	400m 0:23.55 (0:11.72)	Last 600m 0:35.85	
Rank	TAB	B Horse/Jockey	Barrier	Top Speed [km/h]	Fastest Section								Distance Travelled [m]
11	13	JACK'S BOOM	11	68.5	0:10.67	1:22.02 [11]	1:10.78 [1]	1:00.11 [2]	0:49.06 [1]	0:37.18 [1]	0:24.88 [1]	0:37.18	-3
		Micheal Hellyer		1200m	1200m	(0:11.24)	(0:10.67)	(0:11.05)	(0:11.88)	(0:12.30)	(0:12.16)		
12	1	CORDOZAR	4	67.5	0:10.84	1:22.28 [12]	1:10.29 [12]	0:59.45 [12]	0:47.97 [12]	0:36.31 [12]	0:24.02 [12]	0:36.31	-5
		Landan Sykes		1200m	1200m	(0:11.99)	(0:10.84)	(0:11.48)	(0:11.66)	(0:12.29)	(0:11.79)		

Scratched: Epic Flash (#3), Reign Of Power (#6), Bovidae (#18), On The Veuve (#20), Born Fearless (#19), Belyaev (#9), Luton Hoo (#16), Bright Blonde (#7)

Report Created: Fri 19 July 2024 16:13 GMT+10 (Note: Timing is based on position data)

[] Ranking at each section and finish

-:--- No data available at this section

NA No data available

SCNSaddle cloth numberDNFDid not finishDNTDid not track



Page 2/16



Race 7: TAB QTIS Three-Year-Old BENCHMARK 58 Handicap - 1350m

19 July 2024 - 15:57



Track Rating: Good 4, Weather: Fine, Rail Position: +8m Entire

Section Field		S				200m 0:11.83 (0:11.83)			Last 600m 0:35.85	
Rank	TAE	3 Horse/Jockey	Barrier	Top Speed [km/h]	Fastest Section		Margin			Distance Travelled [m]
1	2	KING TARIK	15	67.5	0:10.93	0:11.83 [1]	1:20.69		0:35.40	
		Justin Huxtable		1200m	1200m	(0:11.83)				
2	8	MISS MIRIAM	6	67.8	0:10.73	0:11.47 [3]	0.43L		0:35.11	-1
		Damien Thornton		1200m	1200m	(0:11.47)				
3	12	SUNSHINE HIGHWAY	16	68.0	0:10.85	0:11.84 [2]	0.93L		0:35.40	-1
		Boris Thornton		1200m	1200m	(0:11.84)				
4	4	MALARINA	19	67.5	0:10.85	0:11.57 [6]	1.47L		0:35.29	+2
		Jag Guthmann-Chester		1000m	1200m	(0:11.57)				
5	15	TYPHOON TIP	12	67.2	0:10.89	0:11.63 [7]	2.3L		0:35.21	+0
		Jai Williams		1200m	1200m	(0:11.63)				
6	10	CRIMSON WARNING	1	68.8	0:10.80	0:11.89 [11]	5.1L		0:35.93	-5
		Les Tilley		1200m	1200m	(0:11.89)				
7	5	OUTWITTED	2	68.3	0:10.69	0:12.06 [9]	5.36L		0:36.19	-4
		Angela Jones		1200m	1200m	(0:12.06)				
7	11	PARIS ART	18	68.1	0:10.78	0:12.12 [8]	5.36L		0:36.15	+2
		Kyle Wilson-Taylor		1200m	1200m	(0:12.12)				
9	17	BEAN ALL OVA	14	68.9	0:10.64	0:12.47 [5]	6.4L		0:36.79	+1
		Michael Rodd		1200m	1200m	(0:12.47)				
10	14	MILEY'S MEMORY	5	69.0	0:10.59	0:12.31 [10]	7.14L		0:36.68	-3
		Michael Cahill		1200m	1200m	(0:12.31)				

Scratched: Epic Flash (#3), Reign Of Power (#6), Bovidae (#18), On The Veuve (#20), Born Fearless (#19), Belyaev (#9), Luton Hoo (#16), Bright Blonde (#7)

Saddle cloth number

Report Created: Fri 19 July 2024 16:13 GMT+10 (Note: Timing is based on position data)

- [] Ranking at each section and finish
- -:--- No data available at this section
- NA No data available

DNF Did not finish

SCN

DNT Did not track





Race 7: TAB QTIS Three-Year-Old BENCHMARK 58 Handicap - 1350m

19 July 2024 - 15:57



Track Rating: Good 4, Weather: Fine, Rail Position: +8m Entire

Secti Field	on Times	6				200m 0:11.83 (0:11.83)			600m 5.85	
Rank	TAE	3 Horse/Jockey	Barrier	Top Speed [km/h]	Fastest Section		Margin			Distance Travelled [m]
11	13	JACK'S BOOM	11	68.5	0:10.67	0:12.72 [4]	7.81L	0:3	7.18	-3
		Micheal Hellyer		1200m	1200m	(0:12.72)				
12	1	CORDOZAR	4	67.5	0:10.84	0:12.23 [12]	9.35L	0:3	6.31	-5
		Landan Sykes		1200m	1200m	(0:12.23)				

Scratched: Epic Flash (#3), Reign Of Power (#6), Bovidae (#18), On The Veuve (#20), Born Fearless (#19), Belyaev (#9), Luton Hoo (#16), Bright Blonde (#7)

(Note: Timing is based on position data) Report Created: Fri 19 July 2024 16:13 GMT+10

[] Ranking at each section and finish

No data available at this section -0-----

No data available NA

SCN Saddle cloth number DNF Did not finish DNT

Did not track



Page 4/16

Horse/Jockey Name	King Tarik
Final Rank	1
Fastest Section Time (Section)	0:10.93 (1200m)
Top Speed [km/h] (Section)	67.5 (1200m)
Race State	Finished



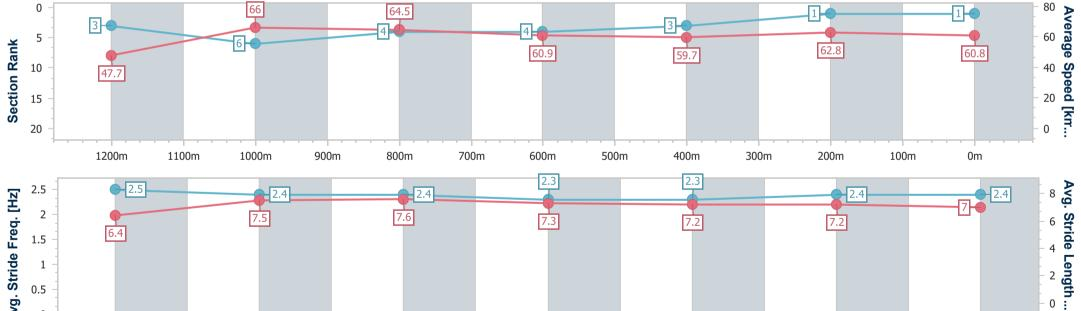
Ipswich QLD Professional

Race 7: TAB QTIS Three-Year-Old BENCHMARK 58 Handicap -1350m



19 July 2024 - 15:57 Track Rating: Good 4, Weather: Fine, Rail Position: +8m Entire

Section	Overall	1200m	1000m	800m	600m	400m	200m
Section Times	1:20.69 [1] (0:11.32)	1:09.37 [3] (0:10.93)	0:58.44 [6] (0:11.19)	0:47.25 [4] (0:11.85)	0:35.40 [4] (0:12.05)	0:23.35 [3] (0:11.52)	0:11.83 [1] (0:11.83)
Average Speed [km/h]	47.7	66.0	64.5	60.9	59.7	62.8	60.8
Top Speed [km/h]	66.9	67.5	65.8	64.0	61.2	63.9	62.4
Avg. Dist. to Rail [m]	5.5	3.5	1.2	0.4	0.3	1.4	1.1
Avg. Stride Freq. [Hz]	2.5	2.4	2.4	2.3	2.3	2.4	2.4
Avg. Stride Length [m]	6.4	7.5	7.6	7.3	7.2	7.2	7.0



Avg. Stride Freq. [Hz] 6.4 1.5 1 0.5 0 1200m 1100m 1000m 800m 700m 600m 500m 400m 300m 200m 100m 900m 0m

Report Created: Fri 19 July 2024 16:13 GMT+10

Ranking at each section and finish []

No data available at this section (-1) =

No data available NA



Page 5/16

Horse/Jockey Name	Miss Miriam
Final Rank	2
Fastest Section Time (Section)	0:10.73 (1200m)
Top Speed [km/h] (Section)	67.8 (1200m)
Race State	Finished



Race 7: TAB QTIS Three-Year-Old BENCHMARK 58 Handicap -1350m



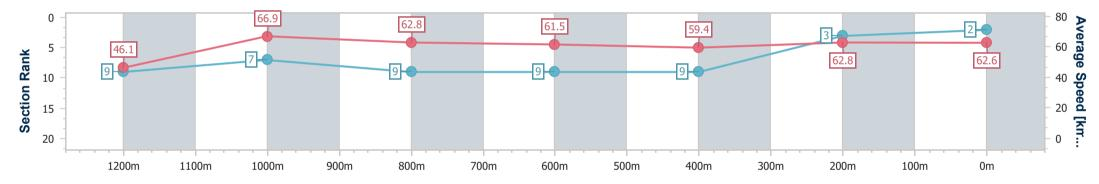
Page 6/16

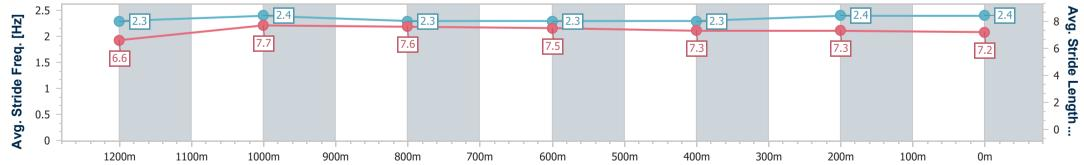
data processed by

19 July 2024 - 15:57 Track Rating: Good 4, Weather: Fine, Rail Position: +8m Entire

Section	Overall	1200m	1000m	800m	600m	400m	200m
Section Times	1:20.76 [2] (0:11.71)	1:09.05 [9] (0:10.73)	0:58.32 [7] (0:11.45)	0:46.87 [9] (0:11.76)	0:35.11 [9] (0:12.11)	0:23.00 [9] (0:11.53)	0:11.47 [3] (0:11.47)
Average Speed [km/h]	46.1	66.9	62.8	61.5	59.4	62.8	62.6
Top Speed [km/h]	66.0	67.8	65.9	63.0	61.5	64.2	64.4
Avg. Dist. to Rail [m]	1.9	0.6	0.2	0.4	0.4	1.7	3.4
Avg. Stride Freq. [Hz]	2.3	2.4	2.3	2.3	2.3	2.4	2.4
Avg. Stride Length [m]	6.6	7.7	7.6	7.5	7.3	7.3	7.2

RACING





Report Created: Fri 19 July 2024 16:13 GMT+10

Ranking at each section and finish []

No data available at this section (-1) =

No data available NA

Horse/Jockey Name	Sunshine Highway
Final Rank	3
Fastest Section Time (Section)	0:10.85 (1200m)
Top Speed [km/h] (Section)	68.0 (1200m)
Race State	Finished



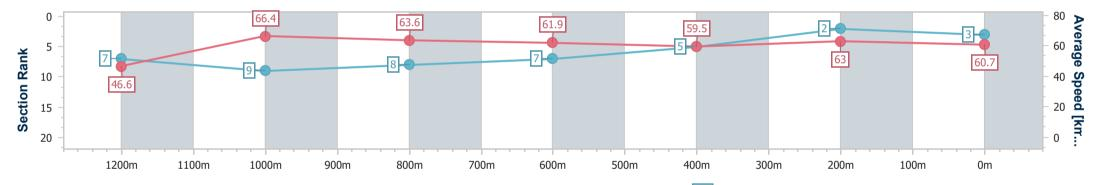
Ipswich QLD Professional

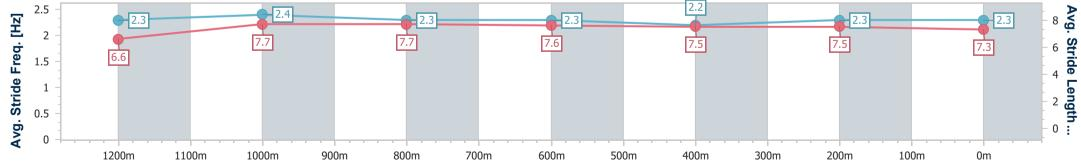
Race 7: TAB QTIS Three-Year-Old BENCHMARK 58 Handicap -1350m



19 July 2024 - 15:57 Track Rating: Good 4, Weather: Fine, Rail Position: +8m Entire

Section	Overall	1200m	1000m	800m	600m	400m	200m
Section Times	1:20.85 [3] (0:11.61)	1:09.24 [7] (0:10.85)	0:58.39 [9] (0:11.32)	0:47.07 [8] (0:11.67)	0:35.40 [7] (0:12.07)	0:23.33 [5] (0:11.49)	0:11.84 [2] (0:11.84)
Average Speed [km/h]	46.6	66.4	63.6	61.9	59.5	63.0	60.7
Top Speed [km/h]	65.0	68.0	65.2	63.8	61.5	66.1	63.5
Avg. Dist. to Rail [m]	5.5	0.9	0.8	0.4	0.3	1.8	1.9
Avg. Stride Freq. [Hz]	2.3	2.4	2.3	2.3	2.2	2.3	2.3
Avg. Stride Length [m]	6.6	7.7	7.7	7.6	7.5	7.5	7.3





Report Created: Fri 19 July 2024 16:13 GMT+10

Ranking at each section and finish []

No data available at this section (-1) =

No data available NA



Page 7/16

Horse/Jockey Name	Malarina
Final Rank	4
Fastest Section Time (Section)	0:10.85 (1200m)
Top Speed [km/h] (Section)	67.5 (1000m)
Race State	Finished



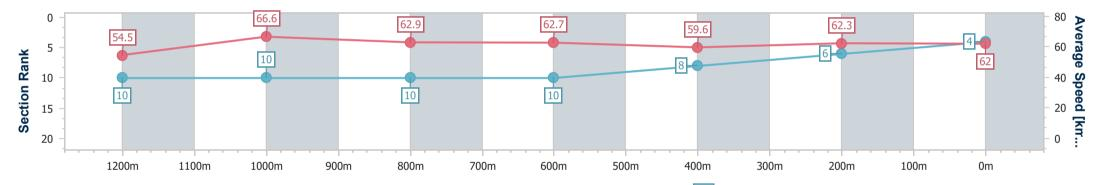
Race 7: TAB QTIS Three-Year-Old BENCHMARK 58 Handicap -1350m

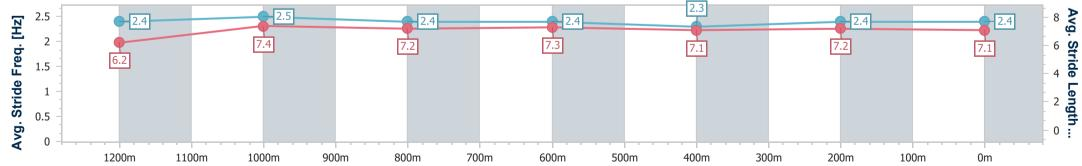


19 July 2024 - 15:57 Track Rating: Good 4, Weather: Fine, Rail Position: +8m Entire

Section	Overall	1200m	1000m	800m	600m	400m	200m	
Section Times	1:20.94 [4] (0:11.76)	1:09.18 [10] (0:10.85)	0:58.33 [10] (0:11.44)	0:46.89 [10] (0:11.60)	0:35.29 [10] (0:12.10)	0:23.19 [8] (0:11.62)	0:11.57 [6] (0:11.57)	
Average Speed [km	/h] 54.5	66.6	62.9	62.7	59.6	62.3	62.0	
Top Speed [km/h]	55.0	67.4	67.5	64.5	62.8	63.0	63.9	
Avg. Dist. to Rail [n	m] 8.2	2.2	1.0	1.3	0.8	2.5	4.4	
Avg. Stride Freq. [H	iz] 2.4	2.5	2.4	2.4	2.3	2.4	2.4	
Avg. Stride Length [[m] 6.2	7.4	7.2	7.3	7.1	7.2	7.1	

RACING





Report Created: Fri 19 July 2024 16:13 GMT+10

[] Ranking at each section and finish

-:--- No data available at this section

NA No data available



Page 8/16

Horse/Jockey Name	Typhoon Tip
Final Rank	5
Fastest Section Time (Section)	0:10.89 (1200m)
Top Speed [km/h] (Section)	67.2 (1200m)
Race State	Finished



Race 7: TAB QTIS Three-Year-Old BENCHMARK 58 Handicap -1350m

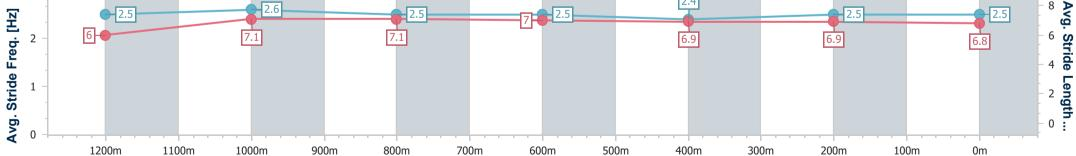


Page 9/16

data processed by

19 July 2024 - 15:57 Track Rating: Good 4, Weather: Fine, Rail Position: +8m Entire





Report Created: Fri 19 July 2024 16:13 GMT+10

[] Ranking at each section and finish

-:--- No data available at this section

NA No data available

Horse/Jockey Name	Crimson Warning
Final Rank	6
Fastest Section Time (Section)	0:10.80 (1200m)
Top Speed [km/h] (Section)	68.8 (1200m)
Race State	Finished



Race 7: TAB QTIS Three-Year-Old BENCHMARK 58 Handicap -1350m



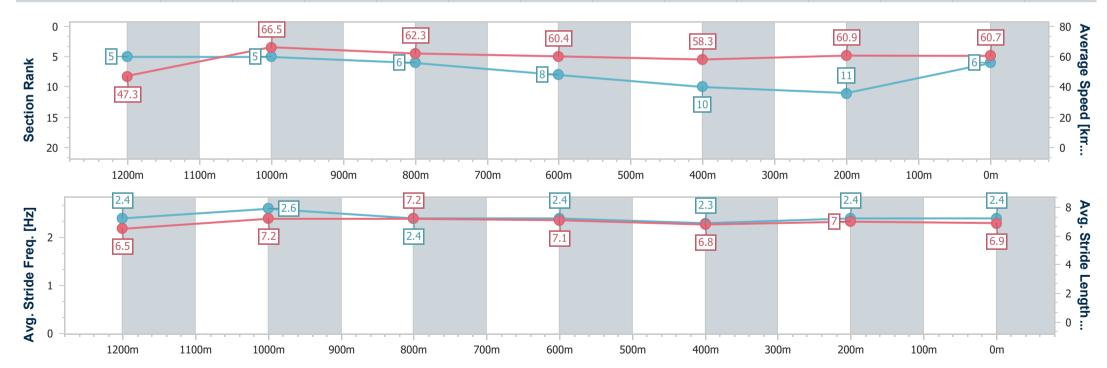
Page 10/16

data processed by

19 July 2024 - 15:57 Track Rating: Good 4, Weather: Fine, Rail Position: +8m Entire

Section	Overall	1200m	1000m	800m	600m	400m	200m
Section Times	1:21.56 [6] (0:11.38)	1:10.18 [5] (0:10.80)	0:59.38 [5] (0:11.54)	0:47.84 [6] (0:11.91)	0:35.93 [8] (0:12.27)	0:23.66 [10] (0:11.77)	0:11.89 [11] (0:11.89)
Average Speed [km/h]	47.3	66.5	62.3	60.4	58.3	60.9	60.7
Top Speed [km/h]	66.1	68.8	64.4	62.4	59.9	62.0	61.3
Avg. Dist. to Rail [m]	1.6	0.7	0.6	0.7	0.9	0.5	2.2
Avg. Stride Freq. [Hz]	2.4	2.6	2.4	2.4	2.3	2.4	2.4
Avg. Stride Length [m]	6.5	7.2	7.2	7.1	6.8	7.0	6.9

RACING



Report Created: Fri 19 July 2024 16:13 GMT+10

[] Ranking at each section and finish

-:--- No data available at this section

NA No data available

Horse/Jockey Name	Outwitted
Final Rank	7
Fastest Section Time (Section)	0:10.69 (1200m)
Top Speed [km/h] (Section)	68.3 (1200m)
Race State	Finished

900m



Race 7: TAB QTIS Three-Year-Old BENCHMARK 58 Handicap -1350m



0m

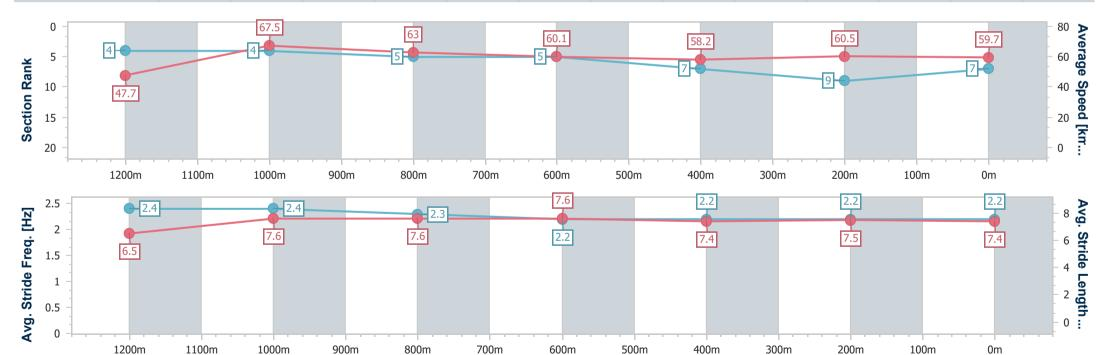
data processed by

Page 11/16

19 July 2024 - 15:57 Track Rating: Good 4, Weather: Fine, Rail Position: +8m Entire

Section	Overall	1200m	1000m	800m	600m	400m	200m
Section Times	1:21.60 [7] (0:11.36)	1:10.24 [4] (0:10.69)	0:59.55 [4] (0:11.41)	0:48.14 [5] (0:11.95)	0:36.19 [5] (0:12.31)	0:23.88 [7] (0:11.82)	0:12.06 [9] (0:12.06)
Average Speed [km/h]	47.7	67.5	63.0	60.1	58.2	60.5	59.7
Top Speed [km/h]	66.9	68.3	66.1	61.6	59.4	62.3	62.3
Avg. Dist. to Rail [m]	0.8	0.7	0.4	0.6	0.7	1.3	1.3
Avg. Stride Freq. [Hz]	2.4	2.4	2.3	2.2	2.2	2.2	2.2
Avg. Stride Length [m]	6.5	7.6	7.6	7.6	7.4	7.5	7.4

RACING



Report Created: Fri 19 July 2024 16:13 GMT+10

Ranking at each section and finish []

No data available at this section (-1) =

No data available NA

Horse/Jockey Name	Paris Art
Final Rank	7
Fastest Section Time (Section)	0:10.78 (1200m)
Top Speed [km/h] (Section)	68.1 (1200m)
Race State	Finished

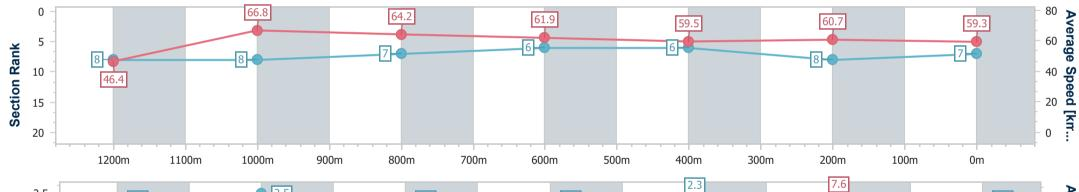


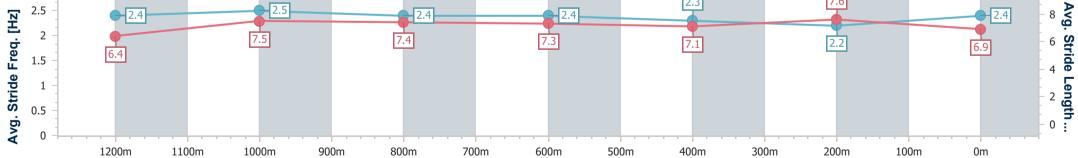
Race 7: TAB QTIS Three-Year-Old BENCHMARK 58 Handicap -1350m



19 July 2024 - 15:57 Track Rating: Good 4, Weather: Fine, Rail Position: +8m Entire

Section	Overall	1200m	1000m	800m	600m	400m	200m
Section Times	1:21.60 [7] (0:11.67)	1:09.93 [8] (0:10.78)	0:59.15 [8] (0:11.28)	0:47.87 [7] (0:11.72)	0:36.15 [6] (0:12.11)	0:24.04 [6] (0:11.92)	0:12.12 [8] (0:12.12)
Average Speed [km/h]	46.4	66.8	64.2	61.9	59.5	60.7	59.3
Top Speed [km/h]	65.0	68.1	66.0	63.9	61.1	61.7	59.8
Avg. Dist. to Rail [m]	7.4	2.3	1.3	1.6	0.7	3.2	3.2
Avg. Stride Freq. [Hz]	2.4	2.5	2.4	2.4	2.3	2.2	2.4
Avg. Stride Length [m]	6.4	7.5	7.4	7.3	7.1	7.6	6.9





Report Created: Fri 19 July 2024 16:13 GMT+10

[] Ranking at each section and finish

-:--- No data available at this section

NA No data available



Page 12/16

Horse/Jockey Name	Bean All Ova
Final Rank	9
Fastest Section Time (Section)	0:10.64 (1200m)
Top Speed [km/h] (Section)	68.9 (1200m)
Race State	Finished



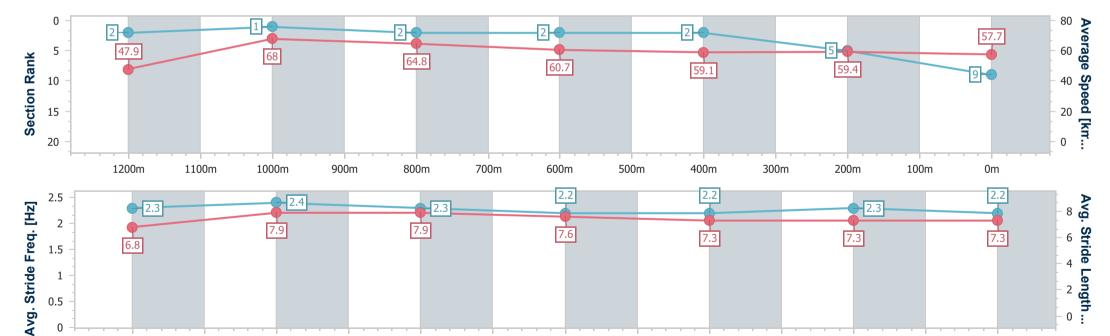
Ipswich QLD Professional

Race 7: TAB QTIS Three-Year-Old BENCHMARK 58 Handicap -1350m



19 July 2024 - 15:57 Track Rating: Good 4, Weather: Fine, Rail Position: +8m Entire

Section	Overall	1200m	1000m	800m	600m	400m	200m
Section Times	1:21.78 [9] (0:11.27)	1:10.51 [2] (0:10.64)	0:59.87 [1] (0:11.16)	0:48.71 [2] (0:11.92)	0:36.79 [2] (0:12.19)	0:24.60 [2] (0:12.13)	0:12.47 [5] (0:12.47)
Average Speed [km/h]	47.9	68.0	64.8	60.7	59.1	59.4	57.7
Top Speed [km/h]	67.9	68.9	66.8	62.0	59.9	60.1	59.9
Avg. Dist. to Rail [m]	4.6	3.3	2.8	1.1	0.5	0.7	0.8
Avg. Stride Freq. [Hz]	2.3	2.4	2.3	2.2	2.2	2.3	2.2
Avg. Stride Length [m]	6.8	7.9	7.9	7.6	7.3	7.3	7.3



600m

500m

400m

300m

200m

100m

data processed by

0m

Page 13/16

Report Created: Fri 19 July 2024 16:13 GMT+10

1100m

1000m

800m

900m

700m

Ranking at each section and finish []

1200m

No data available at this section (-1) =

No data available NA

0

Horse/Jockey Name	Miley's Memory
Final Rank	10
Fastest Section Time (Section)	0:10.59 (1200m)
Top Speed [km/h] (Section)	69.0 (1200m)
Race State	Finished



Race 7: TAB QTIS Three-Year-Old BENCHMARK 58 Handicap -1350m

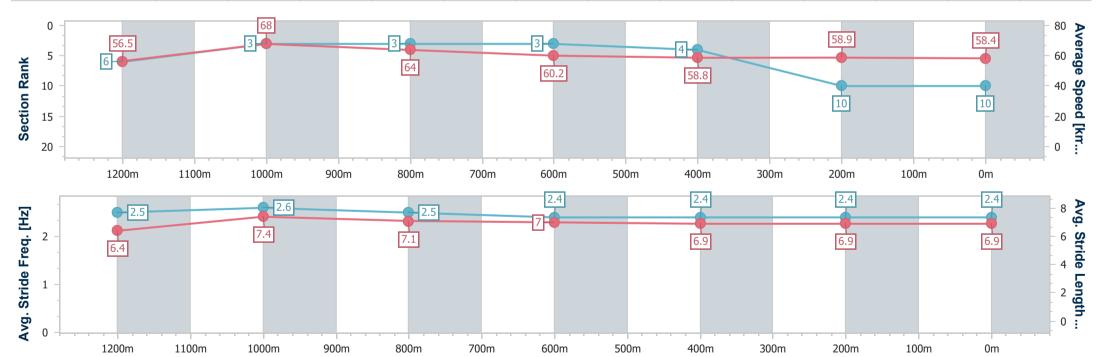


Page 14/16

data processed by

19 July 2024 - 15:57 Track Rating: Good 4, Weather: Fine, Rail Position: +8m Entire

Section	Overall	1200m	1000m	800m	600m	400m	200m
Section Times	1:21.90 [10] (0:11.42)	1:10.48 [6] (0:10.59)	0:59.89 [3] (0:11.29)	0:48.60 [3] (0:11.92)	0:36.68 [3] (0:12.22)	0:24.46 [4] (0:12.15)	0:12.31 [10] (0:12.31)
Average Speed [km/h]	56.5	68.0	64.0	60.2	58.8	58.9	58.4
Top Speed [km/h]	56.7	69.0	69.0	64.1	60.7	59.7	60.1
Avg. Dist. to Rail [m]	0.7	1.7	0.8	0.6	1.7	1.0	1.4
Avg. Stride Freq. [Hz]	2.5	2.6	2.5	2.4	2.4	2.4	2.4
Avg. Stride Length [m]	6.4	7.4	7.1	7.0	6.9	6.9	6.9



Report Created: Fri 19 July 2024 16:13 GMT+10

[] Ranking at each section and finish

-:--- No data available at this section

NA No data available

Horse/Jockey Name	Jack's Boom
Final Rank	11
Fastest Section Time (Section)	0:10.67 (1200m)
Top Speed [km/h] (Section)	68.5 (1200m)
Race State	Finished



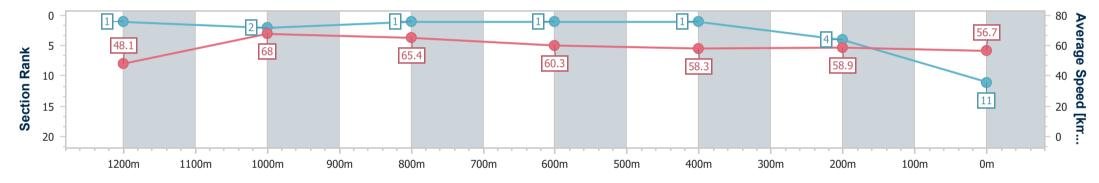
Ipswich QLD Professional

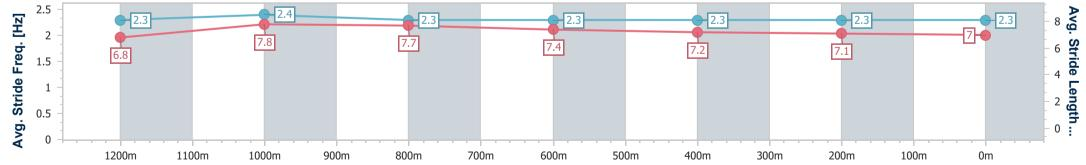
Race 7: TAB QTIS Three-Year-Old BENCHMARK 58 Handicap -1350m



19 July 2024 - 15:57 Track Rating: Good 4, Weather: Fine, Rail Position: +8m Entire

Section	Overall	1200m	1000m	800m	600m	400m	200m
Section Times	1:22.02 [11] (0:11.24)	1:10.78 [1] (0:10.67)	1:00.11 [2] (0:11.05)	0:49.06 [1] (0:11.88)	0:37.18 [1] (0:12.30)	0:24.88 [1] (0:12.16)	0:12.72 [4] (0:12.72)
Average Speed [km/h]	48.1	68.0	65.4	60.3	58.3	58.9	56.7
Top Speed [km/h]	68.3	68.5	67.1	62.9	58.8	59.5	59.1
Avg. Dist. to Rail [m]	3.8	3.3	1.5	0.6	0.8	1.1	0.7
Avg. Stride Freq. [Hz]	2.3	2.4	2.3	2.3	2.3	2.3	2.3
Avg. Stride Length [m]	6.8	7.8	7.7	7.4	7.2	7.1	7.0





Report Created: Fri 19 July 2024 16:13 GMT+10

Ranking at each section and finish []

No data available at this section (-1) =

No data available NA



Page 15/16

Horse/Jockey Name	Cordozar
Final Rank	12
Fastest Section Time (Section)	0:10.84 (1200m)
Top Speed [km/h] (Section)	67.5 (1200m)
Race State	Finished



Ipswich QLD Professional

Race 7: TAB QTIS Three-Year-Old BENCHMARK 58 Handicap -1350m



19 July 2024 - 15:57 Track Rating: Good 4, Weather: Fine, Rail Position: +8m Entire

600m

500m

400m

300m

200m

Report Created: Fri 19 July 2024 16:13 GMT+10

1100m

1000m

900m

800m

700m

1200m

Ranking at each section and finish 11

No data available at this section -0----

No data available NA



0m

100m

Page 16/16



Race 8: GORDON'S GIN Class 2 Handicap - 1350m

19 July 2024 - 16:34



Track Rating: Good 4, Weather: Fine, Rail Position: +8m Entire

Section Field		3				Overall 1:20.13 (0:11.38)	1200m 1:08.75 (0:10.74)	1000m 0:58.01 (0:11.34)	800m 0:46.67 (0:11.78)	600m 0:34.89 (0:11.59)	400m 0:23.30 (0:11.50)	Last 600m 0:34.89	
Rank	TAE	B Horse/Jockey	Barrier	Top Speed [km/h]	Fastest Section								Distance Travelled [m]
1	1	CRAZY BRAVE	1	66.4	0:10.94	1:20.13 [1]	1:08.60 [5]	0:57.66 [4]	0:46.38 [3]	0:34.61 [4]	0:23.02 [4]	0:34.61	
		Justin Huxtable		1200m	1200m	(0:11.53)	(0:10.94)	(0:11.28)	(0:11.77)	(0:11.59)	(0:11.34)		
2	6	INCA TRAIL	6	68.4	0:10.79	1:20.14 [2]	1:08.73 [2]	0:57.94 [2]	0:46.67 [2]	0:34.90 [1]	0:23.31 [1]	0:34.90	+3
		Angela Jones		1200m	1200m	(0:11.41)	(0:10.79)	(0:11.27)	(0:11.77)	(0:11.59)	(0:11.50)		
3	3	AMERICAN PHIREBALL	3	66.9	0:11.00	1:20.24 [3]	1:08.44 [8]	0:57.44 [7]	0:46.07 [7]	0:34.47 [6]	0:22.94 [7]	0:34.47	-4
		James Orman		1200m	1200m	(0:11.80)	(0:11.00)	(0:11.37)	(0:11.60)	(0:11.53)	(0:11.33)		
4	9	ADMONISH	15	67.4	0:11.04	1:20.43 [4]	1:08.41 [10]	0:57.37 [11]	0:46.00 [11]	0:34.46 [11]	0:23.23 [6]	0:34.46	+4
		Michael Rodd		1200m	1200m	(0:12.02)	(0:11.04)	(0:11.37)	(0:11.54)	(0:11.23)	(0:11.43)		
5	11	PROPHETS DE'VINE	14	66.9	0:10.99	1:20.61 [5]	1:08.58 [11]	0:57.59 [10]	0:46.42 [8]	0:34.81 [7]	0:23.19 [9]	0:34.81	-1
		Rikki Jamieson		1200m	1200m	(0:12.03)	(0:10.99)	(0:11.17)	(0:11.61)	(0:11.62)	(0:11.29)		
6	7	TEMPLEMORE	2	67.8	0:11.17	1:20.65 [6]	1:09.14 [4]	0:57.97 [5]	0:46.61 [6]	0:34.81 [9]	0:23.30 [8]	0:34.81	+8
		Kyle Wilson-Taylor		1200m	1200m	(0:11.51)	(0:11.17)	(0:11.36)	(0:11.80)	(0:11.51)	(0:11.55)		
7	17	MIGHTY JUDD	13	66.6	0:11.05	1:20.70 [7]	1:09.03 [6]	0:57.98 [6]	0:46.72 [5]	0:35.27 [3]	0:23.65 [3]	0:35.27	+4
		Justin Stanley		1200m	1200m	(0:11.67)	(0:11.05)	(0:11.26)	(0:11.45)	(0:11.62)	(0:11.61)		
8	4	ROLLING ROCK	10	68.0	0:10.90	1:20.74 [8]	1:09.24 [3]	0:58.34 [3]	0:46.97 [4]	0:35.16 [5]	0:23.60 [5]	0:35.16	+3
		Andrew Mallyon		1200m	1200m	(0:11.50)	(0:10.90)	(0:11.37)	(0:11.81)	(0:11.56)	(0:11.43)		
9	13	LARA'S LAULET	12	65.9	0:11.12	1:20.88 [9]	1:08.99 [9]	0:57.87 [9]	0:46.49 [10]	0:35.08 [8]	0:23.36 [10]	0:35.08	+8
		Dan McGillivray		1200m	1200m	(0:11.89)	(0:11.12)	(0:11.38)	(0:11.41)	(0:11.72)	(0:11.45)		
10	2	SMART RECOGNITION	4	67.7	0:10.74	1:21.00 [10]	1:09.62 [1]	0:58.88 [1]	0:47.54 [1]	0:35.75 [2]	0:24.16 [2]	0:35.75	-2
		Robbie Dolan		1200m	1200m	(0:11.38)	(0:10.74)	(0:11.34)	(0:11.79)	(0:11.59)	(0:11.71)		

Scratched: Big Ticket Boy (#5), Malarina (#10), Mission To Win (#15), Chance With Wolves (#18), Private Tender (#8), My Whistleblower (#19), Rephrase (#16), Belyaev (#14), Sibelius (#12)

Report Created: Fri 19 July 2024 17:14 GMT+10 (Note: Timing is based on position data)

- [] Ranking at each section and finish
- -:--- No data available at this section

NA No data available

SCN Saddle cloth number DNF Did not finish

DNT Did not track



Page 1/15



Race 8: GORDON'S GIN Class 2 Handicap - 1350m

19 July 2024 - 16:34



Track Rating: Good 4, Weather: Fine, Rail Position: +8m Entire

Section Field	on Times	5				Overall 1:20.13 (0:11.38)	1200m 1:08.75 (0:10.74)	1000m 0:58.01 (0:11.34)	800m 0:46.67 (0:11.78)	600m 0:34.89 (0:11.59)	400m 0:23.30 (0:11.50)	Last 600m 0:34.89	
Rank	TAE	B Horse/Jockey	Barrier	Top Speed [km/h]	Fastest Section								Distance Travelled [m]
11	20	LUCKY JESS	7	67.0	0:11.11	1:21.15 [11]	1:09.40 [7]	0:58.29 [8]	0:46.95 [9]	0:35.18 [10]	0:23.58 [11]	0:35.18	+4
		Samantha Collett		1200m	1200m	(0:11.75)	(0:11.11)	(0:11.34)	(0:11.77)	(0:11.60)	(0:11.37)		

Scratched: Big Ticket Boy (#5), Malarina (#10), Mission To Win (#15), Chance With Wolves (#18), Private Tender (#8), My Whistleblower (#19), Rephrase (#16), Belyaev (#14), Sibelius (#12)

(Note: Timing is based on position data) Report Created: Fri 19 July 2024 17:14 GMT+10

[] Ranking at each section and finish

No data available at this section -0-----

No data available NA

SCN Saddle cloth number DNF Did not finish DNT

Did not track



Page 2/15



Race 8: GORDON'S GIN Class 2 Handicap - 1350m

19 July 2024 - 16:34



Track Rating: Good 4, Weather: Fine, Rail Position: +8m Entire

Section Field		6				200m 0:11.80 (0:11.80)			Last (0:34	
Rank	TAE	3 Horse/Jockey	Barrier	Top Speed [km/h]	Fastest Section		Margin			Distance Travelled [m]
1	1	CRAZY BRAVE	1	66.4	0:10.94	0:11.68 [2]	1:20.14		0:34	.61
		Justin Huxtable		1200m	1200m	(0:11.68)				
2	6	INCA TRAIL	6	68.4	0:10.79	0:11.81 [1]	0.06L		0:34	.90 +3
		Angela Jones		1200m	1200m	(0:11.81)				
3	3	AMERICAN PHIREBALL	3	66.9	0:11.00	0:11.61 [5]	0.62L		0:34	.47 -4
		James Orman		1200m	1200m	(0:11.61)				
4	9	ADMONISH	15	67.4	0:11.04	0:11.80 [6]	1.74L		0:34	.46 +4
		Michael Rodd		1200m	1200m	(0:11.80)				
5	11	PROPHETS DE'VINE	14	66.9	0:10.99	0:11.90 [8]	2.79L		0:34	.81 -1
		Rikki Jamieson		1200m	1200m	(0:11.90)				
6	7	TEMPLEMORE	2	67.8	0:11.17	0:11.75 [9]	3.09L		0:34	.81 +8
		Kyle Wilson-Taylor		1200m	1200m	(0:11.75)				
7	17	MIGHTY JUDD	13	66.6	0:11.05	0:12.04 [7]	3.29L		0:35	.27 +4
		Justin Stanley		1200m	1200m	(0:12.04)				
8	4	ROLLING ROCK	10	68.0	0:10.90	0:12.17 [4]	3.55L		0:35	.16 +3
		Andrew Mallyon		1200m	1200m	(0:12.17)				
9	13	LARA'S LAULET	12	65.9	0:11.12	0:11.91 [11]	4.39L		0:35	.08 +8
		Dan McGillivray		1200m	1200m	(0:11.91)				
10	2	SMART RECOGNITION	4	67.7	0:10.74	0:12.45 [3]	5.1L		0:35	.75 -2
		Robbie Dolan		1200m	1200m	(0:12.45)				

Scratched: Big Ticket Boy (#5), Malarina (#10), Mission To Win (#15), Chance With Wolves (#18), Private Tender (#8), My Whistleblower (#19), Rephrase (#16), Belyaev (#14), Sibelius (#12)

Report Created: Fri 19 July 2024 17:14 GMT+10 (Note: Timing is based on position data)

[] Ranking at each section and finish

-:--- No data available at this section

NA No data available

SCNSaddle cloth numberDNFDid not finish

DNT Did not track



Page 3/15



Race 8: GORDON'S GIN Class 2 Handicap - 1350m

19 July 2024 - 16:34



Track Rating: Good 4, Weather: Fine, Rail Position: +8m Entire

Section Field		3				200m 0:11.80 (0:11.80)			Last 600m 0:34.89	
Rank	TAE	B Horse/Jockey	Barrier	Top Speed [km/h]	Fastest Section		Margin			Distance Travelled [m]
11	20	LUCKY JESS	7	67.0	0:11.11	0:12.21 [10]	5.97L		0:35.18	+4
		Samantha Collett		1200m	1200m	(0:12.21)				

Scratched: Big Ticket Boy (#5), Malarina (#10), Mission To Win (#15), Chance With Wolves (#18), Private Tender (#8), My Whistleblower (#19), Rephrase (#16), Belyaev (#14), Sibelius (#12)

(Note: Timing is based on position data) Report Created: Fri 19 July 2024 17:14 GMT+10

[] Ranking at each section and finish

No data available at this section -0-----

No data available NA

SCN Saddle cloth number DNF Did not finish DNT

Did not track



Page 4/15

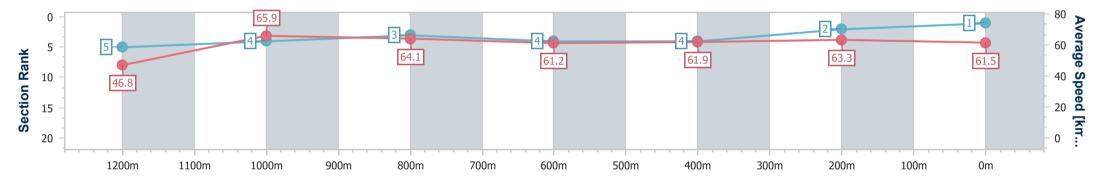
Horse/Jockey Name	Crazy Brave		
Final Rank	1	0	
Fastest Section Time (Section)	0:10.94 (1200m)		
Top Speed [km/h] (Section)	66.4 (1200m)		
Race State	Finished	Т	

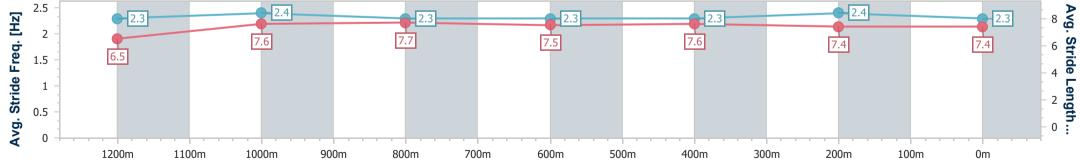
Race 8: GORDON'S GIN Class 2 Handicap - 1350m



19 July 2024 - 16:34 Track Rating: Good 4, Weather: Fine, Rail Position: +8m Entire

Section	Overall	1200m	1000m	800m	600m	400m	200m
Section Times	1:20.13 [1] (0:11.53)	1:08.60 [5] (0:10.94)	0:57.66 [4] (0:11.28)	0:46.38 [3] (0:11.77)	0:34.61 [4] (0:11.59)	0:23.02 [4] (0:11.34)	0:11.68 [2] (0:11.68)
Average Speed [km/h]	46.8	65.9	64.1	61.2	61.9	63.3	61.5
Top Speed [km/h]	66.4	66.4	65.6	61.9	62.7	65.1	64.4
Avg. Dist. to Rail [m]	2.1	0.9	1.0	0.5	0.8	1.1	0.7
Avg. Stride Freq. [Hz]	2.3	2.4	2.3	2.3	2.3	2.4	2.3
Avg. Stride Length [m]	6.5	7.6	7.7	7.5	7.6	7.4	7.4





Report Created: Fri 19 July 2024 17:14 GMT+10

[] Ranking at each section and finish

-:--- No data available at this section

NA No data available



Page 5/15

	Horse/Jockey Name	Inca Trail		
	Final Rank	2		
	Fastest Section Time (Section)	0:10.79 (1200m)		
	Top Speed [km/h] (Section)	68.4 (1200m)		
	Race State	Finished		

Race 8: GORDON'S GIN Class 2 Handicap - 1350m



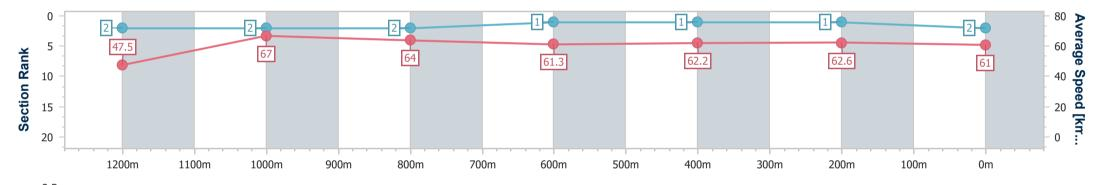
Page 6/15

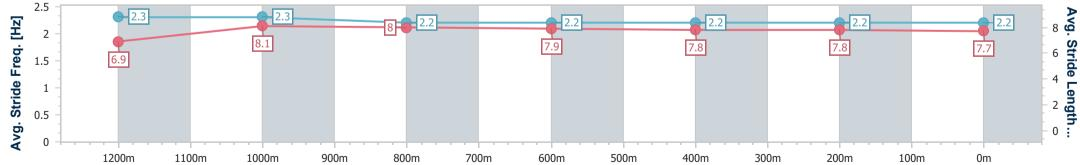
19 July 2024 - 16:34 Track Rating: Good 4, Weather: Fine, Rail Position: +8m Entire

data processed by

Section	Overall	1200m	1000m	800m	600m	400m	200m
Section Times	1:20.14 [2] (0:11.41)	1:08.73 [2] (0:10.79)	0:57.94 [2] (0:11.27)	0:46.67 [2] (0:11.77)	0:34.90 [1] (0:11.59)	0:23.31 [1] (0:11.50)	0:11.81 [1] (0:11.81)
Average Speed [km/h]	47.5	67.0	64.0	61.3	62.2	62.6	61.0
Top Speed [km/h]	66.4	68.4	65.6	62.5	62.6	63.1	61.9
Avg. Dist. to Rail [m]	2.1	2.3	1.2	0.8	0.4	1.1	1.0
Avg. Stride Freq. [Hz]	2.3	2.3	2.2	2.2	2.2	2.2	2.2
Avg. Stride Length [m]	6.9	8.1	8.0	7.9	7.8	7.8	7.7

RACING QUEENSLAND





Report Created: Fri 19 July 2024 17:14 GMT+10

[] Ranking at each section and finish

-:--- No data available at this section

NA No data available

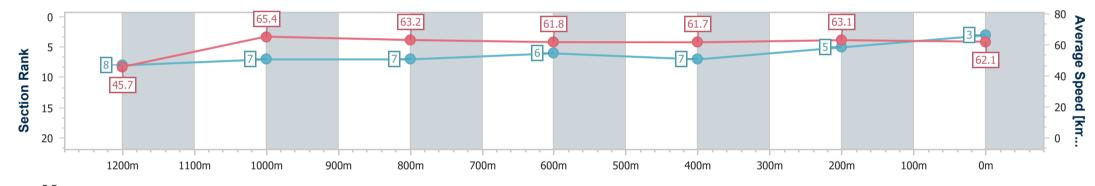
		Horse/Jockey Name	American Phireball	
	Final Rank	3	0	
	Fastest Section Time (Section)	0:11.00 (1200m)	0	
	Top Speed [km/h] (Section)	66.9 (1200m)		
		Race State	Finished	

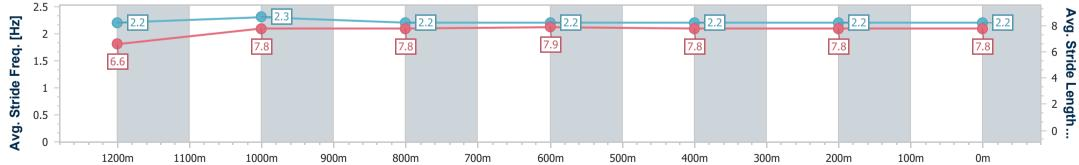
Race 8: GORDON'S GIN Class 2 Handicap - 1350m



19 July 2024 - 16:34 Track Rating: Good 4, Weather: Fine, Rail Position: +8m Entire

Section	Overall	1200m	1000m	800m	600m	400m	200m
Section Times	1:20.24 [3] (0:11.80)	1:08.44 [8] (0:11.00)	0:57.44 [7] (0:11.37)	0:46.07 [7] (0:11.60)	0:34.47 [6] (0:11.53)	0:22.94 [7] (0:11.33)	0:11.61 [5] (0:11.61)
Average Speed [km/h]	45.7	65.4	63.2	61.8	61.7	63.1	62.1
Top Speed [km/h]	64.4	66.9	64.8	62.0	62.5	64.6	64.2
Avg. Dist. to Rail [m]	1.5	0.7	0.2	2.0	1.8	1.9	1.0
Avg. Stride Freq. [Hz]	2.2	2.3	2.2	2.2	2.2	2.2	2.2
Avg. Stride Length [m]	6.6	7.8	7.8	7.9	7.8	7.8	7.8





Report Created: Fri 19 July 2024 17:14 GMT+10

[] Ranking at each section and finish

-:--- No data available at this section

NA No data available



Page 7/15

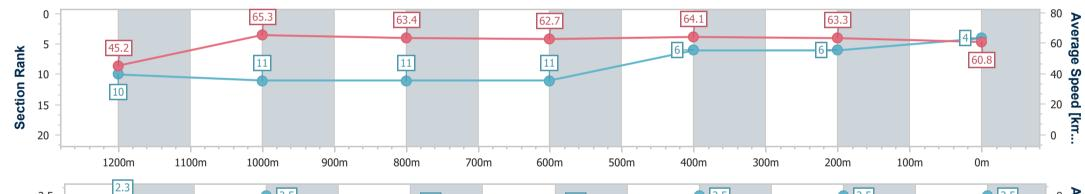
Horse/Jockey Name	Admonish	
Final Rank	4	0
Fastest Section Time (Section)	0:11.04 (1200m)	U
Top Speed [km/h] (Section)	67.4 (1200m)	
Race State	Finished	

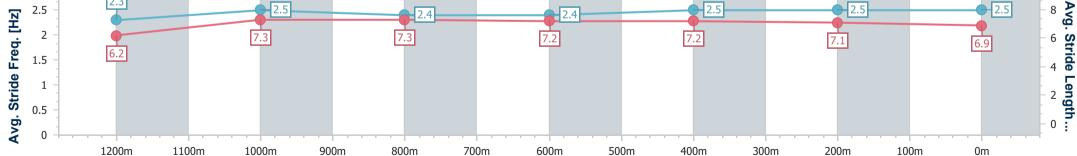
Race 8: GORDON'S GIN Class 2 Handicap - 1350m



19 July 2024 - 16:34 Track Rating: Good 4, Weather: Fine, Rail Position: +8m Entire

Section	Overall	1200m	1000m	800m	600m	400m	200m			
Section Times	1:20.43 [4] (0:12.02)	1:08.41 [10] (0:11.04)	0:57.37 [11] (0:11.37)	0:46.00 [11] (0:11.54)	0:34.46 [11] (0:11.23)	0:23.23 [6] (0:11.43)	0:11.80 [6] (0:11.80)			
Average Speed [km/h]	45.2	65.3	63.4	62.7	64.1	63.3	60.8			
Top Speed [km/h]	62.4	67.4	64.5	64.8	65.2	64.9	63.6			
Avg. Dist. to Rail [m]	5.3	1.3	1.7	1.1	0.9	2.9	4.3			
Avg. Stride Freq. [Hz]	2.3	2.5	2.4	2.4	2.5	2.5	2.5			
Avg. Stride Length [m]	6.2	7.3	7.3	7.2	7.2	7.1	6.9			





Report Created: Fri 19 July 2024 17:14 GMT+10

[] Ranking at each section and finish

-:--- No data available at this section

NA No data available



Page 8/15

Horse/Jockey Name	Prophets De'vine
Final Rank	5
Fastest Section Time (Section)	0:10.99 (1200m)
Top Speed [km/h] (Section)	66.9 (1200m)
Race State	Finished

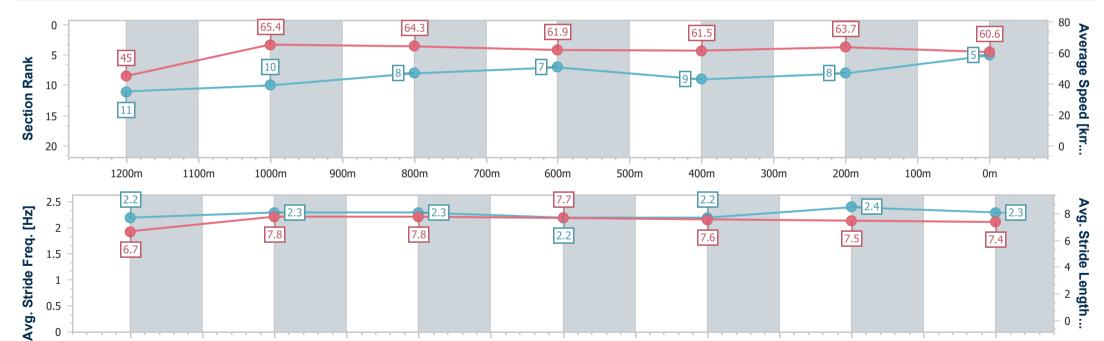
Race 8: GORDON'S GIN Class 2 Handicap - 1350m



19 July 2024 - 16:34 Track Rating: Good 4, Weather: Fine, Rail Position: +8m Entire

Section	Overall	1200m	1000m	800m	600m	400m	200m			
Section Times	1:20.61 [5] (0:12.03)	1:08.58 [11] (0:10.99)	0:57.59 [10] (0:11.17)	0:46.42 [8] (0:11.61)	0:34.81 [7] (0:11.62)	0:23.19 [9] (0:11.29)	0:11.90 [8] (0:11.90)			
Average Speed [km/h]	45.0	65.4	64.3	61.9	61.5	63.7	60.6			
Top Speed [km/h]	63.2	66.9	64.9	62.5	62.5	64.7	63.7			
Avg. Dist. to Rail [m]	4.0	0.4	0.4	0.9	1.2	0.8	0.6			
Avg. Stride Freq. [Hz]	2.2	2.3	2.3	2.2	2.2	2.4	2.3			
Avg. Stride Length [m]	6.7	7.8	7.8	7.7	7.6	7.5	7.4			

Ĵ



600m

400m

300m

200m

100m

data processed by

0m

Page 9/15

500m

Report Created: Fri 19 July 2024 17:14 GMT+10

1100m

1000m

900m

800m

700m

1200m

Ranking at each section and finish 11

No data available at this section -0----

No data available NA

0

Horse/Jockey Name	Templemore
Final Rank	6
Fastest Section Time (Section)	0:11.17 (1200m)
Top Speed [km/h] (Section)	67.8 (1200m)
Race State	Finished

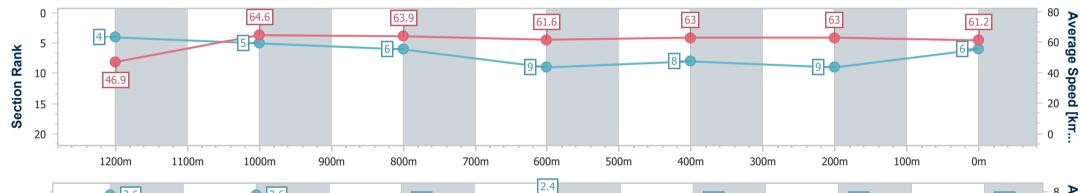
Race 8: GORDON'S GIN Class 2 Handicap - 1350m

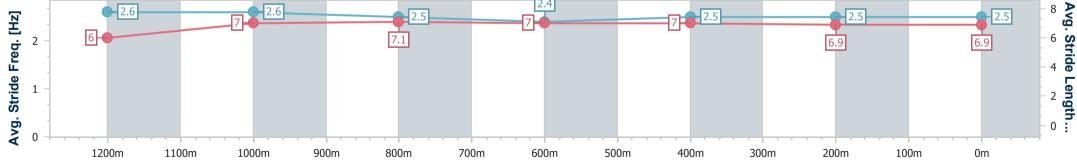


19 July 2024 - 16:34 Track Rating: Good 4, Weather: Fine, Rail Position: +8m Entire

Section	Overall	1200m	1000m	800m	600m	400m	200m			
Section Times	1:20.65 [6] (0:11.51)	1:09.14 [4] (0:11.17)	0:57.97 [5] (0:11.36)	0:46.61 [6] (0:11.80)	0:34.81 [9] (0:11.51)	0:23.30 [8] (0:11.55)	0:11.75 [9] (0:11.75)			
Average Speed [km/h]	46.9	64.6	63.9	61.6	63.0	63.0	61.2			
Top Speed [km/h]	64.8	67.8	65.2	62.8	64.0	64.5	63.6			
Avg. Dist. to Rail [m]	0.5	1.9	3.4	2.7	2.1	3.7	7.5			
Avg. Stride Freq. [Hz]	2.6	2.6	2.5	2.4	2.5	2.5	2.5			
Avg. Stride Length [m]	6.0	7.0	7.1	7.0	7.0	6.9	6.9			

Ű





Report Created: Fri 19 July 2024 17:14 GMT+10

[] Ranking at each section and finish

-:--- No data available at this section

NA No data available



Page 10/15

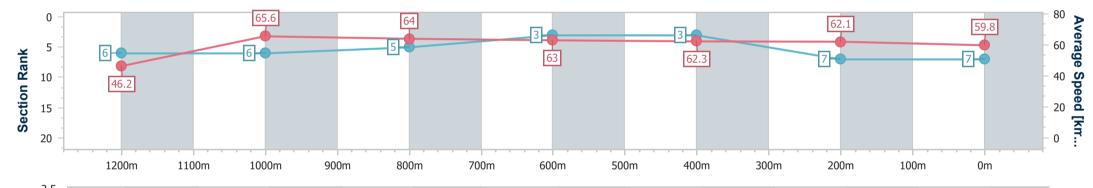
Horse/Jockey Name	Mighty Judd
Final Rank	7
Fastest Section Time (Section)	0:11.05 (1200m)
Top Speed [km/h] (Section)	66.6 (1200m)
Race State	Finished

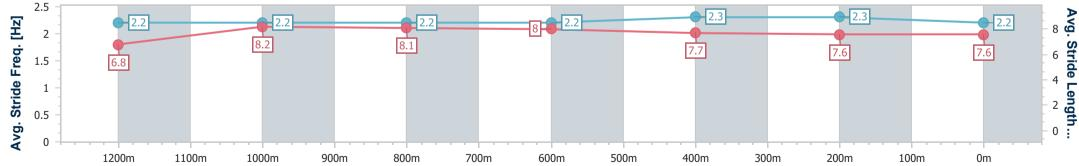
Race 8: GORDON'S GIN Class 2 Handicap - 1350m



19 July 2024 - 16:34 Track Rating: Good 4, Weather: Fine, Rail Position: +8m Entire

Section	Overall	1200m	1000m	800m	600m	400m	200m			
Section Times	1:20.70 [7] (0:11.67)	1:09.03 [6] (0:11.05)	0:57.98 [6] (0:11.26)	0:46.72 [5] (0:11.45)	0:35.27 [3] (0:11.62)	0:23.65 [3] (0:11.61)	0:12.04 [7] (0:12.04)			
Average Speed [km/h]	46.2	65.6	64.0	63.0	62.3	62.1	59.8			
Top Speed [km/h]	63.0	66.6	64.9	64.8	62.9	62.9	62.0			
Avg. Dist. to Rail [m]	4.8	1.8	1.4	0.8	0.8	1.6	3.5			
Avg. Stride Freq. [Hz]	2.2	2.2	2.2	2.2	2.3	2.3	2.2			
Avg. Stride Length [m]	6.8	8.2	8.1	8.0	7.7	7.6	7.6			





Report Created: Fri 19 July 2024 17:14 GMT+10

[] Ranking at each section and finish

-:--- No data available at this section

NA No data available



Page 11/15

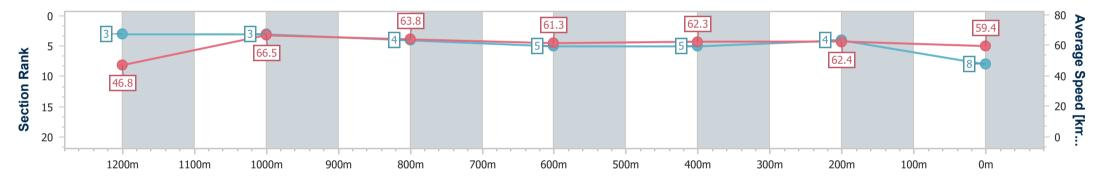
Horse/Jockey Name	Rolling Rock	
Final Rank	8	0
Fastest Section Time (Section)	0:10.90 (1200m)	
Top Speed [km/h] (Section)	68.0 (1200m)	
Race State	Finished	

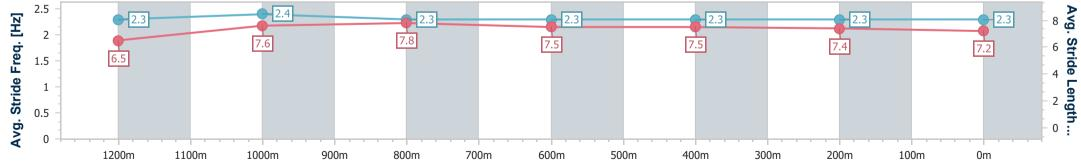
Race 8: GORDON'S GIN Class 2 Handicap - 1350m



19 July 2024 - 16:34 Track Rating: Good 4, Weather: Fine, Rail Position: +8m Entire

Section	Overall	1200m	1000m	800m	600m	400m	200m			
Section Times	1:20.74 [8] (0:11.50)	1:09.24 [3] (0:10.90)	0:58.34 [3] (0:11.37)	0:46.97 [4] (0:11.81)	0:35.16 [5] (0:11.56)	0:23.60 [5] (0:11.43)	0:12.17 [4] (0:12.17)			
Average Speed [km/h]	46.8	66.5	63.8	61.3	62.3	62.4	59.4			
Top Speed [km/h]	64.5	68.0	66.4	61.9	63.5	64.0	62.0			
Avg. Dist. to Rail [m]	2.9	3.3	2.5	2.4	1.0	1.4	1.3			
Avg. Stride Freq. [Hz]	2.3	2.4	2.3	2.3	2.3	2.3	2.3			
Avg. Stride Length [m]	6.5	7.6	7.8	7.5	7.5	7.4	7.2			





Report Created: Fri 19 July 2024 17:14 GMT+10

[] Ranking at each section and finish

-:--- No data available at this section

NA No data available



Page 12/15

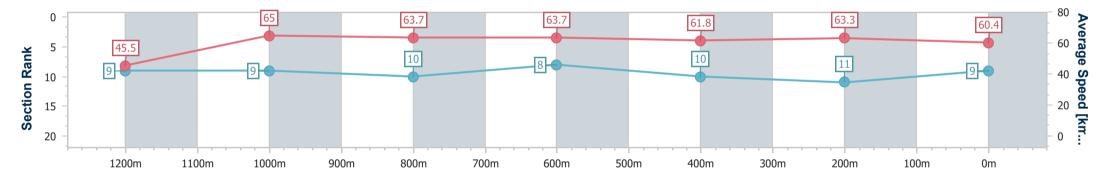
		Horse/Jockey Name	Lara's Laulet	
		Final Rank	9	0
		Fastest Section Time (Section)	0:11.12 (1200m)	0
		Top Speed [km/h] (Section)	65.9 (1200m)	
		Race State	Finished	

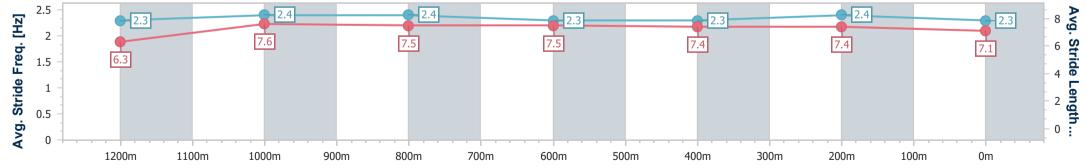
Race 8: GORDON'S GIN Class 2 Handicap - 1350m



19 July 2024 - 16:34 Track Rating: Good 4, Weather: Fine, Rail Position: +8m Entire

Section	Overall	1200m	1000m	800m	600m	400m	200m
Section Times	1:20.88 [9] (0:11.89)	1:08.99 [9] (0:11.12)	0:57.87 [9] (0:11.38)	0:46.49 [10] (0:11.41)	0:35.08 [8] (0:11.72)	0:23.36 [10] (0:11.45)	0:11.91 [11] (0:11.91)
Average Speed [km/h]	45.5	65.0	63.7	63.7	61.8	63.3	60.4
Top Speed [km/h]	63.6	65.9	65.3	65.6	63.2	64.3	63.0
Avg. Dist. to Rail [m]	2.7	1.8	2.8	2.0	1.9	3.3	6.1
Avg. Stride Freq. [Hz]	2.3	2.4	2.4	2.3	2.3	2.4	2.3
Avg. Stride Length [m]	6.3	7.6	7.5	7.5	7.4	7.4	7.1





Report Created: Fri 19 July 2024 17:14 GMT+10

[] Ranking at each section and finish

-:--- No data available at this section

NA No data available



Page 13/15

	Horse/Jockey Name	Smart Recognition		
	Final Rank	10		
	Fastest Section Time (Section)	0:10.74 (1200m)	U	F
	Top Speed [km/h] (Section)	67.7 (1200m)		
	Race State	Finished		Track

Race 8: GORDON'S GIN Class 2 Handicap - 1350m

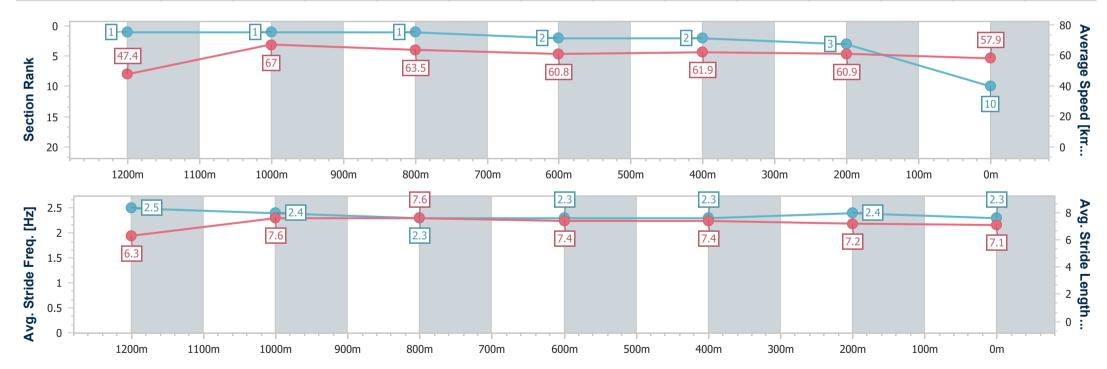


Page 14/15

data processed by

19 July 2024 - 16:34 Track Rating: Good 4, Weather: Fine, Rail Position: +8m Entire

Section	Overall	1200m	1000m	800m	600m	400m	200m
Section Times	1:21.00 [10] (0:11.38)	1:09.62 [1] (0:10.74)	0:58.88 [1] (0:11.34)	0:47.54 [1] (0:11.79)	0:35.75 [2] (0:11.59)	0:24.16 [2] (0:11.71)	0:12.45 [3] (0:12.45)
Average Speed [km/h]	47.4	67.0	63.5	60.8	61.9	60.9	57.9
Top Speed [km/h]	67.1	67.7	66.2	61.9	62.4	62.0	60.8
Avg. Dist. to Rail [m]	0.8	1.3	0.4	0.8	1.2	1.9	1.1
Avg. Stride Freq. [Hz]	2.5	2.4	2.3	2.3	2.3	2.4	2.3
Avg. Stride Length [m]	6.3	7.6	7.6	7.4	7.4	7.2	7.1



Report Created: Fri 19 July 2024 17:14 GMT+10

[] Ranking at each section and finish

-:--- No data available at this section

NA No data available

	Horse/Jockey Name	Lucky Jess		
	Final Rank	11		
	Fastest Section Time (Section)	0:11.11 (1200m)	U	R
	Top Speed [km/h] (Section)	67.0 (1200m)		
	Race State	Finished		Track

Race 8: GORDON'S GIN Class 2 Handicap - 1350m

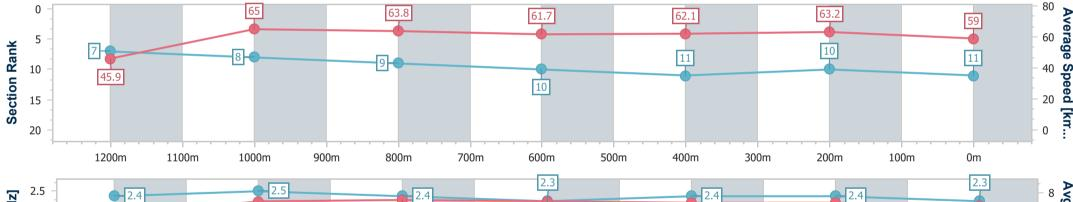


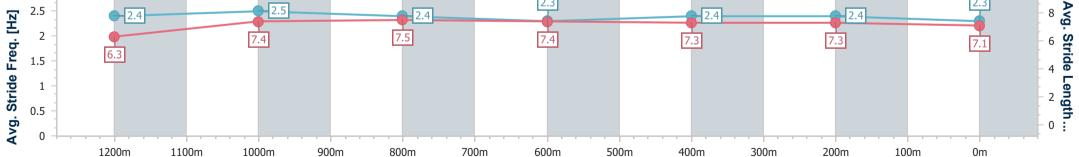
Page 15/15

data processed by

19 July 2024 - 16:34 Track Rating: Good 4, Weather: Fine, Rail Position: +8m Entire

Section	Overall	1200m	1000m	800m	600m	400m	200m			
Section Times	1:21.15 [11] (0:11.75)	1:09.40 [7] (0:11.11)	0:58.29 [8] (0:11.34)	0:46.95 [9] (0:11.77)	0:35.18 [10] (0:11.60)	0:23.58 [11] (0:11.37)	0:12.21 [10] (0:12.21)			
Average Speed [km/h]	45.9	65.0	63.8	61.7	62.1	63.2	59.0			
Top Speed [km/h]	64.4	67.0	65.7	62.4	64.1	64.5	62.7			
Avg. Dist. to Rail [m]	1.5	1.7	2.5	1.7	0.6	1.1	1.9			
Avg. Stride Freq. [Hz]	2.4	2.5	2.4	2.3	2.4	2.4	2.3			
Avg. Stride Length [m]	6.3	7.4	7.5	7.4	7.3	7.3	7.1			





Report Created: Fri 19 July 2024 17:14 GMT+10

[] Ranking at each section and finish

-:--- No data available at this section

NA No data available