

Race 9: LADBROKES BLACKBOOK BENCHMARK 55 Handicap - 1500m

18 July 2024 - 16:12



Track Rating: Soft 5, Weather: Fine, Rail Position: True

Secti Field		s				Overall 1:29.20 (0:07.61)	1400m 1:21.59 (0:10.60)	1200m 1:10.99 (0:10.63)	1000m 1:00.36 (0:11.45)	800m 0:48.91 (0:11.91)	600m 0:37.00 (0:12.18)	400m 0:24.82 (0:12.44)	Last 600m 0:37.00	
Rank	ТА	B Horse/Jockey	Barrier	Top Speed [km/h]	Fastest Section									Distance Travelled [m]
1	2	LAST ROYAL	6	69.2	0:07.61	1:29.20 [1]	1:21.59 [1]	1:10.93 [3]	1:00.08 [6]	0:48.55 [5]	0:36.76 [5]	0:24.71 [3]	0:36.76	
		Ashley Butler		1200m	Overall	(0:07.61)	(0:10.66)	(0:10.85)	(0:11.53)	(0:11.79)	(0:12.05)	(0:12.33)		
2	3	STADIUM OF LIGHT	3	69.8	0:08.00	1:29.49 [2]	1:21.49 [6]	1:10.83 [7]	1:00.24 [7]	0:48.76 [7]	0:36.85 [7]	0:24.64 [8]	0:36.85	-5
		Scott Sheargold		1200m	Overall	(0:08.00)	(0:10.66)	(0:10.59)	(0:11.48)	(0:11.91)	(0:12.21)	(0:12.44)		
3	16	VOLARCHI	7	69.5	0:08.12	1:29.99 [3]	1:21.87 [8]	1:11.05 [8]	1:00.42 [9]	0:48.78 [9]	0:37.07 [10]	0:24.98 [11]	0:37.07	-8
		Jackson Murphy		1200m	Overall	(0:08.12)	(0:10.82)	(0:10.63)	(0:11.64)	(0:11.71)	(0:12.09)	(0:12.40)		
4	5	FERUS	16	70.2	0:08.49	1:30.07 [4]	1:21.58 [10]	1:11.04 [10]	1:00.29 [10]	0:48.83 [10]	0:37.27 [9]	0:25.25 [7]	0:37.27	+3
		Leah Martyn		1400m	Overall	(0:08.49)	(0:10.54)	(0:10.75)	(0:11.46)	(0:11.56)	(0:12.02)	(0:12.57)		
5	1	BATTLE ROYALE	2	71.4	0:07.88	1:30.36 [5]	1:22.48 [4]	1:11.95 [5]	1:01.52 [1]	0:50.07 [1]	0:38.15 [2]	0:25.92 [2]	0:38.15	-4
		Justin Huxtable		1200m	Overall	(0:07.88)	(0:10.53)	(0:10.43)	(0:11.45)	(0:11.92)	(0:12.23)	(0:12.79)		
6	9	SIZZLING SAMURAI	10	71.3	0:08.52	1:30.40 [6]	1:21.88 [11]	1:11.42 [9]	1:00.90 [8]	0:49.48 [8]	0:37.62 [8]	0:25.42 [9]	0:37.62	-7
		Nathan Thomas		1200m	Overall	(0:08.52)	(0:10.46)	(0:10.52)	(0:11.42)	(0:11.86)	(0:12.20)	(0:12.46)		
7	15	PLUCKERCARN	15	69.6	0:08.60	1:30.53 [7]	1:21.93 [12]	1:11.19 [12]	1:00.39 [12]	0:49.06 [12]	0:37.46 [12]	0:25.53 [10]	0:37.46	-7
		Denicious Smith		1400m	Overall	(0:08.60)	(0:10.74)	(0:10.80)	(0:11.33)	(0:11.60)	(0:11.93)	(0:12.42)		
8	14	LITTLE RED PEPPER	14	70.3	0:09.27	1:30.75 [8]	1:21.48 [14]	1:10.89 [14]	1:00.51 [13]	0:49.16 [13]	0:37.45 [13]	0:25.11 [14]	0:37.45	-1
		Isabella Teh		1200m	Overall	(0:09.27)	(0:10.59)	(0:10.38)	(0:11.35)	(0:11.71)	(0:12.34)	(0:12.34)		
9	13	PURPOSE 'N' VISION	8	72.5	0:08.01	1:31.03 [9]	1:23.02 [7]	1:12.82 [1]	1:02.12 [3]	0:50.50 [4]	0:38.61 [3]	0:26.41 [4]	0:38.61	+3
		Chelsea Jokic		1400m	Overall	(0:08.01)	(0:10.20)	(0:10.70)	(0:11.62)	(0:11.89)	(0:12.20)	(0:12.82)		
10	8	IT'S BEEN A TREK	13	68.8	0:08.26	1:31.15 [10]	1:22.89 [9]	1:12.11 [11]	1:01.31 [11]	0:49.73 [11]	0:38.18 [11]	0:25.54 [13]	0:38.18	+1
		Graham Kliese		1400m	Overall	(0:08.26)	(0:10.78)	(0:10.80)	(0:11.58)	(0:11.55)	(0:12.64)	(0:12.73)		

Scratched: Roznamla (#6), Spontaneous Choice (#10)

Report Created: Thu 18 July 2024 16:41 GMT+10 (Note: Timing is based on position data)

- [] Ranking at each section and finish
- -:--- No data available at this section

NA No data available

SCN Saddle cloth number

DNF Did not finish

DNT Did not track



Page 1/18



Race 9: LADBROKES BLACKBOOK BENCHMARK 55 Handicap - 1500m

18 July 2024 - 16:12



Track Rating: Soft 5, Weather: Fine, Rail Position: True

Sectio Field		6				Overall 1:29.20 (0:07.61)	1400m 1:21.59 (0:10.60)	1200m 1:10.99 (0:10.63)	1000m 1:00.36 (0:11.45)	800m 0:48.91 (0:11.91)	600m 0:37.00 (0:12.18)	400m 0:24.82 (0:12.44)	Last 600m 0:37.00	
Rank	TAE	3 Horse/Jockey	Barrier	Top Speed [km/h]	Fastest Section									Distance Travelled [m]
11	4	DELANCY	4	70.9	0:07.86	1:31.32 [11]	1:23.46 [3]	1:13.00 [4]	1:02.43 [2]	0:50.96 [2]	0:39.12 [1]	0:26.94 [1]	0:39.12	-4
		Ryan Wiggins		1400m	Overall	(0:07.86)	(0:10.46)	(0:10.57)	(0:11.47)	(0:11.84)	(0:12.18)	(0:13.03)		
12	12	MISS WHITE	9	68.7	0:08.76	1:31.39 [12]	1:22.63 [13]	1:11.67 [13]	1:01.06 [14]	0:49.66 [14]	0:38.01 [14]	0:25.82 [12]	0:38.01	-11
		Zac Sprie		1200m	Overall	(0:08.76)	(0:10.96)	(0:10.61)	(0:11.40)	(0:11.65)	(0:12.19)	(0:12.60)		
13	7	HEADLANDER	1	70.0	0:07.91	1:31.41 [13]	1:23.50 [5]	1:12.88 [6]	1:02.32 [5]	0:50.89 [3]	0:38.98 [4]	0:26.70 [6]	0:38.98	-8
		Lacey Morrison		1200m	Overall	(0:07.91)	(0:10.62)	(0:10.56)	(0:11.43)	(0:11.91)	(0:12.28)	(0:12.73)		
14	11	ICE BOUND	12	71.1	0:07.85	1:31.75 [14]	1:23.90 [2]	1:13.54 [1]	1:02.69 [4]	0:51.05 [6]	0:39.21 [6]	0:27.06 [5]	0:39.21	+5
		Chris Whiteley		1400m	Overall	(0:07.85)	(0:10.36)	(0:10.85)	(0:11.64)	(0:11.84)	(0:12.15)	(0:13.10)		

Scratched: Roznamla (#6), Spontaneous Choice (#10)

Report Created: Thu 18 July 2024 16:41 GMT+10 (Note: Timing is based on position data)

[] Ranking at each section and finish

-:--- No data available at this section

NA No data available

SCNSaddle cloth numberDNFDid not finish

DNT Did not track



Page 2/18



Race 9: LADBROKES BLACKBOOK BENCHMARK 55 Handicap - 1500m

18 July 2024 - 16:12



Track Rating: Soft 5, Weather: Fine, Rail Position: True

Sectio Field		3				200m 0:12.38 (0:12.38)			Last 600r 0:37.00	n
Rank	TAE	B Horse/Jockey	Barrier	Top Speed [km/h]	Fastest Section		Margin			Distance Travelled [m]
1	2	LAST ROYAL	6	69.2	0:07.61	0:12.38 [1]	1:29.20		0:36.76	
		Ashley Butler		1200m	Overall	(0:12.38)				
2	3	STADIUM OF LIGHT	3	69.8	0:08.00	0:12.20 [3]	1.71L		0:36.85	-5
		Scott Sheargold		1200m	Overall	(0:12.20)				
3	16	VOLARCHI	7	69.5	0:08.12	0:12.58 [5]	4.67L		0:37.07	-8
		Jackson Murphy		1200m	Overall	(0:12.58)				
4	5	FERUS	16	70.2	0:08.49	0:12.68 [4]	5.09L		0:37.27	+3
		Leah Martyn		1400m	Overall	(0:12.68)				
5	1	BATTLE ROYALE	2	71.4	0:07.88	0:13.13 [2]	6.8L		0:38.15	-4
		Justin Huxtable		1200m	Overall	(0:13.13)				
6	9	SIZZLING SAMURAI	10	71.3	0:08.52	0:12.96 [8]	7.05L		0:37.62	-7
		Nathan Thomas		1200m	Overall	(0:12.96)				
7	15	PLUCKERCARN	15	69.6	0:08.60	0:13.11 [7]	7.85L		0:37.46	-7
		Denicious Smith		1400m	Overall	(0:13.11)				
8	14	LITTLE RED PEPPER	14	70.3	0:09.27	0:12.77 [12]	9.11L		0:37.45	-1
		Isabella Teh		1200m	Overall	(0:12.77)				
9	13	PURPOSE 'N' VISION	8	72.5	0:08.01	0:13.59 [10]	10.74L		0:38.61	+3
		Chelsea Jokic		1400m	Overall	(0:13.59)				
10	8	IT'S BEEN A TREK	13	68.8	0:08.26	0:12.81 [14]	11.49L		0:38.18	+1
		Graham Kliese		1400m	Overall	(0:12.81)				

Scratched: Roznamla (#6), Spontaneous Choice (#10)

Report Created: Thu 18 July 2024 16:41 GMT+10 (Note: Timing is based on position data)

- [] Ranking at each section and finish
- No data available at this section -0-----

No data available NA

SCN Saddle cloth number DNF Did not finish DNT

Did not track



Page 3/18



Race 9: LADBROKES BLACKBOOK BENCHMARK 55 Handicap - 1500m

18 July 2024 - 16:12



Track Rating: Soft 5, Weather: Fine, Rail Position: True

Sectio Field		3				200m 0:12.38 (0:12.38)			Last 600m 0:37.00	
Rank	ТАВ	B Horse/Jockey	Barrier	Top Speed [km/h]	Fastest Section		Margin			Distance Travelled [m]
11	4	DELANCY	4	70.9	0:07.86	0:13.91 [6]	12.47L		0:39.12	-4
		Ryan Wiggins		1400m	Overall	(0:13.91)				
12	12	MISS WHITE	9	68.7	0:08.76	0:13.22 [13]	12.89L		0:38.01	-11
		Zac Sprie		1200m	Overall	(0:13.22)				
13	7	HEADLANDER	1	70.0	0:07.91	0:13.97 [9]	12.97L		0:38.98	-8
		Lacey Morrison		1200m	Overall	(0:13.97)				
14	11	ICE BOUND	12	71.1	0:07.85	0:13.96 [11]	14.99L		0:39.21	+5
		Chris Whiteley		1400m	Overall	(0:13.96)				

Scratched: Roznamla (#6), Spontaneous Choice (#10)

Report Created: Thu 18 July 2024 16:41 GMT+10 (Note: Timing is based on position data)

- [] Ranking at each section and finish
- -:--- No data available at this section

NA No data available


SCN Saddle cloth number DNF Did not finish

DNT Did not track



Page 4/18

Horse/Jockey Name	Last Royal
Final Rank	1
Fastest Section Time (Section)	0:07.61 (Overall)
Top Speed [km/h] (Section)	69.2 (1200m)
Race State	Finished





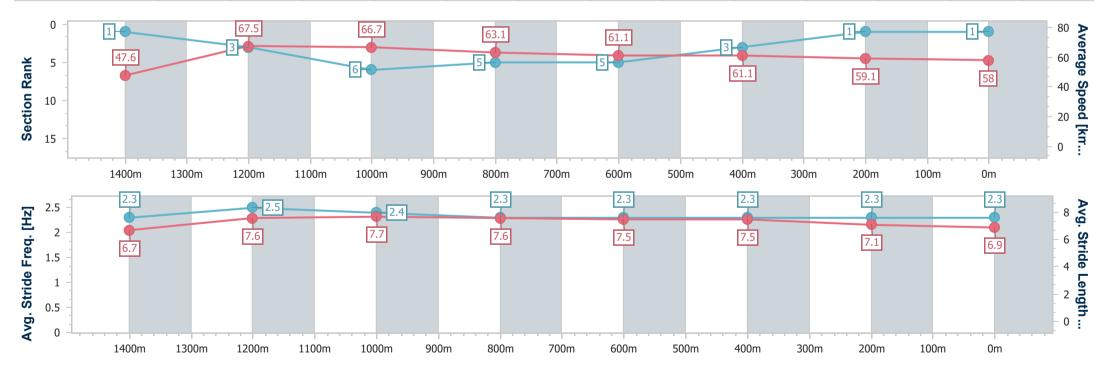
Page 5/18

data processed by

18 July 2024 - 16:12 Track Rating: Soft 5, Weather: Fine, Rail Position: True

Section	Overall	1400m	1200m	1000m	800m	600m	400m	200m			
Section Times	1:29.20 [1] (0:07.61)	1:21.59 [1] (0:10.66)	1:10.93 [3] (0:10.85)	1:00.08 [6] (0:11.53)	0:48.55 [5] (0:11.79)	0:36.76 [5] (0:12.05)	0:24.71 [3] (0:12.33)	0:12.38 [1] (0:12.38)			
Average Speed [km/h]	47.6	67.5	66.7	63.1	61.1	61.1	59.1	58.0			
Top Speed [km/h]	63.4	68.9	69.2	66.3	62.5	62.9	60.9	60.8			
Avg. Dist. to Rail [m]	5.9	3.8	2.0	2.7	3.7	3.5	5.3	7.2			
Avg. Stride Freq. [Hz]	2.3	2.5	2.4	2.3	2.3	2.3	2.3	2.3			
Avg. Stride Length [m]	6.7	7.6	7.7	7.6	7.5	7.5	7.1	6.9			

RACING



Report Created: Thu 18 July 2024 16:41 GMT+10

[] Ranking at each section and finish

-:--- No data available at this section

NA No data available

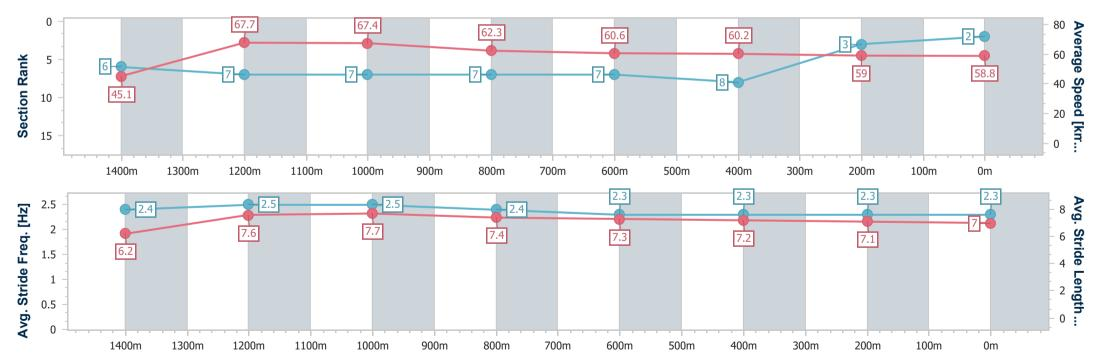
Horse/Jockey Name	Stadium Of Light
Final Rank	2
Fastest Section Time (Section)	0:08.00 (Overall)
Top Speed [km/h] (Section)	69.8 (1200m)
Race State	Finished





18 July 2024 - 16:12 Track Rating: Soft 5, Weather: Fine, Rail Position: True

Section	Overall	1400m	1200m	1000m	800m	600m	400m	200m			
Section Times	1:29.49 [2] (0:08.00)	1:21.49 [6] (0:10.66)	1:10.83 [7] (0:10.59)	1:00.24 [7] (0:11.48)	0:48.76 [7] (0:11.91)	0:36.85 [7] (0:12.21)	0:24.64 [8] (0:12.44)	0:12.20 [3] (0:12.20)			
Average Speed [km/h]	45.1	67.7	67.4	62.3	60.6	60.2	59.0	58.8			
Top Speed [km/h]	63.6	68.9	69.8	65.2	61.5	62.4	60.5	59.8			
Avg. Dist. to Rail [m]	0.6	1.1	2.0	1.2	2.3	3.5	8.1	10.7			
Avg. Stride Freq. [Hz]	2.4	2.5	2.5	2.4	2.3	2.3	2.3	2.3			
Avg. Stride Length [m]	6.2	7.6	7.7	7.4	7.3	7.2	7.1	7.0			



Report Created: Thu 18 July 2024 16:41 GMT+10

[] Ranking at each section and finish

-:--- No data available at this section

NA No data available



Page 6/18

Horse/Jockey Name	Volarchi
Final Rank	3
Fastest Section Time (Section)	0:08.12 (Overall)
Top Speed [km/h] (Section)	69.5 (1200m)
Race State	Finished

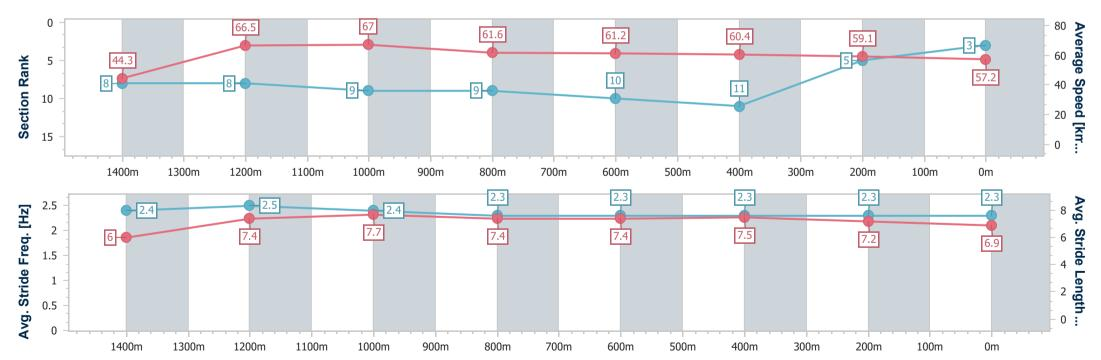




18 July 2024 - 16:12 Track Rating: Soft 5, Weather: Fine, Rail Position: True

Section	Overall	1400m	1200m	1000m	800m	600m	400m	200m			
Section Times	1:29.99 [3] (0:08.12)	1:21.87 [8] (0:10.82)	1:11.05 [8] (0:10.63)	1:00.42 [9] (0:11.64)	0:48.78 [9] (0:11.71)	0:37.07 [10] (0:12.09)	0:24.98 [11] (0:12.40)	0:12.58 [5] (0:12.58)			
Average Speed [km/h]	44.3	66.5	67.0	61.6	61.2	60.4	59.1	57.2			
Top Speed [km/h]	63.6	69.1	69.5	65.0	62.6	61.9	60.7	58.4			
Avg. Dist. to Rail [m]	1.0	3.1	2.6	1.5	1.7	1.7	8.7	10.7			
Avg. Stride Freq. [Hz]	2.4	2.5	2.4	2.3	2.3	2.3	2.3	2.3			
Avg. Stride Length [m]	6.0	7.4	7.7	7.4	7.4	7.5	7.2	6.9			

RACING



Report Created: Thu 18 July 2024 16:41 GMT+10

[] Ranking at each section and finish

-:--- No data available at this section

NA No data available



Page 7/18

Horse/Jockey Name	Ferus
Final Rank	4
Fastest Section Time (Section)	0:08.49 (Overall)
Top Speed [km/h] (Section)	70.2 (1400m)
Race State	Finished

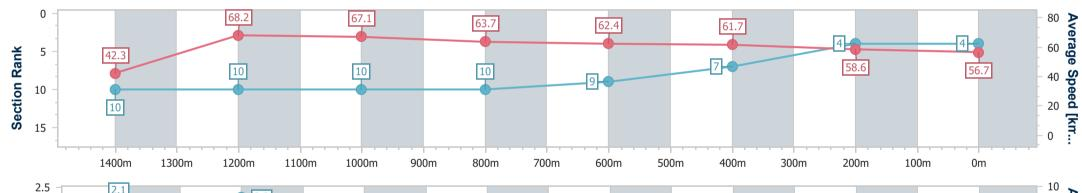


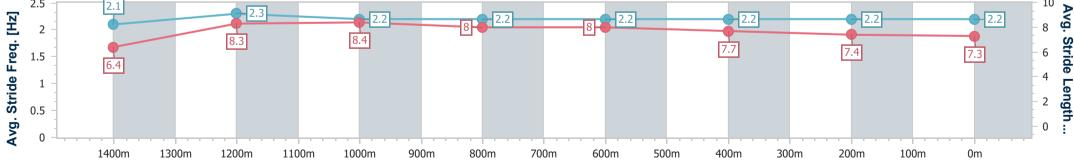


18 July 2024 - 16:12 Track Rating: Soft 5, Weather: Fine, Rail Position: True

Section	Overall	1400m	1200m	1000m	800m	600m	400m	200m			
Section Times	1:30.07 [4] (0:08.49)	1:21.58 [10] (0:10.54)	1:11.04 [10] (0:10.75)	1:00.29 [10] (0:11.46)	0:48.83 [10] (0:11.56)	0:37.27 [9] (0:12.02)	0:25.25 [7] (0:12.57)	0:12.68 [4] (0:12.68)			
Average Speed [km/h]	42.3	68.2	67.1	63.7	62.4	61.7	58.6	56.7			
Top Speed [km/h]	64.0	70.2	68.2	65.1	63.2	62.6	60.7	57.7			
Avg. Dist. to Rail [m]	8.4	1.4	0.6	2.6	4.9	4.9	10.0	10.5			
Avg. Stride Freq. [Hz]	2.1	2.3	2.2	2.2	2.2	2.2	2.2	2.2			
Avg. Stride Length [m]	6.4	8.3	8.4	8.0	8.0	7.7	7.4	7.3			

RACING





Report Created: Thu 18 July 2024 16:41 GMT+10

[] Ranking at each section and finish

-:--- No data available at this section

NA No data available



Page 8/18

Horse/Jockey Name	Battle Royale
Final Rank	5
Fastest Section Time (Section)	0:07.88 (Overall)
Top Speed [km/h] (Section)	71.4 (1200m)
Race State	Finished





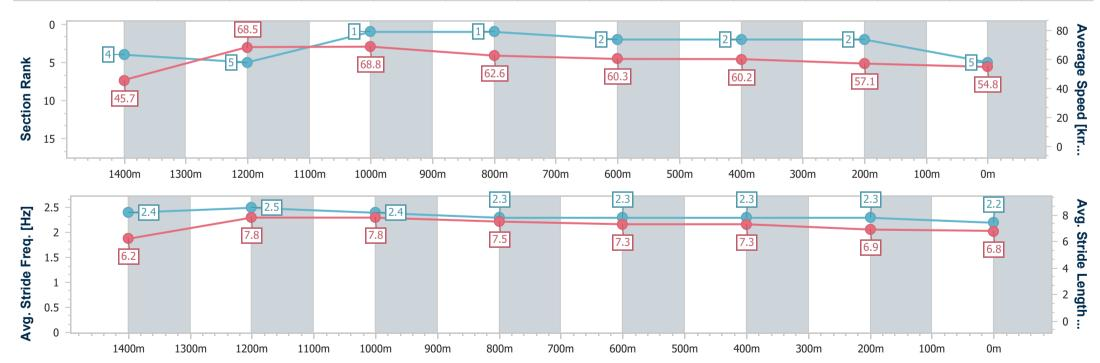
Page 9/18

data processed by

18 July 2024 - 16:12 Track Rating: Soft 5, Weather: Fine, Rail Position: True

Section	Overall	1400m	1200m	1000m	800m	600m	400m	200m	
Section Times	1:30.36 [5] (0:07.88)	1:22.48 [4] (0:10.53)	1:11.95 [5] (0:10.43)	1:01.52 [1] (0:11.45)	0:50.07 [1] (0:11.92)	0:38.15 [2] (0:12.23)	0:25.92 [2] (0:12.79)	0:13.13 [2] (0:13.13)	
Average Speed [km/h]	45.7	68.5	68.8	62.6	60.3	60.2	57.1	54.8	
Top Speed [km/h]	65.1	70.8	71.4	65.5	61.6	62.0	58.6	56.9	
Avg. Dist. to Rail [m]	0.9	1.1	1.0	1.2	3.2	3.4	4.9	4.9	
Avg. Stride Freq. [Hz]	2.4	2.5	2.4	2.3	2.3	2.3	2.3	2.2	
Avg. Stride Length [m]	6.2	7.8	7.8	7.5	7.3	7.3	6.9	6.8	

RACING



Report Created: Thu 18 July 2024 16:41 GMT+10

[] Ranking at each section and finish

-:--- No data available at this section

NA No data available

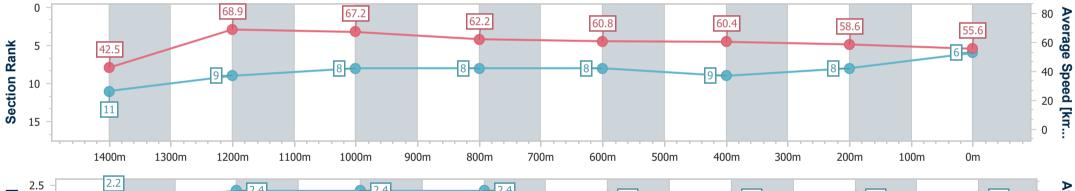
Horse/Jockey Name	Sizzling Samurai
Final Rank	6
Fastest Section Time (Section)	0:08.52 (Overall)
Top Speed [km/h] (Section)	71.3 (1200m)
Race State	Finished

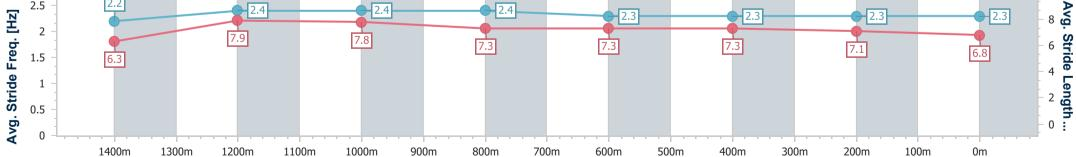




18 July 2024 - 16:12 Track Rating: Soft 5, Weather: Fine, Rail Position: True

Section	Overall	1400m	1200m	1000m	800m	600m	400m	200m			
Section Times	1:30.40 [6] (0:08.52)	1:21.88 [11] (0:10.46)	1:11.42 [9] (0:10.52)	1:00.90 [8] (0:11.42)	0:49.48 [8] (0:11.86)	0:37.62 [8] (0:12.20)	0:25.42 [9] (0:12.46)	0:12.96 [8] (0:12.96)			
Average Speed [km/h]	42.5	68.9	67.2	62.2	60.8	60.4	58.6	55.6			
Top Speed [km/h]	63.1	71.2	71.3	66.7	62.5	62.5	60.1	57.5			
Avg. Dist. to Rail [m]	5.7	2.4	3.9	2.2	1.0	3.2	6.0	4.3			
Avg. Stride Freq. [Hz]	2.2	2.4	2.4	2.4	2.3	2.3	2.3	2.3			
Avg. Stride Length [m]	6.3	7.9	7.8	7.3	7.3	7.3	7.1	6.8			





Report Created: Thu 18 July 2024 16:41 GMT+10

[] Ranking at each section and finish

-:--- No data available at this section

NA No data available



Page 10/18

Horse/Jockey Name	Pluckercarn
Final Rank	7
Fastest Section Time (Section)	0:08.60 (Overall)
Top Speed [km/h] (Section)	69.6 (1400m)
Race State	Finished





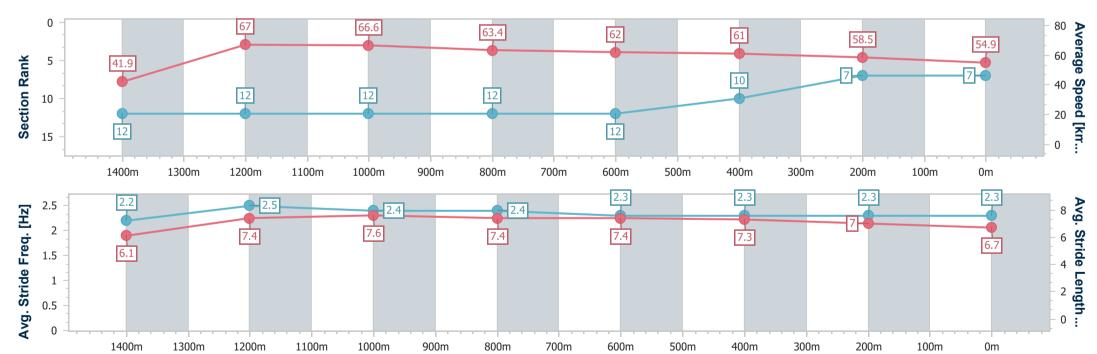
Page 11/18

data processed by

18 July 2024 - 16:12 Track Rating: Soft 5, Weather: Fine, Rail Position: True

Section	Overall	1400m	1200m	1000m	800m	600m	400m	200m			
Section Times	1:30.53 [7] (0:08.60)	1:21.93 [12] (0:10.74)	1:11.19 [12] (0:10.80)	1:00.39 [12] (0:11.33)	0:49.06 [12] (0:11.60)	0:37.46 [12] (0:11.93)	0:25.53 [10] (0:12.42)	0:13.11 [7] (0:13.11)			
Average Speed [km/h]	41.9	67.0	66.6	63.4	62.0	61.0	58.5	54.9			
Top Speed [km/h]	61.8	69.6	69.3	64.7	63.0	62.3	60.0	57.2			
Avg. Dist. to Rail [m]	6.3	1.3	0.7	1.0	1.8	1.8	3.0	2.8			
Avg. Stride Freq. [Hz]	2.2	2.5	2.4	2.4	2.3	2.3	2.3	2.3			
Avg. Stride Length [m]	6.1	7.4	7.6	7.4	7.4	7.3	7.0	6.7			

RACING



Report Created: Thu 18 July 2024 16:41 GMT+10

[] Ranking at each section and finish

-:--- No data available at this section

NA No data available

Horse/Jockey Name	Little Red Pepper
Final Rank	8
Fastest Section Time (Section)	0:09.27 (Overall)
Top Speed [km/h] (Section)	70.3 (1200m)
Race State	Finished

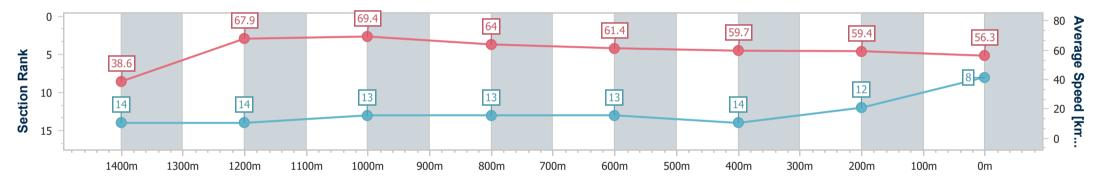


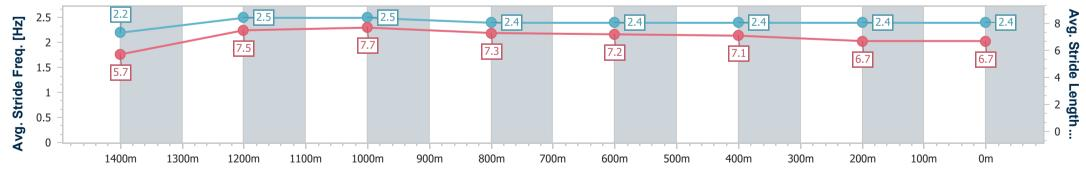
Ladbrokes Cannon Park QLD Professional Race 9: LADBROKES BLACKBOOK BENCHMARK 55 Handicap - 1500m



18 July 2024 - 16:12 Track Rating: Soft 5, Weather: Fine, Rail Position: True

Section	Overall	1400m	1200m	1000m	800m	600m	400m	200m		
Section Times	1:30.75 [8] (0:09.27)	1:21.48 [14] (0:10.59)	1:10.89 [14] (0:10.38)	1:00.51 [13] (0:11.35)	0:49.16 [13] (0:11.71)	0:37.45 [13] (0:12.34)	0:25.11 [14] (0:12.34)	0:12.77 [12] (0:12.77)		
Average Speed [km/h]	38.6	67.9	69.4	64.0	61.4	59.7	59.4	56.3		
Top Speed [km/h]	64.6	69.7	70.3	69.1	62.7	60.8	60.7	58.4		
Avg. Dist. to Rail [m]	5.6	0.7	0.8	2.9	4.9	3.4	9.3	13.9		
Avg. Stride Freq. [Hz]	2.2	2.5	2.5	2.4	2.4	2.4	2.4	2.4		
Avg. Stride Length [m]	5.7	7.5	7.7	7.3	7.2	7.1	6.7	6.7		





Report Created: Thu 18 July 2024 16:41 GMT+10

[] Ranking at each section and finish

No data available at this section -0----

NA No data available



Page 12/18

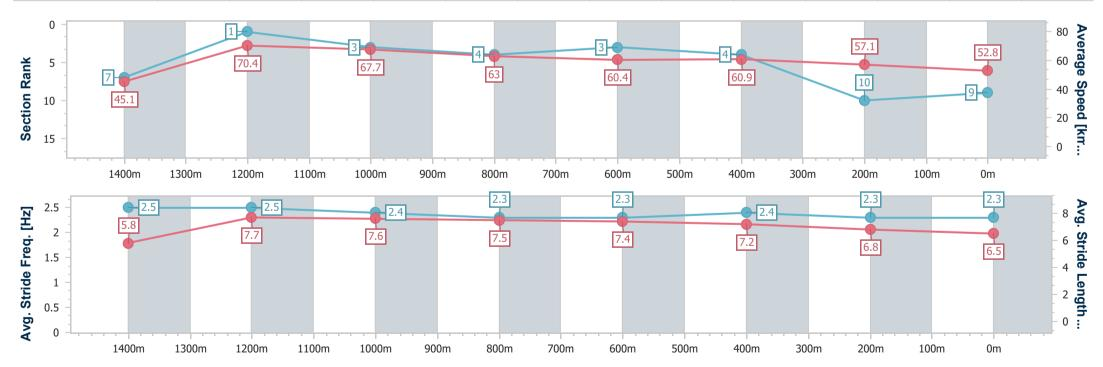
Horse/Jockey Name	Purpose 'N' Vision
Final Rank	9
Fastest Section Time (Section)	0:08.01 (Overall)
Top Speed [km/h] (Section)	72.5 (1400m)
Race State	Finished





18 July 2024 - 16:12 Track Rating: Soft 5, Weather: Fine, Rail Position: True

Section	Overall	1400m	1200m	1000m	800m	600m	400m	200m	
Section Times	1:31.03 [9] (0:08.01)	1:23.02 [7] (0:10.20)	1:12.82 [1] (0:10.70)	1:02.12 [3] (0:11.62)	0:50.50 [4] (0:11.89)	0:38.61 [3] (0:12.20)	0:26.41 [4] (0:12.82)	0:13.59 [10] (0:13.59)	
Average Speed [km/h]	45.1	70.4	67.7	63.0	60.4	60.9	57.1	52.8	
Top Speed [km/h]	66.3	72.5	72.4	65.2	62.0	63.1	59.2	56.0	
Avg. Dist. to Rail [m]	5.8	3.8	2.3	2.8	3.8	4.4	7.0	8.5	
Avg. Stride Freq. [Hz]	2.5	2.5	2.4	2.3	2.3	2.4	2.3	2.3	
Avg. Stride Length [m]	5.8	7.7	7.6	7.5	7.4	7.2	6.8	6.5	



Report Created: Thu 18 July 2024 16:41 GMT+10

[] Ranking at each section and finish

-:--- No data available at this section

NA No data available



Page 13/18

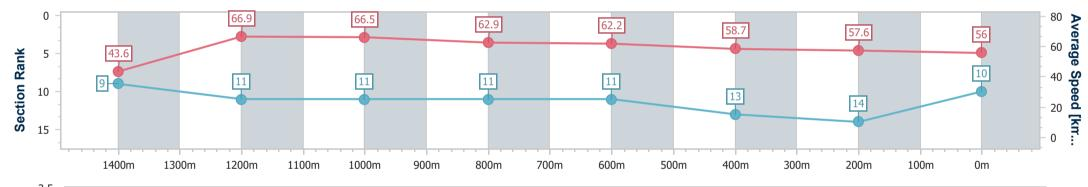
Horse/Jockey Name	lt's Been A Trek
Final Rank	10
Fastest Section Time (Section)	0:08.26 (Overall)
Top Speed [km/h] (Section)	68.8 (1400m)
Race State	Finished

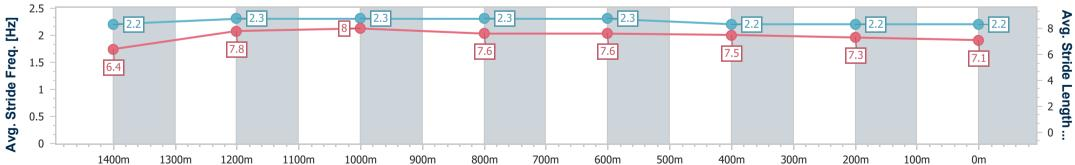




18 July 2024 - 16:12 Track Rating: Soft 5, Weather: Fine, Rail Position: True

Section	Overall	1400m	1200m	1000m	800m	600m	400m	200m			
Section Times	1:31.15 [10] (0:08.26)	1:22.89 [9] (0:10.78)	1:12.11 [11] (0:10.80)	1:01.31 [11] (0:11.58)	0:49.73 [11] (0:11.55)	0:38.18 [11] (0:12.64)	0:25.54 [13] (0:12.73)	0:12.81 [14] (0:12.81)			
Average Speed [km/h]	43.6	66.9	66.5	62.9	62.2	58.7	57.6	56.0			
Top Speed [km/h]	64.4	68.8	68.7	64.0	63.3	60.9	58.3	57.9			
Avg. Dist. to Rail [m]	5.1	1.3	0.5	2.1	5.5	5.3	7.3	11.5			
Avg. Stride Freq. [Hz]	2.2	2.3	2.3	2.3	2.3	2.2	2.2	2.2			
Avg. Stride Length [m]	6.4	7.8	8.0	7.6	7.6	7.5	7.3	7.1			





Report Created: Thu 18 July 2024 16:41 GMT+10

[] Ranking at each section and finish

-:--- No data available at this section

NA No data available



Page 14/18

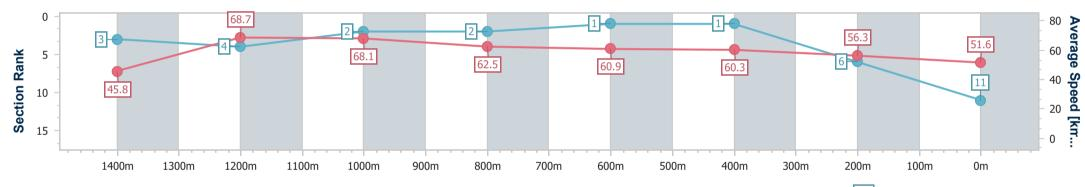
Horse/Jockey Name	Delancy
Final Rank	11
Fastest Section Time (Section)	0:07.86 (Overall)
Top Speed [km/h] (Section)	70.9 (1400m)
Race State	Finished

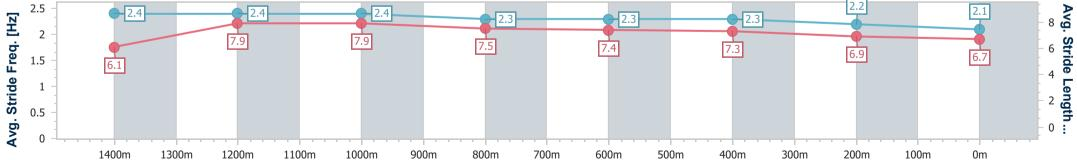




18 July 2024 - 16:12 Track Rating: Soft 5, Weather: Fine, Rail Position: True

Section	Overall	1400m	1200m	1000m	800m	600m	400m	200m			
Section Times	1:31.32 [11] (0:07.86)	1:23.46 [3] (0:10.46)	1:13.00 [4] (0:10.57)	1:02.43 [2] (0:11.47)	0:50.96 [2] (0:11.84)	0:39.12 [1] (0:12.18)	0:26.94 [1] (0:13.03)	0:13.91 [6] (0:13.91)			
Average Speed [km/h]	45.8	68.7	68.1	62.5	60.9	60.3	56.3	51.6			
Top Speed [km/h]	65.7	70.9	70.7	65.7	61.8	62.1	57.8	55.5			
Avg. Dist. to Rail [m]	2.5	1.5	0.9	1.1	2.8	3.1	6.1	6.5			
Avg. Stride Freq. [Hz]	2.4	2.4	2.4	2.3	2.3	2.3	2.2	2.1			
Avg. Stride Length [m]	6.1	7.9	7.9	7.5	7.4	7.3	6.9	6.7			





Report Created: Thu 18 July 2024 16:41 GMT+10

[] Ranking at each section and finish

-:--- No data available at this section

NA No data available



Page 15/18

Horse/Jockey Name	Miss White
Final Rank	12
Fastest Section Time (Section)	0:08.76 (Overall)
Top Speed [km/h] (Section)	68.7 (1200m)
Race State	Finished

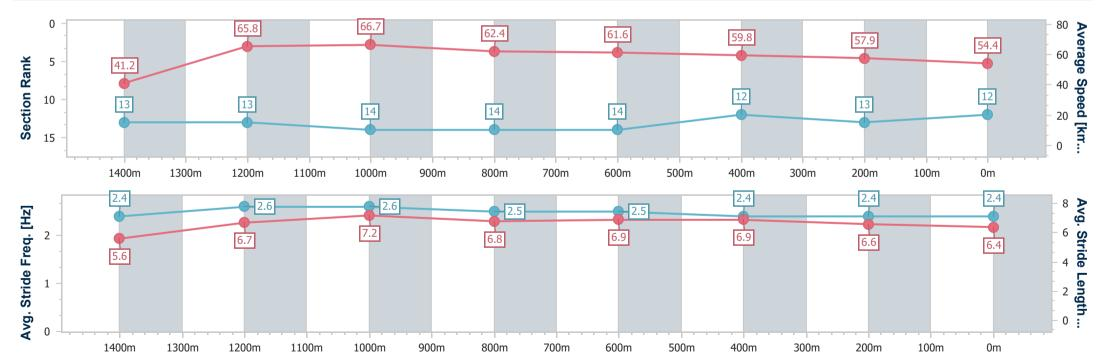




18 July 2024 - 16:12 Track Rating: Soft 5, Weather: Fine, Rail Position: True

Section	Overall	1400m	1200m	1000m	800m	600m	400m	200m			
Section Times	1:31.39 [12] (0:08.76)	1:22.63 [13] (0:10.96)	1:11.67 [13] (0:10.61)	1:01.06 [14] (0:11.40)	0:49.66 [14] (0:11.65)	0:38.01 [14] (0:12.19)	0:25.82 [12] (0:12.60)	0:13.22 [13] (0:13.22)			
Average Speed [km/h]	41.2	65.8	66.7	62.4	61.6	59.8	57.9	54.4			
Top Speed [km/h]	59.5	68.2	68.7	66.1	62.9	61.3	58.8	56.2			
Avg. Dist. to Rail [m]	3.2	0.8	2.6	2.5	1.8	1.8	5.8	7.7			
Avg. Stride Freq. [Hz]	2.4	2.6	2.6	2.5	2.5	2.4	2.4	2.4			
Avg. Stride Length [m]	5.6	6.7	7.2	6.8	6.9	6.9	6.6	6.4			

RACING



Report Created: Thu 18 July 2024 16:41 GMT+10

[] Ranking at each section and finish

-:--- No data available at this section

NA No data available



Page 16/18

Horse/Jockey Name	Headlander
Final Rank	13
Fastest Section Time (Section)	0:07.91 (Overall)
Top Speed [km/h] (Section)	70.0 (1200m)
Race State	Finished



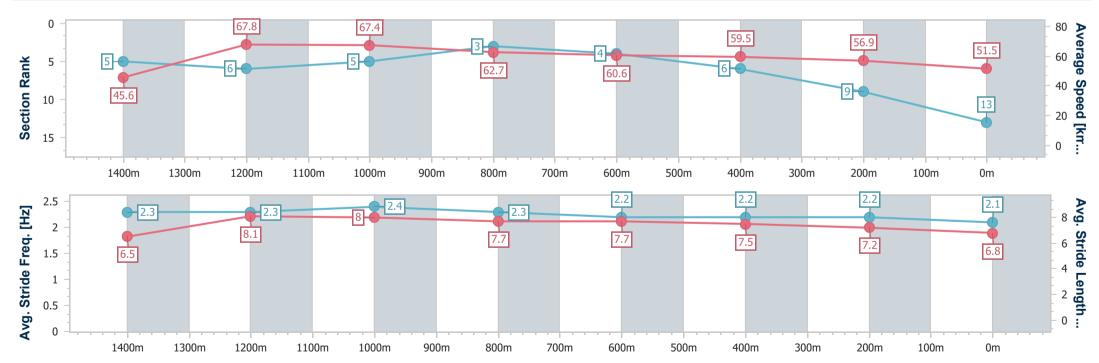


Page 17/18

data processed by

18 July 2024 - 16:12 Track Rating: Soft 5, Weather: Fine, Rail Position: True

Section	Overall	1400m	1200m	1000m	800m	600m	400m	200m			
Section Times	1:31.41 [13] (0:07.91)	1:23.50 [5] (0:10.62)	1:12.88 [6] (0:10.56)	1:02.32 [5] (0:11.43)	0:50.89 [3] (0:11.91)	0:38.98 [4] (0:12.28)	0:26.70 [6] (0:12.73)	0:13.97 [9] (0:13.97)			
Average Speed [km/h]	45.6	67.8	67.4	62.7	60.6	59.5	56.9	51.5			
Top Speed [km/h]	63.9	69.4	70.0	65.5	61.7	61.0	58.3	54.6			
Avg. Dist. to Rail [m]	0.6	2.5	3.0	1.6	2.2	2.4	3.2	3.1			
Avg. Stride Freq. [Hz]	2.3	2.3	2.4	2.3	2.2	2.2	2.2	2.1			
Avg. Stride Length [m]	6.5	8.1	8.0	7.7	7.7	7.5	7.2	6.8			



Report Created: Thu 18 July 2024 16:41 GMT+10

[] Ranking at each section and finish

No data available at this section (-1) =

NA No data available

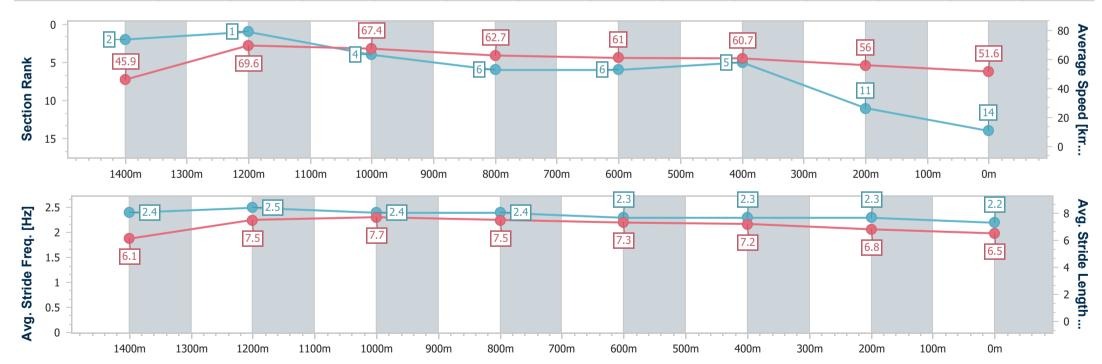
Horse/Jockey Name	Ice Bound
Final Rank	14
Fastest Section Time (Section)	0:07.85 (Overall)
Top Speed [km/h] (Section)	71.1 (1400m)
Race State	Finished





18 July 2024 - 16:12 Track Rating: Soft 5, Weather: Fine, Rail Position: True

Section	Overall	1400m	1200m	1000m	800m	600m	400m	200m			
Section Times	1:31.75 [14] (0:07.85)	1:23.90 [2] (0:10.36)	1:13.54 [1] (0:10.85)	1:02.69 [4] (0:11.64)	0:51.05 [6] (0:11.84)	0:39.21 [6] (0:12.15)	0:27.06 [5] (0:13.10)	0:13.96 [11] (0:13.96)			
Average Speed [km/h]	45.9	69.6	67.4	62.7	61.0	60.7	56.0	51.6			
Top Speed [km/h]	66.2	71.1	69.6	65.5	62.1	62.2	57.8	54.3			
Avg. Dist. to Rail [m]	8.8	6.1	4.4	3.2	4.8	4.5	7.6	9.2			
Avg. Stride Freq. [Hz]	2.4	2.5	2.4	2.4	2.3	2.3	2.3	2.2			
Avg. Stride Length [m]	6.1	7.5	7.7	7.5	7.3	7.2	6.8	6.5			



Report Created: Thu 18 July 2024 16:41 GMT+10

[] Ranking at each section and finish

-:--- No data available at this section

NA No data available



Page 18/18