



Track Rating: Soft 5, Weather: Fine, Rail Position: +2.5m Entire

| Secti Field | | s | | | | Overall 1:16.81 (0:07.54) | 1200m 1:09.27 (0:10.60) | 1000m 0:58.67 (0:11.21) | 800m 0:47.46 (0:11.94) | 600m 0:35.52 (0:11.42) | 400m 0:24.10 (0:11.76) | Last 600m 0:35.52 | |
|----------------|----|---------------------|---------|---------------------|--------------------|---------------------------------|-------------------------------|-------------------------------|------------------------------|------------------------------|------------------------------|----------------------|---------------------------|
| Rank | | B Horse/Jockey | Barrier | Top Speed [km/h] | Fastest Section | | | | | | | | Distance Travelled [m] |
| 1 | 3 | BARRY'S LANE | 11 | 67.3 | 0:07.77 | 1:16.81 [1] | 1:09.04 [8] | 0:57.94 [10] | 0:46.60 [11] | 0:34.78 [8] | 0:23.50 [7] | 0:34.78 | |
| | | Justin Stanley | | 1200m | Overall | (0:07.77) | (0:11.10) | (0:11.34) | (0:11.82) | (0:11.28) | (0:11.33) | | |
| 2 | 5 | SENNAPROST | 10 | 67.0 | 0:07.61 | 1:16.97 [2] | 1:09.36 [2] | 0:58.47 [6] | 0:47.06 [7] | 0:35.06 [7] | 0:23.78 [6] | 0:35.06 | +4 |
| | | Ryan Wiggins | | 1200m | Overall | (0:07.61) | (0:10.89) | (0:11.41) | (0:12.00) | (0:11.28) | (0:11.47) | | |
| 3 | 4 | LEICA BITA FUN | 7 | 66.7 | 0:07.85 | 1:17.10 [3] | 1:09.25 [10] | 0:58.03 [12] | 0:46.62 [12] | 0:34.82 [12] | 0:23.62 [10] | 0:34.82 | +2 |
| | | Melea Castle | | 1200m | Overall | (0:07.85) | (0:11.22) | (0:11.41) | (0:11.80) | (0:11.20) | (0:11.41) | | |
| 4 | 7 | ISHOTTHEDEPUTY | 5 | 66.7 | 0:07.68 | 1:17.11 [4] | 1:09.43 [5] | 0:58.45 [8] | 0:47.06 [8] | 0:34.86 [11] | 0:23.63 [11] | 0:34.86 | +4 |
| | | Jason Missen | | 1200m | Overall | (0:07.68) | (0:10.98) | (0:11.39) | (0:12.20) | (0:11.23) | (0:11.31) | | |
| 5 | 2 | STORM FORCE TEN | 2 | 68.1 | 0:07.83 | 1:17.23 [5] | 1:09.40 [9] | 0:58.58 [7] | 0:47.34 [6] | 0:35.33 [6] | 0:23.79 [9] | 0:35.33 | +3 |
| | | Cody Collis | | 1200m | Overall | (0:07.83) | (0:10.82) | (0:11.24) | (0:12.01) | (0:11.54) | (0:11.66) | | |
| 6 | 6 | ICY ISEA | 4 | 68.4 | 0:07.94 | 1:17.66 [6] | 1:09.72 [11] | 0:58.99 [9] | 0:47.55 [9] | 0:35.60 [9] | 0:24.30 [8] | 0:35.60 | -2 |
| | | Justin Huxtable | | 1200m | Overall | (0:07.94) | (0:10.73) | (0:11.44) | (0:11.95) | (0:11.30) | (0:11.58) | | |
| 7 | 8 | VICTORY'S GHOST | 6 | 69.5 | 0:07.66 | 1:17.79 [7] | 1:10.13 [3] | 0:59.65 [1] | 0:48.44 [1] | 0:36.50 [1] | 0:25.08 [1] | 0:36.50 | -3 |
| | | Tahlia Fenlon | | 1200m | Overall | (0:07.66) | (0:10.48) | (0:11.21) | (0:11.94) | (0:11.42) | (0:11.76) | | |
| 8 | 9 | HOOKS | 8 | 69.1 | 0:07.67 | 1:17.88 [8] | 1:10.21 [4] | 0:59.52 [3] | 0:48.12 [5] | 0:36.28 [5] | 0:24.86 [3] | 0:36.28 | +4 |
| | | Warwick Satherley | | 1200m | Overall | (0:07.67) | (0:10.69) | (0:11.40) | (0:11.84) | (0:11.42) | (0:11.87) | | |
| 9 | 11 | PLAYFUL KISS | 13 | 69.0 | 0:08.08 | 1:18.08 [9] | 1:10.00 [12] | 0:59.18 [11] | 0:47.89 [10] | 0:35.87 [10] | 0:24.60 [11] | 0:35.87 | +4 |
| | | Georgina Cartwright | | 1200m | Overall | (0:08.08) | (0:10.82) | (0:11.29) | (0:12.02) | (0:11.27) | (0:11.62) | | |
| 10 | 1 | HOLLYWOOD PARK | 1 | 67.8 | 0:07.69 | 1:18.34 [10] | 1:10.65 [6] | 0:59.95 [4] | 0:48.85 [3] | 0:36.81 [3] | 0:25.26 [4] | 0:36.81 | -3 |
| | | Ashley Butler | | 1200m | Overall | (0:07.69) | (0:10.70) | (0:11.10) | (0:12.04) | (0:11.55) | (0:11.97) | | |

Scratched: Unique Elle (#12)

Report Created: Fri 12 July 2024 14:33 GMT+10 (Note: Timing is based on position data)

[] Ranking at each section and finish

-:--- No data available at this section

NA No data available

SCN Saddle cloth number

DNF Did not finish

DNT Did not track



Page 1/16





Track Rating: Soft 5, Weather: Fine, Rail Position: +2.5m Entire

| Section Field | | 5 | | | | Overall 1:16.81 (0:07.54) | 1200m 1:09.27 (0:10.60) | 1000m 0:58.67 (0:11.21) | 800m 0:47.46 (0:11.94) | 600m 0:35.52 (0:11.42) | 400m 0:24.10 (0:11.76) | Last 600m 0:35.52 | |
|------------------|-----|--------------------|---------|---------------------|--------------------|---------------------------------|-------------------------------|-------------------------------|------------------------------|------------------------------|------------------------------|----------------------|---------------------------|
| Rank | TAB | Horse/Jockey | Barrier | Top Speed [km/h] | Fastest Section | | | | | | | | Distance Travelled [m] |
| 11 | 13 | TREBLA | 3 | 68.1 | 0:07.71 | 1:18.68 [11] | 1:10.97 [7] | 1:00.26 [5] | 0:49.03 [4] | 0:37.09 [4] | 0:25.49 [5] | 0:37.09 | +1 |
| | | Chris McIver | | 1200m | Overall | (0:07.71) | (0:10.71) | (0:11.23) | (0:11.94) | (0:11.60) | (0:12.05) | | |
| 12 | 10 | THE BLONDE GODDESS | 12 | 68.0 | 0:07.54 | 1:19.95 [12] | 1:12.41 [1] | 1:01.78 [2] | 0:50.47 [2] | 0:38.46 [2] | 0:27.03 [2] | 0:38.46 | +1 |
| | | Les Tilley | | 1200m | Overall | (0:07.54) | (0:10.63) | (0:11.31) | (0:12.01) | (0:11.43) | (0:12.36) | | |

Scratched: Unique Elle (#12)

Report Created: Fri 12 July 2024 14:33 GMT+10 (Note: Timing is based on position data)

[] Ranking at each section and finish

-:--- No data available at this section

NA No data available

SCNSaddle cloth numberDNFDid not finish

DNT Did not track



Page 2/16





Track Rating: Soft 5, Weather: Fine, Rail Position: +2.5m Entire

| Sectio Field | | 5 | | | | 200m 0:12.34 (0:12.34) | | | Last 600m 0:35.52 | |
|-----------------|-----|---------------------|---------|---------------------|--------------------|------------------------------|---------|--|----------------------|---------------------------|
| Rank | TAE | 3 Horse/Jockey | Barrier | Top Speed [km/h] | Fastest Section | | Margin | | | Distance Travelled [m] |
| 1 | 3 | BARRY'S LANE | 11 | 67.3 | 0:07.77 | 0:12.17 [2] | 1:16.81 | | 0:34.78 | |
| | | Justin Stanley | | 1200m | Overall | (0:12.17) | | | | |
| 2 | 5 | SENNAPROST | 10 | 67.0 | 0:07.61 | 0:12.31 [3] | 0.96L | | 0:35.06 | +4 |
| | | Ryan Wiggins | | 1200m | Overall | (0:12.31) | | | | |
| 3 | 4 | LEICA BITA FUN | 7 | 66.7 | 0:07.85 | 0:12.21 [6] | 1.69L | | 0:34.82 | +2 |
| | | Melea Castle | | 1200m | Overall | (0:12.21) | | | | |
| 4 | 7 | ISHOTTHEDEPUTY | 5 | 66.7 | 0:07.68 | 0:12.32 [4] | 1.75L | | 0:34.86 | +4 |
| | | Jason Missen | | 1200m | Overall | (0:12.32) | | | | |
| 5 | 2 | STORM FORCE TEN | 2 | 68.1 | 0:07.83 | 0:12.13 [10] | 2.48L | | 0:35.33 | +3 |
| | | Cody Collis | | 1200m | Overall | (0:12.13) | | | | |
| 6 | 6 | ICY ISEA | 4 | 68.4 | 0:07.94 | 0:12.72 [7] | 5L | | 0:35.60 | -2 |
| | | Justin Huxtable | | 1200m | Overall | (0:12.72) | | | | |
| 7 | 8 | VICTORY'S GHOST | 6 | 69.5 | 0:07.66 | 0:13.32 [1] | 5.79L | | 0:36.50 | -3 |
| | | Tahlia Fenlon | | 1200m | Overall | (0:13.32) | | | | |
| 8 | 9 | HOOKS | 8 | 69.1 | 0:07.67 | 0:12.99 [5] | 6.29L | | 0:36.28 | +4 |
| | | Warwick Satherley | | 1200m | Overall | (0:12.99) | | | | |
| 9 | 11 | PLAYFUL KISS | 13 | 69.0 | 0:08.08 | 0:12.98 [9] | 7.46L | | 0:35.87 | +4 |
| | | Georgina Cartwright | | 1200m | Overall | (0:12.98) | | | | |
| 10 | 1 | HOLLYWOOD PARK | 1 | 67.8 | 0:07.69 | 0:13.29 [8] | 8.97L | | 0:36.81 | -3 |
| | | Ashley Butler | | 1200m | Overall | (0:13.29) | | | | |

Scratched: Unique Elle (#12)

Report Created: Fri 12 July 2024 14:33 GMT+10 (Note: Timing is based on position data)

- [] Ranking at each section and finish
- -:--.-- No data available at this section

NA No data available

SCNSaddle cloth numberDNFDid not finish

DNT Did not track



Page 3/16





Track Rating: Soft 5, Weather: Fine, Rail Position: +2.5m Entire

| Section Field Times | | | | | | 200m 0:12.34 (0:12.34) | | Last 6 0:35 | |
|------------------------|-----|--------------------|---------|---------------------|--------------------|------------------------------|--------|----------------|---------------------------|
| Rank | TAB | Horse/Jockey | Barrier | Top Speed [km/h] | Fastest Section | | Margin | | Distance Travelled [m] |
| 11 | 13 | TREBLA | 3 | 68.1 | 0:07.71 | 0:13.44 [11] | 11.01L | 0:37 | 09 +1 |
| | | Chris McIver | | 1200m | Overall | (0:13.44) | | | |
| 12 | 10 | THE BLONDE GODDESS | 12 | 68.0 | 0:07.54 | 0:14.67 [12] | 18.48L | 0:38 | 46 +1 |
| | | Les Tilley | | 1200m | Overall | (0:14.67) | | | |

Scratched: Unique Elle (#12)

Report Created: Fri 12 July 2024 14:33 GMT+10 (Note: Timing is based on position data)

[] Ranking at each section and finish

-:--.-- No data available at this section

NA No data available

SCNSaddle cloth numberDNFDid not finish

DNT Did not track



Page 4/16

| Horse/Jockey Name | Barry's Lane | |
|--------------------------------|-------------------|------------|
| Final Rank | 1 | |
| Fastest Section Time (Section) | 0:07.77 (Overall) | Ũ |
| Top Speed [km/h] (Section) | 67.3 (1200m) | RACING |
| Race State | Finished | QUEENSLAND |

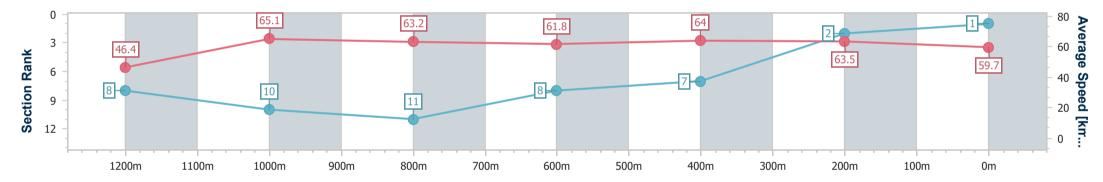


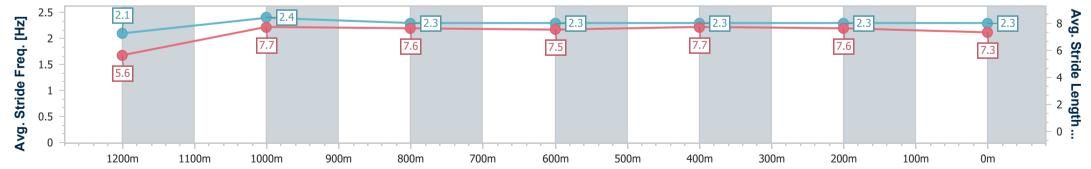
Page 5/16

data processed by

12 July 2024 - 14:04 Track Rating: Soft 5, Weather: Fine, Rail Position: +2.5m Entire

| Section | Overall | 1200m | 1000m | 800m | 600m | 400m | 200m |
|------------------------|--------------------------|--------------------------|---------------------------|---------------------------|--------------------------|--------------------------|--------------------------|
| Section Times | 1:16.81 [1] (0:07.77) | 1:09.04 [8] (0:11.10) | 0:57.94 [10] (0:11.34) | 0:46.60 [11] (0:11.82) | 0:34.78 [8] (0:11.28) | 0:23.50 [7] (0:11.33) | 0:12.17 [2] (0:12.17) |
| Average Speed [km/h] | 46.4 | 65.1 | 63.2 | 61.8 | 64.0 | 63.5 | 59.7 |
| Top Speed [km/h] | 62.1 | 67.3 | 64.7 | 63.3 | 65.0 | 65.1 | 62.4 |
| Avg. Dist. to Rail [m] | 8.0 | 1.7 | 0.6 | 1.8 | 4.8 | 5.5 | 5.8 |
| Avg. Stride Freq. [Hz] | 2.1 | 2.4 | 2.3 | 2.3 | 2.3 | 2.3 | 2.3 |
| Avg. Stride Length [m] | 5.6 | 7.7 | 7.6 | 7.5 | 7.7 | 7.6 | 7.3 |





Report Created: Fri 12 July 2024 14:33 GMT+10

[] Ranking at each section and finish

-:--- No data available at this section

| Horse/Jockey Name | Sennaprost | |
|--------------------------------|-------------------|------------|
| Final Rank | 2 | |
| Fastest Section Time (Section) | 0:07.61 (Overall) | Ũ |
| Top Speed [km/h] (Section) | 67.0 (1200m) | RACING |
| Race State | Finished | QUEENSLAND |

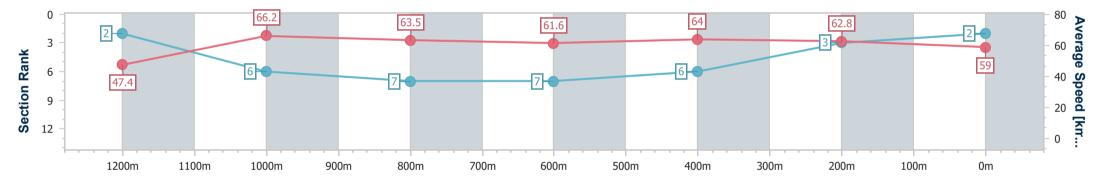


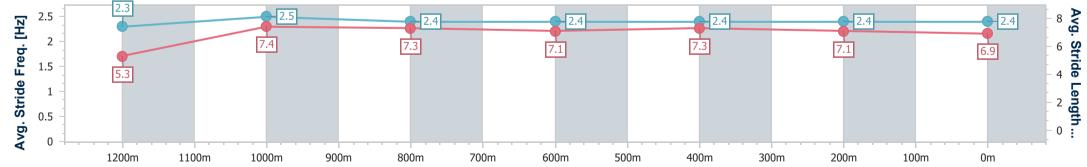
Page 6/16

data processed by

12 July 2024 - 14:04 Track Rating: Soft 5, Weather: Fine, Rail Position: +2.5m Entire

| Section | Overall | 1200m | 1000m | 800m | 600m | 400m | 200m | | | |
|------------------------|--------------------------|--------------------------|--------------------------|--------------------------|--------------------------|--------------------------|--------------------------|--|--|--|
| Section Times | 1:16.97 [2] (0:07.61) | 1:09.36 [2] (0:10.89) | 0:58.47 [6] (0:11.41) | 0:47.06 [7] (0:12.00) | 0:35.06 [7] (0:11.28) | 0:23.78 [6] (0:11.47) | 0:12.31 [3] (0:12.31) | | | |
| Average Speed [km/h] | 47.4 | 66.2 | 63.5 | 61.6 | 64.0 | 62.8 | 59.0 | | | |
| Top Speed [km/h] | 63.7 | 67.0 | 66.8 | 63.0 | 64.9 | 64.6 | 61.3 | | | |
| Avg. Dist. to Rail [m] | 6.6 | 1.6 | 0.9 | 3.3 | 4.7 | 4.9 | 5.4 | | | |
| Avg. Stride Freq. [Hz] | 2.3 | 2.5 | 2.4 | 2.4 | 2.4 | 2.4 | 2.4 | | | |
| Avg. Stride Length [m] | 5.3 | 7.4 | 7.3 | 7.1 | 7.3 | 7.1 | 6.9 | | | |





Report Created: Fri 12 July 2024 14:33 GMT+10

[] Ranking at each section and finish

-:--- No data available at this section

| Horse/Jockey Name | Leica Bita Fun | |
|--------------------------------|-------------------|------------|
| Final Rank | 3 | |
| Fastest Section Time (Section) | 0:07.85 (Overall) | Ũ |
| Top Speed [km/h] (Section) | 66.7 (1200m) | RACING |
| Race State | Finished | QUEENSLAND |

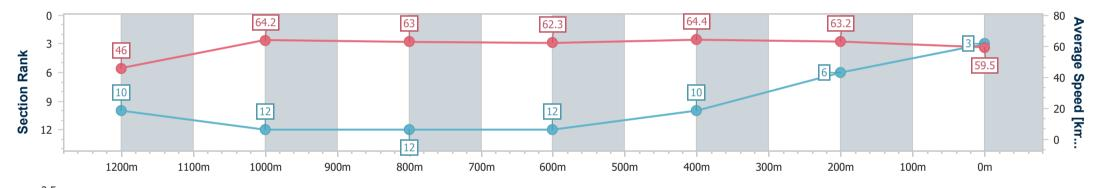


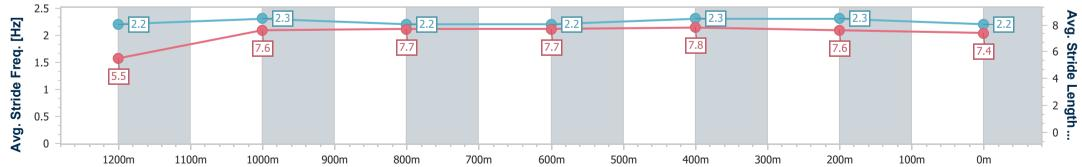
Page 7/16

12 July 2024 - 14:04 Track Rating: Soft 5, Weather: Fine, Rail Position: +2.5m Entire

data processed by

| Section | Overall | 1200m | 1000m | 800m | 600m | 400m | 200m | |
|------------------------|--------------------------|---------------------------|---------------------------|---------------------------|---------------------------|---------------------------|--------------------------|--|
| Section Times | 1:17.10 [3] (0:07.85) | 1:09.25 [10] (0:11.22) | 0:58.03 [12] (0:11.41) | 0:46.62 [12] (0:11.80) | 0:34.82 [12] (0:11.20) | 0:23.62 [10] (0:11.41) | 0:12.21 [6] (0:12.21) | |
| Average Speed [km/h] | 46.0 | 64.2 | 63.0 | 62.3 | 64.4 | 63.2 | 59.5 | |
| Top Speed [km/h] | 60.2 | 66.7 | 65.4 | 63.8 | 65.5 | 65.1 | 61.4 | |
| Avg. Dist. to Rail [m] | 4.8 | 0.8 | 0.5 | 2.5 | 6.8 | 8.0 | 8.5 | |
| Avg. Stride Freq. [Hz] | 2.2 | 2.3 | 2.2 | 2.2 | 2.3 | 2.3 | 2.2 | |
| Avg. Stride Length [m] | 5.5 | 7.6 | 7.7 | 7.7 | 7.8 | 7.6 | 7.4 | |





Report Created: Fri 12 July 2024 14:33 GMT+10

[] Ranking at each section and finish

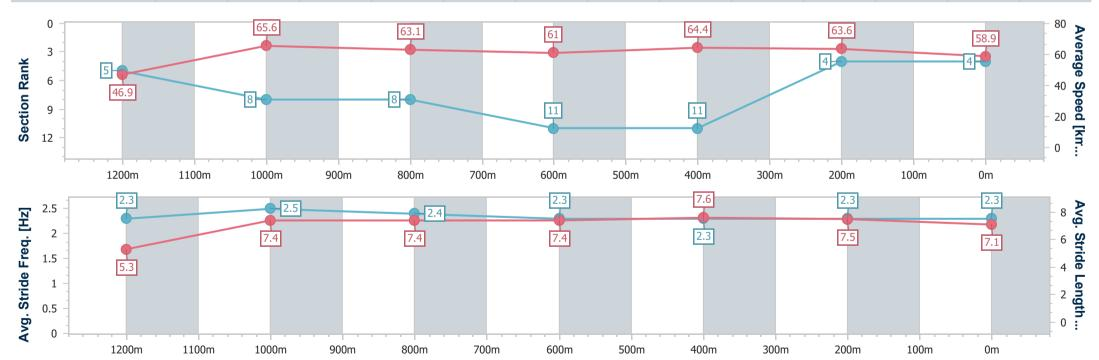
-:--- No data available at this section

| Horse/Jockey Name | Ishotthedeputy | |
|--------------------------------|-------------------|------------|
| Final Rank | 4 | |
| Fastest Section Time (Section) | 0:07.68 (Overall) | Ũ |
| Top Speed [km/h] (Section) | 66.7 (1200m) | RACING |
| Race State | Finished | QUEENSLAND |



12 July 2024 - 14:04 Track Rating: Soft 5, Weather: Fine, Rail Position: +2.5m Entire

| Section | Overall | 1200m | 1000m | 800m | 600m | 400m | 200m |
|------------------------|--------------------------|--------------------------|--------------------------|--------------------------|---------------------------|---------------------------|--------------------------|
| Section Times | 1:17.11 [4] (0:07.68) | 1:09.43 [5] (0:10.98) | 0:58.45 [8] (0:11.39) | 0:47.06 [8] (0:12.20) | 0:34.86 [11] (0:11.23) | 0:23.63 [11] (0:11.31) | 0:12.32 [4] (0:12.32) |
| Average Speed [km/h] | 46.9 | 65.6 | 63.1 | 61.0 | 64.4 | 63.6 | 58.9 |
| Top Speed [km/h] | 63.5 | 66.7 | 66.7 | 62.9 | 66.4 | 65.7 | 61.4 |
| Avg. Dist. to Rail [m] | 2.9 | 0.3 | 0.6 | 4.1 | 6.9 | 8.3 | 8.6 |
| Avg. Stride Freq. [Hz] | 2.3 | 2.5 | 2.4 | 2.3 | 2.3 | 2.3 | 2.3 |
| Avg. Stride Length [m] | 5.3 | 7.4 | 7.4 | 7.4 | 7.6 | 7.5 | 7.1 |



Report Created: Fri 12 July 2024 14:33 GMT+10

[] Ranking at each section and finish

-:--- No data available at this section

NA No data available



Page 8/16

| Horse/Jockey Name | Storm Force Ten | |
|--------------------------------|-------------------|------------|
| Final Rank | 5 | |
| Fastest Section Time (Section) | 0:07.83 (Overall) | Ũ |
| Top Speed [km/h] (Section) | 68.1 (1200m) | RACING |
| Race State | Finished | QUEENSLAND |

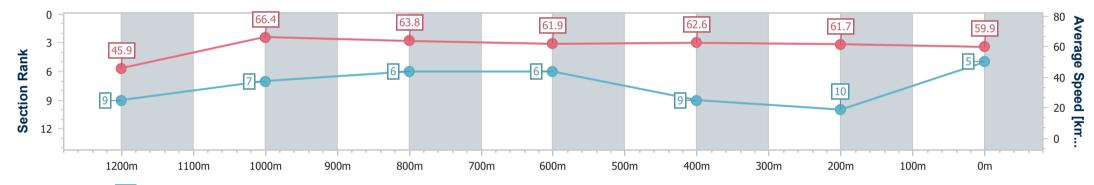


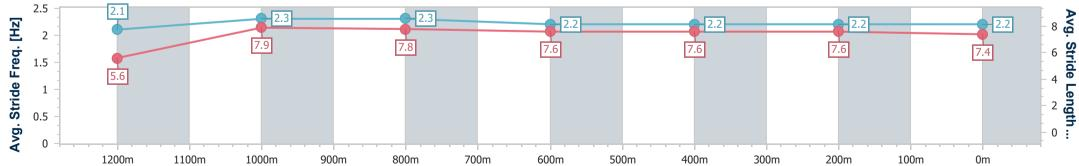
Page 9/16

data processed by

12 July 2024 - 14:04 Track Rating: Soft 5, Weather: Fine, Rail Position: +2.5m Entire

| Section | Overall | 1200m | 1000m | 800m | 600m | 400m | 200m | | | |
|------------------------|--------------------------|--------------------------|--------------------------|--------------------------|--------------------------|--------------------------|---------------------------|--|--|--|
| Section Times | 1:17.23 [5] (0:07.83) | 1:09.40 [9] (0:10.82) | 0:58.58 [7] (0:11.24) | 0:47.34 [6] (0:12.01) | 0:35.33 [6] (0:11.54) | 0:23.79 [9] (0:11.66) | 0:12.13 [10] (0:12.13) | | | |
| Average Speed [km/h] | 45.9 | 66.4 | 63.8 | 61.9 | 62.6 | 61.7 | 59.9 | | | |
| Top Speed [km/h] | 61.9 | 68.1 | 66.3 | 63.3 | 63.6 | 62.6 | 61.8 | | | |
| Avg. Dist. to Rail [m] | 1.4 | 2.0 | 1.3 | 3.9 | 3.7 | 3.2 | 4.9 | | | |
| Avg. Stride Freq. [Hz] | 2.1 | 2.3 | 2.3 | 2.2 | 2.2 | 2.2 | 2.2 | | | |
| Avg. Stride Length [m] | 5.6 | 7.9 | 7.8 | 7.6 | 7.6 | 7.6 | 7.4 | | | |





Report Created: Fri 12 July 2024 14:33 GMT+10

[] Ranking at each section and finish

-:--- No data available at this section

| Horse/Jockey Name | lcy Isea | |
|--------------------------------|-------------------|------------|
| Final Rank | 6 | |
| Fastest Section Time (Section) | 0:07.94 (Overall) | Ũ |
| Top Speed [km/h] (Section) | 68.4 (1200m) | RACING |
| Race State | Finished | QUEENSLAND |

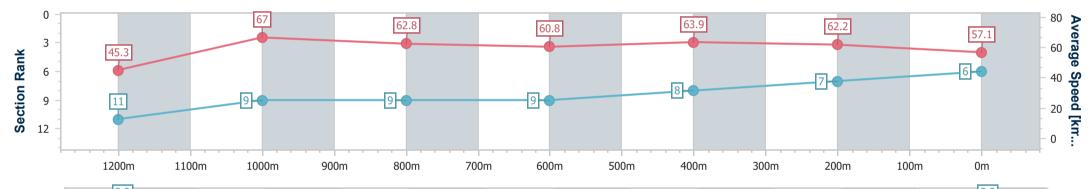


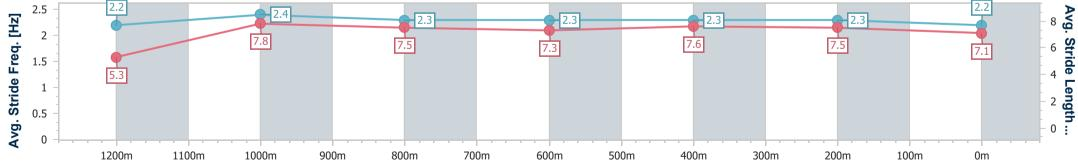
Page 10/16

data processed by

12 July 2024 - 14:04 Track Rating: Soft 5, Weather: Fine, Rail Position: +2.5m Entire

| Section | Overall | 1200m | 1000m | 800m | 600m | 400m | 200m |
|------------------------|--------------------------|---------------------------|--------------------------|--------------------------|--------------------------|--------------------------|--------------------------|
| Section Times | 1:17.66 [6] (0:07.94) | 1:09.72 [11] (0:10.73) | 0:58.99 [9] (0:11.44) | 0:47.55 [9] (0:11.95) | 0:35.60 [9] (0:11.30) | 0:24.30 [8] (0:11.58) | 0:12.72 [7] (0:12.72) |
| Average Speed [km/h] | 45.3 | 67.0 | 62.8 | 60.8 | 63.9 | 62.2 | 57.1 |
| Top Speed [km/h] | 63.2 | 68.4 | 65.5 | 61.9 | 65.3 | 65.4 | 60.3 |
| Avg. Dist. to Rail [m] | 2.5 | 0.3 | 0.5 | 1.4 | 3.4 | 4.6 | 7.3 |
| Avg. Stride Freq. [Hz] | 2.2 | 2.4 | 2.3 | 2.3 | 2.3 | 2.3 | 2.2 |
| Avg. Stride Length [m] | 5.3 | 7.8 | 7.5 | 7.3 | 7.6 | 7.5 | 7.1 |





Report Created: Fri 12 July 2024 14:33 GMT+10

[] Ranking at each section and finish

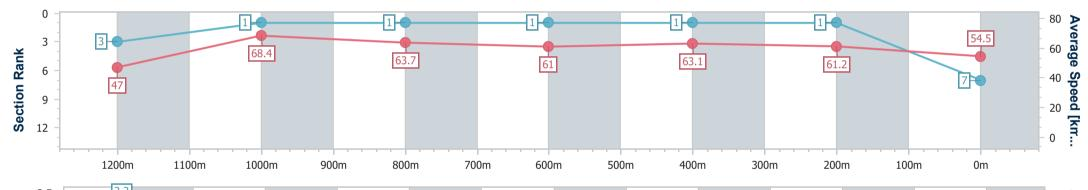
-:--- No data available at this section

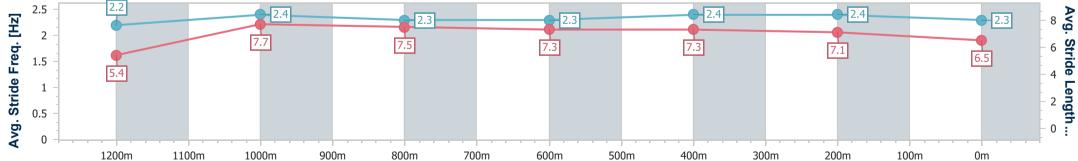
| Horse/Jockey Name | Victory's Ghost | |
|--------------------------------|-------------------|------------|
| Final Rank | 7 | |
| Fastest Section Time (Section) | 0:07.66 (Overall) | Ũ |
| Top Speed [km/h] (Section) | 69.5 (1200m) | RACING |
| Race State | Finished | QUEENSLAND |



12 July 2024 - 14:04 Track Rating: Soft 5, Weather: Fine, Rail Position: +2.5m Entire

| Section | Overall | 1200m | 1000m | 800m | 600m | 400m | 200m | | |
|------------------------|--------------------------|--------------------------|--------------------------|--------------------------|--------------------------|--------------------------|--------------------------|--|--|
| Section Times | 1:17.79 [7] (0:07.66) | 1:10.13 [3] (0:10.48) | 0:59.65 [1] (0:11.21) | 0:48.44 [1] (0:11.94) | 0:36.50 [1] (0:11.42) | 0:25.08 [1] (0:11.76) | 0:13.32 [1] (0:13.32) | | |
| Average Speed [km/h] | 47.0 | 68.4 | 63.7 | 61.0 | 63.1 | 61.2 | 54.5 | | |
| Top Speed [km/h] | 65.8 | 69.5 | 66.7 | 62.0 | 64.5 | 64.4 | 58.1 | | |
| Avg. Dist. to Rail [m] | 3.5 | 0.6 | 1.6 | 1.7 | 2.1 | 1.1 | 2.8 | | |
| Avg. Stride Freq. [Hz] | 2.2 | 2.4 | 2.3 | 2.3 | 2.4 | 2.4 | 2.3 | | |
| Avg. Stride Length [m] | 5.4 | 7.7 | 7.5 | 7.3 | 7.3 | 7.1 | 6.5 | | |





Report Created: Fri 12 July 2024 14:33 GMT+10

[] Ranking at each section and finish

-:--- No data available at this section

NA No data available

Page 11/16

| Horse/Jockey Name | Hooks | |
|--------------------------------|-------------------|------------|
| Final Rank | 8 | |
| Fastest Section Time (Section) | 0:07.67 (Overall) | Ú |
| Top Speed [km/h] (Section) | 69.1 (1200m) | RACING |
| Race State | Finished | QUEENSLAND |

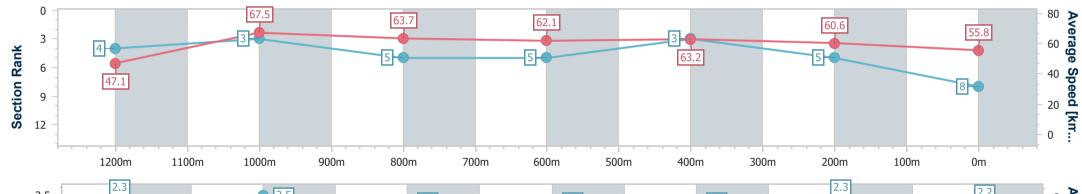


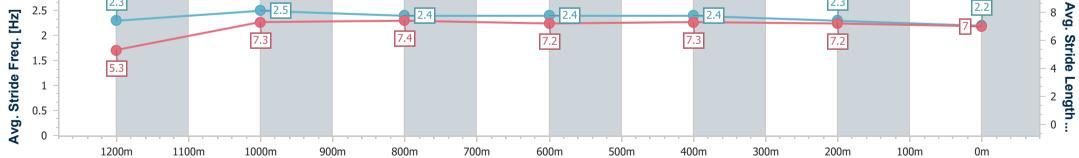
Page 12/16

12 July 2024 - 14:04 Track Rating: Soft 5, Weather: Fine, Rail Position: +2.5m Entire

data processed by

| Section | Overall | 1200m | 1000m | 800m | 600m | 400m | 200m |
|------------------------|--------------------------|--------------------------|--------------------------|--------------------------|--------------------------|--------------------------|--------------------------|
| Section Times | 1:17.88 [8] (0:07.67) | 1:10.21 [4] (0:10.69) | 0:59.52 [3] (0:11.40) | 0:48.12 [5] (0:11.84) | 0:36.28 [5] (0:11.42) | 0:24.86 [3] (0:11.87) | 0:12.99 [5] (0:12.99) |
| Average Speed [km/h] | 47.1 | 67.5 | 63.7 | 62.1 | 63.2 | 60.6 | 55.8 |
| Top Speed [km/h] | 65.1 | 69.1 | 66.5 | 63.5 | 64.5 | 64.1 | 58.5 |
| Avg. Dist. to Rail [m] | 5.8 | 2.1 | 1.7 | 2.5 | 4.0 | 3.6 | 5.3 |
| Avg. Stride Freq. [Hz] | 2.3 | 2.5 | 2.4 | 2.4 | 2.4 | 2.3 | 2.2 |
| Avg. Stride Length [m] | 5.3 | 7.3 | 7.4 | 7.2 | 7.3 | 7.2 | 7.0 |





Report Created: Fri 12 July 2024 14:33 GMT+10

[] Ranking at each section and finish

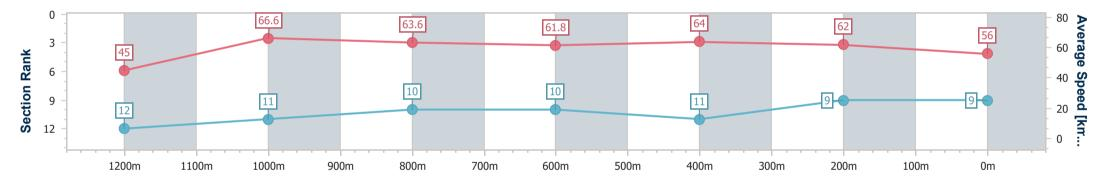
-:--- No data available at this section

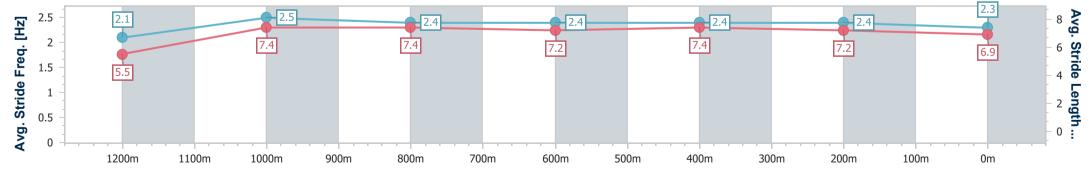
| Horse/Jockey Name | Playful Kiss | |
|--------------------------------|-------------------|------------|
| Final Rank | 9 | |
| Fastest Section Time (Section) | 0:08.08 (Overall) | Ũ |
| Top Speed [km/h] (Section) | 69.0 (1200m) | RACING |
| Race State | Finished | QUEENSLAND |



12 July 2024 - 14:04 Track Rating: Soft 5, Weather: Fine, Rail Position: +2.5m Entire

| Section | Overall | 1200m | 1000m | 800m | 600m | 400m | 200m | | | | |
|------------------------|--------------------------|---------------------------|---------------------------|---------------------------|---------------------------|---------------------------|--------------------------|--|--|--|--|
| Section Times | 1:18.08 [9] (0:08.08) | 1:10.00 [12] (0:10.82) | 0:59.18 [11] (0:11.29) | 0:47.89 [10] (0:12.02) | 0:35.87 [10] (0:11.27) | 0:24.60 [11] (0:11.62) | 0:12.98 [9] (0:12.98) | | | | |
| Average Speed [km/h] | 45.0 | 66.6 | 63.6 | 61.8 | 64.0 | 62.0 | 56.0 | | | | |
| Top Speed [km/h] | 60.6 | 69.0 | 66.7 | 63.5 | 65.0 | 64.5 | 59.7 | | | | |
| Avg. Dist. to Rail [m] | 9.8 | 0.9 | 0.9 | 3.8 | 5.1 | 6.0 | 6.6 | | | | |
| Avg. Stride Freq. [Hz] | 2.1 | 2.5 | 2.4 | 2.4 | 2.4 | 2.4 | 2.3 | | | | |
| Avg. Stride Length [m] | 5.5 | 7.4 | 7.4 | 7.2 | 7.4 | 7.2 | 6.9 | | | | |





Report Created: Fri 12 July 2024 14:33 GMT+10

[] Ranking at each section and finish

-:--- No data available at this section

NA No data available



Page 13/16

| 7 |
|---|
| |

| Horse/Jockey Name | Hollywood Park | |
|--------------------------------|-------------------|------------|
| Final Rank | 10 | |
| Fastest Section Time (Section) | 0:07.69 (Overall) | Ũ |
| Top Speed [km/h] (Section) | 67.8 (1200m) | RACING |
| Race State | Finished | QUEENSLAND |

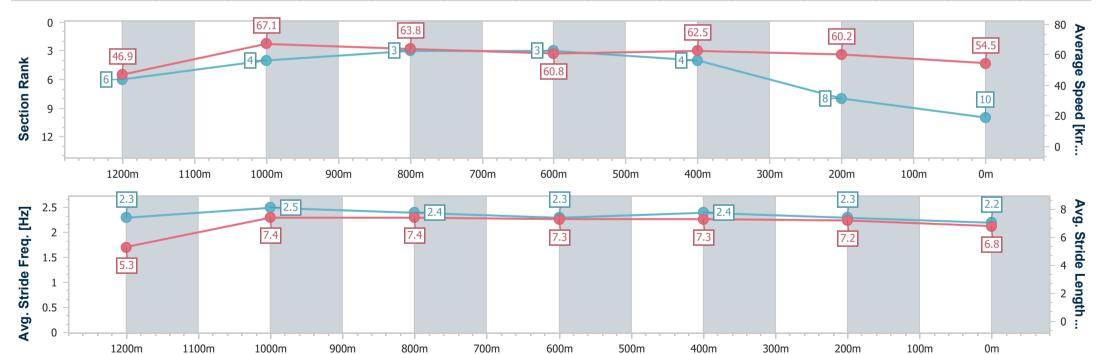


Page 14/16

12 July 2024 - 14:04 Track Rating: Soft 5, Weather: Fine, Rail Position: +2.5m Entire

data processed by

| Section | Overall | 1200m | 1000m | 800m | 600m | 400m | 200m |
|------------------------|---------------------------|--------------------------|--------------------------|--------------------------|--------------------------|--------------------------|--------------------------|
| Section Times | 1:18.34 [10] (0:07.69) | 1:10.65 [6] (0:10.70) | 0:59.95 [4] (0:11.10) | 0:48.85 [3] (0:12.04) | 0:36.81 [3] (0:11.55) | 0:25.26 [4] (0:11.97) | 0:13.29 [8] (0:13.29) |
| Average Speed [km/h] | 46.9 | 67.1 | 63.8 | 60.8 | 62.5 | 60.2 | 54.5 |
| Top Speed [km/h] | 64.5 | 67.8 | 67.2 | 62.2 | 63.0 | 62.3 | 58.5 |
| Avg. Dist. to Rail [m] | 1.7 | 3.1 | 2.7 | 2.4 | 3.7 | 3.2 | 3.2 |
| Avg. Stride Freq. [Hz] | 2.3 | 2.5 | 2.4 | 2.3 | 2.4 | 2.3 | 2.2 |
| Avg. Stride Length [m] | 5.3 | 7.4 | 7.4 | 7.3 | 7.3 | 7.2 | 6.8 |



Report Created: Fri 12 July 2024 14:33 GMT+10

[] Ranking at each section and finish

-:--- No data available at this section

| Horse/Jockey Name | Trebla | |
|--------------------------------|-------------------|------------|
| Final Rank | 11 | |
| Fastest Section Time (Section) | 0:07.71 (Overall) | Ũ |
| Top Speed [km/h] (Section) | 68.1 (1200m) | RACING |
| Race State | Finished | QUEENSLAND |

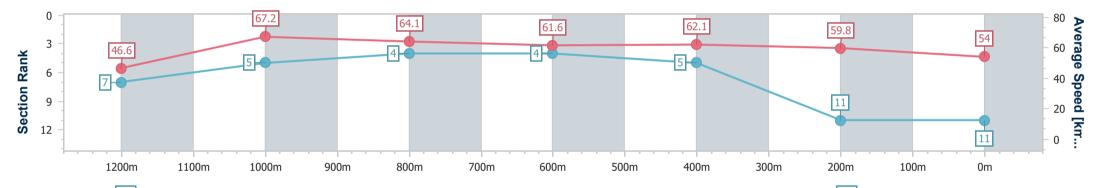


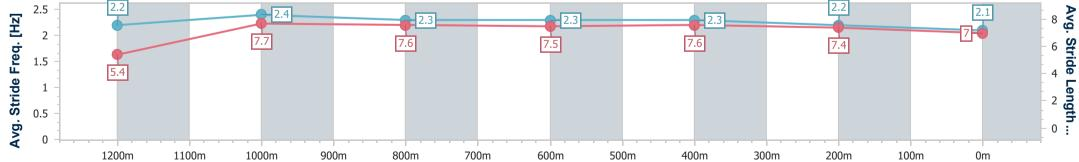
Page 15/16

12 July 2024 - 14:04 Track Rating: Soft 5, Weather: Fine, Rail Position: +2.5m Entire

data processed by

| Section | Overall | 1200m | 1000m | 800m | 600m | 400m | 200m |
|------------------------|---------------------------|--------------------------|--------------------------|--------------------------|--------------------------|--------------------------|---------------------------|
| Section Times | 1:18.68 [11] (0:07.71) | 1:10.97 [7] (0:10.71) | 1:00.26 [5] (0:11.23) | 0:49.03 [4] (0:11.94) | 0:37.09 [4] (0:11.60) | 0:25.49 [5] (0:12.05) | 0:13.44 [11] (0:13.44) |
| Average Speed [km/h] | 46.6 | 67.2 | 64.1 | 61.6 | 62.1 | 59.8 | 54.0 |
| Top Speed [km/h] | 64.7 | 68.1 | 65.7 | 62.4 | 62.4 | 62.2 | 57.1 |
| Avg. Dist. to Rail [m] | 1.9 | 0.4 | 0.4 | 2.6 | 3.8 | 4.3 | 6.4 |
| Avg. Stride Freq. [Hz] | 2.2 | 2.4 | 2.3 | 2.3 | 2.3 | 2.2 | 2.1 |
| Avg. Stride Length [m] | 5.4 | 7.7 | 7.6 | 7.5 | 7.6 | 7.4 | 7.0 |





Report Created: Fri 12 July 2024 14:33 GMT+10

[] Ranking at each section and finish

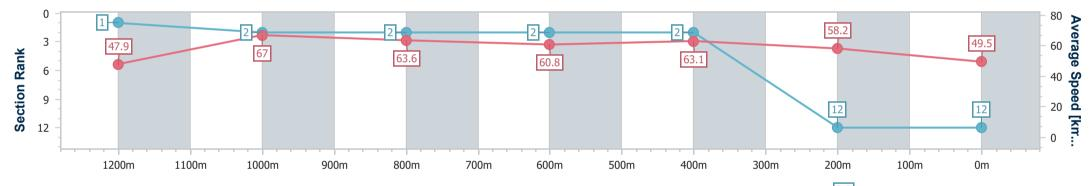
-:--- No data available at this section

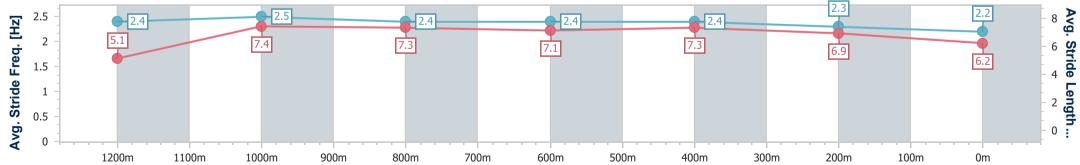
| Horse/Jockey Name | The Blonde Goddess | |
|--------------------------------|--------------------|------------|
| Final Rank | 12 | |
| Fastest Section Time (Section) | 0:07.54 (Overall) | Ũ |
| Top Speed [km/h] (Section) | 68.0 (1200m) | RACING |
| Race State | Finished | QUEENSLAND |



12 July 2024 - 14:04 Track Rating: Soft 5, Weather: Fine, Rail Position: +2.5m Entire

| Section | Overall | 1200m | 1000m | 800m | 600m | 400m | 200m |
|------------------------|---------------------------|--------------------------|--------------------------|--------------------------|--------------------------|--------------------------|---------------------------|
| Section Times | 1:19.95 [12] (0:07.54) | 1:12.41 [1] (0:10.63) | 1:01.78 [2] (0:11.31) | 0:50.47 [2] (0:12.01) | 0:38.46 [2] (0:11.43) | 0:27.03 [2] (0:12.36) | 0:14.67 [12] (0:14.67) |
| Average Speed [km/h] | 47.9 | 67.0 | 63.6 | 60.8 | 63.1 | 58.2 | 49.5 |
| Top Speed [km/h] | 65.6 | 68.0 | 66.4 | 62.8 | 63.4 | 62.1 | 54.5 |
| Avg. Dist. to Rail [m] | 9.7 | 3.9 | 0.6 | 2.1 | 3.1 | 3.5 | 4.5 |
| Avg. Stride Freq. [Hz] | 2.4 | 2.5 | 2.4 | 2.4 | 2.4 | 2.3 | 2.2 |
| Avg. Stride Length [m] | 5.1 | 7.4 | 7.3 | 7.1 | 7.3 | 6.9 | 6.2 |





Report Created: Fri 12 July 2024 14:33 GMT+10

[] Ranking at each section and finish

-:--- No data available at this section

NA No data available



Page 16/16