



#### Track Rating: Soft 5, Weather: Fine, Rail Position: +2.5m Entire

Secti Field	on Times	5				Overall 1:16.53 (0:07.58)	1200m 1:08.95 (0:11.03)	1000m 0:57.92 (0:11.04)	800m 0:46.88 (0:11.69)	600m 0:35.19 (0:11.58)	400m 0:23.61 (0:11.38)	Last 600m 0:35.19	
Rank	TAE	Horse/Jockey	Barrier	Top Speed [km/h]	Fastest Section								Distance Travelled [m]
1	8	HOLY CROWN	6	67.2	0:07.82	1:16.53 [1]	1:08.71 [3]	0:57.60 [5]	0:46.49 [4]	0:34.72 [5]	0:23.43 [4]	0:34.72	
		Cody Collis		1000m	Overall	(0:07.82)	(0:11.11)	(0:11.11)	(0:11.77)	(0:11.29)	(0:11.20)		
2	3	IRRESISTIBLE FORCE	14	68.3	0:07.85	1:16.97 [2]	1:09.12 [4]	0:58.17 [3]	0:47.25 [2]	0:35.52 [2]	0:23.99 [2]	0:35.52	+1
		Justin Stanley		1000m	Overall	(0:07.85)	(0:10.95)	(0:10.92)	(0:11.73)	(0:11.53)	(0:11.55)		
3	5	MONDAY CHOICE	5	66.8	0:07.89	1:17.01 [3]	1:09.12 [5]	0:58.10 [4]	0:46.96 [5]	0:35.31 [4]	0:23.82 [5]	0:35.31	-2
		Justin Huxtable		1200m	Overall	(0:07.89)	(0:11.02)	(0:11.14)	(0:11.65)	(0:11.49)	(0:11.56)		
4	2	HEROIC OSCAR	3	65.9	0:08.08	1:17.37 [4]	1:09.29 [6]	0:58.12 [7]	0:46.96 [7]	0:35.28 [7]	0:23.92 [7]	0:35.28	-1
		Les Tilley		1200m	Overall	(0:08.08)	(0:11.17)	(0:11.16)	(0:11.68)	(0:11.36)	(0:11.52)		
5	14	ICE BLIZZARD	13	65.9	0:08.27	1:17.47 [5]	1:09.20 [12]	0:57.49 [13]	0:46.14 [13]	0:34.76 [13]	0:23.57 [12]	0:34.76	+0
		Robbie Dolan		600m	Overall	(0:08.27)	(0:11.71)	(0:11.35)	(0:11.38)	(0:11.19)	(0:11.21)		
6	1	BUTE MOVES	9	66.3	0:08.45	1:17.51 [6]	1:09.06 [13]	0:57.84 [11]	0:46.63 [11]	0:35.11 [9]	0:23.87 [9]	0:35.11	+0
		Samantha Collett		1200m	Overall	(0:08.45)	(0:11.22)	(0:11.21)	(0:11.52)	(0:11.24)	(0:11.41)		
7	11	MR GREY	7	67.7	0:07.74	1:17.51 [7]	1:09.77 [2]	0:58.77 [2]	0:47.70 [3]	0:35.93 [3]	0:24.52 [3]	0:35.93	+0
		Warwick Satherley		1200m	Overall	(0:07.74)	(0:11.00)	(0:11.07)	(0:11.77)	(0:11.41)	(0:11.69)		
8	6	PHANTOM FLIGHT	12	66.5	0:08.60	1:17.54 [8]	1:08.94 [14]	0:57.37 [14]	0:46.02 [14]	0:34.61 [14]	0:23.52 [14]	0:34.61	+2
		Jackson Murphy		600m	Overall	(0:08.60)	(0:11.57)	(0:11.35)	(0:11.41)	(0:11.09)	(0:11.27)		
9	13	GREEN PARK	4	67.1	0:08.08	1:17.64 [9]	1:09.56 [7]	0:58.45 [6]	0:47.25 [6]	0:35.59 [6]	0:24.38 [6]	0:35.59	-2
		Brendon Newport		1000m	Overall	(0:08.08)	(0:11.11)	(0:11.20)	(0:11.66)	(0:11.21)	(0:11.53)		
10	10	GO GIRL GO	8	66.5	0:08.18	1:17.99 [10]	1:09.81 [10]	0:58.42 [9]	0:47.22 [9]	0:35.63 [8]	0:24.36 [8]	0:35.63	-2
		Angela Jones		1000m	Overall	(0:08.18)	(0:11.39)	(0:11.20)	(0:11.59)	(0:11.27)	(0:11.53)		

#### Scratched: Silverado Miss (#7)

Report Created: Fri 12 July 2024 13:09 GMT+10 (Note: Timing is based on position data)

- [] Ranking at each section and finish
- -:--- No data available at this section

NA No data available

SCN Saddle cloth number

**DNF** Did not finish

**DNT** Did not track



Page 1/18





#### Track Rating: Soft 5, Weather: Fine, Rail Position: +2.5m Entire

Sectio Field 1		5				Overall 1:16.53 (0:07.58)	1200m 1:08.95 (0:11.03)	1000m 0:57.92 (0:11.04)	800m 0:46.88 (0:11.69)	600m 0:35.19 (0:11.58)	400m 0:23.61 (0:11.38)	Last 600m 0:35.19	
Rank	TAB	Horse/Jockey	Barrier	Top Speed [km/h]	Fastest Section								Distance Travelled [m]
11	12	JUKE BOX JIMMY	15	66.1	0:08.18	1:18.09 [11]	1:09.91 [11]	0:58.30 [12]	0:47.12 [12]	0:35.57 [10]	0:24.39 [10]	0:35.57	+1
		Jake Bayliss		600m	Overall	(0:08.18)	(0:11.61)	(0:11.18)	(0:11.55)	(0:11.18)	(0:11.54)		
12	15	KING ALE	1	67.0	0:07.58	1:18.32 [12]	1:10.74 [1]	0:59.71 [1]	0:48.67 [1]	0:36.98 [1]	0:25.40 [1]	0:36.98	-5
		Melea Castle		1200m	Overall	(0:07.58)	(0:11.03)	(0:11.04)	(0:11.69)	(0:11.58)	(0:11.98)		
13	4	LATIN LOVE	10	66.4	0:08.09	1:18.38 [13]	1:10.29 [8]	0:58.89 [8]	0:47.62 [8]	0:35.85 [11]	0:24.41 [13]	0:35.85	+1
		Chris McIver		1000m	Overall	(0:08.09)	(0:11.40)	(0:11.27)	(0:11.77)	(0:11.44)	(0:11.80)		
14	9	EFFEMINATE	11	66.5	0:08.09	1:18.43 [14]	1:10.34 [9]	0:58.83 [10]	0:47.58 [10]	0:35.75 [12]	0:24.60 [11]	0:35.75	+5
		Sean Cormack		1000m	Overall	(0:08.09)	(0:11.51)	(0:11.25)	(0:11.83)	(0:11.15)	(0:11.64)		

Scratched: Silverado Miss (#7)

Report Created: Fri 12 July 2024 13:09 GMT+10 (Note: Timing is based on position data)

[] Ranking at each section and finish

-:--.-- No data available at this section

NA No data available

SCNSaddle cloth numberDNFDid not finish

DNT Did not track



Page 2/18





### Track Rating: Soft 5, Weather: Fine, Rail Position: +2.5m Entire

Sectio Field		3				200m 0:12.23 (0:12.23)			Last 600m 0:35.19	
Rank	TAE	3 Horse/Jockey	Barrier	Top Speed [km/h]	Fastest Section		Margin			Distance Travelled [m]
1	8	HOLY CROWN	6	67.2	0:07.82	0:12.23 [1]	1:16.53		0:34.72	
		Cody Collis		1000m	Overall	(0:12.23)				
2	3	IRRESISTIBLE FORCE	14	68.3	0:07.85	0:12.44 [2]	2.57L		0:35.52	+1
		Justin Stanley		1000m	Overall	(0:12.44)				
3	5	MONDAY CHOICE	5	66.8	0:07.89	0:12.26 [4]	2.82L		0:35.31	-2
		Justin Huxtable		1200m	Overall	(0:12.26)				
4	2	HEROIC OSCAR	3	65.9	0:08.08	0:12.40 [7]	4.96L		0:35.28	-1
		Les Tilley		1200m	Overall	(0:12.40)				
5	14	ICE BLIZZARD	13	65.9	0:08.27	0:12.36 [9]	5.55L		0:34.76	+0
		Robbie Dolan		600m	Overall	(0:12.36)				
6	1	BUTE MOVES	9	66.3	0:08.45	0:12.46 [8]	5.76L		0:35.11	+0
		Samantha Collett		1200m	Overall	(0:12.46)				
7	11	MR GREY	7	67.7	0:07.74	0:12.83 [3]	5.79L		0:35.93	+0
		Warwick Satherley		1200m	Overall	(0:12.83)				
8	6	PHANTOM FLIGHT	12	66.5	0:08.60	0:12.25 [12]	5.94L		0:34.61	+2
		Jackson Murphy		600m	Overall	(0:12.25)				
9	13	GREEN PARK	4	67.1	0:08.08	0:12.85 [5]	6.56L		0:35.59	-2
		Brendon Newport		1000m	Overall	(0:12.85)				
10	10	GO GIRL GO	8	66.5	0:08.18	0:12.83 [10]	8.62L		0:35.63	-2
		Angela Jones		1000m	Overall	(0:12.83)				

Scratched: Silverado Miss (#7)

Report Created: Fri 12 July 2024 13:09 GMT+10 (Note: Timing is based on position data)

- [] Ranking at each section and finish
- -:--.-- No data available at this section

NA No data available

SCNSaddle cloth numberDNFDid not finish

DNT Did not track



Page 3/18





### Track Rating: Soft 5, Weather: Fine, Rail Position: +2.5m Entire

Sectio Field 1						200m 0:12.23 (0:12.23)			Last 600m 0:35.19	
Rank	TAB	Horse/Jockey	Barrier	Top Speed [km/h]	Fastest Section		Margin			Distance Travelled [m]
11	12	JUKE BOX JIMMY	15	66.1	0:08.18	0:12.85 [11]	9.18L		0:35.57	+1
		Jake Bayliss		600m	Overall	(0:12.85)				
12	15	KING ALE	1	67.0	0:07.58	0:13.42 [6]	10.55L		0:36.98	-5
		Melea Castle		1200m	Overall	(0:13.42)				
13	4	LATIN LOVE	10	66.4	0:08.09	0:12.61 [14]	10.92L		0:35.85	+1
		Chris McIver		1000m	Overall	(0:12.61)				
14	9	EFFEMINATE	11	66.5	0:08.09	0:12.96 [13]	11.21L		0:35.75	+5
		Sean Cormack		1000m	Overall	(0:12.96)				

Scratched: Silverado Miss (#7)

Report Created: Fri 12 July 2024 13:09 GMT+10 (Note: Timing is based on position data)

[] Ranking at each section and finish

-:--- No data available at this section

NA No data available

SCNSaddle cloth numberDNFDid not finish

**DNT** Did not track



Page 4/18

Horse/Jockey Name	Holy Crown	
Final Rank	1	
Fastest Section Time (Section)	0:07.82 (Overall)	Ũ
Top Speed [km/h] (Section)	67.2 (1000m)	RACING
Race State	Finished	QUEENSLAND

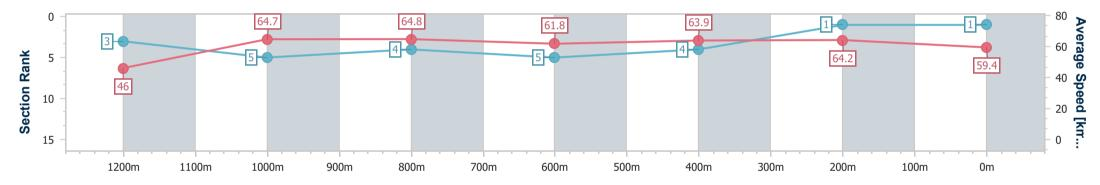


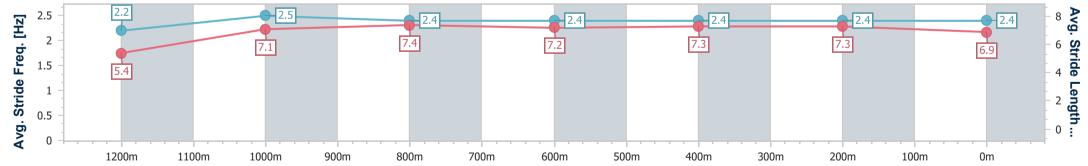
Page 5/18

Track Rating: Soft 5, Weather: Fine, Rail Position: +2.5m Entire

data processed by

Section	Overall	1200m	1000m	800m	600m	400m	200m	
Section Times	1:16.53 [1] (0:07.82)	1:08.71 [3] (0:11.11)	0:57.60 [5] (0:11.11)	0:46.49 [4] (0:11.77)	0:34.72 [5] (0:11.29)	0:23.43 [4] (0:11.20)	0:12.23 [1] (0:12.23)	
Average Speed [km/h]	46.0	64.7	64.8	61.8	63.9	64.2	59.4	
Top Speed [km/h]	62.3	67.2	67.2	63.0	66.1	65.7	62.2	
Avg. Dist. to Rail [m]	2.6	0.3	0.4	1.3	4.0	5.9	6.2	
Avg. Stride Freq. [Hz]	2.2	2.5	2.4	2.4	2.4	2.4	2.4	
Avg. Stride Length [m]	5.4	7.1	7.4	7.2	7.3	7.3	6.9	





Report Created: Fri 12 July 2024 13:09 GMT+10

[] Ranking at each section and finish

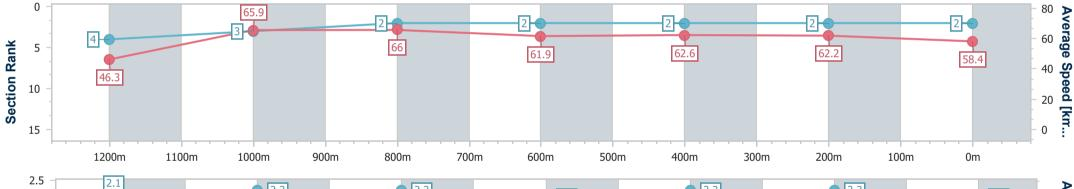
-:--- No data available at this section

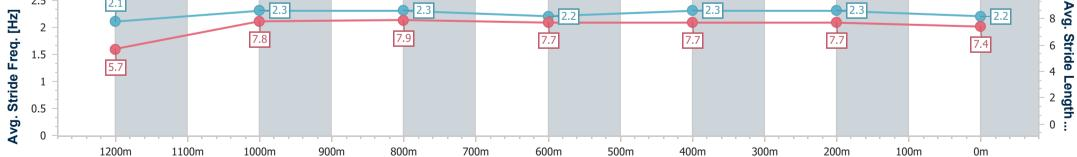
Horse/Jockey Name	Irresistible Force	
Final Rank	2	
Fastest Section Time (Section)	0:07.85 (Overall)	Ũ
Top Speed [km/h] (Section)	68.3 (1000m)	RACING
Race State	Finished	QUEENSLAND



Track Rating: Soft 5, Weather: Fine, Rail Position: +2.5m Entire

Section	Overall	1200m	1000m	800m	600m	400m	200m
Section Times	1:16.97 [2] (0:07.85)	1:09.12 [4] (0:10.95)	0:58.17 [3] (0:10.92)	0:47.25 [2] (0:11.73)	0:35.52 [2] (0:11.53)	0:23.99 [2] (0:11.55)	0:12.44 [2] (0:12.44)
Average Speed [km/h]	46.3	65.9	66.0	61.9	62.6	62.2	58.4
Top Speed [km/h]	61.6	67.5	68.3	64.3	63.8	63.9	60.0
Avg. Dist. to Rail [m]	9.0	1.6	0.7	1.4	2.3	2.7	3.8
Avg. Stride Freq. [Hz]	2.1	2.3	2.3	2.2	2.3	2.3	2.2
Avg. Stride Length [m]	5.7	7.8	7.9	7.7	7.7	7.7	7.4





Report Created: Fri 12 July 2024 13:09 GMT+10

[] Ranking at each section and finish

-:--- No data available at this section

NA No data available



Page 6/18

Horse/Jockey Name	Monday Choice	
Final Rank	3	
Fastest Section Time (Section)	0:07.89 (Overall)	Ũ
Top Speed [km/h] (Section)	66.8 (1200m)	RACING
Race State	Finished	QUEENSLAND

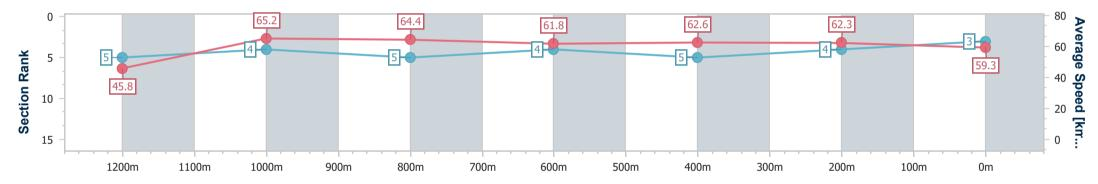


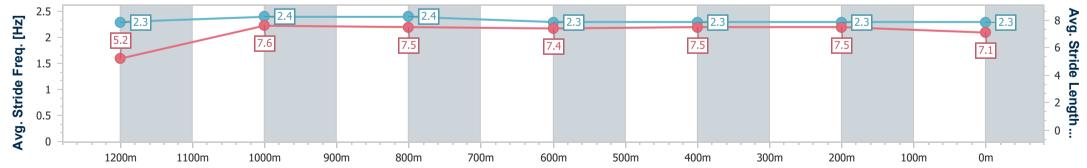
Page 7/18

Track Rating: Soft 5, Weather: Fine, Rail Position: +2.5m Entire

data processed by

Section	Overall	1200m	1000m	800m	600m	400m	200m	
Section Times	1:17.01 [3] (0:07.89)	1:09.12 [5] (0:11.02)	0:58.10 [4] (0:11.14)	0:46.96 [5] (0:11.65)	0:35.31 [4] (0:11.49)	0:23.82 [5] (0:11.56)	0:12.26 [4] (0:12.26)	
Average Speed [km/h]	45.8	65.2	64.4	61.8	62.6	62.3	59.3	
Top Speed [km/h]	62.4	66.8	66.4	62.6	63.8	63.0	61.4	
Avg. Dist. to Rail [m]	2.1	0.4	0.2	0.2	0.7	1.7	2.1	
Avg. Stride Freq. [Hz]	2.3	2.4	2.4	2.3	2.3	2.3	2.3	
Avg. Stride Length [m]	5.2	7.6	7.5	7.4	7.5	7.5	7.1	





Report Created: Fri 12 July 2024 13:09 GMT+10

[] Ranking at each section and finish

-:--- No data available at this section

1	

Horse/Jockey NameHeroic OscarFinal Rank4Fastest Section Time (Section)0:08.08 (Overall)Top Speed [km/h] (Section)65.9 (1200m)Race StateFinished

Rockhampton QLD Professional Race 3: REES R & SYDNEY JONES SOLICITORS Maiden Handicap - 1300m 12 July 2024 - 12:45



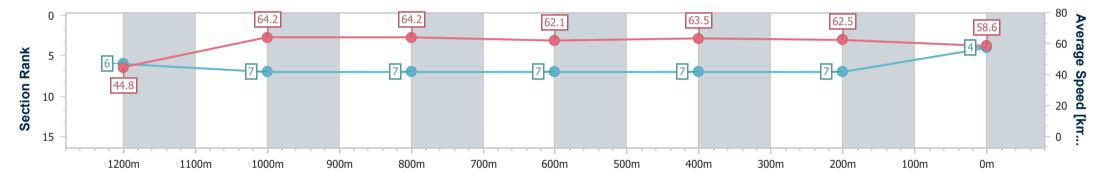
Page 8/18

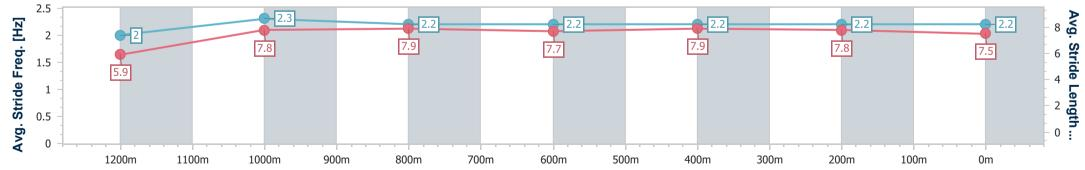
TRIPLESDATA

Track Rating: Soft 5, Weather: Fine, Rail Position: +2.5m Entire

data processed by

Section	Overall	1200m	1000m	800m	600m	400m	200m		
Section Times	1:17.37 [4] (0:08.08)	1:09.29 [6] (0:11.17)	0:58.12 [7] (0:11.16)	0:46.96 [7] (0:11.68)	0:35.28 [7] (0:11.36)	0:23.92 [7] (0:11.52)	0:12.40 [7] (0:12.40)		
Average Speed [km/h]	44.8	64.2	64.2	62.1	63.5	62.5	58.6		
Top Speed [km/h]	62.8	65.9	65.8	64.0	64.7	64.2	60.5		
Avg. Dist. to Rail [m]	1.4	1.3	1.0	1.2	3.1	5.4	7.0		
Avg. Stride Freq. [Hz]	2.0	2.3	2.2	2.2	2.2	2.2	2.2		
Avg. Stride Length [m]	5.9	7.8	7.9	7.7	7.9	7.8	7.5		





Report Created: Fri 12 July 2024 13:09 GMT+10

[] Ranking at each section and finish

-:--- No data available at this section

|--|

Horse/Jockey Name	Ice Blizzard	
Final Rank	5	
Fastest Section Time (Section)	0:08.27 (Overall)	Ũ
Top Speed [km/h] (Section)	65.9 (600m)	RACING
Race State	Finished	QUEENSLAND

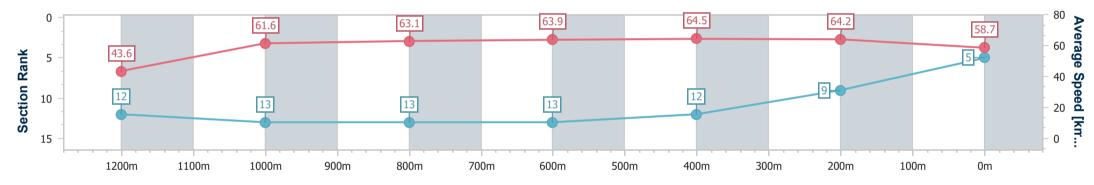


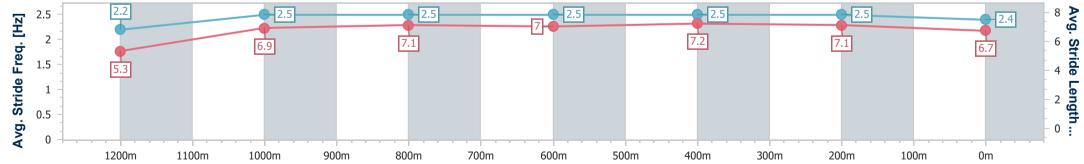
Page 9/18

data processed by

Track Rating: Soft 5, Weather: Fine, Rail Position: +2.5m Entire

Section	Overall	1200m	1000m	800m	600m	400m	200m
Section Times	1:17.47 [5] (0:08.27)	1:09.20 [12] (0:11.71)	0:57.49 [13] (0:11.35)	0:46.14 [13] (0:11.38)	0:34.76 [13] (0:11.19)	0:23.57 [12] (0:11.21)	0:12.36 [9] (0:12.36)
Average Speed [km/h]	43.6	61.6	63.1	63.9	64.5	64.2	58.7
Top Speed [km/h]	59.3	62.9	64.4	65.3	65.9	65.6	62.8
Avg. Dist. to Rail [m]	8.9	0.8	0.7	1.2	3.1	3.9	4.2
Avg. Stride Freq. [Hz]	2.2	2.5	2.5	2.5	2.5	2.5	2.4
Avg. Stride Length [m]	5.3	6.9	7.1	7.0	7.2	7.1	6.7





Report Created: Fri 12 July 2024 13:09 GMT+10

[] Ranking at each section and finish

-:--- No data available at this section

1	

Horse/Jockey Name	Bute Moves	
Final Rank	6	
Fastest Section Time (Section)	0:08.45 (Overall)	Ũ
Top Speed [km/h] (Section)	66.3 (1200m)	RACING
Race State	Finished	QUEENSLAND

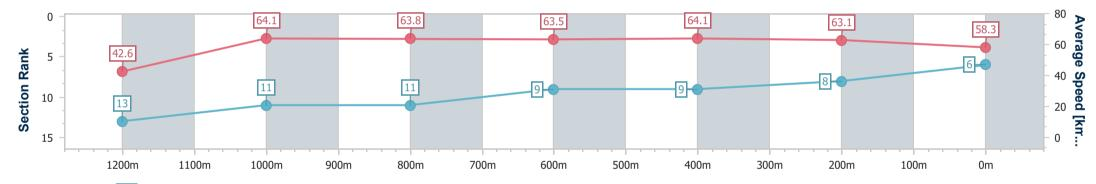


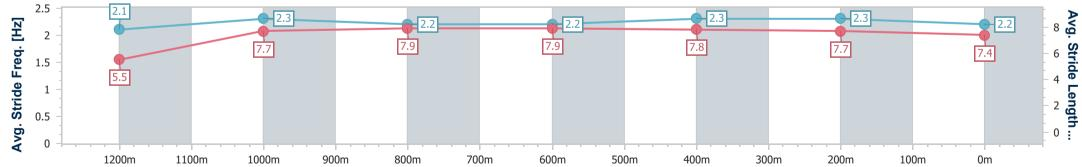
Page 10/18

data processed by

Track Rating: Soft 5, Weather: Fine, Rail Position: +2.5m Entire

Section	Overall	1200m	1000m	800m	600m	400m	200m
Section Times	1:17.51 [6] (0:08.45)	1:09.06 [13] (0:11.22)	0:57.84 [11] (0:11.21)	0:46.63 [11] (0:11.52)	0:35.11 [9] (0:11.24)	0:23.87 [9] (0:11.41)	0:12.46 [8] (0:12.46)
Average Speed [km/h]	42.6	64.1	63.8	63.5	64.1	63.1	58.3
Top Speed [km/h]	60.5	66.3	64.9	64.8	65.3	65.1	61.1
Avg. Dist. to Rail [m]	4.3	1.6	1.1	1.9	3.3	6.2	9.3
Avg. Stride Freq. [Hz]	2.1	2.3	2.2	2.2	2.3	2.3	2.2
Avg. Stride Length [m]	5.5	7.7	7.9	7.9	7.8	7.7	7.4





Report Created: Fri 12 July 2024 13:09 GMT+10

[] Ranking at each section and finish

-:--- No data available at this section

Horse/Jockey Name	Mr Grey	
Final Rank	7	
Fastest Section Time (Section)	0:07.74 (Overall)	Ũ
Top Speed [km/h] (Section)	67.7 (1200m)	RACING
Race State	Finished	QUEENSLAND

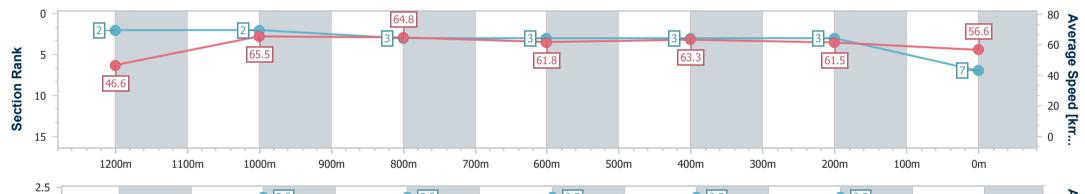


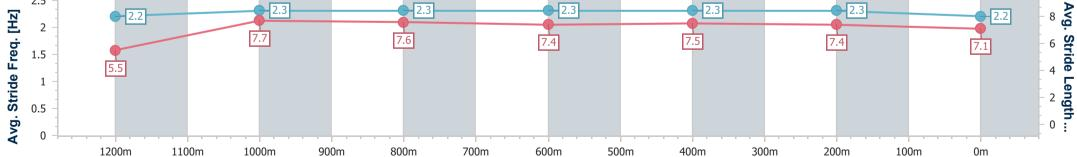
Page 11/18

Track Rating: Soft 5, Weather: Fine, Rail Position: +2.5m Entire

data processed by

Section	Overall	1200m	1000m	800m	600m	400m	200m	
Section Times	1:17.51 [7] (0:07.74)	1:09.77 [2] (0:11.00)	0:58.77 [2] (0:11.07)	0:47.70 [3] (0:11.77)	0:35.93 [3] (0:11.41)	0:24.52 [3] (0:11.69)	0:12.83 [3] (0:12.83)	
Average Speed [km/h]	46.6	65.5	64.8	61.8	63.3	61.5	56.6	
Top Speed [km/h]	63.1	67.7	66.4	63.1	64.5	63.9	59.0	
Avg. Dist. to Rail [m]	4.3	0.4	0.5	1.4	3.5	4.5	5.7	
Avg. Stride Freq. [Hz]	2.2	2.3	2.3	2.3	2.3	2.3	2.2	
Avg. Stride Length [m]	5.5	7.7	7.6	7.4	7.5	7.4	7.1	





Report Created: Fri 12 July 2024 13:09 GMT+10

[] Ranking at each section and finish

-:--- No data available at this section

Horse/Jockey Name	Phantom Flight	
Final Rank	8	
Fastest Section Time (Section)	0:08.60 (Overall)	Ũ
Top Speed [km/h] (Section)	66.5 (600m)	RACING
Race State	Finished	QUEENSLAND

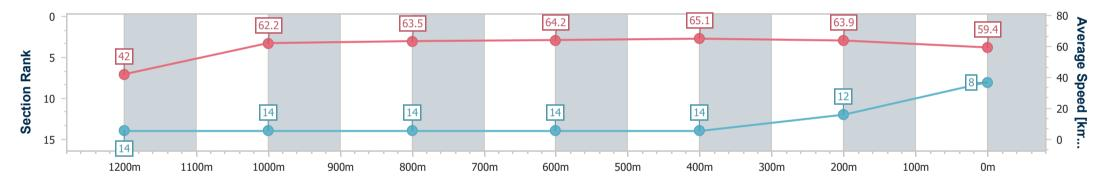


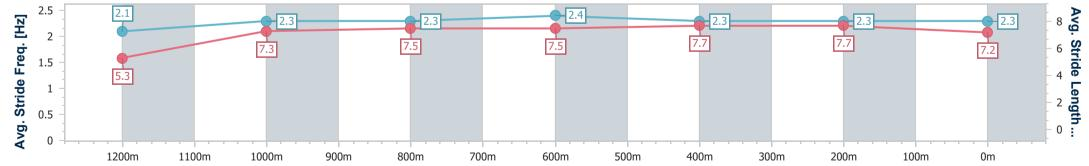
Page 12/18

data processed by

Track Rating: Soft 5, Weather: Fine, Rail Position: +2.5m Entire

Section	Overall	1200m	1000m	800m	600m	400m	200m
Section Times	1:17.54 [8] (0:08.60)	1:08.94 [14] (0:11.57)	0:57.37 [14] (0:11.35)	0:46.02 [14] (0:11.41)	0:34.61 [14] (0:11.09)	0:23.52 [14] (0:11.27)	0:12.25 [12] (0:12.25)
Average Speed [km/h]	42.0	62.2	63.5	64.2	65.1	63.9	59.4
Top Speed [km/h]	61.0	63.0	64.8	65.8	66.5	65.8	61.2
Avg. Dist. to Rail [m]	6.4	0.2	0.6	2.2	3.9	8.2	11.6
Avg. Stride Freq. [Hz]	2.1	2.3	2.3	2.4	2.3	2.3	2.3
Avg. Stride Length [m]	5.3	7.3	7.5	7.5	7.7	7.7	7.2





Report Created: Fri 12 July 2024 13:09 GMT+10

[] Ranking at each section and finish

-:--- No data available at this section

Horse/Jockey Name	Green Park	
Final Rank	9	
Fastest Section Time (Section)	0:08.08 (Overall)	Ũ
Top Speed [km/h] (Section)	67.1 (1000m)	RACING
Race State	Finished	QUEENSLAND

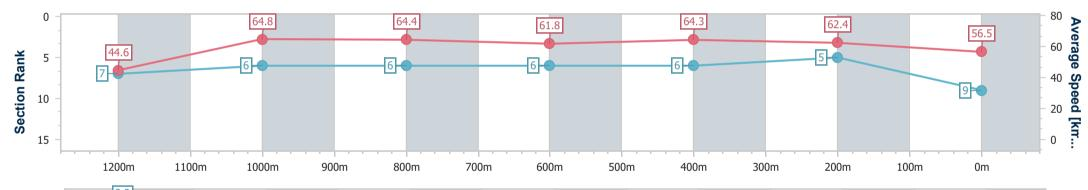


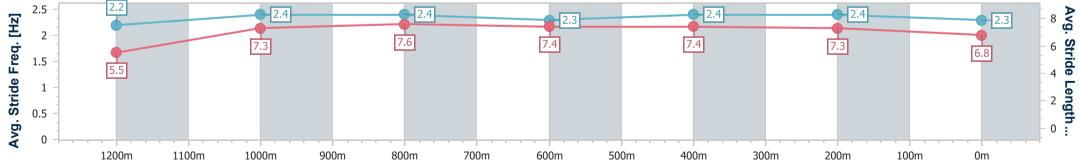
Page 13/18

Track Rating: Soft 5, Weather: Fine, Rail Position: +2.5m Entire

data processed by

Section	Overall	1200m	1000m	800m	600m	400m	200m
Section Times	1:17.64 [9] (0:08.08)	1:09.56 [7] (0:11.11)	0:58.45 [6] (0:11.20)	0:47.25 [6] (0:11.66)	0:35.59 [6] (0:11.21)	0:24.38 [6] (0:11.53)	0:12.85 [5] (0:12.85)
Average Speed [km/h]	44.6	64.8	64.4	61.8	64.3	62.4	56.5
Top Speed [km/h]	63.6	67.1	67.1	64.5	65.4	65.4	59.6
Avg. Dist. to Rail [m]	2.3	0.6	0.8	0.2	3.0	6.2	8.1
Avg. Stride Freq. [Hz]	2.2	2.4	2.4	2.3	2.4	2.4	2.3
Avg. Stride Length [m]	5.5	7.3	7.6	7.4	7.4	7.3	6.8





Report Created: Fri 12 July 2024 13:09 GMT+10

[] Ranking at each section and finish

-:--- No data available at this section

Horse/Jockey NameGo Girl GoFinal Rank10Fastest Section Time (Section)0:08.18 (Overall)Top Speed [km/h] (Section)66.5 (1000m)Race StateFinished

Rockhampton QLD Professional Race 3: REES R & SYDNEY JONES SOLICITORS Maiden Handicap - 1300m 12 July 2024 - 12:45



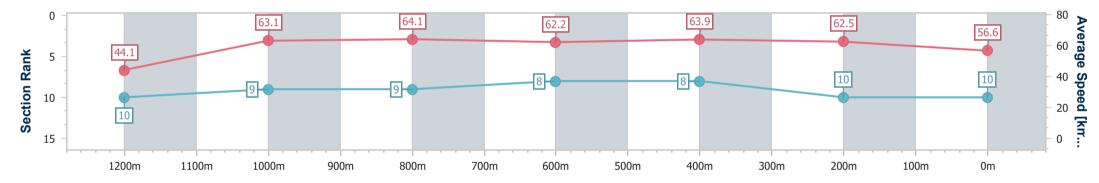
Page 14/18

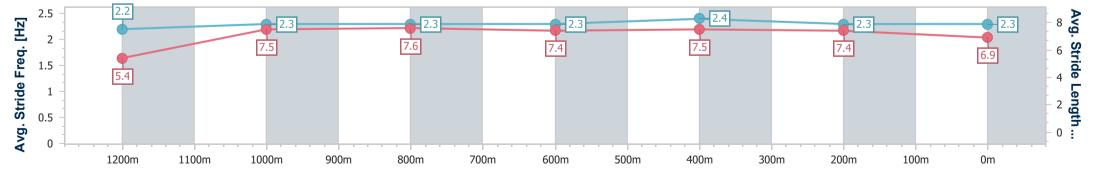
**TRIPLESDATA** 

Track Rating: Soft 5, Weather: Fine, Rail Position: +2.5m Entire

data processed by

Section	Overall	1200m	1000m	800m	600m	400m	200m
Section Times	1:17.99 [10] (0:08.18)	1:09.81 [10] (0:11.39)	0:58.42 [9] (0:11.20)	0:47.22 [9] (0:11.59)	0:35.63 [8] (0:11.27)	0:24.36 [8] (0:11.53)	0:12.83 [10] (0:12.83)
Average Speed [km/h]	44.1	63.1	64.1	62.2	63.9	62.5	56.6
Top Speed [km/h]	61.0	65.6	66.5	64.5	64.9	64.4	59.4
Avg. Dist. to Rail [m]	4.7	0.5	0.4	0.4	3.8	7.7	10.4
Avg. Stride Freq. [Hz]	2.2	2.3	2.3	2.3	2.4	2.3	2.3
Avg. Stride Length [m]	5.4	7.5	7.6	7.4	7.5	7.4	6.9





Report Created: Fri 12 July 2024 13:09 GMT+10

[] Ranking at each section and finish

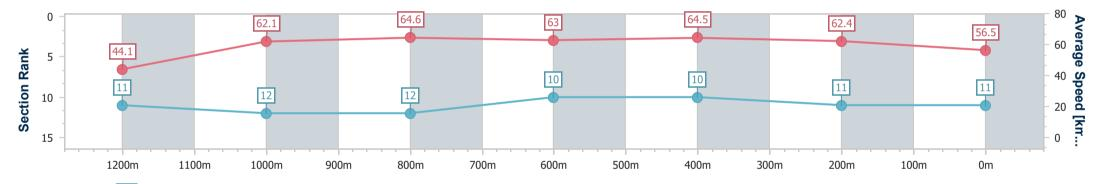
-:--- No data available at this section

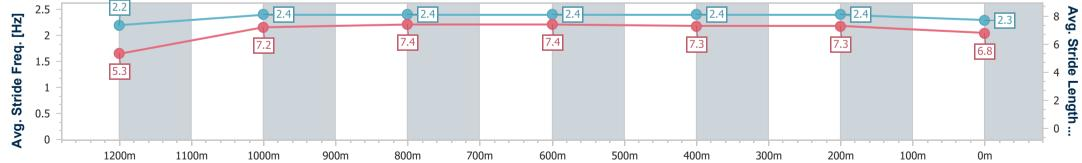
Horse/Jockey Name	Juke Box Jimmy	
Final Rank	11	
Fastest Section Time (Section)	0:08.18 (Overall)	Ũ
Top Speed [km/h] (Section)	66.1 (600m)	RACING
Race State	Finished	QUEENSLAND



Track Rating: Soft 5, Weather: Fine, Rail Position: +2.5m Entire

Section	Overall	1200m	1000m	800m	600m	400m	200m
Section Times	1:18.09 [11] (0:08.18)	1:09.91 [11] (0:11.61)	0:58.30 [12] (0:11.18)	0:47.12 [12] (0:11.55)	0:35.57 [10] (0:11.18)	0:24.39 [10] (0:11.54)	0:12.85 [11] (0:12.85)
Average Speed [km/h]	44.1	62.1	64.6	63.0	64.5	62.4	56.5
Top Speed [km/h]	59.1	64.0	66.0	65.1	66.1	65.1	59.6
Avg. Dist. to Rail [m]	10.6	1.2	0.4	1.2	3.7	6.9	8.8
Avg. Stride Freq. [Hz]	2.2	2.4	2.4	2.4	2.4	2.4	2.3
Avg. Stride Length [m]	5.3	7.2	7.4	7.4	7.3	7.3	6.8





Report Created: Fri 12 July 2024 13:09 GMT+10

[] Ranking at each section and finish

-:--- No data available at this section

NA No data available



Page 15/18

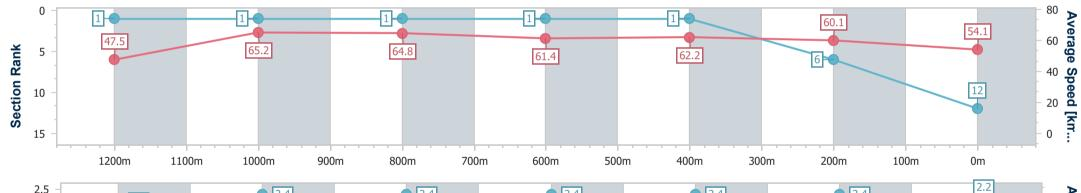
Horse/Jockey NameKing AleFinal Rank12Fastest Section Time (Section)0:07.58 (Overall)Top Speed [km/h] (Section)67.0 (1200m)Race StateFinished

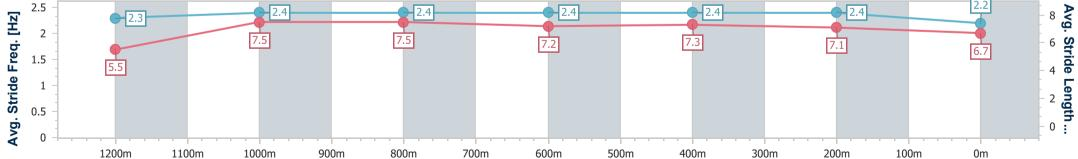
Rockhampton QLD Professional Race 3: REES R & SYDNEY JONES SOLICITORS Maiden Handicap - 1300m 12 July 2024 - 12:45



Track Rating: Soft 5, Weather: Fine, Rail Position: +2.5m Entire

Section	Overall	1200m	1000m	800m	600m	400m	200m
Section Times	1:18.32 [12] (0:07.58)	1:10.74 [1] (0:11.03)	0:59.71 [1] (0:11.04)	0:48.67 [1] (0:11.69)	0:36.98 [1] (0:11.58)	0:25.40 [1] (0:11.98)	0:13.42 [6] (0:13.42)
Average Speed [km/h]	47.5	65.2	64.8	61.4	62.2	60.1	54.1
Top Speed [km/h]	64.0	67.0	66.3	65.1	63.1	62.5	57.2
Avg. Dist. to Rail [m]	0.9	0.4	1.0	0.9	1.7	2.1	2.4
Avg. Stride Freq. [Hz]	2.3	2.4	2.4	2.4	2.4	2.4	2.2
Avg. Stride Length [m]	5.5	7.5	7.5	7.2	7.3	7.1	6.7





Report Created: Fri 12 July 2024 13:09 GMT+10

[] Ranking at each section and finish

-:--- No data available at this section

NA No data available

Page 16/18

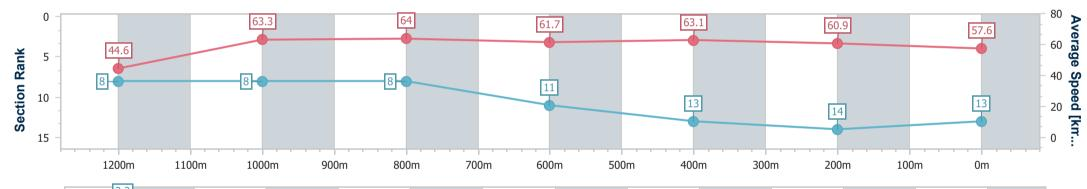
|--|

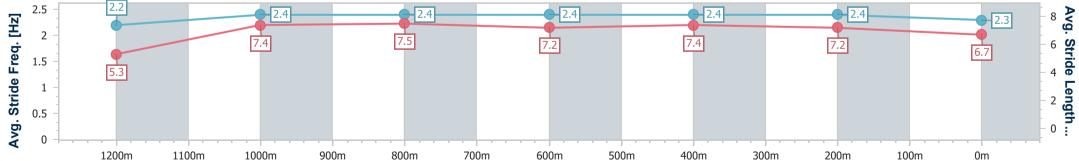
Horse/Jockey Name	Latin Love	
Final Rank	13	
Fastest Section Time (Section)	0:08.09 (Overall)	Ũ
Top Speed [km/h] (Section)	66.4 (1000m)	RACING
Race State	Finished	QUEENSLAND



Track Rating: Soft 5, Weather: Fine, Rail Position: +2.5m Entire

Section	Overall	1200m	1000m	800m	600m	400m	200m
Section Times	1:18.38 [13] (0:08.09)	1:10.29 [8] (0:11.40)	0:58.89 [8] (0:11.27)	0:47.62 [8] (0:11.77)	0:35.85 [11] (0:11.44)	0:24.41 [13] (0:11.80)	0:12.61 [14] (0:12.61)
Average Speed [km/h]	44.6	63.3	64.0	61.7	63.1	60.9	57.6
Top Speed [km/h]	62.0	65.4	66.4	63.0	63.7	63.1	59.4
Avg. Dist. to Rail [m]	7.0	1.2	0.6	1.2	4.2	7.1	6.6
Avg. Stride Freq. [Hz]	2.2	2.4	2.4	2.4	2.4	2.4	2.3
Avg. Stride Length [m]	5.3	7.4	7.5	7.2	7.4	7.2	6.7





Report Created: Fri 12 July 2024 13:09 GMT+10

[] Ranking at each section and finish

-:--- No data available at this section

NA No data available

Page 17/18

1	

Horse/Jockey Name	Effeminate	
Final Rank	14	$\sim$
Fastest Section Time (Section)	0:08.09 (Overall)	Ũ
Top Speed [km/h] (Section)	66.5 (1000m)	RACING
Race State	Finished	QUEENSLAND

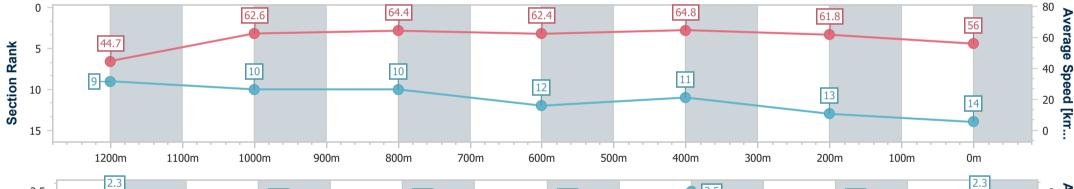


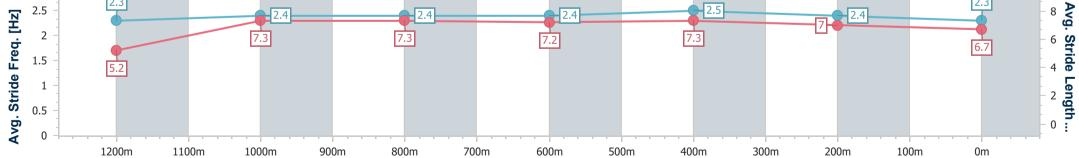
Page 18/18

data processed by

Track Rating: Soft 5, Weather: Fine, Rail Position: +2.5m Entire

Section	Overall	1200m	1000m	800m	600m	400m	200m
Section Times	1:18.43 [14] (0:08.09)	1:10.34 [9] (0:11.51)	0:58.83 [10] (0:11.25)	0:47.58 [10] (0:11.83)	0:35.75 [12] (0:11.15)	0:24.60 [11] (0:11.64)	0:12.96 [13] (0:12.96)
Average Speed [km/h]	44.7	62.6	64.4	62.4	64.8	61.8	56.0
Top Speed [km/h]	61.1	64.0	66.5	64.2	65.7	63.8	59.3
Avg. Dist. to Rail [m]	7.4	1.3	0.9	3.0	6.2	9.0	9.5
Avg. Stride Freq. [Hz]	2.3	2.4	2.4	2.4	2.5	2.4	2.3
Avg. Stride Length [m]	5.2	7.3	7.3	7.2	7.3	7.0	6.7





Report Created: Fri 12 July 2024 13:09 GMT+10

[] Ranking at each section and finish

-:--- No data available at this section