

Mackay QLD Professional Race 2: BOOK EVENT CENTRE FOR FUNCTIONS Maiden Handicap -1100m 04 July 2024 - 12:31



Track Rating: Good 4, Weather: Fine, Rail Position: True

Section Field		S				Overall 1:03.70 (0:07.74)	1000m 0:55.96 (0:11.09)	800m 0:44.87 (0:11.05)	600m 0:33.82 (0:11.38)	400m 0:22.44 (0:10.86)	200m 0:11.58 (0:11.58)		Last 600m 0:33.82	
Rank	ΤΑΙ	3 Horse/Jockey	Barrier	Top Speed [km/h]	Fastest Section							Margin		Distance Travelled [m]
1	2	GOLD ACADEMY	2	67.6	0:07.74	1:03.70 [1]	0:55.96 [1]	0:44.81 [2]	0:33.82 [1]	0:22.44 [2]	0:11.58 [1]	1:03.70	0:33.82	
		Warwick Satherley		400m	Overall	(0:07.74)	(0:11.15)	(0:10.99)	(0:11.38)	(0:10.86)	(0:11.58)			
2	3	IRRESISTIBLE FORCE	1	67.0	0:07.87	1:04.34 [2]	0:56.47 [3]	0:45.28 [4]	0:34.24 [5]	0:22.85 [3]	0:11.65 [3]	3.83L	0:34.24	+2
		Justin Stanley		1000m	Overall	(0:07.87)	(0:11.19)	(0:11.04)	(0:11.39)	(0:11.20)	(0:11.65)			
3	1	EARLY FUSION	6	67.4	0:07.97	1:04.59 [3]	0:56.62 [4]	0:45.38 [6]	0:34.28 [6]	0:22.87 [6]	0:11.61 [4]	5.2L	0:34.28	+7
		McKenzie Apel		1000m	Overall	(0:07.97)	(0:11.24)	(0:11.10)	(0:11.41)	(0:11.26)	(0:11.61)			
4	8	SPEC OF SILVER	8	69.0	0:08.05	1:04.83 [4]	0:56.78 [6]	0:46.00 [1]	0:34.87 [2]	0:23.57 [1]	0:12.16 [2]	6.64L	0:34.87	+3
		Leah Martyn		1000m	Overall	(0:08.05)	(0:10.78)	(0:11.13)	(0:11.30)	(0:11.41)	(0:12.16)			
5	6	EFFEMINATE	10	66.6	0:08.18	1:05.21 [5]	0:57.03 [8]	0:45.73 [8]	0:34.52 [8]	0:23.25 [8]	0:11.90 [7]	8.85L	0:34.52	+6
		Ryan Wiggins		1000m	Overall	(0:08.18)	(0:11.30)	(0:11.21)	(0:11.27)	(0:11.35)	(0:11.90)			
6	14	MACFARLANE	12	67.8	0:08.51	1:05.39 [6]	0:56.88 [10]	0:45.69 [10]	0:34.57 [9]	0:23.24 [10]	0:11.86 [10]	10.01L	0:34.57	+8
		Adrian Layt		1000m	Overall	(0:08.51)	(0:11.19)	(0:11.12)	(0:11.33)	(0:11.38)	(0:11.86)			
7	9	ZABOOG	14	67.9	0:08.01	1:05.41 [7]	0:57.40 [5]	0:46.30 [5]	0:35.41 [3]	0:23.91 [4]	0:12.38 [5]	10.07L	0:35.41	+10
		Zac Sprie		800m	Overall	(0:08.01)	(0:11.10)	(0:10.89)	(0:11.50)	(0:11.53)	(0:12.38)			
8	5	MR SQUIGGLE'S MATE	11	66.8	0:08.30	1:05.47 [8]	0:57.17 [9]	0:45.90 [9]	0:34.65 [10]	0:23.37 [9]	0:12.00 [9]	10.41L	0:34.65	+6
		Karl Zechner		1000m	Overall	(0:08.30)	(0:11.27)	(0:11.25)	(0:11.28)	(0:11.37)	(0:12.00)			
9	11	ARACELI	7	68.2	0:08.15	1:05.73 [9]	0:57.58 [7]	0:46.29 [7]	0:35.23 [7]	0:23.89 [7]	0:12.36 [8]	11.96L	0:35.23	+6
		Ron Stewart		800m	Overall	(0:08.15)	(0:11.29)	(0:11.06)	(0:11.34)	(0:11.53)	(0:12.36)			
10	7	LADY DE VEGA	4	67.4	0:07.83	1:05.80 [10]	0:57.97 [2]	0:46.79 [3]	0:35.73 [4]	0:24.26 [5]	0:12.58 [6]	12.32L	0:35.73	+8
		Nathan Thomas		1000m	Overall	(0:07.83)	(0:11.18)	(0:11.06)	(0:11.47)	(0:11.68)	(0:12.58)			

Scratched: Stillwater (#16), Latin Love (#4), Fairybower Flyer (#15), Devilish Dancer (#12), Just Like Rosie (#13)

Report Created: Thu 4 July 2024 12:51 GMT+10 (Note: Timing is based on position data)

- [] Ranking at each section and finish
- -:--- No data available at this section

NA No data available

SCN Saddle cloth number

DNF Did not finish

DNT Did not track



Page 1/13



Mackay QLD Professional Race 2: BOOK EVENT CENTRE FOR FUNCTIONS Maiden Handicap -1100m 04 July 2024 - 12:31



Track Rating: Good 4, Weather: Fine, Rail Position: True

Section Field Times					Overall 1:03.70 (0:07.74)	1000m 0:55.96 (0:11.09)	800m 0:44.87 (0:11.05)	600m 0:33.82 (0:11.38)	400m 0:22.44 (0:10.86)	200m 0:11.58 (0:11.58)		Last 600m 0:33.82	
Rank TAB	Horse/Jockey	Barrier	Top Speed [km/h]	Fastest Section							Margin		Distance Travelled [m]
11 10	POLLY HOFFA	3	65.2	0:08.55	1:06.72 [11]	0:58.17 [11]	0:46.61 [11]	0:35.14 [11]	0:23.63 [11]	0:12.14 [11]	17.78L	0:35.14	+7
	Chelsea Jokic		800m	Overall	(0:08.55)	(0:11.56)	(0:11.47)	(0:11.51)	(0:11.49)	(0:12.14)			

Scratched: Stillwater (#16), Latin Love (#4), Fairybower Flyer (#15), Devilish Dancer (#12), Just Like Rosie (#13)

Report Created: Thu 4 July 2024 12:51 GMT+10 (Note: Timing is based on position data)

[] Ranking at each section and finish

No data available at this section -0-----

No data available NA

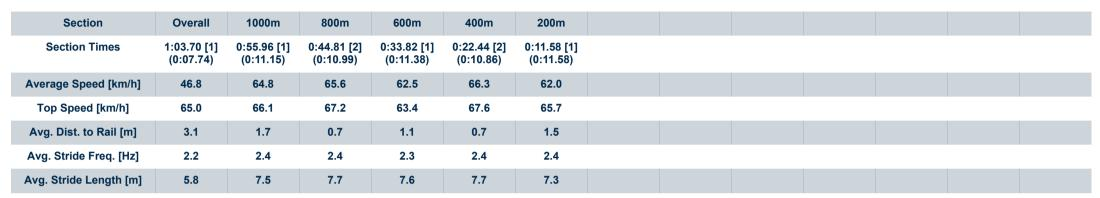
SCN Saddle cloth number DNF Did not finish DNT

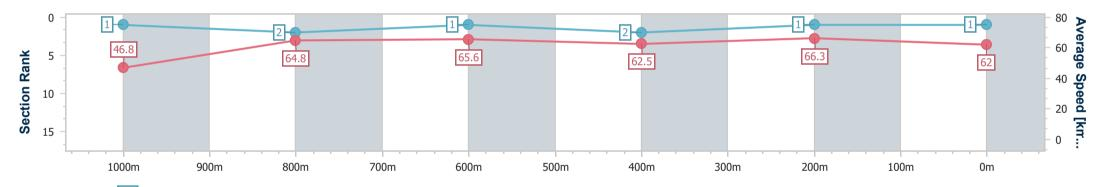
Did not track

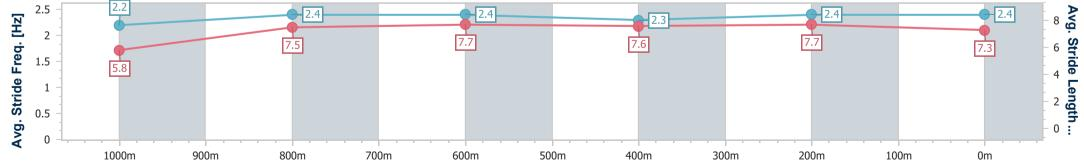


Page 2/13

Horse/Jockey Name	Gold Academy	
Final Rank	1	Mackay QLD Professional
Fastest Section Time (Section)	0:07.74 (Overall)	Race 2: BOOK EVENT CENTRE FOR FUNCTIONS Maiden Handicap - 1100m
Top Speed [km/h] (Section)	67.6 (400m)	04 July 2024 - 12:31
Race State	Finished	Track Rating: Good 4, Weather: Fine, Rail Position: True







Report Created: Thu 4 July 2024 12:51 GMT+10

[] Ranking at each section and finish

-:--- No data available at this section

NA No data available



Page 3/13

MACKAY TURF CLUB Ooralea Racecourse

Horse/Jockey Name	Irresistible Force		
Final Rank	2	0	Macka
Fastest Section Time (Section)	0:07.87 (Overall)	U	Race 2: BOOK EVEN
Top Speed [km/h] (Section)	67.0 (1000m)		0
Race State	Finished		Track Rating: Good
			0

Mackay QLD Professional Race 2: BOOK EVENT CENTRE FOR FUNCTIONS Maiden Handicap - 1100m 04 July 2024 - 12:31



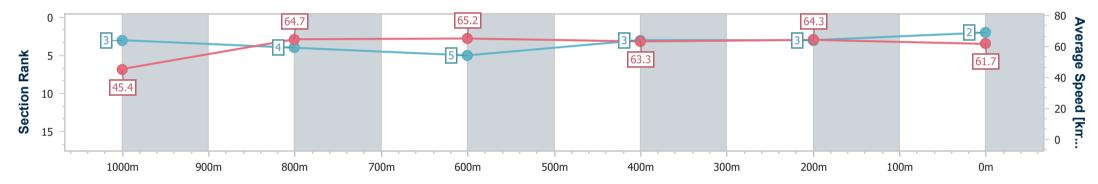
Page 4/13

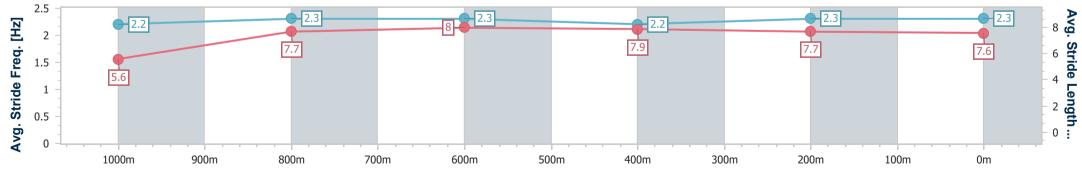
TRIPLESDATA

Track Rating: Good 4, Weather: Fine, Rail Position: True

data processed by

Section	Overall	1000m	800m	600m	400m	200m				
Section Times	1:04.34 [2] (0:07.87)	0:56.47 [3] (0:11.19)	0:45.28 [4] (0:11.04)	0:34.24 [5] (0:11.39)	0:22.85 [3] (0:11.20)	0:11.65 [3] (0:11.65)				
Average Speed [km/h]	45.4	64.7	65.2	63.3	64.3	61.7				
Top Speed [km/h]	63.0	67.0	66.1	63.7	65.3	64.6				
Avg. Dist. to Rail [m]	2.2	1.0	1.1	0.2	0.9	0.8				
Avg. Stride Freq. [Hz]	2.2	2.3	2.3	2.2	2.3	2.3				
Avg. Stride Length [m]	5.6	7.7	8.0	7.9	7.7	7.6				





Report Created: Thu 4 July 2024 12:51 GMT+10

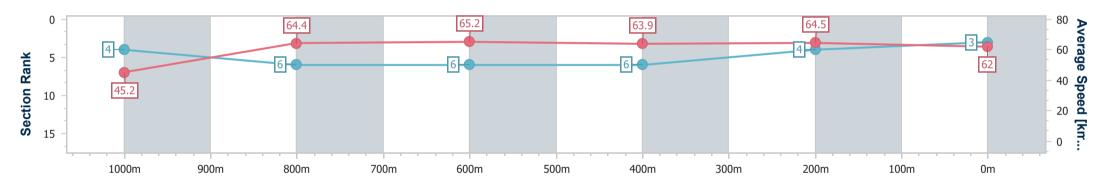
[] Ranking at each section and finish

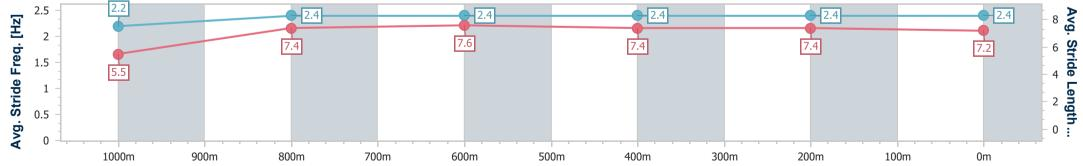
-:--- No data available at this section

NA No data available

Horse/Jockey Name Final Rank Fastest Section Time (Section) Top Speed [km/h] (Section)	Early Fusion 3 0:07.97 (Overall) 67.4 (1000m)	Mackay QLD Professional Race 2: BOOK EVENT CENTRE FOR FUNCTIONS Maiden Handicap - 1100m 04. July 2024 - 12:31	¢. N
Race State	Finished	04 July 2024 - 12:31 Track Rating: Good 4, Weather: Fine, Rail Position: True	

Section	Overall	1000m	800m	600m	400m	200m				
Section Times	1:04.59 [3] (0:07.97)	0:56.62 [4] (0:11.24)	0:45.38 [6] (0:11.10)	0:34.28 [6] (0:11.41)	0:22.87 [6] (0:11.26)	0:11.61 [4] (0:11.61)				
Average Speed [km/h]	45.2	64.4	65.2	63.9	64.5	62.0				
Top Speed [km/h]	62.2	67.4	66.9	65.8	65.5	64.7				
Avg. Dist. to Rail [m]	5.3	1.8	1.3	1.9	5.3	6.8				
Avg. Stride Freq. [Hz]	2.2	2.4	2.4	2.4	2.4	2.4				
Avg. Stride Length [m]	5.5	7.4	7.6	7.4	7.4	7.2				





Report Created: Thu 4 July 2024 12:51 GMT+10

[] Ranking at each section and finish

-:--- No data available at this section

NA No data available

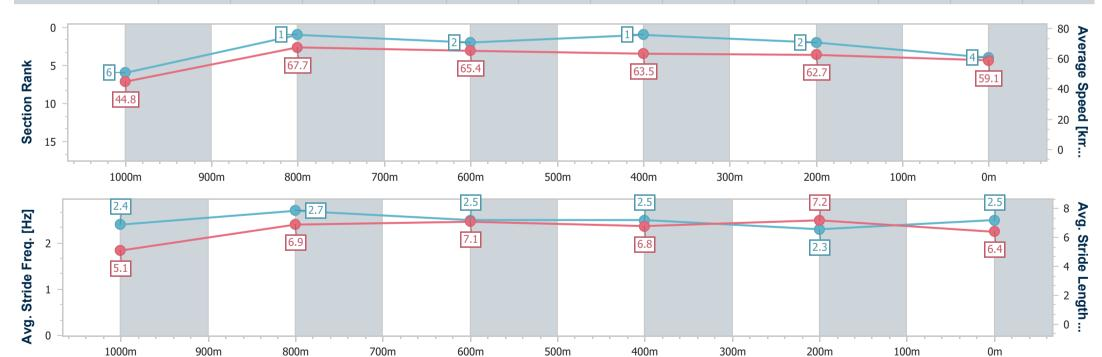


Page 5/13

MACKAY TURF CLUB Ooralea Racecourse

Final Rank 4 Mackay QLD Professional	Horse/Jockey Name	Spec Of Silver			
	Final Rank	4	0	2	J-CARL
Fastest Section Time (Section) U:08.05 (Overall)	Fastest Section Time (Section)	0:08.05 (Overall)	DACING	Race 2: BOOK EVENT CENTRE FOR FUNCTIONS Maiden Handicap - 1100m	5
Top Speed [km/h] (Section) 69.0 (1000m) MACKAY TURF CLUB Ooralea Racecourse	Top Speed [km/h] (Section)	69.0 (1000m)	QUEENSLAND	·	MACKAY TURF CLUB Ooralea Racecourse
Race State Finished Track Rating: Good 4, Weather: Fine, Rail Position: True	Race State	Finished		Track Rating: Good 4, Weather: Fine, Rail Position: True	

Section	Overall	1000m	800m	600m	400m	200m				
Section Times	1:04.83 [4] (0:08.05)	0:56.78 [6] (0:10.78)	0:46.00 [1] (0:11.13)	0:34.87 [2] (0:11.30)	0:23.57 [1] (0:11.41)	0:12.16 [2] (0:12.16)				
Average Speed [km/h]	44.8	67.7	65.4	63.5	62.7	59.1				
Top Speed [km/h]	64.6	69.0	66.9	65.2	65.0	62.7				
Avg. Dist. to Rail [m]	7.6	3.9	3.8	1.4	2.9	1.7				
Avg. Stride Freq. [Hz]	2.4	2.7	2.5	2.5	2.3	2.5				
Avg. Stride Length [m]	5.1	6.9	7.1	6.8	7.2	6.4				



Page 6/13

data processed by

Report Created: Thu 4 July 2024 12:51 GMT+10

[] Ranking at each section and finish

-:--- No data available at this section

NA No data available

Horse/Jockey Name	Effeminate		
Final Rank	5	0	
Fastest Section Time (Section)	0:08.18 (Overall)		F
Top Speed [km/h] (Section)	66.6 (1000m)	QUEENSLAND	
Race State	Finished		

Mackay QLD Professional Race 2: BOOK EVENT CENTRE FOR FUNCTIONS Maiden Handicap - 1100m 04 July 2024 - 12:31



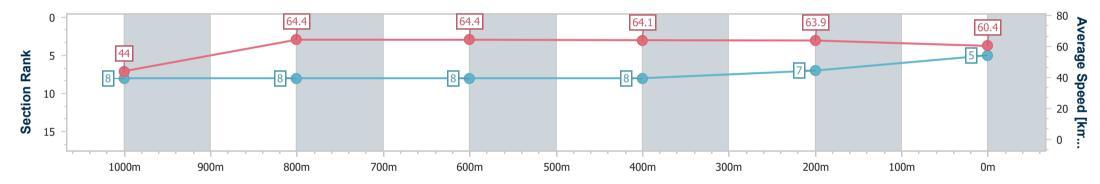
Page 7/13

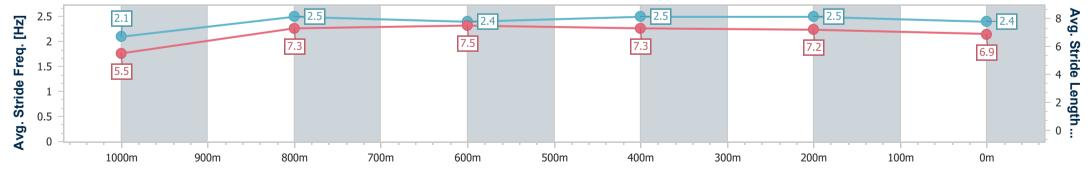
TRIPLESDATA

Track Rating: Good 4, Weather: Fine, Rail Position: True

data processed by

Section	Overall	1000m	800m	600m	400m	200m				
Section Times	1:05.21 [5] (0:08.18)	0:57.03 [8] (0:11.30)	0:45.73 [8] (0:11.21)	0:34.52 [8] (0:11.27)	0:23.25 [8] (0:11.35)	0:11.90 [7] (0:11.90)				
Average Speed [km/h]	44.0	64.4	64.4	64.1	63.9	60.4				
Top Speed [km/h]	63.8	66.6	65.6	65.6	65.5	65.1				
Avg. Dist. to Rail [m]	7.5	3.6	1.8	0.4	5.5	7.2				
Avg. Stride Freq. [Hz]	2.1	2.5	2.4	2.5	2.5	2.4				
Avg. Stride Length [m]	5.5	7.3	7.5	7.3	7.2	6.9				





Report Created: Thu 4 July 2024 12:51 GMT+10

[] Ranking at each section and finish

-:--- No data available at this section

NA No data available

	Horse/Jockey Name	Ма
	Final Rank	6
	Fastest Section Time (Section)	0:0
	Top Speed [km/h] (Section)	67
	Race State	Fir

rse/Jockey Name	Macfarlane
nal Rank	6
stest Section Time (Section)	0:08.51 (Overall)
p Speed [km/h] (Section)	67.8 (1000m)
ce State	Finished



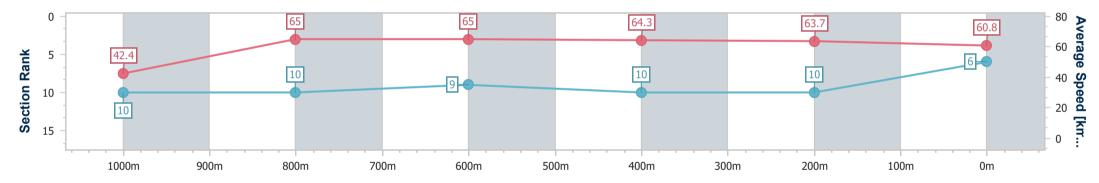


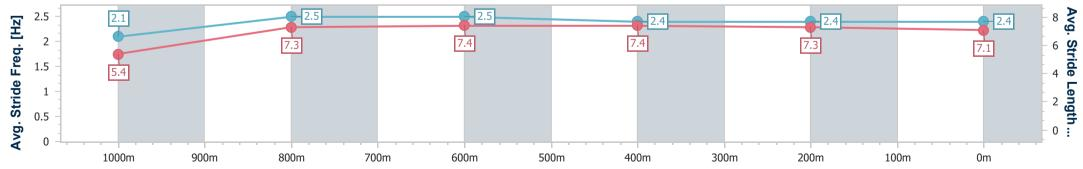
Page 8/13

data processed by

Track Rating: Good 4, Weather: Fine, Rail Position: True

Section	Overall	1000m	800m	600m	400m	200m				
Section Times	1:05.39 [6] (0:08.51)	0:56.88 [10] (0:11.19)	0:45.69 [10] (0:11.12)	0:34.57 [9] (0:11.33)	0:23.24 [10] (0:11.38)	0:11.86 [10] (0:11.86)				
Average Speed [km/h]	42.4	65.0	65.0	64.3	63.7	60.8				
Top Speed [km/h]	59.3	67.8	67.7	65.4	65.0	63.5				
Avg. Dist. to Rail [m]	9.5	3.0	1.2	1.4	6.1	8.3				
Avg. Stride Freq. [Hz]	2.1	2.5	2.5	2.4	2.4	2.4				
Avg. Stride Length [m]	5.4	7.3	7.4	7.4	7.3	7.1				





Report Created: Thu 4 July 2024 12:51 GMT+10

Ranking at each section and finish []

No data available at this section -0----

No data available NA

Horse/Jockey Name	Zaboog
Final Rank	7
Fastest Section Time (Section)	0:08.01 (Overall)
Top Speed [km/h] (Section)	67.9 (800m)
Race State	Finished





Page 9/13

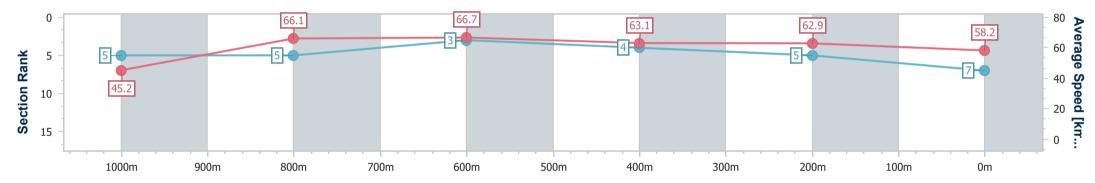
TRIPLESDATA

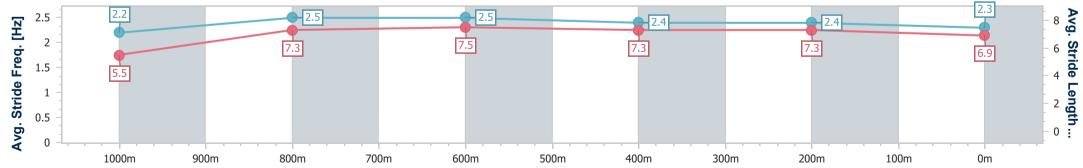
Track Rating: Good 4, Weather: Fine, Rail Position: True

data processed by

Section	Overall	1000m	800m	600m	400m	200m				
Section Times	1:05.41 [7] (0:08.01)	0:57.40 [5] (0:11.10)	0:46.30 [5] (0:10.89)	0:35.41 [3] (0:11.50)	0:23.91 [4] (0:11.53)	0:12.38 [5] (0:12.38)				
Average Speed [km/h]	45.2	66.1	66.7	63.1	62.9	58.2				
Top Speed [km/h]	62.1	67.9	67.9	64.6	64.2	61.9				
Avg. Dist. to Rail [m]	11.8	6.4	3.1	1.2	3.3	4.9				
Avg. Stride Freq. [Hz]	2.2	2.5	2.5	2.4	2.4	2.3				
Avg. Stride Length [m]	5.5	7.3	7.5	7.3	7.3	6.9				

RACING





Report Created: Thu 4 July 2024 12:51 GMT+10

Ranking at each section and finish []

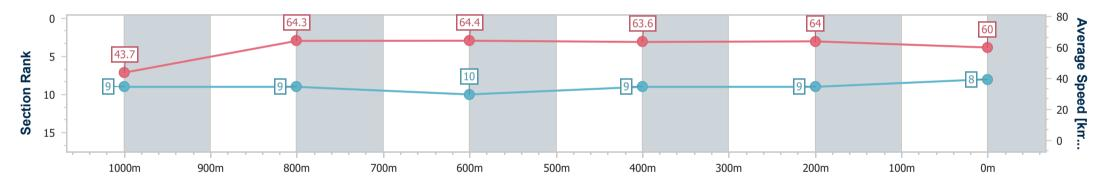
No data available at this section -0----

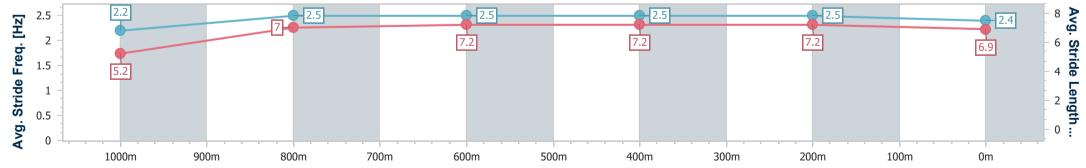
NA No data available

Horse/Jockey Name	Mr Squiggle's Mate		
Final Rank	8	0	Mackay QLD Professional
Fastest Section Time (Section)	0:08.30 (Overall)		Race 2: BOOK EVENT CENTRE FOR FUNCTIONS Maiden Handicap - 1100m
Top Speed [km/h] (Section)	66.8 (1000m)		04 July 2024 - 12:31
Race State	Finished		Track Rating: Good 4, Weather: Fine, Rail Position: True



Section	Overall	1000m	800m	600m	400m	200m			
Section Times	1:05.47 [8] (0:08.30)	0:57.17 [9] (0:11.27)	0:45.90 [9] (0:11.25)	0:34.65 [10] (0:11.28)	0:23.37 [9] (0:11.37)	0:12.00 [9] (0:12.00)			
Average Speed [km/h]	43.7	64.3	64.4	63.6	64.0	60.0			
Top Speed [km/h]	60.2	66.8	65.3	64.6	65.1	63.1			
Avg. Dist. to Rail [m]	9.3	3.0	1.3	0.8	4.2	5.9			
Avg. Stride Freq. [Hz]	2.2	2.5	2.5	2.5	2.5	2.4			
Avg. Stride Length [m]	5.2	7.0	7.2	7.2	7.2	6.9			





Report Created: Thu 4 July 2024 12:51 GMT+10

Ranking at each section and finish 11

No data available at this section -0----

NA No data available



Page 10/13

ļ	

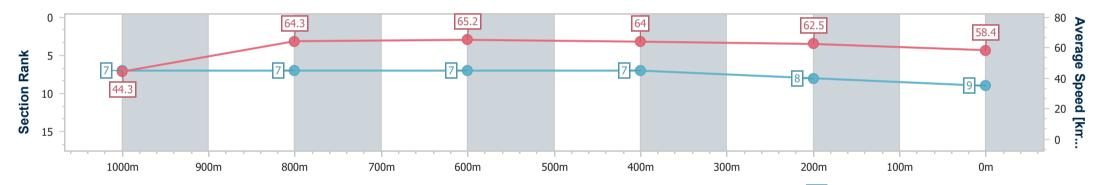
Horse/Jockey Name	Araceli
Final Rank	9
Fastest Section Time (Section)	0:08.15 (Overall)
Top Speed [km/h] (Section)	68.2 (800m)
Race State	Finished

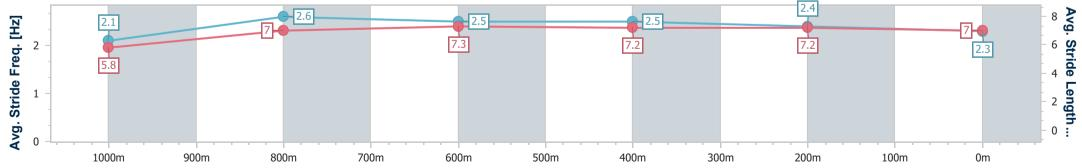




Track Rating: Good 4, Weather: Fine, Rail Position: True

Section	Overall	1000m	800m	600m	400m	200m				
Section Times	1:05.73 [9] (0:08.15)	0:57.58 [7] (0:11.29)	0:46.29 [7] (0:11.06)	0:35.23 [7] (0:11.34)	0:23.89 [7] (0:11.53)	0:12.36 [8] (0:12.36)				
Average Speed [km/h]	44.3	64.3	65.2	64.0	62.5	58.4				
Top Speed [km/h]	65.5	66.8	68.2	66.3	64.1	60.8				
Avg. Dist. to Rail [m]	5.6	1.6	1.9	0.9	4.0	6.4				
Avg. Stride Freq. [Hz]	2.1	2.6	2.5	2.5	2.4	2.3				
Avg. Stride Length [m]	5.8	7.0	7.3	7.2	7.2	7.0				





Report Created: Thu 4 July 2024 12:51 GMT+10

[] Ranking at each section and finish

-:--- No data available at this section

NA No data available

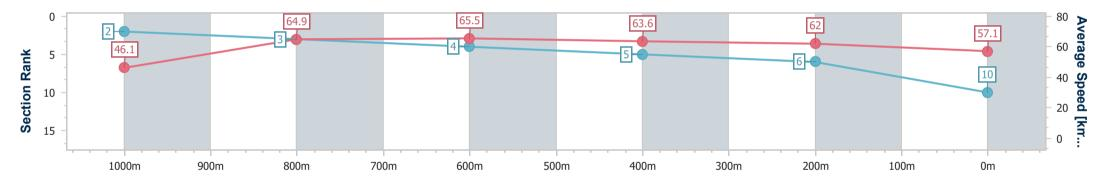


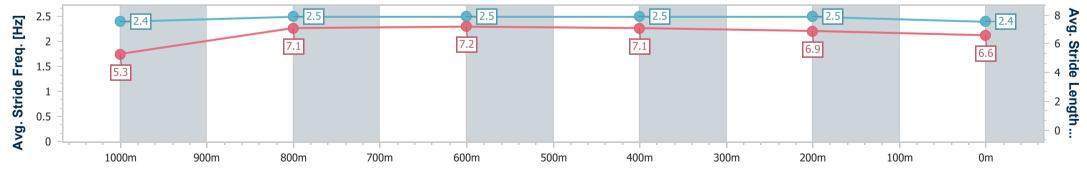
Page 11/13

Horse/Jockey Name	Lady De Vega	
Final Rank	10	Mackay QLD Professional
Fastest Section Time (Section)	0:07.83 (Overall)	Race 2: BOOK EVENT CENTRE FOR FUNCTIONS Maiden Handicap - 1100m
Top Speed [km/h] (Section)	67.4 (1000m)	04 July 2024 - 12:31
Race State	Finished	Track Rating: Good 4, Weather: Fine, Rail Position: True



Section	Overall	1000m	800m	600m	400m	200m				
Section Times	1:05.80 [10] (0:07.83)	0:57.97 [2] (0:11.18)	0:46.79 [3] (0:11.06)	0:35.73 [4] (0:11.47)	0:24.26 [5] (0:11.68)	0:12.58 [6] (0:12.58)				
Average Speed [km/h]	46.1	64.9	65.5	63.6	62.0	57.1				
Top Speed [km/h]	64.6	67.4	66.0	64.5	63.3	61.3				
Avg. Dist. to Rail [m]	3.9	1.9	2.8	1.8	4.0	6.8				
Avg. Stride Freq. [Hz]	2.4	2.5	2.5	2.5	2.5	2.4				
Avg. Stride Length [m]	5.3	7.1	7.2	7.1	6.9	6.6				





Report Created: Thu 4 July 2024 12:51 GMT+10

Ranking at each section and finish 11

No data available at this section ------

NA No data available



Page 12/13

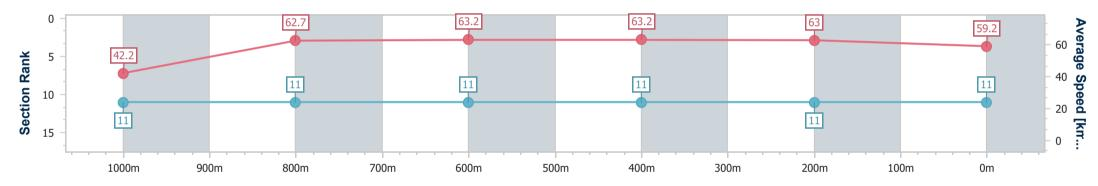
	Horse/Jockey Name	Polly Hoffa			
	Final Rank	11	0	Мас	
	Fastest Section Time (Section)	0:08.55 (Overall)		Race 2: BOOK EV	
	Top Speed [km/h] (Section)	65.2 (800m)			
	Race State	Finished		Track Rating: G	

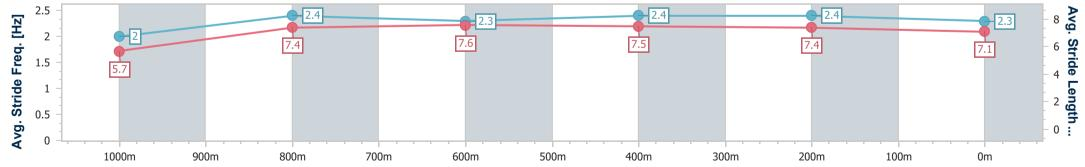
Mackay QLD Professional Race 2: BOOK EVENT CENTRE FOR FUNCTIONS Maiden Handicap - 1100m 04 July 2024 - 12:31



Track Rating: Good 4, Weather: Fine, Rail Position: True

Section	Overall	1000m	800m	600m	400m	200m			
Section Times	1:06.72 [11] (0:08.55)	0:58.17 [11] (0:11.56)	0:46.61 [11] (0:11.47)	0:35.14 [11] (0:11.51)	0:23.63 [11] (0:11.49)	0:12.14 [11] (0:12.14)			
Average Speed [km/h]	42.2	62.7	63.2	63.2	63.0	59.2			
Top Speed [km/h]	60.8	64.0	65.2	64.9	64.0	64.2			
Avg. Dist. to Rail [m]	4.2	1.7	2.1	1.6	4.0	5.8			
Avg. Stride Freq. [Hz]	2.0	2.4	2.3	2.4	2.4	2.3			
Avg. Stride Length [m]	5.7	7.4	7.6	7.5	7.4	7.1			





Report Created: Thu 4 July 2024 12:51 GMT+10

[] Ranking at each section and finish

-:--- No data available at this section

NA No data available



Page 13/13