

Townsville QLD Professional Race 3: Brown Brothers QTIS Two-Years-Old and Three-Years-Old Maiden Plate - 1200m 02 July 2024 - 13:41



Track Rating: Soft 5, Weather: Fine, Rail Position: +7m 1000m-W/Post; +2m Remainder

Secti Field	on Times	5				Overall 1:10.91 (0:13.55)	1000m 0:57.36 (0:10.97)	800m 0:46.39 (0:11.22)	600m 0:35.17 (0:11.17)	400m 0:24.00 (0:11.63)	200m 0:12.37 (0:12.37)		Last 600m 0:35.17	
Rank	TAE	B Horse/Jockey	Barrier	Top Speed [km/h]	Fastest Section							Margin		Distance Travelled [m]
1	5	UNDERRATED	2	68.0	0:11.00	1:10.91 [1]	0:56.83 [5]	0:45.83 [6]	0:34.63 [6]	0:23.46 [5]	0:12.04 [5]	1:10.91	0:34.63	
		Justin Stanley		1000m	1000m	(0:14.08)	(0:11.00)	(0:11.20)	(0:11.17)	(0:11.42)	(0:12.04)			
2	11	MORE THAN YOU	9	68.9	0:11.18	1:10.96 [2]	0:57.33 [2]	0:46.15 [2]	0:34.96 [2]	0:23.73 [3]	0:12.25 [2]	0.28L	0:34.96	+3
		Chelsea Jokic		Overall	1000m	(0:13.63)	(0:11.18)	(0:11.19)	(0:11.23)	(0:11.48)	(0:12.25)			
3	2	CARE TAKER	1	68.4	0:11.07	1:11.00 [3]	0:57.11 [4]	0:46.04 [4]	0:34.73 [5]	0:23.45 [6]	0:11.99 [6]	0.49L	0:34.73	+3
		Ryan Wiggins		Overall	1000m	(0:13.89)	(0:11.07)	(0:11.31)	(0:11.28)	(0:11.46)	(0:11.99)			
4	1	BLUE TOES	11	69.3	0:10.97	1:11.28 [4]	0:57.73 [1]	0:46.76 [1]	0:35.54 [1]	0:24.37 [1]	0:12.74 [1]	2.17L	0:35.54	+0
		Corey Bayliss		1000m	1000m	(0:13.55)	(0:10.97)	(0:11.22)	(0:11.17)	(0:11.63)	(0:12.74)			
5	3	MR GRUMBLER	7	67.3	0:10.90	1:11.36 [5]	0:56.70 [10]	0:45.80 [9]	0:34.60 [8]	0:23.43 [8]	0:12.04 [7]	2.64L	0:34.60	-5
		Scott Sheargold		1000m	1000m	(0:14.66)	(0:10.90)	(0:11.20)	(0:11.17)	(0:11.39)	(0:12.04)			
6	10	HARDTOCRACK	6	65.6	0:11.08	1:11.39 [6]	0:57.18 [6]	0:46.10 [7]	0:34.82 [7]	0:23.56 [7]	0:11.89 [8]	2.8L	0:34.82	+5
		Lacey Morrison		1000m	1000m	(0:14.21)	(0:11.08)	(0:11.28)	(0:11.26)	(0:11.67)	(0:11.89)			
7	8	CITY OF BOULDER	4	68.7	0:11.04	1:11.53 [7]	0:57.68 [3]	0:46.64 [3]	0:35.46 [4]	0:24.38 [2]	0:12.81 [3]	3.62L	0:35.46	+3
		Nathan Thomas		Overall	1000m	(0:13.85)	(0:11.04)	(0:11.18)	(0:11.08)	(0:11.57)	(0:12.81)			
8	4	SNEAKY FREDDY	3	68.8	0:10.59	1:11.54 [8]	0:57.09 [8]	0:46.50 [5]	0:35.52 [3]	0:24.31 [4]	0:12.70 [4]	3.66L	0:35.52	-3
		Pietro Romeo		1000m	1000m	(0:14.45)	(0:10.59)	(0:10.98)	(0:11.21)	(0:11.61)	(0:12.70)			
9	9	CRIMSON ECHO	8	67.3	0:11.10	1:11.61 [9]	0:57.24 [7]	0:46.14 [8]	0:34.71 [9]	0:23.37 [9]	0:11.89 [9]	4.07L	0:34.71	+9
		Tyler Leslight		1000m	1000m	(0:14.37)	(0:11.10)	(0:11.43)	(0:11.34)	(0:11.48)	(0:11.89)			
10	7	BOOGIEWITHMAHBABY	10	68.2	0:11.11	1:12.34 [10]	0:57.67 [11]	0:46.56 [10]	0:35.14 [10]	0:23.65 [10]	0:12.04 [10]	8.38L	0:35.14	+3
		Melea Castle		1000m	1000m	(0:14.67)	(0:11.11)	(0:11.42)	(0:11.49)	(0:11.61)	(0:12.04)			

Report Created: Tue 2 July 2024 14:13 GMT+10 (Note: Timing is based on position data)

- [] Ranking at each section and finish
- -:--- No data available at this section

NA No data available

SCN Saddle cloth number DNF Did not finish

DNT Did not track



Page 1/13



Townsville QLD Professional Race 3: Brown Brothers QTIS Two-Years-Old and Three-Years-Old Maiden Plate - 1200m 02 July 2024 - 13:41



Track Rating: Soft 5, Weather: Fine, Rail Position: +7m 1000m-W/Post; +2m Remainder

Section Field		S				Overall 1:10.91 (0:13.55)	1000m 0:57.36 (0:10.97)	800m 0:46.39 (0:11.22)	600m 0:35.17 (0:11.17)	400m 0:24.00 (0:11.63)	200m 0:12.37 (0:12.37)		Last 600m 0:35.17	
Rank	ТА	B Horse/Jockey	Barrier	Top Speed [km/h]	Fastest Section							Margin		Distance Travelled [m]
11	6	ARTURETTA	5	65.9	0:11.28	1:12.88 [11]	0:58.34 [9]	0:47.06 [11]	0:35.66 [11]	0:24.04 [11]	0:12.27 [11]	11.57L	0:35.66	+7
		Isabella Teh		800m	1000m	(0:14.54)	(0:11.28)	(0:11.40)	(0:11.62)	(0:11.77)	(0:12.27)			

Report Created: Tue 2 July 2024 14:13 GMT+10 (Note: Timing is based on position data)

- [] Ranking at each section and finish
- -:--- No data available at this section

NA No data available

SCNSaddle cloth numberDNFDid not finish

DNT Did not track



Page 2/13

Horse/Jockey Name	Underrated
Final Rank	1
Fastest Section Time (Section)	0:11.00 (1000m)
Top Speed [km/h] (Section)	68.0 (1000m)
Race State	Finished



Race 3: Brown Brothers QTIS Two-Years-Old and Three-Years-Old Maiden Plate - 1200m

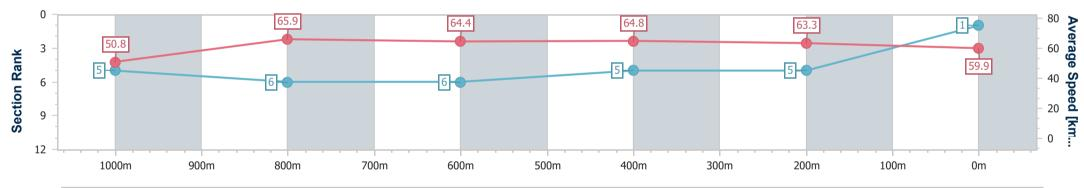
02 July 2024 - 13:41

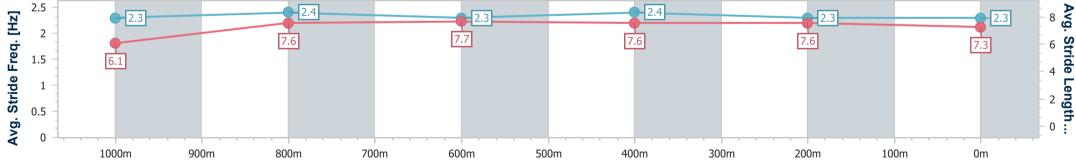
ADE

Track Rating: Soft 5, Weather: Fine, Rail Position: +7m 1000m-W/Post; +2m Remainder

Section	Overall	1000m	800m	600m	400m	200m				
Section Times	1:10.91 [1] (0:14.08)	0:56.83 [5] (0:11.00)	0:45.83 [6] (0:11.20)	0:34.63 [6] (0:11.17)	0:23.46 [5] (0:11.42)	0:12.04 [5] (0:12.04)				
Average Speed [km/h]	50.8	65.9	64.4	64.8	63.3	59.9				
Top Speed [km/h]	67.4	68.0	65.0	65.4	65.2	62.0				
Avg. Dist. to Rail [m]	4.2	2.2	0.6	1.5	2.5	3.4				
Avg. Stride Freq. [Hz]	2.3	2.4	2.3	2.4	2.3	2.3				
Avg. Stride Length [m]	6.1	7.6	7.7	7.6	7.6	7.3				

RACING





Report Created: Tue 2 July 2024 14:13 GMT+10

[] Ranking at each section and finish

-:--- No data available at this section

NA No data available



Page 3/13

Horse/Jockey Name	More Than You
Final Rank	2
Fastest Section Time (Section)	0:11.18 (1000m)
Top Speed [km/h] (Section)	68.9 (Overall)
Race State	Finished

Race 3: Brown Brothers QTIS Two-Years-Old and Three-Years-Old Maiden Plate - 1200m

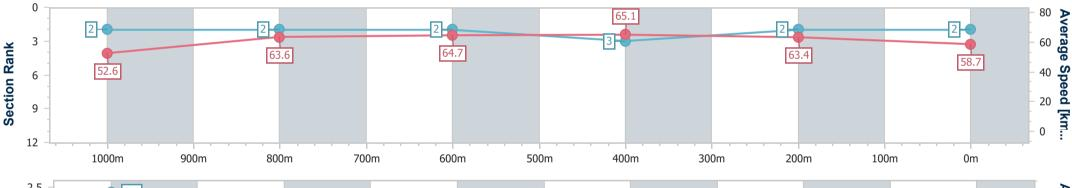
02 July 2024 - 13:41

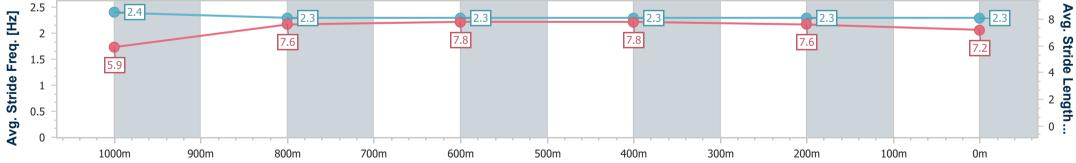
ADE

Track Rating: Soft 5, Weather: Fine, Rail Position: +7m 1000m-W/Post; +2m Remainder

Section	Overall	1000m	800m	600m	400m	200m				
Section Times	1:10.96 [2] (0:13.63)	0:57.33 [2] (0:11.18)	0:46.15 [2] (0:11.19)	0:34.96 [2] (0:11.23)	0:23.73 [3] (0:11.48)	0:12.25 [2] (0:12.25)				
Average Speed [km/h]	52.6	63.6	64.7	65.1	63.4	58.7				
Top Speed [km/h]	68.9	68.4	66.6	66.7	64.4	62.3				
Avg. Dist. to Rail [m]	7.8	2.7	1.2	3.3	5.4	6.1				
Avg. Stride Freq. [Hz]	2.4	2.3	2.3	2.3	2.3	2.3				
Avg. Stride Length [m]	5.9	7.6	7.8	7.8	7.6	7.2				

RACING





Report Created: Tue 2 July 2024 14:13 GMT+10

[] Ranking at each section and finish

-:--- No data available at this section

NA No data available



Page 4/13

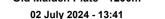
E

Т

lorse/Jockey Name	Care Taker
Final Rank	3
Fastest Section Time (Section)	0:11.07 (1000m)
[op Speed [km/h] (Section)	68.4 (Overall)
Race State	Finished



Race 3: Brown Brothers QTIS Two-Years-Old and Three-Years-Old Maiden Plate - 1200m

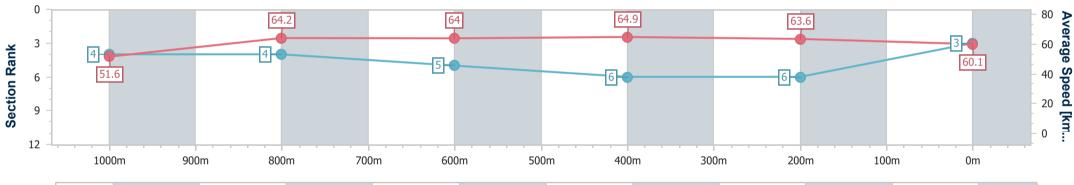


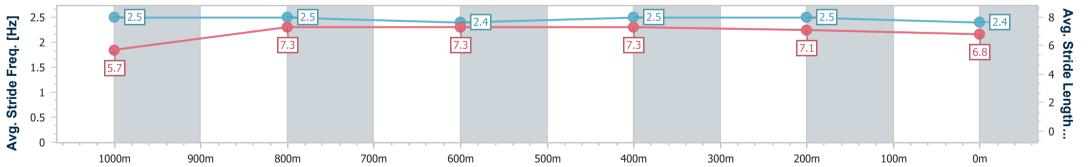
ARK

Track Rating: Soft 5, Weather: Fine, Rail Position: +7m 1000m-W/Post; +2m Remainder

Section	Overall	1000m	800m	600m	400m	200m				
Section Times	1:11.00 [3] (0:13.89)	0:57.11 [4] (0:11.07)	0:46.04 [4] (0:11.31)	0:34.73 [5] (0:11.28)	0:23.45 [6] (0:11.46)	0:11.99 [6] (0:11.99)				
Average Speed [km/h]	51.6	64.2	64.0	64.9	63.6	60.1				
Top Speed [km/h]	68.4	67.0	66.4	66.1	64.6	61.4				
Avg. Dist. to Rail [m]	3.8	2.7	1.0	3.6	7.4	9.9				
Avg. Stride Freq. [Hz]	2.5	2.5	2.4	2.5	2.5	2.4				
Avg. Stride Length [m]	5.7	7.3	7.3	7.3	7.1	6.8				

RACING





Report Created: Tue 2 July 2024 14:13 GMT+10

[] Ranking at each section and finish

-:--- No data available at this section

NA No data available



Page 5/13

ue Toes
0.97 (1000m)
3 (1000m)
lished

Race 3: Brown Brothers QTIS Two-Years-Old and Three-Years-Old Maiden Plate - 1200m

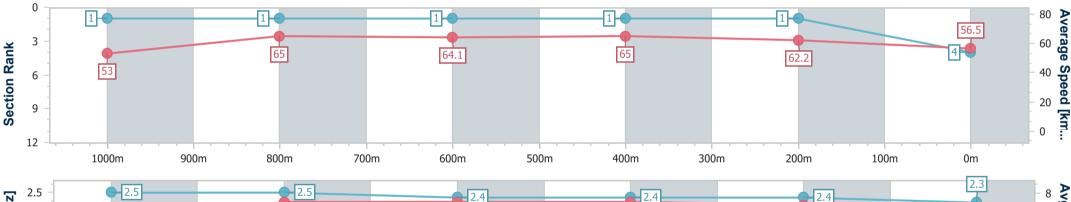
02 July 2024 - 13:41

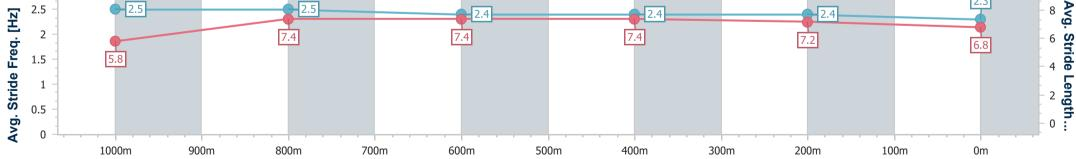
ADE

Track Rating: Soft 5, Weather: Fine, Rail Position: +7m 1000m-W/Post; +2m Remainder

Section	Overall	1000m	800m	600m	400m	200m				
Section Times	1:11.28 [4] (0:13.55)	0:57.73 [1] (0:10.97)	0:46.76 [1] (0:11.22)	0:35.54 [1] (0:11.17)	0:24.37 [1] (0:11.63)	0:12.74 [1] (0:12.74)				
Average Speed [km/h]	53.0	65.0	64.1	65.0	62.2	56.5				
Top Speed [km/h]	69.1	69.3	65.3	65.7	64.3	59.7				
Avg. Dist. to Rail [m]	8.5	2.2	0.3	1.6	2.8	4.2				
Avg. Stride Freq. [Hz]	2.5	2.5	2.4	2.4	2.4	2.3				
Avg. Stride Length [m]	5.8	7.4	7.4	7.4	7.2	6.8				

RACING





Report Created: Tue 2 July 2024 14:13 GMT+10

[] Ranking at each section and finish

-:--- No data available at this section

NA No data available



Page 6/13

Horse/Jockey Name	Mr Grumbler
Final Rank	5
Fastest Section Time (Section)	0:10.90 (1000m)
Top Speed [km/h] (Section)	67.3 (1000m)
Race State	Finished

Race 3: Brown Brothers QTIS Two-Years-Old and Three-Years-Old Maiden Plate - 1200m

02 July 2024 - 13:41

data processed by

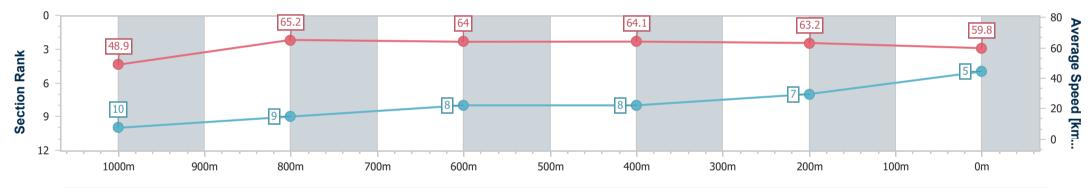
Track Rating: Soft 5, Weather: Fine, Rail Position: +7m 1000m-W/Post; +2m Remainder ADE

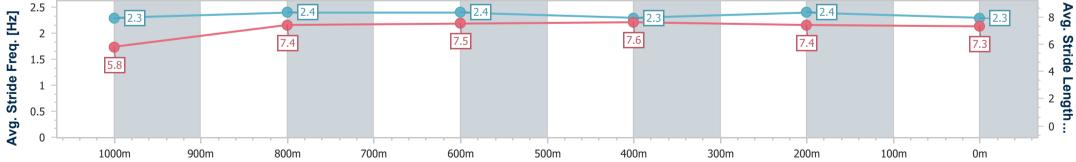
Page 7/13

TRIPLESDATA

Section	Overall	1000m	800m	600m	400m	200m				
Section Times	1:11.36 [5] (0:14.66)	0:56.70 [10] (0:10.90)	0:45.80 [9] (0:11.20)	0:34.60 [8] (0:11.17)	0:23.43 [8] (0:11.39)	0:12.04 [7] (0:12.04)				
Average Speed [km/h]	48.9	65.2	64.0	64.1	63.2	59.8				
Top Speed [km/h]	66.2	67.3	64.9	65.7	64.8	62.3				
Avg. Dist. to Rail [m]	5.8	2.6	0.9	0.9	0.5	2.2				
Avg. Stride Freq. [Hz]	2.3	2.4	2.4	2.3	2.4	2.3				
Avg. Stride Length [m]	5.8	7.4	7.5	7.6	7.4	7.3				

RACING





Report Created: Tue 2 July 2024 14:13 GMT+10

[] Ranking at each section and finish

-:--- No data available at this section

NA No data available

Horse/Jockey Name	Hardtocrack
Final Rank	6
Fastest Section Time (Section)	0:11.08 (1000m)
Top Speed [km/h] (Section)	65.6 (1000m)
Race State	Finished

Race 3: Brown Brothers QTIS Two-Years-Old and Three-Years-Old Maiden Plate - 1200m

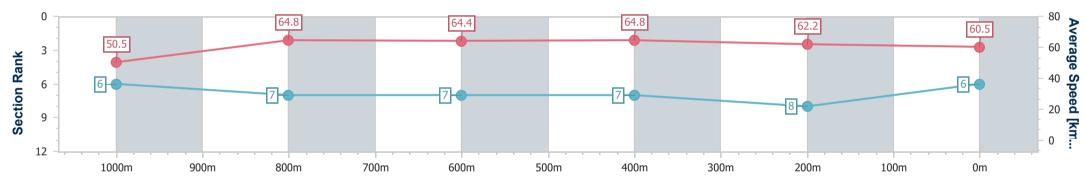
02 July 2024 - 13:41

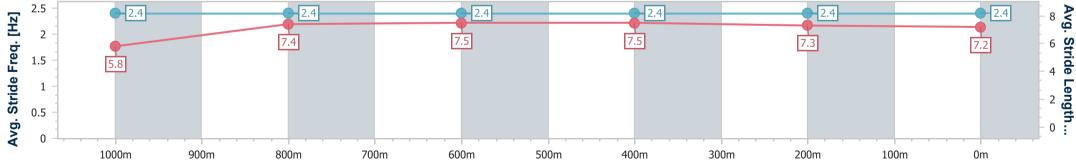
ADE

Track Rating: Soft 5, Weather: Fine, Rail Position: +7m 1000m-W/Post; +2m Remainder

Section	Overall	1000m	800m	600m	400m	200m			
Section Times	1:11.39 [6] (0:14.21)	0:57.18 [6] (0:11.08)	0:46.10 [7] (0:11.28)	0:34.82 [7] (0:11.26)	0:23.56 [7] (0:11.67)	0:11.89 [8] (0:11.89)			
Average Speed [km/h]	50.5	64.8	64.4	64.8	62.2	60.5			
Top Speed [km/h]	65.4	65.6	65.5	65.3	64.5	62.2			
Avg. Dist. to Rail [m]	6.1	1.1	1.9	2.8	4.1	6.2			
Avg. Stride Freq. [Hz]	2.4	2.4	2.4	2.4	2.4	2.4			
Avg. Stride Length [m]	5.8	7.4	7.5	7.5	7.3	7.2			

RACING





Report Created: Tue 2 July 2024 14:13 GMT+10

[] Ranking at each section and finish

-:--- No data available at this section

NA No data available



Page 8/13

Horse/Jockey Name	City Of Boulder
Final Rank	7
Fastest Section Time (Section)	0:11.04 (1000m)
Top Speed [km/h] (Section)	68.7 (Overall)
Race State	Finished



Race 3: Brown Brothers QTIS Two-Years-Old and Three-Years-Old Maiden Plate - 1200m

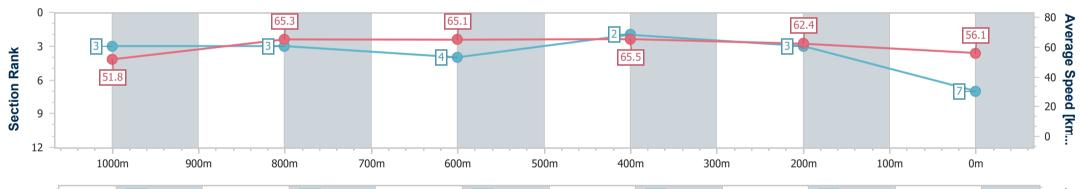
02 July 2024 - 13:41

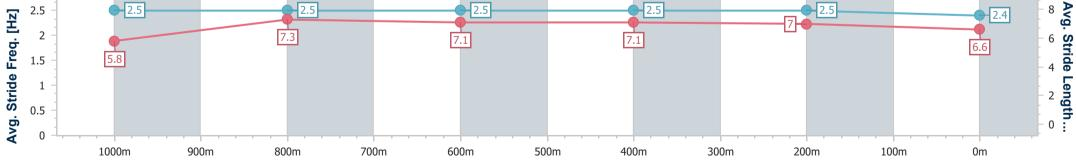
ADE

Track Rating: Soft 5, Weather: Fine, Rail Position: +7m 1000m-W/Post; +2m Remainder

Section	Overall	1000m	800m	600m	400m	200m				
Section Times	1:11.53 [7] (0:13.85)	0:57.68 [3] (0:11.04)	0:46.64 [3] (0:11.18)	0:35.46 [4] (0:11.08)	0:24.38 [2] (0:11.57)	0:12.81 [3] (0:12.81)				
Average Speed [km/h]	51.8	65.3	65.1	65.5	62.4	56.1				
Top Speed [km/h]	68.7	67.3	67.0	67.1	65.3	59.8				
Avg. Dist. to Rail [m]	5.4	1.2	2.1	1.7	0.9	3.2				
Avg. Stride Freq. [Hz]	2.5	2.5	2.5	2.5	2.5	2.4				
Avg. Stride Length [m]	5.8	7.3	7.1	7.1	7.0	6.6				

RACING





Report Created: Tue 2 July 2024 14:13 GMT+10

[] Ranking at each section and finish

-:--- No data available at this section

NA No data available



Page 9/13

Sneaky Freddy
8
0:10.59 (1000m)
68.8 (1000m)
Finished

Race 3: Brown Brothers QTIS Two-Years-Old and Three-Years-Old Maiden Plate - 1200m

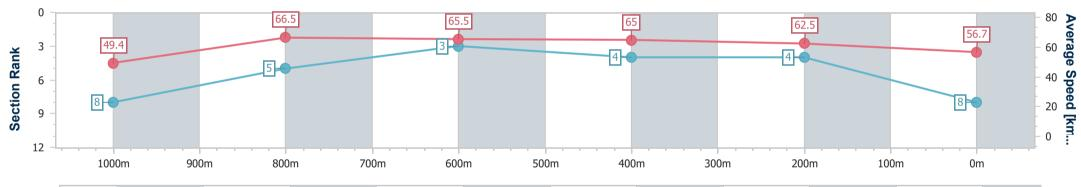
02 July 2024 - 13:41

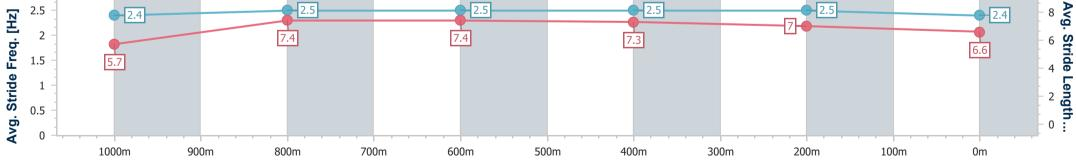
ADE

Track Rating: Soft 5, Weather: Fine, Rail Position: +7m 1000m-W/Post; +2m Remainder

Section	Overall	1000m	800m	600m	400m	200m			
Section Times	1:11.54 [8] (0:14.45)	0:57.09 [8] (0:10.59)	0:46.50 [5] (0:10.98)	0:35.52 [3] (0:11.21)	0:24.31 [4] (0:11.61)	0:12.70 [4] (0:12.70)			
Average Speed [km/h]	49.4	66.5	65.5	65.0	62.5	56.7			
Top Speed [km/h]	68.4	68.8	66.0	65.9	64.5	59.1			
Avg. Dist. to Rail [m]	3.9	4.8	0.8	2.6	4.4	5.5			
Avg. Stride Freq. [Hz]	2.4	2.5	2.5	2.5	2.5	2.4			
Avg. Stride Length [m]	5.7	7.4	7.4	7.3	7.0	6.6			

RACING





Report Created: Tue 2 July 2024 14:13 GMT+10

[] Ranking at each section and finish

-:--- No data available at this section

NA No data available



Page 10/13

Horse/Jockey Name	Crimson Echo
Final Rank	9
Fastest Section Time (Section)	0:11.10 (1000m)
Top Speed [km/h] (Section)	67.3 (1000m)
Race State	Finished



Race 3: Brown Brothers QTIS Two-Years-Old and Three-Years-Old Maiden Plate - 1200m

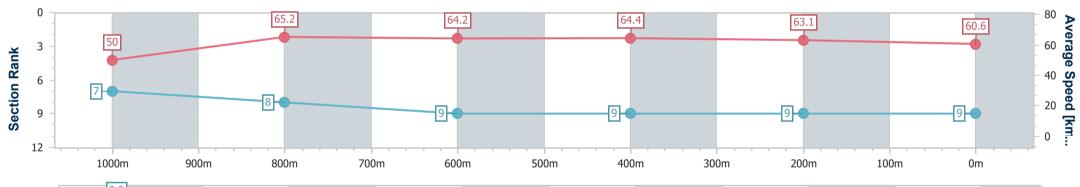
02 July 2024 - 13:41

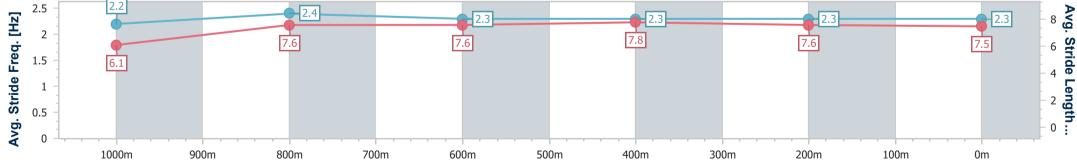
ADE

Track Rating: Soft 5, Weather: Fine, Rail Position: +7m 1000m-W/Post; +2m Remainder

Section	Overall	1000m	800m	600m	400m	200m				
Section Times	1:11.61 [9] (0:14.37)	0:57.24 [7] (0:11.10)	0:46.14 [8] (0:11.43)	0:34.71 [9] (0:11.34)	0:23.37 [9] (0:11.48)	0:11.89 [9] (0:11.89)				
Average Speed [km/h]	50.0	65.2	64.2	64.4	63.1	60.6				
Top Speed [km/h]	65.0	67.3	65.9	65.3	64.3	62.9				
Avg. Dist. to Rail [m]	7.3	1.8	3.6	3.1	2.8	2.6				
Avg. Stride Freq. [Hz]	2.2	2.4	2.3	2.3	2.3	2.3				
Avg. Stride Length [m]	6.1	7.6	7.6	7.8	7.6	7.5				

RACING





Report Created: Tue 2 July 2024 14:13 GMT+10

[] Ranking at each section and finish

-:--- No data available at this section

NA No data available



Page 11/13

Horse/Jockey Name	Boogiewithmahbaby
Final Rank	10
Fastest Section Time (Section)	0:11.11 (1000m)
Top Speed [km/h] (Section)	68.2 (1000m)
Race State	Finished



Race 3: Brown Brothers QTIS Two-Years-Old and Three-Years-Old Maiden Plate - 1200m

02 July 2024 - 13:41

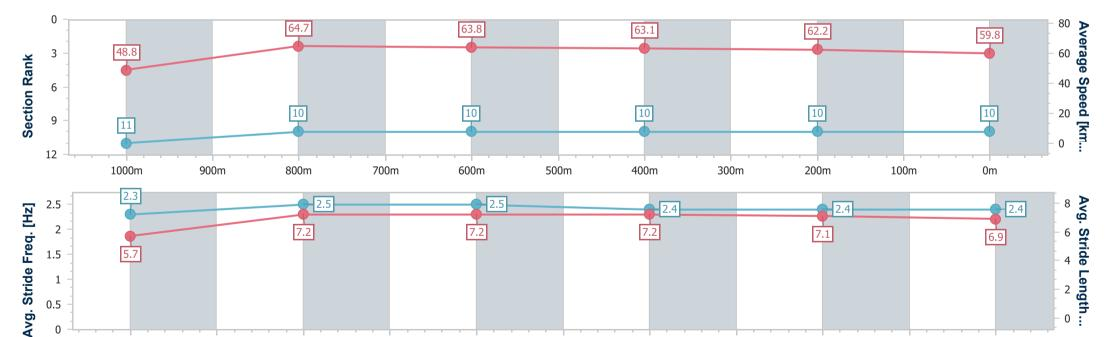
ARK

NON

Track Rating: Soft 5, Weather: Fine, Rail Position: +7m 1000m-W/Post; +2m Remainder

Section	Overall	1000m	800m	600m	400m	200m					
Section Times	1:12.34 [10] (0:14.67)	0:57.67 [11] (0:11.11)	0:46.56 [10] (0:11.42)	0:35.14 [10] (0:11.49)	0:23.65 [10] (0:11.61)	0:12.04 [10] (0:12.04)					
Average Speed [km/h]	48.8	64.7	63.8	63.1	62.2	59.8					
Top Speed [km/h]	66.6	68.2	66.1	65.3	63.3	61.0					
Avg. Dist. to Rail [m]	7.5	2.5	2.3	1.9	2.0	5.4					
Avg. Stride Freq. [Hz]	2.3	2.5	2.5	2.4	2.4	2.4					
Avg. Stride Length [m]	5.7	7.2	7.2	7.2	7.1	6.9					

RACING



400m

300m

200m

[] Ranking at each section and finish

No data available at this section $\{a_i^*\}_{i=1,\dots,n-1}$

NA No data available

1 0.5

0



0m

Page 12/13

100m

E

Т

Horse/Jockey Name	Arturetta
Final Rank	11
Fastest Section Time (Section)	0:11.28 (1000m)
Top Speed [km/h] (Section)	65.9 (800m)
Race State	Finished



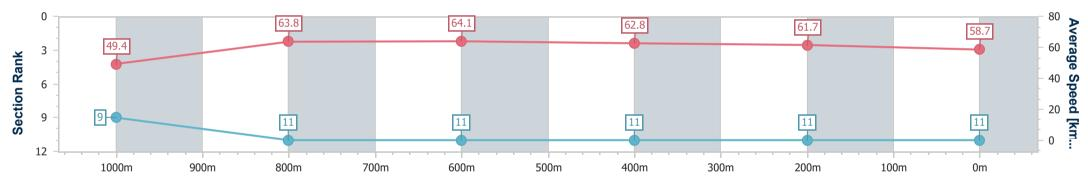
Race 3: Brown Brothers QTIS Two-Years-Old and Three-Years-Old Maiden Plate - 1200m

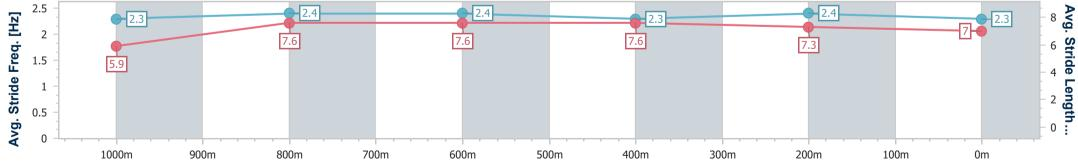
02 July 2024 - 13:41

Track Rating: Soft 5, Weather: Fine, Rail Position: +7m 1000m-W/Post; +2m Remainder

Section	Overall	1000m	800m	600m	400m	200m				
Section Times	1:12.88 [11] (0:14.54)	0:58.34 [9] (0:11.28)	0:47.06 [11] (0:11.40)	0:35.66 [11] (0:11.62)	0:24.04 [11] (0:11.77)	0:12.27 [11] (0:12.27)				
Average Speed [km/h]	49.4	63.8	64.1	62.8	61.7	58.7				
Top Speed [km/h]	63.4	65.9	65.9	64.1	63.0	60.7				
Avg. Dist. to Rail [m]	5.3	1.5	2.7	3.4	5.2	8.1				
Avg. Stride Freq. [Hz]	2.3	2.4	2.4	2.3	2.4	2.3				
Avg. Stride Length [m]	5.9	7.6	7.6	7.6	7.3	7.0				

RACING





Report Created: Tue 2 July 2024 14:13 GMT+10

[] Ranking at each section and finish

-:--- No data available at this section

NA No data available



Page 13/13

ARK