

Race 11: Farm and Garden Products Class 1 Handicap - 1600m

30 June 2024 - 16:59



Track Rating: Soft 7, Weather: Overcast, Rail Position: +0.5m

Section Field		5				Overall 1:36.50 (0:12.74)	1400m 1:23.76 (0:11.10)	1200m 1:12.66 (0:11.54)	1000m 1:01.12 (0:11.67)	800m 0:49.45 (0:12.64)	600m 0:36.81 (0:12.14)	400m 0:24.67 (0:11.83)	Last 600m 0:36.81	
Rank	TAE	3 Horse/Jockey	Barrier	Top Speed [km/h]	Fastest Section									Distance Travelled [m]
1	7	GENERAL WOLFFE	1	64.5	0:11.32	1:36.50 [1]	1:23.36 [5]	1:12.04 [7]	1:00.26 [9]	0:48.35 [8]	0:36.02 [10]	0:24.39 [9]	0:36.02	
		Tahlia Fenlon		1400m	1400m	(0:13.14)	(0:11.32)	(0:11.78)	(0:11.91)	(0:12.33)	(0:11.63)	(0:12.23)		
2	9	CUMIN SPINNER	5	65.3	0:11.19	1:36.52 [2]	1:23.23 [8]	1:12.04 [8]	1:00.39 [7]	0:48.35 [9]	0:36.09 [8]	0:24.63 [2]	0:36.09	+1
		Cody Collis		600m	1400m	(0:13.29)	(0:11.19)	(0:11.65)	(0:12.04)	(0:12.26)	(0:11.46)	(0:11.77)		
3	6	REPLACE THE ACE	4	66.9	0:11.11	1:36.57 [3]	1:23.53 [4]	1:12.42 [3]	1:00.79 [5]	0:48.93 [5]	0:36.49 [4]	0:24.53 [8]	0:36.49	+0
		Warwick Satherley		1400m	1400m	(0:13.04)	(0:11.11)	(0:11.63)	(0:11.86)	(0:12.44)	(0:11.96)	(0:12.10)		
4	10	ROCKY REBEL	9	66.7	0:11.06	1:37.02 [4]	1:23.86 [6]	1:12.80 [5]	1:01.13 [6]	0:49.22 [6]	0:36.89 [6]	0:25.12 [5]	0:36.89	+5
		Corey Bayliss		1400m	1400m	(0:13.16)	(0:11.06)	(0:11.67)	(0:11.91)	(0:12.33)	(0:11.77)	(0:11.97)		
5	11	DOOM DIVA	12	65.2	0:11.13	1:37.29 [5]	1:23.82 [9]	1:12.69 [9]	1:01.16 [8]	0:49.30 [7]	0:36.99 [7]	0:25.28 [7]	0:36.99	+7
		Samantha Collett		1400m	1400m	(0:13.47)	(0:11.13)	(0:11.53)	(0:11.86)	(0:12.31)	(0:11.71)	(0:12.10)		
6	1	STRUCK TWICE	7	66.9	0:11.07	1:37.72 [6]	1:24.82 [2]	1:13.75 [2]	1:02.09 [3]	0:50.23 [3]	0:37.80 [2]	0:25.89 [1]	0:37.80	+3
		Justin Stanley		1400m	1400m	(0:12.90)	(0:11.07)	(0:11.66)	(0:11.86)	(0:12.43)	(0:11.91)	(0:12.44)		
7	12	DESERT GRIT	11	67.6	0:11.21	1:37.83 [7]	1:24.86 [3]	1:13.65 [4]	1:02.10 [4]	0:50.26 [4]	0:37.71 [5]	0:25.92 [6]	0:37.71	+7
		Karl Zechner		Overall	1400m	(0:12.97)	(0:11.21)	(0:11.55)	(0:11.84)	(0:12.55)	(0:11.79)	(0:12.41)		
8	13	WHATJEUDOIN'	15	65.0	0:11.20	1:38.02 [8]	1:24.34 [11]	1:13.14 [11]	1:01.61 [10]	0:49.81 [10]	0:37.44 [11]	0:25.61 [11]	0:37.44	+11
		Melea Castle		1400m	1400m	(0:13.68)	(0:11.20)	(0:11.53)	(0:11.80)	(0:12.37)	(0:11.83)	(0:12.25)		
9	8	ARBAT	14	65.9	0:10.97	1:38.57 [9]	1:25.30 [7]	1:14.33 [6]	1:03.06 [2]	0:51.22 [2]	0:38.52 [3]	0:26.67 [3]	0:38.52	+3
		Ryan Wiggins		1400m	1400m	(0:13.27)	(0:10.97)	(0:11.27)	(0:11.84)	(0:12.70)	(0:11.85)	(0:12.51)		
10	15	GIRRAMAY	2	66.8	0:11.14	1:38.58 [10]	1:24.93 [10]	1:13.79 [10]	1:02.08 [11]	0:50.29 [11]	0:38.12 [9]	0:26.20 [10]	0:38.12	+3
		Brendon Newport		Overall	1400m	(0:13.65)	(0:11.14)	(0:11.71)	(0:11.79)	(0:12.17)	(0:11.92)	(0:12.49)		

Scratched: Red Vicar (#4), Gaelic Thunder (#3), Dark Tangent (#2), Son Of Satono (#5), Volarchi (#14)

Report Created: Sun 30 June 2024 17:15 GMT+10 (Note: Timing is based on position data)

- [] Ranking at each section and finish
- -:--- No data available at this section

NA No data available

SCN Saddle cloth number DNF Did not finish

DNT Did not track



Page 1/15



Race 11: Farm and Garden Products Class 1 Handicap - 1600m

30 June 2024 - 16:59



Track Rating: Soft 7, Weather: Overcast, Rail Position: +0.5m

Section Field Times					Overall 1:36.50 (0:12.74)	1400m 1:23.76 (0:11.10)	1200m 1:12.66 (0:11.54)	1000m 1:01.12 (0:11.67)	800m 0:49.45 (0:12.64)	600m 0:36.81 (0:12.14)	400m 0:24.67 (0:11.83)	Last 600m 0:36.81	
Rank TAB	Horse/Jockey	Barrier	Top Speed [km/h]	Fastest Section									Distance Travelled [m]
11 16	TELMESOMETHIN'GIRL	3	66.7	0:11.10	1:39.74 [11]	1:27.00 [1]	1:15.90 [1]	1:04.36 [1]	0:52.69 [1]	0:40.05 [1]	0:27.84 [4]	0:40.05	+3
	Ron Stewart		Overall	1400m	(0:12.74)	(0:11.10)	(0:11.54)	(0:11.67)	(0:12.64)	(0:12.21)	(0:13.01)		

Scratched: Red Vicar (#4), Gaelic Thunder (#3), Dark Tangent (#2), Son Of Satono (#5), Volarchi (#14)

Report Created: Sun 30 June 2024 17:15 GMT+10 (Note: Timing is based on position data)

- [] Ranking at each section and finish
- -:--- No data available at this section

NA No data available

SCN Saddle cloth number DNF Did not finish

DNT Did not track



Page 2/15



Race 11: Farm and Garden Products Class 1 Handicap - 1600m

30 June 2024 - 16:59



Track Rating: Soft 7, Weather: Overcast, Rail Position: +0.5m

Section Field		s				200m 0:12.84 (0:12.84)			Last 600m 0:36.81	
Rank	TAI	B Horse/Jockey	Barrier	Top Speed [km/h]	Fastest Section		Margin			Distance Travelled [m]
1	7	GENERAL WOLFFE	1	64.5	0:11.32	0:12.16 [7]	1:36.50		0:36.02	
		Tahlia Fenlon		1400m	1400m	(0:12.16)				
2	9	CUMIN SPINNER	5	65.3	0:11.19	0:12.86 [1]	0.12L		0:36.09	+1
		Cody Collis		600m	1400m	(0:12.86)				
3	6	REPLACE THE ACE	4	66.9	0:11.11	0:12.43 [4]	0.39L		0:36.49	+0
		Warwick Satherley		1400m	1400m	(0:12.43)				
4	10	ROCKY REBEL	9	66.7	0:11.06	0:13.15 [2]	3.05L		0:36.89	+5
		Corey Bayliss		1400m	1400m	(0:13.15)				
5	11	DOOM DIVA	12	65.2	0:11.13	0:13.18 [3]	4.62L		0:36.99	+7
		Samantha Collett		1400m	1400m	(0:13.18)				
6	1	STRUCK TWICE	7	66.9	0:11.07	0:13.45 [5]	7.17L		0:37.80	+3
		Justin Stanley		1400m	1400m	(0:13.45)				
7	12	DESERT GRIT	11	67.6	0:11.21	0:13.51 [6]	7.82L		0:37.71	+7
		Karl Zechner		Overall	1400m	(0:13.51)				
8	13	WHATJEUDOIN'	15	65.0	0:11.20	0:13.36 [9]	8.94L		0:37.44	+11
		Melea Castle		1400m	1400m	(0:13.36)				
9	8	ARBAT	14	65.9	0:10.97	0:14.16 [8]	12.16L		0:38.52	+3
		Ryan Wiggins		1400m	1400m	(0:14.16)				
10	15	GIRRAMAY	2	66.8	0:11.14	0:13.71 [10]	12.25L		0:38.12	+3
		Brendon Newport		Overall	1400m	(0:13.71)				

Scratched: Red Vicar (#4), Gaelic Thunder (#3), Dark Tangent (#2), Son Of Satono (#5), Volarchi (#14)

Report Created: Sun 30 June 2024 17:15 GMT+10 (Note: Timing is based on position data)

- [] Ranking at each section and finish
- -:--- No data available at this section

NA No data available

SCNSaddle cloth numberDNFDid not finish

DNT Did not track





Race 11: Farm and Garden Products Class 1 Handicap - 1600m

30 June 2024 - 16:59



Track Rating: Soft 7, Weather: Overcast, Rail Position: +0.5m

Section Field Times			200m 0:12.84 (0:12.84)		Last 600m 0:36.81	
Rank TAB Horse/Jockey	Barrier Top Speed [km/h]	Fastest Section		Margin		Distance Travelled [m]
11 16 TELMESOMETHIN'GIRL	3 66.7	0:11.10	0:14.83 [11]	19.03L	0:40.05	+3
Ron Stewart	Overall	1400m	(0:14.83)			

Scratched: Red Vicar (#4), Gaelic Thunder (#3), Dark Tangent (#2), Son Of Satono (#5), Volarchi (#14)

Report Created: Sun 30 June 2024 17:15 GMT+10 (Note: Timing is based on position data)

- [] Ranking at each section and finish
- -:--- No data available at this section

NA No data available

SCN Saddle cloth number DNF Did not finish

DNT Did not track



Horse/Jockey Name
Final Rank
Fastest Section Tim
Top Speed [km/h] (
Race State

General Wolffe	
1	
0:11.32 (1400m)	Ũ
64.5 (1400m)	RACING
Finished	QUEENSLAND
	1 0:11.32 (1400m) 64.5 (1400m)

Race 11: Farm and Garden Products Class 1 Handicap - 1600m

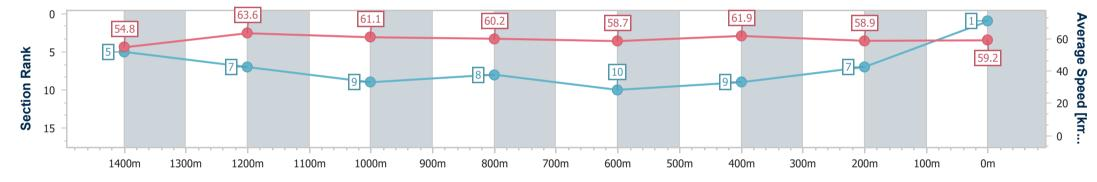
o - 1600m Callagh:

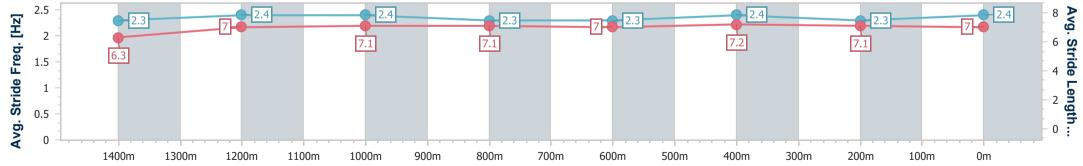
30 June 2024 - 16:59



Track Rating: Soft 7, Weather: Overcast, Rail Position: +0.5m

Section	Overall	1400m	1200m	1000m	800m	600m	400m	200m			
Section Times	1:36.50 [1] (0:13.14)	1:23.36 [5] (0:11.32)	1:12.04 [7] (0:11.78)	1:00.26 [9] (0:11.91)	0:48.35 [8] (0:12.33)	0:36.02 [10] (0:11.63)	0:24.39 [9] (0:12.23)	0:12.16 [7] (0:12.16)			
Average Speed [km/h]	54.8	63.6	61.1	60.2	58.7	61.9	58.9	59.2			
Top Speed [km/h]	64.5	64.5	61.9	62.1	60.3	63.8	60.0	60.7			
Avg. Dist. to Rail [m]	1.1	1.0	0.9	1.1	1.1	2.4	2.8	3.0			
Avg. Stride Freq. [Hz]	2.3	2.4	2.4	2.3	2.3	2.4	2.3	2.4			
Avg. Stride Length [m]	6.3	7.0	7.1	7.1	7.0	7.2	7.1	7.0			





Report Created: Sun 30 June 2024 17:15 GMT+10

[] Ranking at each section and finish

-:--- No data available at this section

NA No data available



Page 5/15

1	

Avg. Stride Length [m]

6.2

7.5

7.5

7.5

7.4

Horse/Jockey Name	Cumin Spinner	
Final Rank	2	
Fastest Section Time (Section)	0:11.19 (1400m)	Ú
Top Speed [km/h] (Section)	65.3 (600m)	RACING
Race State	Finished	QUEENSLAND

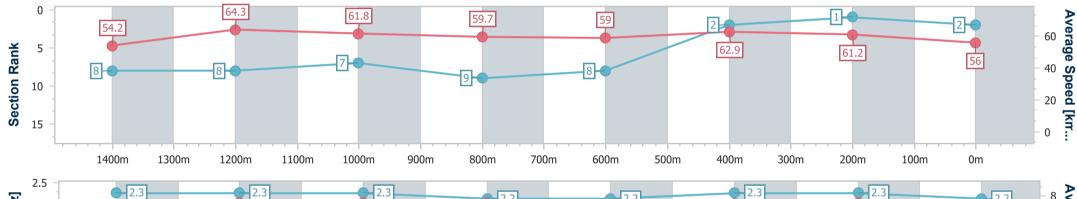
Rockhampton QLD Professional

Race 11: Farm and Garden Products Class 1 Handicap - 1600m

30 June 2024 - 16:59 Track Rating: Soft 7, Weather: Overcast, Rail Position: +0.5m



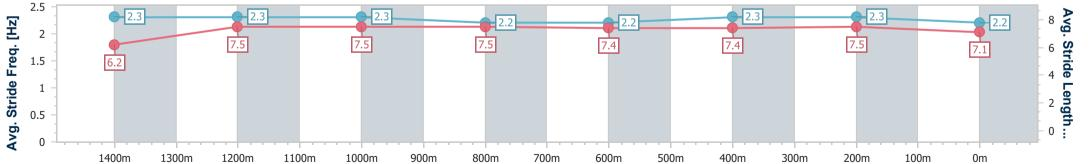
Overall 1400m 1200m 1000m 800m 600m 400m 200m Section Section Times 1:36.52 [2] 1:23.23 [8] 1:12.04 [8] 1:00.39 [7] 0:48.35 [9] 0:36.09 [8] 0:24.63 [2] 0:12.86 [1] (0:13.29) (0:11.19) $(0:12.0\overline{4})$ (0:12.26) (0:11.46) (0:11.77) (0:12.86) (0:11.65)Average Speed [km/h] 54.2 64.3 61.8 59.7 59.0 62.9 61.2 56.0 Top Speed [km/h] 64.4 65.2 63.1 62.8 59.7 65.3 63.9 58.8 Avg. Dist. to Rail [m] 2.7 0.4 0.3 0.4 0.8 4.2 8.0 10.4 Avg. Stride Freq. [Hz] 2.3 2.2 2.3 2.2 2.3 2.3 2.2 2.3



7.4

7.5

7.1



Report Created: Sun 30 June 2024 17:15 GMT+10

[] Ranking at each section and finish

-:--.- No data available at this section

NA No data available



Page 6/15

Horse/Jockey Name	Replace The Ace	
Final Rank	3	
Fastest Section Time (Section)	0:11.11 (1400m)	Ú
Top Speed [km/h] (Section)	66.9 (1400m)	RACING
Race State	Finished	QUEENSLAND

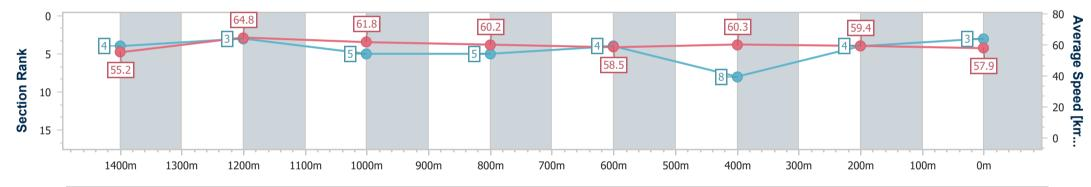
Race 11: Farm and Garden Products Class 1 Handicap - 1600m

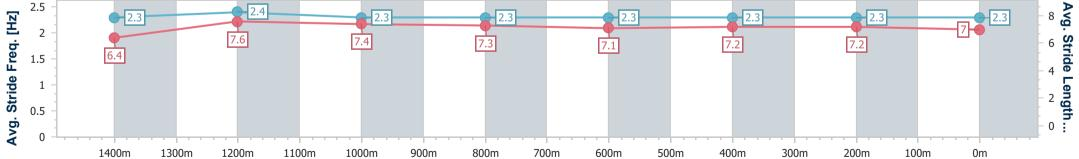
30 June 2024 - 16:59



Track Rating: Soft 7, Weather: Overcast, Rail Position: +0.5m

Section	Overall	1400m	1200m	1000m	800m	600m	400m	200m			
Section Times	1:36.57 [3] (0:13.04)	1:23.53 [4] (0:11.11)	1:12.42 [3] (0:11.63)	1:00.79 [5] (0:11.86)	0:48.93 [5] (0:12.44)	0:36.49 [4] (0:11.96)	0:24.53 [8] (0:12.10)	0:12.43 [4] (0:12.43)			
Average Speed [km/h]	55.2	64.8	61.8	60.2	58.5	60.3	59.4	57.9			
Top Speed [km/h]	65.8	66.9	62.0	62.4	59.6	61.9	61.0	60.1			
Avg. Dist. to Rail [m]	1.6	1.4	1.5	1.5	1.4	3.0	3.7	5.7			
Avg. Stride Freq. [Hz]	2.3	2.4	2.3	2.3	2.3	2.3	2.3	2.3			
Avg. Stride Length [m]	6.4	7.6	7.4	7.3	7.1	7.2	7.2	7.0			





Report Created: Sun 30 June 2024 17:15 GMT+10

[] Ranking at each section and finish

-:--- No data available at this section

NA No data available



Page 7/15

	Horse/Jockey Name	Rocky Rebel
	Final Rank	4
	Fastest Section Time (Section)	0:11.06 (1400m)
	Top Speed [km/h] (Section)	66.7 (1400m)
	Race State	Finished



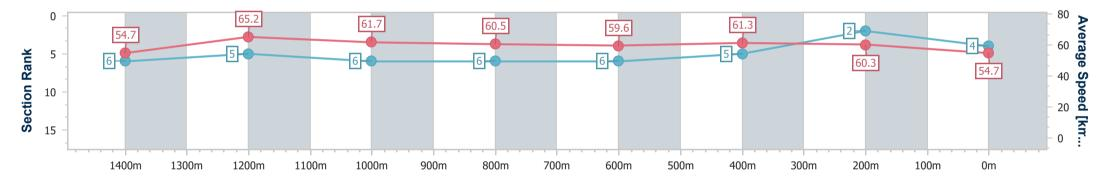
Race 11: Farm and Garden Products Class 1 Handicap - 1600m

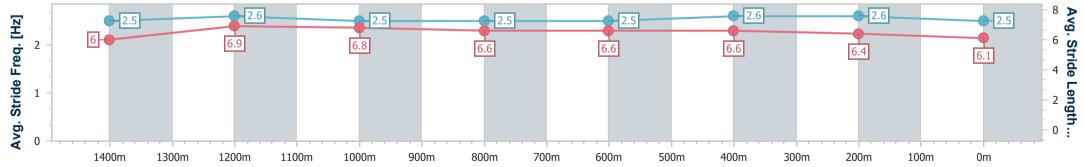
iandicap - 1600m 🗭



30 June 2024 - 16:59 Track Rating: Soft 7, Weather: Overcast, Rail Position: +0.5m

Section	Overall	1400m	1200m	1000m	800m	600m	400m	200m			
Section Times	1:37.02 [4] (0:13.16)	1:23.86 [6] (0:11.06)	1:12.80 [5] (0:11.67)	1:01.13 [6] (0:11.91)	0:49.22 [6] (0:12.33)	0:36.89 [6] (0:11.77)	0:25.12 [5] (0:11.97)	0:13.15 [2] (0:13.15)			
Average Speed [km/h]	54.7	65.2	61.7	60.5	59.6	61.3	60.3	54.7			
Top Speed [km/h]	65.4	66.7	63.4	61.8	61.1	62.6	62.2	58.1			
Avg. Dist. to Rail [m]	4.2	0.5	0.3	0.4	2.6	6.3	9.8	10.2			
Avg. Stride Freq. [Hz]	2.5	2.6	2.5	2.5	2.5	2.6	2.6	2.5			
Avg. Stride Length [m]	6.0	6.9	6.8	6.6	6.6	6.6	6.4	6.1			





Report Created: Sun 30 June 2024 17:15 GMT+10

[] Ranking at each section and finish

-:--- No data available at this section

NA No data available



Page 8/15

Horse/Jockey Name	Doom Diva	
Final Rank	5	
Fastest Section Time (Section)	0:11.13 (1400m)	Ú
Top Speed [km/h] (Section)	65.2 (1400m)	RACING
Race State	Finished	QUEENSLAND

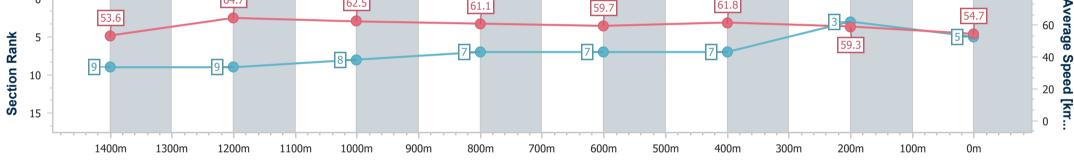
30 June 2024 - 16:59

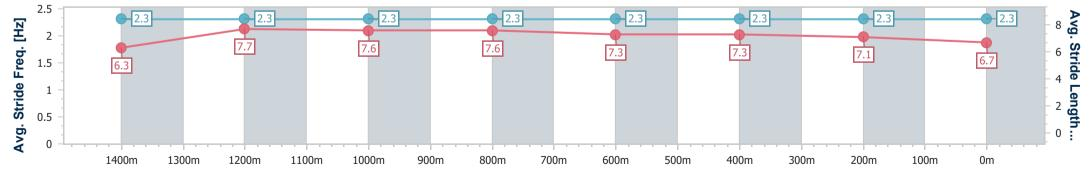
Race 11: Farm and Garden Products Class 1 Handicap - 1600m



Track Rating: Soft 7, Weather: Overcast, Rail Position: +0.5m

Section	Overall	1400m	1200m	1000m	800m	600m	400m	200m			
Section Times	1:37.29 [5] (0:13.47)	1:23.82 [9] (0:11.13)	1:12.69 [9] (0:11.53)	1:01.16 [8] (0:11.86)	0:49.30 [7] (0:12.31)	0:36.99 [7] (0:11.71)	0:25.28 [7] (0:12.10)	0:13.18 [3] (0:13.18)			
Average Speed [km/h]	53.6	64.7	62.5	61.1	59.7	61.8	59.3	54.7			
Top Speed [km/h]	64.5	65.2	64.0	62.6	61.2	62.7	62.3	56.5			
Avg. Dist. to Rail [m]	5.6	0.7	0.8	0.9	2.8	6.4	10.2	10.6			
Avg. Stride Freq. [Hz]	2.3	2.3	2.3	2.3	2.3	2.3	2.3	2.3			
Avg. Stride Length [m]	6.3	7.7	7.6	7.6	7.3	7.3	7.1	6.7			
0 -		64.7	62	.5	61.1		59.7		61.8		





Report Created: Sun 30 June 2024 17:15 GMT+10

Ranking at each section and finish []

No data available at this section (-1) =

No data available NA



Page 9/15

1	

Horse/Jockey Name	Struck Twice	
Final Rank	6	
Fastest Section Time (Section)	0:11.07 (1400m)	Ũ
Top Speed [km/h] (Section)	66.9 (1400m)	RACING
Race State	Finished	QUEENSLAND

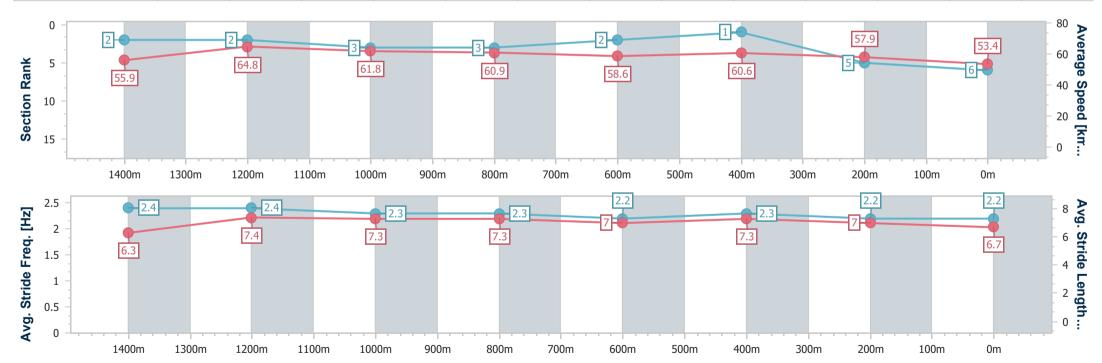
30 June 2024 - 16:59

Race 11: Farm and Garden Products Class 1 Handicap - 1600m



Track Rating: Soft 7, Weather: Overcast, Rail Position: +0.5m

Section	Overall	1400m	1200m	1000m	800m	600m	400m	200m			
Section Times	1:37.72 [6] (0:12.90)	1:24.82 [2] (0:11.07)	1:13.75 [2] (0:11.66)	1:02.09 [3] (0:11.86)	0:50.23 [3] (0:12.43)	0:37.80 [2] (0:11.91)	0:25.89 [1] (0:12.44)	0:13.45 [5] (0:13.45)			
Average Speed [km/h]	55.9	64.8	61.8	60.9	58.6	60.6	57.9	53.4			
Top Speed [km/h]	66.9	66.9	62.5	62.2	59.0	61.6	59.8	56.7			
Avg. Dist. to Rail [m]	3.4	0.4	0.3	0.5	1.7	2.9	3.2	4.7			
Avg. Stride Freq. [Hz]	2.4	2.4	2.3	2.3	2.2	2.3	2.2	2.2			
Avg. Stride Length [m]	6.3	7.4	7.3	7.3	7.0	7.3	7.0	6.7			



Report Created: Sun 30 June 2024 17:15 GMT+10

[] Ranking at each section and finish

No data available at this section (-1) =

No data available NA



Page 10/15

A.	
- 8	

Horse/Jockey Name	Desert Grit	
Final Rank	7	
Fastest Section Time (Section)	0:11.21 (1400m)	Ú
Top Speed [km/h] (Section)	67.6 (Overall)	RACING
Race State	Finished	QUEENSLAND

Race 11: Farm and Garden Products Class 1 Handicap - 1600m

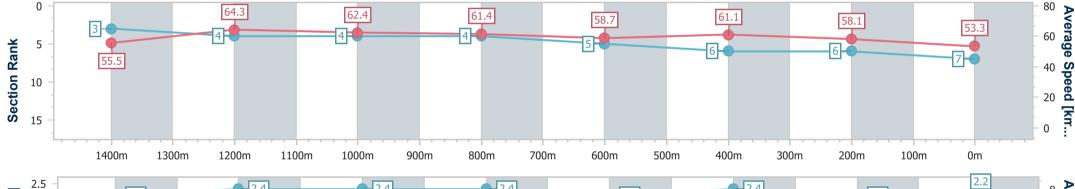
cap - 1600m 🟉 🥌

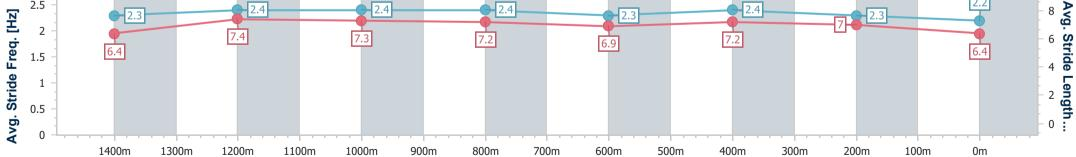
30 June 2024 - 16:59



Track Rating: Soft 7, Weather: Overcast, Rail Position: +0.5m

Section	Overall	1400m	1200m	1000m	800m	600m	400m	200m			
Section Times	1:37.83 [7] (0:12.97)	1:24.86 [3] (0:11.21)	1:13.65 [4] (0:11.55)	1:02.10 [4] (0:11.84)	0:50.26 [4] (0:12.55)	0:37.71 [5] (0:11.79)	0:25.92 [6] (0:12.41)	0:13.51 [6] (0:13.51)			
Average Speed [km/h]	55.5	64.3	62.4	61.4	58.7	61.1	58.1	53.3			
Top Speed [km/h]	67.6	67.1	63.1	63.7	60.1	62.1	61.3	56.6			
Avg. Dist. to Rail [m]	6.0	1.1	1.2	1.8	2.8	4.2	6.1	8.8			
Avg. Stride Freq. [Hz]	2.3	2.4	2.4	2.4	2.3	2.4	2.3	2.2			
Avg. Stride Length [m]	6.4	7.4	7.3	7.2	6.9	7.2	7.0	6.4			





Report Created: Sun 30 June 2024 17:15 GMT+10

[] Ranking at each section and finish

-:--- No data available at this section

NA No data available



Page 11/15

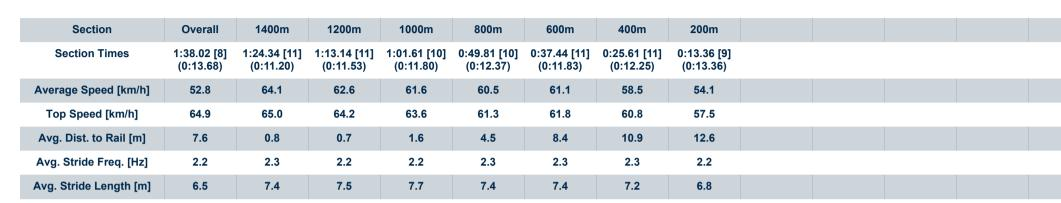
Horse/Jockey Name	Whatjeudoin'	
Final Rank	8	
Fastest Section Time (Section)	0:11.20 (1400m)	Ú
Top Speed [km/h] (Section)	65.0 (1400m)	RACING
Race State	Finished	QUEENSLAND

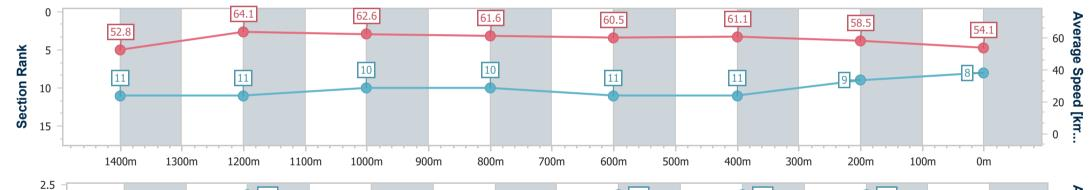
Race 11: Farm and Garden Products Class 1 Handicap - 1600m

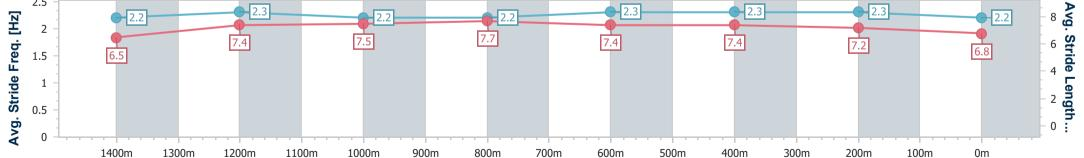
600m Callaghan Park

ROCKHAMPTON JOCKEY CLUB

30 June 2024 - 16:59 Track Rating: Soft 7, Weather: Overcast, Rail Position: +0.5m







Report Created: Sun 30 June 2024 17:15 GMT+10

[] Ranking at each section and finish

-:--.- No data available at this section

NA No data available



Page 12/15

Horse/Jockey Name	Arbat	
Final Rank	9	
Fastest Section Time (Section)	0:10.97 (1400m)	Ú
Top Speed [km/h] (Section)	65.9 (1400m)	RACING
Race State	Finished	QUEENSLAND

Rockhampton QLD Professional

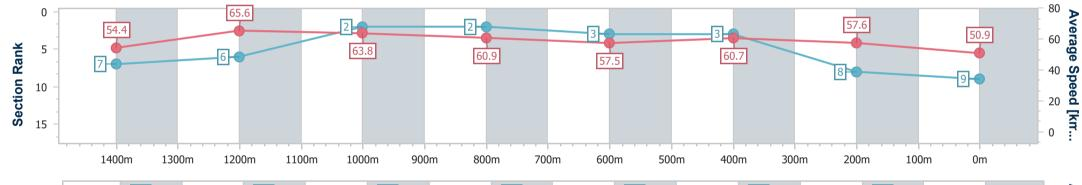
Race 11: Farm and Garden Products Class 1 Handicap - 1600m

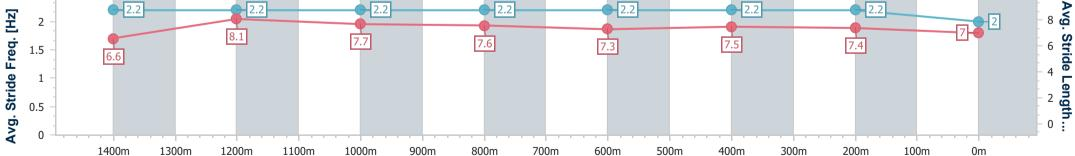
30 June 2024 - 16:59



Track Rating: Soft 7, Weather: Overcast, Rail Position: +0.5m

Section	Overall	1400m	1200m	1000m	800m	600m	400m	200m			
Section Times	1:38.57 [9] (0:13.27)	1:25.30 [7] (0:10.97)	1:14.33 [6] (0:11.27)	1:03.06 [2] (0:11.84)	0:51.22 [2] (0:12.70)	0:38.52 [3] (0:11.85)	0:26.67 [3] (0:12.51)	0:14.16 [8] (0:14.16)			
Average Speed [km/h]	54.4	65.6	63.8	60.9	57.5	60.7	57.6	50.9			
Top Speed [km/h]	65.4	65.9	65.5	63.2	59.3	62.7	60.9	55.9			
Avg. Dist. to Rail [m]	7.3	1.6	1.1	0.6	1.6	1.7	3.8	5.7			
Avg. Stride Freq. [Hz]	2.2	2.2	2.2	2.2	2.2	2.2	2.2	2.0			
Avg. Stride Length [m]	6.6	8.1	7.7	7.6	7.3	7.5	7.4	7.0			





Report Created: Sun 30 June 2024 17:15 GMT+10

[] Ranking at each section and finish

No data available at this section $\{a_i^*\}_{i=1,\dots,n-1}$

No data available NA



Page 13/15

1	

Avg. Stride Length [m]

6.6

7.9

7.7

7.7

Horse/Jockey Name	Girramay	
Final Rank	10	
Fastest Section Time (Section)	0:11.14 (1400m)	Ú
Top Speed [km/h] (Section)	66.8 (Overall)	RACING
Race State	Finished	QUEENSLAND

Rockhampton QLD Professional

Race 11: Farm and Garden Products Class 1 Handicap - 1600m

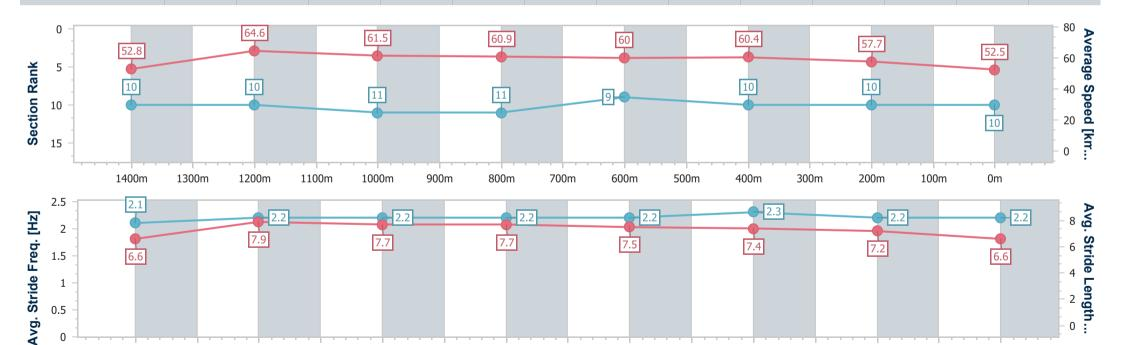


30 June 2024 - 16:59

•		
Ca	llaghan	Park
	ROCKHAMPTON JOCKE	Y CLUB 🚟

Ra Track Rating: Soft 7, Weather: Overcast, Rail Position: +0.5m Overall 1400m 1200m 1000m 800m 600m 400m 200m Section Section Times 1:38.58 [10] 1:24.93 [10] 1:13.79 [10] 1:02.08 [11] 0:50.29 [11] 0:38.12 [9] 0:26.20 [10] 0:13.71 [10] (0:13.65) (0:11.14)(0:11.79) (0:12.17)(0:11.92) (0:12.49) (0:13.71)(0:11.71)Average Speed [km/h] 52.8 64.6 61.5 60.9 60.0 60.4 52.5 57.7 Top Speed [km/h] 66.8 65.0 62.9 62.5 60.6 61.5 60.4 56.2 Avg. Dist. to Rail [m] 1.2 0.7 0.4 0.5 1.7 6.5 9.5 10.7 Avg. Stride Freq. [Hz] 2.2 2.2 2.2 2.3 2.2 2.1 2.2 2.2

7.5



700m

600m

500m

400m

300m

200m

7.4

7.2

6.6

Report Created: Sun 30 June 2024 17:15 GMT+10

1300m

1200m

1100m

1000m

900m

800m

1400m

[] Ranking at each section and finish

No data available at this section -1-----

No data available NA



100m

0m

Page 14/15

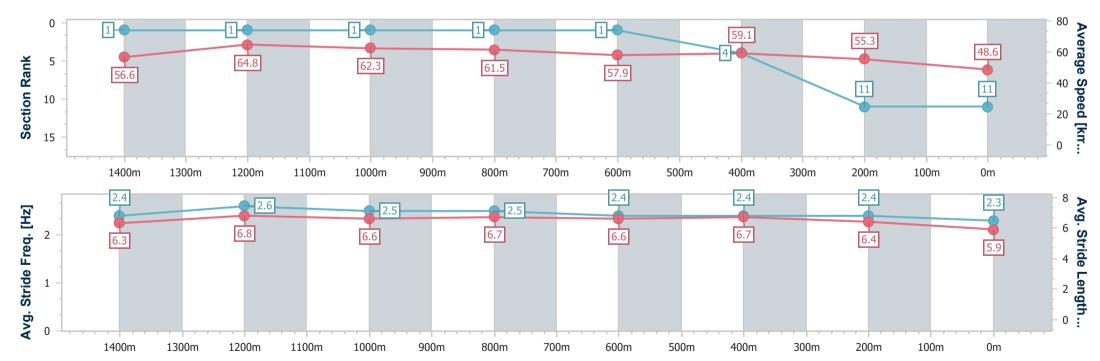
Horse/Jockey Name	Telmesomethin'girl	
Final Rank	11	
Fastest Section Time (Section)	0:11.10 (1400m)	Ú
Top Speed [km/h] (Section)	66.7 (Overall)	RACING
Race State	Finished	QUEENSLAND

Race 11: Farm and Garden Products Class 1 Handicap - 1600m

Callaghan Park

30 June 2024 - 16:59 Track Rating: Soft 7, Weather: Overcast, Rail Position: +0.5m

Section	Overall	1400m	1200m	1000m	800m	600m	400m	200m			
Section Times	1:39.74 [11] (0:12.74)	1:27.00 [1] (0:11.10)	1:15.90 [1] (0:11.54)	1:04.36 [1] (0:11.67)	0:52.69 [1] (0:12.64)	0:40.05 [1] (0:12.21)	0:27.84 [4] (0:13.01)	0:14.83 [11] (0:14.83)			
Average Speed [km/h]	56.6	64.8	62.3	61.5	57.9	59.1	55.3	48.6			
Top Speed [km/h]	66.7	65.8	63.0	63.6	59.1	60.9	58.9	52.5			
Avg. Dist. to Rail [m]	1.1	1.2	0.7	0.7	2.0	2.4	2.1	3.2			
Avg. Stride Freq. [Hz]	2.4	2.6	2.5	2.5	2.4	2.4	2.4	2.3			
Avg. Stride Length [m	6.3	6.8	6.6	6.7	6.6	6.7	6.4	5.9			



Report Created: Sun 30 June 2024 17:15 GMT+10

[] Ranking at each section and finish

-:--- No data available at this section

NA No data available



Page 15/15